



ANNUAL STATISTICAL REPORT

ON UNITED NATIONS PROCUREMENT



2016 Annual Statistical Report on United Nations Procurement

Copyright © 2017 by the United Nations Office for Project Services Marmorvej 51, 2100 Copenhagen, Denmark

All rights reserved. No part of this publication may be reproduced, stored in a retrieval system or transmitted, in any form or by any means, electronic, photocopying, recording or otherwise, without prior permission of UNOPS.

Photo credits: Taghrid Mohammad, Khan Dunoun, Syria, 2016
Constantly working toward a decent educational environment for Palestine refugees, UNRWA operates one of the largest school systems in the Middle East, teaching over half a million children in over 700 schools and has been the main provider of primary education to Palestine refugees for more than 60 years. UNRWA's total procurement spend on educational goods and services in 2016 was \$36.5m.

TABLE OF CONTENTS

8 GLOSSARY OF TERMS

11	INI	TR	\sim	n	-	-	\sim	ВΙ

- 12 Methodology
- 14 United Nations reporting on sustainable procurement
- 15 United Nations report on Global Compact

16 EXECUTIVE SUMMARY

- 17 Total procurement of goods and services for operational activities of the UN system
- 18 Countries of supply to the UN in 2016
- 19 Ten major countries of supply to the UN system in 2016
- 20 Procurement volume by region of supplier in 2016
- 22 Procurement from countries with economies in transition, developing countries and least developed countries
- 23 Top twenty countries with economies in transition, developing countries and least developed countries supplying UN organizations
- 25 Procurement by organizations of the UN system in 2015 and 2016
- 26 Procurement from countries with economies in transition, developing countries and least developed countries
- 27 Procurement by segment of goods and services
- 29 Sustainable procurement in the UN system

31 PROCUREMENT FROM COUNTRIES WITH ECONOMIES IN TRANSITION, DEVELOPING COUNTRIES, AND LEAST DEVELOPED COUNTRIES

- 32 Total procurement by country groupings
- 34 Procurement from countries with economies in transition, developing countries and LDCs combined, by largest UN organizations
- 35 Country group procurement by category
- 38 LDCs supplying UN organizations

41 SUSTAINABLE PROCUREMENT IN THE UN SYSTEM

- 42 Introduction
- 43 Policy and strategy
- 44 SP integration in the procurement process
- 46 Internal capacity development
- 47 Supply chain development
- 48 UN procurement from Global Compact participants
- 50 Sustainable procurement outlook for 2017

51 PROCUREMENT BY SECTORS AND CATEGORIES OF GOODS AND SERVICES

- 52 Total procurement by sectors of goods and services
- 53 Detailed procurement of the top five sectors by UNSPSC® family
 - 53 Health sector 60 Construction and Engineering
 - 56 Transport 62 Food and Farming
 - 58 Consultancy, administration and operations

64 COLLABORATIVE PROCUREMENT WITHIN THE UNITED NATIONS

- 65 Introduction to collaborative procurement
- 65 Reported collaborative procurement
- 66 Opportunities for collaboration
- 67 UN to UN procurement

70 PROCUREMENT PROFILES OF THE TOP TWENTY DEVELOPING COUNTRIES AND COUNTRIES WITH ECONOMIES IN TRANSITION

71	Afghanistan	77	Jordan	84	Russian Federation
72	China	78	Kenya	85	South Africa
73	Democratic Republic	79	Lebanon	86	South Sudan
	of the Congo	80	Pakistan	87	Sudan
74	Ethiopia	81	Panama	88	Turkey
75	India	82	Peru	89	Ukraine
76	Iraq	83	Republic of Korea	90	United Arab Emirates

91 PROCUREMENT PROFILES OF THE DAC MEMBER COUNTRIES

92	Australia	102	Iceland	112	Republic of Korea
93	Austria	103	Ireland	113	Slovakia
94	Belgium	104	Italy	114	Slovenia
95	Canada	105	Japan	115	Spain
96	Czechia	106	Luxembourg	116	Sweden
97	Denmark	107	Netherlands	117	Switzerland
98	Finland	108	New Zealand	118	United Kingdom of Great
99	France	109	Norway		Britain and Northern Ireland
100	Germany	110	Poland	119	United States of America
101	Greece	111	Portugal		

120 TOTAL PROCUREMENT OF GOODS AND SERVICES

- 121 Total procurement of goods and services (by supplier country or country of contractor)
- 125 Total procurement by UN organization

126 PROCUREMENT OF GOODS

- 127 Procurement of goods by UN organization and country of supplier
- 151 Procurement of goods by country of supplier and UN organization

172 PROCUREMENT OF SERVICES

- 173 Procurement of services by UN organization and country of contractor
- 197 Procurement of services by country of contractor and UN organization

218 PROCUREMENT PROFILES OF 39 UN ORGANIZATIONS

219	ECLAC	232	UN-ICTY/MICT	245	UNON
220	ESCAP	233	UN WOMEN	246	UNOPS
221	ESCWA	234	UNAIDS	247	UNOV
222	FAO	235	UNAKRT	248	UNPD
223	IAEA	236	UNDP	249	UNRWA
224	IFAD	237	UNECA	250	UNU
225	ILO	238	UNESCO	251	UNV
226	IMO	239	UNFCCC	252	UNWTO
227	IOM	240	UNFPA	253	UPU
228	ITC	241	UNHCR	254	WFP
229	ITU	242	UNICEF	255	WHO
230	OPCW	243	UNIDO	256	WIPO
231	PAHO	244	UNOG	257	WMO

258 SHARE OF UN ORGANIZATION FOR EACH PROCUREMENT CATEGORY

337 MAJOR PURCHASE ORDERS AND CONTRACTS BY UN ORGANIZATION

725 ANNEXES

- 726 **Annex I** Abbreviations
- 728 Annex II
 - 728 Distribution of countries and territories
 - 729 Developing countries and territories
 - 732 Least developed countries
 - 733 Countries with economies in transition
 - 734 Developed Countries And Territories
- 735 **Annex III** Category names
- 737 Annex IV National Implementation Modality (NIM) United Nations Development Programme

GLOSSARY OF TERMS

GLOSSARY OF TERMS

Countries: Throughout this report, the terminology "country" or "countries" refers to countries and territories as defined by the Statistics Division of the United Nations Secretariat. In all, there are 240 countries and territories. The designations employed do not imply the expression of any opinion whatsoever on the part of the United Nations concerning the legal status of any country, territory, city or area or of its authorities, or concerning the delimitation of its frontiers or boundaries.

The assignment of countries or areas to specific groupings is for statistical convenience and does not imply any assumption regarding political or other affiliation of countries or territories by the United Nations.

Development Assistance Committee (DAC) Member Countries: A key forum of major bilateral donors, DAC Member Countries work together to increase the effectiveness of their common efforts to support sustainable development. The DAC consists of 28 Member Countries, as well as the European Union.

Developed countries; Developing countries; Economies in transition; and least developed countries: For analytical purposes, this report adopts the United Nations classification of the world into these broad categories. A composition of these groupings, provided in Annex 2, is intended to reflect the countries for which the United Nations provides financial/technical assistance. Please note that there is no established convention for the classification of countries within the United Nations system.

Goods: Objects of every kind and descriptions, including raw materials, products and equipment and objects in solid, liquid or gaseous form, and electricity, as well as services incidental to the supply of the goods if the value of those incidental services does not exceed that of the goods themselves.

Member States: In all, 193 sovereign states are recognized Members of the United Nations, and the United Nations General Assembly. Membership in the United Nations is open to all peaceloving states which accept the obligations contained in the present Charter and, in the judgement of the Organization, are able and willing to carry out these obligations.

Organizations of the United Nations system: Throughout this report, the terminology "United Nations organization(s)" refers to the United Nations, its subsidiary bodies – including separately administered funds and programmes – specialized agencies, research and training institutes, and other subsidiary entities.



Procurement: The acquisition through purchase or lease of real property, goods or other products (including intellectual property), works or services.

Services: Work, duty or labour performed by a contractor pursuant to a contract. Rendering of services may involve the associated provision of utilities or facilities if specified in the terms of the contract. Typical examples of services include security, catering, cleaning, travel management, event management, IT services, training, freight forwarding, and consulting.

Standard country and area code classification (M49): This report presents procurement statistics from countries and territories that follow the United Nations standard country, area and region classification as defined by the Statistics Division of the United Nations Secretariat for statistical use. For more information on this classification, please visit:

https://unstats.un.org/unsd/methodology/m49/

Sustainable procurement: Sustainable procurement practices integrate requirements, specifications and criteria that are compatible and in favour of the protection of the environment, of social progress and in support of economic development, namely by seeking resource efficiency, improving the quality of products and services and ultimately optimizing costs.

United Nations Global Compact: The UN Global Compact is a strategic policy initiative for businesses that are committed to aligning their operations and strategies with ten universally accepted principles in the areas of human rights, labour, environment and anti-corruption. By doing so, business, as a primary driver of globalization, can help ensure that markets, commerce, technology and finance advance in ways that benefit economies and societies everywhere.

United Nations Standard Products and Services Code (UNSPSC): The UNSPSC is a publicly available multi-sector standard for classification of goods and services. It is a four-level category hierarchy presented as an eight-digit number; the four-levels are segment, family, class and commodity. For the 2015 ASR, procurement of goods and services are reported on segment or family level. The UNSPSC is available in 10 languages.



INTRODUCTION

Introduction

The Annual Statistical Report on United Nations Procurement (ASR) provides an overview of the procurement of the United Nations system in support of its operations, projects and programmes. Procurement includes all acquisition through purchase or lease of real property, goods or other products (including intellectual property), works or services¹. The report provides a range of information about the categories of goods and services procured by the United Nations system, as well as the countries from which these goods and services were procured.

The 2016 version of the ASR is the 33rd edition of this publication, which was first presented in 1984. It was prepared by the Inter-Agency Procurement Services Office (IAPSO) of the United Nations Development Programme (UNDP) and submitted to the 39th session of the General Assembly². By Resolution 39/220, the General Assembly established a need for regular reporting of this type of information and encouraged organizations of the United Nations system to participate in this important exercise. Since 2008, the report has been compiled by the United Nations Office for Project Services (UNOPS).

The Report includes statistics on procurement by UN organizations and by supplier/contractor country, including major purchase orders and contracts³ of United Nations organizations. This year, a new section on collaborative procurement has been incorporated into the report to highlight inter-agency procurement activities.

In the context of the UN's continued focus on sustainable development, the information conveyed by the ASR is also supplemented by sustainable procurement (SP) indicators. This is the 9th year that such information is reported in the ASR. The reporting framework, providing a baseline on which progress regarding the integration of SP in the UN system can be measured, has been continuously improved each year based on feedback from reporting organizations.

Since 2007, the ASR has examined procurement by UN organizations from suppliers that support the United Nations Global Compact⁴. This section of the report measures procurement by the UN system from suppliers that are United Nations Global Compact (UNGC) participants, and, as such, embrace universal principles in the areas of human rights, labour, environment and anti-

11 INTRODUCTION



¹ As defined by the UN Procurement Practitioner's Handbook.

² Doc. A/39/417.

³ Combined value of purchase order or contract above \$30,000.

⁴ See: www.unglobalcompact.org/

corruption. The UN system does not give preferential treatment to UNGC signatories, but strongly encourage suppliers to subscribe and support its underpinning principles.

This publication has been produced by UNOPS on behalf of the organizations of the UN system. UNOPS is grateful to UN organizations for their continuous support and contributions that make this publication possible. UNOPS hopes that this report provides useful information on the broad spectrum of procurement by the UN system, and continually strives to improve and refine the report to better meet the expectations and objectives of the UN Member States, donors, the business community and UN organizations⁵.

Methodology

UNOPS relies on participating UN organizations in the compilation and reporting of the statistics. The 2016 report compiles information supplied by 39 United Nations organizations in total, which is an increase from 36 organizations that provided data for the 2015 report. This year, the ASR welcomes the first submissions from the International Organization for Migration (IOM), the United Nations Assistance to the Khmer Rouge Trials (UNAKRT), and the United Nations International Criminal Tribunal for the former Yugoslavia (UNICTY/MICT). IOM is not just new to the ASR but new to the UN System, as resolution 70/263 led to a decision in July 2016 making the organization a related organization of the UN.

The statistical data on procurement of goods and services for operational activities are requested from UN organizations in the form of data on purchase orders raised in 2016. The 2016 ASR uses an online data upload tool, which was deployed last year, to help simplify, optimize, and automate the data collection and compilation process from the data available in the information systems of the participating UN organizations. To facilitate the online submission of data, UNOPS provided templates, together with instructions and guidelines to complete the reporting requirements.

The country data in the category 'goods' is based on the country of supplier; the data in the category 'services' is based on the country of contractor. Moreover, purchase orders and contracts for services are reported by contract amount and not by expenditures incurred. Due to the technical limitation of the procurement systems in use, many UN organizations cannot report data based on country of origin of goods, or on actual expenditures at the present time.

12 INTRODUCTION



⁵ The 2016 Annual Statistical Report is available online at: https://www.ungm.org/public/asr and at https://www.unops.org/english/News/Publications/Pages/ASR.aspx

To enable reporting on categories of goods and services across all UN organizations, the participating organizations are requested to provide procurement data based on the United Nations Standard Products and Services Code (UNSPSC®)⁶, or to provide mapping tables of their own internal category codes to the corresponding UNSPSC® code. To continue facilitating a more detailed reporting on categories, the participating organizations are encouraged to provide category data on UNSPSC® family level⁷. Further levels of details are available on ungm.org.

The categorization of countries and territories used in the ASR adhere to those used by the Statistics Division, Department of Economic and Social Affairs. The report uses the following designations: developing countries, countries with economies in transition, developed countries and least developed countries. The designations 'developing,' 'in transition,' 'least developed' and 'developed' are intended for statistical convenience and do not express judgement about the level of development reached by a particular country or area in the development process.

In the past year, a number of UN organizations have completed the implementation of a new enterprise resource planning (ERP) system, named UMOJA, leading to improved capture of procurement data, which consequently affects reported procurement in certain categories⁸. The UN Procurement Division (UNPD) extracted and submitted procurement data on behalf of its affiliate agencies that implemented UMOJA. Each affiliate agency validated their data and is individually represented in the report. The agencies that are using UMOJA are the following: UNPD, the UN Economic Commission for Latin America and the Caribbean (ECLAC), the UN Economic and Social Commission for Asia and the Pacific (ESCAP), the UN Economic and Social Commission for Western Asia (ESCWA), the International Trade Centre (ITC), UNAKRT, UNICTY/ MICT, the UN Office at Geneva (UNOG), the UN Office at Nairobi (UNON), and the UN Office at Vienna (UNOV), which as in previous years also includes procurement for the UN Office on Drugs and Crime (UNODC). Furthermore, IOM was not able to provide vendor country information this year with their current ERP system and, as such, procurement from IOM's vendor countries are all reported under 'Unspecified' country/region/etc.

Finally, in addition to purchase order data, the ASR has in previous years reported the National Implementation Modality (NIM) – a distinct activity of UNDP. Starting with the ASR 2016, the

13 INTRODUCTION



⁶ See: www.unspsc.org

⁷ More information on UNSPSC® and UNSPSC® levels are available on www.unspsc.org

⁸ For ITC, travel was not included this year, as it does not go through UMOJA.

ASR will no longer be including NIM data in the report in order to improve the quality and comparability of the procurement data across all organizations. The impacts of the removal of NIM data in the report can be seen in certain analyses regarding non-developed countries where the NIM was used predominantly, as well as in the unspecified goods and services UNSPSC® categories where in both cases one will notice a drop in volume between 2015 and 2016. It is also important to note that the removal of the NIM data does not mean that UNDP has decreased its procurement volume between 2015 and 2016. In fact, if a comparison is done between the two years of non-NIM engagements, the organization increased its procurement volume by 16.6 per cent in 2016. More information on the NIM can be found in Annex IV.

United Nations reporting on sustainable procurement

As in previous years, to enable reporting on the extent to which UN organizations have begun to integrate sustainability considerations into their procurement processes, a voluntary online survey with 23 questions was also conducted in parallel with the data collection process for the Annual Statistical Report.

Recognizing some of the existing limitations in capturing sustainable procurement (SP) data⁹, the survey included both qualitative and quantitative metrics on SP, across the following key themes.

- **1.** Policy and strategy
- 2. Integration in procurement processes
- **3.** Internal capacity development
- **4.** Supplier engagement
- **5.** UN Global Compact (UNGC)

Following the inputs received from several organizations at the end of the previous reporting cycle, several questions in this year's survey were modified, while others were removed and new ones were added.

In total, 28 UN organizations responded to the SP survey, collectively representing 91 per cent of the total UN procurement spend for 2016¹⁰.

14 INTRODUCTION



⁹ The internal ERP systems of many organizations are not set up to track the amount of SP conducted by their offices. As a result, the numbers provided in the report are estimates.

¹⁰ This does not imply that 91 per cent of all UN procurement included SP considerations in their processes.

The analysis presented in the SP section does not reflect any judgements on any individual organization's progress on SP. Rather it provides a snapshot of noteworthy trends within the UN system.

United Nations report on Global Compact

For the analysis of procurement from UNGC participants, purchase order (PO) data, organized by supplier name and country from all UN organizations that submitted data for the ASR, was cross-referenced with the list of UNGC participants, as of 31 December 2016. For the purpose of consistency with previous years reports, POs under \$30,000 as well as POs for which the supplier's name was removed (e.g. for security reasons), were excluded from the analysis.





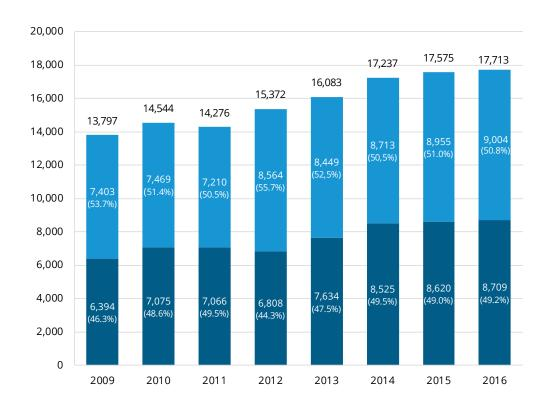
EXECUTIVE SUMMARY

Total procurement of goods and services for operational activities of the UN system

The overall procurement volume (goods and services combined) of UN organizations in 2016 increased to \$17.7 billion, from \$17.6 billion in 2015 – an increase of 0.8 per cent¹¹ (Figure 1).

Figure 1. Total procurement of goods and services, 2009-2016 (in millions of US dollars and percentage)





The increase in the overall procurement volume from 2015 to 2016 is attributable to a rise in volume from mainly four agencies¹², WFP, UNDP¹³, the UN High Commissioner for Refugees (UNHCR) and UNOPS – together with the new addition to the UN system IOM, who reported

17

¹¹ This year, 39 UN organizations reported procurement statistics compared to 36 in 2015. This change in participating agencies represents a net value change of \$537.8 million of the total UN procurement volume, whereof IOM's volume was \$522.5 million, placing the new UN agency among the top ten UN organizations in procurement volume. At the same time, the extraction of UNDP NIM data, as explained in the methodology section, caused a decrease of \$1.1 billion this year. The adjusted increase (excluding the new agencies and UNDP NIM data from both 2015 and 2016) of total procurement for the UN system in 2016, was 5.4 per cent, or \$880 million.

¹² WFP had an increase of \$332.4 million, UNDP had an increase of \$241.2 million if you exclude the NIM procurement. UNHCR had an increase of \$198.2 million and UNOPS increase was \$183.2 million.

¹³ UNDP had an increase of \$241.2 million if you disregard the NIM procurement in both 2015 and 2016. The reported value in 2016 dropped by \$1 billion if you compare to the reported value in 2015, which includes the NIM.

for the first time to the ASR this year. At the same time, some agencies experienced a drop in procurement compared to last year, with the International Labour Organization (ILO) and the World Health Organization (WHO) having the biggest impact on the overall procurement volume¹⁴.

The increase in procurement for WFP is entirely driven by an increase in food procurement related to level 3 (L3)¹⁵ emergencies. Particularly the increase in deliveries to Southern Africa as a result of the El Niño induced drought and the activation of the L3 emergency in Nigeria¹⁶. UNDP experienced a more general increase, with management and administrative services increasing slightly more than other categories. For UNHCR the increase is mainly attributable to the refugee crisis and an increase in purchases of tents, healthcare services, construction services and materials. For UNOPS the main drivers were an infrastructure project in Peru, security and safety services (peacekeeping and disarmament) and pharmaceuticals.

In 2016, the total procurement of goods increased by \$88.9 million, an increase of 1.0 per cent¹⁷, while total procurement of services increased by \$48.4 million, a raise of 0.5 per cent¹⁸. Just like in the previous two years, the share of goods of total procurement is 51 per cent and the share of services is 49 per cent, indicating a stabilization in the distribution between goods and services over the last years¹⁹.

Countries of supply to the UN in 2016

In 2016, the UN system procured goods and services from 221 different countries and territories, of which 122 had an annual procurement volume of more than \$10 million. The following sections of the ASR summarize the UN system's procurement by region and development status of supplier country. In particular, the UN system's performance in increasing opportunities for suppliers in least developed countries, developing countries and countries with economies in transition is highlighted.

18 EXECUTIVE SUMMARY



¹⁴ ILO's volume was exceptionally high last year due to HQ renovations on Geneva, and therefore it may correlate as a drop in volume this year with a total of \$162.7 million. WHO experienced a drop of 14 per cent in their procurement volume, bringing down the UN total with \$124.3 million in 2016.

¹⁵ Level 3 is the UN classification for the most severe, large-scale humanitarian crises. More information can be found here: https://www.wfpusa.org/articles/understanding-l3-emergencies/.

¹⁶ Input provided by WFP.

¹⁷ The adjusted increase (removing NIM from the 2015 data as well) was 4.6 per cent, \$384.7 million.

¹⁸ The adjusted increase (removing NIM from the 2015 data as well) was 13.0 per cent, \$1.033 billion.

¹⁹ Source: 2009 ASR onwards.

Ten major countries of supply to the UN system in 2016

The 10 major countries supplying UN organizations included three developing countries (India, United Arab Emirates and Turkey) in 2016, with a joint procurement of \$2.58 billion, accounting for 32.7 per cent of the top ten countries total procurement (Table 1). The three countries procurement represented 14.6 per cent of the UN total procurement, which is a decrease from last year when there were 4 developing and least developed countries in the top ten, accounting for 18.0 per cent of total UN procurement²⁰.

Table 1 – Top ten countries supplying the UN system in 2016 (in millions of US dollars and percentage of overall procurement volume)

Countries	Goods	Services	Total	% of total
United States of America	700.63	885.36	1,585.99	8.95%
India	902.59	161.97	1,064.55	6.01%
Belgium	833.20	72.77	905.97	5.11%
United Arab Emirates	725.00	143.83	868.83	4.91%
Denmark	247.92	490.70	738.62	4.17%
Turkey	574.49	74.55	649.04	3.66%
France	407.84	201.63	609.48	3.44%
United Kingdom of Great Britain and Northern Ireland	185.29	420.20	605.49	3.42%
Switzerland	98.25	342.37	440.61	2.49%
Netherlands	338.22	90.03	428.25	2.42%
Top 10 total	5,013.42	2,883.41	7,896.83	44.58%
Grand total	8,708.92	9,003.61	17,712.53	100%

In 2016, Turkey, for the first time, joined the top ten supplier countries, with a procurement volume of \$649.0 million, representing 3.7 per cent of total UN procurement. The UN system more than doubled its procurement from Turkey in 2016 compared to 2015, with an increase of 105 per cent, primarily driven by the procurement of WFP and UNHCR. Eighty-three per cent of the increase is due to higher food purchases from WFP, and thirteen per cent of the increase can be explained by procurement in management and administration services, and shelter equipment, by UNHCR. Turkey provides up to 76 per cent of UN food procurement. Other categories procured from Turkey are management and administrative services, clothing and footwear, and shelter equipment.

19

²⁰ Due to the NIM extraction this year.

The United Arab Emirates has featured as a top ten supplier country since 2013 and despite an increase in procurement volume of \$63.7 million in 2016, it has dropped from the third in 2015 to the fourth largest country to supply the UN. The share of total procurement for United Arab Emirates increased from 4.6 per cent in 2015 to 4.9 per cent in 2016. The main categories procured from the United Arab Emirates are: food products, fuel, shelter equipment and construction services. Goods and services from the United Arab Emirates were primarily procured by UNPD, UNHCR, WFP, UNDP and the UN Children's Fund (UNICEF). Most of the increase in 2016 can be explained by an increase in purchases of shelter equipment by UNHCR.

India has been a top ten supplier country since 2000, and maintains its position as the second largest country to supply the UN in 2016, as has been the case since 2012. The procurement volume and share of total UN procurement, however, has dropped from \$1.3 billion and 7.3 per cent in 2015 to \$1.1 billion and 6.0 per cent of total UN procurement in 2016. The decrease in procurement can be attributed to a decrease in pharmaceuticals, which explains 97 per cent of the drop. India continues to be the main supplier in health to the UN system with \$803.79 million within the health sector in 2016, with pharmaceuticals continuing to be the main procurement category for India. Procurement from India also included food, management services and medical equipment and supplies. Goods and services from India were procured primarily by UNICEF, the Pan American Health Organization (PAHO), UNDP and WFP.

It is also worth mentioning that Afghanistan for the first time since 2004 is not among the top ten countries supplying the UN system in 2016, which is explained almost entirely (98%) by the exclusion of the UNDP NIM engagements.

Procurement volume by region of supplier in 2016

Figure 2 shows the distribution of the supplier countries per region, which clearly shows that most of the UN procurement is supplied by suppliers from Asia and Europe. These two regions have also shown the largest growth in the past four years.

In Asia, the increase is mainly driven by procurement from Turkey, United Arab Emirates, Iraq, the Republic of Korea, and Jordan. The countries that contributed the most to the growth in 2016 was Turkey and Jordan, while half of the total increase for the Asia region in 2016 can be explained by an increase in procurement by the WFP from unspecified Asian countries.



There has been a general increase of procurement from suppliers in Europe over the last 4 years with a slightly larger increase in countries in Northern Europe. The increase in 2016 is entirely driven by procurement by UNPD from suppliers in Denmark and the United Kingdom of Great Britain and Northern Ireland (UK). The increase in Denmark was mainly in the category of security and safety services and in the UK, it was in the categories of office machines and specialized trade construction.

The third largest region of supply is Africa, which had an increase in 2014 and 2015, but showed a decrease in its supply to the UN system in 2016²¹. Forty-four per cent of that decrease was due to a drop in procurement from Sudan, mainly from WFP, who stopped all their food and transportation procurement in the country. Another contributing factor is a decrease in fuels procurement from UNPD. A decrease in procurement from Ethiopia accounted for 27 per cent of the total decrease in the region, again due to a decrease from WFP and UNPD, both in the transportation category. The same agencies also had a decrease in procurement from Liberia and Kenya contributing to the overall drop in 2016.

Procurement from Northern American suppliers has been stable at just under \$2 billion annually over the last 4 years and procurement from Latin American and the Caribbean suppliers has been fluctuating around the \$1 billion mark annually during the same period. Arab country suppliers and Oceanian suppliers have been stable with a volume between \$100 and \$200 million.

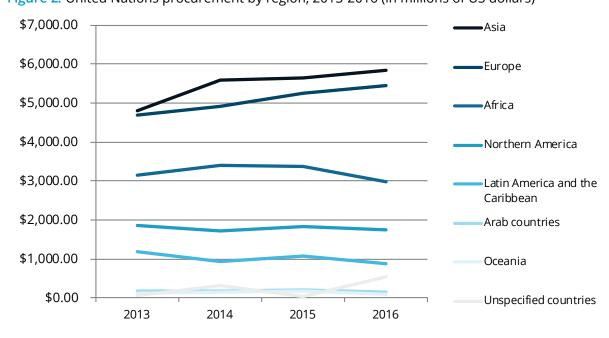


Figure 2. United Nations procurement by region, 2013-2016 (in millions of US dollars)

21 EXECUTIVE SUMMARY



^{21 36.8} per cent of the decrease in 2016 is attributable to the changes in reporting methodology, where UNDP NIM data is no longer included. Even without that change in reporting, the decrease in the Africa region brings the 2016 procurement volume for Africa down below the initial volume in 2013.

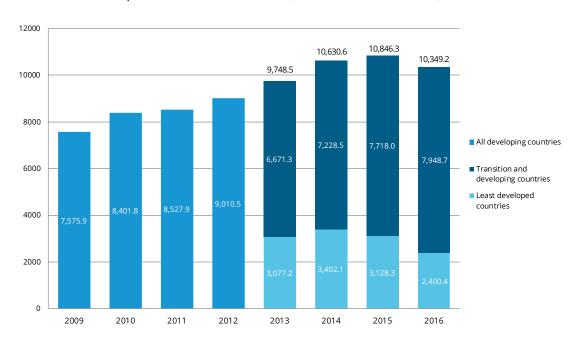
The procurement volume of unspecified countries fluctuates depending on submitting agencies. In 2016, IOM reported all their countries as unspecified, bringing the volume of unspecified countries up to \$544 million.

Procurement from countries with economies in transition, developing countries and least developed countries

UN organizations have been working to increase procurement from developing countries and economies in transition since the late nineties, an effort that was intensified by General Assembly Resolution 57/279 (2003) on procurement reform, which encourages UN organizations to increase opportunities for suppliers from developing countries and economies in transition. The request was reiterated in 2007 by General Assembly Resolution 61/246 (2007), and UN organizations have placed more orders with these countries year-on-year in response.

The procurement volume from countries with economies in transition, developing countries and least developed countries continued to increase in 2016. If we look at the adjusted totals, excluding UNDP NIM engagements data from the analysis, the actual increase from developing economies was \$706.5 million. The drop that can be seen in Figure 3, to \$10.3 billion, can be explained entirely by the exclusion of UNDP NIM engagements this year, as 92.2 per cent of the NIM data is procured from economies in transition, developing and least developed countries.

Figure 3. United Nations procurement from countries with economies in transition, developing countries and least developed countries, 2009-2016 (in millions of US dollars)



The cumulative increase in procurement volume from developing countries since 2009²² was 36.6 per cent. In comparison, the cumulative increase in procurement volume from developed countries was 12.3 per cent for the same period.

In 2016, procurement from countries with economies in transition, developing countries and least developed countries represented 58.5 per cent²³ of the total procurement volume, a decrease from 61.7 per cent in 2015²⁴. Procurement volume from least developed countries was \$2.4 billion in 2016, which means that almost \$14 of every \$100 of procurement by UN organizations is from a least developed country. Procurement from unspecified countries increased significantly²⁵ in 2016 to \$544.0 million due to the new agency IOM not being able to report on vendor countries this year.

Top twenty countries with economies in transition, developing countries and least developed countries supplying UN organizations

In total, procurement of goods and services from the top 20 countries with economies in transition, developing countries and least developed countries represented 36.0 per cent of overall UN procurement volume, a decrease of 2.9 percentage points from the previous year²⁶.

Some countries in the top 20 countries with economies in transition, developing countries and least developed countries have experienced a larger increase in procurement than others in 2016. Turkey experienced an increase of 105 per cent over its 2015 procurement volume, driven by an increase in food procurement by WFP, as previously explained.

Jordan, Peru and Iraq also had big increases (49.2, 48.2 and 33.4 per cent, respectively) over their 2015 volumes. The increase in Jordan is mainly due to an increase in procurement by UNICEF, WFP and UNHCR, for which the main categories were building and construction services, management and administration services, and food. Peru's increase in 2016 is entirely dependent on an increase in building and construction services by UNOPS, related to one infrastructure project. The increase in Iraq is primarily related to an increase in building and construction services procured by UNDP.

23 EXECUTIVE SUMMARY
2016 Annual Statistical Report on United Nations Procurement

²² Source: ASR 2009 to 2016.

^{23 13.6} percent and 44.9 per cent from least developed countries and developing countries respectively.

²⁴ If we exclude the NIM from 2015 data, the share of developing countries was 59.2 per cent in 2015.

^{25 \$35.8} million in 2015.

²⁶ By excluding NIM from 2015 data, the share of the Top 20 was 37.8 per cent in 2015, and the decrease only 1.8 percentage points.

Table 2. Top 20 countries with economies in transition, developing countries and least developed countries supplying the UN in 2016 (in millions of US dollars and percentage)

Countries	Goods	Services	Total	% of UN total
India	902.59	161.97	1,064.55	6.01%
United Arab Emirates	725.00	143.83	868.83	4.91%
Turkey	574.49	74.55	649.04	3.66%
Kenya	139.32	255.28	394.60	2.23%
Russian Federation	78.87	248.76	327.63	1.85%
Jordan	103.73	209.85	313.58	1.77%
Lebanon	95.33	195.25	290.57	1.64%
Ethiopia	93.73	155.41	249.13	1.41%
China	158.77	69.82	228.58	1.29%
Republic of Korea	187.94	27.18	215.12	1.21%
Iraq	90.98	115.29	206.27	1.16%
Pakistan	88.64	106.72	195.36	1.10%
South Africa	42.28	151.37	193.65	1.09%
Peru	18.02	175.28	193.30	1.09%
Afghanistan	60.80	128.36	189.16	1.07%
South Sudan	54.60	124.07	178.66	1.01%
Sudan	117.42	58.77	176.19	0.99%
Ukraine	54.10	100.33	154.43	0.87%
Democratic Republic of the Congo	39.30	105.40	144.69	0.82%
Panama	121.38	22.19	143.57	0.81%
Top 20	3,747.26	2,629.67	6,376.93	36.00%
Grand total	8,708.92	9,003.61	17,712.53	100%

Some countries in the top 20 table have shown decreases in procurement in 2016. Due to changes in reporting methodology²⁷, Afghanistan is now ranked 15th, compared to 3rd in 2015. Procurement from Sudan showed a decrease of 38 per cent in 2016²⁸, where the majority of this is due to a decrease in procurement of transportation services and in food by WFP. Another contributing factor is a decrease in fuels procurement by UNPD. Procurement from Ethiopia also showed a large decrease in 2016, with a drop in procurement volume of 21.3 per cent since 2015²⁹, which was mainly due to less procurement of transportation services from WFP and UNPD.

For a detailed overview of procurement volume trends, types of goods and services procured, as well as the share of UN procurement for each of the countries listed in Table 2, please refer to the procurement profiles of these countries available from page 72 onwards.

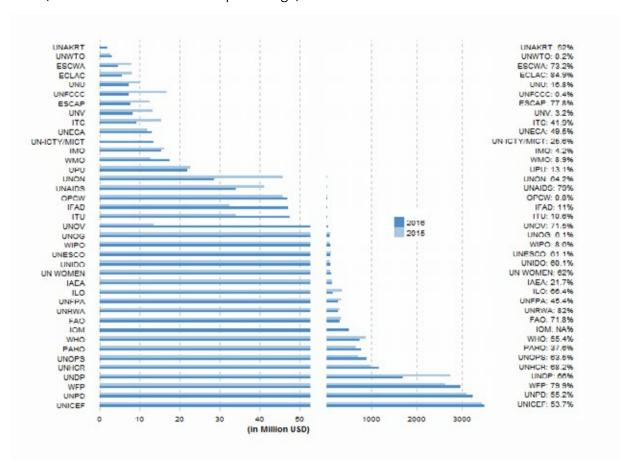
²⁷ The removal of UNDP NIM as explained in the methodology.

²⁸ Adjusting for the UNDP NIM by comparing with 2015 without NIM as well.

²⁹ Adjusting for the UNDP NIM by comparing with 2015 without NIM as well.

Procurement by organizations of the UN system in 2015 and 2016

Figure 4. Total procurement by UN organizations, and the share of procurement from countries with economies in transition, developing countries and least developed countries, in 2015 and 2016 (in millions of US dollars and percentage)



The total procurement volume of the UN system has increased by \$137.2 million in 2016³⁰, but 18³¹ of the 39 reporting organizations reported a decline in their procurement volume. At the same time, six organizations saw their procurement volume increase by more than 20 per cent over their 2015 volume³². WFP³³ showed an increase of more than \$300 million from 2015 to 2016 and, together with

25

³⁰ The adjusted increase for 2016 was \$880.0 million, and is calculated as total UN increase for 2016 excluding new agencies (IOM, UNAKRT, UNICTY/MICT) and UNDP NIM data in 2015 as the inclusion of these volumes will distort the comparison between the years.

³¹ Figure 4 shows that 19 agencies had a decrease in procurement, as it includes UNDP, who in fact had an increase of \$241.2 million over 2015, when the NIM data is excluded in 2015 as well.

³² For a detailed list of procurement of goods and services by UN organization, please refer to table 'Total procurement by UN organization' available on page 125.

³³ The increase in procurement volume for WFP is entirely attributable to an increase in food procurement due to Level 3 Emergencies particularly in Southern Africa and Nigeria.

UNDP, UNHCR and UNOPS, they account for the majority of the adjusted increase in 2016³⁴. Figure 4 represents the procurement volume of individual UN organizations in 2015 and 2016. The figure also includes the percentage share of procurement from countries with economies in transition, developing countries and least developed countries for each organization³⁵.

Procurement from countries with economies in transition, developing countries and least developed countries

Figure 5 displays the procurement volume of the ten largest UN organizations³⁶, which as a group represented 89.4 per cent of the overall procurement volume of the UN system³⁷. The figure also shows the 2015 and 2016 share of agency procurement in percentage terms coming from countries with economies in transition, developing countries and least developed countries³⁸. In total, procurement by the top ten organizations from these countries increased by \$565.7 million, excluding UNDP, who had a decrease of \$1.1 billion due to the removal of the NIM information³⁹. Organizations are listed in descending order by total procurement volume in 2016.



³⁴ These four agencies accumulated an increase in procurement volume of \$954.9 million from 2015 to 2016.

³⁵ The right column in Figure 4 shows the percentage of the 2016 procurement volume from countries with economies in transition, developing countries and least developed countries.

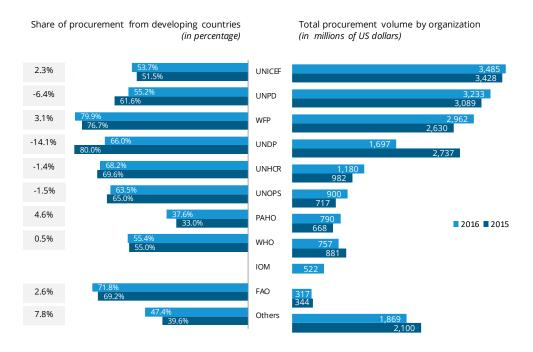
³⁶ In terms of procurement volume.

³⁷ A slight decrease from 90.2 per cent in 2015.

³⁸ IOM was not able to report on vendor countries this year, and therefore does not show any share of procurement coming from these countries.

³⁹ UNDP had an increase of \$241.2 million (17 per cent) in 2016, if NIM procurement is removed from 2015.

Figure 5. Procurement by organizations of the UN system from countries with economies in transition, developing countries and least developed countries, in 2015 and 2016



Procurement by segment of goods and services⁴⁰

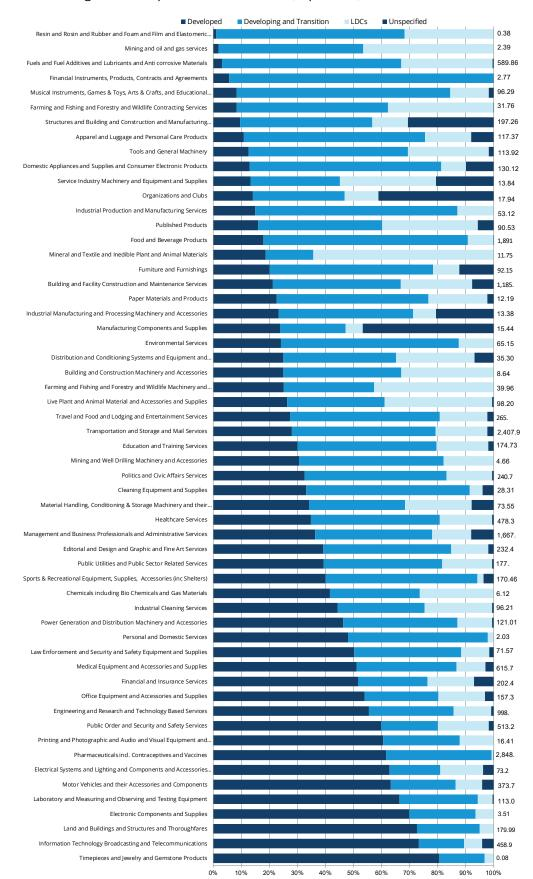
For the last 10 years, since 2006, the majority of the UN system's procurement has come from suppliers in countries with developing economies. The following category analysis provides an overview of the distribution of categories of goods and services, indicating which categories are predominantly procured from developed countries and which categories are predominantly procured from the group of developing economies.

In 2016, 30 different segments of goods and services were widely procured from countries with developing economies (Figure 6). For each of those 30 categories, at least 60 per cent of the procurement volume came from suppliers in countries with economies in transition, developing countries and least developed countries, which represented more than \$5.8 billion of the 2016 procurement volume. Eleven categories had more than 80 per cent of the procurement volume originating from countries with economy in transition, developing countries and least developed countries.

In contrast, nine different categories of goods and services were largely procured from countries with developed economies, representing more than \$2.6 billion of the 2016 procurement volume of the UN. For each of these nine categories, at least 60 per cent of the procurement volume was from developed countries. For more detailed analysis on categories procurement by the UN system, please see page 52.

⁴⁰ Unspecified goods and services are excluded from this analysis.

Figure 6. Distribution of categories of goods and services between developed, transition, developing and LDCs, including 2016 total procurement volume. (in per cent)



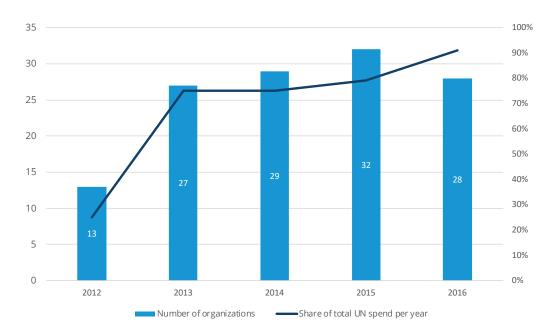
This year the report shows a larger percentage of procurement from suppliers where the country was not specified. This is due to IOM reporting for the first time this year, as they are currently unable to provide information on vendor country.

Sustainable procurement in the UN System

UN organizations, with their purchasing power of almost \$18 billion per year, have the potential to send an important signal to the market in favour of sustainable development.

As in previous years, this year's Annual Statistic Report on UN procurement includes a section on sustainable procurement(SP)⁴¹, which provides insights on the extent to which sustainability considerations were integrated into the procurement processes of various UN organizations⁴².

Figure 7. Organizations reporting on sustainable procurement, 2012-2016 (In number of organizations & share of total UN spend per year)



This year's data showed that sustainability considerations continued to play an important role in procurement decisions conducted within the UN system. In 2016, the number of UN organizations reporting on SP issues decreased from 32 to 28 over the previous year. However,

29

⁴¹ Sustainable Procurement is defined as "practices that integrate requirements, specifications and criteria that are compatible and in favor of the protection of the environment, of social progress and in support of economic development, namely by seeking resource efficiency, improving the quality of products and services and ultimately optimizing costs." Source: UN High Level Committee on Management Procurement Network (HLCM, PN) and adopted in Vienna, February 2009.

⁴² The information for this section of the report was developed through the use of a voluntary survey that was conducted in parallel with the data collection process for the ASR.

the procurement spend of reporting organizations accounted for approximately 91 per cent of the total 2016 UN spend, as compared to only 79 per cent in 2015.

In 2016, UN organizations continued to focus on formalizing their high-level commitment to sustainable procurement. Sixty-four per cent of reporting organizations had either already adopted or were planning to adopt a sustainable procurement policy, while 54 per cent of them had either implemented or were planning to implement a sustainable procurement strategy.

In addition, the data for 2016 showed that all reporting organizations had implemented some sort of SP initiative. The use of whole-life costing in financial evaluations remained the most commonly used action. Sustainability criteria continued to be included to a large extent in tenders. Interestingly, environmental and economic considerations were applied to the same extent in tenders, while social considerations, despite a relative share increase of 7 per cent compared to 2015, continued to lag slightly behind.

With regard to internal capacity building initiatives, reporting organizations noted a slight decrease in their focus on training personnel, favouring instead other types of investments, such as hiring SP professionals or developing new tools. The data gathered also showed that the reporting organizations continued to collaborate with suppliers, in order to enhance sustainability in their supply chains. However, verification of supplier adherence to the UN Supplier Code of Conduct (UNSOC)⁴³ decreased over the previous year.

Procurement from UNGC participants increased slightly, both in relative and absolute terms, reaching 22 per cent of the total procurement volume of the reporting organizations. As in previous years, the change was not uniform across different regions. The most prominent increase was observed in Africa, where the procurement from UNGC suppliers more than tripled, reaching 16 per cent of the region's total procurement volume.

Finally, it should be noted that measurement and reporting continued to be an important challenge in assessing the application of sustainability criteria in tenders, especially for technical procurement categories.



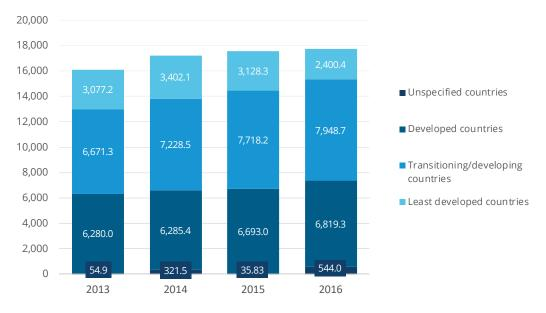
⁴³ See: https://www.un.org/Depts/ptd/about-us/un-supplier-code-conduct

PROCUREMENT FROM
COUNTRIES WITH
ECONOMIES
IN TRANSITION,
DEVELOPING COUNTRIES
AND LEAST DEVELOPED
COUNTRIES

Total procurement by country groupings

The 2030 Agenda for Sustainable Development, adopted by the international community through General Assembly Resolution A/RES/70/1 (2015) in New York in September 2015, sets out an ambitious path through 17 Sustainable Development Goals (SDGs) to eradicate poverty, fight inequalities and tackle climate change, while ensuring that no one is left behind⁴⁴. Nearly half of the population of the 48 LDCs remained in extreme poverty as the UN took on this global challenge in 2016. The ASR has reported an increase in procurement to the UN system from both developing countries and countries with economies in transition since the 2005 report. Last year, the ASR begun to report on an additional country grouping – least developed countries – where shortfalls identified from SDG targets are the greatest.

Figure 8. United Nations procurement from developed countries, countries with economies in transition and developing countries, and LDCs, 2013-2016 (in millions of US dollars)



In 2016, procurement from countries with economies in transition, developing countries and LDCs combined has increased by \$706.5 million⁴⁵, while procurement from LDCs decreased by \$176.9 million⁴⁶ over the same period. In Figure 9, when looking at the proportion of procurement for these groups combined as a proportion of the total procurement, the share of economies in transition, developing economies and LDCs has decreased from 61.7 per cent to 58.5 per cent,

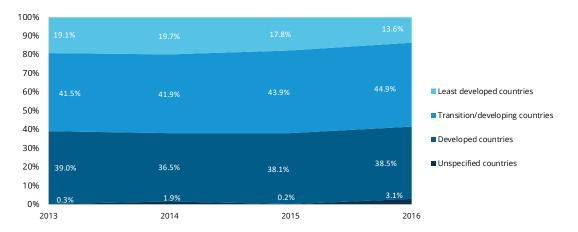
⁴⁴ For more information on the UN SDGs, please visit www.sustainabledevelopment.un.org/sdgs.

⁴⁵ Adjusting for the UNDP NIM by comparing with 2015 without NIM as well.

⁴⁶ Adjusting for the UNDP NIM by comparing with 2015 without NIM as well.

driven by the decrease for LDCs, from 17.8 per cent in 2015 to 13.6 per cent in 2016 (Figure 9)⁴⁷. It is important to note that the decrease of LDCs looks larger and the increase of transition and developing countries looks smaller due to the UNDP NIM extraction. The share of developing countries and economies in transition alone has been steadily increasing over the last three years, from 41.5 per cent in 2013 to 44.9 per cent in 2016.

Figure 9. UN procurement from developed countries, countries with economies in transition and developing countries, and LDCs, 2013-2016 (in percentage)



The distribution of goods and services procurement differs between the different country groupings (Figure 10). For developed countries, developing countries and countries with economies in transition, the distribution between goods and services has remained consistent with a slight weight on goods at around 53 per cent over the last four years. For LDCs, the distribution between services and goods has also been consistent at 70/30 per cent as the UN procures significantly more services than goods from these countries. The drop in services in 2016 can be explained by the extraction of the UNDP NIM data, which is predominantly services.



⁴⁷ If we adjust for the NIM in the 2015 data as well, we can see that the share of procurement from all developing economies decreased by 0.7 per cent, and the share of LDCs decreased by 2.3 per cent.

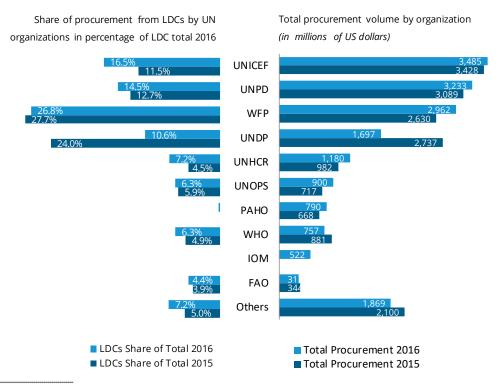
Figure 10. UN procurement of goods and services from developed countries, countries with economies in transition and developing countries, and LDCs, 2013-2016 (in percentage)



Procurement from countries with economies in transition, developing countries and LDCs combined, by largest UN organizations

Figure 11 displays the top ten UN organizations in procurement volume in 2016⁴⁸, as well as their share of UN LDCs procurement volume in 2015 and 2016. Organizations are listed in descending order by total procurement volume in 2016.

Figure 11. Procurement by top ten organizations of the UN system from LDCs in 2016



⁴⁸ Ranking is based on the individual organizations procurement volume in relation to the total UN procurement volume, 2016.



Together, this top ten represented 89.4 per cent of the overall procurement volume of the UN system in 2016 and 92.8 per cent of the UN system's procurement from LDCs. Procurement from LDCs decreased by \$194.5 million from the top ten organizations compared to 2015 (excluding UNDP NIM).

Country group procurement by category

In 2016, UN organizations reported 29 per cent of their procurement volume on a UNSPSC® segment level, with the remaining 71 per cent reported on family level or lower, which provides further details into the categories of goods and services procured. This is an improvement in granularity compared to last year when 66 per cent of the procurement data was reported at a more detailed level and 34 per cent at UNSPSC® segment level. Overall, procurement was reported against all 57 UNSPSC® segments and 380 families, out of a possible 486 families⁴⁹.

Figure 12⁵⁰ looks at the UN system's procurement volume at a UNSPSC® segment level, articulating procurement into five high-level segment groups. The figure shows that procurement from developed countries is dominated by services and end-use products, with a combined share of 92 per cent. Procurement from countries with economies in transition and developing countries follow a similar distribution, where services and end-use products together made up 90 per cent of total volume, although these countries have a slightly larger share of raw materials (5 per cent versus 1 per cent) compared to developed countries. For LDCs, procurement of end-use products have a significantly smaller share of the total volume (18 per cent) compared to both the other country groups, whilst the share of procurement of raw material and services is higher compared to the other country groups.



⁴⁹ UNSPSC® 'segment' is the highest level of the category hierarchy, with 'family' representing the next highest level. In all, UNSPSC® has four hierarchy levels.

⁵⁰ If we compare the figure to last year, we can see that for all groups, the share of unspecified goods and services is significantly lower, due to the extraction of the UNDP NIM this year.

Figure 12. Procurement from developed countries, countries with economies in transition and developing countries and LDCs by UNSPSC® groups, in 2016. (in percentage)

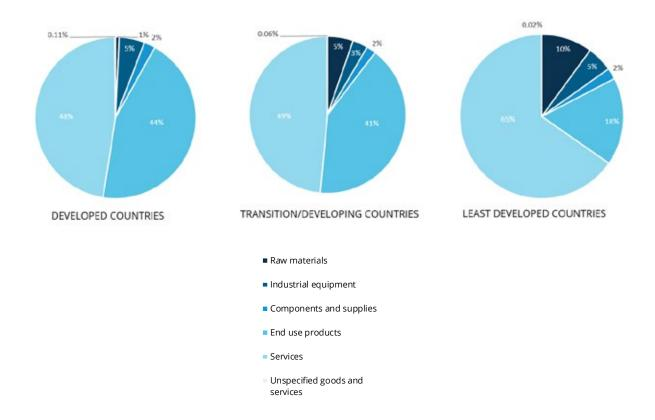
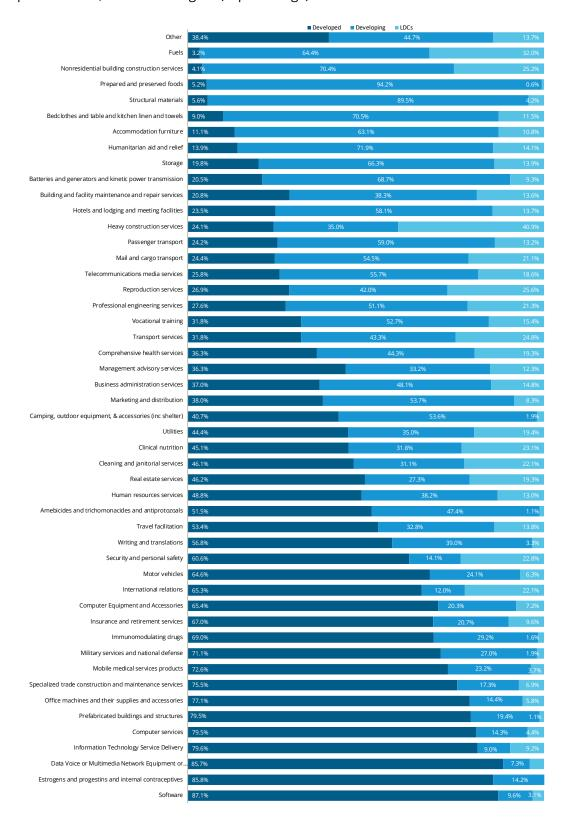


Figure 13 shows the distribution of 48 UNSPSC® categories at a family level, each accounting for \$50 million or more in UN procurement volume in 2016. At this more detailed family level, a few categories stand out with a particularly high share of procurement from developed countries or countries with economies in transition and developing countries, and LDCs.

Of the 48 UNSPSC® categories displayed, 19 have more than 50 per cent of their total volume originating from developed countries. Seventeen of the UNSPSC® categories have more than 50 per cent of their procurement volume from both developing countries and countries with economies in transition, and a total of 29 UNSPSC® family categories have more than half of their total procurement volume coming from countries with economies in transition, developing countries and LDCs combined.

Figure 13. Distribution of procurement between developing countries, countries with economies in transition and developing countries, and LDCs by UNSPSC® family categories⁵¹ sorted by share of developed countries, smallest to largest (in percentage)



⁵¹ Volume above \$50 million.

LDCs supplying UN organizations

The classification of LDCs was officially established by the UN General Assembly in 1971 as the UN began to focus on the most vulnerable and disadvantaged members of the UN system. Special measures were incorporated in favour of LDCs in the International Development Strategy for the UN in the 1970s. The First United Nations Conference on the LDCs was held in Paris in 1981, adopting a new programme of action for LDCs. Continuing on that decision, the Programme of Action for the Least Developed Countries for the Decade 2011-2020 was adopted by the Fourth UN Conference on the Least Developed Countries in Istanbul from 9 to 13 May 2011. The current list of LDCs includes 48 countries⁵², and they comprise more than 880 million people (approximately 12 per cent of world's population), but account for less than 2 per cent of world's GDP and about 1 per cent of the global trade in goods.

In total, the UN system's procurement of goods and services from LDCs represented 13.6 per cent of the overall UN procurement volume in 2016 (Table 3). The largest countries in terms of supply to the UN are Ethiopia, Afghanistan and South Sudan. For more information on what the UN procured from these countries, please see the country profile pages for the respective country⁵³.

The ten largest categories procured from LDCs represent 74 per cent of the total UN volume procured from these countries. A further analysis of the ten largest categories of goods and services procured from LDCs (Table 4), shows that the largest procurement volume for services is: cargo and passenger transportation (18 per cent); building and maintenance services (13 per cent): and management and admin services (10 per cent). Procurement of goods from LDCs is mainly focused on fuels (8 per cent), food (7 per cent) and medical equipment (3 per cent).



⁵² For list of the 48 countries, please see annex II

⁵³ Available at 74,71 and 86 respectively

Table 3. LDCs supplying UN organizations in 2015 and 2016 (in millions of US dollars and percentage)

Least Developed Countries	Goods 2015	Services 2015	2015 Total	% of Total 2015	Goods 2016	Services 2016	2016 Total	% of Total 2016
Ethiopia	97.8	225.8	323.6	1.84%	93.7	155.4	249.1	1.41%
Afghanistan	47.8	580.2	628.0	3.57%	60.8	128.4	189.2	1.07%
South Sudan	39.7	159.3	199.0	1.13%	54.6	124.1	178.7	1.01%
Sudan	170.4	115.9	286.3	1.63%	117.4	58.8	176.2	0.99%
Democratic Republic of the Congo	37.0	79.2	116.2	0.66%	39.3	105.4	144.7	0.82%
Uganda	45.7	79.0	124.7	0.71%	36.6	85.6	122.2	0.69%
Mali	35.5	87.0	122.5	0.70%	21.2	90.6	111.8	0.63%
Yemen	24.6	60.1	84.6	0.48%	32.4	75.5	107.9	0.61%
Senegal	17.8	46.9	64.7	0.37%	20.3	74.7	95.1	0.54%
Malawi	23.5	27.7	51.2	0.29%	38.8	32.8	71.6	0.40%
Chad	15.9	50.7	66.6	0.38%	24.0	43.2	67.1	0.38%
Somalia	13.3	58.5	71.8	0.41%	9.1	54.7	63.7	0.36%
Haiti	15.6	40.7	56.2	0.32%	21.3	40.3	61.5	0.35%
United Republic of Tanzania	28.9	43.5	72.4	0.41%	21.5	36.0	57.5	0.32%
Myanmar	26.2	27.8	54.0	0.31%	24.0	33.5	57.5	0.32%
Niger	31.3	26.5	57.9	0.33%	29.3	24.3	53.7	0.30%
Mozambique	8.9	18.6	27.5	0.16%	18.6	30.5	49.1	0.28%
Zambia	20.0	16.1	36.2	0.21%	10.9	31.7	42.6	0.24%
Nepal	17.8	48.7	66.5	0.38%	9.3	33.3	42.6	0.24%
Bangladesh	15.9	39.6	55.6	0.32%	11.9	30.6	42.5	0.24%
Central African Republic	18.8	18.8	37.6	0.21%	16.5	24.9	41.3	0.23%
Madagascar	12.8	16.8	29.6	0.17%	20.5	18.6	39.2	0.22%
Liberia	39.7	56.9	96.6	0.55%	8.3	29.4	37.8	0.21%
Burkina Faso	16.5	22.8	39.2	0.22%	10.2	24.6	34.8	0.20%
Guinea	14.6	50.6	65.2	0.37%	7.2	25.0	32.2	0.18%
Rwanda	15.3	16.7	32.0	0.18%	16.6	15.0	31.6	0.18%
Sierra Leone	18.3	43.2	61.5	0.35%	5.8	23.8	29.5	0.17%
Burundi	11.3	17.3	28.7	0.16%	8.0	19.4	27.4	0.15%
Djibouti	2.5	23.1	25.7	0.15%	2.7	17.1	19.8	0.11%
Benin	6.2	14.6	20.8	0.12%	12.1	7.2	19.3	0.11%
Cambodia	3.6	15.2	18.9	0.11%	5.8	10.3	16.1	0.09%
Togo	1.5	8.1	9.6	0.05%	0.8	9.6	10.4	0.06%
Lao People's Democratic Republic	4.1	11.2	15.3	0.09%	3.1	7.3	10.3	0.06%
Mauritania	3.9	9.7	13.6	0.08%	3.5	6.7	10.2	0.06%
Angola	1.4	4.6	5.9	0.03%	1.8	7.5	9.2	0.05%
Timor-Leste	1.3	4.8	6.1	0.03%	1.3	7.1	8.4	0.05%
Guinea Bissau	2.5	7.8	10.4	0.06%	2.5	5.3	7.8	0.04%
Lesotho	1.4	5.5	6.8	0.04%	3.5	3.4	6.9	0.04%
Gambia	2.0	6.0	8.0	0.05%	2.1	3.9	6.0	0.03%
Solomon Islands	1.3	2.2	3.5	0.02%	2.5	2.0	4.5	0.03%
Comoros	1.5	4.3	5.9	0.03%	0.7	2.3	3.0	0.02%
Eritrea	2.1	5.8	8.0	0.05%	0.6	2.0	2.5	0.01%
Equatorial Guinea	1.4	2.8	4.2	0.02%	0.5	1.6	2.2	0.01%
Vanuatu	0.4	2.9	3.3	0.02%	0.4	1.5	1.9	0.01%
Sao Tome and Principe	0.5	1.9	2.5	0.01%	0.3	1.4	1.7	0.01%
Bhutan	1.5	1.3	2.9	0.02%	0.4	1.2	1.6	0.01%
Kiribati	0.1	0.7	0.7	0.00%	0.0	0.4	0.5	0.00%
Tuvalu	0.0	0.5	0.48	0.00%	0.0	0.0	0.0	0.00%
Least Developed Countries								
Grand Total	8,620.1	8,955.2	17,575.3		8,708.9	9,003.6	17,712.5	



Table 4. Top ten goods and services procured by the UN system from LDCs in 2016 (in percentage)

Procurement from LDCs		
Top 10 Categories	Total	% of LDC total
Transportation and Storage and Mail Services	441.9	18.41%
Building and Facility Construction and Maintenance Services	301.5	12.56%
Management and Business Professionals and Administrative Services	232.0	9.66%
Fuels and Fuel Additives and Lubricants and Anti corrosive Materials	192.6	8.02%
Food and Beverage Products	174.7	7.28%
Engineering and Research and Technology Based Services	133.7	5.57%
Public Order and Security and Safety Services	93.2	3.88%
Healthcare Services	89.6	3.73%
Medical Equipment and Accessories and Supplies	63.3	2.64%
Travel and Food and Lodging and Entertainment Services	45.2	1.88%
Top 10 Total	1,767.6	73.64%
Grand Total LDC	2,400.4	



SUSTAINABLE PROCUREMENT IN THE UN SYSTEM

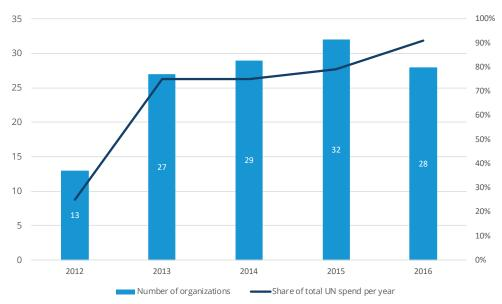
Introduction



Sustainable Procurement practices integrate requirements, specifications and criteria that are compatible and in favour of the protection of the environment, of social progress and in support of economic development, namely by seeking resource efficiency, improving the quality of products and services, and ultimately optimizing costs.⁵⁴

UN organizations, with a purchasing power of almost \$18 billion per year, have the potential to send a signal to the market in favour of sustainable development. In 2016, sustainability consideration continued to play an important role in procurement decisions conducted within the UN system. The following results were collected through a voluntary survey on Sustainable Procurement (SP), which was submitted by 28 UN organizations versus 32 in 2015. Of the 28 that submitted this year, 3 organizations reported for the first time, while 25 of the original 32 from 2015 continued to report⁵⁵.

Figure 14. Organizations reporting on sustainable procurement (in number of organizations & share of total UN spend per year)



The procurement spend of reporting organizations in 2016 accounted for approximately 91 per cent of the total 2016 UN spend of \$17.7 billion, as compared to 79 per cent in 2015⁵⁶ (Figure 14). In addition, 67 per cent of reporting organizations indicated at least one new development since the last survey in their efforts to implement SP. Examples provided included the development of new SP reporting tools, key performance



⁵⁴ United Nations High-Level Committee on Management Procurement Network (HLCM-PN) (2009) – Sustainable Procurement Statement, Adopted by the HLCM Procurement Network meeting in Vienna, February 2009.

⁵⁵ Organizations that chose not to report this year cited resource constraints and changes to their current ERP system as the main reasons for not submitting information.

⁵⁶ The observed increase in the procurement spend of reporting organizations as a share of the total UN spend is mainly due to the fact that almost all UN organizations with large procurement spend responded to the SP survey this year.

indicators, as well as other actions, such as the inclusion of environmental considerations in the evaluation criteria of tenders, and the use of standard sustainability specifications for categories such as Information and communication technology (ICT), lighting and furniture.⁵⁷

Policy and strategy

The inclusion of sustainability considerations into an organization's procurement policy and strategy can enable personnel, suppliers and other stakeholders to achieve a high level of commitment to more sustainable procurement practices, by providing the foundations and frameworks for action.

In 2016, 64 per cent of reporting organizations noted having already adopted or planning to adopt a formal procurement policy that includes sustainability considerations, while 54 per cent noted having already adopted or planning to adopt a procurement strategy that includes sustainability considerations (Figure 15). This information was further reinforced by the sustainable procurement outlook for 2017⁵⁸, which showed that reporting organizations have placed a high priority on the development of SP policies and strategies for the coming year.

Lastly, more than 28 per cent of reporting organizations also noted establishing or planning to establish measurable sustainability targets or objectives in their procurement processes.



Figure 15. SP policy, strategy and sustainability targets (2016)⁵⁹ (in percentage of reporting organizations)



⁵⁷ In line with efforts to develop a clear understanding of the extent to which sustainable procurement practices are being implemented within the UN system, this year, several questions included in the voluntary survey were modified, while others were removed and new ones were added. These adjustments were made following inputs received from several organizations at the end of the previous reporting cycle. Where possible, comparisons to previous years' data have been provided in the report.

⁵⁸ The sustainable procurement outlook for 2017 is presented on page 50 of this report.

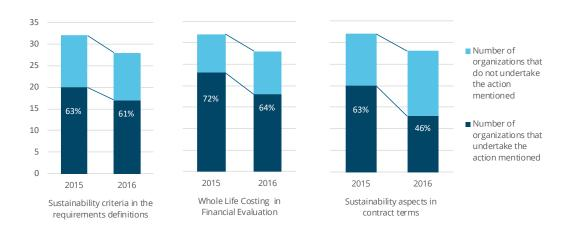
⁵⁹ The question used to generate this graph was modified significantly from the previous year to enhance the clarity and accuracy of the responses, and to further probe the extent to which sustainability considerations were applied in the processes of reporting agencies. As a result, comparative information for previous years was not available.

SP integration in the procurement process

Sustainability considerations can be integrated at different stages of the procurement process. Following the methodology used in the 2015 report, the framework for determining the efforts of reporting organizations to integrate sustainability in the procurement process included three key areas: embedding criteria into the requirements definitions of tenders⁶⁰, using whole life costing⁶¹ in the financial evaluation of tenders and including sustainability aspects in contract terms.

In 2016, the most common action taken by reporting organizations continued to be the use of whole life costing in the financial evaluation, followed by the integration of sustainability criteria in requirements definitions. Importantly, however, a portion of reporting organizations reduced the application of these measures in their tenders over the previous year, with the most notable reduction being found in the inclusion of sustainability aspects in contract terms, which noted a relative share decrease of 27 per cent (Figure 16)⁶².

Figure 16. Estimated SP integration in the procurement process (2015-2016) (in a percentage of reporting organizations by type of activity)



This year, for the first time, the voluntary survey distinguished between two categories of procurement for the inclusion of sustainability criteria in requirements definitions: technical and administrative. The procurement for technical categories included procurement for project-related needs in field locations, while administrative categories included office needs such as furniture, ICT and paper⁶³. The data submitted noted that reporting organizations increasingly included sustainability considerations in the procurement process for administrative categories, with 53 per cent stating that sustainability considerations were included in more than 20 per cent of the requirements definitions of their tenders.

⁶³ These two categories are general descriptions. They do not correspond to the taxonomy of the UNSPSC®.



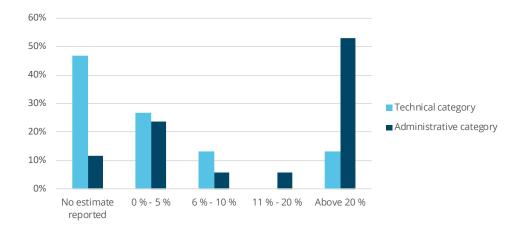
⁶⁰ The general purpose of a requirements definition is to identify the precise needs of the requisitioner and to determine the best solution to meet those needs, in a way that will facilitate the procurement process.

⁶¹ Whole-life costing as defined in the survey was "the sum of all recurring and one-time costs over the full lifespan of a good, service, structure, or system. It includes purchase price, installation cost, operating costs, maintenance and repair/upgrade costs, and remaining residual or salvage value at the end of ownership or its useful life."

⁶² While additional data were not available at the time of writing this report to clearly identify a rationale for the decrease from 2015-2016, this could be explained by several things including, but not limited to, political uncertainty, enhancements made to internal measurement and reporting systems that improved the accuracy of their reporting, changes to personnel or other factors.

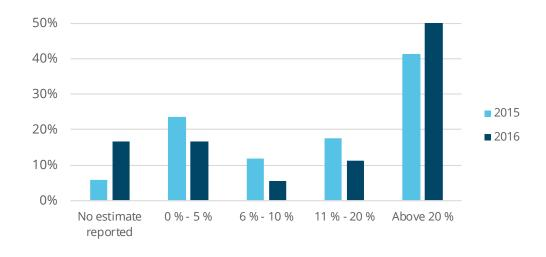
With regard to the inclusion of similar considerations for technical procurement categories, the data submitted noted that this was less pronounced (Figure 17). Importantly, data availability for these technical categories was also highlighted as an important challenge, with 47 per cent of reporting organizations not being able to provide estimates.

Figure 17. Integration of SP considerations in requirements definitions (2016)⁶⁴ (in percentage of reporting organizations and their respective tenders)



Regarding the adoption of whole life costing in the financial evaluation of tenders, the data gathered showed that reporting organizations continued to employ this tactic as part of their procurement processes (Figure 18). Half of the reporting organizations noted that this practice was applied in 20 per cent or more of their tenders; this accounted for a relative share increase of 9 per cent over 2015 data. Importantly, data availability was also reported as a challenge, with 17 per cent of the organizations not being able to estimate the extent to which whole life costing was included in the financial evaluations of their tenders.

Figure 18. Integration of whole life costing in financial evaluations for tenders (2015-2016) (in percentage of reporting organizations and their respective tenders)

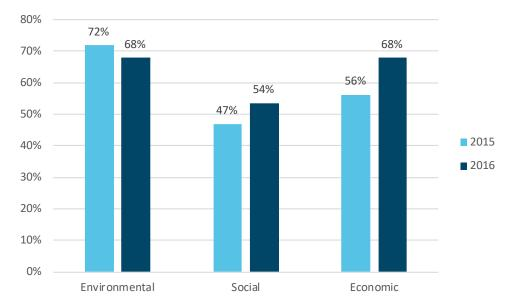


64 Since the distinction between technical and administrative categories of procurement was introduced for the first time in this year's SP survey, comparative information for previous years was not available.



In 2016, reporting organizations noted several changes with regard to the types of sustainability considerations used in their tenders. Overall, environmental and economic considerations were applied to the same extent in the tenders of UN organizations, while social considerations, despite a relative share increase of 7 per cent compared to 2015, continued to lag slightly behind (Figure 19).

Figure 19. Integration of SP considerations in procurement tenders (2015-2016) (in share of reporting organizations and their respective tenders)



Internal capacity development

Internal capacity development can be an important enabler for organizations to successfully integrate sustainability considerations into their procurement processes. In 2016, reporting organizations noted that current or planned SP training interventions decreased from 69 per cent to 57 per cent (Figure 20)⁶⁵. Importantly, 11 of the reporting organizations also noted that in 2016, they made several investments in other activities to enhance their internal capacity on SP. Some notable examples provided included the recruitment of additional SP professionals and the development of new online tools to facilitate the incorporation of sustainability criteria in tenders.

65 While additional data were not available at the time of writing this report to clearly identify a rationale for the decrease from 2015-2016, this could be explained by budget decreases or uncertainty, or due to the fact that existing personnel were previously trained.

35 30 16% 11% Planned for next year 20 53% 46% Pres No 31% 43%

Figure 20. SP training interventions (2015-2016) (in number and percentage of reporting organizations)

Supply chain development

Suppliers can play an important role for the advancement of more sustainable practices. Through the UN Supplier Code of Conduct (UNSOC)⁶⁶, the UN has summarized its expectations of all suppliers in terms of labour and human rights, protection of the environment and ethical conduct. Ensuring that suppliers comply with the Code of Conduct and collaborating with them to enhance sustainability practices can help UN organizations address potential and current sustainability risks throughout the entire supply chain.

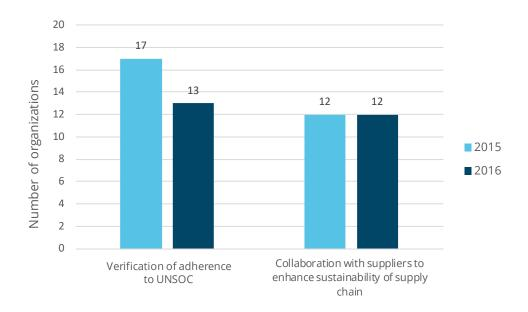
2016

From the available data for 2016, verification of supplier adherence to the UNSOC noted a relative share decrease of 7 per cent over the previous year (Figure 21). Reporting organizations noted that active verification primarily included the maintenance of a UNGM roster and/or the use of a supplier questionnaire. In addition, 12 organizations noted that they actively collaborated with suppliers to enhance the sustainability of their supply chains, namely by undertaking common efforts towards reducing packaging and increasing transport efficiency.

66 See: https://www.un.org/Depts/ptd/about-us/un-supplier-code-conduct.

2015

Figure 21. Supplier engagement on sustainability (2015-2016) (in number of reporting organizations by type of engagement activity)



UN procurement from Global Compact participants

UNGC is the world's largest corporate sustainability initiative, calling on companies to align their strategies and operations with universal principles on human rights, labour, environment and anti-corruption, and urging them to take actions that promote sustainable development. All UN vendors, regardless of their size or location, are actively encouraged to align with the UNGC's ten principles⁶⁷ and become UNGC participants⁶⁸. Participation in the UNGC is voluntary and depends upon the submission of an annual report outlining the commitment to continuous improvement of the participant in adherence to the UNGC's principles during the previous year and actions undertaken to advance sustainability.

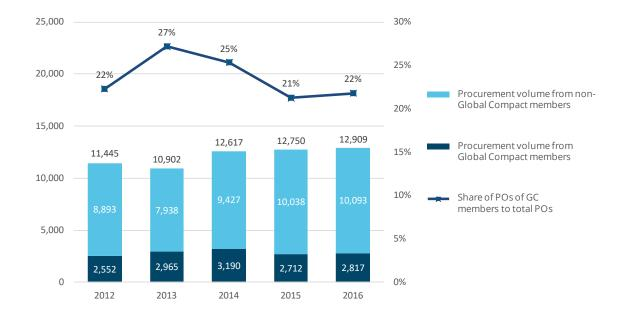
For the tenth consecutive year, as part of the voluntary survey on sustainable procurement, the ASR included a separate section on UN suppliers' participation in the UNGC. Overall, the data for 2016 noted that the procurement from UNGC participants increased in both absolute and relative terms (Figure 22). More concretely, UN organizations procured goods, services and works for \$2.8 billion from UNGC participants, or 22 per cent of the total procurement volume of the UN system for the last year.



⁶⁷ For more information on the UN Global Compact principles, please see: https://www.unglobalcompact.org/what-is-gc/mission/principles

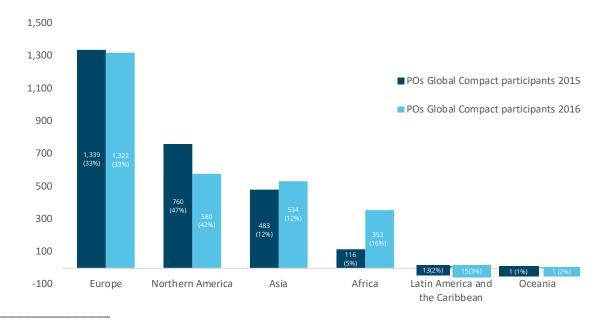
⁶⁸ UNGC participants are required to make a public commitment to sustainability and to report annually on their progress, through the development of a Communication on Progress Report, which is submitted directly to the UNGC.

Figure 22. Share of UN procurement from Global Compact participants (2012-2016)⁶⁹ (in millions of US dollars and percentage of total UN procurement, for orders > \$30,000)



With regard to regional differences, the observed increase in the procurement from UNGC participants, however, was not equally distributed across all regions (Figure 23). For example, while the share of procurement from UNGC participants decreased in Northern America, it more than tripled in Africa, reaching 16 per cent of the procurement volume for this region in 2016.

Figure 23. Share of UN procurement from Global Compact participants by region (2015-2016)⁷⁰ (in millions of US dollars and percentage of procurement by region, based on orders >\$30,000)

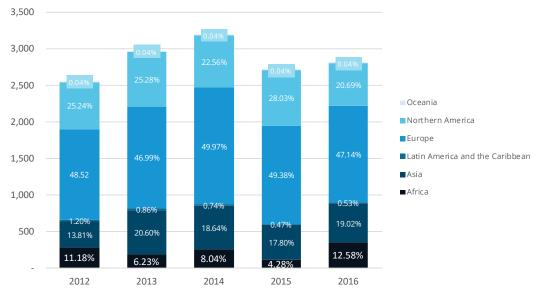


69 Purchase orders from suppliers whose names were removed (for example due to security concerns), or whose country of origin was not specified, were excluded from this analysis.

70 ibid

Europe and North America continued to be major regions of origin for UNGC participant-suppliers (68 per cent of the total UNGC procurement volume for the last year), while Asia and Africa is steadily increasing (Figure 24).

Figure 24. Regional breakdown from Global Compact participants (2011-2015)⁷¹ (in millions of US dollars and percentage of GC procurement by region, based on orders >\$30,000)

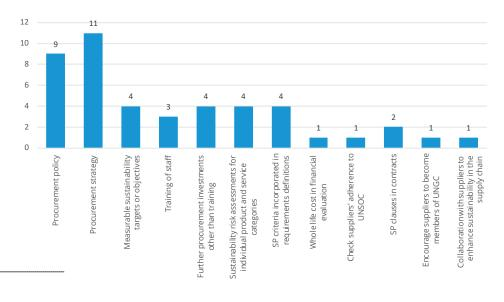


Sustainable procurement outlook for 2017

SP can play an important role in the efforts of the UN system to contribute to sustainable development, and it continues to evolve within the UN system. In total, 36 per cent of the 2016 reporting organizations noted tangible ways in which the implementation of SP practices in their work will support the advancement of the SDGs. Examples provided included the mainstreaming of SDG objectives into procurement activities and the empowerment of smalland medium-sized enterprises, as well as women-owned businesses through procurement.

In addition, the planned SP activities for 2017 showed that priority will continue to be given to high-level commitment, through the development of new procurement policies and strategies incorporating sustainability considerations (Figure 25).

Figure 25. Planned SP activities for 2017 (in number of reporting organizations by type of activity)



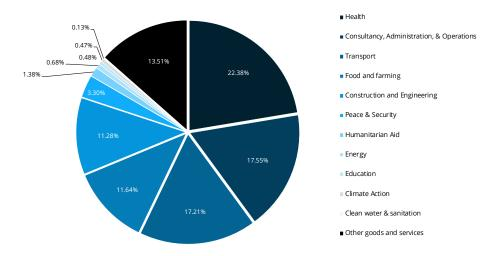
71 ibid 69

PROCUREMENT BY SECTORS AND CATEGORIES OF GOODS AND SERVICES

Total procurement by sectors of goods and services

Procurement of goods and services by the UN system fall into a wide variety of categories, which can be grouped into sectors that relate to different areas of procurement. The sectors of categories are in line with the current focus areas within the UN and its procurement operations, and have not changed since last year. Each sector includes goods and services categories from different UNSPSC® segments and families. Figure 26 shows the distribution of UN system procurement across the largest sectors of goods and services categories.

Figure 26. Distribution of UN procurement by sector, 2016 (in percentage of total 2016 volume)



In 2016, the health sector continued to be the largest sector in terms of procurement volume (which includes procurement of pharmaceuticals, healthcare services, and medical and laboratory equipment) with a share of 22.4 per cent of overall procurement last year, which is a decrease of 0.6 percentage points over the 2015 share.

Table 5. Procurement by sectors, 2016 (in millions of US dollars and percentage)

Sector 2016	Total UN	% of Total
Health	3,964.4	22.38%
Consultancy, Administration, & Operations	3,108.6	17.55%
Transport	3,047.6	17.21%
Other goods and services	2,393.4	13.51%
Food and farming	2,061.1	11.64%
Construction and Engineering	1,997.6	11.28%
Peace & Security	584.9	3.30%
Humanitarian Aid	243.7	1.38%
Energy	121.0	0.68%
Education	84.2	0.48%
Climate Action	83.4	0.47%
Clean water & sanitation	22.6	0.13%
Grand Total	17,712.5	

The second largest sector in 2016 was the consultancy, administration and operations sector, with 17.6 percentage points, an increase of 2.6 per cent over last year's result. The sector includes both goods and services either directly procured in relation to ongoing programmes and projects, or for administrative services or operations support to UN activities. The transport sector (transport services and motor vehicles) went from the second-largest sector of procurement in 2015 to the third largest sector for the UN system in 2016, despite an increase from 16.7 to 17.2 per cent of total procurement.

Food and farming (food, beverage, live plants and animals, farming accessories and services) increased from 10.1 per cent in 2015 to 11.6 per cent in 2016. This surpassed the construction and engineering sector (construction supplies and services, engineering services, structures), the fifth largest sector, which had a slightly smaller increase from 10.6 per cent in 2015 to 11.3 per cent in 2016.

The sixth sector in 2016 was peace and security, with an increase of 2 percentage points to 3.3 per cent in 2016. This sector and the remaining five sectors (humanitarian aid, climate action, energy, education, and clean water and sanitation) were added to the report last year, in an attempt to align with procurement focus areas and to reflect the new SDGs. The remaining five sectors together represent approximately 3 per cent of total UN procurement in 2016.

Other goods and services represented 13.5 per cent of the total in 2016, compared to 20.5 per cent in 2015; this decrease is attributable to the extraction of NIM data in this year's report. Table 6 shows a breakdown of the different categories included in the other goods and services sector, the main category being fuel with 24 per cent of the sector total.

Table 6. Top ten categories on UNSPSC® family level within the other goods and services procurement sector, 2016 (in millions of US dollars and percentage)

Categories (UNSPSC® family level)	Total UN	Share of sector total (%)
Fuels	576.5	24.09%
Computer Equipment and Accessories	196.1	8.19%
Camping, outdoor equipment & accessories(inc. shelter)	112.1	4.69%
Data Voice or Multimedia Network Equipment or Platforms	101.4	4.24%
Writing and translations	98.8	4.13%
Cleaning and janitorial services	80.8	3.38%
Bedclothes and table and kitchen linen and towels	79.6	3.32%
Software	64.1	2.68%
Reproduction services	61.3	2.56%
Laboratory and scientific equipment	42.4	1.77%
		59.0%
Sector Grand total	2,393.4	100.00%

Detailed procurement of the top five sectors by UNSPSC® family

This section of the report provides a more detailed analysis on categories procured, with focus on the five largest sectors. Combined, the five largest sectors of procurement account for 81 per cent (76 per cent in 2015) of total procurement in the UN system for 2016. In continuation, there will be an analysis of main categories, major supplier countries and the largest procuring organizations within each of the sectors.

The following analysis is based on goods and services categorization provided on UNSPSC® family level⁷². For 2016, more than 71 per cent of all reported UN procurement is provided on a more detailed level of the UNSPSC® classification, an improvement from last year when 66 per cent of the data was provided at this level. Twenty-nine per cent of reported data still remains on a more general level and will be displayed as 'general goods and services' within each sector.

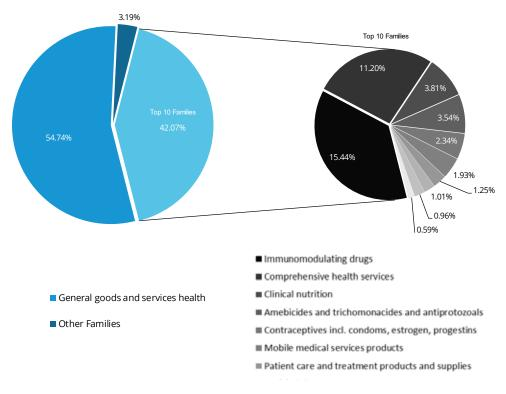


⁷² The UNSPSC® category classification system categorizes goods and services following a four-level hierarchy. 'Family' designates the second highest level of categorization, which classifies goods and services into more than 500 categories.

Health sector

The share of the top ten UNSPSC® family categories within the health sector represented 42 per cent of overall health procurement in the UN system in 2016 (Figure 27). Fifty-five per cent of the procurement volume for health procurement was not reported on a UNSPSC® family level, of which 93 per cent was UNICEF's health procurement, which consists predominantly of vaccines⁷³.

Figure 27. Health procurement within the UN system, total and top ten categories as share of total by UNSPSC® family, 2016. (in percentage)



The top ten family categories procured within the health sector are listed in order of procurement volume in Table 7. The table also provides information on the largest procuring organization, their procurement volume and the share of that organization within that individual category.

The table highlights that PAHO is procuring almost all immunomodulating drugs that the UN procures, which is the largest single category under the health sector. PAHO is also responsible for nearly all antiviral drugs procurement within the UN system. Comprehensive health services, the second largest category, are predominantly procured by WHO. Clinical nutrition is almost entirely procured by UNICEF, and contraceptives are nearly exclusively procured by UNFPA. The remaining top ten categories show a larger spread of the volume amongst UN organizations, but most of the health categories show a UN organization having a dominating volume within the specific category.

⁷³ Details provided by UNICEF.

Table 7. Top ten categories on UNSPSC® family level within the health procurement sector, 2016 (in millions of US dollars and percentage)

Categories (UNSPSC® family level)	Total UN	Largest Procuring Organization	Organization Amount	Share of organization (%)
Immunomodulating drugs	612.1	PAHO	579.4	94.64%
Comprehensive health services	444.2	WHO	389.6	87.72%
Clinical nutrition	151.1	UNICEF	151.0	99.98%
Amebicides and trichomonacides and antiprotozoals	140.2	UNDP	115.0	82.04%
Contraceptives incl. condoms, estrogen, progestins	92.9	UNFPA	92.7	99.73%
Mobile medical services products	76.3	UNDP	27.1	35.53%
Patient care and treatment products and supplies	49.6	UNDP	27.8	56.04%
Antiviral drugs	40.1	PAHO	40.0	99.91%
Hormones and hormone antagonists	37.9	UNDP	30.2	79.74%
Medical practice	23.5	UNPD	16.4	69.82%
Grand Total	3,964.4			

Five UN organizations are responsible for 93 per cent of all UN health procurement in 2016 (Table 8). The main procuring organization in this sector is UNICEF, with 55 per cent of the total volume. PAHO and WHO procure 16 and 12 per cent of all health goods and services respectively in 2016. UNDP procured 6 per cent of total health procurement and UNOPS took UNFPA's place in the largest 5 organizations in health, procuring 4 per cent of total in 2016.

Table 8. Top five UN organizations within the health procurement sector, 2016 (in millions of US dollars and percentage)

Largest UN Organizations	Total	% of total
UNICEF	2,173.6	55%
PAHO	641.8	16%
WHO	482.5	12%
UNDP	224.3	6%
UNOPS	146.7	4%
Top 5 total	3,668.8	93%
Grand Total	3,964.4	

The top five supplier countries within this sector supply the UN system with 66 per cent of all goods and services related to health. India is the main country of supply for the health sector, with \$804 million in 2016, which represented 20 per cent of total health procurement for the UN system (a drop from 25 per cent in 2015). The second largest supplier country was Belgium, who increased from 14 per cent in 2015 to 19 per cent of total health procurement in 2016, and thus surpassed the United States of America, the third-largest supplier country in 2016 with 13 per cent. Together the top three countries supply more than 50 per cent of all health procurement. All top five health supplier countries have pharmaceuticals as their largest category within health.

Table 9. Top five supplier countries within the health procurement sector, 2016 (in millions of US dollars and percentage)

Largest supplier countries	Total	% of total
India	803.8	20%
Belgium	753.7	19%
United States of America	508.0	13%
Netherlands	281.8	7%
France	269.5	7%
Top 5 total	2,616.9	66%
Grand Total	3,964.4	

Transport

Together the top ten UNSPSC® family categories within the transport sector represent 89.4 per cent of total transport procurement of the UN system. Only 9 per cent of this category is reported as general goods and services, and not provided at UNSPSC® family level. The two main categories are mail and cargo transport; and passenger transport, which represent 59 per cent of all transport procurement.

Figure 28. Transport procurement within the UN system, total and top ten categories as share of total by UNSPSC® family, 2016. (in percentage)

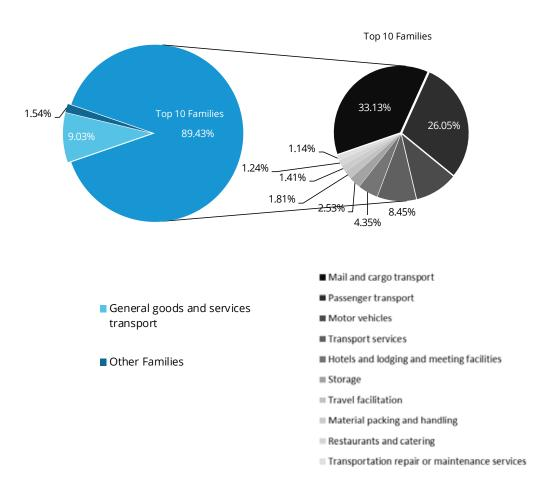


Table 10 provides information on the top ten categories procured within the transport sector, together with largest procuring organization, including the share the organization has within that category. The largest category within transport is mail and cargo transportation, with WFP responsible for 80 per cent of all procurement within that category. WFP is also the top organization with regard to three other transport-related categories in the top ten family categories. The second-largest category within this sector is passenger transportation, with UNPD responsible for 71 per cent of total 2016 volume within that category. The third-largest transport category is motor vehicles, with UNOPS responsible for 29 per cent of 2016 volume.

Table 10. Top ten categories on UNSPSC® family level within the transport sector, 2016 (in millions of US dollars and percentage)

Categories (UNSPSC® family level)	Total UN	Largest Procuring Organization	Organization Amount	Share of organization (%)
Mail and cargo transport	1,009.7	WFP	810.4	80.26%
Passenger transport	793.8	UNPD	564.5	71.12%
Motor vehicles	283.8	UNOPS	81.4	28.69%
Transport services	257.5	WFP	107.0	41.55%
Hotels and lodging and meeting facilities	132.5	UNDP	35.4	26.75%
Storage	77.2	WFP	53.3	69.06%
Travel facilitation	55.1	UNDP	27.0	49.02%
Material packing and handling	43.1	PAHO	23.1	53.65%
Restaurants and catering	37.9	UNPD	14.6	38.55%
Transportation repair or maintenance services	34.8	WFP	11.9	34.02%
Top 10 Total	2,725.4		1,728.7	
Sector Grand total	3,047.6			

The top five UN organizations procuring goods and services within the transport sector represent 80 per cent of all UN transport procurement in 2016 (Table 11). The main procuring organizations in this sector are WFP, which is responsible for \$1.0 billion, representing 34 per cent of total UN transport procurement and UNPD with \$791.8 million (26 per cent). Combined, these two organizations represent 60 per cent of the total volume.

Table 11. Top five UN organizations within the transport sector, 2016 (in millions of US dollars and percentage)

Largest UN Organizations	Total	% of total
WFP	1,049.8	34%
UNPD	791.8	26%
UNICEF	246.3	8%
UNDP	213.6	7%
UNOPS	135.8	4%
Top 5 total	2,437.3	80%
Sector Grand total	3,047.6	

The top five transport supplier countries together supply the UN system with 28 per cent of all transport procurement. The main country of supply for the transport sector is Denmark with \$256.4 million, representing 8 per cent of total UN transport procurement for 2016, followed closely by the Russian Federation with \$237.3 million. South Africa took Ethiopia's place as fifth largest transport supplier country with 3 per cent of total spend.

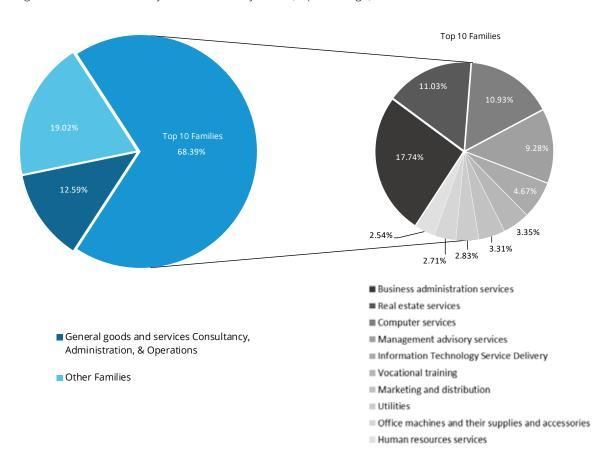
Table 12. Top five supplier countries within the transport sector, 2016 (in millions of US dollars and percentage)

Largest supplier countries	Total	% of total
Denmark	256.4	8%
Russian Federation	237.3	8%
United States of America	160.6	5%
Kenya	108.6	4%
South Africa	98.5	3%
Top 5 total	861.2	28%
Sector Grand total	3,047.6	

Consultancy, administration and operations

This category includes goods and services either directly procured in relation to ongoing programmes and projects, or for administrative services or operational support to UN activities. It is a sector in which all organizations are dependent on to operate.

Figure 29. Consultancy, administration and operations procurement within the UN system, total and top ten categories as share of total by UNSPSC® family, 2016 (in percentage)



The top ten UNSPSC® family categories procured within consultancy, administration and operations represent 68 per cent of total procurement within this sector. The main categories are business administration services (18 per cent), real estate services (11 per cent) and computer services (11 per cent) (Figure 29). The remaining categories at the family level represent 19 per cent of this sector's procurement and 13 per cent of all sector procurement is reported at the segment level only.

Table 13. Top ten categories on UNSPSC® family level within consultancy, administration and operations, 2016 (in millions of US dollars)

TOP 10 Family Levels	Total UN	Largest Procuring Organization	Organization Amount	Share of organization (%)
Business administration services	551.3	UNDP	316.5	57.40%
Real estate services	342.8	UNPD	125.5	36.63%
Computer services	339.8	UNPD	136.2	40.10%
Management advisory services	288.6	ILO	54.9	19.02%
Information Technology Service Delivery	145.1	UNPD	62.4	43.02%
Vocational training	104.2	UNDP	51.8	49.69%
Marketing and distribution	103.0	UNHCR	77.8	75.57%
Utilities Office machines and their supplies and	88.0	UNDP	17.6	19.98%
accessories	84.1	UNPD	52.9	62.90%
Human resources services	78.9	UN-Women	33.8	42.84%
Top 10 Total	2,126.0			43.72%
Sector Grand total	3,108.6			

The top five UN organizations procuring consultancy, administration and operations are responsible for 65 per cent of all UN procurement within this sector in 2016 (Table 14). The largest procuring organization in this sector is UNDP, responsible for \$613.5 million, representing 20 per cent of total sector procurement. UNPD was responsible for 16 per cent, UNHCR for 13 per cent, and UNICEF for 10 per cent of the total in this sector. IOM replaced WFP as fifth largest organization in this sector having a share of 6 per cent.

Table 14. Top five UN organizations within the consultancy, administration and operations sector, 2016 (in millions of US dollars and percentage)

Largest UN Organizations	Total	% of total
UNDP	613.5	20%
UNPD	507.9	16%
UNHCR	411.7	13%
UNICEF	315.7	10%
IOM	181.1	6%
Top 5 total	2,029.9	65%
Sector Grand total	3,108.6	

Together, the top five supplier countries in this sector supplied the UN system with 33 per cent of all consultancy, administration and operations. The main country of supply for the consultancy, administration and operations sector is the United States of America with \$486.6 million, representing 16 per cent of total sector procurement for 2016.

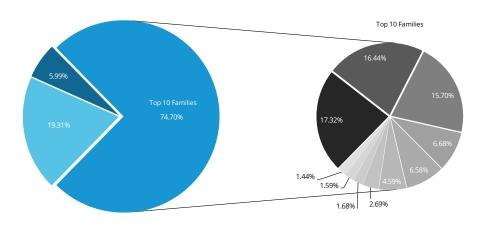
Table 15. Top five supplier countries within the consultancy, administration and operations sector, 2016 (In millions of US dollars and percentage)

Largest supplier countries	Total	% of total
United States of America	486.6	16%
Switzerland	185.1	6%
United Kingdom of Great Britain and Northern Ireland	160.2	5%
Jordan	91.4	3%
India	87.6	3%
Top 5 total	1,010.9	33%
Sector Grand total	3,108.62	

Construction and Engineering

Together the top ten family categories represent 75 per cent of total procurement in this sector (Figure 30). Nineteen per cent in this sector is not reported at a UNSPSC® family level. Professional engineering services account for 17 per cent of total procurement, and building and facility maintenance and repair services account for 16 per cent. Non-residential building construction services represent 16 per cent and the remaining categories each have a share of 7 per cent or less.

Figure 30. Construction and engineering sector procurement within the UN system, total and top ten categories as share of total by UNSPSC® family, 2016. (in percentage)



- General goods and services construction & Engineering
- Other Families

- Professional engineering services
- Building and facility maintenance and repair services
- Nonresidential building construction services
- Specialized trade construction and maintenance services
- Prefabricated buildings and structures
- Heavy construction services
- Structural materials
- Lamps and lightbulbs and lamp components
- Electrical equipment and components and supplies
- Permanent buildings and structures

The main category within this sector is professional engineering services, for which UNDP is the largest procuring organization with 56 per cent of the total volume (\$345.9 million) (Table 16). For the building and facility maintenance and repair services, the main procuring agency is IOM, with 27 per cent of the total. The third largest category, nonresidential building construction services, the main procuring organization is UNOPS with 55 per cent of the total in this category. UNOPS is also the largest procuring agency for heavy construction services and permanent buildings and structures, while UNPD is the largest organization in the specialized trade construction and prefabricated buildings categories. UNHCR procures more than 90 per cent of both structural materials and lamps and lightbulbs and lamp components.

Table 16. Top ten categories on UNSPSC® family level within the construction and engineering sector, 2016

Categories (UNSPSC® family level)	Total UN	Largest Procuring Organization	Organization Amount	Share of organization (%)
Professional engineering services	345.9	UNDP	192.4	55.63%
Building and facility maintenance and repair services	328.4	IOM	89.3	27.20%
Nonresidential building construction services	313.7	UNOPS	172.4	54.97%
Specialized trade construction & maintenance services	133.4	UNPD	89.3	66.94%
Prefabricated buildings and structures	131.4	UNPD	96.8	73.67%
Heavy construction services	91.8	UNOPS	43.0	46.82%
Structural materials	53.7	UNHCR	48.8	90.87%
Lamps and lightbulbs and lamp components	33.5	UNHCR	30.3	90.50%
Electrical equipment and components and supplies	31.8	UNPD	12.2	38.31%
Permanent buildings and structures	28.8	UNOPS	26.7	92.81%
Top 10 Total	1,492.3		801.2	
Sector Grand total	1,997.6			

Five UN organizations have a combined volume of 72 per cent of all UN procurement in the sector of construction and engineering in 2015. The main procuring organization in this sector is UNPD, procuring 21 per cent of all construction and engineering goods and services (Table 17). UNOPS is the second largest organization with 16 per cent, and UNDP is the third largest with 14 per cent.

Table 17. Top five UN organizations within the construction and engineering sector, 2016 (in millions of US dollars and percentage)

Largest UN Organizations	Total	% of total
UNPD	415.4	21%
UNOPS	314.5	16%
UNDP	278.6	14%
UNICEF	267.2	13%
UNHCR	163.0	8%
Top 5 total	1,438.7	72%
Sector Grand total	1,997.6	

The main supplier country for construction and engineering is the United States of America with \$149.3 million, closely followed by Peru with \$148.7 million, both representing 7 per cent each of total procurement for this sector in 2016. Together, the top five supplier countries in this sector supplied the UN system with 30 per cent of all construction and engineering-related procurement.

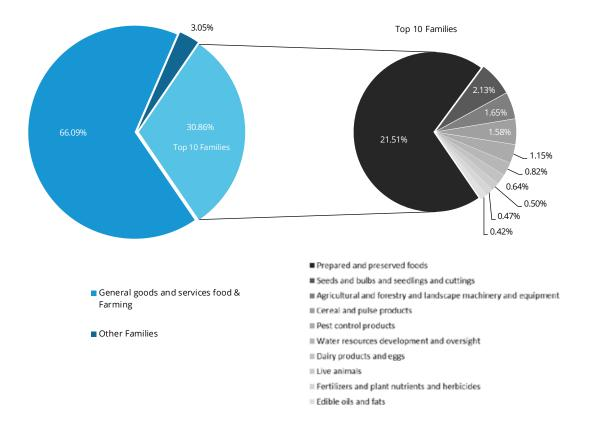
Table 18. Top five supplier countries within construction and engineering sector, 2016 (in millions of US dollars and percentage)

Largest supplier countries	Total	% of total
United States of America	149.3	7%
Peru	148.7	7%
United Kingdom of Great Britain and Northern Ireland	100.0	5%
France	99.4	5%
United Arab Emirates	93.2	5%
Top 5 total	590.6	30%
Sector Grand total	1,997.6	

Food and Farming

The top ten family categories in the food and farming sector represent 31 per cent of total procurement (Figure 31), while 66 per cent of procurement in this sector was not at a UNSPSC® family level. The category 'prepared and preserved foods' is by far the largest with 22 per cent of the total of the top ten family-level categories. The distribution between the remaining categories is dispersed, with categories covering 2 per cent or less of total procurement within this sector.

Figure 31. Food and farming procurement within the UN system, total and top ten categories as share of total by UNSPSC® family, 2016. (in percentage)



The food and farming sector has a strong relation to some organizations' mandates, similar to the health sector. Table 19 shows that the majority of the top ten categories within the food sector have one UN organization procuring between 95 and 100 per cent of that category. UNPD procures 95 per cent of all prepared and preserved foods, while FAO procures most of the unprocessed foods and agricultural categories. The United Nations Relief and Works Agency for Palestine Refugees in the Near East (UNRWA) procures almost a 100 per cent of all cereals, dairy products, and edible oils and fats, while PAHO procures 87 per cent of all pest-control products. Only two categories within the top ten are not dominated by one organization: agricultural and forestry machinery and equipment, where UNDP procures 58 per cent, and water and resources development, where FAO procures 50 per cent.

Table 19. Top ten categories on UNSPSC® family level within the food and farming sector, 2016 (in millions of US dollars)

Categories (UNSPSC® family level)	Total UN	Largest Procuring Organization	Organization Amount	Share of organization (%)
Edible oils and fats	443.4	UNRWA	420.8	98.42%
Fertilizers and plant nutrients and herbicides	43.9	FAO	43.0	93.59%
Live animals	33.9	FAO	19.6	78.24%
Dairy products and eggs	32.5	UNRWA	31.7	98.40%
Water resources development and oversight	23.8	FAO	20.8	49.93%
Pest control products	16.8	PAHO	8.4	87.38%
Cereal and pulse products Agricultural and forestry and landscape machinery and	13.2	UNRWA	13.0	97.51%
equipment	10.3	UNDP	8.0	57.66%
Seeds and bulbs and seedlings and cuttings	9.6	FAO	9.0	98.01%
Prepared and preserved foods	8.6	UNPD	8.5	94.90%
Top 10 Total	636.0		582.7	
Sector Grand total	2,061.1			

Almost all procurement (98 per cent) of food and farming categories is covered by five UN organizations (Table 20). The main procuring organization of food is WFP, procuring 66 per cent of all goods and services in this sector. WFP reports all their food procurement as 'general food procurement', resulting in all of the 'general goods and services food and farming' in Figure 31 above, being food from WFP.

For procurement volume reported on a UNSPSC® family level, UNPD is the largest organization with 21 per cent of all food procurement in 2016; almost all of this volume is prepared and preserved foods. FAO procures 5 per cent of all food and farming related goods and services, procuring goods and services that are predominantly related to agriculture. UNRWA is responsible for 4 per cent of total food and farming procurement and UNDP for 2 per cent.

Table 20. Top five UN organizations within the food and farming sector, 2016 (in millions of US dollars)

Largest UN organizations	Total	% of total
WFP	1,368.1	66%
UNPD	423.1	21%
FAO	95.4	5%
UNRWA	75.6	4%
UNDP	50.6	2%
Top 5 total	2,012.8	98%
Sector Grand total	2,061.1	

Table 21 shows the top five supplying countries for food and farming. The top five supplier countries combined supply the UN system with 52 per cent of all goods and services related to food and farming. Turkey is the largest supplier country in this sector in 2016, with 24 per cent of total procurement volume (12 per cent in 2015). United Arab Emirates supplies 13 per cent of the food in 2016, and Panama 5 per cent of the sector total.

Table 21. Top five supplier countries within the food and farming sector, 2016 (in millions of US dollars)

Largest supplier countries	Total	% of total
Turkey	492.0	24%
United Arab Emirates	273.6	13%
Panama	109.5	5%
France	106.3	5%
Italy	84.0	4%
Top 5 total	1,065.5	52%
Sector Grant total	2,061.1	

COLLABORATIVE PROCUREMENT WITHIN THE UNITED NATIONS SYSTEM

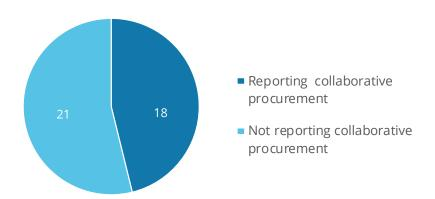
Introduction to collaborative procurement

The Annual Statistical Report on UN Procurement reports for the first time on collaborative procurement within the UN system in the 2016 report. This section is developed in response to the Quadrennial Comprehensive Policy Review (QCPR) resolution (A/RES/71/243) adopted by the General Assembly on the 21 December 2016. The resolution calls upon UN organizations to further their synergies and inter-agency efforts, and requests that UN system entities explore further opportunities for collaborative procurement at the global, regional and country levels. The General Assembly also requests that the organizations record details of the efficiencies achieved through collaborative procurement and report them in a consolidated format to the Annual Statistical Report on United Nations Procurement. The year 2016 will be used as a baseline for reporting on collaborative procurement, aiming to improve the analysis year-on-year based on the availability of data in this area.

Reported collaborative procurement

In 2016, 18 organizations reported collaborative procurement, while 21 organizations were unable to provide information (Figure 32). Collaborative procurement encompasses the following set of activities 74: (a) Using existing long-term agreements (LTAs) or contracts of other UN organizations; (b) Establishing and using joint LTAs through a 'lead agency' approach; (c) using the procurement services of other UN organizations; (d) Other formal collaborations with UN partners through: (i) joint procurement unit, or (ii) sharing specifications or developing common specifications.

Figure 32. Reported Collaborative Procurement by number of UN organizations 2016 (in number of organizations)



The total volume of collaborative procurement reported in 2016 was 2.7 billion, representing 15.0 per cent of the total UN procurement volume. The organization that reported the highest volume of collaborative procurement was UNICEF 75, who was responsible for 83.4 per cent of the reported collaborative volume for the UN in 2016 (Table 22). The agency with the second largest reported volume of collaborative procurement was UNOPS with 8.2 per cent of total reported volume, and the third largest collaborative procurement volume was reported by WHO, with 1.9 per cent of the total.



⁷⁴ As defined by the High-Level Committee on Management Procurement Network in the following guidelines: https://www.ungm.org/Areas/Public/Downloads/15_06%20HarmonizingUNProcurement_GUIDELINES_final.pdf.

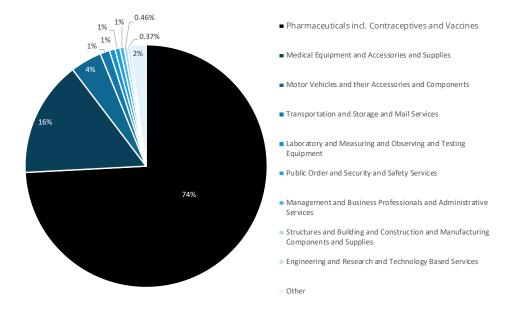
⁷⁵ UNICEF only reported collaborative activities for their goods procurement in 2016. As their procurement of services is more decentralized, any collaborative activities are difficult to identify in their ERP system.

Table 22.Top five UN organizations reporting collaborative procurement, 2016 (in millions of USD and percentage)

UN organizations Top 5	Reported procurement volume from UN supplier	% of total
UNICEF	2220.43	83.36%
UNOPS	217.06	8.15%
WHO	50.35	1.89%
UNHCR	46.92	1.76%
OPCW	30.77	1.16%
Others	98.01	3.68%
Total	2,663.53	100%
Grand Total	17,712.53	

The reported collaborative procurement is distributed over 46 UNSPSC® segments, with the top ten categories representing 97.9 per cent of the total reported collaborative volume. The largest category reported as collaborative is pharmaceuticals, where almost all of it consist of UNICEF's vaccines procurement, accounting for 98 per cent of that volume. The second category is medical equipment and supplies, again predominantly procured by UNICEF (93.9 per cent), including clinical nutrition with 39 per cent of that segment. The third largest category reported as collaborative is motor vehicles and their accessories, and the main organization reporting collaborative spend in this category is UNOPS with 66.2 per cent of the total.

Figure 33. Top ten categories of reported collaborative procurement by UNSPSC® segment, 2016 (in percentage)



Opportunities for collaboration

Table 23 shows the categories of goods and services, by UNSPSC® family level, with the highest number of procuring UN organizations. The table also indicate the total UN spend, the reported collaborative procurement volume, and the number of available LTAs for each of the categories. Twenty-two categories are procured by thirty or more UN organizations, with the top categories being computer services and insurance and retirement services, both procured by thirty-eight out of thirty-nine participating organizations. For computer services, there are 63 LTAs available on the United Nations Global Marketplace (UNGM), while there is only one LTA available on UNGM for insurance and retirement services. The table also shows four categories where no LTAs are currently shared on UNGM: real estate services, utilities, specialized trade construction services, and cleaning and janitorial services.

Table 23.Top categories in number of procuring organizations, 2016 (in number of procuring organizations and LTAs, millions of USD and percentage)

Category by UNSPSC® family	Procurement volume	Buying organizations	Reported collaborative procurement	Reported collaborative share of family total	# of available LTAs
Computer services	339.76	38	6.10	1.80%	63
Insurance and retirement services	62.50	38	0.84	1.35%	1
Software	64.15	37	1.04	1.62%	42
Mail and cargo transport	1,009.71	37	11.89	1.18%	12
Computer equipment	196.12	36	5.44	2.77%	9
Building maintenance and repair services	328.45	36	2.14	0.65%	13
Writing and translations	98.83	35	0.82	0.83%	3
Management advisory services	288.62	34	5.58	1.93%	26
Business administration services	551.35	34	2.27	0.41%	10
Real estate services	342.78	33	4.46	1.30%	0
Utilities	88.05	33	1.09	1.24%	0
Hotels, lodging, meeting facilities	132.49	33	1.46	1.10%	29
Telecommunications media services	73.28	32	1.65	2.25%	4
Multimedia network equipment and accessories	101.42	32	0.98	0.97%	3
Printed media	28.97	32	0.21	0.73%	9
Office supplies	33.87	32	0.23	0.67%	9
Security and personal safety	356.30	32	1.52	0.43%	6
IT Service delivery	145.14	32	0.40	0.28%	32
Specialized trade construction services	133.44	32	0.29	0.22%	0
Office machines and their supplies	84.15	32	0.18	0.21%	9
Cleaning and janitorial services	80.84	30	0.74	0.92%	0
Transportation maintenance services	34.84	30	0.17	0.49%	1

UN to UN procurement

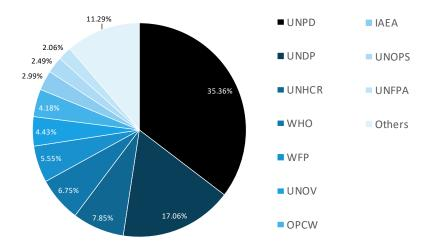
This section looks at all procurement where a UN organization has been identified as the supplying organization. Since this section looks at the full dataset reported to the ASR, it will give a more complete picture of the collaborations done as procurement from another UN organization. Thirty-five out of the thirty-nine organizations submitting procurement data to the ASR have taken part in UN-to-UN procurement, as can be seen in Table 24. The table also shows the top eight organizations identified as supplying procurement to other UN organizations, and how much each of the procuring organizations have procured from each of them.

Table 24. Interagency procurement identified, by UN procuring organization and supplying UN organization in 2016. (in thousands of US dollars)

			Su	pplying UI	N Organiza	ations				
	UNOPS	UNDP	UNICEF	WFP	ICC	WHO	UNIDO	UNOG	Others	
UNPD	221,815.80	34,732.64	27.42	263.75	-	18.99	-	-	2,333.25	
UNDP	9,969.51	-	85,108.68	12,277.48	36.78	6,050.57	-	59.56	11,556.88	125,059.47
UNHCR	386.10	12,144.95	196.89	10,494.55	-	4,450.09	- '	11,046.72	18,801.77	
WHO	6,965.85	11,450.15	21,710.59	3,082.12	1,825.00	-	-	-	4,432.77	
WFP	424.15	18,436.01	2,279.79	-	-	94.32	-	171.20	19,290.36	40,695.83
UNOV	4,887.31	21,171.19	16.46	7.31	-	-	5,991.39	-	433.37	32,507.04
OPCW	30,436.50	-	-	-		-		12.81	54.96	
IAEA	4.02	4,539.25	-	-	1,317.00	-	7,890.71	52.36	8,077.23	
UNOPS	-	6,692.30	1,880.61	806.86	-	54.35	2.71	-	8,806.97	18,243.80
UNFPA	5,425.79	2,217.48	3,287.69	1,476.55	-	37.89	-	5.00	2,619.64	
WIPO	-	622.31	-		12,769.95	-	-	166.24	589.43	14,147.92
IFAD	135.60	1,631.21	-	,	3,533.71	-	-	23.10	4,351.72	
≥ IOM	293.02	473.19	406.82	496.99	36.12	0.13	-	112.04	7,209.75	9,028.06
ILO UN Women UNICEF	1,645.94	2,007.33	600.94	654.67	-	364.13	-	85.63	1,465.85	6,824.49
iLO	3,025.52	1,288.07	9.59	87.53	154.49	18.45	-	332.90	1,896.42	6,812.96
UN Women	672.88	1,098.86	152.45	462.90	-	1,386.19	-	-	1,238.71	
	8.07	1,887.37	-	1,728.31	-	-	-	-	761.22	4,384.97
5 UNIDO	138.31	1,419.37	71.67	65.30	-	459.40	-	42.26	2,092.33	4,288.65
5 UNOG	-	913.11	180.08	2,810.05	-	95.48	-	-	-	3,998.72
UNESCO	93.49	1,737.43	103.83	172.69	-	31.12	80.87	85.22	1,174.85	3,479.52
E UNAIDS	5.00	2,411.20	152.69	308.28	-	-	-	17.49	355.68	
UNON ITU	25.35	2,389.87	-	392.43	-	29.69	-	-	195.47	
	5.95	98.24	-	-	-	1,889.49	-	-	718.15	
UNRWA	45.00	62.83	8.55	243.08	-	-	-	-	654.86	
ESCAP	-	118.11	659.92	202.19	-	-	-	-	17.54	
ITC	5.00	665.97	-	-	-	-	-	-	45.24	
UN- ICTY/MICT	-	95.37	_	-	-	-	_	_	424.80	520.17
IMO	-	2.76	-	-	-	111.78	-	5.91	188.11	308.55
UPU	114.35	-	-	-	-	-	-	5.72	154.50	
WMO	-	90.86	-	-	-	-	-	88.71	68.33	247.90
UNECA	54.51	180.21	-	-	-	-	-	-	0.00	
ESCWA	-	206.56	-	-	-	-	-	-	4.50	
UNAKRT	26.12	3.00	-	-	-	-	-	-	0.00	
ECLAC	-	4.08	-	-	-	-	-	-	0.00	4.08
UNFCCC	-	-	-	-	-	-	-	-	2.95	
Total	286,609.16	130,791.27	116,854.67	37,579.93	19,771.82	15,092.07	13,965.68	12,312.86	100,017.59	732,995.04

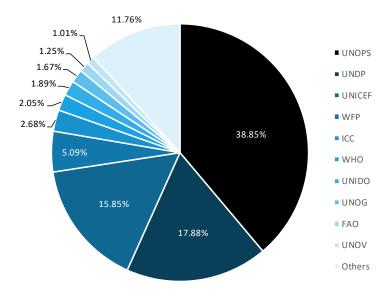
Procurement from UN organization to UN organization totals \$733.0 million (Table 24) and represents 4.1 per cent of the total 2016 UN procurement volume. The organization with the highest volume procured from another UN organization is UNPD, with a volume of \$259.2 million (Table 24) and 35.4 per cent (Figure 34) of total UN-to-UN procurement. The second largest organization in procurement from UN suppliers is UNDP with 17.1 per cent, followed by UNHCR with 7.9 per cent of total. Together the top ten procuring organizations are responsible for 88.7 per cent of all UN-to-UN procurement.

Figure 34.Top ten organizations procuring from UN Organizations, 2016. (in percentage of total UN to UN procurement volume)



The largest organization supplying other UN organizations is UNOPS, with a volume of \$286.6 million (Table 24) and 38.85 per cent (Figure 35) of total UN supply. UNDP is the second largest UN organization with 17.9 per cent, followed by UNICEF with 15.9 per cent. Together, the top ten UN organizations are responsible for 88.2 per cent of total UN-to-UN supplies.

Figure 35.Top ten UN organizations supplying UN organizations in 2016. (in percentage of total UN to UN supplier volume)



UN-to-UN collaboration can also be measured by the number of UN organizations engaging in such transactions. Table 25 shows the top ten organizations collaborating with the largest number of other UN entities, both as a supplier and procurer. UNDP is at the top, with 31 organizations procuring from them, as well as supplying to 31 organizations. WFP supplies to 20 different UN organizations and procures from 29. UNOPS supplies to 25 other UN organizations and procures from 21. The information in this section highlights that UN organizations are currently engaging in a multitude of collaborative procurement transactions widely spread within the UN system.

Table 25. Top collaborating organizations, by number of organizations buying from and selling to the organization in 2016. (in number of organizations)

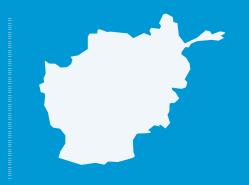
UN organizations	Supplying to organizations	Procuring from organizations
UNDP	31	31
WFP	20	29
UNOPS	25	21
ILO	14	30
WHO	16	27
UNESCO	10	29
UNHCR	12	22
UNFPA	14	19
FAO	14	18
IOM	12	19

PROCUREMENT PROFILES
OF THE TOP TWENTY
DEVELOPING COUNTRIES
AND COUNTRIES
WITH ECONOMIES IN
TRANSITION

AFGHANISTAN

2950 companies are registered on UNGM as potential suppliers for the UN

18 different UN organizations procured goods and services from this country in 2016

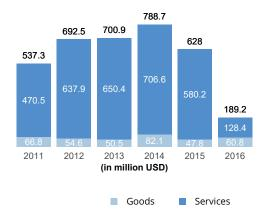


Procurement value: 189.16 million USD Growth over previous year: -69.88% % of total UN procurement: 1.07%

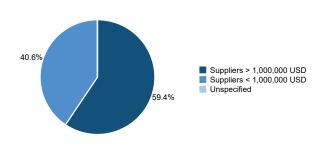
24th largest country supplier to the UN system in 2016

For visual purposes data labels smaller than 3% have been omitted from all pie charts and small data labels have been omitted from the chart in section 1

Goods and services distribution

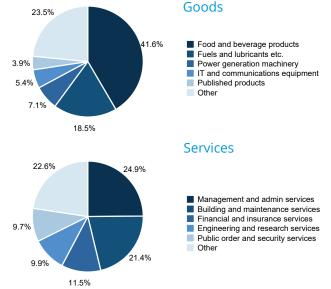


2 Suppliers distribution

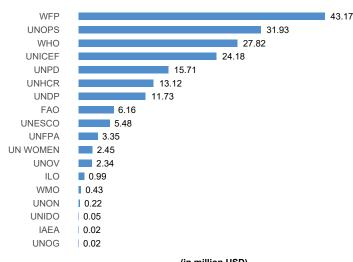


Total number of suppliers: 1402
Total number of suppliers with volume > 1 million USD: 28

3 Categories distribution



4 Procurement by UN organizations



(in million USD)

CHINA

4303 companies are registered on UNGM as potential suppliers for the UN

30 different UN organizations procured goods and services from this country in 2016

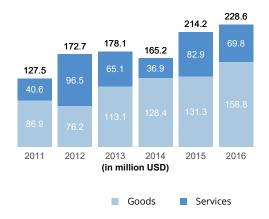


Procurement value: 228.58 million USD Growth over previous year: 6.72% % of total UN procurement: 1.29%

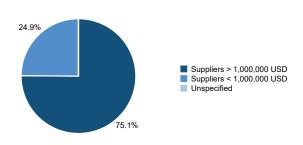
17th largest country supplier to the UN system in 2016

For visual purposes data labels smaller than 3% have been omitted from all pie charts and small data labels have been omitted from the chart in section 1

1 Goods and services distribution

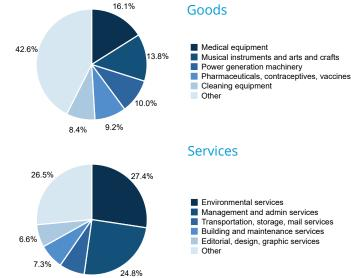


2 Suppliers distribution

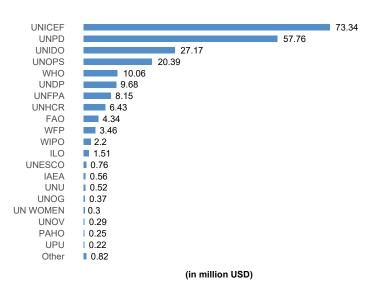


Total number of suppliers: 1212
Total number of suppliers with volume > 1 million USD: 35

3 Categories distribution



4 Procurement by UN organizations



7.4%

DEMOCRATIC REPUBLIC OF THE CONGO

1663 companies are registered on UNGM as potential suppliers for the UN

17 different UN organizations procured goods and services from this country in 2016

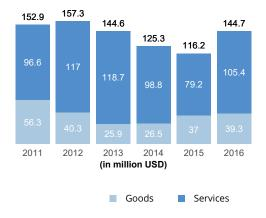


Procurement value: 144.69 million USD Growth over previous year: 24.47% % of total UN procurement: 0.82%

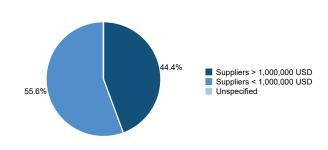
28th largest country supplier to the UN system in 2016

For visual purposes data labels smaller than 3% have been omitted from all pie charts and small data labels have been omitted from the chart in section 1

1 Goods and services distribution

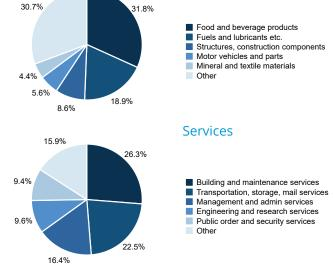


2 Suppliers distribution



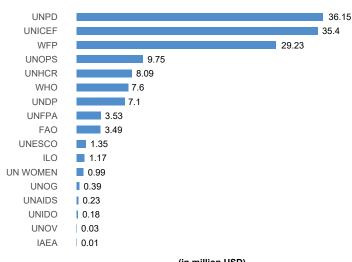
Total number of suppliers: 2057
Total number of suppliers with volume > 1 million USD: 18

3 Categories distribution



Goods

4 Procurement by UN organizations




(in million USD)

ETHIOPIA

1110 companies are registered on UNGM as potential suppliers for the UN

23 different UN organizations procured goods and services from this country in 2016

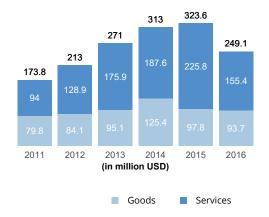


Procurement value: 249.13 million USD Growth over previous year: -23.01% % of total UN procurement: 1.41%

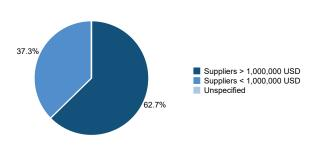
16th largest country supplier to the UN system in 2016

For visual purposes data labels smaller than 3% have been omitted from all pie charts and small data labels have been omitted from the chart in section 1

Goods and services distribution

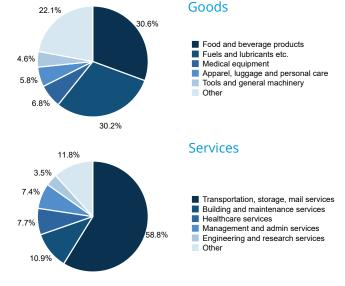


2 Suppliers distribution

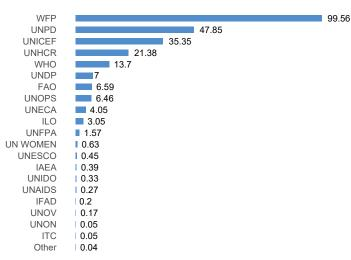


Total number of suppliers: 2044
Total number of suppliers with volume > 1 million USD: 30

3 Categories distribution



4 Procurement by UN organizations



(in million USD)

INDIA

3630 companies are registered on UNGM as potential suppliers for the UN

34 different UN organizations procured goods and services from this country in 2016

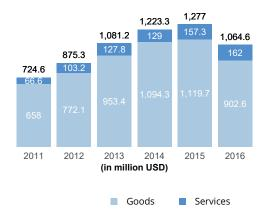


Procurement value: 1,064.55 million USD Growth over previous year: -16.64% % of total UN procurement: 6.01%

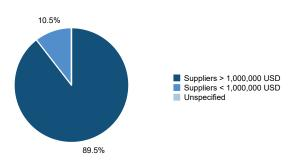
2nd largest country supplier to the UN system in 2016

For visual purposes data labels smaller than 3% have been omitted from all pie charts and small data labels have been omitted from the chart in section 1

Goods and services distribution

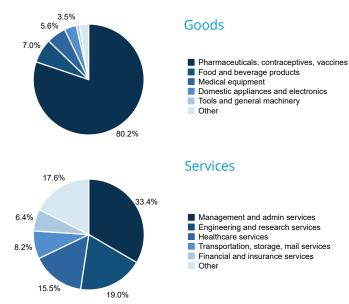


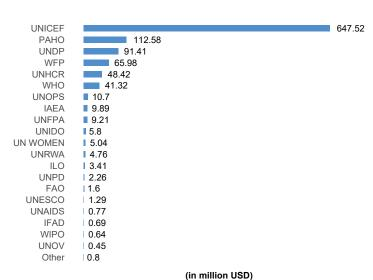
2 Suppliers distribution



Total number of suppliers: 2859
Total number of suppliers with volume > 1 million USD: 83

3 Categories distribution

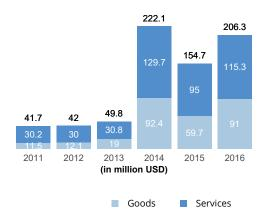




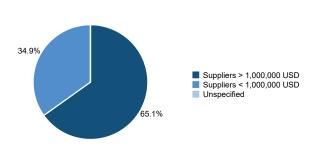


For visual purposes data labels smaller than 3% have been omitted from all pie charts and small data labels have been omitted from the chart in section 1

1 Goods and services distribution



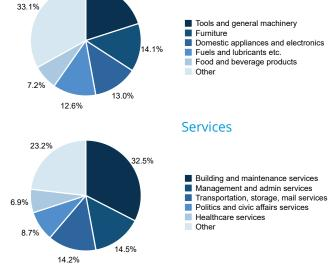
2 Suppliers distribution



Total number of suppliers: 834
Total number of suppliers with volume > 1 million USD: 47

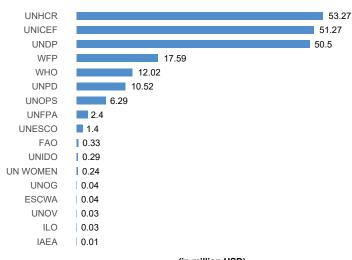
3 Categories distribution

20.0%



Goods

4 Procurement by UN organizations



(in million USD)

JORDAN

1255 companies are registered on UNGM as potential suppliers for the UN

24 different UN organizations procured goods and services from this country in 2016

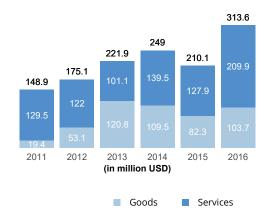


Procurement value: 313.58 million USI Growth over previous year: 49.23% % of total UN procurement: 1.77%

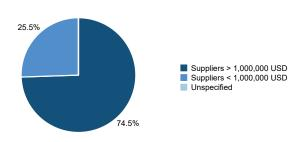
14th largest country supplier to the UN system in 2016

For visual purposes data labels smaller than 3% have been omitted from all pie charts and small data labels have been omitted from the chart in section 1

1 Goods and services distribution



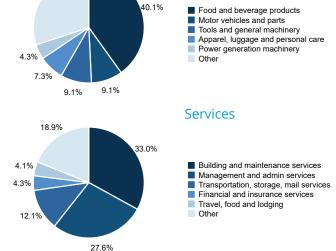
2 Suppliers distribution



Total number of suppliers: 2215
Total number of suppliers with volume > 1 million USD: 44

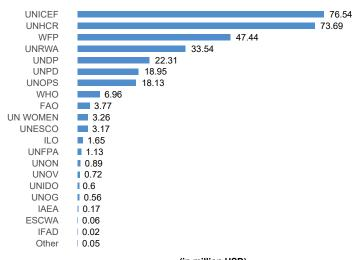
3 Categories distribution

30.1%



Goods

4 Procurement by UN organizations



(in million USD)

KENYA

7947 companies are registered on UNGM as potential suppliers for the UN

29 different UN organizations procured goods and services from this country in 2016

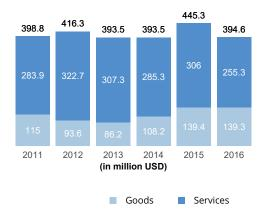


Procurement value: 394.6 million USD Growth over previous year: -11.39% % of total UN procurement: 2.23%

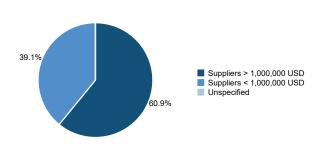
11st largest country supplier to the UN system in 2016

For visual purposes data labels smaller than 3% have been omitted from all pie charts and small data labels have been omitted from the chart in section 1

Goods and services distribution

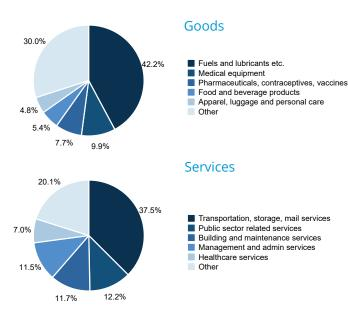


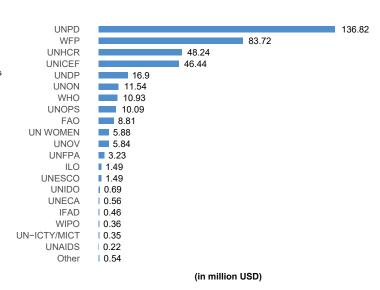
2 Suppliers distribution



Total number of suppliers: 3388
Total number of suppliers with volume > 1 million USD: 50

3 Categories distribution





LEBANON

2064 companies are registered on UNGM as potential suppliers for the UN

26 different UN organizations procured goods and services from this country in 2016

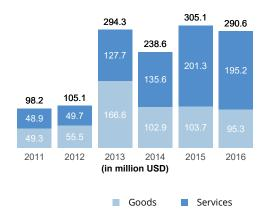


Procurement value: 290.57 million USD Growth over previous year: -4.75% % of total UN procurement: 1.64%

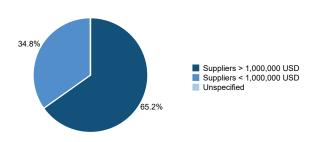
15th largest country supplier to the UN system in 2016

For visual purposes data labels smaller than 3% have been omitted from all pie charts and small data labels have been omitted from the chart in section 1

1 Goods and services distribution



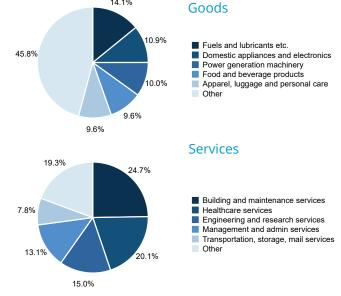
Suppliers distribution

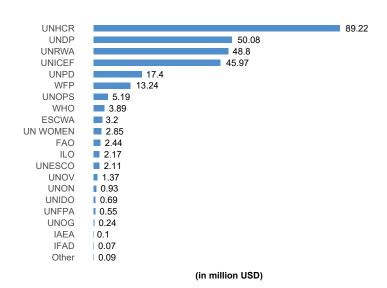


Total number of suppliers: 2611 Total number of suppliers with volume > 1 million USD: 52

Categories distribution

14.1%





PAKISTAN

2227 companies are registered on UNGM as potential suppliers for the UN

20 different UN organizations procured goods and services from this country in 2016

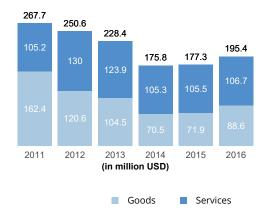


Procurement value: 195.36 million USE Growth over previous year: 10.15% % of total UN procurement: 1.1%

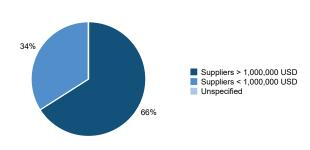
21st largest country supplier to the UN system in 2016

For visual purposes data labels smaller than 3% have been omitted from all pie charts and small data labels have been omitted from the chart in section 1

1 Goods and services distribution



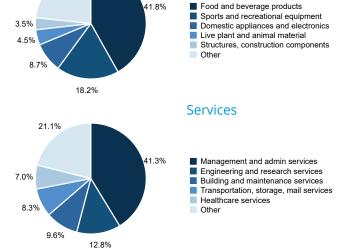
2 Suppliers distribution



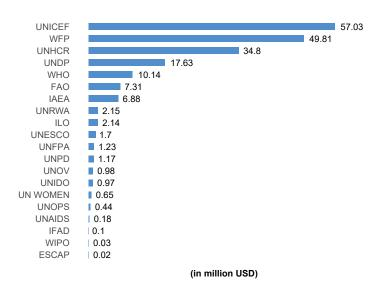
Total number of suppliers: 1617
Total number of suppliers with volume > 1 million USD: 19

3 Categories distribution

23.3%




Goods



PANAMA

570 companies are registered on UNGM as potential suppliers for the UN

21 different UN organizations procured goods and services from this country in 2016

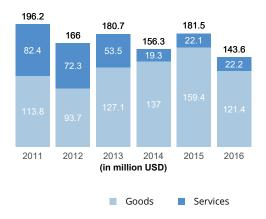


Procurement value: 143.57 million USD Growth over previous year: -20.88% % of total UN procurement: 0.81%

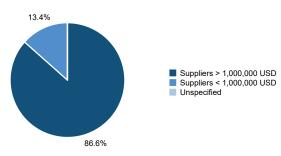
29th largest country supplier to the UN system in 2016

For visual purposes data labels smaller than 3% have been omitted from all pie charts and small data labels have been omitted from the chart in section 1

1 Goods and services distribution

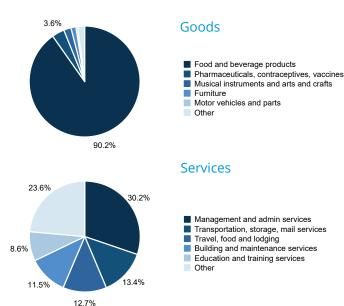


2 Suppliers distribution

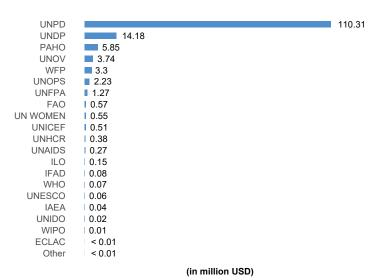


Total number of suppliers: 968
Total number of suppliers with volume > 1 million USD: 7

3 Categories distribution



4 Procurement by UN organizations



81

PERU

1045 companies are registered on UNGM as potential suppliers for the UN

21 different UN organizations procured goods and services from this country in 2016

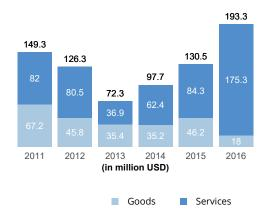


Procurement value: 193.3 million USD Growth over previous year: 48.15% % of total UN procurement: 1.09%

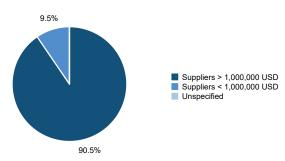
23rd largest country supplier to the UN system in 2016

For visual purposes data labels smaller than 3% have been omitted from all pie charts and small data labels have been omitted from the chart in section 1

1 Goods and services distribution

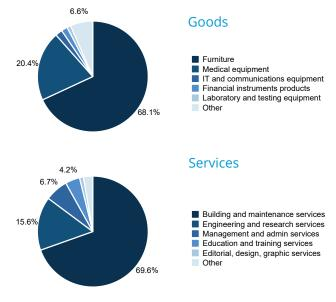


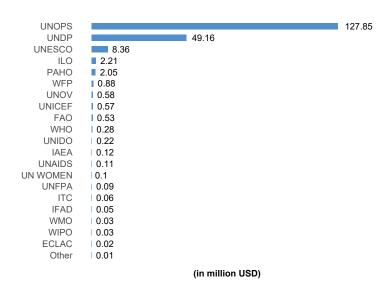
Suppliers distribution



Total number of suppliers: 1404
Total number of suppliers with volume > 1 million USD: 14

3 Categories distribution





REPUBLIC OF KOREA

1244 companies are registered on UNGM as potential suppliers for the UN

21 different UN organizations procured goods and services from this country in 2016

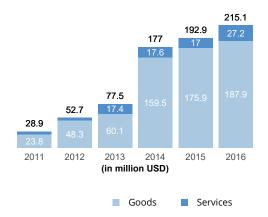


Procurement value: 215.12 million USD Growth over previous year: 11.55% % of total UN procurement: 1.21%

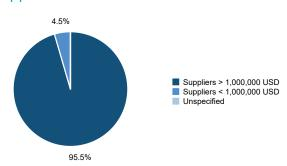
18th largest country supplier to the UN system in 2016

For visual purposes data labels smaller than 3% have been omitted from all pie charts and small data labels have been omitted from the chart in section 1

1 Goods and services distribution

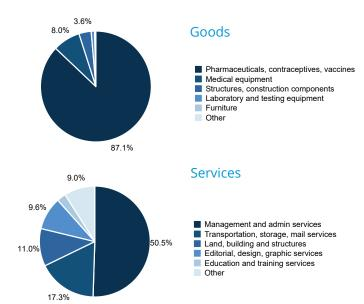


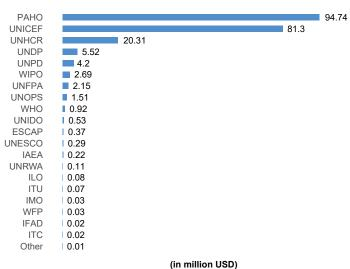
2 Suppliers distribution



Total number of suppliers: 236
Total number of suppliers with volume > 1 million USD: 13

3 Categories distribution





RUSSIAN FEDERATION

413 companies are registered on UNGM as potential suppliers for the UN

26 different UN organizations procured goods and services from this country in 2016

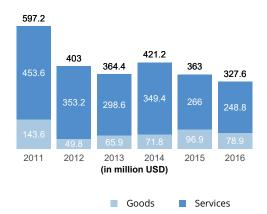


Procurement value: 327.63 million USD Growth over previous year: -9.74% % of total UN procurement: 1.85%

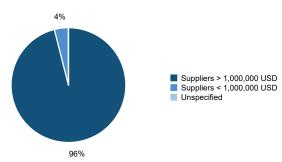
13rd largest country supplier to the UN system in 2016

For visual purposes data labels smaller than 3% have been omitted from all pie charts and small data labels have been omitted from the chart in section 1

1 Goods and services distribution

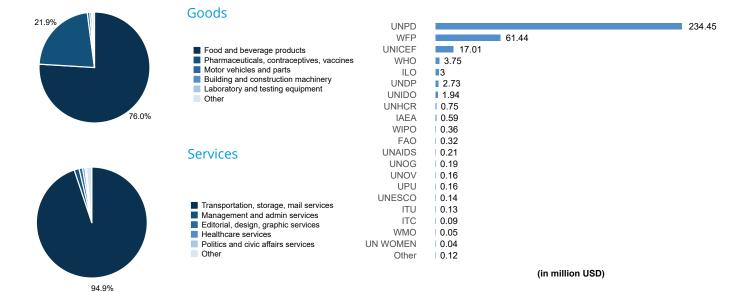


2 Suppliers distribution



Total number of suppliers: 393
Total number of suppliers with volume > 1 million USD: 15

3 Categories distribution



SOUTH AFRICA

2732 companies are registered on UNGM as potential suppliers for the UN

27 different UN organizations procured goods and services from this country in 2016

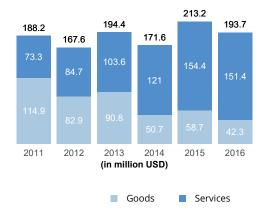


Procurement value: 193.65 million USI Growth over previous year: -9.16% % of total UN procurement: 1.09%

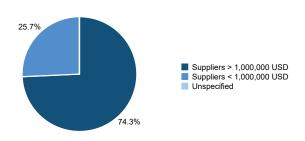
22nd largest country supplier to the UN system in 2016

For visual purposes data labels smaller than 3% have been omitted from all pie charts and small data labels have been omitted from the chart in section 1

Goods and services distribution



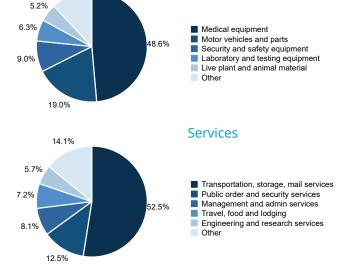
2 Suppliers distribution



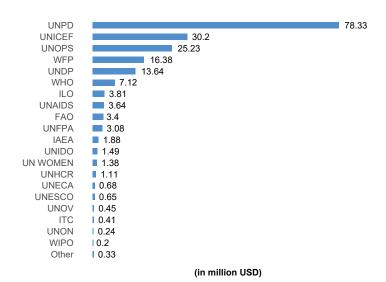
Total number of suppliers: 1285
Total number of suppliers with volume > 1 million USD: 25

3 Categories distribution

12.0%



Goods



SOUTH SUDAN

1169 companies are registered on UNGM as potential suppliers for the UN

16 different UN organizations procured goods and services from this country in 2016

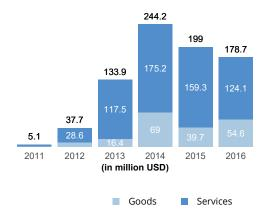


Procurement value: 178.66 million USD Growth over previous year: −10.2% % of total UN procurement: 1.01%

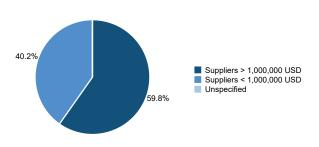
25th largest country supplier to the UN system in 2016

For visual purposes data labels smaller than 3% have been omitted from all pie charts and small data labels have been omitted from the chart in section 1

1 Goods and services distribution



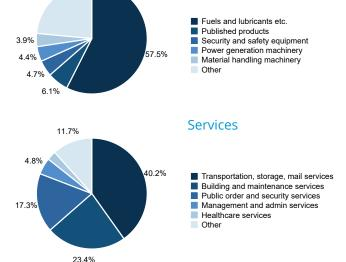
2 Suppliers distribution



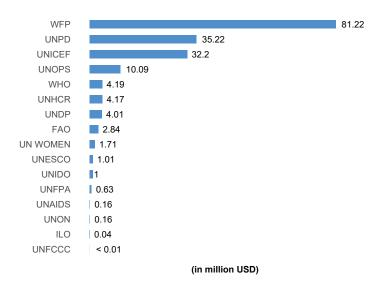
Total number of suppliers: 987
Total number of suppliers with volume > 1 million USD: 35

3 Categories distribution

23.5%



Goods





SUDAN

1134 companies are registered on UNGM as potential suppliers for the UN

21 different UN organizations procured goods and services from this country in 2016

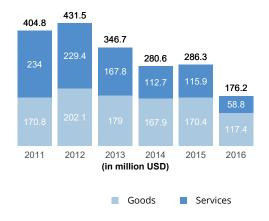


Procurement value: 176.19 million USD Growth over previous year: −38.46% % of total UN procurement: 0.99%

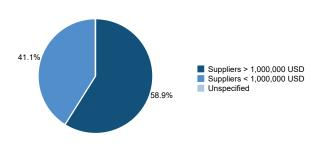
26th largest country supplier to the UN system in 2016

For visual purposes data labels smaller than 3% have been omitted from all pie charts and small data labels have been omitted from the chart in section 1

1 Goods and services distribution



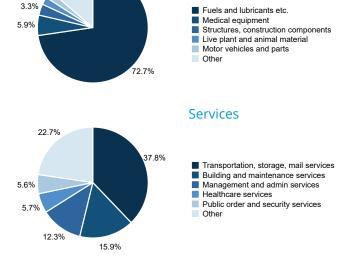
2 Suppliers distribution



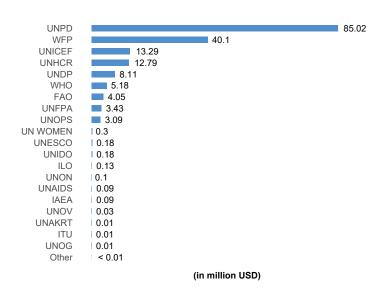
Total number of suppliers: 1413
Total number of suppliers with volume > 1 million USD: 15

3 Categories distribution

13.7%




Goods



TURKEY

1618 companies are registered on UNGM as potential suppliers for the UN

24 different UN organizations procured goods and services from this country in 2016

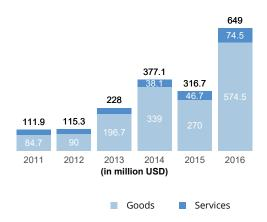


Procurement value: 649.04 million USD Growth over previous year: 104.96% % of total UN procurement: 3.66%

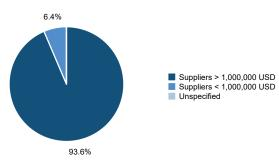
6th largest country supplier to the UN system in 2016

For visual purposes data labels smaller than 3% have been omitted from all pie charts and small data labels have been omitted from the chart in section 1

1 Goods and services distribution



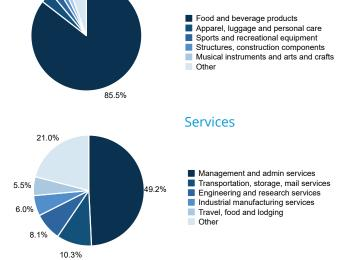
2 Suppliers distribution



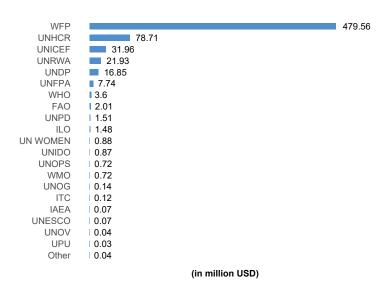
Total number of suppliers: 1133
Total number of suppliers with volume > 1 million USD: 41

3 Categories distribution

5.6%



Goods





UKRAINE

300 companies are registered on UNGM as potential suppliers for the UN

17 different UN organizations procured goods and services from this country in 2016

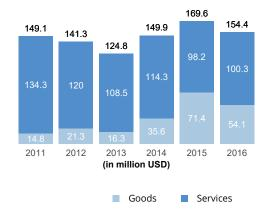


Procurement value: 154.43 million USD Growth over previous year: -8.94% % of total UN procurement: 0.87%

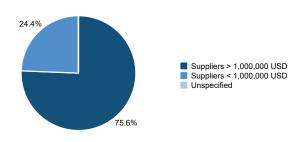
27th largest country supplier to the UN system in 2016

For visual purposes data labels smaller than 3% have been omitted from all pie charts and small data labels have been omitted from the chart in section 1

1 Goods and services distribution



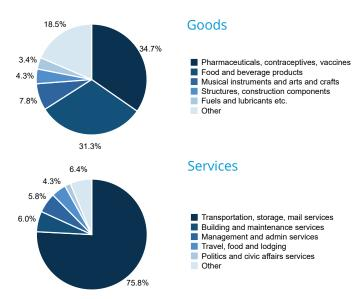
2 Suppliers distribution



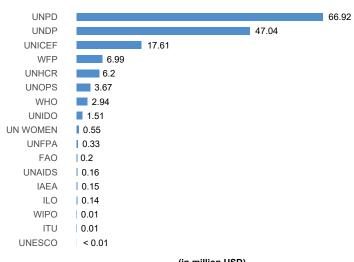
Total number of suppliers: 1071

Total number of suppliers with volume > 1 million USD: 16

3 Categories distribution



4 Procurement by UN organizations




(in million USD)

UNITED ARAB EMIRATES

1828 companies are registered on UNGM as potential suppliers for the UN

28 different UN organizations procured goods and services from this country in 2016

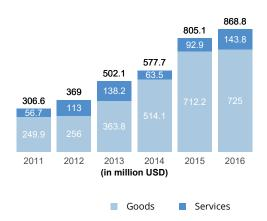


Procurement value: 868.83 million USD Growth over previous year: 7.91% % of total UN procurement: 4.91%

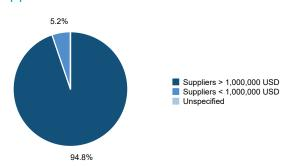
4th largest country supplier to the UN system in 2016

For visual purposes data labels smaller than 3% have been omitted from all pie charts and small data labels have been omitted from the chart in section 1

1 Goods and services distribution



2 Suppliers distribution

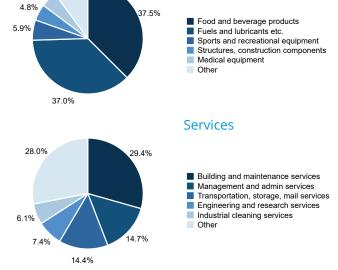


Total number of suppliers: 662
Total number of suppliers with volume > 1 million USD: 46

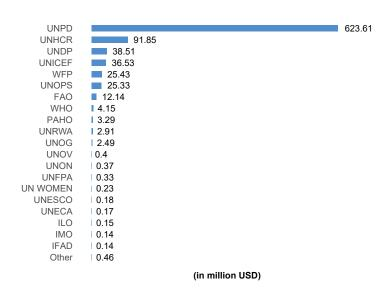
3 Categories distribution

10.1%

1 7%



Goods





PROCUREMENT PROFILES OF THE DAC MEMBER COUNTRIES

AUSTRALIA

979 companies are registered on UNGM as potential suppliers for the UN

30 different UN organizations procured goods and services from this country in 2016

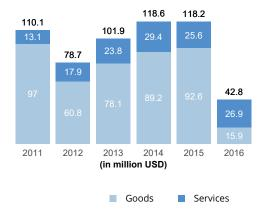


Growth over previous year: −63.79% % of total UN procurement: 0.24%

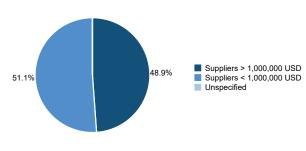
64th largest country supplier to the UN system in 2016

For visual purposes data labels smaller than 3% have been omitted from all pie charts and small data labels have been omitted from the chart in section 1

1 Goods and services distribution



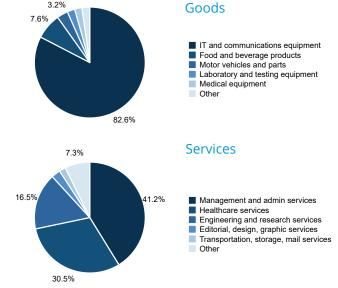
Suppliers distribution

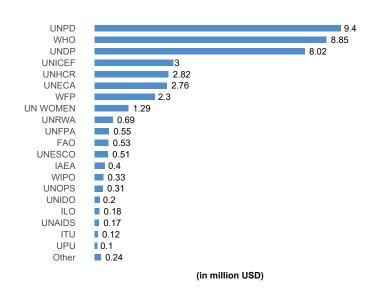


Total number of suppliers: 472 Total number of suppliers with volume > 1 million USD: 6

3 Categories distribution

3.2%





AUSTRIA

1063 companies are registered on UNGM as potential suppliers for the UN

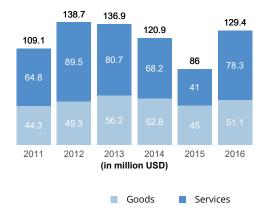
Procurement value: 129.38 million USD Growth over previous year: 50.38% % of total UN procurement: 0.73%

27 different UN organizations procured goods and services from this country in 2016

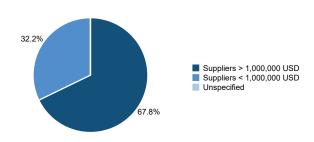
33rd largest country supplier to the UN system in 2016

For visual purposes data labels smaller than 3% have been omitted from all pie charts and small data labels have been omitted from the chart in section 1

1 Goods and services distribution

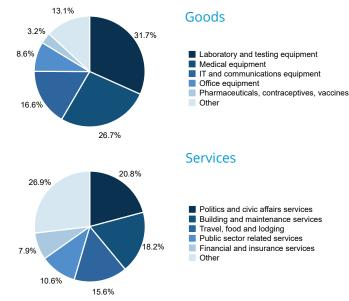


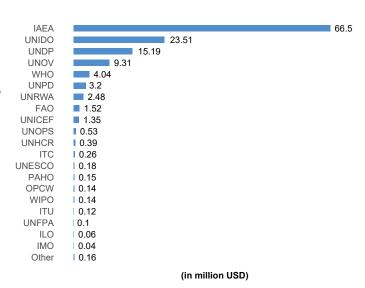
2 Suppliers distribution



Total number of suppliers: 1201
Total number of suppliers with volume > 1 million USD: 22

3 Categories distribution





BELGIUM

777 companies are registered on UNGM as potential suppliers for the UN

34 different UN organizations procured goods and services from this country in 2016

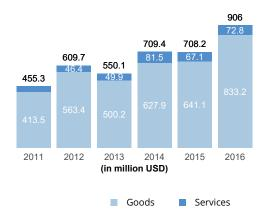


Procurement value: 905.97 million USD Growth over previous year: 27.92% % of total UN procurement: 5.11%

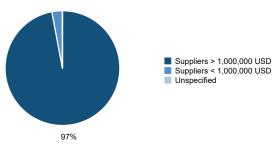
3rd largest country supplier to the UN system in 2016

For visual purposes data labels smaller than 3% have been omitted from all pie charts and small data labels have been omitted from the chart in section 1

1 Goods and services distribution

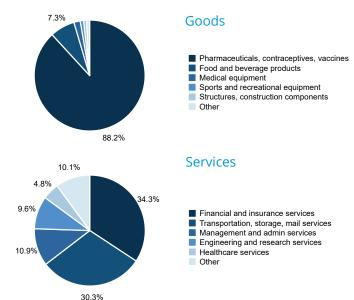


2 Suppliers distribution

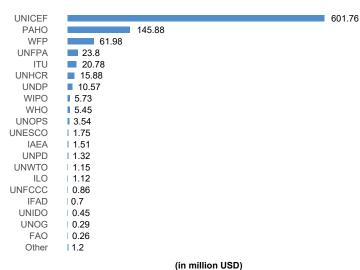


Total number of suppliers: 676
Total number of suppliers with volume > 1 million USD: 19

3 Categories distribution



4 Procurement by UN organizations



94

CANADA

1433 companies are registered on UNGM as potential suppliers for the UN

32 different UN organizations procured goods and services from this country in 2016

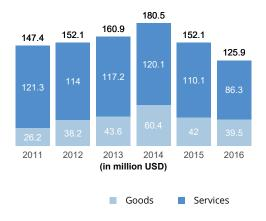


Procurement value: 125.87 million USD Growth over previous year: -17.24% % of total UN procurement: 0.71%

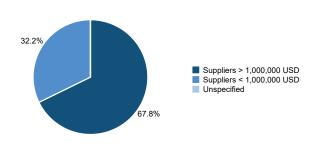
34th largest country supplier to the UN system in 2016

For visual purposes data labels smaller than 3% have been omitted from all pie charts and small data labels have been omitted from the chart in section 1

1 Goods and services distribution

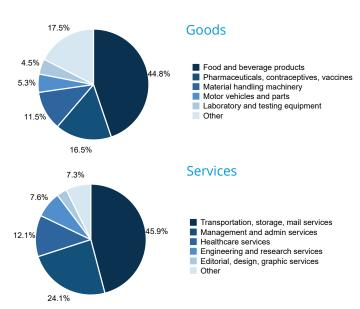


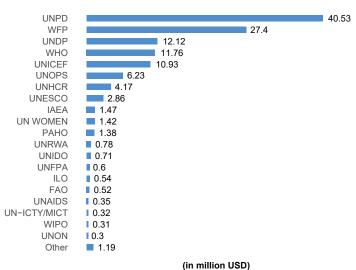
2 Suppliers distribution



Total number of suppliers: 777
Total number of suppliers with volume > 1 million USD: 18

3 Categories distribution






CZECHIA

208 companies are registered on UNGM as potential suppliers for the UN

21 different UN organizations procured goods and services from this country in 2016

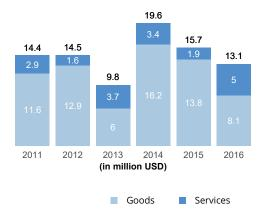


Procurement value: 13.11 million USD Growth over previous year: -16.21% % of total UN procurement: 0.07%

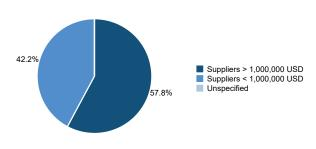
106th largest country supplier to the UN system in 2016

For visual purposes data labels smaller than 3% have been omitted from all pie charts and small data labels have been omitted from the chart in section 1

1 Goods and services distribution

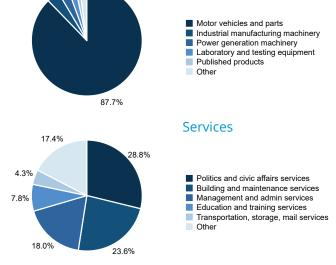


2 Suppliers distribution

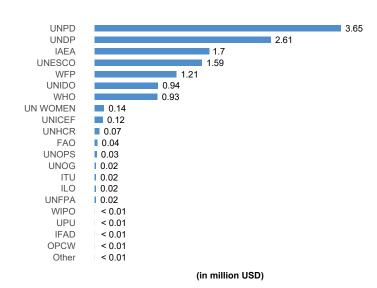


Total number of suppliers: 145
Total number of suppliers with volume > 1 million USD: 4

3 Categories distribution



Goods





DENMARK

852 companies are registered on UNGM as potential suppliers for the UN

36 different UN organizations procured goods and services from this country in 2016

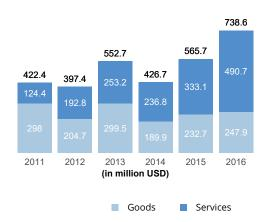


Procurement value: 738.62 million USD Growth over previous year: 30.56% % of total UN procurement: 4.17%

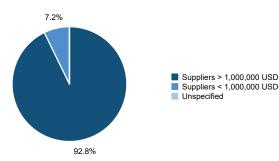
5th largest country supplier to the UN system in 2016

For visual purposes data labels smaller than 3% have been omitted from all pie charts and small data labels have been omitted from the chart in section 1

1 Goods and services distribution

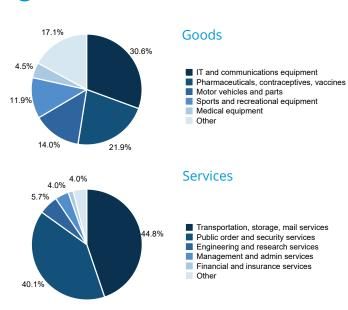


2 Suppliers distribution



Total number of suppliers: 765
Total number of suppliers with volume > 1 million USD: 68

3 Categories distribution



4 Procurement by UN organizations



(in million USD)

FINLAND

275 companies are registered on UNGM as potential suppliers for the UN

19 different UN organizations procured goods and services from this country in 2016

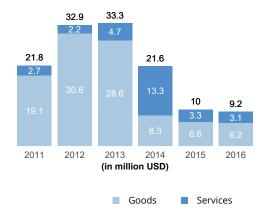


Procurement value: 9.24 million USD Growth over previous year: -7.19% % of total UN procurement: 0.05%

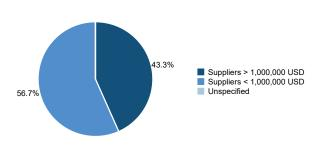
121st largest country supplier to the UN system in 2016

For visual purposes data labels smaller than 3% have been omitted from all pie charts and small data labels have been omitted from the chart in section 1

1 Goods and services distribution

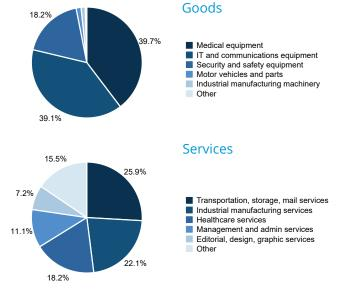


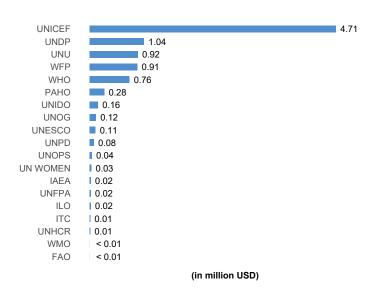
2 Suppliers distribution



Total number of suppliers: 101
Total number of suppliers with volume > 1 million USD: 2

3 Categories distribution







FRANCE

2090 companies are registered on UNGM as potential suppliers for the UN

36 different UN organizations procured goods and services from this country in 2016

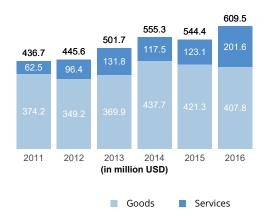


Procurement value: 609.48 million USD Growth over previous year: 11.96% % of total UN procurement: 3.44%

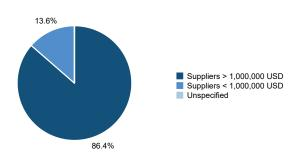
7th largest country supplier to the UN system in 2016

For visual purposes data labels smaller than 3% have been omitted from all pie charts and small data labels have been omitted from the chart in section 1

1 Goods and services distribution

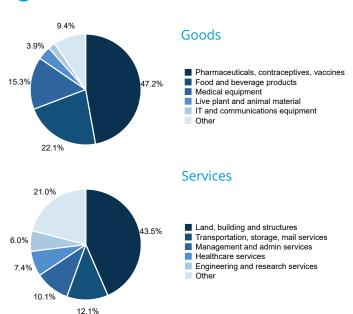


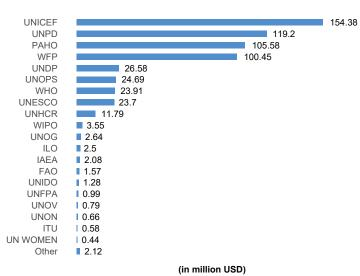
2 Suppliers distribution



Total number of suppliers: 2227
Total number of suppliers with volume > 1 million USD: 43

3 Categories distribution









GERMANY

2061 companies are registered on UNGM as potential suppliers for the UN

36 different UN organizations procured goods and services from this country in 2016

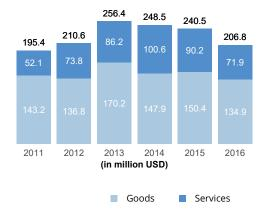


Procurement value: 206.8 million USD Growth over previous year: -14.02% % of total UN procurement: 1.17%

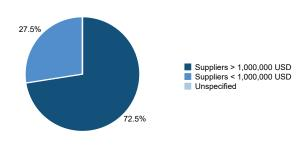
19th largest country supplier to the UN system in 2016

For visual purposes data labels smaller than 3% have been omitted from all pie charts and small data labels have been omitted from the chart in section 1

1 Goods and services distribution

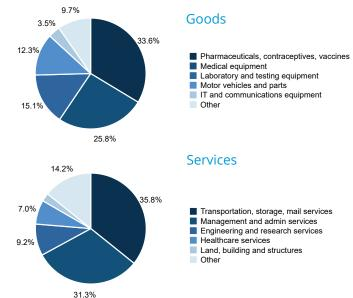


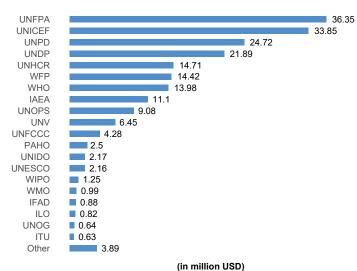
2 Suppliers distribution



Total number of suppliers: 1426
Total number of suppliers with volume > 1 million USD: 39

3 Categories distribution





GREECE

283 companies are registered on UNGM as potential suppliers for the UN

13 different UN organizations procured goods and services from this country in 2016

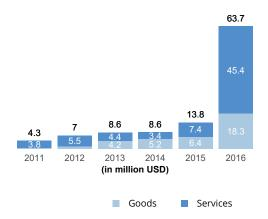


Procurement value: 63.66 million USD Growth over previous year: 361.17% % of total UN procurement: 0.36%

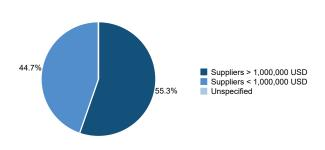
46th largest country supplier to the UN system in 2016

For visual purposes data labels smaller than 3% have been omitted from all pie charts and small data labels have been omitted from the chart in section 1

1 Goods and services distribution



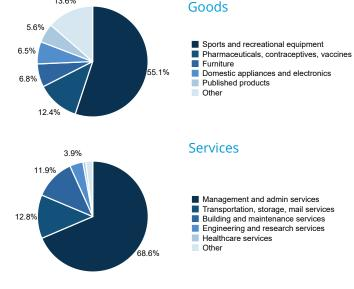
2 Suppliers distribution



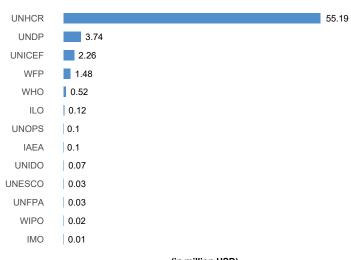
Total number of suppliers: 487
Total number of suppliers with volume > 1 million USD: 15

3 Categories distribution

13.6%



4 Procurement by UN organizations



(in million USD)

ICELAND

29 companies are registered on UNGM as potential suppliers for the UN



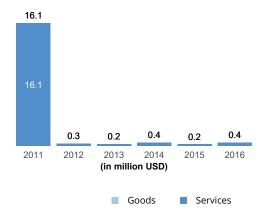
Procurement value: 0.41 million USD Growth over previous year: 144.22% % of total UN procurement: 0%

4 different UN organizations procured goods and services from this country in 2016

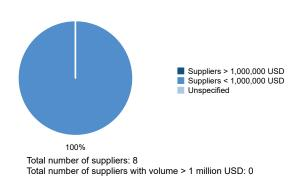
178th largest country supplier to the UN system in 2016

For visual purposes data labels smaller than 3% have been omitted from all pie charts and small data labels have been omitted from the chart in section 1

1 Goods and services distribution



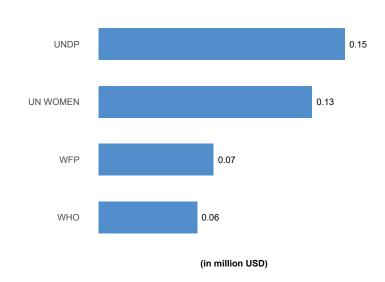
2 Suppliers distribution



3 Categories distribution

Goods

Services Management and admin services Healthcare services Transportation, storage, mail services Travel, food and lodging



IRELAND

232 companies are registered on UNGM as potential suppliers for the UN

33 different UN organizations procured goods and services from this country in 2016

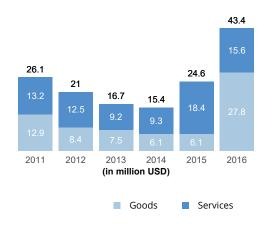


Procurement value: 43.41 million USD Growth over previous year: 76.8% % of total UN procurement: 0.25%

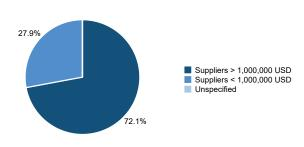
63rd largest country supplier to the UN system in 2016

For visual purposes data labels smaller than 3% have been omitted from all pie charts and small data labels have been omitted from the chart in section 1

1 Goods and services distribution

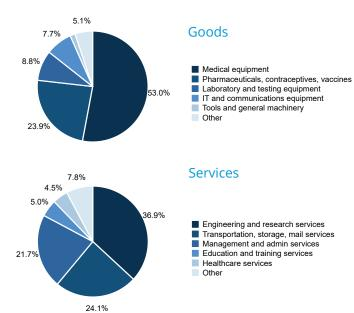


2 Suppliers distribution

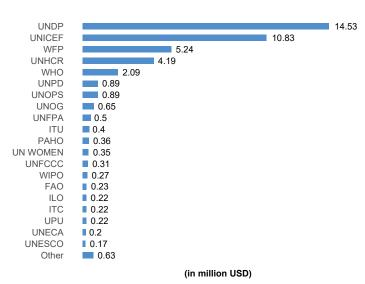


Total number of suppliers: 211
Total number of suppliers with volume > 1 million USD: 7

3 Categories distribution



4 Procurement by UN organizations



103



ITALY

4082 companies are registered on UNGM as potential suppliers for the UN

34 different UN organizations procured goods and services from this country in 2016

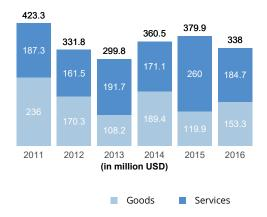


Procurement value: 338 million USD Growth over previous year: -11.03% % of total UN procurement: 1.91%

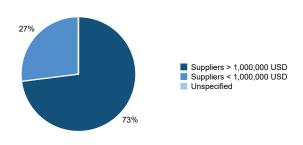
12nd largest country supplier to the UN system in 2016

For visual purposes data labels smaller than 3% have been omitted from all pie charts and small data labels have been omitted from the chart in section 1

1 Goods and services distribution

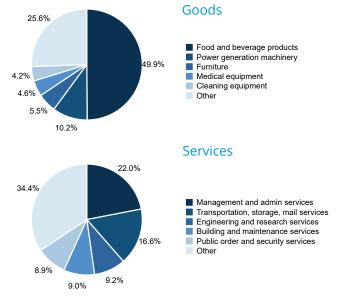


2 Suppliers distribution

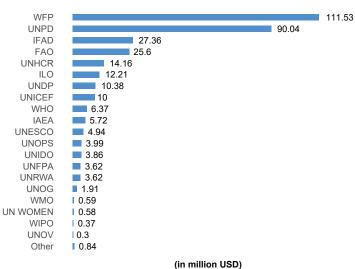


Total number of suppliers: 2128
Total number of suppliers with volume > 1 million USD: 49

3 Categories distribution



4 Procurement by UN organizations



(in million USD

JAPAN

320 companies are registered on UNGM as potential suppliers for the UN

27 different UN organizations procured goods and services from this country in 2016

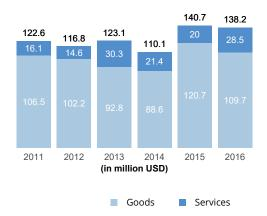


Procurement value: 138.22 million USD Growth over previous year: −1.75% % of total UN procurement: 0.78%

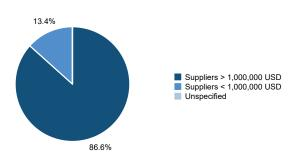
31st largest country supplier to the UN system in 2016

For visual purposes data labels smaller than 3% have been omitted from all pie charts and small data labels have been omitted from the chart in section 1

1 Goods and services distribution

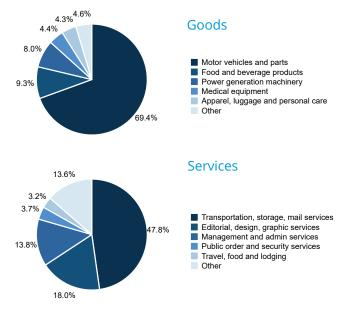


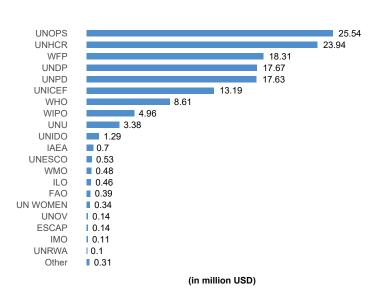
2 Suppliers distribution



Total number of suppliers: 418
Total number of suppliers with volume > 1 million USD: 16

3 Categories distribution





LUXEMBOURG

66 companies are registered on UNGM as potential suppliers for the UN

24 different UN organizations procured goods and services from this country in 2016

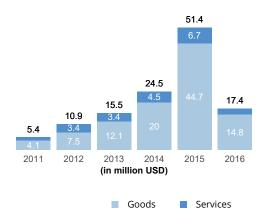


Procurement value: 17.37 million USD Growth over previous year: -66.19% % of total UN procurement: 0.1%

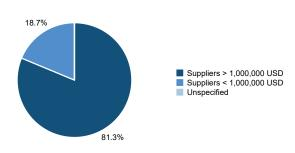
97th largest country supplier to the UN system in 2016

For visual purposes data labels smaller than 3% have been omitted from all pie charts and small data labels have been omitted from the chart in section 1

1 Goods and services distribution

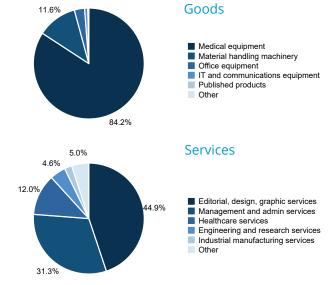


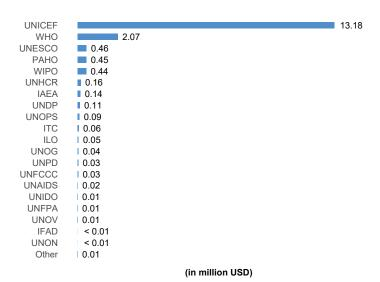
2 Suppliers distribution



Total number of suppliers: 54
Total number of suppliers with volume > 1 million USD: 2

3 Categories distribution





NETHERLANDS

1434 companies are registered on UNGM as potential suppliers for the UN

37 different UN organizations procured goods and services from this country in 2016

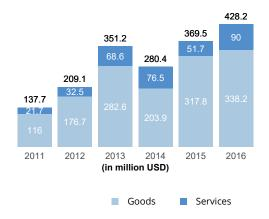


Procurement value: 428.25 million USD Growth over previous year: 15.89% % of total UN procurement: 2.42%

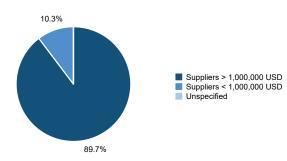
10th largest country supplier to the UN system in 2016

For visual purposes data labels smaller than 3% have been omitted from all pie charts and small data labels have been omitted from the chart in section 1

1 Goods and services distribution



2 Suppliers distribution



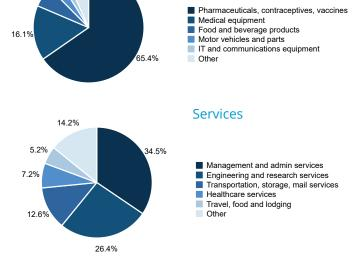
Total number of suppliers: 868
Total number of suppliers with volume > 1 million USD: 43

3 Categories distribution

6.7%

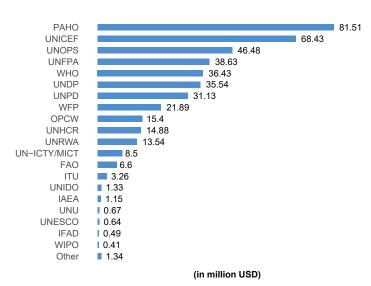
3.4%

6.2%



Goods

4 Procurement by UN organizations



107

NEW ZEALAND

172 companies are registered on UNGM as potential suppliers for the UN

18 different UN organizations procured goods and services from this country in 2016

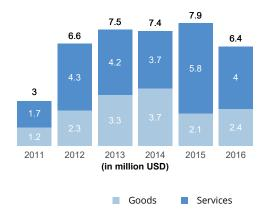


Procurement value: 6.41 million USD Growth over previous year: -18.9% % of total UN procurement: 0.04%

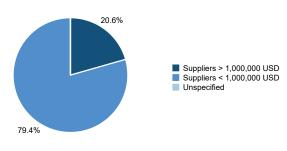
130th largest country supplier to the UN system in 2016

For visual purposes data labels smaller than 3% have been omitted from all pie charts and small data labels have been omitted from the chart in section 1

1 Goods and services distribution



Suppliers distribution

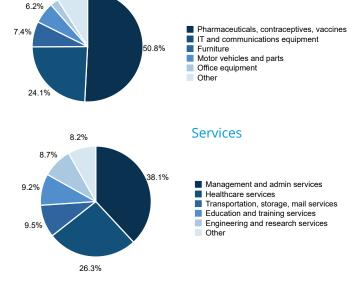


Total number of suppliers: 148

Total number of suppliers with volume > 1 million USD: 1

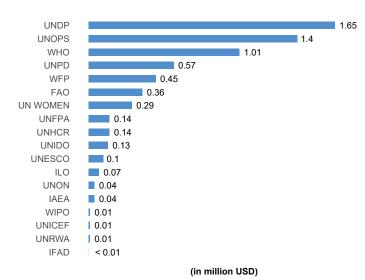
3 Categories distribution

9.0%



Goods

4 Procurement by UN organizations



PROCUREMENT PROFILES OF THE DAC MEMBER COUNTRIES

NORWAY

185 companies are registered on UNGM as potential suppliers for the UN

24 different UN organizations procured goods and services from this country in 2016

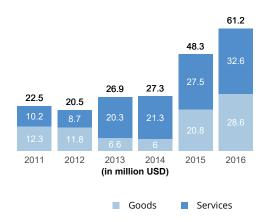


Procurement value: 61.23 million USD Growth over previous year: 26.81% % of total UN procurement: 0.35%

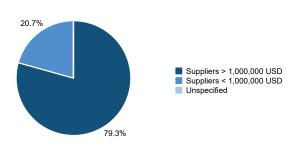
50th largest country supplier to the UN system in 2016

For visual purposes data labels smaller than 3% have been omitted from all pie charts and small data labels have been omitted from the chart in section 1

1 Goods and services distribution



2 Suppliers distribution

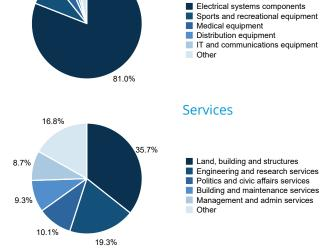


Total number of suppliers: 138
Total number of suppliers with volume > 1 million USD: 7

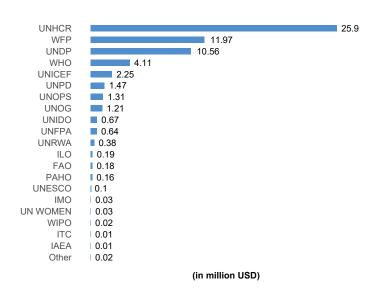
3 Categories distribution

4.2%

8.3%



Goods





POLAND

322 companies are registered on UNGM as potential suppliers for the UN

15 different UN organizations procured goods and services from this country in 2016

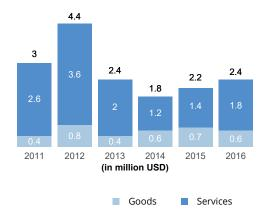


Procurement value: 2.39 million USD Growth over previous year: 9.26% % of total UN procurement: 0.01%

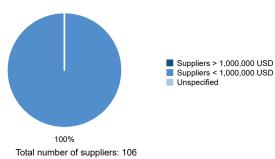
159th largest country supplier to the UN system in 2016

For visual purposes data labels smaller than 3% have been omitted from all pie charts and small data labels have been omitted from the chart in section 1

1 Goods and services distribution

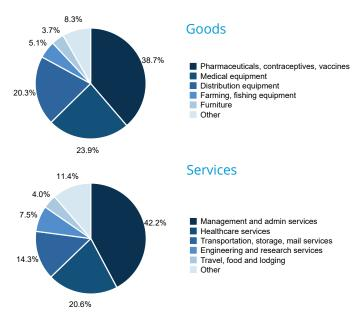


Suppliers distribution

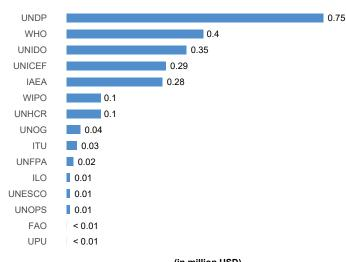


Total number of suppliers with volume > 1 million USD: 0

Categories distribution



Procurement by UN organizations



(in million USD)

PORTUGAL

371 companies are registered on UNGM as potential suppliers for the UN

24 different UN organizations procured goods and services from this country in 2016

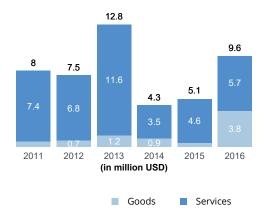


Procurement value: 9.56 million USD Growth over previous year: 88% % of total UN procurement: 0.05%

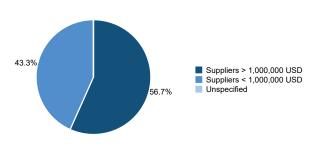
120th largest country supplier to the UN system in 2016

For visual purposes data labels smaller than 3% have been omitted from all pie charts and small data labels have been omitted from the chart in section 1

1 Goods and services distribution

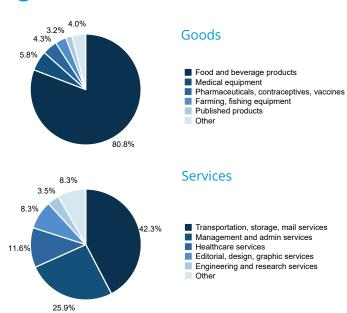


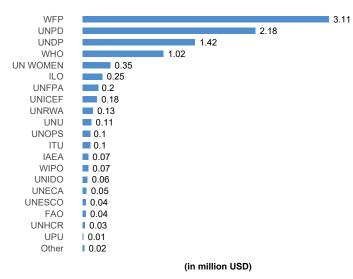
Suppliers distribution



Total number of suppliers: 156
Total number of suppliers with volume > 1 million USD: 2

3 Categories distribution





REPUBLIC OF KOREA

1244 companies are registered on UNGM as potential suppliers for the UN

21 different UN organizations procured goods and services from this country in 2016

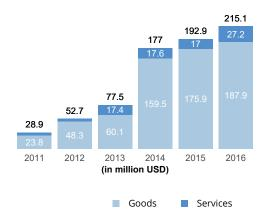


Procurement value: 215.12 million USD Growth over previous year: 11.55% % of total UN procurement: 1.21%


18th largest country supplier to the UN system in 2016

For visual purposes data labels smaller than 3% have been omitted from all pie charts and small data labels have been omitted from the chart in section 1

1 Goods and services distribution

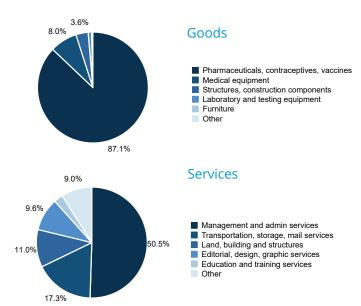


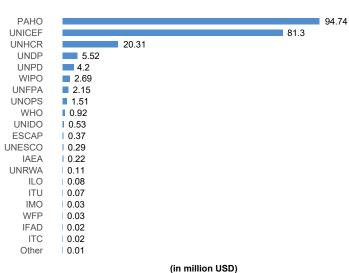
Suppliers distribution



Total number of suppliers: 236
Total number of suppliers with volume > 1 million USD: 13

3 Categories distribution






SLOVAKIA

72 companies are registered on UNGM as potential suppliers for the UN

16 different UN organizations procured goods and services from this country in 2016

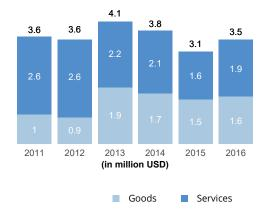


Procurement value: 3.48 million USD Growth over previous year: 12.56% % of total UN procurement: 0.02%

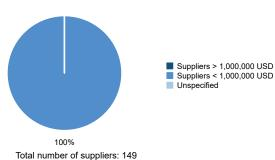
149th largest country supplier to the UN system in 2016

For visual purposes data labels smaller than 3% have been omitted from all pie charts and small data labels have been omitted from the chart in section 1

1 Goods and services distribution



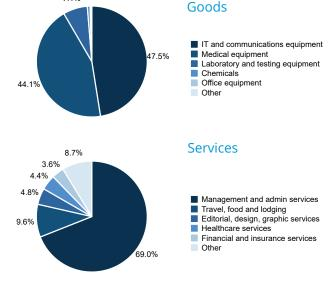
2 Suppliers distribution



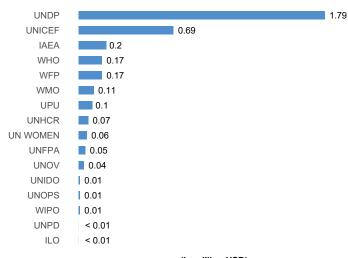
Total number of suppliers: 149
Total number of suppliers with volume > 1 million USD: 0

3 Categories distribution

7.1%



4 Procurement by UN organizations




(in million USD)

SLOVENIA

70 companies are registered on UNGM as potential suppliers for the UN

16 different UN organizations procured goods and services from this country in 2016

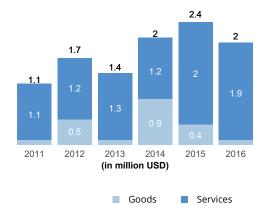


Procurement value: 1.97 million USD Growth over previous year: -17.86% % of total UN procurement: 0.01%

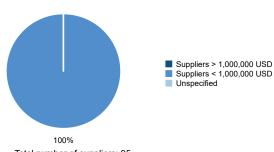
167th largest country supplier to the UN system in 2016

For visual purposes data labels smaller than 3% have been omitted from all pie charts and small data labels have been omitted from the chart in section 1

1 Goods and services distribution

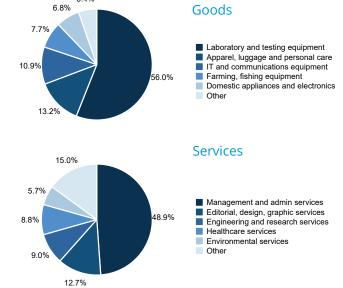


2 Suppliers distribution

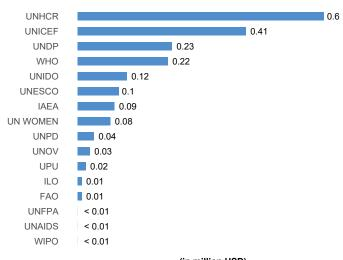


Total number of suppliers: 95 Total number of suppliers with volume > 1 million USD: 0

3 Categories distribution



4 Procurement by UN organizations



(in million USD)

SPAIN

2706 companies are registered on UNGM as potential suppliers for the UN

34 different UN organizations procured goods and services from this country in 2016

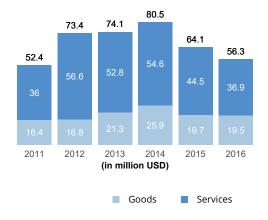


Procurement value: 56.33 million USD Growth over previous year: -12.15% % of total UN procurement: 0.32%

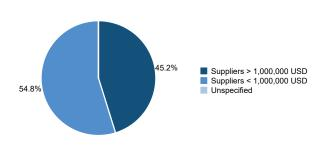
54th largest country supplier to the UN system in 2016

For visual purposes data labels smaller than 3% have been omitted from all pie charts and small data labels have been omitted from the chart in section 1

1 Goods and services distribution

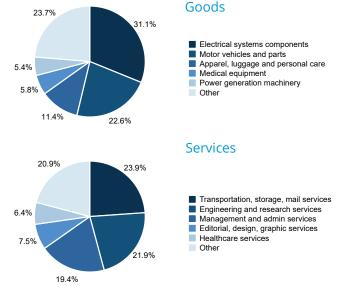


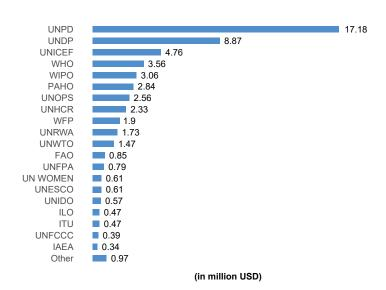
2 Suppliers distribution



Total number of suppliers: 744
Total number of suppliers with volume > 1 million USD: 10

3 Categories distribution





SWEDEN

490 companies are registered on UNGM as potential suppliers for the UN

27 different UN organizations procured goods and services from this country in 2016

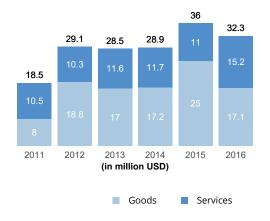


Procurement value: 32.33 million USD Growth over previous year: -10.15% % of total UN procurement: 0.18%

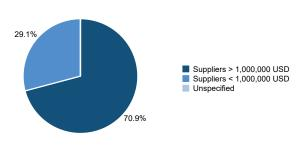
73rd largest country supplier to the UN system in 2016

For visual purposes data labels smaller than 3% have been omitted from all pie charts and small data labels have been omitted from the chart in section 1

1 Goods and services distribution

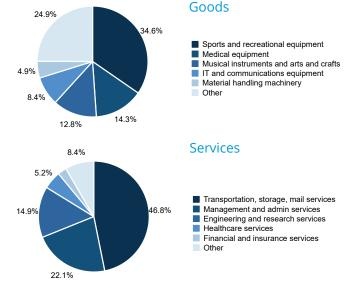


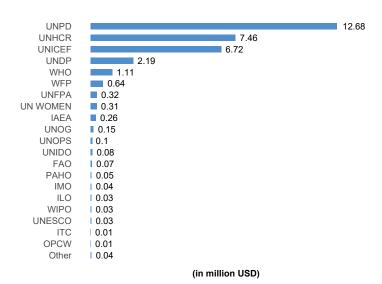
2 Suppliers distribution



Total number of suppliers: 276
Total number of suppliers with volume > 1 million USD: 7

3 Categories distribution





SWITZERLAND

2706 companies are registered on UNGM as potential suppliers for the UN

32 different UN organizations procured goods and services from this country in 2016

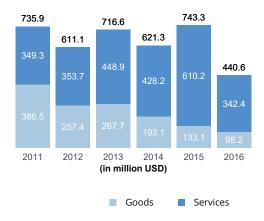


Procurement value: 440.61 million USD Growth over previous year: -40.72% % of total UN procurement: 2.49%

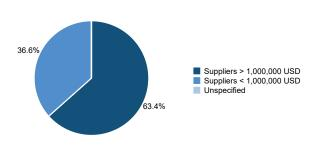
9th largest country supplier to the UN system in 2016

For visual purposes data labels smaller than 3% have been omitted from all pie charts and small data labels have been omitted from the chart in section 1

1 Goods and services distribution

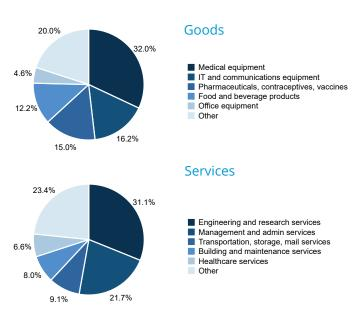


2 Suppliers distribution

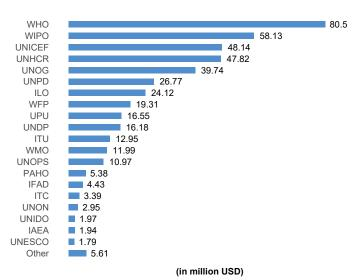


Total number of suppliers: 4221
Total number of suppliers with volume > 1 million USD: 78

3 Categories distribution



4 Procurement by UN organizations



PROCUREMENT PROFILES OF THE DAC MEMBER COUNTRIES



UNITED KINGDOM OF GREAT BRITAIN AND NORTHERN IRELAND

4763 companies are registered on UNGM as potential suppliers for the UN

38 different UN organizations procured goods and services from this country in 2016

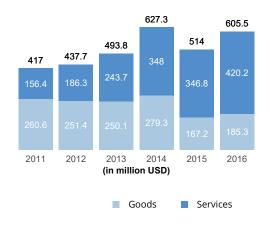


Procurement value: 605.49 million USD Growth over previous year: 17.8% % of total UN procurement: 3.42%

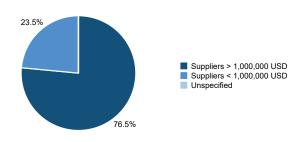
8th largest country supplier to the UN system in 2016

For visual purposes data labels smaller than 3% have been omitted from all pie charts and small data labels have been omitted from the chart in section 1

1 Goods and services distribution



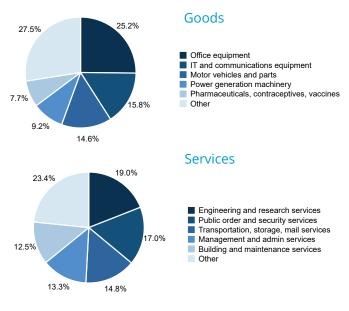
2 Suppliers distribution

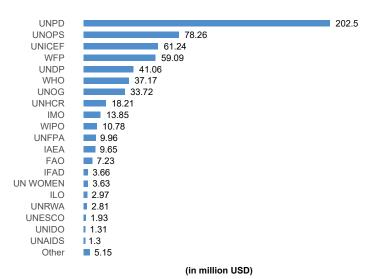


Total number of suppliers: 2727

Total number of suppliers with volume > 1 million USD: 67

3 Categories distribution





UNITED STATES OF AMERICA

10545 companies are registered on UNGM as potential suppliers for the UN

38 different UN organizations procured goods and services from this country in 2016

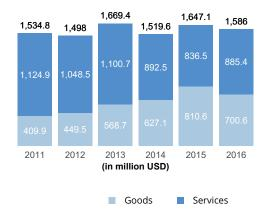


Procurement value: 1,585.99 million USE Growth over previous year: -3.71% % of total UN procurement: 8.95%

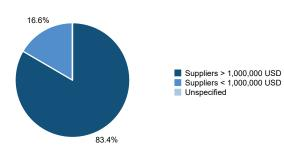
1st largest country supplier to the UN system in 2016

For visual purposes data labels smaller than 3% have been omitted from all pie charts and small data labels have been omitted from the chart in section 1

1 Goods and services distribution

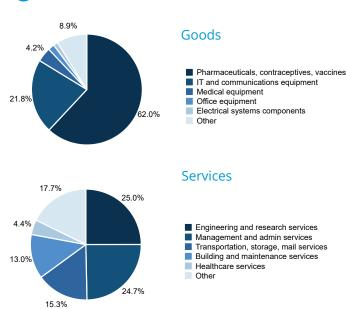


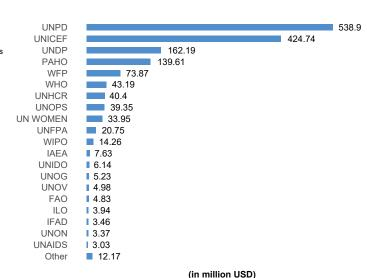
2 Suppliers distribution



Total number of suppliers: 4519
Total number of suppliers with volume > 1 million USD: 153

3 Categories distribution





TOTAL PROCUREMENT OF GOODS AND SERVICES

Developed countries	Good	ds	Serv	ices	Total	
(Thousand USD)	2015	2016	2015	2016	2015	2016
Andorra	-	-	2.36	90.00	2.36	90.00
Australia	92,573.27	15,855.37	25,604.15	26,933.34	118,177.42	42,788.72
Austria	45,026.51	51,062.41	41,011.26	78,318.79	86,037.76	129,381.19
Belgium	641,095.06	833,198.68	67,138.22	72,767.44	708,233.28	905,966.11
Bulgaria	22,268.17	9,785.29	17,548.48	14,542.61	39,816.65	24,327.90
Canada	41,972.37	39,540.85	110,121.79	86,332.85	152,094.16	125,873.69
Croatia	2,006.30	554.72	2,900.51	4,542.76	4,906.81	5,097.48
Cyprus	20,010.74	10,208.15	8,302.70	11,594.25	28,313.44	21,802.40
Czechia	13,763.43	8,081.27	1,887.31	5,032.55	15,650.74	13,113.82
Denmark	232,692.73	247,922.83	333,055.22	490,698.60	565,747.95	738,621.43
Estonia	533.06	38.06	587.14	615.77	1,120.20	653.83
Finland	6,618.24	6,166.78	3,337.14	3,072.37	9,955.38	9,239.15
France	421,264.84	407,842.15	123,117.80	201,633.41	544,382.64	609,475.56
Germany	150,356.27	134,930.15	90,150.71	71,865.36	240,506.98	206,795.50
Greece	6,436.53	18,273.91	7,367.49	45,386.63	13,804.02	63,660.54
Hungary	2,691.52	895.85	8,178.23	9,598.11	10,869.75	10,493.96
Iceland	12.39	-	155.97	411.17	168.36	411.17
Ireland	6,131.51	27,824.12	18,418.88	15,581.08	24,550.39	43,405.20
Israel	47,164.39	26,163.78	44,653.69	22,758.66	91,818.08	48,922.44
Italy	119,949.81	153,269.40	259,964.90	184,734.04	379,914.71	338,003.44
Japan	120,705.07	109,731.39	19,983.30	28,490.30	140,688.37	138,221.69
Latvia	884.23	3,072.55	1,106.23	849.79	1,990.46	3,922.34
Liechtenstein	-	-	-	-	-	-
Lithuania	88.70	24.92	1,420.29	742.47	1,508.99	767.39
Luxembourg	44,724.24	14,839.90	6,664.91	2,533.45	51,389.15	17,373.35
Malta	255.11	430.70	6,049.79	2,433.57	6,304.90	2,864.27
Monaco	86.40	35.62	233.78	452.86	320.17	488.48
Netherlands	317,821.48	338,221.54	51,700.02	90,027.39	369,521.50	428,248.93
New Zealand	2,139.89	2,422.48	5,758.29	3,983.12	7,898.18	6,405.60
Norway	20,772.69	28,638.30	27,514.59	32,594.21	48,287.29	61,232.51
Poland	741.69	597.64	1,446.33	1,793.05	2,188.02	2,390.69
Portugal	433.64	3,834.51	4,649.79	5,722.38	5,083.43	9,556.88
Romania	6,056.90	33,013.60	5,696.03	16,602.05	11,752.93	49,615.65
San Marino	-	-	15.00	-	15.00	-
Slovakia	1,478.53	1,558.95	1,614.80	1,922.87	3,093.33	3,481.82
Slovenia	386.90	53.50	2,008.28	1,913.97	2,395.18	1,967.47
Spain	19,654.66	19,474.19	44,469.41	36,859.95	64,124.07	56,334.14
Sweden	24,974.52	17,128.14	11,008.44	15,201.36	35,982.96	32,329.49
Switzerland	133,089.92	98,245.47	610,180.36	342,365.81	743,270.27	440,611.28
United Kingdom of Great Britain and Northern Ireland	167,232.47	185,289.19	346,752.45	420,203.36	513,984.92	605,492.55
United States of America	810,639.86	700,630.64	836,479.54	885,362.42	1,647,119.40	1,585,993.06
Remaining countries	-	31,974.71	-	1,934.77	-	33,909.48
Subtotal: Developed countries	3,544,734.02	3,580,831.71	3,148,255.58	3,238,498.91	6,692,989.60	6,819,330.62

Developing countries & economies in transition in Africa	Goods Service		ces	Total		
(Thousand USD)	2015	2016	2015	2016	2015	2016
Algeria	6,567.87	9,352.08	6,955.94	8,275.84	13,523.81	17,627.92
Botswana	1,976.04	2,818.48	4,688.75	3,002.63	6,664.79	5,821.11
Cabo Verde	1,272.59	477.31	3,788.61	1,509.26	5,061.20	1,986.57
Cameroon	14,515.77	16,089.58	57,723.59	30,653.51	72,239.36	46,743.09
Congo	10,139.92	2,602.85	38,428.99	14,386.27	48,568.91	16,989.12
Côte d'Ivoire	27,666.54	18,295.70	36,493.72	38,523.76	64,160.26	56,819.46
Egypt	35,293.17	29,590.99	46,831.68	34,319.61	82,124.84	63,910.60
Gabon	907.52	549.20	3,509.25	2,639.80	4,416.77	3,188.99
Ghana	9,663.51	6,444.82	27,614.00	22,527.90	37,277.51	28,972.72
Kenya	139,362.59	139,316.60	305,962.28	255,280.31	445,324.87	394,596.91
Libya	11,343.55	455.72	4,713.48	5,630.54	16,057.03	6,086.27
Mauritius	510.90	1,364.40	8,547.16	5,271.83	9,058.06	6,636.24
Morocco	4,854.85	15,614.07	11,123.79	11,356.15	15,978.64	26,970.23
Namibia	3,330.15	857.29	5,898.33	3,103.84	9,228.48	3,961.13
Nigeria	20,275.97	65,204.61	69,814.37	70,974.71	90,090.35	136,179.32
Seychelles	193.17	1,691.98	1,482.15	694.54	1,675.31	2,386.53
South Africa	58,745.56	42,278.83	154,437.66	151,371.61	213,183.23	193,650.44
Swaziland	716.88	5,013.61	3,903.15	3,097.86	4,620.02	8,111.47
Tunisia	3,794.87	5,834.12	18,879.98	20,123.86	22,674.85	25,957.97
Zimbabwe	9,547.83	11,199.54	66,738.52	61,270.21	76,286.35	72,469.75
Remaining countries	28.98	2.31	145.18	167.46	174.16	169.76
Subtotal: African countries	360,708.22	375,054.09	877,680.58	744,181.50	1,238,388.80	1,119,235.59

Developing countries & economies in transition in Asia	Goods		Services		Total	
ASIA (Thousand USD)	2015	2016	2015	2016	2015	2016
Armenia	1,909.08	485.51	7,114.81	5,154.69	9,023.89	5,640.20
Azerbaijan	3,059.69	430.87	7,954.08	7,953.19	11,013.77	8,384.06
Bahrain	134.84	20.28	3,176.91	4,589.04	3,311.75	4,609.32
Brunei Darussalam	15.63	-	105.53	120.77	121.17	120.77
China	131,263.34	158,765.94	82,935.55	69,818.25	214,198.89	228,584.19
Democratic People's Republic of Korea	2,937.71	2,073.76	1,361.97	863.80	4,299.68	2,937.56
Georgia	2,195.86	1,333.76	9,735.75	11,691.69	11,931.61	13,025.45
India	1,119,744.35	902,586.11	157,282.44	161,967.99	1,277,026.79	1,064,554.10
Indonesia	82,656.88	76,822.75	32,071.79	29,232.63	114,728.67	106,055.38
Iran (Islamic Republic of)	3,949.55	4,280.14	9,942.07	8,724.91	13,891.63	13,005.05
Iraq	59,717.04	90,976.79	94,959.73	115,291.79	154,676.77	206,268.58
Jordan	82,279.15	103,727.04	127,851.92	209,852.69	210,131.07	313,579.74
Kazakhstan	5,332.96	13,590.42	12,411.51	7,634.71	17,744.46	21,225.13
Kuwait	17,745.04	19,548.11	8,037.96	11,429.00	25,782.99	30,977.12
Kyrgyzstan	9,698.99	18,964.19	10,072.51	11,779.37	19,771.50	30,743.56
Lebanon	103,746.02	95,327.80	201,332.61	195,246.70	305,078.63	290,574.50
Malaysia	11,543.76	6,104.16	24,700.40	21,606.86	36,244.16	27,711.02
Maldives	345.42	206.79	3,034.87	3,052.91	3,380.29	3,259.70
Mongolia	1,797.27	2,473.83	4,069.77	3,191.49	5,867.04	5,665.32
Oman	1,720.31	4,872.15	666.51	556.95	2,386.82	5,429.11
Pakistan	71,857.45	88,639.87	105,489.93	106,716.77	177,347.38	195,356.64
Philippines	18,614.29	13,396.44	40,293.64	35,777.44	58,907.93	49,173.87
Qatar	708.64	462.96	1,389.80	1,681.27	2,098.44	2,144.22
Republic of Korea	175,901.65	187,942.71	16,951.14	27,179.80	192,852.79	215,122.51
Saudi Arabia	2,135.98	290.01	24,391.20	2,367.17	26,527.18	2,657.17
Singapore	12,918.79	13,413.08	72,650.83	12,253.56	85,569.61	25,666.64
Sri Lanka	5,316.61	5,932.36	19,722.54	21,224.87	25,039.16	27,157.23
Syrian Arab Republic	96,879.71	67,207.56	99,435.67	72,877.08	196,315.38	140,084.64
Tajikistan	3,431.46	2,985.35	14,377.14	9,643.20	17,808.60	12,628.55
Thailand	18,575.83	9,857.48	38,461.18	35,361.72	57,037.01	45,219.20
Turkey	269,950.98	574,486.60	46,716.78	74,548.69	316,667.76	649,035.29
Turkmenistan	597.59	362.97	2,215.02	1,688.52	2,812.60	2,051.49
United Arab Emirates	712,234.49	724,997.22	92,908.25	143,833.88	805,142.74	868,831.10
Uzbekistan	1,937.57	691.58	7,972.75	4,447.29	9,910.32	5,138.86
Viet Nam	3,328.53	2,022.21	21,410.74	13,078.22	24,739.27	15,100.43
Remaining countries	-	113.90	659.92	528,210.61	659.92	528,324.51
Subtotal: Asian countries	3,036,182.43	3,195,392.68	1,403,865.23	1,970,649.54	4,440,047.66	5,166,042.22

Developing countries & economies in transition in Europe	Goods		Services		Total	
(Thousand USD)	2015	2016	2015	2016	2015	2016
Albania	1,292.29	5,959.46	14,692.36	6,793.46	15,984.65	12,752.92
Belarus	3,174.20	906.91	6,612.02	4,474.26	9,786.22	5,381.18
Bosnia and Herzegovina	10,115.22	3,669.02	58,767.97	20,105.56	68,883.19	23,774.58
Montenegro	652.61	611.41	2,900.31	3,374.04	3,552.93	3,985.44
Republic of Moldova	4,421.47	1,764.17	24,027.78	16,042.55	28,449.26	17,806.72
Russian Federation	96,923.52	78,868.70	266,047.02	248,762.76	362,970.54	327,631.46
Serbia	8,610.98	5,459.70	21,258.39	32,427.80	29,869.37	37,887.50
The former Yugoslav Republic of Macedonia	4,746.13	2,100.98	7,364.35	9,398.48	12,110.48	11,499.46
Ukraine	71,381.30	54,100.87	98,202.72	100,330.57	169,584.02	154,431.44
Remaining countries	38,826.69	3,091.31	6,748.68	6,127.87	45,575.38	9,219.17
Subtotal: European countries	240,144.42	156,532.52	506,621.61	447,837.34	746,766.03	604,369.86

Developing countries & economies in transition in Latin America and the Caribbean	Goods		Services		Total	
(Thousand USD)	2015	2016	2015	2016	2015	2016
Antigua and Barbuda	10.83	81.36	317.12	44.58	327.95	125.95
Argentina	108,362.63	4,642.87	72,021.09	16,311.33	180,383.72	20,954.20
Bahamas	5.35	28.18	41.81	220.11	47.16	248.29
Barbados	276.82	628.95	2,329.05	2,906.41	2,605.88	3,535.35
Belize	2,710.84	2,157.58	2,121.73	1,340.91	4,832.57	3,498.49
Bolivia (Plurinational State of)	2,296.06	3,359.69	5,512.94	7,286.81	7,809.01	10,646.50
Brazil	19,782.19	16,416.10	85,524.54	92,789.91	105,306.73	109,206.02
Chile	3,403.37	1,803.26	22,936.80	20,334.61	26,340.17	22,137.87
Colombia	8,224.16	12,171.80	60,358.22	50,497.88	68,582.38	62,669.68
Costa Rica	1,661.26	2,090.87	7,898.15	13,258.10	9,559.41	15,348.96
Cuba	1,691.91	1,786.09	2,904.48	2,056.36	4,596.39	3,842.45
Dominica	2.21	51.30	71.89	207.56	74.09	258.86
Dominican Republic	5,011.98	2,596.05	19,201.47	8,522.91	24,213.45	11,118.97
Ecuador	4,709.31	4,622.22	9,316.89	10,219.92	14,026.20	14,842.13
El Salvador	6,716.42	11,726.98	31,156.05	10,826.21	37,872.47	22,553.18
Grenada	6.02	65.12	259.16	496.43	265.18	561.55
Guatemala	9,284.25	3,760.31	17,387.90	10,142.11	26,672.15	13,902.41
Guyana	170.40	261.44	1,214.26	1,647.79	1,384.66	1,909.23
Honduras	33,723.09	43,666.23	7,787.62	5,711.38	41,510.71	49,377.61
Jamaica	554.57	754.32	2,741.31	2,568.15	3,295.88	3,322.47
Mexico	6,499.77	44,006.59	55,449.24	19,238.23	61,949.02	63,244.82
Nicaragua	4,149.19	2,233.10	7,859.66	2,634.38	12,008.85	4,867.48
Panama	159,381.66	121,380.80	22,072.47	22,188.95	181,454.13	143,569.75
Paraguay	2,469.57	1,170.59	27,444.09	9,151.77	29,913.67	10,322.36
Peru	46,192.91	18,021.68	84,279.85	175,277.50	130,472.76	193,299.18
Saint Kitts and Nevis	18.51	155.24	84.32	184.78	102.83	340.03
Saint Lucia	233.94	244.46	351.96	1,973.96	585.90	2,218.42
Saint Vincent and the Grenadines	31.72	63.15	189.24	220.46	220.97	283.61
Suriname	229.83	276.25	1,134.49	948.75	1,364.32	1,224.99
Trinidad and Tobago	660.77	205.04	3,273.08	9,719.71	3,933.85	9,924.75
Uruguay	1,955.10	1,517.60	18,716.01	14,085.08	20,671.11	15,602.68
Venezuela (Bolivarian Republic of)	2,141.70	260.34	8,180.95	2,052.23	10,322.65	2,312.58
Remaining countries	851.42	3,086.67	705.60	9,661.02	1,557.02	12,747.70
Subtotal: Latin America and the Caribbean	433,419.76	305,292.22	580,843.46	524,726.28	1,014,263.22	830,018.50

Developing countries & economies in transition in	Goods	;	Services Tota			
Oceania	2045	2016	2045	2016	2015	2016
(Thousand USD)	2015		2015		2015	
Fiji	1,805.95	3,036.57	9,915.83	12,291.51	11,721.78	15,328.08
Marshall Islands	3.48	22.94	3,859.59	112.72	3,863.08	135.66
Micronesia (Federated States of)	220.46	39.85	164.06	26.40	384.52	66.25
Nauru	-	0.84	21.16	7.29	21.16	8.13
Palau	-	-	26.91	29.20	26.91	29.20
Papua New Guinea	832.79	862.35	7,157.82	7,196.13	7,990.61	8,058.48
Samoa	494.23	395.15	4,689.23	2,743.76	5,183.45	3,138.91
Tonga	237.87	35.73	651.07	158.04	888.94	193.77
Remaining countries	379.91	27.00	495.83	549.37	875.74	576.37
Subtotal: Oceanian countries	3,974.69	4,420.43	26,981.50	23,114.42	30,956.19	27,534.85

Least developed countries	Goods		Serv	ices	Total		
(Thousand USD)	2015	2016	2015	2016	2015	2016	
Afghanistan	47,816.77	60,798.85	580,214.97	128,360.74	628,031.74	189,159.59	
Angola	1,363.05	1,778.59	4,579.89	7,453.49	5,942.94	9,232.08	
Bangladesh	15,923.86	11,896.10	39,644.91	30,599.54	55,568.77	42,495.65	
Benin Bhutan	6,188.98 1.537.43	12,088.24 433.04	14,622.53 1,329.94	7,214.13 1,195.83	20,811.51 2,867.37	19,302.37 1,628.87	
Burkina Faso	16,456.92	10,186.74	22,753.52	24,571.25	39,210.45	34,757.99	
Burundi	11,345.32	8,041.39	17,349.35	19,379.66	28,694.67	27,421.05	
Cambodia	3,616.12	5,772.04	15,250.00	10,297.65	18,866.11	16,069.70	
Central African Republic	18,778.87	16,463.79	18,846.92	24,882.39	37,625.79	41,346.18	
Chad	15,881.93	23,962.35	50,673.56	43,165.30	66,555.49	67,127.65	
Comoros	1,535.13	738.49	4,343.01	2,301.51	5,878.14	3,039.99	
Democratic Republic of the Congo	37,013.17	39,296.82	79,236.80	105,395.14	116,249.97	144,691.96	
Djibouti Eguatorial Guinea	2,540.11 1,395.50	2,676.49 541.61	23,146.27 2,788.66	17,099.70 1,609.67	25,686.39 4,184.16	19,776.19 2,151.28	
Eritrea	2,145.51	591.67	5.806.96	1.951.99	7,952.47	2,543.65	
Ethiopia	97,789.21	93,725.34	225,790.24	155,407.41	323,579.45	249,132.74	
Gambia	1,961.30	2,105.50	6,038.67	3,860.40	7,999.96	5,965.90	
Guinea	14,616.02	7,164.54	50,553.52	25,013.48	65,169.55	32,178.02	
Guinea Bissau	2,547.12	2,492.37	7,848.56	5,273.59	10,395.68	7,765.96	
Haiti	15,560.87	21,265.48	40,678.49	40,269.83	56,239.36	61,535.31	
Kiribati Lao People's Democratic Republic	54.70	31.20	674.47	444.11	729.17	475.31 10.326.93	
Lesotho	4,141.10 1,362.22	3,055.94 3,488.19	11,153.19 5,459.05	7,270.98 3,443.55	15,294.29 6,821.27	6,931.75	
Liberia	39,741.82	8,337.97	56,873.11	29,444.06	96,614.93	37.782.03	
Madagascar	12,844.11	20,535.65	16,794.09	18,631.09	29,638.20	39.166.74	
Malawi	23,476.31	38,833.98	27,743.94	32,765.26	51,220.25	71,599.25	
Mali	35,523.40	21,195.03	87,005.50	90,637.31	122,528.90	111,832.34	
Mauritania	3,862.94	3,466.15	9,700.90	6,708.70	13,563.84	10,174.86	
Mozambique	8,879.61	18,551.67	18,635.73	30,509.87	27,515.33	49,061.53	
Myanmar Nepal	26,234.55 17,763.93	24,014.56 9,286.38	27,811.12 48,687.96	33,452.51 33,292.69	54,045.67 66,451.89	57,467.08 42,579.08	
Niger	31,344.81	29,347.16	26,511.95	24,307.41	57,856.76	53,654.57	
Rwanda	15,276.33	16,589.99	16,676.25	14,976.21	31,952.58	31,566.20	
Sao Tome and Principe	525.52	298.85	1,936.89	1,411.44	2,462.41	1,710.29	
Senegal	17,767.80	20,344.68	46,890.37	74,747.84	64,658.17	95,092.52	
Sierra Leone	18,252.82	5,762.86	43,203.02	23,752.64	61,455.84	29,515.50	
Solomon Islands	1,331.32	2,534.72	2,213.42	1,997.09	3,544.74	4,531.80	
Somalia South Sudan	13,257.99 39,712.51	9,076.11 54,597.36	58,496.33 159,252.62	54,658.28 124,067.25	71,754.32 198,965.13	63,734.39 178,664.61	
Sudan	170,402.33	117,419.59	115,888.02	58,770.88	286,290.36	176,190.47	
Timor-Leste	1,277.59	1,327.01	4,806.14	7,085.55	6,083.74	8,412.56	
Togo	1,531.21	827.84	8,085.10	9,556.68	9,616.31	10,384.52	
Tuvalu	19.18	8.17	462.88	11.29	482.06	19.46	
Uganda	45,690.90	36,609.11	78,988.61	85,635.44	124,679.51	122,244.55	
United Republic of Tanzania	28,886.69	21,516.43	43,527.88	35,988.91	72,414.57	57,505.33	
Vanuatu Yemen	414.14 24,573.12	425.70 32,420.58	2,928.18 60,071.27	1,513.30 75,511.93	3,342.32 84,644.38	1,938.99 107,932.51	
Zambia	20,022.81	10,922.98	16,145.35	31,702.39	36,168.16	42,625.37	
Subtotal: Least developed countries	920,184.96	832,845.29	2,208,120.10	1,567,597.37	3,128,305.06	2,400,442.66	
Daysland countries	2 544 724 02	2 590 921 71	2 140 2EE E0	3,238,498.91	6 602 080 60	6 940 220 62	
Developed countries Percentage	3,544,734.02 20.17%	3,580,831.71 20.22%	3,148,255.58 17.91%	18.28%	6,692,989.60 38.08%	6,819,330.62 38.50%	
Developing countries & economies in transtition		4,092,695.73			7,718,170.24	7,948,713.72	
Percentage	23.58%	23.11%	20.34%	21.77%	43.91%	44.88%	
Africa	360,708.22	375,054.09	877,680.58	744,181.50	1,238,388.80	1,119,235.59	
Percentage	2.05%	2.12%	4.99%	4.20%	7.05%	6.32%	
Arab Countries* Percentage	69,233.80 0.39%	56,003.78 0.32%	148,322.74 0.84%	107,055.94 0.60%	217,556.53 1.24%	163,059.72 0.92%	
Asia	3,036,182.43	3,195,392.68	1,403,865.23	1,970,649.54	4,440,047.66	5,166,042.22	
Percentage	17.28%	18.04%	7.99%	11.13%	25.26%	29.17%	
Europe	240,144.42	156,532.52	506,621.61	447,837.34	746,766.03	604,369.86	
Percentage	1.37%	0.88%	2.88%	2.53%	4.25%	3.41%	
Latin America and the Caribbean Percentage	433,419.76 2.47%	305,292.22 1.72%	580,843.46 3.30%	524,726.28 2.96%	1,014,263.22 5.77%	830,018.50 4.69%	
Northern America	1.70	0.00	30,190.10	38,452.96	30,191.80	38,452.96	
Percentage	0.00%	0.00%	0.17%	0.22%	0.17%	0.22%	
Oceania Percentage	3,974.69 0.02%	4,420.43 0.02%	26,981.50 0.15%	23,114.42 0.13%	30,956.19 0.18%	27,534.85 0.16%	
Least developed countries	920,184.96	832,845.29	2,208,120.10	1,567,597.37	3,128,305.06	2,400,442.66	
Percentage	5.24%	4.70%	12.56%	8.85%	17.80%	13.55%	
Unspecified countries	11,475.49	202,550.80	24,357.55	341,492.82	35,833.04	544,043.63	
Percentage	0.07%	1.14%	0.14%	1.93%	0.20%	3.07%	
Fracurement from the State of Palestine	8,620,059.50	0,700,923.54	8,955,238.45	9,003,607.08	17,575,297.95	17,712,530.62	

^{*}Procurement from the State of Palestine

(Thousand USD)	Goo	ds	Servi	ces	Tot	al	% of total UN
Organization	2015	2016	2015	2016	2015	2016	procurement
							in 2016
ECLAC	1,844.12	813.69	6,333.92	4,812.88	8,178.04	5,626.57	0.03%
ESCAP	4,821.27	939.95	7,740.41	6,825.33	12,561.68	7,765.28	0.04%
ESCWA	1,678.32	1,020.22	6,290.64	3,664.07	7,968.96	4,684.29	0.03%
FAO	160,371.60	158,018.52	183,132.04	158,984.77	343,503.64	317,003.29	1.79%
IAEA	59,963.97	49,450.17	80,476.03	97,859.20	140,440.00	147,309.37	0.83%
IFAD	4,589.97	2,693.96	28,020.48	44,442.25	32,610.45	47,136.21	0.27%
ILO	14,044.82	4,251.78	356,313.58	158,426.05	370,358.40	162,677.83	0.92%
IMO	6,093.03	2,842.45	10,015.98	12,548.68	16,109.01	15,391.14	0.09%
IOM	-	202,537.12	-	319,951.66	-	522,488.79	2.95%
ITC	2,201.18	1,269.92	13,202.12	8,019.43	15,403.29	9,289.35	0.05%
ITU	3,309.81	5,424.64	30,707.18	42,210.62	34,017.00	47,635.26	0.27%
OPCW	667.20	4,053.93	45,162.86	43,007.22	45,830.06	47,061.15	0.27%
PAHO	626,113.87	677,512.26	42,150.76	112,162.06	668,264.63	789,674.32	4.46%
UN-ICTY/MICT	-	1,982.76	-	11,461.15	-	13,443.91	0.08%
UN WOMEN	20,159.39	18,281.16	88,492.30	107,656.22	108,651.69	125,937.38	0.71%
UNAIDS	2,150.33	1,211.86	39,135.83	32,810.58	41,286.16	34,022.44	0.19%
UNAKRT	-	523.37	=	1,329.03	=	1,852.40	0.01%
UNDP	832,963.91	576,277.78	1,903,845.47	1,121,188.27	2,736,809.38	1,697,466.05	9.58%
UNECA	9,281.86	3,022.73	2,703.06	10,178.58	11,984.91	13,201.32	0.07%
UNESCO	21,222.16	16,835.68	113,292.85	106,003.74	134,515.01	122,839.42	0.69%
UNFCCC	573.20	510.94	16,288.04	6,861.57	16,861.24	7,372.51	0.04%
UNFPA	197,036.49	155,622.41	146,315.72	126,334.74	343,352.20	281,957.15	1.59%
UNHCR	441,384.94	562,627.68	540,217.36	617,132.99	981,602.30	1,179,760.67	6.66%
UNICEF	2,707,830.01	2,630,479.61	720,306.35	854,713.39	3,428,136.36	3,485,192.99	19.68%
UNIDO	19,185.31	18,567.69	79,175.91	104,768.71	98,361.21	123,336.40	0.70%
UNOG	17,454.54	15,147.13	96,377.31	78,878.24	113,831.85	94,025.37	0.53%
UNON	10,929.90	6,423.39	34,987.26	22,185.55	45,917.16	28,608.95	0.16%
UNOPS	244,454.89	321,858.86	472,545.46	578,319.69	717,000.35	900,178.55	5.08%
UNOV	5,214.23	19,983.16	8,199.01	46,289.90	13,413.23	66,273.06	0.37%
UNPD	1,468,311.98	1,301,515.39	1,620,689.70	1,931,699.38	3,089,001.68	3,233,214.77	18.25%
UNRWA	167,992.28	143,236.52	155,963.93	145,324.34	323,956.21	288,560.86	1.63%
UNU	2,587.81	717.97	7,533.95	6,644.98	10,121.76	7,362.94	0.04%
UNV	397.57	1,367.77	12,944.03	6,978.87	13,341.61	8,346.64	0.05%
UNWTO	189.45	253.90	2,489.88	2,860.27	2,679.33	3,114.17	0.02%
UPU	791.28	1,335.03	21,999.96	20,617.62	22,791.23	21,952.64	0.12%
WFP	1,302,892.34	1,605,301.36	1,326,660.92	1,356,602.34	2,629,553.27	2,961,903.70	16.72%
WHO	253,124.16	187,832.52	628,161.72	569,107.38	881,285.88	756,939.90	4.27%
WIPO	5,046.41	2,951.21	97,766.26	111,361.36	102,812.67	114,312.56	0.65%
WMO	3,185.89	4,227.04	9,600.18	13,383.99	12,786.06	17,611.03	0.10%
Total:	8,620,059.50	8,708,923.54	8,955,238.45	9,003,607.08	17,575,297.95	17,712,530.62	100%



PROCUREMENT OF GOODS

				UN organization (Th	
Vendor Country	ECLAC	ESCAP	ESCWA	FAO	IAEA
Afghanistan	-	-	-	1,683.01	-
Albania	-	-	-	2.35	-
Algeria	-	-	-	25.73	-
Andorra	-	-	-	- 007.00	-
Angola	-	-	-	807.80 8.05	-
Antigua and Barbuda Argentina	- -	-	-	116.03	44.59
Armenia		-	-	-	44.55
Australia	-	_	_	331.39	140.29
Austria	-	_	18.24	1,345.67	24,631.08
Azerbaijan	-	-	-	103.99	- 1,000 1100
Bahamas	-	-	-	-	-
Bahrain	-	-	-	-	-
Bangladesh	-	-	-	1,286.25	-
Barbados	-	-	-	150.10	-
Belarus	-	-	-	-	-
Belgium	-	-	-	30.43	1,157.38
Belize	-	-	-	13.29	-
Benin	-	-	-	156.51	-
Bhutan Bolivia (Plurinational State of)	-	-	-	51.49 623.04	-
Bosnia and Herzegovina	-	-	-	2.03	-
Botswana	-	-	-		-
Brazil	-	-	-	1,423.45 186.37	13.66
Brunei Darussalam	-	-	-	100.37	13.00
Bulgaria	-	-	-	540.61	2.93
Burkina Faso	-	_	_	1,853.16	190.02
Burundi	-	_	-	1,396.72	-
Cabo Verde	-	-	-	393.76	-
Cambodia	-	-	_	139.27	-
Cameroon	-	-	-	2,017.66	-
Canada	-	-	-	141.72	1,005.99
Central African Republic	-	-	-	5,815.47	-
Chad	-	-	-	5,247.54	-
Chile	450.75	-	-	248.02	3.56
China	-	5.96	-	2,788.12	217.11
Colombia	-	-	-	2,240.41	-
Comoros	-	-	-	21.51	-
Congo	-	-	-	420.37	-
Costa Rica	-	-	-	41.30	-
Côte d'Ivoire	-	-	-	887.14	-
Croatia	-	-	-	-	64.90
Cuba	-	-	-	242.52	16.90
Cyprus Czechia	- -	-	-	-	363.40
Democratic People's Republic of Korea	-	-	-	76.25	-
Democratic Republic of the Congo		-	-	2,174.09	-
Denmark	12.03	68.28	168.19	6,127.75	236.18
Diibouti	-	-	-	845.37	-
Dominica	-	_	-	51.30	-
Dominican Republic	-	-	-	66.63	-
Ecuador	-	-	-	789.19	-
Egypt	-	-	-	1,167.85	-
El Salvador	-	-	-	993.31	-
Equatorial Guinea	-	-	-	66.43	-
Eritrea	-	-	-	385.28	-
Estonia	-	-	-	-	-
Ethiopia	-	-	-	5,367.01	224.75
Fiji	-	-	-	664.58	-
Finland	-	-		· · ·	3.53
France	-	-	11.69	256.42	1,137.18
Gabon	-	-	-	194.16	-
Gambia	-	-	-	517.90	-
Georgia	-	-	- 5.10	179.47	0.646.00
Germany	-	-	5.18 -	268.73 408.52	8,616.29 13.13
Ghana Greece	-	-	-	408.52	4.60
Grenada	-	-	-	25.37	4.00
Guatemala	- -	-	-	978.18	- -
Guinea	-	-	-	943.15	<u>-</u>
Guinea Bissau	-	_	-	375.28	-
Dioouu	_	_			
Guvana	_	-	-	8.13	
Guyana Haiti	-	-	-	8.13 3,029.36	-
	- -	- -	- - -	8.13 3,029.36 76.13	:



	Pro	curement	of goods by I	JN organization (Th	nousand USD)
Vendor Country	ECLAC	ESCAP	ESCWA	FAO	IAEA
Iceland	-	-	-	-	-
India	-	-	3.92	1,118.92	1,428.88
Indonesia	-	-	-	466.91	-
Iran (Islamic Republic of)	-	-	-	171.86	-
Iraq	-	-	-	99.60	-
Ireland	-	-	37.40	34.30	64.17
Israel	-	-	-	500.31	192.02
Italy	-	15.64	-	6,931.95	288.36
Jamaica	-	-	-	116.10	-
Japan	-	-	-	210.39	214.52
Jordan	-	-	9.70	3,006.27	-
Kazakhstan	-	-	-	-	17.77
Kenya	-	-	-	4,460.43	9.24
Kiribati	-	-	-	4.04	-
Kuwait	-	-	-	-	-
Kyrgyzstan	-	-	-	537.12	-
Lao People's Democratic Republic	-	-	-	108.35	-
Latvia	-	-	-	-	268.73
Lebanon	-	-	300.15	1,847.53	0.74
Lesotho	_	_	_	2,245.89	<u>-</u>
Liberia	-	-	-	308.58	-
Libya	_	_	-	-	-
Liechtenstein	-	_	-	-	-
Lithuania	-	-	_	-	-
Luxembourg	-	-	-	0.81	138.89
9		<u>-</u>	-	1,270.32	130.09
Madagascar Malawi	-	-	-	1,270.32	-
	-	-	-	1,122.24	
Malaysia	-	-	-	-	1.30
Maldives	-	-	-	3.36	-
Mali	-	-	-	4,170.72	-
Malta	-	-	-	-	-
Marshall Islands	-	-	-	17.80	-
Mauritania	-	-	-	582.54	-
Mauritius	-	-	-	296.17	-
Mexico	27.50	-	-	347.31	3.20
Micronesia (Federated States of)	-	-	-	39.85	-
Monaco	-	-	-	-	27.34
Mongolia	-	-	-	838.60	-
Montenegro	-	-	-	-	-
Morocco	-	-	-	623.51	16.99
Mozambique	-	-	-	1,564.27	-
Myanmar	-	-	-	2,906.61	-
Namibia	-	-	-	152.11	-
Nauru		_	-	0.84	_
Nepal	_	_	-	2,251.69	_
Netherlands	-	_	35.03	3,456.24	454.07
New Zealand	_	_	-	78.45	-
		-	-	76.72	-
Nicaragua	-	-	-	884.22	-
Niger		-	-		
Nigeria	-	-	-	2,753.36	-
Norway	-	-	-	0.63	12.31
Oman	-	-	-	2.16	-
Pakistan	-	-	-	4,689.88	72.69
Palau	-	-	-	· · · · ·	-
Panama	-	-	-	44.16	-
Papua New Guinea	-	-	-	210.06	-
Paraguay	-	-	-	127.19	-
Peru	0.89	-	-	62.67	-
Philippines	-	-	-	1,792.65	-
Poland	-	-	-	-	169.38
Portugal	-	-	-	41.99	-
Qatar	-	-	-	-	-
Republic of Korea	-	_	_	_	113.95
Republic of Moldova	_	_	_	15.55	-
Romania	-	-	-	-	0.99
Russian Federation	-	-	-	142.15	195.55
Rwanda		-			
	-	-	-	935.56	-
Saint Kitts and Nevis	-	-	-	17.10	-
Saint Lucia	-	-	-	235.35	-
Saint Vincent and the Grenadines	-	-	-	8.37	-
Samoa	-	-	-	160.76	-
San Marino	-	-	-	-	-
Sao Tome and Principe	-	-	-	-	-
Saudi Arabia	-	-	-	155.64	-
Senegal	-	-	-	607.66	-



Procurement of goods by UN organization (Thousand USD)								
Vendor Country	ECLAC	ESCAP	ESCWA	FAO	IAEA			
Serbia	-	-	-	1,562.17	4.48			
Seychelles	-	-	-	8.58	-			
Sierra Leone	-	-	-	495.45	-			
Singapore	-	-	-	100.33	239.87			
Slovakia	-	-	-	-	110.67			
Slovenia	-	-	-	4.10	35.61			
Solomon Islands Somalia	-	-	-	- 1,227.12	-			
South Africa	-	-	-	2,325.15	187.41			
South Sudan	_	_	_	466.92	-			
Spain	-	-	-	564.78	29.91			
Sri Lanka	-	-	_	1,280.07				
Sudan	-	-	-	3,531.26	-			
Suriname	-	-	-	-	-			
Swaziland	-	-	-	782.68	-			
Sweden	-	-	-	41.00	146.91			
Switzerland	-	-	17.66	173.36	219.04			
Syrian Arab Republic	-	-	-	4,667.28	-			
Tajikistan	-	-	-	374.14	-			
Thailand	-	407.97	-	949.58	1.85			
The former Yugoslav Republic of Macedonia	-	-	-	2.38	-			
Timor-Leste	-	-	-	18.74	-			
Togo	-	-	-	62.61 1.80	-			
Tonga Trinidad and Tobago	11.69	-	-	22.88	-			
Tunisia	-		-	511.74	- -			
Turkey	-	-	-	1.187.59	8.73			
Turkmenistan	_	_	_	-	-			
Tuvalu	-	-	-	8.17	_			
Uganda	-	_	-	3,524.80	0.32			
Ukraine	-	-	-	167.97	-			
United Arab Emirates	-	-	47.58	2,282.44	-			
United Kingdom of Great Britain and Northern Ireland	-	-	90.76	2,328.26	3,064.98			
United Republic of Tanzania	-	-	-	575.18	-			
United States of America	310.84	442.09	274.72	1,186.20	3,320.31			
Uruguay	-	-	-	30.25	23.31			
Uzbekistan	-	-	-	41.75	-			
Vanuatu	-	-	-	165.90	-			
Venezuela (Bolivarian Republic of)	-	-	-	43.20	-			
Viet Nam Yemen	-	-	-	651.17	0.91			
Zambia	-	-	-	4,110.96 278.16	-			
Zimbabwe	-	-	-	2,462.35	-			
Subtotal:	042.00	020.05	4 000 00		40,425,00			
Sublotal.	813.69	939.95	1,020.22	152,595.34	49,435.06			
Other countries in:								
Africa	-	-	-	-	-			
Arab states*	-	-	-	2,953.29	13.28			
Asia	-	-	-	-	1.83			
Europe	-	-	-	2,461.73	-			
Latin America and the Caribbean	-	-	-	- 0.47	-			
Oceania	-	-	-	8.17	-			
Unspecified Grand total:	813.69	939.95	1,020.22	158,018.52	49,450.17			
Procurement of goods in								
Developed regions	322.87	526.02	658.87	27,160.11	46,384.15			
% of organization's total	39.68%	55.96%	64.58%	17.19%	93.80%			
Developing regions &	490.82	413.93	361.35	64,667.83	2,650.93			
economies in transition	60.2004		25 400/	40.000/				
% of organization's total	60.32%	44.04%	35.42%	40.92%	5.36%			
LDC regions			-	66,190.58	415.09			
% of organization's total	0.00%	0.00%	0.00%	41.89%	0.84%			
70 Or Organization 3 total	0.00%	0.00 /0	0.0070	T1.03/0	0.0470			
Not explicitly classified	_	- 0.00	_	-	_			
% of organization's total	0.00%	0.00%	0.00%	0.00%	0.00%			
~								

^{*} Procurement from the State of Palestine

			y UN organizat		
Vendor Country	IFAD	ILO	IMO	IOM	ITC
Afghanistan	-	288.63	-	-	-
Albania	-		-	-	-
Algeria	-	71.87	-	-	-
Angelo	-	-	-	-	-
Angola Antigua and Barbuda	-	-	-	-	-
Argentina	-	6.51	-	-	-
Armenia	_	2.02	-	-	-
Australia	-	-	_	_	-
Austria	-	-	44.73	-	259.49
Azerbaijan	-	0.60	-	-	-
Bahamas	-	-	-	-	-
Bahrain	-	-	-	-	-
Bangladesh	-	220.28	-	-	-
Barbados	-	-	-	-	-
Belarus	-	-	-	-	-
Belgium	-	15.80	0.65	-	-
Belize Benin	-	-	-	-	-
Bhutan	-	-		-	-
Bolivia (Plurinational State of)	0.85	5.26	-	-	-
Bosnia and Herzegovina	-	7.45	-	-	-
Botswana	-	-	-	-	-
Brazil	-	55.19	-	-	-
Brunei Darussalam	-	-	-	-	-
Bulgaria	-	-	-	-	-
Burkina Faso	1.00	-	-	-	-
Burundi	5.00	-	-	-	-
Cabo Verde	-	1.07	-	-	-
Cambodia	-	6.95	-	-	-
Cameroon Canada	1.00	31.16	-	-	-
Central African Republic	-	-	-	-	-
Chad	-	-	-	-	-
Chile	-	22.19	-	-	-
China	-	13.14	-	-	-
Colombia	-	38.60	-	-	-
Comoros	-	-	-	-	-
Congo	-	-	-	-	-
Costa Rica	-	21.69	-	-	-
Côte d'Ivoire	-	71.14	-	-	-
Croatia	-	-	-	-	-
Cuba	-	-	-	-	-
Cyprus	-	-	-	-	-
Czechia	-	0.22	-	-	-
Democratic People's Republic of Korea Democratic Republic of the Congo	-	23.37	-	-	-
Democratic Republic of the Congo Denmark	209.63	375.17	1.49	-	-
Diibouti	203.03	-	-	-	_
Dominica	-	-	-	-	-
Dominican Republic	-	-	-	-	-
Ecuador	-	4.50	-	-	-
Egypt	1.00	63.55	-	-	-
El Salvador	-	0.09	-	-	-
Equatorial Guinea	-	-	-	-	-
Eritrea	-	-	-	-	-
Estonia	-	-	-	-	-
Ethiopia	-	80.65	-	-	-
Fiji	-	11.21	-	-	191.33
Finland France	- 51.19	- 18.88	-	-	2.52
Gabon	51.19	10.00	-	-	2.52
Gambia	-	-	-	-	-
Georgia	-	0.84	_	-	-
Germany	-	6.42	-	-	64.23
Ghana	-	17.75	-	-	-
Greece	-	0.34	-	-	-
Grenada	-	-	-	-	-
Guatemala	-	-	-	-	-
Guinea	-	7.79	-	-	-
Guinea Bissau	-	-	-	-	-
Guyana	-	-	-	-	-
Haiti	-	54.89	-	-	-
Hungary	-	- 4.62	-	-	-
Hungary	-	4.02	-	-	-



Indonesia 34.27 54.72 - - Iran (Islamic Republic of) - - - - - Iraq - - - - - - Ireland - 14.46 96.25 - 214.4 Israel - 1.24 - - - Italy 2,168.69 38.65 - - 3.2 Jamaica - - - - - Jordan 37.35 63.22 - - - Kazakhstan - - - - - -		Procurem	nent of goods b	y UN organiza	tion (Thousar	d USD)
India S.00 44.45 - 2.9 Indiodesia 34.27 54.72 - - - - - - - - -	Vendor Country	IFAD	ILO	IMO	IOM	ITC
Indonesia 18.427 54.72 - - - - - - - - -		-		-	-	
Iran (Isamic Republic of)				-		2.93
Iraq						
Ireland	, ,					
Inally						214.45
Jamaica	Israel	-	1.24	-	-	-
Japan	,	2,168.69		-	-	3.20
Jordan						
Kazakhstan						
Kenya						
Kirbalt Kwalt Kwalt Kwalt Kamalt				-		69.19
Kyrgyzstan			-	-	-	
Lao People's Democratic Republic		-		-	-	-
Latvia	Kyrgyzstan			-		
Lebanon					-	
Lesotho					_	
Liberia						
Liechtenstein		-	21.42	-	-	-
Lithuania		-	-	-	-	-
Luxembourg				-	-	
Madagascar 5.00 46.20 - - Malaysia - 15.22 - - - Malaysia - 15.22 -				-	-	
Malawi - 20.18 -						
Malaysia - 15.22						
Maldi 4.00 -<						
Malta - <td></td> <td>-</td> <td></td> <td>-</td> <td>-</td> <td>-</td>		-		-	-	-
Marshall Islands -		4.00	-	-	-	-
Mauritania - 9.14 - - Mauritius - - - - Micronesia (Federated States of) - - - - - Monaco -				-	-	-
Mauritius -				-	-	-
Mexico 0.63 8.48 - - Micronesia (Federated States of) - <td></td> <td></td> <td></td> <td>-</td> <td></td> <td></td>				-		
Micronesia (Federated States of) - <				-		
Monaco - <td></td> <td></td> <td></td> <td>-</td> <td>-</td> <td>-</td>				-	-	-
Montenegro -	,	-	-	-	-	-
Morocco 8.60 16.58 -	Mongolia	-	-	-	-	-
Mozambique 18.58 86.53 -				-	-	-
Myanmar - 18.12 - <td< td=""><td></td><td></td><td></td><td>-</td><td>-</td><td>-</td></td<>				-	-	-
Namibia - </td <td></td> <td></td> <td></td> <td></td> <td></td> <td></td>						
Nauru - <td></td> <td></td> <td></td> <td></td> <td></td> <td></td>						
Netherlands 2.15 38.77 - - New Zealand - - - - - Nicaragua - 2.35 - - - Niger - <td></td> <td></td> <td>-</td> <td>-</td> <td>-</td> <td></td>			-	-	-	
New Zealand - - - - - - Nicaragua - 2.35 - - - - Niger - </td <td></td> <td></td> <td></td> <td>-</td> <td>-</td> <td>-</td>				-	-	-
Nicaragua - 2.35 - - Niger -		2.15		-		-
Niger - <td></td> <td></td> <td></td> <td></td> <td></td> <td></td>						
Nigeria - 8.35 - - - Norway -						
Norway - <td></td> <td>-</td> <td>8.35</td> <td>-</td> <td>-</td> <td>_</td>		-	8.35	-	-	_
Oman -		-		-	-	-
Palau - <td>Oman</td> <td>-</td> <td></td> <td>-</td> <td>-</td> <td>-</td>	Oman	-		-	-	-
Panama - 4.89 - - - Papua New Guinea - - - - - Paraguay - 7.10 - - - Peru 4.80 85.48 - - - Philippines - 64.39 - - - Poland - - - - - - Poland - <td< td=""><td></td><td></td><td></td><td></td><td></td><td></td></td<>						
Papua New Guinea -						
Paraguay - 7.10 - <td< td=""><td></td><td></td><td></td><td>-</td><td></td><td></td></td<>				-		
Peru 4.80 85.48 - - - Philippines - 64.39 - - - Poland - - - - - - Portugal -				-		
Poland - <td></td> <td>4.80</td> <td></td> <td>-</td> <td>-</td> <td>-</td>		4.80		-	-	-
Portugal - 0.04 - - - Qatar - - - - - Republic of Korea - - - - - Republic of Moldova - - - - - - Romania -	Philippines	-	64.39	-	-	-
Qatar - <td></td> <td>-</td> <td></td> <td>-</td> <td>-</td> <td>-</td>		-		-	-	-
Republic of Korea -						
Republic of Moldova - 2.72 - - - Romania - - - - - Russian Federation - 47.60 - - - Rwanda 5.00 0.48 - - - Saint Kitts and Nevis - - - - - - Saint Lucia -						
Romania - </td <td></td> <td></td> <td></td> <td></td> <td></td> <td></td>						
Russian Federation - 47.60 - - - Rwanda 5.00 0.48 - - - Saint Kitts and Nevis - - - - - - Saint Lucia - - - - - - - - Saint Vincent and the Grenadines -						
Saint Kitts and Nevis -				-	-	
Saint Lucia - <td< td=""><td>Rwanda</td><td></td><td>0.48</td><td>-</td><td>-</td><td>-</td></td<>	Rwanda		0.48	-	-	-
Saint Vincent and the Grenadines -						
Samoa - <td></td> <td></td> <td></td> <td></td> <td></td> <td></td>						
San Marino -						
Sao Tome and Principe -				-		-
Saudi Arabia				-		-
Senegal - 70.32	Saudi Arabia	-		-	-	-
	Senegal	-	70.32	-	-	-



	Procurement of goods by UN organization (Thousand USD)					
Vendor Country	IFAD	ILO	IMO	IOM	ITC	
Serbia	-	3.12	-	-	-	
Seychelles	-	-	-	-	-	
Sierra Leone	-	-	-	-	-	
Singapore	-	4.01	-	-	-	
Slovakia	-	-	-	-	-	
Slovenia	-	-	-	-	-	
Solomon Islands	-	-	-	-	-	
Somalia South Africa	- 10.14	38.41	-	-	89.83	
South Sudan	-	-	_	<u> </u>	-	
Spain	-	7.95	-	-	-	
Sri Lanka	-	14.22	-	-	-	
Sudan	-	-	-	-	-	
Suriname	-	-	-	-	-	
Swaziland	-	-	-	-	-	
Sweden	-	6.34	0.69	-	-	
Switzerland	-	814.63	-	-	295.23	
Syrian Arab Republic	-	- 11.89	-	-	10.72	
Tajikistan Thailand	-	99.54	-	-	10.72	
The former Yugoslav Republic of Macedonia	-	99.5 4 13.54	-	-	-	
Timor-Leste	-	156.61	_	<u>-</u>	-	
Togo	-	-	-	-	-	
Tonga	-	-	-	-	-	
Trinidad and Tobago	-	19.15	-	-	-	
Tunisia	-	38.18	-	-	-	
Turkey	-	59.37	-	-	-	
Turkmenistan	-	-	-	-	-	
Tuvalu	-	-	-	-	-	
Uganda	2.88	9.73	-	-	-	
Ukraine United Arab Emirates	- 9.71	1.83 0.21	- 142.00	-	-	
United Kingdom of Great Britain and Northern Ireland	6.24	65.88	2,539.80	-	38.45	
United Republic of Tanzania	5.00	60.61	2,009.00	_	-	
United States of America	76.69	24.25	16.72	-	21.68	
Uruguay	-	31.95	-	-	-	
Uzbekistan	-	1.27	-	-	-	
Vanuatu	-	-	-	-	-	
Venezuela (Bolivarian Republic of)	-	-	-	-	-	
Viet Nam	10.11	65.64	-	-	-	
Yemen	-	1.41	-	-	-	
Zambia Zimbabwe	-	- 7.36	-	-	6.68	
	0.000.00		0.040.45			
Subtotal:	2,693.96	4,124.65	2,842.45	0.00	1,269.92	
Other countries in:						
Africa		<u>-</u>	_	<u>-</u>	_	
Arab states*	-	12.62	-		-	
Asia	-	-	_	-	-	
Europe	-	114.52	-	-	-	
Latin America and the Caribbean	-	-	-	-	-	
Oceania	-	-	-	-	-	
Unspecified	-	-	-	202,537.12	-	
Grand total:	2,693.96	4,251.78	2,842.45	202,537.12	1,269.92	
Procurement of goods in						
Developed regions	2 554 05	1,611.64	2 700 22		900.04	
. •	2,551.95		2,700.32	-	899.24	
% of organization's total	94.73%	37.90%	95.00%	0.00%	70.81%	
Developing regions &	05 56	1 2/0 11	140.42		270.60	
economies in transition	95.56	1,348.11	142.13	-	370.68	
% of organization's total	3.55%	31.71%	5.00%	0.00%	29.19%	
LDC regions	46.45	1,292.03	-	-	-	
% of organization's total	1.72%	30.39%	0.00%	0.00%	0.00%	
Not explicitly classified	-	0.000/	0.00	202,537.12	-	
% of organization's total	0.00%	0.00%	0.00%	100.00%	0.00%	

^{*} Procurement from the State of Palestine

	Procur	Procurement of goods by UN organization (Thousand				
Vendor Country	ITU	OPCW	PAHO	UN-ICTY/MICT	UN WOMEN	
Afghanistan	-	-	-	-	204.79	
Albania	-	-	-	-	49.34	
Algeria	-	-	-	-	14.90	
Andorra	-	-	-	-	-	
Angola	-	-	-	-	-	
Antigua and Barbuda Argentina	-	-	1,648.00	-	-	
Argentina Armenia	-	-	1,040.00	-	-	
Australia	3.59	2.58	-		-	
Austria	10.10	143.70	108.52	-	_	
Azerbaijan	-	-	-	-	-	
Bahamas	-	-	28.18	-	-	
Bahrain	-	-	-	-	-	
Bangladesh	-	-	-	-	11.27	
Barbados	-	-	226.79	-	4.94	
Belarus	-	-	-	-	-	
Belgium	0.71	14.09	143,764.35	10.77	-	
Belize	9.08	-	101.20	13.84	-	
Benin	-	-	-	-	-	
Bhutan	-	-	-	-	-	
Bolivia (Plurinational State of)	-	-	241.23	-	62.68	
Bosnia and Herzegovina	-	-	-	11.50	4.90	
Botswana Brazil	-	-	5,506.91	-	12.82	
Brunei Darussalam	-	-	5,506.91	-	12.82	
Bulgaria	-	-	-	-	-	
Burkina Faso	-	-	-		-	
Burundi	_	_	_		44.78	
Cabo Verde	-	-	_	_	3.18	
Cambodia	-	-	-	-	7.37	
Cameroon	22.08	-	-	-	104.03	
Canada	29.37	-	1,110.39	-	-	
Central African Republic	-	-	· -	-	113.51	
Chad	-	-	-	-	-	
Chile	-	-	377.99	-	4.76	
China	9.96	-	154.02	-	27.40	
Colombia	-	-	2,032.95	-	27.86	
Comoros	134.10	-	-	-	-	
Congo	-	-	-	-	-	
Costa Rica	-	-	242.31	-	-	
Côte d'Ivoire	-	-	-	-	183.42	
Croatia	-	-	440.50	-	-	
Cuprus	-	-	449.59	-	-	
Cyprus Czechia	0.91	-	-	-	134.82	
Democratic People's Republic of Korea	0.91	-	-	-	134.02	
Democratic Republic of the Congo	-	_	-		144.81	
Denmark	786.75		5,267.05	147.07	681.10	
Djibouti	-	-	-	-	-	
Dominica	-	-	-	-	-	
Dominican Republic	-	-	423.71	-	13.49	
Ecuador	-	-	839.05	-	63.03	
Egypt	2.11	-	-	-	496.89	
El Salvador	-	-	256.27	=	49.68	
Equatorial Guinea	-	-	-	-	-	
Eritrea	-	-	-	-	-	
Estonia	-	-	-	-	-	
Ethiopia	-	-	-	-	6.53	
Fiji	-	-	-	-	422.89	
Finland	-		107.63	-	11.60	
France	111.46	2.77	100,936.39	8.16	-	
Gabon	-	-	-	-	-	
Gambia Georgia	-	-	-	-	- 30.36	
Georgia	- 456.68			23.75	39.36	
Germany Ghana	400.08	18.60	1,959.79	23.75	50.45	
Greece	-	-	-	-	-	
Grenada	3.15	-	-	-	-	
Guatemala	-	-	1,178.18	-	-	
Guinea	-	-	1,170.10	-	-	
Guinea Bissau	-	-	-	-	62.68	
Guyana	-		148.15	-	-	
Haiti	12.89	-	783.51	-	58.03	
Honduras	-	-	848.78	-	6.64	
Hungary		-	-	-		

	Procure	ment of goods	by UN organ	IN organization (Thousand USD)			
Vendor Country	ITU	OPCW	РАНО	UN-ICTY/MICT	UN WOMEN		
Iceland	-			-	-		
India	2.63	170.17	104,443.54	-	33.91		
Indonesia Iran (Islamic Republic of)	2.03	-	771.26 -	-	-		
Iraq	-	-	-	-	209.70		
Ireland	354.64	-	339.55	-	0.30		
Israel	-	-	-	136.37	16.47		
Italy	3.40	-	206.08	-	10.60		
Jamaica	-	-	75.42	-	-		
Japan	-	-	-	-	4.89		
Jordan Kazakhstan	-	-	-	-	111.34 15.94		
Kenya	-	-	-	316.57	59.29		
Kiribati	_	-	_	-	1.19		
Kuwait	-	-	-	-	0.12		
Kyrgyzstan	30.89	-	-	-	4.69		
Lao People's Democratic Republic	-	-	-	-	9.26		
Latvia	-	-	-	-	-		
Lebanon	-	-	-	-	35.28		
Lesotho	-	-	-	-	- 175 77		
Liberia Libya	-	-	-	-	175.77 -		
Liechtenstein	-	-	-	-	-		
Lithuania	17.37	-	_	-	-		
Luxembourg	-	-	403.22	-	-		
Madagascar	-	-	-	-	-		
Malawi	-	-	-	-	23.37		
Malaysia	-	-	-	-	-		
Maldives	-	-	-	-	-		
Mali	-	-	-	-	352.91		
Malta Marshall Islands	-	-	-	-	-		
Mauritania	-	-	-	-	-		
Mauritius			-		-		
Mexico	-	-	991.55	-	72.91		
Micronesia (Federated States of)	-	-	-	-	-		
Monaco	-	-	-	-	-		
Mongolia	-	-	-	-	-		
Montenegro	15.92	-	-	-	-		
Morocco	-	-	-	-	92.64		
Mozambique	-	-	-	-	76.46		
Myanmar Namibia	-	-	-	-	9.16		
Nauru	-	-	-	-	-		
Nepal	-	-	_	-	80.48		
Netherlands	18.17	3,513.43	79,870.09	518.70	-		
New Zealand	-	-	-	-	0.13		
Nicaragua	-	-	206.45	-	-		
Niger	-	-	-	-	59.34		
Nigeria	-	-	-	-	195.87		
Norway Oman	6.19	-	132.87	-	-		
Pakistan	-	-	-	-	33.46		
Palau	-	-	-	-	-		
Panama	-	-	4,758.28	-	19.77		
Papua New Guinea	-	-	-	-	88.00		
Paraguay	-	-	211.76	-	13.21		
Peru	-	-	568.27	-	5.44		
Philippines	-	-	-	-	3.93		
Poland	7.61	-	-	-	-		
Portugal	-	-	349.08	-	-		
Qatar Republic of Korea	-	-		-	-		
Republic of Moldova	-	-	91,479.29	-	18.07		
Romania	-	-	-	-	-		
Russian Federation	22.13	-	-	-	-		
Rwanda	-	-	-	90.68	28.54		
Saint Kitts and Nevis	-	-	-	-	-		
Saint Lucia	-	-	0.82	-	-		
Saint Vincent and the Grenadines	13.42	-	-	-	-		
Samoa	-	-	-	-	3.07		
San Marino San Tama and Bringing	-	-	-	-	-		
Sao Tome and Principe Saudi Arabia	-	-	-	-	-		
Senegal Senegal	-	-	-	-	219.82		
Conogai	-	-	-	-	213.02		



	<u>Procurer</u>	nent of goods	by UN organ	ization (Thousand	d USD)
Vendor Country	ITU	OPCW	РАНО	UN-ICTY/MICT	UN WOMEN
Serbia	-	-	-	11.55	25.84
Seychelles	-	-	-	-	-
Sierra Leone	-	-	-	-	97.01
Singapore	-	-	-	-	-
Slovakia	-	-	-	-	-
Slovenia Solomon Islands	-	-	-	-	6.61
Somalia	-	<u>-</u>	-	<u>-</u>	1.65
South Africa	31.57	-	6.74	1.05	86.91
South Sudan	-	_	-	-	290.32
Spain	354.53	46.10	2,465.32	-	-
Sri Lanka	-	-	-	-	8.71
Sudan	-	-	-	-	10.47
Suriname	-	-	180.78	-	-
Swaziland	-	-	-	-	-
Sweden	2 672 04	- 111.58	32.60	-	-
Switzerland Syrian Arab Republic	2,673.91	111.58	4,380.41	-	-
Tajikistan	-	-	-	-	0.60
Thailand	54.16	_	-		61.89
The former Yugoslav Republic of Macedonia	-	-	-	_	1.16
Timor-Leste	-	-	-	-	4.85
Togo	-	-	-	-	-
Tonga	-	-	-	-	-
Trinidad and Tobago	-	-	37.92	-	-
Tunisia	1.56	-	-	-	22.14
Turkey	-	-	-	-	25.27
Turkmenistan	-	-	-	=	-
Tuvalu Uganda	-	-	-	-	- 274.99
Ukraine	3.93	-	-	-	34.17
United Arab Emirates	-	-	1,916.81	_	35.14
United Kingdom of Great Britain and Northern Ireland	98.04	8.20	329.36	181.36	6.02
United Republic of Tanzania	-	-	-	312.73	89.53
United States of America	121.63	22.70	113,990.20	198.66	10,944.65
Uruguay	-	-	599.79	-	9.26
Uzbekistan	-	-	-	-	-
Vanuatu	-	-		-	-
Venezuela (Bolivarian Republic of)	-	-	20.73	-	-
Viet Nam Yemen	-	-	-	-	80.16
Zambia	-	-	-	<u>-</u>	8.84
Zimbabwe	-	_	-	_	89.04
Subtotal:	5,424.64	4,053.93	677,509.14	1,982.76	17,424.54
Subtotal.	3,424.04	4,055.55	077,309.14	1,902.70	17,424.54
Other countries in:					
Africa	<u> </u>	_	_	<u>-</u>	_
Arab states*	-	-	-	-	18.54
Asia	-	_	-	-	-
Europe	-	-	-	=	838.08
Latin America and the Caribbean	-	-	3.13	-	-
Oceania	-	-	-	-	-
Unspecified	-	-	-	-	-
Grand total:	5,424.64	4,053.93	677,512.26	1,982.76	18,281.16
Procurement of goods in					
Developed regions	5,055.06	3,883.76	455,403.79	1,224.84	12,685.51
% of organization's total	93.19%	95.80%	67.22%	61.77%	69.39%
% of organization's total	93.19%	95.60%	07.22%	01.77%	09.39%
Developing regions &	222.58	170.17	221,324.96	354.51	3,121.32
economies in transition					
% of organization's total	4.10%	4.20%	32.67%	17.88%	17.07%
LDC regions	146.99	-	783.51	403.41	2,474.32
% of organization's total	2.71%	0.00%	0.12%	20.35%	13.53%
Not explicitly electified				0.00	
Not explicitly classified % of organization's total	0.00%	0.00%	0.00%	- 0.00 0.00%	0.00%
70 51 51 garnization 5 total	0.0070	0.0070	0.0070	0.0070	0.0070

^{*} Procurement from the State of Palestine

	Procurer	nent of goods	by UN organiza		nd USD)
Vendor Country	UNAIDS	UNAKRT	UNDP	UNECA	UNESCO
Afghanistan	-	-	4,081.15	-	1,176.7
Albania		-	4,910.42	-	-
Algeria	13.96	-	136.18	-	1.13
Andorra	-	-	-	-	-
Angola Antigua and Barbuda	-	-	33.28	-	15.1
Aniigua and Barbuda Argentina	3.94	-	-	-	26.5
Armenia	-		171.57		-
Australia	-	-	693.94	-	_
Austria	-	-	13,433.14	-	28.0
Azerbaijan	-	-	-	-	-
Bahamas	-	-	-	-	-
Bahrain	-	-	20.28	-	-
Bangladesh	7.37	-	1,223.37	-	36.0
Barbados	-	-	85.51	-	-
Belarus	3.77	-	730.43	-	-
Belgium	-	-	2,040.21	8.65	67.6
Belize Benin	13.85	7.30	150.26 614.53	13.06	1.0
Bhutan	13.03	-	257.67	-	1.0
Bolivia (Plurinational State of)	-	-	1,174.33	-	7.1
Bosnia and Herzegovina	-		3.027.53		22.3
Botswana	38.29	_	350.95	_	169.7
Brazil	2.23	-	1,878.97	-	176.8
Brunei Darussalam	-	-	1,070.97	-	-
Bulgaria	-	-	-	-	-
Burkina Faso	-	-	153.01	-	0.3
Burundi	3.67	-	325.86	-	35.0
Cabo Verde	-	-	33.00	-	-
Cambodia	5.56	346.37	244.08	-	69.9
Cameroon	38.01	-	363.22	104.81	515.3
Canada	-	-	1,107.61	-	158.3
Central African Republic	-	-	1,397.69	-	8.3
Chad	8.31	-	783.88	-	104.4
Chile	-	-	617.10	-	35.7
China	3.51	-	2,311.35	14.67	51.3
Colombia	-	-	1,783.37	-	3.6
Comoros	-	-	340.33	-	3.2
Congo	11.98	-	202.24	-	43.9
Costa Rica	- 2.40	-	1,233.87	-	17.9
Côte d'Ivoire Croatia	3.19	-	871.96 73.90	-	49.7 85.0
Cuba	-	-	42.21	-	15.7
Cyprus	-	-	709.88	-	15.7
Dzechia	<u> </u>	-	1,461.49	_	_
Democratic People's Republic of Korea	-	_	152.42		_
Democratic Republic of the Congo	3.36	_	1.456.62	_	438.9
Denmark	66.75	45.30	97,922.63	384.63	603.6
Diibouti	42.87	-	551.61	-	1.2
Dominica	-	-	-	_	_
Dominican Republic	1.83	-	1,294.50	-	6.9
Ecuador	-	-	601.89	-	22.2
Egypt	19.48	-	580.47	-	187.9
El Salvador	0.57	-	6,296.23	-	-
Equatorial Guinea	-	-	389.54	-	-
Eritrea	-	-	13.07	14.13	-
Estonia	-	-	-	-	-
Ethiopia	64.83	-	621.07	167.27	92.6
iji	-	-	755.90	-	-
inland	-	-	41.58	-	
rance	-	-	6,136.83	16.94	5,194.5
Sabon Sambia	8.32	-	1.43	-	128.0
Sambia Seorgia	2.04	-	852.46 444.84	-	31.5
Sermany	-	56.39	16,102.23	-	- 459.1
Ghana	16.21	50.59	641.32	-	21.6
Greece	-	-	88.93	-	0.1
Grenada	-	-	2.18	-	1.4
Guatemala	3.24	-	254.08	-	4.8
Guinea	-	-	636.29	-	-
Guinea Bissau	11.03	-	331.30	-	-
Guyana	2.43	-	43.57	-	-
Haiti	8.02	-	2,181.48	-	68.7
Honduras	3.55	-	3,159.59	-	5.0
Hungary	-	-	,	-	

		nent of goods I				
Vendor Country	UNAIDS	UNAKRT	UNDP	UNECA	UNESCO	
Iceland	-	-	-	-	-	
India	29.39	1.64	55,330.78	-	124.92	
Indonesia	9.24	-	1,843.32	-	96.19	
Iran (Islamic Republic of)	-	-	319.28	-	43.90	
Iraq Ireland	-	-	4,252.69 13,432.63	- 162.63	576.44	
Israel	28.13	-	1,989.96	23.48	19.26 9.24	
Italy	20.13		5,641.31	20.40	621.51	
Jamaica	0.49	-	36.20	_	33.58	
Japan	26.30	-	9.728.22	-	65.18	
Jordan	-	-	1,082.36	-	582.87	
Kazakhstan	4.79	-	550.88	-	24.00	
Kenya	34.33	-	2,216.01	339.31	101.10	
Kiribati	-	-	8.17	-	-	
Kuwait	-	-	39.44	-	3.02	
Kyrgyzstan	8.54	-	1,697.18	-	-	
Lao People's Democratic Republic	-	-	734.88	-	-	
Latvia	-	-	2,540.17	-	- 438.62	
Lebanon Lesotho	28.16	-	12,295.50 173.21	-	430.02	
Liberia	16.16	-	1,723.76	-	112.81	
Libya	10.10		13.96		11.57	
Liechtenstein	-	-	13.90	-	-	
Lithuania	-	_	2.28	-	_	
Luxembourg	6.33	-	-	-	5.42	
Madagascar	5.36	-	1,229.42	-	192.99	
Malawi	34.23	-	332.13	-	90.01	
Malaysia	-	-	589.67	-	12.64	
Maldives	-	-	69.40	-	-	
Mali	4.59	-	2,020.30	-	94.74	
Malta	-	-	374.90	-	-	
Marshall Islands	-	-	2.08	-	-	
Mauritania	2.24	-	705.98	-	3.39	
Mauritius	-	-	52.60	-	-	
Mexico	-	-	758.28	-	24.51	
Micronesia (Federated States of)	-	-	-	-	-	
Monaco		-	-	-	-	
Mongolia	-	-	56.73	-	-	
Montenegro	-	-	425.15	-	- 57.10	
Morocco Mazambigua	12.10 2.67	-	301.53 327.10	-	57.18 25.52	
Mozambique Myanmar	17.01	-	426.80	-	14.14	
Namibia	15.75	-	19.60	-	121.66	
Nauru	13.73		19.00	-	121.00	
Nepal	3.04	_	903.94	_	67.84	
Netherlands	-	-	21,149.53	27.55	336.35	
New Zealand	<u>-</u>	-	414.98	-	4.95	
Nicaragua	-	=	32.17	-	0.47	
Niger	21.74	-	743.86	4.00	18.04	
Nigeria	17.59	-	4,719.70	-	191.83	
Norway	-	-	1,060.36	-	-	
Oman	-	-	-	-	-	
Pakistan	4.70	-	3,812.02	-	19.24	
Palau	-	-	-	-	-	
Panama	2.64	-	4,320.30	-	19.97	
Papua New Guinea	-	-	251.45	-	-	
Paraguay	-	-	469.85	-	-	
Peru	-	-	12,807.78	-	56.26	
Philippines	1.66	-	7,020.97	-	-	
Poland	-	-	-	-	-	
Portugal Qatar	-	-	228.64 8.54	-	- 15.10	
Republic of Korea	-	-	4,324.07	-	0.32	
Republic of Moldova	-	-	1,676.73	-		
Romania	-	<u>-</u>	46.33	-	-	
Russian Federation	2.28	-	595.93	-	5.21	
Rwanda	4.11	-	151.17	74.72	19.01	
Saint Kitts and Nevis	7.11	-	134.52	-	-	
Saint Lucia	-	-		-	-	
Saint Vincent and the Grenadines	-	-	6.99	-	-	
Samoa	-	-	197.95	-	22.24	
San Marino	-	-	-	-		
Sao Tome and Principe		-	264.45	-	-	
cao rome ana rimorpe						
Saudi Arabia	-	-	116.56	-	-	



	Procuren	nent of goods	by UN organiza	ation (Thousa	nd USD)
Vendor Country	UNAIDS	UNAKRT	UNDP	UNECA	UNESCO
Serbia	-	-	850.64	-	-
Seychelles	-	-	-	-	-
Sierra Leone	24.01	-	851.54	-	-
Singapore	-	4.50	248.84	-	-
Slovakia	-	-	469.22	-	-
Slovenia	-	-	- 0.400.07	-	-
Solomon Islands Somalia	-	-	2,422.97 1,947.22	-	-
South Africa	67.90	-	1,866.77	56.38	43.22
South Sudan	1.54		1,016.82	-	202.64
Spain	2.11	-	2,105.20	_	59.60
Sri Lanka	-	-	1,122.71	-	-
Sudan	3.10	9.64	2,114.48	-	41.71
Suriname	-	-	78.18	-	-
Swaziland	14.97	-	4,009.89	-	-
Sweden	-	-	239.74	-	-
Switzerland	69.81	-	2,896.02	145.88	66.79
Syrian Arab Republic	-	-	2,427.18	-	235.55
Tajikistan	1.36	-	1,868.51	-	-
Thailand The former Viscoslavi Banublic of Manadania	1.14	-	500.04	-	270.71
The former Yugoslav Republic of Macedonia	-	-	1,438.88	-	11.00
Timor-Leste	-	-	168.68 154.82	-	11.88
Togo Tonga	-	-	4.26	-	-
Trinidad and Tobago	-		90.43	-	-
Tunisia	_	-	942.25	_	8.39
Turkey	-	_	2,176.70	_	-
Turkmenistan	_	-	328.29	-	_
Tuvalu	-	-	-	-	-
Uganda	18.37	-	273.32	-	189.28
Ukraine	0.64	-	35,834.43	-	-
United Arab Emirates	3.93	-	12,488.14	164.44	11.09
United Kingdom of Great Britain and Northern Ireland	8.08	45.68	9,707.06	326.55	347.03
United Republic of Tanzania	25.46	-	4,070.64		85.96
United States of America	180.60	6.56	63,315.22	956.65	483.85
Uruguay	-	-	534.47	-	57.30
Uzbekistan	-	-	360.31	-	10.80
Vanuatu	-	-	158.67 98.19	-	0.34
Venezuela (Bolivarian Republic of) Viet Nam	3.65	-	205.59	-	16.86
Yemen	J.03 -	-	1,183.61	-	10.00
Zambia	5.44	-	5,001.40	16.99	42.95
Zimbabwe	-	-	3,063.98	-	32.99
Subtotal:	1,211.86	523.37	560,990.28	3,022.73	16,757.07
	1,211.00	0_0.0.		0,0220	,
Other countries in:					
Africa	-	-	-	-	-
Arab states*	-	-	6,451.20	-	47.94
Asia	-	-	´ -	-	-
Europe	-	-	6,245.01	-	30.67
Latin America and the Caribbean	-	-	2,591.28	-	-
Oceania	-	-	-	-	-
Unspecified	-	-	-	-	-
Grand total:	1,211.86	523.37	576,277.78	3,022.73	16,835.68
Procurement of goods in					
Procurement of goods in	200.40	452.00	200 020 07	2.052.05	0.640.00
Developed regions	388.10	153.93	280,830.87	2,052.95	8,646.39
% of organization's total	32.03%	29.41%	48.73%	67.92%	51.36%
Developing regions &					
economies in transition	411.60	13.43	236,920.75	692.68	4,833.38
% of organization's total	33.96%	2.57%	41.11%	22.92%	28.71%
70 of organization o total	33.30 /0	2.51 /0	71.1170	22.32 /0	20.7 170
LDC regions	412.16	356.01	58,526.16	277.11	3,355.91
% of organization's total	34.01%	68.02%	10.16%	9.17%	19.93%
	2 , 0			2.1.70	
Not explicitly classified	-	-	-		- 0.00
% of organization's total	0.00%	0.00%	0.00%	0.00%	0.00%

^{*} Procurement from the State of Palestine

	Procure	ment of goods	by UN <u>organiz</u>	zation (Thousand	USD)
Vendor Country	UNFCCC	UNFPA	UNHCR	UNICEF	UNIDO
Afghanistan	-	345.11	1.966.61	8.437.43	4.11
Albania	-	2.90	950.50	34.99	-
Algeria	-	202.40	915.64	439.67	-
Andorra	-	-	-	-	-
Angola	-	64.40	-	806.41	-
Antigua and Barbuda	-	-	- 07.44	2.05	-
Argentina Armenia	-	- 4.96	27.41 41.87	1,086.57 44.82	3.85 176.68
Australia	-	1.56	2,270.89	1,024.80	14.10
Austria	-	56.90	2,270.03	972.13	824.80
Azerbaijan	-	13.02	279.61	29.82	3.83
Bahamas	-	-	-	-	-
Bahrain	-	-	-	-	-
Bangladesh	-	397.38	743.35	4,952.74	6.78
Barbados		-	-	119.54	-
Belarus	-	8.21	18.41	144.54	1.50
Belgium	-	22,693.75	14,253.09	584,741.23	0.83
Belize Benin	-	20.83 311.56	- 11.43	55.47 1,516.73	- 4.51
Bhutan	-	311.50	-	30.67	4.51
Bolivia (Plurinational State of)		39.06	-	246.21	48.61
Bosnia and Herzegovina	-	5.38	314.72	257.23	-
Botswana	-	23.08	549.53	37.65	-
Brazil	-	2.29	26.00	5,099.57	2.75
Brunei Darussalam	-	-	-	-	-
Bulgaria	-	29.15	1.06	62.91	-
Burkina Faso	-	60.45	580.56	5,592.09	3.89
Burundi	-	197.43	1,715.41	1,355.70	21.06
Cabo Verde	-	-	-	-	-
Cambodia	-	68.15 281.92	2,936.07	699.34	23.87 2.86
Cameroon Canada	7.11	14.95	2,936.07 457.07	2,481.38 5,872.70	78.96
Central African Republic	7.11	33.70	1,639.89	3,389.67	12.51
Chad		55.74	4,601.06	4,906.45	34.33
Chile	-	-	21.91	19.95	-
China		6,734.75	1,259.76	66,678.94	2,572.47
Colombia	-	23.70	1,178.46	715.75	38.00
Comoros	-	136.07	-	102.25	-
Congo	-	98.06	417.53	226.06	29.78
Costa Rica	-	15.96	380.75	15.05	
Côte d'Ivoire	-	514.17	286.54	2,420.46	1,568.01
Croatia	-	14.78	7.94	258.66	4.54
Cuprus	-	-	-	243.77 4,669.77	4.51 7.36
Cyprus Czechia	-	_	0.44	99.96	438.24
Democratic People's Republic of Korea		0.88	-	1,714.47	430.24
Democratic Republic of the Congo	-	435.11	3,054.43	5,585.95	2.37
Denmark	15.13	9,027.04	12,825.54	25,036.39	248.07
Djibouti	-	-	69.72	425.75	-
Dominica	-	-	-	-	-
Dominican Republic	-	19.88	-	407.47	18.73
Ecuador	-	53.39	220.33	606.83	13.02
Egypt	-	495.57	760.99	746.47	226.37
El Salvador	-	66.60	19.68	132.44	-
Equatorial Guinea	-	-	-	73.76	- 0.40
Eritrea Estonia	-	12.78 -	92.96	50.51 -	9.42
Ethiopia	-	265.48	11,972.30	15,135.28	32.82
Fiji	-	253.58	11,972.30	469.76	52.02
Finland	-	14.98	-	4,663.77	161.22
France	0.24	219.73	6,202.26	148,928.56	119.82
Gabon	-	70.06	6.89	46.56	5.70
Gambia	-	74.48	72.05	139.71	28.20
Georgia	-	37.55	91.54	407.68	4.95
Germany	161.62	34,650.89	9,802.54	29,006.66	606.63
Ghana	-	44.32	239.06	2,364.43	11.82
Greece	-	-	16,003.74	2,123.68	-
Grenada	-	-	-	-	-
Guatemala	-	68.36	42.56	52.90	- 4.42
Guinea Guinea Bissau	-	71.31 13.05	194.56	1,668.64 497.74	4.42
Guinea Bissau Guyana	-	13.05	-	497.74 57.26	-
		1.01		01.20	
	-		-	4 380 87	_
Haiti Honduras	-	166.02 77.02	- 40.37	4,380.87 34.97	- 2.53

	Procure	ment of goods	by UN organiz	ation (Thousand	USD)
Vendor Country	UNFCCC	UNFPA	UNHCR	UNICEF	UNIDO
Iceland	-	-	-		-
India	-	7,306.35	37,096.73	607,558.47	298.71
Indonesia Iran (Islamic Republic of)	-	44.28 16.18	22.25 1,324.43	23,195.84 104.06	18.73
Iraq	-	840.96	42,273.75	27,631.04	116.86
Ireland	308.37	439.06	-	10,280.10	1.04
Israel	-	15.22	15.81	1,181.87	-
Italy	-	1,744.05	718.08	8,929.57	1,989.25
Jamaica	-	1.48	-	6.85	· -
Japan	=	-	23,412.42	13,132.05	255.46
Jordan	-	182.53	11,970.50	19,235.01	207.06
Kazakhstan	-	0.30	24.34	1,296.83	-
Kenya	-	280.36	21,864.91	32,270.74	241.34
Kiribati	-	-	-	1.60	-
Kuwait	-	-	632.78	-	32.14
Kyrgyzstan Lao People's Democratic Republic	-	3.15 19.58	8.83	109.24 1,015.40	2.41 6.39
Latvia	-	260.10	-	1,015.40	0.39
Lebanon	-	178.37	28,013.47	17,832.81	132.52
Lesotho	-	29.91	-	126.96	-
Liberia	-	55.27	1,523.94	1,988.80	33.29
Libya	-	29.05	314.62	56.02	-
Liechtenstein	-	-	-	-	-
Lithuania	-	-	-	-	-
Luxembourg	-	-	-	12,524.61	-
Madagascar	-	502.59	-	11,738.57	18.50
Malawi	-	284.40	350.89	6,102.37	-
Malaysia	-	1,030.80	399.51	3,241.83	172.38
Maldives	-	-	-	64.68	-
Mali	-	69.45	318.70	928.82	57.29
Malta	-	-	5.15	-	-
Marshall Islands Mauritania	-	3.06 100.75	- 831.77	649.05	-
Mauritius	-	100.75	031.77	622.52	6.06
Mexico	-	106.62	609.91	116.62	18.66
Micronesia (Federated States of)	_	-	-	-	-
Monaco	_	-	-	_	_
Mongolia	-	992.61	-	259.04	2.14
Montenegro	-	-	98.08	71.79	-
Morocco	-	7.79	35.65	63.98	140.07
Mozambique	-	262.68	89.23	1,645.19	29.67
Myanmar	-	212.59	505.59	2,000.96	11.63
Namibia	-	11.82	250.73	59.29	4.92
Nauru	-	-	-	-	-
Nepal	-	67.33	237.80	2,266.91	14.74
Netherlands	-	35,709.93	12,797.64	66,967.43	808.20
New Zealand	-	8.95	-	7.80	-
Nicaragua	-	29.90	-	91.40	10.14
Niger Nigeria	-	74.83 102.50	1,843.10 5,128.09	9,531.07	53.33
Norway	_	59.11	25,106.15	7,970.67 1,229.32	9.20
Oman	_	10.59	20,100.10	22.21	5.20
Pakistan	-	327.64	30,228.38	8,192.75	14.42
Palau	-	-	-	-, .02	-
Panama	-	45.52	42.12	212.78	-
Papua New Guinea	-	12.20	-	106.39	-
Paraguay	-	1.89	-	154.66	-
Peru	-	5.05	-	59.46	69.78
Philippines	-	116.68	22.61	826.69	11.90
Poland	-	-	22.20	235.53	151.58
Portugal	-	176.64	-	92.01	34.65
Qatar Paruhlia of Karaa	-	2.002.24	- 6 700 25	90.24	=
Republic of Moldova	-	2,082.34	6,789.35 19.60	81,203.78 4.10	-
Republic of Moldova Romania	-	7.33 -	24.93	1,524.16	-
Russian Federation	-	-	100.75	16,872.05	195.81
Rwanda	-	297.34	2,150.73	682.27	22.27
Saint Kitts and Nevis	-	-	2,100.70	-	-
Saint Lucia	-	-	-	-	-
Saint Vincent and the Grenadines	-	-	-	-	-
Samoa	-	-	-	3.22	-
San Marino	-	-	-	-	-
Sao Tome and Principe	-	-	-	2.60	0.36
Saudi Arabia	-	-	3.80	1.43	-
Senegal	-	119.53	87.28	5,179.04	158.84



	Procure	ment of goods	by UN organiz	zation (Thousand	USD)
Vendor Country	UNFCCC	UNFPA	UNHCR	UNICEF	UNIDO
Serbia	-	7.10	859.20	963.01	65.22
Seychelles	-	-	-	1,538.81	-
Sierra Leone	-	375.32	95.29	1,763.28	-
Singapore	-	-	19.88	7,496.75	252.53
Slovakia	-	-	1.80	687.68	-
Slovenia Solomon Islands	-	4.80	8.10	40.64	-
Somalia		20.38	- 204.79	261.29	33.66
South Africa	-	330.17	376.38	22,771.96	355.66
South Sudan	0.13	161.74	1,937.83	8,558.68	17.05
Spain	-	272.25	1,503.88	4,173.92	92.50
Sri Lanka	-	4.99	74.86	1,111.58	32.62
Sudan	-	1,250.24	6,579.36	7,788.83	35.29
Suriname	-	10.75	-	5.70	
Swaziland	-	18.98	-	49.07	10.53
Sweden	-	7.04	6,744.99	5,836.54	-
Switzerland Syrian Arab Republic	6.32	32.05 3,201.25	5,853.91 3,660.73	37,845.63 41,205.57	167.05 -
Tajikistan	-	64.46	3,000.73	297.29	-
Thailand	-	2,058.22	384.60	1,107.14	18.81
The former Yugoslav Republic of Macedonia	-	3.07	421.66	121.53	98.56
Timor-Leste	-	23.51	-	611.03	-
Togo	-	86.20	51.91	390.80	8.32
Tonga	-	1.71	-	-	-
Trinidad and Tobago	-	0.76	-	21.16	-
Tunisia	-	39.02	86.85	13.33	42.24
Turkey	-	2,288.05	46,165.44	27,607.67	378.07
Turkmenistan Tuvalu	-		-	15.41	-
Uganda	-	979.03	8,147.74	5,318.43	44.03
Ukraine	-	74.69	4,706.68	10,585.79	373.66
United Arab Emirates	-	144.53	90,147.30	35,154.73	37.73
United Kingdom of Great Britain and Northern Ireland	5.91	4,193.37	2,676.32	36,668.94	675.97
United Republic of Tanzania	-	305.76	3,894.28	10,349.85	31.85
United States of America	6.08	4,818.05	7,184.61	373,152.95	2,677.92
Uruguay	-	1.40	-	199.71	2.92
Uzbekistan	-	-	-	201.20	-
Vanuatu	-	-	-	41.49	-
Venezuela (Bolivarian Republic of) Viet Nam	-	2.88	53.56	39.29 198.09	5.03 84.19
Yemen	-	284.59	11,652.69	9,775.64	04.19
Zambia	-	214.87	876.16	4,055.26	49.10
Zimbabwe	-	223.09	572.37	4,221.50	1.99
Subtotal:	510.94	154,402.74	562,017.51	2,626,738.32	18,368.56
		· · · · · · · · · · · · · · · · · · ·			
Other countries in:					
Africa	-	-	2.31	-	-
Arab states*	-	218.26	-	3,741.28	49.44
Asia	-	112.07	-	-	-
Europe	-	876.12	607.87	-	149.70
Latin America and the Caribbean	-	13.22	-	-	-
Oceania	-	-	-	-	-
Unspecified	.E10.01	155 COO 44	FC2 C27 C2	2 620 470 64	40 507 00
Grand total:	510.94	155,622.41	562,627.68	2,630,479.61	18,567.69
Procurement of goods in					
Developed regions	510.81	115,340.47	148,153.91	1,382,200.27	9,512.55
% of organization's total	99.97%	74.12%	26.33%	52.55%	51.23%
70 of organization's total	33.31 70	74.1270	20.5570	32.3370	31.2370
Developing regions &	_	31,775.83	346,380.36	1,095,716.79	8,294.55
economies in transition					
% of organization's total	0.00%	20.42%	61.56%	41.65%	44.67%
LDC regions	0.12	8 FOR 11	68,093.41	152,562.54	760.50
% of organization's total	0.13 0.03%	8,506.11 5.47%	12.10%	5.80%	760.59 4.10%
70 or organization o total	0.0070	J. 4 1 /0	12.1070	0.0070	7.10/0
Not explicitly classified	0.00	-	_	-	_
% of organization's total	0.00%	0.00%	0.00%	0.00%	0.00%
=					

^{*} Procurement from the State of Palestine

	Procuren	nent of goods	by UN organiza	ition (Thous <u>an</u>	d USD)
Vendor Country	UNOG	UNON	UNOPS	UNOV	UNPD
Afghanistan	-	136.33	5,011.61	91.97	6,322.13
Albania	-	-	1.21	-	-
Algeria	-	-	0.13	6.00	68.00
Andorra	-	-	-	-	-
Angola	-	-	-	-	-
Antigua and Barbuda	-	-	-	-	-
Argentina Armenia	-	-	26.38 3.86	28.24	-
Australia	-	-	106.68	-	8,886.54
Austria	-	-	295.78	384.22	3,089.80
Azerbaijan	-	-	-	-	-
Bahamas	-	-	-	-	-
Bahrain	-	-	-	-	-
Bangladesh	-	-	158.80	-	-
Barbados	-	-	0.53	5.09	-
Belarus	-	-	0.05	-	-
Belgium	45.12	-	2,905.30	4.98	344.03
Belize Benin	-	-	1.11	38.55 5.28	1,733.59
Bhutan		-	-	5.20	-
Bolivia (Plurinational State of)	-	-	-	296.00	-
Bosnia and Herzegovina	-	-	7.39	4.00	-
Botswana	-	-	48.74	-	146.75
Brazil	-	470.19	466.88	210.28	-
Brunei Darussalam	-	-	-	-	-
Bulgaria	-	-	-	-	-
Burkina Faso	-	-	3.52	22.88	-
Burundi	-	-	251.61	-	165.11
Cabo Verde	-	-	-	5.02	-
Cambodia	-	-	3,469.87	17.58	-
Cameroon	-	-	- 0.07.00	15.35	12.41
Canada	-	-	3,027.33 1,364.20	45.18 -	7,550.21 765.60
Central African Republic Chad	-	-	1,304.20	18.54	705.00
Chile	-	-	1.25	-	-
China	-	163.23	13,013.69	-	52,864.80
Colombia	-	-	596.97	2,772.35	184.94
Comoros	-	-	-	-,	-
Congo	-	-	4.67	-	-
Costa Rica	-	-	122.00	-	-
Côte d'Ivoire	-	19.90	2,238.40	1.16	7,589.71
Croatia	-	-	-	45.71	-
Cuba	-	-	0.06	-	-
Cyprus	-	6.63	3.26	-	1,900.84
Czechia	24.55	-	1.50	-	3,618.18
Democratic People's Republic of Korea Democratic Republic of the Congo	-	-	- 759.43	-	7,190.73
Denmark	207.64	251.95	22,349.72	1,551.71	38,420.57
Diibouti	207.04	201.00	170.67	-	-
Dominica	-	_	-	_	_
Dominican Republic	-	-	19.50	-	209.85
Ecuador	-	-	7.83	1.13	-
Egypt	-	-	291.03	851.40	11.59
El Salvador	-	-	3,526.27	48.74	-
Equatorial Guinea	-	-	-	-	-
Eritrea	-	-	-	-	3.00
Estonia	-	-	-	-	-
Ethiopia	-	-	906.41	5.24	9.40
Fiji Finland	- 119.99	-	3.04 11.93	2.81	- 77.68
France	227.56	57.66	20,144.83	296.49	19,394.86
Gabon	-	-	-	290.49	41.94
Gambia	-	-	-	_	-
Georgia	-	-	12.90	-	_
Germany	555.31	344.03	7,890.36	-	6,450.82
Ghana	-	-	937.91	41.26	14.77
Greece	-	-	-	-	-
Grenada	-	-	32.96	-	-
Guatemala	-	-	639.85	-	-
Guinea	-	-	1,508.73	-	-
Guinea Bissau	-	-	-	428.17	435.65
Guyana Haiti	-	-	1 453 29	-	- 582.00
Honduras	-	-	1,453.28 31,246.99	-	582.00 -
Hungary	-	-	40.50	-	-
i wiigwi j	-	-	₹0.50	-	-

	Procurement of goods by UN organization (Thousand USD)					
Vendor Country	UNOG	UNON	UNOPS	UNOV	UNPD	
Iceland	-	-		-	-	
India	-	150.41	7,325.52	5.94	1,540.99	
Indonesia Iran (Islamic Republic of)	-	-	21.63	3.13 328.52	-	
Iraq	-	-	1,116.78	29.50	2,947.41	
Ireland	492.08	-	287.53	-	637.96	
Israel	51.39	_	4,307.36	132.32	8,375.93	
Italy	218.95	-	2,320.75	30.93	41,318.05	
Jamaica	-	-	484.19	-	-	
Japan	68.83	=	25,134.46	108.28	11,231.17	
Jordan	14.52	-	10,483.80	144.82	40.45	
Kazakhstan	-	-	-	-	-	
Kenya	-	1,982.41	1,527.26	1,830.90	52,837.97	
Kiribati	-	-	-	-	-	
Kuwait	-	-	286.43	-	18,552.52	
Kyrgyzstan Lao People's Democratic Republic	-	-	0.17 30.50	30.30 130.06	-	
Latvia	-	-	30.50	130.00	-	
Lebanon	49.69	-	4,779.37	506.10	12,623.39	
Lesotho	-	-	2.23	-	12,020.00	
Liberia	_	_	85.75	45.36 -	279.94	
Libya	-	-	30.50	-	-	
Liechtenstein	-	-	-	-	-	
Lithuania	-	-	-	-	-	
Luxembourg	-	-	-	-	-	
Madagascar	-	-	-	-	-	
Malawi	-	-	1.07	-	-	
Malaysia	-	-	0.23	-	-	
Maldives	-	-	15.10	-	-	
Mali	-	-	1,788.35	4.47	6,210.05	
Malta	-	-	-	-	-	
Marshall Islands	-	-	-	-	-	
Mauritania Mauritius	-	-	-	9.98	-	
Mexico	-	-	804.20	201.33	-	
Micronesia (Federated States of)	-	-	-	201.33	-	
Monaco	-	-	-	-	-	
Mongolia					-	
Montenegro	_	-	_	-	-	
Morocco	-	-	26.39	-	2,642.92	
Mozambique	-	-	1.80	-	· -	
Myanmar	-	63.72	6,908.47	414.02	-	
Namibia	-	-	-	31.17	-	
Nauru	-	-	-	-	-	
Nepal	-	-	1,197.92	1.27	-	
Netherlands	83.02	81.96	37,641.68	-	12,137.81	
New Zealand	-	-	1,228.27	-	569.29	
Nicaragua	-	-	14.85	-	-	
Niger	- 36.04	-	7.01	13.20	- 11 FF	
Nigeria Norway	151.89	-	139.46 15.43	602.12	11.55 -	
Oman	131.69	-	124.93	-	-	
Pakistan	-	-	108.36	285.57	597.12	
Palau	-	-	-	203.37	-	
Panama	-	-	71.20	2,117.62	109,491.64	
Papua New Guinea	-	-	0.52	-	-	
Paraguay	-	-	36.92	-	-	
Peru	-	-	3,840.69	112.11	-	
Philippines	-	-	13.15	22.75	-	
Poland	-	-		-	-	
Portugal	-	-	22.96	-	-	
Qatar	-	-	-	-	-	
Republic of Korea	-	-	1,208.07	- 1 25	120.91	
Republic of Moldova	-	-	-	1.35	-	
Romania Russian Federation	-	-	-	-	-	
Rwanda	-	-	1.71	-	517.09	
Saint Kitts and Nevis	-	-	3.62	-	517.09	
Saint Lucia	-	-	8.29	-	-	
Saint Vincent and the Grenadines	-	-	34.38	-	-	
Samoa	-	-	7.91	-	-	
San Marino	-	-	-	-	-	
Sao Tome and Principe	-	-	-	-	-	
Saudi Arabia		3.73	-	-	-	
Senegal	-	-	33.26	82.69	123.56	



	Procurement of goods by UN organization (Thousand USD)						
Vendor Country	UNOG	UNON	UNOPS	UNOV	UNPD		
Serbia Serbia	-	-	1,085.25	0.80	20.09		
Seychelles	-	-	109.77	-	-		
Sierra Leone	-	51.31	316.46	56.79	-		
Singapore	-	-	116.50	-	54.77		
Slovakia	-	-	-	-	-		
Slovenia	-	-	-	-	-		
Solomon Islands Somalia		-	3.98 1,035.57	-	3,018.27		
South Africa	-	38.34	11,525.33	14.68	882.86		
South Sudan	-	11.94	3,286.47	-	2,336.34		
Spain	-	32.40	2,021.08	-	5,174.96		
Sri Lanka	-	-	1,362.26	-	-		
Sudan	6.49	-	1,035.94	-	74,108.42		
Suriname	-	-	0.84		-		
Swaziland	-	-	-	17.33	-		
Sweden Switzerland	19.29 6,267.61	-	2.99 2,639.68	- 101.62	3,969.70		
Syrian Arab Republic	0,207.01	-	2,639.66	101.02	19,216.74 296.59		
Tajikistan	-	-	-	20.31	290.39		
Thailand	-	-	3,375.95	-	23.77		
The former Yugoslav Republic of Macedonia	-	-	0.11	-	-		
Timor-Leste	-	-	0.39	=	-		
Togo	-	-	3.23	-	-		
Tonga	-	-	-	-	-		
Trinidad and Tobago	-	-	1.05	- 47.40	-		
Turkov	79.33	-	98.97 547.14	17.46	15.61		
Turkey Turkmenistan	79.33	-	547.14	-	687.46		
Tuvalu	-	-	-	-	-		
Uganda	-	-	1.004.46	-	12,471.88		
Ukraine	-	-	1,882.85	-	223.22		
United Arab Emirates	2,393.61	367.63	10,683.16	98.36	547,945.31		
United Kingdom of Great Britain and Northern Ireland	702.57	47.12	6,775.08	545.42	97,069.78		
United Republic of Tanzania	-	-	-	4.01	-		
United States of America	2,353.19	2,149.97	14,808.61	4,489.26	82,208.13		
Uruguay Uzbekistan	-	-	27.24	- 75.58	-		
Vanuatu	_			7 3.30	-		
Venezuela (Bolivarian Republic of)	-	-	-	-	-		
Viet Nam	-	-	0.14	31.92	-		
Yemen	40.20	-	17.41	-	-		
Zambia	-	-	8.62	-	-		
Zimbabwe	-	-	23.51	10.49	-		
Subtotal:	14,208.88	6,423.39	302,565.47	19,955.15	1,300,057.24		
Other countries in:							
Africa	-	-	-	-	-		
Arab states*	-	-	358.34	-	107.85		
Asia	-	-	-	-	-		
Europe	938.25	-	18,918.01	28.01	872.90		
Latin America and the Caribbean Oceania	-	-	1.64	-	477.41		
Unspecified	-	-	15.39	<u>-</u>	- -		
Grand total:	15,147.13	6,423.39	321,858.86	19,983.16	1,301,515.39		
Procurement of goods in							
	10 507 04	2.074.72	172 226 04	7 764 40	271 642 02		
Developed regions	12,527.24	2,971.72	172,326.84	7,764.12	371,643.03		
% of organization's total	82.70%	46.26%	53.54%	38.85%	28.55%		
Developing regions &	2,573.19	3,188.37	117,686.41	10,867.53	815,893.07		
economies in transition				,			
% of organization's total	16.99%	49.64%	36.56%	54.38%	62.69%		
LDC regions	46.69	263.30	31,845.61	1,351.51	113,979.29		
% of organization's total	0.31%	4.10%	9.89%	6.76%	8.76%		
	0.0170		0.0070	3.1070	0.1070		
Not explicitly classified	-	-	-	-	-		
% of organization's total	0.00%	0.00%	0.00%	0.00%	0.00%		

^{*} Procurement from the State of Palestine

		ent of goods b	y UN organiza	tion (Thousand	I USD)
Vendor Country	UNRWA	UNU	UNV	UNWTO	UPU
Afghanistan	-	-	-	-	-
Albania	-	-	-	-	-
Algeria	-	-	-	-	-
Andorra	-	-	-	-	-
Angola	-	-	-	-	-
Antigua and Barbuda Argentina	- -	-	-	-	-
Armenia	-	-	-	-	<u>-</u>
Australia	693.00	-	-	-	-
Austria	2,461.04	-	-	-	-
Azerbaijan	-	-	-	-	-
Bahamas	-	-	-	-	-
Bahrain	-	-	-	-	-
Bangladesh	629.74	-	-	-	-
Barbados	-	-	-	-	-
Belarus	-	-	-	-	-
Belgium	-	4.88	-	-	0.82
Belize	-	-	-	-	-
Benin	-	-	-	-	-
Bhutan Bolivia (Plurinational State of)	-	- -	-	-	-
Bosnia and Herzegovina	-	-	- -	-	<u>-</u>
Botswana	-	-	-	-	-
Brazil		-		-	-
Brunei Darussalam	<u>-</u>	-	-	_	_
Bulgaria	_	-	-	-	-
Burkina Faso	-	-	-	-	-
Burundi	-	_	-	-	-
Cabo Verde	-	-	-	-	-
Cambodia	-	-	-	-	-
Cameroon	-	-	-	-	-
Canada	759.93	-	0.19	-	-
Central African Republic	-	-	-	-	-
Chad	-	-	-	-	-
Chile	-	-	-	-	-
China	45.30	112.92	-	-	-
Colombia	-	-	-	-	-
Comoros	-	-	-	-	-
Congo	-	-	-	-	-
Costa Rica Côte d'Ivoire	-	-	-	-	=
Cole d ivoire Croatia	-	-	-	-	-
Cuba	-	-	-	-	-
Cyprus	2,732.25	-	-	-	
Czechia	2,702.20	_	_	_	_
Democratic People's Republic of Korea	-	-	-	-	-
Democratic Republic of the Congo	-	-	-	-	_
Denmark	2,365.06	-	70.95	_	-
Djibouti	· -	-	-	-	-
Dominica	-	-	-	-	-
Dominican Republic	-	-	-	-	-
Ecuador	-	-	-	-	-
Egypt	12.32	-	-	-	-
El Salvador	-	-	-	-	-
Equatorial Guinea	-	-	-	-	-
Eritrea	-	-	-	-	-
Estonia	-	-	-	-	-
Ethiopia	-	-	-	-	-
Fiji	-	- 38.55	-	-	-
Finland France	-		-	-	40.00
France Gabon	-	-	-	-	48.80
Gambia	- -	-	-	-	-
Georgia	-	-	-	-	-
Germany	257.53	43.15	1,213.49	1.51	4.86
Ghana	237.33	31.26	1,213.49	-	-
Greece	-	-	-	-	-
Grenada	-	-	-	-	-
Guatemala	-	-	-	-	-
Guinea	-	-	-	-	-
Guinea Bissau	-	-	-	-	-
Guyana	-	-	-	-	-
Haiti	-	-	-	-	-
Honduras	-	-	-	-	-



	Procureme	ent of goods b	y UN organ <u>iz</u> a	tion (Thousand	USD)
Vendor Country	UNRWA	UNU	UNV	UNWTO	UPU
Iceland	-	-	-	-	-
India	4,499.49	-	-	-	-
Indonesia Iran (Islamic Republic of)	-	-	-	-	-
Iraq	-	-	-	-	-
Ireland	44.24	-	-	-	-
Israel	8,961.41	-	-	-	-
Italy	809.03	19.35	-	-	-
Jamaica	-	-	-	-	-
Japan Jordan	13,799.32	184.61	-	1.39	-
Kazakhstan	13,799.32		_	_	
Kenya	-	-	-	-	-
Kiribati	-	-	-	-	-
Kuwait	-	-	-	-	-
Kyrgyzstan	-	-	-	-	-
Lao People's Democratic Republic Latvia	-	-	-	-	-
Lebanon	13,385.83	-	-	- -	-
Lesotho	-	-	-	-	-
Liberia	-	-	-	-	-
Libya	-	-	-	-	-
Liechtenstein	-	-	-	-	-
Lithuania	-	-	-	-	-
Luxembourg Madagassar	-	-	-	-	-
Madagascar Malawi	-	-	-	-	-
Malaysia		15.02	-	_	
Maldives	-	-	-	-	-
Mali	-	-	-	-	-
Malta	-	-	-	-	-
Marshall Islands	-	-	-	-	-
Mauritania Mauritius	-	-	-	-	-
Mexico	-	-	-	-	-
Micronesia (Federated States of)		_	_	_	
Monaco	-	-	-	-	-
Mongolia	-	-	-	-	-
Montenegro	-	-	-	-	-
Morocco	-	-	-	-	-
Mozambique Myanmar	-	13.49	-	-	-
Namibia	-	-	-	-	-
Nauru	-	-	-	-	-
Nepal	-	-	-	-	-
Netherlands	13,450.54	195.38	-	-	1.30
New Zealand	-	-	-	-	-
Nicaragua	-	-	-	-	-
Niger Nigeria	- 39.34	-	-	-	-
Norway	-	-	-	-	-
Oman	570.02	-	-	-	-
Pakistan	2,153.54	-	-	-	-
Palau	-	-	-	-	-
Panama	-	-	-	-	-
Papua New Guinea	-	-	-	-	-
Paraguay Peru	-	-	-	-	-
Philippines	-	-	-	-	-
Poland	-	-	-	-	-
Portugal	127.05	-	-	-	-
Qatar	-	-	-	-	-
Republic of Korea	108.96	-	-	-	-
Republic of Moldova Romania	-	-	-	-	-
Romania Russian Federation	-	-	-	-	-
Rwanda	-	-	-	-	-
Saint Kitts and Nevis	-	-	-	-	-
Saint Lucia	-	-	-	-	-
Saint Vincent and the Grenadines	-	-	-	-	-
	-	-	-	-	-
Samoa San Marino San Tomo and Bringing	-	-	-	-	-
	-	- - -	- - -	-	- -



	Procur <u>em</u>	ent of goods b	y UN o <u>rganiza</u>	ntion (Thousand	USD)
Vendor Country	UNRWA	UNU	UNV	UNWTO	UPU
Serbia	-	-	-	-	-
Seychelles	-	-	-	-	-
Sierra Leone	-	-	-	-	-
Singapore	74.43	-	-	-	-
Slovakia	-	-	-	-	-
Slovenia	-	-	-	-	-
Solomon Islands	-	-	-	-	-
Somalia South Africa	-	-	-	-	-
South Sudan	-			-	-
Spain	21.33	_	-	246.29	33.53
Sri Lanka	-	-	-	-	-
Sudan	-	-	-	-	-
Suriname	-	-	-	-	-
Swaziland	-	-	-	-	-
Sweden	-	-	-	-	-
Switzerland	707.75	-	-	-	1,241.56
Syrian Arab Republic	8,161.94	-	-	-	-
Tajikistan	-	-	-	-	-
Thailand	-	-	-	-	-
The former Yugoslav Republic of Macedonia	-	-	-	-	-
Timor-Leste	-	-	-	-	-
Togo	-	-	-	-	-
Tonga Trinidad and Tobago	-	-	-	-	-
Tunisia	-	-	-	-	-
Turkev	21,818.73	-	1.30		
Turkmenistan	21,010.70	_	-	_	_
Tuvalu	-	_	-	-	-
Uganda	-	-	-	-	-
Ukraine	-	-	-	-	-
United Arab Emirates	2,887.91	-	-	-	-
United Kingdom of Great Britain and Northern Ireland	1,226.77	10.73	11.29	0.51	3.86
United Republic of Tanzania	-	-	-	-	-
United States of America	16.01	48.64	70.56	4.19	0.29
Uruguay	-	-	-	-	-
Uzbekistan	-	-	-	-	-
Vanuatu	-	-	-	-	-
Venezuela (Bolivarian Republic of) Viet Nam	-	-	-	-	-
Yemen	-	-	-	-	-
Zambia	_	_		-	_
Zimbabwe	_	-	_	-	_
Subtotal:	102,819.84	717.97	1,367.77	253.90	1,335.03
	,		.,		-,
Other countries in:					
Africa	-	-	-	-	-
Arab states*	40,416.68	-	-	-	-
Asia	-	-	-	-	-
Europe	-	-	-	-	-
Latin America and the Caribbean	-	-	-	-	-
Oceania	-	-	-	-	-
Unspecified	442 226 52	747.07	4 207 77	252.00	4 225 02
Grand total:	143,236.52	717.97	1,367.77	253.90	1,335.03
Procurement of goods in					
Developed regions	34,632.96	545.29	1,366.47	253.90	1,335.03
% of organization's total	24.18%	75.95%	99.91%	100.00%	100.00%
c. gameation o total	24.1070	1 0.00 70	00.0170	100.0070	100.0070
Developing regions &	107,973.82	159.19	1.30		
economies in transition	101,913.02	133.18	1.30	_	_
% of organization's total	75.38%	22.17%	0.09%	0.00%	0.00%
LDC regions	629.74	13.49	-	-	-
% of organization's total	0.44%	1.88%	0.00%	0.00%	0.00%
Not explicitly classified	-	-	- 0.000/	- 0.000/	-
% of organization's total	0.00%	0.00%	0.00%	0.00%	0.00%

^{*} Procurement from the State of Palestine

	Procureme	ent of goods by	y UN organiz	ation (Thous	and USD)	%
Vendor Country	WFP	WHO	WIPO	WMO	Total	of total
Afghanistan	29,134.35	1,484.28	-	430.64	60,798.85	0.70%
Albania		7.77	-	-	5,959.46	0.07%
Algeria	7,319.94	136.54	-	-	9,352.08	0.11%
Andorra	-	-	-	-	-	0.00%
Angola	-	51.54	-	-	1,778.59	0.02%
Antigua and Barbuda	71.26	-	-	-	81.36	0.00%
Argentina	1,604.54	20.28	-	-	4,642.87	0.05%
Armenia	37.84	1.90	-	-	485.51	0.01%
Australia	1,404.88	281.14	-	-	15,855.37	0.18%
Austria	26.13	2,917.29	11.61	-	51,062.41 430.87	0.59% 0.00%
Azerbaijan Bahamas	-	-	-	-	28.18	0.00%
Bahrain	-	-	-	-	20.28	0.00%
Bangladesh	1,672.55	550.14	_	_	11,896.10	0.00%
Barbados	1,072.00	36.44	-	-	628.95	0.01%
Belarus	_	-	-	-	906.91	0.01%
Belgium	60,553.43	540.58	-	-	833,198.68	9.57%
Belize	-	-	-	_	2,157.58	0.02%
Benin	434.55	9,018.29	-	-	12,088.24	0.14%
Bhutan	18.69	74.52	-	-	433.04	0.00%
Bolivia (Plurinational State of)	615.28	-	-	-	3,359.69	0.04%
Bosnia and Herzegovina	-	4.59	-	-	3,669.02	0.04%
Botswana	30.31	-	-	-	2,818.48	0.03%
Brazil	1,253.38	1,051.75	-	-	16,416.10	0.19%
Brunei Darussalam	-	-	-	-	-	0.00%
Bulgaria	9,113.73	-	-	34.90	9,785.29	0.11%
Burkina Faso	1,262.97	462.86	-	-	10,186.74	0.12%
Burundi Caba Varda	2,474.72	49.29	-	-	8,041.39	0.09%
Cabo Verde Cambodia	- 278.77	41.28 394.91	-	-	477.31 5,772.04	0.01% 0.07%
Campodia	6,829.61	332.62	-	-	16,089.58	0.07%
Canada	17,334.59	836.43	2.75	-	39,540.85	0.16%
Central African Republic	1,743.34	179.86	2.10	-	16,463.79	0.43%
Chad	8,104.65	80.50	_	_	23,962.35	0.13%
Chile	-	-	-	_	1,803.26	0.02%
China	2,849.80	6,873.21	-	0.45	158,765.94	1.82%
Colombia	534.85	-	-	-	12,171.80	0.14%
Comoros	-	0.99	-	-	738.49	0.01%
Congo	243.50	904.74	-	-	2,602.85	0.03%
Costa Rica	-	-	-	-	2,090.87	0.02%
Côte d'Ivoire	1,416.41	174.39	-	-	18,295.70	0.21%
Croatia	-	3.81	-	-	554.72	0.01%
Cuba	770.79	-	-	-	1,786.09	0.02%
Cyprus		178.17	-	-	10,208.15	0.12%
Czechia	1,198.97	738.61	-	-	8,081.27	0.09%
Democratic People's Republic of Korea	108.22	21.52	-	-	2,073.76	0.02%
Democratic Republic of the Congo	17,550.39	477.19	-	- 10.80	39,296.82	0.45% 2.85%
Denmark Diibouti	9,434.43 306.49	13,004.19 262.75	-		247,922.83	0.03%
Djibouti Dominica	300.49	202.75	_	-	2,676.49 51.30	0.03%
Dominican Republic	113.55	-	-	-	2,596.05	0.03%
Ecuador	1,399.78	_	_	-	4,622.22	0.05%
Egypt	22,255.87	1,420.07	-	-	29,590.99	0.34%
El Salvador	337.10	,	-	-	11,726.98	0.13%
Equatorial Guinea	-	11.89	-	-	541.61	0.01%
Eritrea	4.27	6.24	-	-	591.67	0.01%
Estonia	-	38.06	-	-	38.06	0.00%
Ethiopia	58,563.92	209.70	-	-	93,725.34	1.08%
Fiji	107.64	153.85	-	-	3,036.57	0.03%
Finland	914.33	-	-	-	6,166.78	0.07%
France	89,300.17	8,644.00	219.52	152.64	407,842.15	4.68%
Gabon	-	46.07	-	-	549.20	0.01%
Gambia	253.16	133.92	-	-	2,105.50	0.02%
Georgia	114.63	0.004.50	- 24.20	- 026.40	1,333.76	0.02%
Germany	6,220.88	8,664.50	31.29	936.18	134,930.15	1.55%
Ghana Greece	1,336.85	304.54	-	-	6,444.82	0.07%
Grenada	_	52.44 -	-	-	18,273.91 65.12	0.21% 0.00%
Guatemala	538.07	-	-	-	3,760.31	0.00%
Guinea	1,600.19	491.02	-	38.45	7,164.54	0.04%
Guinea Bissau	151.96	185.51	-	30.43	2,492.37	0.03%
Guyana	101.00	-	-	-	261.44	0.00%
Haiti	8,388.02	98.37	-	-	21,265.48	0.24%
Honduras	8,164.60	-	-	-	43,666.23	0.50%

	Procureme	ent of goods by	y UN <u>organi</u> z	ation (Thous	and USD)	
Vendor Country	WFP	WHO	WIPO	WMO	Total	% of total
Iceland	-	-	-	-	-	0.00%
India	64,846.94	9,218.11	-	-	902,586.11	10.36%
Indonesia	49,508.20	730.15	-	-	76,822.75	0.88%
Iran (Islamic Republic of)	1,916.55	55.37	-	-	4,280.14	0.05%
Iraq	7,811.72	3,070.34	-	-	90,976.79	1.04%
Ireland	405.70	88.73	-	69.27	27,824.12	0.32%
Israel	130.76	94.48	-	- 245.75	26,163.78	0.30%
Italy Jamaica	78,452.41	450.33 -	23.52	315.75 -	153,269.40 754.32	1.76% 0.01%
Japan	17.870.65	7,509.60	4.89	467.52	109,731.39	1.26%
Jordan	38,851.99	3,962.51	-	-	103,727.04	1.19%
Kazakhstan	11,647.38	8.18	-	-	13,590.42	0.16%
Kenya	18,342.77	509.06	-	2.05	139,316.60	1.60%
Kiribati	-	16.20	-	-	31.20	0.00%
Kuwait	-	-	-	-	19,548.11	0.22%
Kyrgyzstan	16,523.78	6.19	-	-	18,964.19	0.22%
Lao People's Democratic Republic	691.44	310.07	-	-	3,055.94	0.04%
Latvia	-	3.56	-	-	3,072.55	0.04%
Lebanon	2,250.97	609.91	-	3.13	95,327.80	1.09%
Lesotho	853.47	28.36	-	-	3,488.19	0.04%
Liberia	1,955.24	571.76	-	-	8,337.97	0.10%
Lightenstein	-	-	-	-	455.72	0.01%
Liechtenstein Lithuania	- 5.27	-	-	-	24.92	0.00% 0.00%
Luxembourg	5.27	1,760.39	-	-	14,839.90	0.00%
Madagascar	5,186.34	340.36	-	-	20,535.65	0.17%
Malawi	29,755.31	117.77	-	-	38,833.98	0.24%
Malaysia	240.59	384.97	_	_	6,104.16	0.43%
Maldives	-	54.25	-	_	206.79	0.00%
Mali	5,058.65	111.99	-	_	21,195.03	0.24%
Malta	-	50.66	-	-	430.70	0.00%
Marshall Islands	-	-	-	-	22.94	0.00%
Mauritania	306.55	264.76	-	-	3,466.15	0.04%
Mauritius	296.39	90.66	-	-	1,364.40	0.02%
Mexico	39,914.87	-	-	-	44,006.59	0.51%
Micronesia (Federated States of)	-	-	-	-	39.85	0.00%
Monaco	8.28	-	-	-	35.62	0.00%
Mongolia	-	324.72	-	-	2,473.83	0.03%
Montenegro	- 11 110 02	0.47	-	-	611.41	0.01%
Morocco Mozambique	11,410.83 13,994.68	157.32 413.79	-	-	15,614.07 18,551.67	0.18% 0.21%
Mozambique Myanmar	10,006.32	499.40	-	-	24,014.56	0.21%
Namibia	52.63	137.61	-	-	857.29	0.23%
Nauru	-	-	_	_	0.84	0.00%
Nepal	1,572.37	512.32	_	_	9,286.38	0.11%
Netherlands	18,588.38	30.246.90	76.54	14.75	338,221.54	3.88%
New Zealand	87.37	22.29	-	-	2,422.48	0.03%
Nicaragua	1,768.65	-	-	-	2,233.10	0.03%
Niger	16,123.63	23.11	-	-	29,347.16	0.34%
Nigeria	35,841.78	7,393.02	-	-	65,204.61	0.75%
Norway	506.15	348.67	-	-	28,638.30	0.33%
Oman	3,199.90	942.35	-	-	4,872.15	0.06%
Pakistan	36,516.57	1,567.39	-	-	88,639.87	1.02%
Palau	-	-	-	-	-	0.00%
Panama Panua New Cuinea	229.90	- 102.72	-	-	121,380.80 862.35	1.39%
Papua New Guinea	140.00	193.73	-	-		0.01%
Paraguay Peru	148.02 311.61	-	-	- 31.40	1,170.59 18,021.68	0.01% 0.21%
Philippines	1,032.56	2,466.51	-	31. 4 0	13,396.44	0.21%
Poland	1,032.30	11.33	-	-	597.64	0.13%
Portugal	3,098.25	12.29	-	-	3,834.51	0.01%
Qatar	-	-	-	_	462.96	0.01%
Republic of Korea	1.83	509.84	-	_	187,942.71	2.16%
Republic of Moldova	-	18.71	-	-	1,764.17	0.02%
Romania	31,417.10	0.09	-	-	33,013.60	0.38%
Russian Federation	60,347.81	341.44	-	-	78,868.70	0.91%
Rwanda	11,531.15	78.15	-	-	16,589.99	0.19%
Saint Kitts and Nevis	-	-	-	-	155.24	0.00%
Saint Lucia	-	-	-	-	244.46	0.00%
Saint Vincent and the Grenadines	-	-	-	-	63.15	0.00%
Samoa	-	-	-	-	395.15	0.00%
San Marino	- 04.00	-	-	-	-	0.00%
Sao Tome and Principe	21.23	10.20	-	-	298.85	0.00%
Saudi Arabia	517.30	16.31 133.38	-		290.01	0.00% 0.23%
Senegal	517.30	133.30	-	-	20,344.68	0.23%



	Procure <u>m</u>	ent of goods by	y UN organ <u>i</u> z	ation (T <u>hou</u> s	and USD)	
Vendor Country	WFP	WHO	WIPO	WMO	Total	% of total
Serbia	-	1.23	-	-	5,459.70	0.06%
Seychelles	-	34.82	-	-	1,691.98	0.02%
Sierra Leone	1,124.00	512.41	-	-	5,762.86	0.07%
Singapore	7.47	4,793.19		-	13,413.08	0.15%
Slovakia	169.19	-	5.90	114.50	1,558.95	0.02%
Slovenia	-	0.90	-	-	53.50	0.00%
Solomon Islands	4 070 00	60.51	-	-	2,534.72	0.03%
Somalia South Africa	1,279.20 715.60	46.96 417.59	-	- 38.79	9,076.11 42,278.83	0.10% 0.49%
South Sudan	36,141.07	167.86	-	50.79	54,597.36	0.43%
Spain	210.53	55.99	-	-	19,474.19	0.03%
Sri Lanka	203.33	716.99	_	-	5,932.36	0.07%
Sudan	19,030.76	1,873.60	-	-	117,419.59	1.35%
Suriname	-	-	-	-	276.25	0.00%
Swaziland	83.92	26.22	-	-	5,013.61	0.06%
Sweden	0.89	79.43	-	-	17,128.14	0.20%
Switzerland	787.28	8,600.65	2,336.94	576.36	98,245.47	1.13%
Syrian Arab Republic	283.31	2,936.94	-	-	67,207.56	0.77%
Tajikistan	307.33	28.74	-	-	2,985.35	0.03%
Thailand The former Yugoslav Republic of Macedonia	418.88	123.23 0.10	-	-	9,857.48 2,100.98	0.11% 0.02%
Timor-Leste	92.19	239.12	-	-	1,327.01	0.02%
Togo	43.92	26.03	-	-	827.84	0.02%
Tonga	-	27.96	-	-	35.73	0.00%
Trinidad and Tobago	-	-	-	-	205.04	0.00%
Tunisia	51.79	3,944.59	-	-	5,834.12	0.07%
Turkey	470,325.30	414.92	-	715.53	574,486.60	6.60%
Turkmenistan	-	19.27	-	-	362.97	0.00%
Tuvalu	-	-	-	-	8.17	0.00%
Uganda	4,298.91	50.94	-	-	36,609.11	0.42%
Ukraine	26.20	184.81	-	-	54,100.87	0.62%
United Arab Emirates United Kingdom of Great Britain and Northern Ireland	14,083.44 5,706.82	3,952.02 9,436.95	132.50	- 207.54	724,997.22 185,289.19	8.32% 2.13%
United Republic of Tanzania	1,144.20	561.38	132.30	207.54	21,516.43	0.25%
United States of America	7,083.32	3,492.50	105.75	66.40	700,630.64	8.04%
Uruguay	- ,000.02	-	-	-	1,517.60	0.02%
Uzbekistan	-	0.66	-	-	691.58	0.01%
Vanuatu	-	59.64	-	-	425.70	0.00%
Venezuela (Bolivarian Republic of)	-	-	-	-	260.34	0.00%
Viet Nam	-	670.90	-	-	2,022.21	0.02%
Yemen	3,270.76	2,074.46	-	-	32,420.58	0.37%
Zambia	252.87	121.16	-	-	10,922.98	0.13%
Zimbabwe	186.19	298.00	-	-	11,199.54	0.13%
Subtotal:	1,603,985.30	184,531.24	2,951.21	4,227.04	8,412,073.06	96.59%
Other countries in:						
Africa	_	_	_	_	2.31	0.00%
Arab states*	687.41	927.66	-	_	56,003.78	0.64%
Asia	-	-	-	-	113.90	0.00%
Europe	614.97	2,370.19	-	-	35,066.02	0.40%
Latin America and the Caribbean	-	-	-	-	3,086.67	0.04%
Oceania	-	3.43	-	-	27.00	0.00%
Unspecified	13.68	-	-	-	202,550.80	2.33%
Grand total:	1,605,301.36	187,832.52	2,951.21	4,227.04	8,708,923.54	100.00%
Procurement of goods in						
	260 420 92	100 550 11	2.054.24	2.066.60	2 500 024 74	44 400/
Developed regions	360,129.82	100,559.11	2,951.21	2,966.60	3,580,831.71	41.12%
% of organization's total	22.43%	53.54%	100.00%	70.18%	41.12%	41.12%
Developing regions &	049.063.30	62 922 04		701.25	4 002 605 72	46.00%
economies in transition	948,963.29	63,823.94	-	791.35	4,092,695.73	46.99%
% of organization's total	59.11%	33.98%	0.00%	18.72%	46.99%	46.99%
I DC regions	206 104 59	22 //0 /7		460.00	922 045 20	0.560/
LDC regions	296,194.58	23,449.47	0.00%	469.09	832,845.29	9.56%
% of organization's total	18.45%	12.48%	0.00%	11.10%	9.56%	9.56%
Not explicitly classified	13.68	_	_	-	202,550.80	2.33%
% of organization's total	0.00%	0.00%	0.00%	0.00%	2.33%	2.33%
	2.00.0	00,0	2.20,0		2.0070	

^{*} Procurement from the State of Palestine

Procurement of	Afabaniatan	Albania	Almonio	Andone	Angolo
goods (Thousand USD)	Afghanistan	Albania	Algeria	Andorra	Angola
ECLAC	-	-	-	-	-
ESCAP	-	-	-	-	-
ESCWA	-	-	-	-	-
FAO	1,683.01	2.35	25.73	-	807.80
IAEA	-	-	-	-	-
IFAD	-	-	-	-	-
ILO	288.63	-	71.87	-	-
IMO	-	-	-	-	-
IOM	-	-	-	-	-
ITC	-	-	-	-	-
ITU	-	-	-	-	-
OPCW	-	-	-	-	-
PAHO	-	-	-	-	-
UN-ICTY/MICT	-	-	-	-	-
UN WOMEN	204.79	49.34	14.90	-	-
UNAIDS	-	-	13.96	-	_
UNAKRT	-	-	-	-	-
UNDP	4.081.15	4,910.42	136.18	_	33.28
UNECA	-	-	-	_	-
UNESCO	1,176.71	-	1.12	-	15.16
UNFCCC	-	_	-	_	-
UNFPA	345.11	2.90	202.40	_	64.40
UNHCR	1,966.61	950.50	915.64	_	-
UNICEF	8.437.43	34.99	439.67	-	806.41
UNIDO	4.11	-	-	_	-
UNOG	-			_	
UNON	136.33	-	-		
UNOPS	5,011.61	1.21	0.13	_	-
UNOV	91.97	-	6.00	-	-
UNPD	6,322.13		68.00	_	
UNRWA	0,322.13	-	-	-	
UNU	<u>.</u>	-	- -	- -	
UNV				-	-
UNWTO	-	- -	- -	-	
UPU	-	- -	-	-	-
WFP	29,134.35	- -	7,319.94	-	
WHO	1.484.28	- 7.77	136.54	-	- 51.54
WIPO	1,404.20	-	130.34	-	51.54
WMO	430.64	-	-	-	-
	100.01				
Total	60,798.85	5,959.46	9,352.08	0.00	1,778.59
%	0.70%	0.07%	0.11%	0.00%	0.02%

Procurement of					
goods (Thousand	Antigua and Barbuda	Argentina	Armenia	Australia	Austria
USD)					
ECLAC	-	-	-	-	-
ESCAP	-	-	-	-	-
ESCWA	-	-	-	-	18.24
FAO	8.05	116.03	-	331.39	1,345.67
IAEA	-	44.59	-	140.29	24,631.08
IFAD	-	-	-	-	· -
ILO	-	6.51	2.02	-	-
IMO	-	-	-	-	44.73
IOM	-	-	-	-	-
ITC	-	-	-	-	259.49
ITU	-	-	-	3.59	10.10
OPCW	-	-	-	2.58	143.70
PAHO	-	1,648.00	-	-	108.52
UN-ICTY/MICT	-		-	-	-
UN WOMEN	-	-	-	-	-
UNAIDS	-	3.94	-	-	-
UNAKRT	-	-	-	-	-
UNDP	-	-	171.57	693.94	13,433.14
UNECA	-	-	-	-	· -
UNESCO	-	26.55	-	-	28.04
UNFCCC	-	-	-	-	-
UNFPA	-	-	4.96	1.56	56.90
UNHCR	-	27.41	41.87	2,270.89	-
UNICEF	2.05	1,086.57	44.82	1,024.80	972.13
UNIDO	-	3.85	176.68	14.10	824.80
UNOG	-	-	-	-	-
UNON	-	-	-	-	-
UNOPS	-	26.38	3.86	106.68	295.78
UNOV	-	28.24	-	-	384.22
UNPD	-	-	-	8,886.54	3,089.80
UNRWA	-	-	-	693.00	2,461.04
UNU	-	-	-	-	-
UNV	-	-	-	-	-
UNWTO	-	-	-	-	-
UPU	-	-	-	-	-
WFP	71.26	1,604.54	37.84	1,404.88	26.13
WHO	-	20.28	1.90	281.14	2,917.29
WIPO	-	-	-	-	11.61
WMO	-	-	-	-	-
Total	81.36	4,642.87	485.51	15,855.37	51,062.41
%	0.00%	0.05%	0.01%	0.18%	0.59%

Procurement of					
goods (Thousand	Azerbaijan	Bahamas	Bahrain	Bangladesh	Barbados
USD)					
ECLAC	-	-	-	-	-
ESCAP	-	-	-	-	-
ESCWA	-	-	-	-	-
FAO	103.99	-	-	1,286.25	150.10
IAEA	-	-	-	-	-
IFAD	-	-	-	-	-
ILO	0.60	-	-	220.28	-
IMO	-	-	-	-	-
IOM	-	-	-	-	-
ITC	-	-	-	-	-
ITU	-	-	-	-	-
OPCW	-	-	-	-	-
PAHO	-	28.18	-	-	226.79
UN-ICTY/MICT	-	-	-	-	-
UN WOMEN	-	-	-	11.27	4.94
UNAIDS	-	-	-	7.37	-
UNAKRT	-	-	-	-	-
UNDP	-	-	20.28	1,223.37	85.51
UNECA	-	-	-	-	-
UNESCO	-	-	-	36.07	-
UNFCCC	-	-	-	-	-
UNFPA	13.02	-	-	397.38	-
UNHCR	279.61	-	-	743.35	-
UNICEF	29.82	-	-	4,952.74	119.54
UNIDO	3.83	-	-	6.78	-
UNOG	-	-	-	-	-
UNON	-	-	-	-	-
UNOPS	-	-	-	158.80	0.53
UNOV	-	-	-	-	5.09
UNPD	-	-	-	-	-
UNRWA	-	-	-	629.74	-
UNU	-	-	-	-	-
UNV	-	-	-	-	-
UNWTO	-	-	-	-	-
UPU	-	-	-	-	-
WFP	-	-	-	1,672.55	-
WHO	-	-	-	550.14	36.44
WIPO	-	-	-	-	-
WMO	-	-	-	-	-
Total	430.87	28.18	20.28	11,896.10	628.95
%	0.00%	0.00%	0.00%	0.14%	0.01%

Procurement of					
goods (Thousand	Belarus	Belgium	Belize	Benin	Bhutan
USD)					
ECLAC	_	_	_	_	_
ESCAP	_	-	-	_	-
ESCWA	-	_	_	_	-
FAO	_	30.43	13.29	156.51	51.49
IAEA	_	1,157.38	-	-	-
IFAD	_	-	-	_	_
ILO	-	15.80	-	-	-
IMO	-	0.65	-	-	-
IOM	-	-	-	-	-
ITC	-	-	-	-	-
ITU	-	0.71	9.08	-	-
OPCW	-	14.09	-	-	-
PAHO	-	143,764.35	101.20	-	-
UN-ICTY/MICT	-	10.77	13.84	-	-
UN WOMEN	-	-	-	-	-
UNAIDS	3.77	-	-	13.85	-
UNAKRT	-	-	7.30	-	-
UNDP	730.43	2,040.21	150.26	614.53	257.67
UNECA	-	8.65	13.06	-	-
UNESCO	-	67.60	-	1.00	-
UNFCCC	-	-	-	-	-
UNFPA	8.21	22,693.75	20.83	311.56	-
UNHCR	18.41	14,253.09	-	11.43	-
UNICEF	144.54	584,741.23	55.47	1,516.73	30.67
UNIDO	1.50	0.83	-	4.51	-
UNOG	-	45.12	-	-	-
UNON		-	-	-	-
UNOPS	0.05	2,905.30	1.11	-	-
UNOV	-	4.98	38.55	5.28	-
UNPD	-	344.03	1,733.59	-	-
UNRWA	-	-	-	-	-
UNU	-	4.88	-	-	-
UNV	-	-	-	-	-
UNWTO	-	-	-	-	-
UPU	-	0.82	-	-	-
WFP	-	60,553.43	-	434.55	18.69
WHO	-	540.58	-	9,018.29	74.52
WIPO	-	-	-	-	-
WMO	-	-	-	-	-
Total	906.91	833,198.68	2,157.58	12,088.24	433.04
%	0.01%	9.57%	0.02%	0.14%	0.00%
	2.2170	2.2.70	2.2270	÷/0	2.0070

Procurement of goods (Thousand USD)	Bolivia (Plurinational State of)	Bosnia and Herzegovina	Botswana	Brazil	Brunei Darussalam
ECLAC	<u>-</u>	-	-	-	-
ESCAP	-	-	-	-	-
ESCWA	-	-	-	-	-
FAO	623.04	2.03	1,423.45	186.37	-
IAEA	-	-	, -	13.66	-
IFAD	0.85	-	-	-	-
ILO	5.26	7.45	-	55.19	-
IMO	-	-	-	-	-
IOM	-	-	-	-	-
ITC	-	-	-	-	_
ITU	-	-	-	-	-
OPCW	-	-	-	-	-
PAHO	241.23	-	-	5,506.91	-
UN-ICTY/MICT	-	11.50	-	-	-
UN WOMEN	62.68	4.90	-	12.82	-
UNAIDS	-	-	38.29	2.23	-
UNAKRT	-	-	-	-	-
UNDP	1,174.33	3,027.53	350.95	1,878.97	_
UNECA	-	· -	-	· -	-
UNESCO	7.14	22.30	169.71	176.85	_
UNFCCC	-	-	-	-	-
UNFPA	39.06	5.38	23.08	2.29	-
UNHCR	-	314.72	549.53	26.00	-
UNICEF	246.21	257.23	37.65	5,099.57	-
UNIDO	48.61	-	-	2.75	-
UNOG	-	-	-	-	-
UNON	-	-	-	470.19	-
UNOPS	-	7.39	48.74	466.88	-
UNOV	296.00	4.00	-	210.28	-
UNPD	-	-	146.75	-	-
UNRWA	-	-	-	-	-
UNU	-	-	-	-	-
UNV	-	-	-	-	-
UNWTO	-	-	-	-	-
UPU	-	-	-	-	-
WFP	615.28	-	30.31	1,253.38	-
WHO	-	4.59	-	1,051.75	-
WIPO	-	-	-	-	-
WMO	-	-	-	-	-
T - 4 - 1	0.050.00	0.000.00	0.040.40	40 440 40	0.0

Total	3,359.69	3,669.02	2,818.48	16,416.10	0.00
%	0.04%	0.04%	0.03%	0.19%	0.00%

Procurement of					
goods (Thousand	Bulgaria	Burkina Faso	Burundi	Cabo Verde	Cambodia
USD)					
ECLAC			<u>-</u>		-
ESCAP	-	-	-	<u>-</u>	-
ESCWA	-	-	-	-	
FAO	540.61	1,853.16	1,396.72	393.76	139.27
IAEA	2.93	190.02	1,000.72	-	100.21
IFAD	-	1.00	5.00	-	-
ILO	-	-	-	1.07	6.95
IMO	-	-	-	=	-
IOM	-	-	-	-	-
ITC	-	-	-	-	-
ITU	-	-	-	-	-
OPCW	-	-	-	-	-
PAHO	-	-	-	-	-
UN-ICTY/MICT	-	-	-	-	-
UN WOMEN	-	-	44.78	3.18	7.37
UNAIDS	-	-	3.67	-	5.56
UNAKRT	-	-	-	-	346.37
UNDP	-	153.01	325.86	33.00	244.08
UNECA	-	-	-	-	-
UNESCO	-	0.33	35.02	-	69.96
UNFCCC	-	-	-	-	-
UNFPA	29.15	60.45	197.43	-	68.15
UNHCR	1.06	580.56	1,715.41	-	-
UNICEF	62.91	5,592.09	1,355.70	-	699.34
UNIDO	-	3.89	21.06	-	23.87
UNOG	-	-	-	-	-
UNON	-		-	-	
UNOPS	-	3.52	251.61	-	3,469.87
UNOV	-	22.88	-	5.02	17.58
UNPD	-	-	165.11	-	-
UNRWA	-	-	-	-	-
UNU	-	-	-	-	-
UNV UNWTO	-	-	-	-	-
UPU	-	-	- -	-	-
WFP	9,113.73	1,262.97	2,474.72	-	- 278.77
WHO	9,113.73	462.86	2,474.72 49.29	41.28	394.91
WIPO	-	402.00	49.29	41.20	394.91
WMO	34.90	-	-	-	-
VVIVIO	34.90	-	-	-	-
Total	9,785.29	10,186.74	8.041.39	477.31	5,772.04
%	0.11%	0.12%	0.09%	0.01%	0.07%
70	U. 11 /0	U. 12/0	0.0976	0.0170	0.07 /6

Procurement of goods (Thousand USD)	Cameroon	Canada	Central African Republic	Chad	Chile
ECLAC	-	-		-	450.75
ESCAP	-	-	-	-	-
ESCWA	-	-	-	-	-
FAO	2,017.66	141.72	5,815.47	5,247.54	248.02
IAEA	-	1,005.99	-	-	3.56
IFAD	1.00	-	-	-	-
ILO	31.16	-	-	-	22.19
IMO	-	-	-	-	-
IOM	-	-	-	-	-
ITC	-	-	-	-	-
ITU	22.08	29.37	-	-	-
OPCW	-	-	-	-	-
PAHO	-	1,110.39	-	-	377.99
UN-ICTY/MICT	-		-	-	-
UN WOMEN	104.03		113.51	-	4.76
UNAIDS	38.01	-	-	8.31	-
UNAKRT	· -	-	-	-	-
UNDP	363.22	1,107.61	1,397.69	783.88	617.10
UNECA	104.81	, <u>.</u>	,	-	_
UNESCO	515.38	158.37	8.35	104.47	35.79
UNFCCC	-	7.11	-	-	-
UNFPA	281.92	14.95	33.70	55.74	-
UNHCR	2.936.07	457.07	1,639.89	4,601.06	21.91
UNICEF	2.481.38	5,872.70	3,389.67	4,906.45	19.95
UNIDO	2.86	78.96	12.51	34.33	-
UNOG	-		-	-	_
UNON	_		-	_	_
UNOPS	-	3,027.33	1,364.20	16.88	1.25
UNOV	15.35	45.18	-	18.54	-
UNPD	12.41	7,550.21	765.60	-	-
UNRWA	-	759.93	-	_	
UNU	_	-	-	_	_
UNV	_	0.19	-	_	_
UNWTO	_	-	-	_	-
UPU	_	-	_	_	_
WFP	6,829.61	17,334.59	1,743.34	8,104.65	
WHO	332.62	836.43	179.86	80.50	_
WIPO	-	2.75	-	-	
WMO	-	2.70	- -	-	-
******	_	-	-	=	-
Total	46 090 E9	20 540 05	46 462 70	22 062 25	4 902 26

Total	16,089.58	39,540.85	16,463.79	23,962.35	1,803.26
%	0.18%	0.45%	0.19%	0.28%	0.02%

goods (Thousand USD)	China	Colombia			
t de la companya de		Colombia	Comoros	Congo	Costa Rica
ECLAC	-	-	_	_	<u>-</u>
ESCAP	5.96	-	-	-	-
ESCWA	-	-	-	-	-
FAO	2,788.12	2,240.41	21.51	420.37	41.30
IAEA	217.11	· -	-	-	-
IFAD	-	-	-	-	-
ILO	13.14	38.60	-	-	21.69
IMO	-	-	-	-	-
IOM	-	-	-	-	-
ITC	-	-	-	-	-
ITU	9.96	-	134.10	-	-
OPCW	-	-	-	-	-
PAHO	154.02	2,032.95	-	-	242.31
UN-ICTY/MICT	-	-	-	-	-
UN WOMEN	27.40	27.86	-	-	-
UNAIDS	3.51	-	-	11.98	-
UNAKRT	-	-	-	-	-
UNDP	2,311.35	1,783.37	340.33	202.24	1,233.87
UNECA	14.67	-	-	-	-
UNESCO	51.39	3.60	3.23	43.92	17.93
UNFCCC	-	-	-	-	-
UNFPA	6,734.75	23.70	136.07	98.06	15.96
UNHCR	1,259.76	1,178.46	-	417.53	380.75
UNICEF	66,678.94	715.75	102.25	226.06	15.05
UNIDO	2,572.47	38.00	-	29.78	-
UNOG	-	-	-	-	-
UNON	163.23	-	-	-	-
UNOPS	13,013.69	596.97	-	4.67	122.00
UNOV	-	2,772.35	-	-	-
UNPD	52,864.80	184.94	-	-	-
UNRWA	45.30	-	-	-	-
UNU	112.92	-	-	-	-
UNV	-	-	-	-	-
UNWTO	-	-	-	-	-
UPU	-	-	-	-	-
WFP	2,849.80	534.85	-	243.50	-
WHO	6,873.21	-	0.99	904.74	-
WIPO	-	-	-	-	-
WMO	0.45	-	-	-	-
Total	158,765.94	12,171.80	738.49	2,602.85	2,090.87
%	1.82%	0.14%	0.01%	0.03%	0.02%

Procurement of goods (Thousand USD)	Côte d l'voire	Croatia	Cuba	Cyprus	Czechia
ECLAC	-		-	-	-
ESCAP	-	-	-	-	-
ESCWA	-	-	-	-	-
FAO	887.14	-	242.52	-	-
IAEA	-	64.90	16.90	-	363.40
IFAD	-	-	-	-	-
ILO	71.14	-	-	-	0.22
IMO	-	-	-	-	-
IOM	-	-	-	-	-
ITC	-	-	-	-	-
ITU	-	-	-	-	0.91
OPCW	-	-	-	-	-
PAHO	-	-	449.59	-	-
UN-ICTY/MICT	-	-	-	-	-
UN WOMEN	183.42	-	-	-	134.82
UNAIDS	3.19	-	-	-	-
UNAKRT	-	-	-	-	-
UNDP	871.96	73.90	42.21	709.88	1,461.49
UNECA	-	-	-	-	-
UNESCO	49.70	85.01	15.73	-	-
UNFCCC	-	-	-	-	-
UNFPA	514.17	14.78	-	-	-
UNHCR	286.54	7.94	-	-	0.44
UNICEF	2,420.46	258.66	243.77	4,669.77	99.96
UNIDO	1,568.01	-	4.51	7.36	438.24
UNOG	-	-	-	-	24.55
UNON	19.90	-	-	6.63	-
UNOPS	2,238.40	-	0.06	3.26	1.50
UNOV	1.16	45.71	-	-	-
UNPD	7,589.71	-	-	1,900.84	3,618.18
UNRWA	-	-	-	2,732.25	-
UNU	-	-	-	-	-
UNV	-	-	-	-	-
UNWTO	-	-	-	-	-
UPU	-	-	-	-	-
WFP	1,416.41	-	770.79	-	1,198.97
WHO	174.39	3.81	-	178.17	738.61
WIPO	-	-	-	-	-
WMO	-	-	-	-	-
Total	18,295.70	554.72	1,786.09	10,208.15	8,081.27

%	0.21%	0.01%	0.02%	0.12%	0.09%
Procurement of goods (Thousand	Democratic People's Republic of Korea	Democratic Republic	Denmark	Djibouti	Dominica

Procurement of goods (Thousand USD)	Democratic People's Republic of Korea	Democratic Republic of the Congo	Denmark	Djibouti	Dominica
ECLAC	-	-	12.03	-	-
ESCAP	_	-	68.28	-	-
ESCWA	-	-	168.19	-	-
FAO	76.25	2,174.09	6,127.75	845.37	51.30
IAEA	-	-	236.18	-	-
IFAD	-	-	209.63	-	-
ILO	-	23.37	375.17	-	-
IMO	-	-	1.49	-	-
IOM	-	-	-	-	-
ITC	-	-	-	-	-
ITU	-	-	786.75	-	-
OPCW	-	-	-	-	-
PAHO	-	-	5,267.05	-	-
UN-ICTY/MICT	-	-	147.07	-	-
UN WOMEN	-	144.81	681.10	-	-
UNAIDS	-	3.36	66.75	42.87	-
UNAKRT		-	45.30	-	-
UNDP	152.42	1,456.62	97,922.63	551.61	-
UNECA		-	384.63	-	-
UNESCO	-	438.96	603.63	1.26	-
UNFCCC	-	-	15.13	-	-
UNFPA	0.88	435.11	9,027.04	-	-
UNHCR		3,054.43	12,825.54	69.72	-
UNICEF	1,714.47	5,585.95	25,036.39	425.75	-
UNIDO		2.37	248.07	-	-
UNOG	-	-	207.64	-	-
UNON		-	251.95	-	-
UNOPS	-	759.43	22,349.72	170.67	-
UNOV	-	-	1,551.71	-	-
UNPD	-	7,190.73	38,420.57	-	-
UNRWA	-	-	2,365.06	-	-
UNU	-	-	-	-	-
UNV	-	-	70.95	-	-
UNWTO	-	-	-	-	-
UPU	-	-	-	-	-
WFP	108.22	17,550.39	9,434.43	306.49	-
WHO	21.52	477.19	13,004.19	262.75	-
WIPO	-	-		-	-
WMO	-	-	10.80	-	-
Total	2,073.76	39,296.82	247,922.83	2,676.49	51.30
%	0.02%	0.45%	2.85%	0.03%	0.00%
	5.62 /6	21.1070	3.0070	3.00 /0	2.0070

Procurement of					
goods (Thousand	Dominican Republic	Ecuador	Egypt	El Salvador	Equatorial Guinea
USD)					
ECLAC	-	-	-	-	-
ESCAP	-	-	-	-	-
ESCWA	-	-	-	-	-
FAO	66.63	789.19	1,167.85	993.31	66.43
IAEA	-	-	-	-	-
IFAD	-	-	1.00	-	-
ILO	-	4.50	63.55	0.09	-
IMO	-	-	-	-	-
IOM		-	-	-	-
ITC	-	-	-	-	-
ITU	-	-	2.11	-	-
OPCW	-	-	-	-	-
PAHO	423.71	839.05	-	256.27	-
UN-ICTY/MICT	-	-	-	-	-
UN WOMEN	13.49	63.03	496.89	49.68	-
UNAIDS	1.83	-	19.48	0.57	-
UNAKRT	-	-	-	-	-
UNDP	1,294.50	601.89	580.47	6,296.23	389.54
UNECA	-	-	-	-	-
UNESCO	6.92	22.24	187.96	-	-
UNFCCC	-	-	-	-	-
UNFPA	19.88	53.39	495.57	66.60	-
UNHCR	-	220.33	760.99	19.68	-
UNICEF	407.47	606.83	746.47	132.44	73.76
UNIDO	18.73	13.02	226.37	-	-
UNOG	-	-	-	-	-
UNON	-	-	-	-	-
UNOPS	19.50	7.83	291.03	3,526.27	-
UNOV	-	1.13	851.40	48.74	-
UNPD	209.85	-	11.59	-	-
UNRWA	-	-	12.32	-	-
UNU	-	-	-	-	-
UNV	-	-	-	-	-
UNWTO	-	-	-	-	-
UPU	-	-	-	-	-
WFP	113.55	1,399.78	22,255.87	337.10	-
WHO	-	-	1,420.07	-	11.89
WIPO	-	-	-	-	-
WMO	-	-	-	-	-
Total	2,596.05	4,622.22	29,590.99	11,726.98	541.61
%	0.03%	0.05%	0.34%	0.13%	0.01%

Procurement of					
goods (Thousand	Eritrea	Estonia	Ethiopia	Fiji	Finland
USD)					
ECLAC	-	-	-	-	-
ESCAP	-	-	-	-	-
ESCWA	-	-	-	-	-
FAO	385.28	-	5,367.01	664.58	-
IAEA	-	-	224.75	-	3.53
IFAD	-	-	-	-	-
ILO	-	-	80.65	11.21	-
IMO	-	-	-	-	-
IOM	-	-	-	-	-
ITC	-	-	-	191.33	-
ITU	-	-	-	-	-
OPCW	-	-	-	-	-
PAHO	-	-	-	-	107.63
UN-ICTY/MICT	-	-	-	-	-
UN WOMEN	-	-	6.53	422.89	11.60
UNAIDS	-	-	64.83	-	-
UNAKRT	-	-	-	-	-
UNDP	13.07	-	621.07	755.90	41.58
UNECA	14.13	-	167.27	-	-
UNESCO	-	-	92.69	-	-
UNFCCC	-	-	-	-	-
UNFPA	12.78	-	265.48	253.58	14.98
UNHCR	92.96	-	11,972.30	-	-
UNICEF	50.51	-	15,135.28	469.76	4,663.77
UNIDO	9.42	-	32.82	-	161.22
UNOG	-	-	-	-	119.99
UNON	-	-	-	-	-
UNOPS	-	-	906.41	3.04	11.93
UNOV	-	-	5.24	2.81	-
UNPD	3.00	-	9.40	-	77.68
UNRWA	-	-	-	-	-
UNU	-	-	-	-	38.55
UNV	-	-	-	-	-
UNWTO	-	-	-	-	-
UPU	<u>-</u>	-	-	<u>-</u>	-
WFP	4.27	-	58,563.92	107.64	914.33
WHO	6.24	38.06	209.70	153.85	-
WIPO	-	-	-	-	-
WMO	-	-	-	-	-
Total	591.67	38.06	93,725.34	3,036.57	6,166.78
%	0.01%	0.00%	1.08%	0.03%	0.07%
	2.2.7,0			2.0070	0.01,0

Procurement of					
goods (Thousand	France	Gabon	Gambia	Georgia	Germany
USD)					
ECLAC	<u>-</u>	_	_		
ESCAP	-	-	-	-	-
ESCWA	11.69	-	-	-	5.18
FAO	256.42	194.16	517.90	179.47	268.73
IAEA	1,137.18	-	-	=	8,616.29
IFAD	51.19	-	-	-	-,
ILO	18.88	-	-	0.84	6.42
IMO	-	-	-	-	-
IOM	-	-	-	-	-
ITC	2.52	-	-	-	64.23
ITU	111.46	-	-	-	456.68
OPCW	2.77	-	-	-	18.60
PAHO	100,936.39	-	-	-	1,959.79
UN-ICTY/MICT	8.16	-	-	-	23.75
UN WOMEN	-	-	-	39.36	50.45
UNAIDS	-	8.32	2.04	-	-
UNAKRT	-	-	-	-	56.39
UNDP	6,136.83	1.43	852.46	444.84	16,102.23
UNECA	16.94	-	-	-	-
UNESCO	5,194.58	128.05	31.58	-	459.14
UNFCCC	0.24	-	-	-	161.62
UNFPA	219.73	70.06	74.48	37.55	34,650.89
UNHCR	6,202.26	6.89	72.05	91.54	9,802.54
UNICEF	148,928.56	46.56	139.71	407.68	29,006.66
UNIDO	119.82	5.70	28.20	4.95	606.63
UNOG	227.56	-	-	-	555.31
UNON	57.66	-	-	-	344.03
UNOPS	20,144.83	-	-	12.90	7,890.36
UNOV	296.49	-	-	-	-
UNPD	19,394.86	41.94	-	-	6,450.82
UNRWA	-	-	-	-	257.53
UNU	-	-	-	-	43.15
UNV	-	-	-	-	1,213.49
UNWTO	-	-	-	-	1.51
UPU	48.80	-	-	-	4.86
WFP	89,300.17	-	253.16	114.63	6,220.88
WHO	8,644.00	46.07	133.92	-	8,664.50
WIPO	219.52	-	-	-	31.29
WMO	152.64	-	-	-	936.18
Total	407,842.15	549.20	2,105.50	1,333.76	134,930.15
%	4.68%	0.01%	0.02%	0.02%	1.55%

Procurement of					
goods (Thousand	Ghana	Greece	Grenada	Guatemala	Guinea
USD)					
ECLAC	-	-	-	-	-
ESCAP	-	-	-	-	-
ESCWA	-	-	-	-	-
FAO	408.52	-	25.37	978.18	943.15
IAEA	13.13	4.60	-	-	-
IFAD	-	-	-	-	-
ILO	17.75	0.34	-	-	7.79
IMO	-	-	-	-	-
IOM	-	-	-	-	-
ITC	-	-	-	-	-
ITU	-	-	3.15	-	-
OPCW	-	-	-	-	-
PAHO	-	-	-	1,178.18	-
UN-ICTY/MICT	-	-	-	-	-
UN WOMEN	-	-	-	-	-
UNAIDS	16.21	-	-	3.24	-
UNAKRT	-	-	-	-	-
UNDP	641.32	88.93	2.18	254.08	636.29
UNECA	-	-	-	-	-
UNESCO	21.66	0.17	1.46	4.89	-
UNFCCC	-	-	-	-	-
UNFPA	44.32	-	-	68.36	71.31
UNHCR	239.06	16,003.74	-	42.56	194.56
UNICEF	2,364.43	2,123.68	-	52.90	1,668.64
UNIDO	11.82	-	-	-	4.42
UNOG	-	-	-	-	-
UNON	-	-	-	-	-
UNOPS	937.91	-	32.96	639.85	1,508.73
UNOV	41.26	-	-	-	-
UNPD	14.77	-	-	-	-
UNRWA	-	-	-	-	-
UNU	31.26	-	-	-	-
UNV	-	-	-	-	-
UNWTO	-	-	-	-	-
UPU	-	-	-		-
WFP	1,336.85		-	538.07	1,600.19
WHO	304.54	52.44	-	-	491.02
WIPO	-	-	-	-	
WMO	-	-	-	-	38.45
Total	6,444.82	18,273.91	65.12	3,760.31	7,164.54
%	0.07%	0.21%	0.00%	0.04%	0.08%

Procurement of goods (Thousand	Guinea Bissau	Guyana	Haiti	Honduras	Hungary
USD)					
ECLAC	-	-	-	-	-
ESCAP	-	-	-	-	-
ESCWA	-	-	-	-	-
FAO	375.28	8.13	3,029.36	76.13	102.91
AEA	-	-	-	-	262.20
FAD	-	-	-	-	-
LO	-	-	54.89	-	4.62
MO	-	-	-	-	-
OM	-	-	-	-	-
TC	-	-	-	-	-
ITU	-	-	12.89	-	-
OPCW	-	-	-	-	-
PAHO	-	148.15	783.51	848.78	-
JN-ICTY/MICT	-	-	-	-	-
JN WOMEN	62.68	-	58.03	6.64	-
JNAIDS	11.03	2.43	8.02	3.55	-
JNAKRT	-	-	-	-	-
JNDP	331.30	43.57	2,181.48	3,159.59	-
JNECA	-	-	-	-	-
JNESCO	-	-	68.74	5.06	-
JNFCCC	-	-	-	-	-
JNFPA	13.05	1.91	166.02	77.02	-
JNHCR	-	-	-	40.37	192.72
JNICEF	497.74	57.26	4,380.87	34.97	268.95
JNIDO	-	-	-	2.53	-
JNOG	-	_	-	-	-
JNON	-	-	-	-	-
JNOPS	-	-	1,453.28	31,246.99	40.50
JNOV	428.17	-	-	-	-
JNPD	435.65	-	582.00	-	-
JNRWA	-	-	-	-	-
JNU	-	-	-	-	-
JNV	-	-	-	-	-
JNWTO	-	-	-	-	-
JPU	-	-	-	-	-
WFP	151.96	-	8,388.02	8,164.60	-
NHO	185.51	-	98.37	-	23.95
WIPO	-	-	-	-	
WMO	-	-	-	-	-
Total	2,492.37	261.44	21,265.48	43,666.23	895.8
%	0.03%	0.00%	0.24%	0.50%	0.019

Procurement of				Ivan (Islamia Banublia	
goods (Thousand	Iceland	India	Indonesia	Iran (Islamic Republic	Iraq
USD)				of)	
ECLAC	-	-	-	-	-
ESCAP	-	-	-	-	-
ESCWA	-	3.92	-	-	-
FAO	-	1,118.92	466.91	171.86	99.60
IAEA	-	1,428.88	-	-	-
IFAD	-	5.00	34.27	-	-
ILO		44.45	54.72	-	-
IMO	-	-	-	-	-
IOM	-	-	-	-	-
ITC	-	2.93	-	-	-
ITU	-	-	2.63	-	-
OPCW	-	170.17	-	-	-
PAHO	-	104,443.54	771.26	-	-
UN-ICTY/MICT	-	-	-	-	-
UN WOMEN	-	33.91	-	-	209.70
UNAIDS	-	29.39	9.24	-	-
UNAKRT	-	1.64	-	-	-
UNDP	-	55,330.78	1,843.32	319.28	4,252.69
UNECA	-		-		-
UNESCO	-	124.92	96.19	43.90	576.44
UNFCCC			-		
UNFPA	-	7,306.35	44.28	16.18	840.96
UNHCR	-	37,096.73	22.25	1,324.43	42,273.75
UNICEF	-	607,558.47	23,195.84	104.06	27,631.04
UNIDO	-	298.71	18.73	-	116.86
UNOG	-		-	-	-
UNON	-	150.41	-	-	- 440 70
UNOPS	-	7,325.52	21.63	-	1,116.78
UNOV	-	5.94	3.13	328.52	29.50
UNPD	-	1,540.99	-	-	2,947.41
UNRWA	-	4,499.49	-	-	-
UNU	-	-	-	-	-
UNV	-	-	-	-	-
UNWTO	-	-	-	-	-
UPU WFP	-	_		4.040.55	7 044 70
WHO	-	64,846.94 9,218.11	49,508.20	1,916.55	7,811.72 3,070.34
WHO	-	9,∠18.11	730.15	55.37	3,070.34
	-	-	-	-	•
WMO	-	-	-	-	-
Total	0.00	902,586.11	76,822.75	4,280.14	90,976.79
%	0.00%	10.36%	0.88%	0.05%	1.04%

Procurement of					
goods (Thousand	Ireland	Israel	Italy	Jamaica	Japan
USD)					
ECLAC	-	-	-	-	-
ESCAP	-	-	15.64	-	-
ESCWA	37.40	-	-	-	-
FAO	34.30	500.31	6,931.95	116.10	210.39
IAEA	64.17	192.02	288.36	-	214.52
IFAD	-	-	2,168.69	-	37.35
ILO	14.46	1.24	38.65	-	63.22
IMO	96.25	-	-	-	-
IOM	-	-	-	-	-
ITC	214.45	-	3.20	-	-
ITU	354.64	-	3.40	-	-
OPCW	-	-	-	-	-
PAHO	339.55	-	206.08	75.42	-
UN-ICTY/MICT	-	136.37	-	-	-
UN WOMEN	0.30	16.47	10.60	-	4.89
UNAIDS	-	28.13	-	0.49	26.30
UNAKRT	-	-	-	-	-
UNDP	13,432.63	1,989.96	5,641.31	36.20	9,728.22
UNECA	162.63	23.48	-	-	-
UNESCO	19.26	9.24	621.51	33.58	65.18
UNFCCC	308.37	-	-	-	-
UNFPA	439.06	15.22	1,744.05	1.48	-
UNHCR	-	15.81	718.08	-	23,412.42
UNICEF	10,280.10	1,181.87	8,929.57	6.85	13,132.05
UNIDO	1.04	-	1,989.25	-	255.46
UNOG	492.08	51.39	218.95	-	68.83
UNON	-	-	-	-	-
UNOPS	287.53	4,307.36	2,320.75	484.19	25,134.46
UNOV	-	132.32	30.93	-	108.28
UNPD	637.96	8,375.93	41,318.05	-	11,231.17
UNRWA	44.24	8,961.41	809.03	-	-
UNU	-	-	19.35	-	184.61
UNV	-	-	-	-	-
UNWTO	-	-	-	-	1.39
UPU	-	-	-	-	-
WFP	405.70	130.76	78,452.41	-	17,870.65
WHO	88.73	94.48	450.33	-	7,509.60
WIPO	-	-	23.52	-	4.89
WMO	69.27	-	315.75	-	467.52
Total	27,824.12	26,163.78	153,269.40	754.32	109,731.39
%	0.32%	0.30%	1.76%	0.01%	1.26%

Procurement of					
goods (Thousand	Jordan	Kazakhstan	Kenya	Kiribati	Kuwait
USD)					
ECLAC	-	-	-	-	-
ESCAP	-		-	-	-
ESCWA	9.70	-	-	-	-
FAO	3,006.27	-	4,460.43	4.04	-
IAEA	-	17.77	9.24	-	-
IFAD	-	-	9.46	-	-
ILO	41.98	-	11.90	-	1.66
IMO	-	-	-	-	-
IOM	-	-	-	-	-
ITC	-	-	69.19	-	-
ITU	-	-	-	-	-
OPCW	-	-	-	-	-
PAHO	-	-	-	-	-
UN-ICTY/MICT	-	-	316.57	-	-
UN WOMEN	111.34	15.94	59.29	1.19	0.12
UNAIDS	-	4.79	34.33	-	-
UNAKRT	-	-	-	-	-
UNDP	1,082.36	550.88	2,216.01	8.17	39.44
UNECA	-		339.31	-	-
UNESCO	582.87	24.00	101.10	-	3.02
UNFCCC	-	-	-	-	-
UNFPA	182.53	0.30	280.36	-	-
UNHCR	11,970.50	24.34	21,864.91	-	632.78
UNICEF	19,235.01	1,296.83	32,270.74	1.60	-
UNIDO	207.06	-	241.34	-	32.14
UNOG	14.52	-		-	-
UNON		-	1,982.41	-	
UNOPS	10,483.80	-	1,527.26	-	286.43
UNOV	144.82	-	1,830.90	-	-
UNPD	40.45	-	52,837.97	-	18,552.52
UNRWA	13,799.32	-	-	-	-
UNU	-	-	-	-	-
UNV	-	-	-	-	-
UNWTO	- -	-	- -	-	-
UPU WFP		_		-	-
WHO	38,851.99 3,962.51	11,647.38	18,342.77 509.06	16.20	-
WHO	3,902.51	8.18			-
	-	-	- 2.05	-	-
WMO	-	-	2.05	-	-
Total	103,727.04	13,590.42	139,316.60	31.20	19,548.11
%	1.19%	0.16%	1.60%	0.00%	0.22%

Procurement of goods (Thousand USD)	Kyrgyzstan	Lao People's Democratic Republic	Latvia	Lebanon	Lesotho
ECLAC	-	-	-	-	-
ESCAP	-	-	-	-	-
ESCWA	-	-	-	300.15	-
FAO	537.12	108.35	-	1,847.53	2,245.89
IAEA	-	-	268.73	0.74	-
IFAD	-	-	-	-	-
ILO	1.70	-	-	44.27	-
IMO	-	-	-	0.13	-
IOM	-	-	-	-	-
ITC	-	-	-	-	-
ITU	30.89	-	-	-	-
OPCW	-	-	-	-	-
PAHO	-	-	-	-	-
UN-ICTY/MICT	-	-	-	-	-
UN WOMEN	4.69	9.26	-	35.28	-
UNAIDS	8.54	-	-	-	28.16
UNAKRT	-	-	-	-	-
UNDP	1,697.18	734.88	2,540.17	12,295.50	173.21
UNECA	· -	-	· -	-	-
UNESCO	-	-	-	438.62	-
UNFCCC	-	-	-	-	-
UNFPA	3.15	19.58	260.10	178.37	29.91
UNHCR	8.83	-	-	28,013.47	-
UNICEF	109.24	1,015.40	-	17,832.81	126.96
UNIDO	2.41	6.39	-	132.52	-
UNOG		-	-	49.69	-
UNON		-	-	-	-
UNOPS	0.17	30.50	-	4,779.37	2.23
UNOV	30.30	130.06	-	506.10	= =====
UNPD		-	-	12,623.39	-
UNRWA	_	_	_	13,385.83	-
UNU	-	_	-	-	-
UNV	_	_	_	_	-
UNWTO		_	_	-	-
UPU		-	-	_	-
WFP	16,523.78	691.44	-	2,250.97	853.47
WHO	6.19	310.07	3.56	609.91	28.36
WIPO	0.13	-	-	-	-
WMO	-	-	-	3.13	-
Total	18,964.19	3,055.94	3,072.55	95,327.80	3,488.19

Total	18,964.19	3,055.94	3,072.55	95,327.80	3,488.19
%	0.22%	0.04%	0.04%	1.09%	0.04%

goods (Thousand USD)	Liberia	1.96			
USD)		Libya	Liechtenstein	Lithuania	Luxembourg
ECLAC	-	-	-	-	-
ESCAP	-	-	-	-	-
ESCWA	-	-	-	-	-
FAO	308.58	-	-		0.81
IAEA	-	-	-	-	138.89
IFAD	-	-	-	-	-
ILO	21.42	-	-	-	0.24
IMO	-	-	-	-	-
IOM	-	-	-	-	-
ITC	-	-	-	-	-
ITU	-	-	-	17.37	-
OPCW	-	-	-	-	-
PAHO	-	-	-	-	403.22
UN-ICTY/MICT	-	-	-	-	-
UN WOMEN	175.77	-	-	-	-
UNAIDS	16.16	-	-	-	6.33
UNAKRT	-	-	-	-	-
UNDP	1,723.76	13.96	-	2.28	-
UNECA	-	-	-	-	-
UNESCO	112.81	11.57	-	-	5.42
UNFCCC	-	-	-	-	-
UNFPA	55.27	29.05	-	-	-
UNHCR	1,523.94	314.62	-	-	-
UNICEF	1,988.80	56.02	-	-	12,524.61
UNIDO	33.29	-	-	-	-
UNOG	-	-	-	-	-
UNON	-	-	-	-	-
UNOPS	85.75	30.50	-	-	-
UNOV	45.36	-	-	-	-
UNPD -	279.94	-	-	-	-
UNRWA	-	-	-	-	-
UNU	-	-	-	-	-
UNV	-	-	-	-	-
UNWTO	-	-	-	-	-
UPU	-	-	-	-	-
WFP	1,955.24	-	-	5.27	•
WHO	571.76	-	-	-	1,760.39
WIPO	-	-	-	-	-
WMO	-	-	-	-	-
Total	8,337.97	455.72	0.00	24.92	14,839.90
%	0.10%	0.01%	0.00%	0.00%	0.17%

Procurement of					
goods (Thousand	Madagascar	Malawi	Malaysia	Maldives	Mali
USD)					
ECLAC	-	-	-	-	-
ESCAP	-	-	-	-	-
ESCWA	-	-	-	-	-
FAO	1,270.32	1,722.24	-	3.36	4,170.72
IAEA	-	-	1.30	-	-
IFAD	5.00	-	-	-	4.00
ILO	46.20	20.18	15.22	-	-
IMO	-	-	-	-	-
IOM	-	-	-	-	-
ITC	-	-	-	-	-
ITU	-	-	-	-	-
OPCW	-	-	-	-	-
PAHO	-	-	-	-	-
UN-ICTY/MICT	-	-	-	-	-
UN WOMEN	-	23.37	-	-	352.91
UNAIDS	5.36	34.23	-	-	4.59
UNAKRT	-	-	-	-	-
UNDP	1,229.42	332.13	589.67	69.40	2,020.30
UNECA	-	-	-	-	-
UNESCO	192.99	90.01	12.64	-	94.74
UNFCCC	-	-	-	-	-
UNFPA	502.59	284.40	1,030.80	-	69.45
UNHCR	-	350.89	399.51	-	318.70
UNICEF	11,738.57	6,102.37	3,241.83	64.68	928.82
UNIDO	18.50	-	172.38	-	57.29
UNOG	-	-	-	-	-
UNON	-	-	-	-	-
UNOPS	-	1.07	0.23	15.10	1,788.35
UNOV	-	-	-	-	4.47
UNPD	-	-	-	-	6,210.05
UNRWA	-	-	-	-	-
UNU	-	-	15.02	-	-
UNV	-	-	-	-	-
UNWTO	-	-	-	-	-
UPU	-	-	-	-	-
WFP	5,186.34	29,755.31	240.59	-	5,058.65
WHO	340.36	117.77	384.97	54.25	111.99
WIPO	-	-	-	-	-
WMO	-	-	-	-	-
Total	20,535.65	38,833.98	6,104.16	206.79	21,195.03
%	0.24%	0.45%	0.07%	0.00%	0.24%
, ,	V.2-7/0	J1370	0.07 /0	0.0070	V.27/0

Procurement of					
goods (Thousand USD)	Malta	Marshall Islands	Mauritania	Mauritius	Mexico
ECLAC	-	-	-	-	27.50
ESCAP	-	-	-	-	-
ESCWA	-	-	-	-	-
FAO	-	17.80	582.54	296.17	347.31
IAEA	-	-	-	-	3.20
IFAD		-	-	-	0.63
ILO	-	-	9.14	-	8.48
IMO		-	-	-	-
IOM	-	-	-	-	-
ITC	-	-	-	-	-
ITU	-	-	-	-	-
OPCW	-	-	-	-	-
PAHO	-	-	-	-	991.55
UN-ICTY/MICT		-	-	-	-
UN WOMEN	-	-	-	-	72.91
UNAIDS	-	-	2.24	_	-
UNAKRT	-	-	-	-	-
UNDP	374.90	2.08	705.98	52.60	758.28
UNECA	-	-	-	-	-
UNESCO		-	3.39	-	24.51
UNFCCC	-	-	-	-	-
UNFPA	-	3.06	100.75	-	106.62
UNHCR	5.15	-	831.77	-	609.91
UNICEF	-	-	649.05	622.52	116.62
UNIDO	-	-	-	6.06	18.66
UNOG	-	-	<u>-</u> -	-	-
UNON	-	-	-	-	-
UNOPS	-	-	-	-	804.20
UNOV	-	-	9.98	-	201.33
UNPD	-	-	-	-	-
UNRWA	-	-	-	-	-
UNU	-	-	<u>-</u> -	-	-
UNV	-	-	-	-	-
UNWTO	-	-	-	-	-
UPU	-	-	-	-	-
WFP	-	-	306.55	296.39	39,914.87
WHO	50.66	-	264.76	90.66	-
WIPO	-	-		-	-
WMO	-	-	-	-	-
Total	430.70	22.94	3,466.15	1,364.40	44,006.59
%	0.00%	0.00%	0.04%	0.02%	0.51%



Procurement of goods (Thousand USD)	Micronesia (Federated States of)	Monaco	Mongolia	Montenegro	Morocco
ECLAC	-	-	-	-	-
ESCAP	-	-	-	-	-
ESCWA	-	-	-	-	-
FAO	39.85	-	838.60	-	623.51
IAEA	-	27.34	-	-	16.99
IFAD	-	-	-	-	8.60
ILO	-	-	-	-	16.58
IMO	-	-	-	-	-
IOM	-	-	-	-	-
ITC	-	-	-	-	-
ITU	-	-	-	15.92	-
OPCW	-	-	-	-	-
PAHO	-	-	-	-	-
UN-ICTY/MICT	-	-	-	-	
UN WOMEN	-	-	-	-	92.64
UNAIDS	-	-	-	-	12.10
UNAKRT	-	-	-	-	-
UNDP	-	-	56.73	425.15	301.53
UNECA	-	-	-	-	-
UNESCO	-	-	-	-	57.18
UNFCCC	-	-	-	-	-
UNFPA	-	-	992.61	-	7.79
UNHCR	-	-	-	98.08	35.65
UNICEF	-	-	259.04	71.79	63.98
UNIDO	-	-	2.14	-	140.07
UNOG	-	-	-	-	-
UNON UNOPS	-	-	-	-	-
UNOV	-	-	-	-	26.39
UNPD	-	-	-	-	2,642.92
UNRWA	-	-	-	- -	,
UNU	-	-			-
UNV	-	-	-	-	-
UNWTO		-		-	-
UPU	-	-	-	-	-
WFP		8.28	-	-	11,410.83
WHO	-	-	324.72	0.47	157.32
WIPO	1	<u> </u>	524.72	-	107.02
WMO	-	-	-	-	-
•					
Total	39.85	35.62	2,473.83	611.41	15,614.07
%	0.00%	0.00%	0.03%	0.01%	0.18%

Procurement of					
goods (Thousand USD)	Mozambique	Myanmar	Namibia	Nauru	Nepal
ECLAC	-	-	-	-	-
ESCAP	-	-	-	-	-
ESCWA	-	-	-	-	-
FAO	1,564.27	2,906.61	152.11	0.84	2,251.69
IAEA	· -	· -	-	-	-
IFAD	18.58	-	-	-	-
ILO	86.53	18.12	-	-	108.72
IMO	-	-	-	-	-
IOM	-	-	-	-	-
ITC	-	-	-	-	-
ITU	-	-	-	-	-
OPCW	-	_	-	_	-
PAHO	-	-	-	-	-
UN-ICTY/MICT	-	-	-	-	-
UN WOMEN	76.46	9.16	<u>-</u>	-	80.48
UNAIDS	2.67	17.01	15.75	-	3.04
UNAKRT		-	-	_	-
UNDP	327.10	426.80	19.60	-	903.94
UNECA	-	-	-	-	-
UNESCO	25.52	14.14	121.66	-	67.84
UNFCCC		-	-	-	-
UNFPA	262.68	212.59	11.82	-	67.33
UNHCR	89.23	505.59	250.73	_	237.80
UNICEF	1,645.19	2,000.96	59.29	-	2,266.91
UNIDO	29.67	11.63	4.92	-	14.74
UNOG		-	-	-	-
UNON	-	63.72	-	-	-
UNOPS	1.80	6,908.47	-	-	1,197.92
UNOV	-	414.02	31.17	-	1.27
UNPD	_		-	_	-
UNRWA	_	_	_	_	-
UNU	13.49	-	_	-	-
UNV	-	_	_	-	-
UNWTO	-	-	-		-
UPU	-	-	<u>-</u>	-	
WFP	13,994.68	10,006.32	52.63		1,572.37
WHO	413.79	499.40	137.61		512.32
WIPO	-	-	-	_	-
WMO	-	-	-	-	-
Total	18,551.67	24,014.56	857.29	0.84	9,286.38
%	0.21%	0.28%	0.01%	0.00%	0.11%



Procurement of					
goods (Thousand USD)	Netherlands	New Zealand	Nicaragua	Niger	Nigeria
ECLAC	-	-	-	-	-
ESCAP	-	_	-	-	-
ESCWA	35.03	-	-	-	-
FAO	3.456.24	78.45	76.72	884.22	2,753.36
IAEA	454.07	-		-	_,
IFAD	2.15	-	-	-	-
ILO	38.77	-	2.35	-	8.35
IMO	-	-		-	-
IOM	-	-	-	-	-
ITC	-	-	-	-	_
ITU	18.17	-	-	-	-
OPCW	3.513.43	-	-	_	_
PAHO	79,870.09	-	206.45	-	-
UN-ICTY/MICT	518.70	-		-	_
UN WOMEN	-	0.13	_	59.34	195.87
UNAIDS	_	-	-	21.74	17.59
UNAKRT	-	_	-	-	-
UNDP	21,149.53	414.98	32.17	743.86	4,719.70
UNECA	27.55	-	-	4.00	4,7 10.70
UNESCO	336.35	4.95	0.47	18.04	191.83
UNFCCC	-	-	-	-	-
UNFPA	35.709.93	8.95	29.90	74.83	102.50
UNHCR	12,797.64	-	-	1,843.10	5,128.09
UNICEF	66,967.43	7.80	91.40	9,531.07	7,970.67
UNIDO	808.20	-	10.14	-	53.33
UNOG	83.02	_	-	_	36.04
UNON	81.96	_	_	_	-
UNOPS	37.641.68	1.228.27	14.85	7.01	139.46
UNOV	-	1,220.27	-	13.20	602.12
UNPD	12,137.81	569.29	_	-	11.55
UNRWA	13,450.54	-	<u>-</u>	_	39.34
UNU	195.38	_	_	_	-
UNV	-	-	_	-	_
UNWTO		_		-	-
UPU	1.30			<u>-</u>	-
WFP	18,588.38	87.37	1.768.65	16,123.63	35,841.78
WHO	30,246.90	22.29	1,700.03	23.11	7,393.02
WIPO	76.54	-	- -	23.11	7,000.02
WMO	14.75	-	-	-	-
Total	338,221.54	2,422.48	2,233.10	29,347.16	65,204.61

Total	338,221.54	2,422.48	2,233.10	29,347.16	65,204.61
%	3.88%	0.03%	0.03%	0.34%	0.75%

Procurement of					
goods (Thousand	Norway	Oman	Pakistan	Palau	Panama
USD)					
ECLAC	_	_	_	-	_
ESCAP	-	-	-	-	_
ESCWA	-	-	-	-	-
FAO	0.63	2.16	4,689.88	-	44.16
IAEA	12.31	-	72.69	-	-
IFAD	-	-	-	-	-
ILO	-	-	16.13	-	4.89
IMO	-	-	-	-	-
IOM	-	-	-	-	-
ITC	-	-	-	-	-
ITU	6.19	-	-	-	-
OPCW	-	-	-	-	-
PAHO	132.87	-	-	-	4,758.28
UN-ICTY/MICT	-	-	-	-	-
UN WOMEN	-	-	33.46	-	19.77
UNAIDS	-	-	4.70	-	2.64
UNAKRT	-	-	-	-	-
UNDP	1,060.36	-	3,812.02	-	4,320.30
UNECA	-	-	-	-	-
UNESCO	-	-	19.24	-	19.97
UNFCCC	-	-	-	-	-
UNFPA	59.11	10.59	327.64	-	45.52
UNHCR	25,106.15	-	30,228.38	-	42.12
UNICEF	1,229.32	22.21	8,192.75	-	212.78
UNIDO	9.20	-	14.42	-	-
UNOG	151.89	-	-	-	-
UNON		-	-	-	
UNOPS	15.43	124.93	108.36	-	71.20
UNOV	-	-	285.57	-	2,117.62
UNPD	-	-	597.12	-	109,491.64
UNRWA	-	570.02	2,153.54	-	-
UNU	-	-	-	-	-
UNV	-	-	-	-	-
UNWTO	- -	-	-	-	-
UPU WFP	- 506.15		-	-	-
WHO	348.67	3,199.90	36,516.57	-	229.90
WHO	348.67	942.35	1,567.39	-	-
		-	-	-	-
WMO	-	-	-	-	-
Total	28,638.30	4,872.15	88,639.87	0.00	121,380.80
%	0.33%	0.06%	1.02%	0.00%	1.39%
		, •		, ,	

Procurement of					
goods (Thousand	Papua New Guinea	Paraguay	Peru	Philippines	Poland
USD)					
ECLAC	-	-	0.89	-	-
ESCAP	-	-	-	-	-
ESCWA	-	-	-	-	-
FAO	210.06	127.19	62.67	1,792.65	-
IAEA	-	-	-	,	169.38
IFAD	-	-	4.80	-	-
ILO	-	7.10	85.48	64.39	-
IMO	-	-	-	-	-
IOM	-	-	-	-	-
ITC	-	-	-	-	-
ITU	-	-	-	-	7.61
OPCW	-	-	-	-	-
PAHO	-	211.76	568.27	-	-
UN-ICTY/MICT	-	-	-	-	-
UN WOMEN	88.00	13.21	5.44	3.93	-
UNAIDS	-	-	-	1.66	-
UNAKRT	-	-	-	-	-
UNDP	251.45	469.85	12.807.78	7.020.97	-
UNECA	-	-	, · · · -	, · · · -	-
UNESCO	-	-	56.26	-	-
UNFCCC	-	-	-	-	-
UNFPA	12.20	1.89	5.05	116.68	-
UNHCR	-	-	-	22.61	22.20
UNICEF	106.39	154.66	59.46	826.69	235.53
UNIDO	-	-	69.78	11.90	151.58
UNOG	-	-	-	-	-
UNON	-	-	-	-	-
UNOPS	0.52	36.92	3,840.69	13.15	-
UNOV	-	-	112.11	22.75	-
UNPD	-	-	-	-	-
UNRWA	-	-	-	-	-
UNU	-	-	-	-	-
UNV	-	-	-	-	-
UNWTO	-	-	-	-	-
UPU	-	-	-	-	-
WFP	-	148.02	311.61	1,032.56	-
WHO	193.73	-	-	2,466.51	11.33
WIPO	-	-	-	-	-
WMO	-	-	31.40	-	-
Total	862.35	1,170.59	18,021.68	13,396.44	597.64
%	0.01%	0.01%	0.21%	0.15%	0.01%

Procurement of					
goods (Thousand	Portugal	Qatar	Republic of Korea	Republic of Moldova	Romania
USD)					
ECLAC	-	-	-	-	-
ESCAP	-	-	-	-	-
ESCWA	-	-	-	-	-
FAO	41.99	-	-	15.55	-
IAEA	-	-	113.95	-	0.99
IFAD	-	-	-	-	-
ILO	0.04	-	-	2.72	-
IMO	-	-	-	-	-
IOM	-	-	-	-	-
ITC	-	-	-	-	-
ITU	-	-	-	-	-
OPCW	-	-	-	-	-
PAHO	-	349.08	91,479.29	-	-
UN-ICTY/MICT	-	-	-	-	-
UN WOMEN	-	-	-	18.07	-
UNAIDS	-	-	-	-	-
UNAKRT	-	-	-	-	-
UNDP	228.64	8.54	4,324.07	1,676.73	46.33
UNECA	-	-	-	-	-
UNESCO	-	15.10	0.32	-	-
UNFCCC	-	-	-	-	-
UNFPA	176.64	-	2,082.34	7.33	-
UNHCR	-	-	6,789.35	19.60	24.93
UNICEF	92.01	90.24	81,203.78	4.10	1,524.16
UNIDO	34.65	-	-	-	-
UNOG	-	-	-	-	-
UNON	-	-	-	-	-
UNOPS	22.96	-	1,208.07	-	-
UNOV	-	-	-	1.35	-
UNPD	-	-	120.91	-	-
UNRWA	127.05	-	108.96	-	-
UNU	-	-	-	-	-
UNV	-	-	-	-	-
UNWTO	-	-	-	-	-
UPU	-	-	-	-	-
WFP	3,098.25	-	1.83	-	31,417.10
WHO	12.29	-	509.84	18.71	0.09
WIPO	-	-	-	-	-
WMO	-	-	-	-	-
Total	3,834.51	462.96	187,942.71	1,764.17	33,013.60
%	0.04%	0.01%	2.16%	0.02%	0.38%



Procurement of goods (Thousand	Russian Federation	Rwanda	Saint Kitts and Nevis	Saint Lucia	Saint Vincent and the Grenadines
USD)					Oronaamoo
ECLAC	-	-	-	-	-
ESCAP	-	-	-	-	-
ESCWA	-	-	-	-	-
FAO	142.15	935.56	17.10	235.35	8.37
IAEA	195.55	-	-	-	-
IFAD	-	5.00	-	-	-
ILO	47.60	0.48	-	-	-
IMO	-	-	-	-	-
IOM	-	-	-	-	-
ITC	-	-	-	-	-
ITU	22.13	-	-	-	13.42
OPCW	-	-	-	-	-
PAHO	-	-	-	0.82	-
UN-ICTY/MICT	-	90.68	-	-	-
UN WOMEN	-	28.54	-	-	-
UNAIDS	2.28	4.11	-	-	-
UNAKRT	-	-		-	-
UNDP	595.93	151.17	134.52	-	6.99
UNECA	-	74.72	-	-	-
UNESCO	5.21	19.01	-	-	-
UNFCCC	-	-	-	-	-
UNFPA	-	297.34	-	-	-
UNHCR	100.75	2,150.73	-	-	-
UNICEF	16,872.05	682.27	-	-	-
UNIDO	195.81	22.27	-	-	-
UNOG	-	-	-	-	-
UNON	-	-	-	-	-
UNOPS UNOV	-	1.71	3.62	8.29	34.38
UNPD	-	- 517.09	-	-	-
UNRWA	-		-	-	-
UNU	-	-	-	-	-
UNV	-	-	-	-	-
UNV UNWTO	-	-	-	-	-
UPU	-	-	-	-	
WFP	60,347.81	- 11,531.15	-	-	-
WHO	341.44	78.15	-	-	-
WIPO	341.44	78.15	<u>-</u>	-	- -
WMO					
VVIVIU	-	-	-	-	-
Total	78,868.70	16,589.99	155.24	244.46	63.15
%	0.91%	0.19%	0.00%	0.00%	0.00%

Procurement of					
goods (Thousand	Samoa	San Marino	Sao Tome and	Saudi Arabia	Senegal
USD)			Principe		
ECLAC	-	-	-	-	-
ESCAP	-	-	-	-	
ESCWA	-	-	-	-	-
FAO	160.76	-	-	155.64	607.66
IAEA	-	-	-	-	-
IFAD	-	-	-	-	=
ILO	-	-	-	-	70.32
IMO	-	-	-	-	-
IOM	-	-	-	-	-
ITC	-	-	-	-	-
ITU	-	-	-	-	-
OPCW	-	-	-	-	-
PAHO	-	-	-	-	-
UN-ICTY/MICT	-	-	-	-	-
UN WOMEN	3.07	-	-	-	219.82
UNAIDS	-	-	-	-	24.01
UNAKRT	-	-	-	-	-
UNDP	197.95	-	264.45	116.56	12,928.53
UNECA	-	-	-	-	-
UNESCO	22.24	-	-	-	59.44
UNFCCC	-	-	-	-	-
UNFPA	-	-	-	-	119.53
UNHCR	-	-	-	3.80	87.28
UNICEF	3.22	-	2.60	1.43	5,179.04
UNIDO	-	-	0.36	-	158.84
UNOG	-	-	-	-	-
UNON		-		3.73	-
UNOPS	7.91	-	-	-	33.26
UNOV	-	-	-	-	82.69
UNPD	-	-	-	-	123.56
UNRWA	-	-	-	-	-
UNU	-	-	-	-	-
UNV	-	-	-	-	-
UNWTO	-	-	-	-	-
UPU	-	-	-	-	-
WFP	-	-	21.23	40.04	517.30
WHO WIPO	-	-	10.20	16.31	133.38
	-	-	-	-	-
WMO	-	-	-	-	-
Total	395.15	0.00	298.85	290.01	20,344.68
%	0.00%	0.00%	0.00%	0.00%	0.23%



goods (Thousand	Serbia				
	Octora	Seychelles	Sierra Leone	Singapore	Slovakia
USD)					
ECLAC	_	-	-	-	-
ESCAP	-	-	-	-	-
ESCWA	-	-	-	-	-
FAO	1.562.17	8.58	495.45	100.33	_
IAEA	4.48	-	-	239.87	110.67
IFAD	-	-	-	-	-
ILO	3.12	-	-	4.01	-
IMO	-	-	-	-	-
IOM	-	-	-	-	-
ITC	-	-	-	-	-
ITU	-	-	-	-	-
OPCW	-	-	-	-	-
PAHO	-	-	-	-	-
UN-ICTY/MICT	11.55	-	-	-	-
UN WOMEN	25.84	-	97.01	-	-
UNAIDS		-	24.01	-	-
UNAKRT	-	-	-	4.50	-
UNDP	850.64	-	851.54	248.84	469.22
UNECA	-	-	-	-	-
UNESCO	-	-	-	-	-
UNFCCC	-	-	-	-	-
UNFPA	7.10	-	375.32	-	-
UNHCR	859.20	-	95.29	19.88	1.80
UNICEF	963.01	1,538.81	1,763.28	7,496.75	687.68
UNIDO	65.22	-	-	252.53	-
UNOG	-	-	-	-	-
UNON	-	-	51.31	-	-
UNOPS	1,085.25	109.77	316.46	116.50	-
UNOV	0.80	-	56.79	-	-
UNPD	20.09	-	-	54.77	-
UNRWA	-	-	-	74.43	-
UNU	-	-	-	-	-
UNV	-	-	-	-	-
UNWTO	-	-	-	-	-
UPU	-	-		-	-
WFP	-	-	1,124.00	7.47	169.19
WHO	1.23	34.82	512.41	4,793.19	-
WIPO	-	-	-	-	5.90
WMO	-	-	-	-	114.50
Total	5,459.70	1,691.98	5,762.86	13,413.08	1,558.95
%	0.06%	0.02%	0.07%	0.15%	0.02%

Procurement of					
goods (Thousand	Slovenia	Solomon Islands	Somalia	South Africa	South Sudan
USD)					
ECLAC	<u> </u>	_	_	_	_
ESCAP	_	-	-		-
ESCWA	_	-		_	_
FAO	4.10	_	1,227,12	2,325.15	466.92
IAEA	35.61	-	- 1,227.12	187.41	-
IFAD	-	-	_	10.14	-
ILO	-	-	-	38.41	-
IMO	-	-	-	-	-
IOM	-	-	-	-	-
ITC	-	-	-	89.83	-
ITU	-	-	-	31.57	-
OPCW	-	-	-	-	-
PAHO	-	-	-	6.74	-
UN-ICTY/MICT	-	-	-	1.05	-
UN WOMEN	-	6.61	1.65	86.91	290.32
UNAIDS	-	-	-	67.90	1.54
UNAKRT	-	-	-	-	-
UNDP	-	2,422.97	1,947.22	1,866.77	1,016.82
UNECA	-	-	-	56.38	-
UNESCO	-	-	-	43.22	202.64
UNFCCC	-	-	-	-	0.13
UNFPA	4.80	-	20.38	330.17	161.74
UNHCR	8.10	-	204.79	376.38	1,937.83
UNICEF	-	40.64	261.29	22,771.96	8,558.68
UNIDO	-	-	33.66	355.66	17.05
UNOG	-	-	-	-	
UNON	-	-	-	38.34	11.94
UNOPS	-	3.98	1,035.57	11,525.33	3,286.47
UNOV	-	-	- 0.040.07	14.68	- 0.000.04
UNPD	-	-	3,018.27	882.86	2,336.34
UNRWA UNU	-	-	-	-	-
UNV	-	-	-	-	-
UNWTO		-	- -	- -	-
UPU	-	-	-	-	-
WFP	<u> </u>	<u> </u>	1,279.20	715.60	36,141.07
WHO	0.90	60.51	46.96	417.59	167.86
WIPO	0.90	-	40.90	417.59	107.00
WMO	-	-	-	38.79	- -
VVIVIO	-	-	-	30.79	-
Total	53.50	2,534.72	9,076.11	42,278.83	54,597.36
%	0.00%	0.03%	0.10%	0.49%	0.63%
70	0.0070	0.0070	0.1070	0.4370	0.0070

Procurement of	0.000	Out Lawler	Our design	0	0
goods (Thousand USD)	Spain	Sri Lanka	Sudan	Suriname	Swaziland
ECLAC	-	-	-	-	-
ESCAP	-	-	-	-	
ESCWA	-	-	-	-	-
FAO	564.78	1,280.07	3,531.26	-	782.68
AEA	29.91	-	-	-	-
FAD	-	-	-	-	-
LO	7.95	14.22	-	-	-
MO	-	-	-	-	-
OM	-	-	-	-	-
TC	-	-	-	-	-
ITU	354.53	-	-	-	-
OPCW	46.10	-	-	-	-
PAHO	2,465.32	-	-	180.78	-
UN-ICTY/MICT	-	-	-	-	-
UN WOMEN	-	8.71	10.47	-	-
UNAIDS	2.11	-	3.10	-	14.97
UNAKRT	-	-	9.64	-	-
JNDP	2,105.20	1,122.71	2,114.48	78.18	4,009.89
UNECA	, · · -	, <u>-</u>	, -	-	-
UNESCO	59.60	-	41.71	-	-
UNFCCC	-	-	-	-	-
UNFPA	272.25	4.99	1,250.24	10.75	18.98
UNHCR	1,503.88	74.86	6,579.36	-	-
UNICEF	4,173.92	1,111.58	7,788.83	5.70	49.07
UNIDO	92.50	32.62	35.29	-	10.53
JNOG	-	-	6.49	-	-
JNON	32.40	-	-	-	-
JNOPS	2,021.08	1,362.26	1,035.94	0.84	-
JNOV	· -	-	-	-	17.33
JNPD	5,174.96	-	74,108.42	-	-
JNRWA	21.33	-	· -	-	-
JNU	-	-	-	-	-
JNV	-	-	-	-	-
JNWTO	246.29	-	-	-	-
JPU	33.53	-	-	-	-
WFP	210.53	203.33	19,030.76	-	83.92
WHO	55.99	716.99	1,873.60		26.22
WIPO	-	-	-,5.5.5.5	-	
WMO	-	-	-	-	-
Total	40 474 40	E 022.26	447 440 50	276 25	E 042 C

Total	19,474.19	5,932.36	117,419.59	276.25	5,013.61
%	0.22%	0.07%	1.35%	0.00%	0.06%

Procurement of					
goods (Thousand	Sweden	Switzerland	Syrian Arab Republic	Tajikistan	Thailand
USD)					
ECLAC	-	-	-	-	407.07
ESCAP	-	-	-	-	407.97
ESCWA	- 41.00	17.66	4.007.00	- 074.44	- 040.50
FAO	41.00 146.91	173.36 219.04	4,667.28	374.14	949.58
IAEA IFAD			-	-	1.85
ILO	-	- 044.00	-		-
IMO	6.34 0.69	814.63	-	11.89	99.54
		-	-	-	-
IOM ITC	-	295.23	-	10.72	-
	-		-	10.72	-
ITU OPCW	-	2,673.91	-	-	54.16
	-	111.58	-	-	-
PAHO UN-ICTY/MICT	32.60	4,380.41	-	-	-
	-	-	-	- 0.00	61.89
UN WOMEN UNAIDS	-	- 69.81	-	0.60 1.36	1.14
	-	09.81	-	1.30	
UNAKRT UNDP	239.74	2.896.02	2 427 40	1.868.51	-
			2,427.18	,	500.04
UNECA UNESCO	-	145.88 66.79	235.55	-	- 270.71
UNECCC	-	6.32	233.33	-	2/0./1
UNFPA	7.04	32.05	3.201.25	64.46	2.058.22
UNHCR	6.744.99	5,853.91	3,660.73	- 04.40	384.60
UNICEF	5.836.54	37,845.63	41,205.57	297.29	1.107.14
UNIDO	5,030.54	167.05	41,205.57	297.29	1,107.14
UNOG	19.29	6.267.61		-	10.01
	19.29	0,207.01	-	-	-
UNON UNOPS	2.99	2.639.68	131.22	-	3,375.95
UNOV	2.99	101.62	131.22	20.31	3,373.93
UNPD	3,969.70	19,216.74	296.59	20.31	23.77
UNRWA	3,909.70	707.75	8,161.94	-	23.11
UNU	-	101.15	0,101.94	-	-
UNV	-		-	-	-
UNWTO	·	-	-	-	-
UPU	-	1,241.56	-	-	
WFP	0.89	787.28	283.31	307.33	418.88
WHO	79.43	8,600.65	2,936.94	28.74	123.23
WIPO	79.45	2,336.94	2,900.94	20.74	123.23
WMO	-	576.36		-	
VVIVIO	-	370.30	-	-	-
Total	17,128.14	98,245.47	67,207.56	2,985.35	9,857.48
%	0.20%	1.13%	0.77%	0.03%	0.11%
	2.2070		2377,0	2.2070	211170

Procurement of goods (Thousand USD)	The former Yugoslav Republic of Macedonia	Timor-Leste	Тодо	Tonga	Trinidad and Tobago
ECLAC	-	-	-	-	11.69
ESCAP	-	-	-	-	-
ESCWA	-	-	-	-	-
FAO	2.38	18.74	62.61	1.80	22.88
IAEA	-	-	-	-	-
IFAD	-	-	-	-	-
ILO	13.54	156.61	-	-	19.15
IMO	-	-	-	-	-
IOM	-	-	-	-	-
ITC	-	-	-	-	-
ITU	-	-	-	-	-
OPCW	-	-	-	-	-
PAHO	-	-	-	-	37.92
UN-ICTY/MICT	-	-	-	-	-
UN WOMEN	1.16	4.85	-	-	-
UNAIDS	-	-	-	-	-
UNAKRT	-	-	-	-	-
UNDP	1,438.88	168.68	154.82	4.26	90.43
UNECA	-	-	-	-	-
UNESCO	-	11.88	-	-	-
UNFCCC	-	-	-	-	-
UNFPA	3.07	23.51	86.20	1.71	0.76
UNHCR	421.66	-	51.91	-	-
UNICEF	121.53	611.03	390.80	-	21.16
UNIDO	98.56	-	8.32	-	-
UNOG	-	-	-	-	-
UNON	-	-	-	-	-
UNOPS	0.11	0.39	3.23	-	1.05
UNOV	-	-	-	-	-
UNPD	-	-	-	-	-
UNRWA	-	-	-	-	-
UNU	-	-	-	-	-
UNV	-	-	-	-	-
UNWTO	-	-	-	-	-
UPU	-		-	-	-
WFP		92.19	43.92		-
WHO	0.10	239.12	26.03	27.96	-
WIPO	-	-	-	-	-
WMO	-	-	-	-	-
Total	2,100.98	1,327.01	827.84	35.73	205.04
%	0.02%	0.02%	0.01%	0.00%	0.00%

Procurement of					
goods (Thousand	Tunisia	Turkey	Turkmenistan	Tuvalu	Uganda
USD)					- 3
ECLAC	<u>-</u>		<u>-</u>		-
ESCAP	-	-	-	-	-
ESCWA	-		-	-	-
FAO	511.74	1.187.59	-	8.17	3,524.80
IAEA	-	8.73	-	-	0.32
IFAD	-	-	-	-	2.88
ILO	38.18	59.37	-	-	9.73
IMO	-	-	-	-	-
IOM	-	-	-	-	-
ITC	-	-	-	-	-
ITU	1.56	-	-	-	-
OPCW	-	-	-	-	-
PAHO	-	-	-	-	-
UN-ICTY/MICT	-	-	-	-	-
UN WOMEN	22.14	25.27	-	-	274.99
UNAIDS	-	-	-	-	18.37
UNAKRT	-	-	-	-	-
UNDP	942.25	2,176.70	328.29	-	273.32
UNECA	-	-	-	-	-
UNESCO	8.39	-	-	-	189.28
UNFCCC	-	-	-	-	-
UNFPA	39.02	2,288.05	-	-	979.03
UNHCR	86.85	46,165.44	-	-	8,147.74
UNICEF	13.33	27,607.67	15.41	-	5,318.43
UNIDO	42.24	378.07	-	-	44.03
UNOG	-	79.33	-	-	-
UNON	-	-	-	-	-
UNOPS	98.97	547.14	-	-	1,004.46
UNOV	17.46	-	-	-	-
UNPD	15.61	687.46	-	-	12,471.88
UNRWA	-	21,818.73	-	-	-
UNU	-	-	-	-	-
UNV	-	1.30	-	-	-
UNWTO	-	-	-	-	-
UPU	-	-	-	-	-
WFP	51.79	470,325.30	-	-	4,298.91
WHO	3,944.59	414.92	19.27	-	50.94
WIPO	-	-	-	-	-
WMO	-	715.53	-	-	-
Total %	5,834.12 0.07%	574,486.60 6.60%	362.97 0.00%	8.17 0.00%	36,609.11 0.42%

Procurement of goods (Thousand USD)	Ukraine	United Arab Emirates	United Kingdom of Great Britain and Northern Ireland	United Republic of Tanzania	United States of America
ECLAC	-	-	-	-	310.84
ESCAP	-	-	-	-	442.09
ESCWA	-	47.58	90.76	-	274.72
FAO	167.97	2,282.44	2,328.26	575.18	1,186.20
IAEA	-	-	3,064.98	-	3,320.31
IFAD	-	9.71	6.24	5.00	76.69
ILO	1.83	0.21	65.88	60.61	24.25
IMO	-	142.00	2,539.80	-	16.72
IOM	-	-	-	-	-
ITC	-	-	38.45	-	21.68
ITU	3.93	-	98.04	-	121.63
OPCW	-	_	8.20	-	22.70
PAHO	-	1,916.81	329.36	-	113,990.20
UN-ICTY/MICT	-	-	181.36	312.73	198.66
UN WOMEN	34.17	35.14	6.02	89.53	10,944.65
UNAIDS	0.64	3.93	8.08	25.46	180.60
UNAKRT	-	-	45.68	-	6.56
UNDP	35,834.43	12,488.14	9,707.06	4,070.64	63,315.22
UNECA	-	164.44	326.55	-	956.65
UNESCO	-	11.09	347.03	85.96	483.85
UNFCCC	-	-	5.91	-	6.08
UNFPA	74.69	144.53	4,193.37	305.76	4,818.05
UNHCR	4,706.68	90,147.30	2,676.32	3,894.28	7,184.61
UNICEF	10,585.79	35,154.73	36,668.94	10,349.85	373,152.95
UNIDO	373.66	37.73	675.97	31.85	2,677.92
UNOG	-	2,393.61	702.57	-	2,353.19
UNON	-	367.63	47.12	-	2.149.97
UNOPS	1,882.85	10,683.16	6,775.08	-	14,808.61
UNOV	· -	98.36	545.42	4.01	4,489.26
UNPD	223.22	547,945.31	97,069.78	-	82,208.13
UNRWA	-	2,887.91	1,226.77	-	16.01
UNU	-	, , , , , , , , , , , , , , , , , , ,	10.73	-	48.64
UNV	-	-	11.29	-	70.56
UNWTO	-	-	0.51	-	4.19
UPU	-	-	3.86	-	0.29
WFP	26.20	14,083.44	5,706.82	1,144.20	7,083.32
WHO	184.81	3,952.02	9,436.95	561.38	3,492.50
WIPO	-	-	132.50	-	105.75
WMO	-	-	207.54	-	66.40
Total	54,100.87	724,997.22	185,289.19	21,516.43	700,630.64
%	0.62%	8.32%	2.13%	0.25%	8.04%

Procurement of				Vanancia (Balicaria)	
goods (Thousand USD)	Uruguay	Uzbekistan	Vanuatu	Venezuela (Bolivarian Republic of)	Viet Nam
ECLAC	-	-	-	<u>-</u>	-
ESCAP	-	-	-	-	-
ESCWA	-	-	-	-	-
FAO	30.25	41.75	165.90	43.20	651.17
IAEA	23.31	- '	-	-	0.91
IFAD	-	-	-	-	10.11
ILO	31.95	1.27	-	-	65.64
IMO	-	-	-	-	
IOM	-	-	-	-	-
ITC	-	-	-	-	-
ITU	-	-	-	-	-
OPCW	-	-	-	-	-
PAHO	599.79	-	-	20.73	-
UN-ICTY/MICT	-	-	-	-	-
UN WOMEN	9.26	-	-	-	80.16
UNAIDS	-	-	-	-	3.65
UNAKRT	-	-	-	-	-
UNDP	534.47	360.31	158.67	98.19	205.59
UNECA	-	-	-	-	-
UNESCO	57.30	10.80	-	0.34	16.86
UNFCCC	-	-	-	-	-
UNFPA	1.40	-	-	-	2.88
UNHCR	-	-	-	53.56	-
UNICEF	199.71	201.20	41.49	39.29	198.09
UNIDO	2.92	-	-	5.03	84.19
UNOG	-	-	-	-	-
UNON	-	-	-	-	-
UNOPS	27.24	-	-	-	0.14
UNOV	-	75.58	-	-	31.92
UNPD	-	-	-	-	-
UNRWA	-	-	-	-	-
UNU	-	-	-	-	-
UNV	-	-	-	-	-
UNWTO	-	-	-	-	-
UPU	-	-	-	-	-
WFP	-	-	-	-	-
WHO	-	0.66	59.64	-	670.90
WIPO	-	-	-	-	-
WMO	-	-	-	-	-
Total	1,517.60	691.58	425.70	260.34	2,022.21
%	0.02%	0.01%	0.00%	0.00%	0.02%
,,,	J.JZ 70	0.0170	0.0070	3.3070	0.02/0

Procurement of goods (Thousand	Yemen	Zambia	Zimbabwe	Subtotal	Africa
USD)	remen	Zambia	Zimbabwe	Subtotal	Africa
				2/2.22	
ECLAC	-	-	-	813.69	-
ESCAP	-	-	-	939.95	-
ESCWA	-	-	-	1,020.22	-
FAO	4,110.96	278.16	2,462.35	152,595.34	-
AEA	-	-	-	49,435.06	-
FAD LO	-	-	-	2,693.96	-
	1.41	-	7.36	4,124.65	-
MO	-	-	-	2,842.45	-
OM	-	-	-		-
TC	-	-	6.68	1,269.92	-
ITU	-	-	-	5,424.64	-
OPCW	-	-	-	4,053.93	-
PAHO	-	-	-	677,509.14	-
JN-ICTY/MICT		-		1,982.76	-
JN WOMEN	8.84	-	89.04	17,424.54	-
JNAIDS	-	5.44	-	1,211.86	-
JNAKRT	-	-	-	523.37	-
JNDP	1,183.61	5,001.40	3,063.98	560,990.28	-
JNECA	-	16.99	-	3,022.73	-
JNESCO	-	42.95	32.99	16,757.07	-
JNFCCC	-	-	-	510.94	-
JNFPA	284.59	214.87	223.09	154,402.74	-
JNHCR	11,652.69	876.16	572.37	562,017.51	2.31
JNICEF	9,775.64	4,055.26	4,221.50	2,626,738.32	-
JNIDO	-	49.10	1.99	18,368.56	-
JNOG	40.20	-	-	14,208.88	-
JNON	-	-	-	6,423.39	-
JNOPS	17.41	8.62	23.51	302,565.47	-
VONL	-	-	10.49	19,955.15	-
JNPD	-	-	-	1,300,057.24	-
JNRWA	-	-	-	102,819.84	-
JNU	-	-	-	717.97	-
JNV	-	-	-	1,367.77	-
JNWTO	-	-	-	253.90	-
JPU	-	-	-	1,335.03	-
WFP	3,270.76	252.87	186.19	1,603,985.30	-
WHO	2,074.46	121.16	298.00	184,531.24	-
WIPO	-,	-	-	2,951.21	-
WMO	-	-	-	4,227.04	-
Total	32,420.58	10,922.98	11,199.54	8,412,073.06	2.3
%	0.37%	0.13%	0.13%	96.59%	0.00%

Procurement of				Latin America and the	
goods (Thousand	Arab states *	Asia **	Europe **	Caribbean **	Oceania **
USD)				Caribbean	
ECLAC	-	-	-	-	-
ESCAP	-	-	-	-	-
ESCWA	-	-	-	-	-
FAO	2,953.29	-	2,461.73	-	8.17
IAEA	13.28	1.83	-	-	-
IFAD	•	-	-	-	-
ILO	12.62	-	114.52	-	-
IMO	-	-	-	-	-
IOM	-	-	-	-	-
ITC		-	-	-	-
ITU	-	-	-	-	-
OPCW		-	-	-	-
PAHO	-	-	-	3.13	-
UN-ICTY/MICT	•	-	-	-	-
UN WOMEN	18.54	-	838.08	-	-
UNAIDS	-	-	-	-	-
UNAKRT	-	-	-	-	-
UNDP	6,451.20	-	6,245.01	2,591.28	-
UNECA	-	-	-	-	-
UNESCO	47.94	-	30.67	-	-
UNFCCC	-	-	-	-	-
UNFPA	218.26	112.07	876.12	13.22	-
UNHCR	-	-	607.87	-	-
UNICEF	3,741.28	-	-	-	-
UNIDO	49.44	-	149.70	-	-
UNOG	-	-	938.25	-	-
UNON	-	-	-	-	-
UNOPS	358.34	-	18,918.01	1.64	15.39
UNOV	-	-	28.01	-	-
UNPD	107.85	-	872.90	477.41	-
UNRWA	40,416.68	-	-	-	-
UNU	-	-	-	-	-
UNV	-	-	-	-	-
UNWTO	-	-	-	-	-
UPU	-	-	-	-	-
WFP	687.41	-	614.97	-	•
WHO	927.66	-	2,370.19	-	3.43
WIPO	-	-	-	-	-
WMO			·		-
	* Procurement from the State of Palesti			ng countries in these regions	
Total	56,003.79	113.90	35,066.02	3,086.67	27.00
%	0.64%	0.00%	0.40%	0.04%	0.00%



Procurement of		
goods (Thousand	Unspecified	Grand total
USD)	onspecified	Granu total
		242.22
ECLAC	-	813.69
ESCAP	-	939.95
ESCWA	-	1,020.22
FAO	-	158,018.52
IAEA	-	49,450.17
IFAD	-	2,693.96
ILO	-	4,251.78
IMO	-	2,842.45
IOM	202,537.10	202,537.10
ITC	-	1,269.92
ITU	-	5,424.64
OPCW	-	4,053.93
PAHO	-	677,512.26
UN-ICTY/MICT	-	1,982.76
UN WOMEN	-	18,281.16
UNAIDS	-	1,211.86
UNAKRT	-	523.37
UNDP	_	576,277.78
UNECA	_	3,022.73
UNESCO		16,835.68
UNFCCC	_	510.94
UNFPA		155,622.41
UNHCR	-	562,627.68
UNICEF		2,630,479.61
UNIDO	-	18,567.69
	-	
UNOG	-	15,147.13
UNON	-	6,423.39
UNOPS	-	321,858.86
UNOV	-	19,983.16
UNPD	-	1,301,515.39
UNRWA	-	143,236.52
UNU	-	717.97
UNV	-	1,367.77
UNWTO	-	253.90
UPU	-	1,335.03
WFP	13.68	1,605,301.36
WHO	-	187,832.52
WIPO	-	2,951.21
WMO	-	4,227.04
		,
Total	202,550.78	8,708,923.52
%	2.33%	100.00%
	2.5070	.5510070



PROCUREMENT OF SERVICES

Procurement of services by UN organization (Thousand USD)							
Vendor Country	ECLAC	ESCAP	ESCWA	FAO	IAEA		
Afghanistan	-	-	-	4,481.22	17.89		
Albania	-	-	-	0.65	16.89		
Algeria Andorra	-	-	-	174.05	142.16		
Angola	-	-	-	563.67	3.88		
Antigua and Barbuda	5.22	-	-	0.44	J.00 -		
Argentina	186.96	-	-	191.60	549.62		
Armenia	-	-	-	153.10	59.06		
Australia	-	-	-	201.29	258.76		
Austria	-	-	-	172.00	41,868.56		
Azerbaijan Bahamas	-	-	-	66.89 5.17	2.71		
Bahrain	-	-	-	5.17	22.62		
Bangladesh	-	-	-	1,795.71	131.94		
Barbados	-	-	-	355.87	-		
Belarus	-	-	-	-	192.11		
Belgium	-	-	-	231.71	355.85		
Belize	-	-	-	2.84 109.11	1.89		
Benin Bhutan	-	-	<u>-</u>	13.33	28.40		
Bolivia (Plurinational State of)	-	-	-	438.79	1.24		
Bosnia and Herzegovina	-	-	-	-	34.85		
Botswana	-	-	-	86.37	6.75		
Brazil	72.34	-	-	1,255.69	629.69		
Brunei Darussalam	-	-	-	-	-		
Bulgaria Burkina Faso	-	-	-	58.45 4,436.70	26.22 124.80		
Burundi	-	-	-	268.19	20.56		
Cabo Verde	-	-	_	56.05	-		
Cambodia	-	-	-	185.16	0.90		
Cameroon	-	-	-	319.18	102.53		
Canada	-	-	-	379.83	468.48		
Central African Republic	-	-	-	673.86	11.10		
Chad Chile	2,393.50	-	-	1,414.30 693.63	6.02 119.25		
China	-	50.99	-	1,549.66	347.47		
Colombia	59.99	-	-	1,753.86	6.02		
Comoros	-	-	-	53.43	1.01		
Congo	-	-	-	167.66	0.78		
Costa Rica	-	-	-	15.76	104.73		
Côte d'Ivoire Croatia	-	-	-	894.21 5.52	35.46 141.50		
Cuba	-	-	-	226.01	127.09		
Cyprus	-	-	-	134.15	0.34		
Czechia	-	-	-	35.48	1,337.80		
Democratic People's Republic of Korea	-	-	-	24.48			
Democratic Republic of the Congo	- 0.75	-	-	1,317.13	13.54		
Denmark Diibouti	0.75	80.57	-	4,506.89 999.97	116.65 29.87		
Dominica	-	-	-	6.57	29.07		
Dominican Republic	24.74	-	-	296.98	0.56		
Ecuador	8.77	-	-	358.96	9.15		
Egypt	-	-	85.10	438.53	1,933.59		
El Salvador	22.15	-	-	516.19	14.69		
Equatorial Guinea	-	-	-	130.78	- 2.71		
Eritrea Estonia	-	-	-	14.42 1.69	39.47		
Ethiopia	_	_	-	1,223.76	164.61		
Fiji	-	102.06	-	289.33	13.06		
Finland	-	-	-	0.63	18.70		
France	12.85	-	-	1,313.14	940.36		
Gabon	-	-	-	824.49	8.00		
Gambia	-	-	-	323.65 192.72	0.49 7.63		
Georgia Germany	2.21	-	-	346.00	2,482.55		
Ghana	-	-	-	818.76	419.95		
Greece	-	-	-	-	92.84		
Grenada	-	-	-	26.64	-		
Guatemala	6.15	-	-	222.04	26.19		
Guinea Riggay	-	-	-	229.71	-		
Guinea Bissau Guyana	-	-	-	43.82 96.86	-		
Haiti	6.25	-	-	888.26	-		
Honduras	-	-	-	428.63	-		
Hungary	-	-	-	349.38	100.16		

	Procuremo	Procurement of services by UN organization (Thousan					
Vendor Country	ECLAC	ESCAP	ESCWA	FAO	IAEA		
Iceland	-	-	-	-	-		
India	-	158.82	-	483.44	8,458.47		
Indonesia	-	31.06	-	1,187.03	365.82		
Iran (Islamic Republic of)	-	-	- 38.64	164.32 228.47	78.61 6.25		
Ireland	17.38	11.04	-	200.00	17.12		
Israel	-	-	-	247.57	24.35		
Italy	-	-	4.50	18,669.93	5,433.10		
Jamaica	-	-	-	70.78	23.67		
Japan	-	139.42	-	178.17	487.73		
Jordan	-	-	46.70	765.33	167.31		
Kazakhstan	-	36.02	-	22.03	772.40		
Kenya	-	-	-	4,354.45	111.73		
Kiribati Kuwait	-	-	-	138.07	- 24.67		
Kyrgyzstan	-	-	-	171.04	34.67 16.39		
Lao People's Democratic Republic	-	6.81	-	219.09	32.67		
Latvia	-	-	-	-	223.15		
Lebanon	-	-	2,895.76	594.29	96.04		
Lesotho	-	-	-,	573.88	14.87		
Liberia	-	-	-	519.11	0.42		
Libya	-	-	-	-	5.40		
Liechtenstein	-	-	-	-	-		
Lithuania	-	-	-	9.79	72.83		
Luxembourg	-	-	-	1.09			
Madagascar	-	-	-	2,916.20	41.42		
Malawi	-	-	-	668.24	3.39		
Malaysia Maldives	-	- 12.30	-	41.10	424.22		
Mali		12.30	-	1,478.78	25.87		
Malta	_	-	-	23.33	20.01		
Marshall Islands	-	-	-	-	-		
Mauritania	-	-	-	469.22	19.93		
Mauritius	-	-	-	364.66	56.81		
Mexico	808.17	-	-	1,288.86	163.55		
Micronesia (Federated States of)	-	-	-	6.10	-		
Monaco	-	-	-	0.34	252.93		
Mongolia	-	-	-	663.83	91.55		
Montenegro	-	-	-	702.40	7.35		
Morocco Mozambique	-	-	-	793.18 980.83	516.64 37.56		
Mozambique Myanmar	-	286.93	-	491.07	41.31		
Namibia		200.93	-	305.63	12.37		
Nauru	-	-	_	-	-		
Nepal	-	27.13	-	439.84	7.09		
Netherlands	35.82	5.83	6.60	3,140.91	693.95		
New Zealand	-	-	-	279.40	35.81		
Nicaragua	0.99	-	-	290.39	0.69		
Niger	-	-	-	1,013.13	9.44		
Nigeria	-	-	-	720.24	81.24		
Norway	-	-	-	180.00	-		
Oman Pokiston	-	- 23.72	-	5.45	6 900 05		
Pakistan Palau	-	23.12	-	2,624.56	6,809.05		
Panama	4.07	-	-	528.68	40.85		
Papua New Guinea	4.07	-	-	430.64	1.00		
Paraguay	-	-	_	490.76	-		
Peru	14.12	-	-	463.69	123.74		
Philippines	-	83.46	-	521.80	185.93		
Poland	-	-	-	1.23	114.11		
Portugal	-	-	-	0.84	73.61		
Qatar	-	-	-	-	-		
Republic of Korea	-	365.65	-	-	108.65		
Republic of Moldova	-	-	-	2.17	16.61		
Romania	-	- 16 57	-	38.84	42.05		
Russian Federation	-	16.57	-	175.60 546.50	389.56		
Rwanda Saint Kitts and Nevis	- 24.31	-	-	546.59	-		
Saint Lucia	24.31	-	-	5.05 35.46	-		
Saint Lucia Saint Vincent and the Grenadines	-	-	-	2.03	-		
Samoa		-	-	646.49	-		
San Marino	-	-	_	-	-		
Sao Tome and Principe	-	-	-	44.84	-		
Saudi Arabia	-	-	-	137.97	9.02		
Senegal	-	-	-	896.19	350.65		

Vendor Country	ECLAC	ESCAP	ESCWA	FAO	IAEA
Serbia	-	-	-	150.39	28.93
Seychelles	-	-	-	77.88	-
sierra Leone	-	-	-	281.92	25.36
Singapore	-	4.58	-	108.02	116.49
Slovakia	-	-	-	-	85.31
Slovenia	-	-	-	4.53	52.78
Solomon Islands	-	-	-	4.09	-
Somalia	-	-	-	2,563.35	-
South Africa	-	-	-	1,077.33	1,696.15
South Sudan	-	-	-	2,370.33	-
Spain	5.04	-	-	285.10	307.27
Bri Lanka	-	5.78	-	3,799.57	133.51
Sudan	_	-	_	515.22	88.69
Suriname	_		_	010.22	-
Swaziland	-	-	-	450.29	0.47
Sweden		-	4.12	24.52	108.53
Switzerland		-			
	-		-	1,266.54	1,720.00
Syrian Arab Republic	-		-	761.37	33.95
Γajikistan	-	5.10	-	305.20	18.02
Fhailand	-	4,407.07	-	1,047.46	195.42
The former Yugoslav Republic of Macedonia	-	-	-	-	91.37
Fimor-Leste	-	-	-	40.66	-
Годо	-	-	-	267.93	12.14
Fonga	-	-	-	2.83	-
Frinidad and Tobago	558.98	-	-	133.11	-
Tunisia	-	_	_	854.16	105.18
Turkey	_	_	_	819.88	57.40
Furkmenistan	-			-	-
	_	_	-	-	-
Tuvalu	-	-	-	4 500 00	-
Jganda 	-	-	-	1,530.28	69.20
Jkraine	-	-	-	32.72	146.22
United Arab Emirates	-	-	-	9,855.61	58.57
United Kingdom of Great Britain and Northern Ireland	35.00	27.24	-	4,902.64	6,589.56
United Republic of Tanzania	-	-	-	392.26	203.82
United States of America	418.12	937.18	582.66	3,648.52	4,310.51
Jruguay	89.01	-	-	417.36	72.51
Uzbekistan	-	-	-	151.43	56.71
√anuatu	_	_	_	14.34	-
Venezuela (Bolivarian Republic of)	-	_	_	90.18	16.25
Viet Nam	_	_	_	478.92	245.10
Yemen	_	_	_	633.61	15.07
Zambia		<u>-</u>		748.97	96.16
	-	-	-		
Zimbabwe	4.040.00	C 00F 00	2.004.07	3,743.45	110.71
Subtotal:	4,812.88	6,825.33	3,664.07	136,654.95	97,840.00
Other countries in:					
Africa	-	-	-	-	-
Arab states*	_	-	-	904.21	19.20
Asia	-	-		-	-
Europe	_	_	_	173.87	_
Latin America and the Caribbean	_	_	_	4.25	-
Northern America		-	-	4.20	_
	-	-	-	20.00	-
Oceania	-	-	-	38.80	-
Unspecified	4 0 4 0 0 0			21,208.69	
Grand total:	4,812.88	6,825.33	3,664.07	158,984.77	97,859.2
Procurement of services in					
Developed regions	527.16	1,201.28	597.88	41,013.29	68,892.95
% of organization's total	10.95%	17.60%	16.32%	25.80%	70.40%
Developing regions &	4,279.47	5,303.18	3,066.19	56,976.66	27,313.49
economies in transition	7,213.41	0,000.10	5,000.18	50,570.00	27,313.48
% of organization's total	88.92%	77.70%	83.68%	35.84%	27.91%
		320.87	-	39,786.13	1,652.76
_DC regions	6 25		-	00,700.10	1,002.70
	6.25		0.000/	2F 020/	4 600
LDC regions % of organization's total	6.25 0.13%	4.70%	0.00%	25.03%	1.69%
% of organization's total			0.00%		
			0.00% - 0.00%	25.03% 21,208.69 13.34%	1.69% - 0.00%

Procurement of services by UN organization (Thousand USD)

^{*} Procurement from the State of Palestine

	Procureme	ent of services b	oy UN organi <u>za</u>	tion (Thous <u>a</u> n	d USD)
Vendor Country	IFAD	ILO	IMO	IOM	ITC
Afghanistan	-	696.40	-	-	-
Albania	26.20	63.20	-	-	-
Algeria	-	2,338.09	-	-	-
Angelo	-	-	-	-	-
Angola Antigua and Barbuda	-	-	-	-	-
Argentina	42.00	495.45	-	-	-
Armenia	-	23.67	-	-	-
Australia	5.46	178.31	5.10	-	12.81
Austria	2.41	63.42	-	-	-
Azerbaijan	-	141.33	-	-	-
Bahamas Bahrain	-	- 23.45	-	-	-
Bangladesh	12.00	6,385.82	6.00	_	5.40
Barbados	-	-	-	-	-
Belarus	-	3.58	-	-	-
Belgium	699.94	1,102.25	30.41	-	13.69
Belize	-	-	-	-	-
Benin Bhutan	71.72 21.64	9.86	-	-	21.20
Bolivia (Plurinational State of)	10.74	404.40	-	-	-
Bosnia and Herzegovina	-	92.96	-	-	-
Botswana	-	22.10	-	-	3.70
Brazil	60.51	2,276.06	-	-	-
Brunei Darussalam	-	-	-	-	-
Bulgaria	- 79.08	4.20 21.42	-	-	-
Burkina Faso Burundi	79.08 61.75	21. 4 2 -	-	-	31.81
Cabo Verde	-	92.58	-	-	-
Cambodia	23.93	650.87	-	-	-
Cameroon	212.79	1,642.56	-	-	-
Canada	148.98	543.66	-	-	1.17
Central African Republic	-	8.58	-	-	-
Chad Chile	92.19	6.62 1,248.38	- 15.53	-	-
China	-	1,494.00	16.55	-	172.63
Colombia	74.73	2,099.81	-	-	-
Comoros	-	-	-	-	-
Congo	-	-	-	-	-
Costa Rica	95.00	4,876.86	-	-	6.52
Côte d'Ivoire Croatia	79.94	1,490.84 14.39	-	-	-
Cuba	-	-	-	-	-
Cyprus	-	-	-	-	-
Czechia	1.55	18.55	-	-	-
Democratic People's Republic of Korea	-	-	-	-	-
Democratic Republic of the Congo	-	1,148.95	-	-	-
Denmark Diibouti	52.88	2,734.46	1.68	-	25.30
Dominica	-	1.55	209.27	-	-
Dominican Republic	-	10.90	-	-	5.06
Ecuador	-	126.40	-	-	-
Egypt	23.70	4,350.48	-	-	47.06
El Salvador	107.00	29.92	-	-	-
Equatorial Guinea	-	-	-	-	-
Eritrea Estonia	-	-	-	-	-
Ethiopia	199.25	2,973.30	-	-	45.59
Fiji	3.51	1,277.51	-	-	89.35
Finland	-	18.04	-	-	12.08
France	187.71	2,483.07	15.49	-	155.72
Gabon	-	1.55	-	-	-
Gambia	- 68.04	- 205.22	- 22.20	-	-
Georgia Germany	880.53	305.22 818.13	23.29 13.49	-	109.96
Ghana	64.31	561.73	-	-	109.90
Greece	-	118.50	13.07	-	-
Grenada	-	-	-	-	-
Guatemala	12.97	5.90	-	-	-
Guinea	-	11.35	-	-	7.27
Guinea Bissau	-	12.02	-	-	-
Guyana Haiti	-	- 1,052.13	-	-	42.24
Honduras	-	29.50	-	-	42.24
Hungary	-	342.00	-	-	-
• ,					

Nemark N		Procure	Procurement of services by UN organization (Thousan				
Incides Incides 688.09 3,388.03 9,20 188.02 167.00 167	•	IFAD	ILO	IMO	IOM	ITC	
Indonesia Indone		-	2 200 02	-		400.00	
Fam (Islamic Republic of)					-	188.02	
Ireland				-	-	-	
Ireland	· · · · · · · · · · · · · · · · · · ·			-	-	-	
Italy		89.34		-	-	6.76	
Jamalacia					-		
Japan	•		·		-		
Jordan							
Kazakhstan							
Kiribati Kuwait					-		
Kuwalt - 125.68 - - 3.379 2.03 3.379 2.03 3.379 2.750 Lao'Reople's Democratic Republic - 3.84.60 - 7.50 Lavia -	Kenya	449.00	1,481.88	2.83	-	115.30	
Syrgyszlan		-		-	-	-	
Lao People's Democratic Republic - 364 60 - 7,50 Lebanon 71,17 2,124,52 - - - -					-		
Latvia					-		
Lebanon		-					
Lesotho		71 17					
Libya				-	-	44.01	
Lichtenstein	Liberia	-	124.70	-	-	46.06	
Lithuania				-	-		
Luxembourg				-	-		
Madagascar				-	-		
Malawi	<u> </u>				-		
Malaysia 19.85 84.95 59.94 - Mail 60.00 47.93 - - Marshall Islands - - - Mauritual - 59.51 - - Mexico 134.36 738.07 - - Monaco - - - - Monaco - 185.71 - - Montenegro - 89.04 - - Morecco 65.97 374.38 - - - Morambique 205.27 3,233.11 - - - Namibla - 2,787.73 - - - Namibla 2 26.50 1,777.83 - - - - Natheri					-		
Malt 60.00 47.93 - - Marshall Islands - - - - Mauritius - 59.51 - - Mexico 134.36 738.07 - - Micronesia (Federated States of) - - - - Monaco - - - - - Montenegro - 185.71 - - - Mortecco 65.97 39.43 - - - Mortenegro - 89.04 - - - - Mortenegro - 89.04 - <t< td=""><td>Malaysia</td><td>19.85</td><td></td><td>59.94</td><td>-</td><td>-</td></t<>	Malaysia	19.85		59.94	-	-	
Matria - <td></td> <td>-</td> <td>-</td> <td>-</td> <td>-</td> <td>-</td>		-	-	-	-	-	
Marshall Islands -				-	-		
Mauritaina - 59.51 - - 106.25 Mexico 134.36 738.07 -							
Mauritius - 10.63 - 106.25 Mexico 134.36 738.07 -							
Mexico 134.36 738.07 - - Micronesia (Federated States of) - - - - Monaco - - - - Mongolia - 185.71 - - Morocco 65.97 374.38 - - 25.88 Mozambique 205.27 3,233.11 - - - 25.88 Mozambique 205.27 2,333.11 -							
Monaco - <td></td> <td></td> <td></td> <td>-</td> <td>-</td> <td></td>				-	-		
Mongolia - 185.71 - <	Micronesia (Federated States of)	-	-	-	-	-	
Montenegro - 89.04 - - 25.88 Morocco 65.97 374.38 - - 25.88 Mocambique 205.27 3,233.11 - - - Myanmar - 2,787.73 - - - Namibia - 22,52 - - 20.77 Nauru - - 22,52 - - 20.77 Nepal 26.50 1,777.83 - - 48.37 Netherlands 485.34 198.00 13.97 - 185.66 New Zealand 3.18 73.33 - - - 185.66 New Zealand 3.18 73.33 - <							
Morocco 65,97 374,38 - 25,88 Mozambique 205,27 3,233,11 - - Namibia - 2,787,73 - - Namibia - 22,52 - 20,77 Nauru - - - - - Nepal 26,50 1,777,83 - - 48,37 Netherlands 485,34 198,00 13,97 - 135,66 New Zealand 3,18 73,33 - - - New Zealand 3,18 73,33 - - - Nicaragua - 340,20 - - - Nigeri 106,45 86,90 - - - Nigeri 81,01 75,57 - - - Norway - 189,65 34,08 - 13,68 Oman - - - - - - Pala	-	-				-	
Mozambique 205.27 3.233.11 -	=	- 65.07		-	-	- 25.88	
Myanmar - 2,787,73 - - Namibia - 22.52 - 20.77 Namur - - - - - Nepal 26.50 1,777.83 - - 48.37 Netherlands 485.34 198.00 13.97 - 135.66 New Zealand 3.18 73.33 - - - - Nicaragua - 340.20 - - - - Niger 166.45 86.90 - - - - Nigeria 81.01 755.77 - <td></td> <td></td> <td></td> <td>-</td> <td>-</td> <td></td>				-	-		
Namibia - 22.52 - 20.77 Nauru - - - - - Nepal 26.50 1,777.83 - - 48.37 Netherlands 485.34 198.00 13.97 - 135.66 New Zealand 3.18 73.33 - - - - Nicaragua - 340.20 - - - - Niger 106.45 86.90 - - - - Nigeria 81.01 755.77 - - - - Norway - 189.65 34.08 - - - - Pakistan 95.58 2,125.45 - <td></td> <td></td> <td></td> <td></td> <td></td> <td>-</td>						-	
Nepal 26.50 1,777.83 - 48.37 Netherlands 485.34 198.00 13.97 - 135.66 New Zealand 3.18 73.33 - - - Nicaragua - 340.20 - - - Niger 106.45 86.90 - - - - Nigeria 81.01 755.77 - <t< td=""><td>•</td><td>-</td><td></td><td>-</td><td>-</td><td>20.77</td></t<>	•	-		-	-	20.77	
Netherlands 485.34 198.00 13.97 135.66 New Zealand 3.18 73.33 - - Nicaragua - 340.20 - - Niger 106.45 86.90 - - - Nigeria 81.01 755.77 - - - Norway - 189.65 34.08 - 13.68 Oman -		-		-	-	-	
New Zealand 3.18 73.33 - - - - Nome and the second of th	•						
Nicaragua - 340.20 - - - Niger 106.45 86.90 - - - Norway - 188.65 34.08 - 13.68 Oman -							
Niger 106.45 86.90 - - - Nigeria 81.01 755.77 - - - Norway - 189.65 34.08 - 13.68 Oman - - - - - - Pakistan 95.58 2,125.45 - - - - Palau -						-	
Nigeria 81.01 755.77 -				-	-	-	
Norway - 189.65 34.08 - 13.68 Oman -				-	-	-	
Pakistan 95.58 2,125.45 - - - Palau - - - - - - Panuan 75.00 144.60 -		-	189.65	34.08	-	13.68	
Palau - <td></td> <td></td> <td> -</td> <td>-</td> <td>-</td> <td>-</td>			-	-	-	-	
Panama 75.00 144.60 - - - Papua New Guinea - - - - - Paraguay 52.73 222.86 - - - Peru 41.20 2,121.62 - - 61.24 Phillippines 99.41 2,885.44 - - 13.92 Poland - 10.91 - - - 13.92 Portugal - 10.91 -		95.58	2,125.45	-	-	-	
Papua New Guinea - - - - - Paraguay 52.73 222.86 - - - Peru 41.20 2,121.62 - - 61.24 Philippines 99.41 2,885.44 - - 13.92 Poland - 10.91 - - - Portugal - 10.91 - - - Qatar -		- 75.00	144.60		-	-	
Paraguay 52.73 222.86 - - - Peru 41.20 2,121.62 - - 61.24 Philippines 99.41 2,885.44 - - 13.92 Poland - 10.91 - - - - Portugal - 248.53 - <td></td> <td></td> <td></td> <td></td> <td></td> <td></td>							
Peru 41.20 2,121.62 - - 61.24 Philippines 99.41 2,885.44 - - 13.92 Poland - 10.91 - - - Portugal - 248.53 - - - Qatar - <t< td=""><td></td><td></td><td></td><td>-</td><td>-</td><td>-</td></t<>				-	-	-	
Poland - 10.91 - - - Portugal - 248.53 - - - Qatar - </td <td></td> <td>41.20</td> <td></td> <td>-</td> <td>-</td> <td>61.24</td>		41.20		-	-	61.24	
Portugal - 248.53 - - - Qatar - - - - - Republic of Korea 19.00 82.45 34.45 - 16.13 Republic of Moldova - 68.05 - - - Romania 4.39 37.91 - - - Russian Federation - 2,955.10 - - 92.56 Rwanda 126.22 63.97 - - 14.07 Saint Kitts and Nevis -				-	-		
Qatar - <td></td> <td></td> <td></td> <td></td> <td></td> <td></td>							
Republic of Korea 19.00 82.45 34.45 - 16.13 Republic of Moldova - 68.05 - - - Romania 4.39 37.91 - - - Russian Federation - 2,955.10 - - 92.56 Rwanda 126.22 63.97 - - 14.07 Saint Kitts and Nevis -							
Republic of Moldova - 68.05 - - - Romania 4.39 37.91 - - - Russian Federation - 2,955.10 - - 92.56 Rwanda 126.22 63.97 - - 14.07 Saint Kitts and Nevis - </td <td></td> <td></td> <td></td> <td></td> <td></td> <td></td>							
Romania 4.39 37.91 - - - Russian Federation - 2,955.10 - 92.56 Rwanda 126.22 63.97 - - 14.07 Saint Kitts and Nevis -							
Russian Federation - 2,955.10 - - 92.56 Rwanda 126.22 63.97 - - 14.07 Saint Kitts and Nevis -					-		
Saint Kitts and Nevis -	Russian Federation	-		-	-	92.56	
Saint Lucia - 99.00		126.22		-	-		
Saint Vincent and the Grenadines -				-	-		
Samoa - <td></td> <td>-</td> <td></td> <td>-</td> <td>-</td> <td></td>		-		-	-		
San Marino - 99.00		-		-	-		
Sao Tome and Principe - 3.15 4.23 - - Saudi Arabia - - - - - 99.00							
Saudi Arabia 99.00		-				-	
		-				99.00	
		235.08	2,913.41	-	-	-	



Procurement of services by UN organization (Thousand USD)							
Vendor Country	IFAD	ILO	IMO	IOM	ITC		
Serbia	-	177.58	-	-	-		
Seychelles	-	-	-	-	25.99		
Sierra Leone	2.60	19.83	-	-	-		
Singapore	-	700.62	122.32	-	-		
Slovakia	-	2.50	-	-	-		
Slovenia	-	8.92	-	-	-		
Solomon Islands	-	-	-	-	-		
Somalia	-	-	-	-	-		
South Africa South Sudan	49.87	3,773.70 35.41	-	-	319.49 -		
Spain	125.08	461.11	1.33	-	47.49		
Sri Lanka	26.21	1,947.24	1.55		48.50		
Sudan	20.21	131.90	_	-			
Suriname	-	188.64	-	-	-		
Swaziland	12.50	-	-	-	-		
Sweden	5.06	27.47	38.74	-	14.43		
Switzerland	4,426.98	23,304.24	255.52	-	3,092.40		
Syrian Arab Republic	-	30.25	-	-	-		
Tajikistan	-	70.19	-	-	99.25		
Thailand	41.00	2,687.58	-	-	-		
The former Yugoslav Republic of Macedonia	-	263.25	-	-	-		
Timor-Leste	-	2,624.04	-	-	-		
Togo	-	235.37	-	-	-		
Tonga	-		-	-			
Trinidad and Tobago	-	1,145.47	-	-	859.84		
Tunisia	7.01	1,941.38	-	-	38.51		
Turkey	23.10	1,419.85	-	-	124.65		
Turkmenistan Tuvalu	-	0.95	-	-	-		
Uganda	290.10	1,511.55	-	-	190.18		
Ukraine	290.10	141.69	-	-	190.10		
United Arab Emirates	132.17	147.46	_	-	89.54		
United Kingdom of Great Britain and Northern Ireland	3,658.75	2,900.20	11,310.36	-	251.05		
United Republic of Tanzania	162.63	3,370.72	-	-	113.41		
United States of America	3,378.90	3,917.17	201.28	-	456.24		
Uruguay	-	814.22	-	-	-		
Uzbekistan	-	305.45	-	-	-		
Vanuatu	-	-	-	-	21.60		
Venezuela (Bolivarian Republic of)	-	-	-	-	-		
Viet Nam	45.57	2,773.67	-	-	37.63		
Yemen	-	178.10	-	-	-		
Zambia	-	43.22	-	-	36.26		
Zimbabwe		1,174.83	- 40 540 00	-	16.03		
Subtotal:	44,441.44	157,933.63	12,548.68	0.00	8,019.43		
Other countries in:							
Africa	_	_	_	_	_		
Arab states*	0.80	258.06	_	-	_		
Asia	-	-	-	-	-		
Europe	_	234.36		-	-		
Latin America and the Caribbean	-	-	-	-	-		
Northern America	-	-	-	-	-		
Oceania	-	-	-	-	-		
Unspecified	-	-	-	319,951.66	-		
Grand total:	44,442.25	158,426.05	12,548.68	319,951.66	8,019.43		
Para and the state of the state							
Procurement of services in	20 277 25	F2 000 00	12 044 04		4 500 05		
Developed regions	39,377.35	52,998.00	12,041.94	- 0.00%	4,500.65		
% of organization's total	88.60%	33.45%	95.96%	0.00%	56.12%		
Davidaning regions 9							
Developing regions &	3,253.24	69,028.88	284.57	-	2,795.49		
economies in transition				0.000/			
% of organization's total	7.32%	43.57%	2.27%	0.00%	34.86%		
LDC regions	1 044 00	26 200 40	200.47		700.00		
LDC regions	1,811.66	36,399.16	222.17	- 0.00%	723.28		
% of organization's total	4.08%	22.98%	1.77%	0.00%	9.02%		
Not explicitly classified		0.00		319,951.66	-		
% of organization's total	0.00%	0.00%	0.00%	100.00%	0.00%		
// Or Organization's total	0.0070	0.0070	0.00 /0	100.0070	0.0070		

^{*} Procurement from the State of Palestine

Vendor Country Afghanistan Albania Algeria Andorra Angola Antigua and Barbuda Argentina	1.56 -	OPCW -	PAHO	UN-ICTY/MICT	2,241.37
Albania Algeria Andorra Angola Antigua and Barbuda	1.56	-		-	
Algeria Andorra Angola Antigua and Barbuda			-		000 47
Andorra Angola Antigua and Barbuda	-	-		-	922.17 264.77
Angola Antigua and Barbuda		-	-	-	204.77
Antigua and Barbuda	-	-	-		-
	_	-	-	-	0.01
	-	-	1,121.16	-	156.24
Armenia	3.44	-	-	-	0.06
Australia	114.48	-	8.00	-	1,288.58
Austria	107.27	-	43.44	23.57	39.68
Azerbaijan	-	-	-	-	-
Bahamas	-	-	160.12	-	-
Bahrain	-	-	-	-	-
Bangladesh	-	-	747.05	-	807.38
Barbados Belarus	-	-	747.35 -	-	281.01
Belgium	20,776.40	8.11	2,117.84	55.05	135.63
Belize	20,770.40	-	101.57	-	-
Benin	17.15	-	-	-	141.23
Bhutan	-	-	-	-	23.61
Bolivia (Plurinational State of)	-	-	921.45	-	399.51
Bosnia and Herzegovina	-	-	-	111.06	274.20
Botswana	19.81	-	-	-	82.10
Brazil	2,320.14	-	29,954.35	-	841.48
Brunei Darussalam	-	-	-	-	-
Bulgaria	- 0.47	18.14	-	-	9.74
Burkina Faso	2.17	-	-	-	15.30
Burundi Cabo Verde	-	-	-	-	214.98 73.46
Cambodia	8.85				349.71
Cameroon	11.32	-	_	-	819.10
Canada	15.72	-	266.93	317.14	1,416.49
Central African Republic	-	-	-	-	67.29
Chad	-	-	-	-	-
Chile	0.04	-	812.46	-	251.69
China	96.02	-	94.92	-	272.85
Colombia	20.70	-	12,551.81	-	2,416.02
Comoros	-	-	-	-	-
Congo	-	-	-	-	-
Costa Rica Côte d'Ivoire	-	-	505.67	-	180.44
Coatia	9.53	-	-	-	308.49 31.74
Cuba	_	_	705.31	-	4.63
Cyprus	_	-	-	-	146.13
Czechia	19.19	1.02	-	-	9.77
Democratic People's Republic of Korea	-	-	-	-	-
Democratic Republic of the Congo	-	-	-	-	848.17
Denmark	14.55	30,436.50	616.57	3.58	870.70
Djibouti	-	-	-	-	-
Dominica	-	-	76.61	-	1.68
Dominican Republic	-	-	704.36	-	250.87
Ecuador	2.95	-	1,342.39	-	360.04
Egypt El Salvador	18.46 -	-	- 448.23	-	4,551.88 211.48
Equatorial Guinea	-	-	440.23	-	211. 4 0
Eritrea	_	-		-	_
Estonia	_	-	-	-	-
Ethiopia	16.45	-	-	_	624.51
Fiji	19.58	-	-	-	1,814.20
Finland	-	-	170.96	-	13.85
France	467.04	28.77	4,647.00	-	439.65
Gabon	-	-	-	-	-
Gambia	-	-	-	-	-
Georgia	-	-	-	0.59	399.34
Germany	175.66	20.04	543.88	6.88	413.12
Ghana Greece	-	-	-	-	68.73
Greece Grenada	-	-	- 50.71	-	63.96
Grenada Guatemala	-	-	1,082.59	-	530.03
Guinea	-	-	1,062.59	-	15.84
Guinea Bissau	-	-	-	-	107.34
Guyana	-	-	758.98	-	0.03
Haiti	-	-	2,158.33	-	571.87
	3.54	-	873.01	-	86.59
Honduras			5.65		

	Procurement of services by UN organization (Thousand USD)				
Vendor Country	ITU	OPCW	РАНО	UN-ICTY/MICT	UN WOMEN
Iceland	-	-	-	-	126.48
India	56.24	-	8,133.84	-	5,008.06
Indonesia	40.89	-	230.13	-	440.71
Iran (Islamic Republic of)	-	-	-	-	-
Iraq	-	-	-	-	33.38
Ireland	40.81	11.07	20.59	-	345.92
Israel Italy	97.22	0.32	- 50.56	12.79	223.38 564.96
Jamaica	1.97	0.32	532.76	12.79	235.78
Japan	1.97	-	-	-	331.36
Jordan	-	1.60	-	-	3,143.74
Kazakhstan	-	-	_	-	131.42
Kenya	27.35	-	-	31.74	5,824.50
Kiribati	-	-	-	-	-
Kuwait	1.03	-	-	-	79.92
Kyrgyzstan	14.25	-	-	-	892.33
Lao People's Democratic Republic	7.50	-	-	-	33.55
Latvia	22.28	-	-	-	6.89
Lebanon	52.77	-	-	-	2,814.58
Lesotho	-	-	-	-	0.40
Libra	1.92	-	-	-	1,085.55 18.00
Libya Liechtenstein	-	-	-	-	18.00
Lithuania	-	-	-	-	-
Luxembourg	3.47	-	45.18	-	-
Madagascar	-	-	-	-	2.31
Malawi	-	-	-	-	622.95
Malaysia	211.21	-	7.59	-	53.82
Maldives	-	-	-	-	3.00
Mali	14.62	-	-	-	1,355.86
Malta	19.39	-	-	-	1.32
Marshall Islands	-	-	-	-	2.99
Mauritania	-	-	-	-	39.35
Mauritius	-	-	-	-	46.37
Mexico	20.80	-	892.19	-	1,303.08
Micronesia (Federated States of) Monaco	-	-	-	-	1.75
Mongolia	-	-		-	47.90
Montenegro	12.26	-	-	-	-1.30
Morocco	6.30	-	-	-	1,020.82
Mozambique	-	-	-	-	920.52
Myanmar	-	-	-	-	139.84
Namibia	-	-	-	-	-
Nauru	-	-	-	-	-
Nepal	-	-	-	-	659.21
Netherlands	3,242.92	11,886.84	1,639.00	7,986.12	180.53
New Zealand	-	-	-	-	287.96
Nicaragua	-	-	366.55	-	14.80
Niger	18.32	-	-	-	68.59
Nigeria Norway	10.32	-	29.34	11.08	779.09 26.93
Oman	-	-	29.54	-	2.79
Pakistan	-	-	-	-	615.47
Palau	_	-	-	-	-
Panama	-	-	1,086.92	-	526.52
Papua New Guinea	-	-	-	-	646.60
Paraguay	-	-	554.10	-	169.69
Peru	13.31	-	1,485.44	-	96.78
Philippines	-	-	-	-	489.45
Poland	21.25		-	-	
Portugal	101.94	0.43	-	-	354.35
Qatar Darruhlin of Kanan	-	-	74.01	-	-
Republic of Korea Republic of Moldova	66.45	-	3,259.87	-	- 619 <i>51</i>
Republic of Moldova Romania	- 7.18	2.67	- 5.20	-	618.54
Russian Federation	107.02	2.67	5.20	-	36.65
Rwanda	1.96	-	-	420.90	744.00
Saint Kitts and Nevis	-	-	-	120.00	744.00
Saint Lucia	-	-	13.93	-	0.02
Saint Vincent and the Grenadines	-	-	55.92	-	-
Samoa	-	-	-	-	14.82
San Marino	-	-	-	-	-
Sao Tome and Principe	-	-	-	-	-
Saudi Arabia	-	-	-	-	-
Senegal	12.10	-	-	26.00	5,090.89

Vendor Country	ITU	OPCW	PAHO	UN-ICTY/MICT	UN WOMEN
Serbia	-	17.08	-	104.81	202.62
Seychelles	-	-	-	-	-
Sierra Leone	1.97	-	-	-	629.22
Singapore	8.88	-	-	-	20.81
Slovakia	-	-	-	-	55.73
Slovenia	-	-	-	-	83.31
Solomon Islands	-	-	-	-	151.59
Somalia	-	-	-	-	76.65
South Africa	22.36	-	53.37	3.36	1,289.17
South Sudan	110.68	-	373.83	-	1,424.26 614.17
Spain Sri Lanka	110.00	-	3/3.03	-	156.69
Sudan	7.88	-	-		291.40
Suriname	7.00	-	240.53		291.40
Swaziland	_	_	240.00	-	12.14
Sweden	_	11.74	18.12	3.00	310.34
Switzerland	10,276.77	98.80	1,002.99	-	217.67
Syrian Arab Republic	-	192.10	1,002.00	_	36.89
Tajikistan	-	-	_	_	270.64
Thailand	1,125.81	_	_	_	1,104.14
The former Yugoslav Republic of Macedonia	28.41	-	-	-	284.08
Timor-Leste	-	-	-	-	361.29
Togo	-	-	-	-	35.74
Tonga	-	_	_	-	1.51
Trinidad and Tobago	10.64	_	469.66	_	124.82
Tunisia	110.53	-	-	-	435.51
Turkey	-	-	-	-	853.63
Turkmenistan	_	_	_	_	0.13
Tuvalu	-	-	_	_	-
Uganda	_	-	-	-	1,387.21
Ukraine	5.64	-	-	-	518.17
United Arab Emirates	37.76	_	1.373.58	_	195.04
United Kingdom of Great Britain and Northern Ireland	732.14	193.05	187.48	107.52	3,623.97
United Republic of Tanzania	6.64	-	-	1,991.51	692.55
United States of America	1,109.62	76.27	25,622.36	244.47	23,008.28
Uruguay	1.38	-	466.77	-	159.86
Uzbekistan	4.92	-	-	-	0.11
Vanuatu	-	-	-	-	124.95
Venezuela (Bolivarian Republic of)	-	-	128.52	-	4.50
Viet Nam	15.67	-	-	-	903.74
Yemen	-	-	-	-	162.10
Zambia	23.36	-	-	-	92.25
Zimbabwe	-	-	-	-	1,254.59
Subtotal:	42,195.01	43,007.22	112,011.97	11,461.15	106,228.62
Other countries in:					
Africa	-	-	-	-	-
Arab states*	-	-	-	-	1,258.99
Asia	-	-	-	-	4.00
Europe	-	-	450.00	-	164.62
Latin America and the Caribbean	-	-	150.09	-	-
Northern America	-	-	-	-	-
Oceania	15.61	-	-	-	-
Unspecified Crand total	42.240.62	42 007 22	442.462.06	44 464 45	407 CEC 22
Grand total:	42,210.62	43,007.22	112,162.06	11,461.15	107,656.22
Procurement of services in					
Developed regions	37,523.21	42,793.77	37,414.90	8,771.19	35,200.55
% of organization's total	88.90%	99.50%	33.36%	76.53%	32.70%
3					
Developing regions &					
economies in transition	4,564.85	213.45	72,588.84	251.55	50,234.84
% of organization's total	10.81%	0.50%	64.72%	2.19%	46.66%
70 S. S. GARINEGROTTO LOCAL	10.0170	3.0070	J-1.1 Z /0	2.1370	40.0070
LDC regions	122.55	_	2,158.33	2,438.40	22,220.84
% of organization's total	0.29%	0.00%	1.92%	21.28%	20.64%
70 or organization o total	0.2370	0.0070	1.32/0	21.20/0	20.04 /0
Not explicitly classified	_	-	-	-	-
% of organization's total	0.00%	0.00%	0.00%	0.00%	0.00%
70 of organization o total	0.0070	0.0070	0.0070	0.0070	0.0070

Procurement of services by UN organization (Thousand USD)

^{*} Procurement from the State of Palestine

	Procuren	nent of service:	s by UN organiz	ation (Thousa	nd USD)
Vendor Country	UNAIDS	UNAKRT	UNDP	UNECA	UNESCO
Afghanistan	-	-	7,650.87	-	4,307.70
Albania	43.90	-	4,040.46	-	211.58
Algeria	71.44	-	1,193.50	-	40.09
Andorra	-	-	-	-	90.00
Angola	104.93	-	3,074.62	-	87.07
Antigua and Barbuda		-	2.55	-	-
Argentina	74.79	-	2,805.45	-	586.82
Armenia	5.40	-	2,556.66	-	-
Australia	167.14	-	7,329.47	2,760.05	514.76
Austria	-	-	1,756.77	-	150.29
Azerbaijan	-	-	6,345.25	-	-
Bahamas Bahrain	-	-	- 675.44	-	0.59
	44.90	-	7,045.29	-	264.60
Bangladesh Barbados	10.08	-	7,045.29 1,175.47	-	204.00
Belarus	113.62	-	2,673.56	-	-
Belgium	87.29	-	8,529.98	59.00	1,682.16
Belize	-	-	290.80	8.02	1,002.10
Benin	40.53	_	2,747.65	0.02	44.56
Bhutan	40.33	-	775.16	-	33.04
Bolivia (Plurinational State of)	12.70	-	3,105.89	_	50.93
Bosnia and Herzegovina	-	-	17,999.51	_	144.58
Botswana	80.13	-	1,658.98	-	20.59
Brazil	209.73	_	34,777.03	_	10,816.66
Brunei Darussalam	-	-	34.60	-	2.00
Bulgaria	-	-	536.04	-	-
Burkina Faso	5,076.23	-	2,231.89	-	107.34
Burundi	75.50	-	1,670.97	-	285.23
Cabo Verde	-	-	855.60	-	15.45
Cambodia	116.95	589.82	1,872.27	-	259.08
Cameroon	107.13	-	2,412.90	337.45	987.42
Canada	345.02	292.93	11,010.30	-	2,696.70
Central African Republic	24.10	-	1,859.00	-	-
Chad	77.55	-	2,354.20	-	1,697.14
Chile	-	-	9,093.97	-	3,294.66
China	194.06	-	7,371.45	-	708.87
Colombia	8.49	-	15,945.10	-	150.72
Comoros	-	-	574.30	-	3.68
Congo	100.22	-	1,009.02	-	269.54
Costa Rica	7.55	-	4,939.09		328.17
Côte d'Ivoire	285.87	-	3,744.34	21.30	458.66
Croatia	2.70	-	2,646.37	-	8.13
Cuba	-	-	177.37	-	244.80
Cyprus	-	-	5,343.95	-	-
Czechia	-	-	1,144.98	-	1,588.56
Democratic People's Republic of Korea	-	-	116.59	-	19.60
Democratic Republic of the Congo	228.53	-	5,642.91	-	908.95
Denmark Dill ti	191.54	-	24,665.84	27.77	180.62
Djibouti	33.62	-	1,127.60	33.05	45.80
Dominica Dominican Banublia	190.53	-	106.94	-	3.72 55.37
Dominican Republic Ecuador		-	5,355.24 2,920.47	-	371.55
	0.60 145.69		2,726.49	-	716.86
Egypt El Salvador	25.53	-	2,726.49	-	48.00
Equatorial Guinea	26.44		989.45	-	
Equatorial Guinea Eritrea	6.96	-	721.43	-	-
Estonia	0.90	-	157.74	_	-
Ethiopia	209.57		6,382.19	3,878.52	357.18
Fiji	26.42	-	5,617.03	-	50.11
Finland	20.42	-	993.93	-	110.95
France	428.04	98.00	20,438.71	61.06	18,504.30
Gabon	64.51	-	85.77	-	366.07
Gambia	20.55	-	1,597.03	-	25.66
Georgia	153.77	-	5,214.02	_	16.89
Germany	299.50	0.74	5,783.69	-	1,705.49
Ghana	154.93	-	3,605.00	-	296.26
Greece	-	-	3,646.77	-	34.25
Grenada	_	-	274.23	_	-
Guatemala	115.29	-	2,766.31	-	187.65
Guinea	73.40	-	3,339.82	-	8.10
Guinea Bissau	19.13	-	767.54	-	17.38
Guyana	92.15	-	579.30	-	-
Haiti	181.37	-	4,627.31	-	526.19
Honduras	70.97	-	1,474.47	-	10.00
Hungary	_	_	549.28	-	79.00

	Procuren	nent of services	by UN organiz	ation (Thousar	nd USD)
Vendor Country	UNAIDS	UNAKRT	UNDP	UNECA	UNESCO
Iceland	-	-	151.55	-	-
India	738.22	-	36,074.92	-	1,169.07
Indonesia	136.92	-	14,909.15	-	1,283.02
Iran (Islamic Republic of)	138.27	-	2,094.99 46,252.05	-	80.02 821.30
Ireland	39.82	-	1,101.42	35.25	155.38
Israel	8.00	-	3,160.98	9.71	128.87
Italy	243.49	2.40	4,741.09	-	4,318.70
Jamaica	119.18	-	638.57	-	209.92
Japan	8.40	-	7,940.95	-	465.01
Jordan Kazakhstan	- 31.30	-	21,225.93 4,710.22	-	2,585.56 344.67
Kenya	183.79	-	14,680.42	218.48	1,384.63
Kiribati	1.50	-	56.96	-	-
Kuwait	4.46	-	4,475.74	-	146.54
Kyrgyzstan	80.70	-	7,236.90	-	43.04
Lao People's Democratic Republic	13.85	-	942.73	-	482.77
Latvia	1.00	-	236.05	-	-
Lebanon	11.43	-	37,781.88	-	1,669.82
Lesotho Liberia	41.85 60.10	- 2.14	855.74 3,192.52	-	17.71 73.38
Libya	-	-	1,073.90	-	46.77
Liechtenstein	-	-	-,070.00	-	-
Lithuania	-	-	366.17	-	8.31
Luxembourg	17.92	-	107.08	-	455.73
Madagascar	41.39	-	2,038.64	-	160.38
Malawi	210.73	-	2,546.97	-	6.07
Malaysia	6,512.47	-	2,231.99	-	168.98
Maldives Mali	- 68.05	-	1,359.12 7,001.75	-	653.30
Malta	00.00	120.06	154.27	-	14.96
Marshall Islands	1.50	-	96.94	-	-
Mauritania	14.09	-	1,857.60	-	71.81
Mauritius	9.75	-	461.82	-	53.67
Mexico	11.20	-	5,894.76	-	540.55
Micronesia (Federated States of)	-	-	3.68	-	
Monaco	-	-	4.54	-	0.68
Mongolia Montenegro	49.11	-	900.88 2,813.20	-	212.17 1.49
Morocco	94.51	-	2,008.09	64.57	639.44
Mozambique	170.38	-	3,162.80	-	428.01
Myanmar	860.82	-	5,412.51	-	338.45
Namibia	73.92	-	362.27	-	334.65
Nauru	1.50	-	5.79	-	-
Nepal	65.92	-	4,452.54	-	589.09
Netherlands New Zealand	14.21	136.10 -	14,394.56	46.67	302.32
New Zealand Nicaragua	-	-	1,237.12 209.23	-	90.91
Niger	65.46	-	1,829.78	110.23	58.53
Nigeria	178.66	-	5,235.43	-	812.08
Norway	0.90	-	9,496.42	-	104.21
Oman	-	-	20.55	-	54.00
Pakistan	176.96	-	13,814.48	-	1,676.42
Palau	1.50	-	21.25	-	-
Panama Papua New Guinea	262.36 127.14	-	9,857.30 4,015.46	-	38.61
Paraguay	121.14	-	2,742.95	-	14.37
Peru	107.44	-	36,356.61	-	8,300.60
Philippines	46.04	-	11,856.62	-	135.55
Poland	-	-	750.79	-	9.33
Portugal	6.08	-	1,186.80	47.91	44.54
Qatar	-	-	93.83	-	239.88
Republic of Korea	- 27.46	-	1,198.60	-	289.92
Republic of Moldova Romania	27.46	-	10,106.94 1,958.17	-	58.19 4.90
Russian Federation	207.10	-	2,136.06	-	131.66
Rwanda	117.71	-	1,341.46	218.99	110.51
Saint Kitts and Nevis	-	-	114.18	-	24.30
Saint Lucia	-	-	234.41	-	6.77
Saint Vincent and the Grenadines	-	-	135.23	-	-
Samoa	1.50	-	1,477.63	-	341.98
San Marino	-	-	-	-	-
Sao Tome and Principe	-	-	1,083.55	-	- 25.20
Saudi Arabia Senegal	166.69	-	689.35 51,961.06	- 48.18	35.20 1,349.54
Conogai	100.09	-	51,501.00	40.10	1,048.04

2016 Annual Statistical Report on United Nations Procurement

	Procureme	ent of services	by UN organiz	ation (Thousar	nd USD)
Vendor Country	UNAIDS	UNAKRT	UNDP	UNECA	UNESCO
Serbia	-	-	7,701.42	-	16.70
Seychelles	-	-	173.55	-	12.55
Sierra Leone	90.32	-	2,843.65	-	-
Singapore	-	1.23	1,355.21	-	49.43
Slovakia	-	-	1,318.34	-	-
Slovenia	4.43	-	232.20	-	95.41
Solomon Islands	1.50	-	1,259.06	-	-
Somalia	19.23	-	5,626.20		324.45
South Africa	3,567.47	-	11,769.32	621.59	609.91
South Sudan	163.28	-	2,994.92	-	807.96
Spain Sri Lanka	26.36 18.77	18.13	6,767.52 6,833.25	18.36	552.22 207.14
Sudan	90.56	-	5,995.73	-	140.41
Suriname	90.30		424.76	_	12.80
Swaziland	83.27	_	1.044.60	-	12.00
Sweden	8.20	-	1,949.21	-	27.04
Switzerland	704.27	-	13,279.99	497.87	1,720.59
Syrian Arab Republic	-	-	5,911.42	-	748.90
Tajikistan	36.69	-	5,986.12	-	0.76
Thailand	415.11	-	7,230.78	-	1,807.07
The former Yugoslav Republic of Macedonia	-	-	7,698.71	-	-
Timor-Leste		-	1,763.43	-	98.57
Togo	88.28	-	4,831.48	-	15.48
Tonga	1.50	-	79.43	-	48.90
Trinidad and Tobago	7.87	-	1,919.36	-	-
Tunisia	7.50	-	5,981.49	-	188.55
Turkey	10.71	-	14,673.40	-	65.30
Turkmenistan Tuvalu	-	-	947.94 9.04	-	1.70
Uganda	192.56	-	4,656.71	_	283.18
Ukraine	156.94	-	11,209.66	-	4.22
United Arab Emirates	1.50	-	26,021.34	10.32	173.27
United Kingdom of Great Britain and Northern Ireland	1,292.16	65.31	31,353.84	134.77	1,579.14
United Republic of Tanzania	263.14	-	1,817.77	-	965.10
United States of America	2,846.62	2.18	98,876.15	909.48	1,696.44
Uruguay	-	-	553.52	-	294.71
Uzbekistan	70.47	-	2,218.05	-	90.75
Vanuatu	1.53	-	243.15	-	
Venezuela (Bolivarian Republic of)	289.52	-	473.73	-	14.37
Viet Nam	-	-	4,034.45	-	405.12
Yemen	4.31	-	10,328.51	-	18.50
Zambia	160.23 365.05	-	9,390.70	-	426.44
Zimbabwe Subtotal:	32,809.08	1,329.03	6,547.82 1,087,981.16	10,178.58	985.19 105,624.61
oubtotal.	32,003.00	1,525.05	1,007,301.10	10,170.50	100,024.01
Other countries in:					
Africa	-	-	49.74	-	-
Arab states*	-	-	29,123.13	-	329.91
Asia	-	-	64.50	-	-
Europe	-	-	3,445.79	-	3.01
Latin America and the Caribbean	-	-	477.59	-	44.41
Northern America	-	-	-	-	-
Oceania	1.50	-	46.35	-	1.80
Unspecified	00.010.70	4 000 00	1 101 100 0	40 400 0	400.000
Grand total:	32,810.58	1,329.03	1,121,188.27	10,178.58	106,003.74
Procurement of services in					
Developed regions	6,743.08	735.84	296,357.61	4,607.89	39,122.91
% of organization's total	20.55%	55.37%	26.43%	45.27%	36.91%
70 C. S. Salinzation o total	20.0070	33.01 70	20.7070	15.27 /0	30.3170
Developing regions &					
economies in transition	16,733.77	1.23	628,282.19	1,281.72	50,482.48
% of organization's total	51.00%	0.09%	56.04%	12.59%	47.62%
	31.0070	0.0070	00.0470	12.0070	11.02/0
LDC regions	9,333.73	591.95	196,548.48	4,288.97	16,398.35
% of organization's total	28.45%	44.54%	17.53%	42.14%	15.47%
Not explicitly classified	-	-	-	-	-
% of organization's total	0.00%	0.00%	0.00%	0.00%	0.00%

^{*} Procurement from the State of Palestine

	Procurem	ent of services	by UN organiz	ation (Thousan	nd USD)
Vendor Country	UNFCCC	UNFPA	UNHCR	UNICEF	UNIDO
Afghanistan	-	3,008.52	11,156.42	15,743.89	44.85
Albania	-	232.13	496.49	393.04	1.59
Algeria	-	429.89	471.29	522.30	223.03
Andorra	-	400.45	-	4 400 70	-
Angola Antigua and Barbuda	-	483.15 0.06	200.43	1,480.70 2.89	-
Argentina	-	248.46	294.15	7,827.27	85.09
Armenia	-	92.16	172.18	198.81	943.13
Australia	60.50	552.75	553.54	1,977.29	190.63
Austria	-	42.76	392.09	381.05	22,682.09
Azerbaijan	-	176.23	756.86	118.61	64.66
Bahamas	-	- 7.86	- 715.20	-	97.31
Bahrain Bangladesh	-	953.90	648.33	3,736.67	716.38
Barbados	-	24.40	-	106.33	7 10.50
Belarus	-	168.66	92.00	314.14	128.52
Belgium	862.49	1,109.01	1,622.58	17,015.65	452.29
Belize	-	58.83	7.86	89.67	15.12
Benin	-	806.30	113.80	1,364.21	211.44
Bhutan Bolivia (Plurinational State of)	-	56.87 477.82	-	75.14 488.76	355.07
Bosnia and Herzegovina	-	124.15	503.09	241.85	36.11
Botswana	-	324.52	125.78	198.83	23.03
Brazil	-	455.35	581.97	4,142.14	84.16
Brunei Darussalam	-	-	-	´ -	-
Bulgaria	-	101.58	156.10	345.83	-
Burkina Faso	-	929.94	1,043.68	5,549.60	98.21
Burundi Caba Vorda	-	754.93 90.33	1,692.10	6,313.93	15.73 20.82
Cabo Verde Cambodia	-	290.27	<u>-</u>	1,272.11	187.46
Cameroon	-	1,364.46	3,659.62	4.133.97	125.01
Canada	13.50	583.10	3,716.69	5,053.76	629.48
Central African Republic	-	1,208.43	1,540.75	5,255.44	21.61
Chad	-	1,985.69	5,148.36	12,591.74	21.24
Chile	-	65.98	87.33	1,425.17	222.94
China	-	1,413.95	5,169.42	6,663.85	24,594.00
Colombia	-	681.83 151.44	1,120.16	3,328.13 948.35	548.63
Comoros Congo	-	382.91	390.48	576.77	- 251.44
Costa Rica	-	102.46	861.34	251.57	45.15
Côte d'Ivoire	-	2,421.11	834.20	4,808.88	4,936.69
Croatia	-	22.63	323.81	315.00	221.27
Cuba	-	63.46	-	285.92	12.99
Cyprus	-	-	163.61	660.68	
Czechia	-	16.70	71.78	19.52	497.33
Democratic People's Republic of Korea Democratic Republic of the Congo	-	156.60 3,093.75	5,032.02	227.77 29,814.07	2.25 176.85
Democratic Republic of the Congo	144.30	4,304.75	48,734.21	97.584.09	938.34
Djibouti	-	228.87	651.79	204.42	14.80
Dominica	-	0.77	-	-	-
Dominican Republic	-	102.21	10.20	189.09	28.84
Ecuador	-	262.65	930.04	2,178.19	71.17
Egypt	-	1,619.34	3,880.53	1,380.94	1,302.05
El Salvador	-	437.08	200.68	162.99	32.85
Equatorial Guinea Eritrea	-	85.90 67.76	234.89	186.01 410.76	- 7.57
Estonia	-	2.84	88.96	410.70	1.51
Ethiopia	-	1,303.77	9,405.26	20,210.52	295.76
Fiji	-	343.82	-	1,264.22	-
Finland	-	3.92	10.64	46.15	2.71
France	129.21	765.38	5,592.23	5,451.60	1,164.62
Gabon	-	120.22	0.84	100.12	217.67
Gambia	-	361.39	78.01	39.44	103.12
Georgia Germany	4,122.78	188.61 1,702.82	3,036.08 4,911.57	700.18 4,847.71	30.10 1,565.41
Ghana	4,122.70	425.33	723.09	5,952.07	129.16
Greece	-	26.31	39,190.58	132.89	69.45
Grenada	-	0.99	-	61.00	-
Guatemala	-	268.95	88.76	859.04	340.68
Guinea	-	559.94	315.89	2,946.79	358.03
Guinea Bissau	-	61.41	42.84	2,067.45	109.23
Guyana	-	21.66	-	84.59	- 1.0F
Haiti Honduras	-	604.72 465.20	1.36 57.03	1,185.24 196.83	1.05 49.25
Hungary	-	11.87	6,008.07	1,270.82	58.94
i langar y	-	11.01	0,000.07	1,210.02	30.34

Collard		Procurem	ent of services	by UN organiz	zation (Thousar	nd USD)
India	•					
Indonesia 338.66 447.04 2.578.70 22.29 Indonesia 1711 14.389.41 371.18 161.71 Iraq 1.561.79 11,000.11 23,033.88 171.88 Ireland 2.6 65.39 24.01 56.71 15.50 Israel - 1,61.79 24.01 56.71 15.50 Israel - 1,74.74 14.74 14.74 15.50 Israel - 1,74.74 14.74 14.74 15.50 Israel - 1,74.74 14.74 14.74 14.74 15.50 Israel - 7,87.74 14.74 14.74 14.74 15.50 Israel - 7,87.74 14.74 14.74 14.74 15.50 Israel - 7,88 53.25 59.40 10.37 Israel - 7,88 53.25 59.50 59.50 14.58 Israel - 7,88 17.75 2.496 14.58 33.48 Israel - 7,88 17.75 2.496 14.58 33.48 Israel - 7,88 17.75 2.496 14.58 33.48 Israel - 7,88 17.75 2.496 14.58 34.88 Israel - 7,88 17.75 2.496 14.58 14.58 Israel - 7,88 17.75 2.496 14.58 14.58 14.58 Israel - 7,88 17.75 14.58 14.58 14.58 14.58 Israel - 7,88 17.75 14.58 14.58 14.58 14.58 Israel - 7,88 17.75 17.75 15.58 14.58 14.58 Israel - 7,88 17.75 14.58 14.58 14.58 14.58 Israel - 7,88 17.75 14.58 14.58 14.58 14.58 Israel - 7,88 18.58 14.58 14.58 14.58 14.58 14.58 Israel - 7,88 18.58 14.58 14.58 14.58 14.58 14.58 Israel - 7,88 18.58 14.58 14.58 14.58 14.58 14.58 14.58 14.58 Israel - 7,88 18.58 14.58 14.58 14.58 14.58 14.58 14.58 14.58 14.58 14.58 14.58 14.58 14.58 14.58 14.58 14.58 14.			-	-	-	-
Tran (Labramic Republic of)		4.83	,	,	,	,
rear ireland		-				
Intelland	. , ,	-		,		
Israel	•		,			
Itality		-				
Jamaiaca - 234.38 - 7.18 532.44 59.40 10.37.06 Japan - 71.89 532.45 59.40 10.37.06 Jordan - 948.74 61.716.32 57.305.07 389.24 Jordan - 948.74 61.716.32 57.305.07 389.24 Kerya 3.56 2,555.55 26.376.92 14.165.33 448.66 Kerya 3.56 2,555.55 26.376.92 14.165.33 448.66 Kerya - 35.70 2.486.01 45.582 43.25 Kribati - 37.72 4.486.01 4.555.2 43.25 Kribati - 37.72 4.486.01 4.555.2 43.25 Kribati - 37.72 4.86.01 4.555.2 4.555.2 Labivia - 4.25 58.88 3.00 252.66 Labivia - 4.25 58.88 3.00 252.66 Labivia - 4.25 58.88 3.00 252.66 Labivia - 366.61 10.30 252.66 Lesbotho - 366.61 10.30 252.66 Lebracor - 367.02 61.20.23 111.76 Libya - 363.55 16.00.23 111.76 Libya - 18.2 74.52 Libya - 1		4.76				1,875.62
Jordan	•			-		-
Kazzakhstan Kenya 3.56 2.953,55 2.63,759 24,146,581 448,986 Kiribati - 337,19 2.496,04 - 139,77 Kiwalt - 337,19 2.496,04 - 139,77 Kiyayzstan - 177,27 63,01 455,52 43,65,52 Labvia - 177,27 63,01 455,52 43,65,52 Labvia - 177,27 63,01 455,52 43,65,52 Labvia - 177,27 63,01 455,52 43,25,52 Labvia - 187,27 63,01 53,27 81,33,00 53,376 Labvia - 188,35 1,00,23 78,13,00 53,376 Libya - 188,35 1,00,23 78,13,00 53,377 Libya - 188,35 1,00,23 78,13,00 53,378 Libya - 188,30 1,00,23 78,13,00 53,378 Libya - 188,35 1,00,23 78,13,00 53,378 Liby	Japan	-	71.89	532.54	59.40	1,037.08
Kernya	Jordan	-	948.74	61,716.32	57,305.07	389.24
Kimbati	Kazakhstan					
Kuwalt - 337.19 2,496.04 - 139.7 Lao People's Democratic Republic - 177.27 8.01 455.2 43.28 Labria - 425.5 58.88 3.00 553.76 Lebanon - 367.02 61,202.37 28,133.00 553.76 Lesotho - 368.61 110.30 553.76 Liberia - 766.34 889.69 5,066.70 186.94 Liberia - 766.34 889.69 5,066.70 186.94 Liberia - 766.34 889.69 5,066.70 186.94 Liberia - 12.2 74.52 12.27 164.71 656.42 13.17 Lichieria Stanta - 12.0 164.71 654.92 13.17 Macidanes - 1831.77 1,400 466.91 3.03 Lichieria Stanta - 271.28 1,460.33 3.536.70 343.33 Mallawis - 578.88 <td></td> <td>3.56</td> <td>2,953.55</td> <td>26,376.92</td> <td></td> <td>448.86</td>		3.56	2,953.55	26,376.92		448.86
Ngrgyzstan		-	-	-	323.67	-
Lab People's Democratic Republic - 399.88 - 1,051.09 256.84 Labtanon - 4,25 58.88 3.00 Lebanon - 367.02 61,202.37 28,133.00 553.76 Lesotho - 366.61 - 110.30 - 110.30 Lebestho - 368.61 - 110.30 - 110.30 Lebestho - 368.61 - 110.30 - 110.3					-	
Lebrian				63.01		
Lebanton	·			-		
Lesotho		-				
Liberia		-		61,202.37		553.76
Libya		-		- 000.60		106.04
Liechtenstein		_				
Lihuania		-		1,000.23		
Luxembourg		<u>.</u>		74.52	<u>.</u>	
Madagascar		27.66		-	654 92	
Malawi	<u>u</u>					
Malaysia		_		554 13		
Maliwes - 95.92 - 123.77 14.06 Mali - 578.88 1,422.02 13,651.38 151.25 Matta - 0.61 85.00 179.90 151.25 Mary Marchall Islands - 0.61 85.00 179.90 151.25 Mauritania - 439.18 563.24 1,182.10 121.17 Mauritus - 65.62 2.20.52 2,695.09 353.14 Mexico - 504.62 2,220.52 2,695.09 353.14 Micronesia (Federated States of) - 3.44 - - - Monaco - - 159.81 - 126.05 5.44 Monaco - - 169.81 - 126.05 5.44 Monaco - - 181.33 80.10 200 Moreco - - 18.57 98.84 476.51 600.11 1,047.95 Mozambique -		-				343.32
Mali - 578.88 1,422.02 13,651.38 151.26 Marshall Islands - 0.61 85.00 179.90 - Mauritania - 3.03 - - - Mexico - 858.62 - 39.51 40.37 Mexico - 504.62 2.220.52 2.695.09 353.16 Micronesia (Federated States of) - - 174.97 - - Monaco - - - 174.97 - - Monaco - - - 81.53 80.10 20.06 Morambilo - 159.81 - 126.05 5.44 Morambilo - 159.88 476.51 60.01 1.047.95 Morambilo - 20.38 476.51 60.01 1.047.95 Mauritania - 23.45 477.18 4.849.98 228.19 Myanmar - 1,078.55 2,717.18 4.849.98	•	-		-		14.06
Matta - 0.61 85.00 179.90 - Mauritania - 3.03 - - Mauritaius - 439.18 563.24 1,182.10 121.17 Mexico - 504.82 2,220.52 2,950.99 333.14 Micronesia (Federated States of) - 504.82 2,220.52 2,695.09 333.14 Monaco - - 1,749.77 -	Mali	-		1,422.02		151.29
Mauritania	Malta	-	0.61			-
Mauritius - 85.82 - 39.51 40.37 Mexico - 504.82 2,220.52 2,695.09 353.16 Micronesia (Federated States of) - 3.44 - - - Monaçol - 159.81 - 126.05 5.44 Montecco 16.57 98.88 476.51 60.01 1.047.98 Mozambique - 703.95 247.38 3.578.63 228.13 Myammar - 1,078.55 2,717.18 4,849.98 28.44 Myammar - 1,078.55 2,717.18 4,849.98 28.44 Myammar - 233.95 12.16 305.16 42.93 Nauru - - 234.64 779.55 5,883.56 56.22 Netherlands 3,344 2,921.10 2,084.83 1,462.48 520.06 New Zealand - 131.00 136.67 - 128.99 Nicaragua - 367.93 <t< td=""><td>Marshall Islands</td><td>-</td><td>3.03</td><td>-</td><td>-</td><td>-</td></t<>	Marshall Islands	-	3.03	-	-	-
Mexico	Mauritania	-	439.18	563.24	1,182.10	121.17
Micronesia (Federated States of)	Mauritius	-	85.82	-	39.51	40.37
Monaco - 174,97 - - - - - 5,981 - 126,05 5,41 Montenegro - - 81,53 80,10 20,08 Morcocco 16,57 98,88 476,51 600,11 1,047,98 228,12 Morcomotion 1,047,98 28,44 48,49,98 28,44 Ayanmar - 1,078,55 2,717,18 4,849,98 28,44 Ayanmar - 1,078,55 2,717,18 4,849,98 28,44 Ayanmar - 1,078,55 2,717,18 4,849,98 28,44 Ayanmar - 233,95 12,16 305,16 42,93 142,93 3,41 2,917,00 2,084,83 1,462,48 520,06 66,22 3,281,93 3,241,92 1,128,96 56,22 1,223,72 3,241,00 136,87 - 128,96 56,22 1,223,73 3,447,02 3,424,44 2,249,44 3,447,02 3,424,44 3,424,44 3,447,02 3,424,44 3,434,47 3,434,47 3,434,47 3,434,47 3,434,47		-		2,220.52	2,695.09	353.16
Mongolia - 159.81 - 126.05 5.44 Montenegro - 81.53 80.10 20.08 Morocco 16.57 98.88 476.51 600.11 1,047.98 Mozambique - 703.95 247.38 3,578.63 228.13 Myanmar - 1,078.55 2,171.18 4,849.99 28.44 Namibia - 233.95 12.16 305.16 42.93 Nauru - <th< td=""><td>,</td><td>-</td><td></td><td>-</td><td>-</td><td>-</td></th<>	,	-		-	-	-
Montenegro - - 81.53 80.10 20.08 Morocco 16.57 98.88 476.51 600.11 1,047.95 Mozambique - 703.95 247.38 3,578.63 228.13 Myanmar - 1,078.95 2,717.18 4,849.98 28.44 Mamibia - 233.95 12.16 305.16 42.93 Nauru - - 634.64 779.55 5,883.56 56.22 Netherlands 3.44 2,921.10 2,084.83 1,462.48 520.06 New Zealand - 131.00 136.87 - 128.96 Nicaragua - 326.80 - 162.99 38.11 Niger - 39.32 3,447.02 5,128.05 67.16 Nigeria - 3,257.99 4,049.90 19,841.58 645.32 Norway - 579.55 795.02 1,023.65 66.11 Oman - 145.58 -		-		174.97		-
Morocco 16.57 98.88 476.51 600.11 1,047.95 Mozambique - 703.95 247.38 3,578.63 228.13 Myanmar - 1,078.55 2,717.18 4,849.98 28.44 Namibia - 233.95 12.16 305.16 42.93 Nauru - - - - - Nepal - 634.64 779.55 5,883.56 56.22 Netherlands 3,44 2,921.10 2,084.83 1,462.48 520.06 New Zealand - 131.00 136.87 - 128.96 Nicaragua - 326.80 - 162.99 38.11 Nigeria - 879.32 3,447.02 5,128.05 67.16 Nigeria - 879.35 795.02 1,023.62 661.12 Oman - 145.58 - 115.31 67.48 Pakistan - 899.04 4,569.44 48.838.70 <td< td=""><td><u> </u></td><td>-</td><td></td><td>-</td><td></td><td>-</td></td<>	<u> </u>	-		-		-
Mozambique - 703.95 247.38 3,578.63 228.13 Myanmar - 1,078.55 2,717.18 4,849.98 28.44 Nauru - - - - - - Nepal - - - - - - - Netherlands 3,44 2,921.10 2,084.83 1,462.48 520.08 New Zealand - 131.00 136.87 - 128.96 New Zealand - 148.96 New Zealand - 148.96 New Zealand - 148.96 New Zea	<u> </u>	40.57				
Myanmar - 1,078.55 2,717.18 4,849.98 28.44 Namibia - 233.95 12.16 305.16 42.93 Nauru - - - - - Nepal - 634.64 779.55 5,883.56 56.22 New Zealand - 131.00 136.87 - 128.96 Nicaragua - 326.80 - 162.99 38.11 Niger - 879.32 3,447.02 5,128.05 67.16 Nigeria - 3,257.99 4,049.90 19,841.58 645.32 Norway - 579.55 795.02 1,023.62 661.12 Oman - 145.58 - 115.31 67.46 Pakistan - 899.04 4,569.44 48,838.70 956.64 Pakistan - 899.04 4,569.44 48,838.70 956.64 Papua New Guinea - 413.57 - 514.48 -						,
Namibia - 233.95 12.16 305.16 42.93 Nauru - - -634.64 779.55 5,883.56 56.22 Netherlands 3.44 2,921.10 2,084.83 1,462.48 520.08 New Zealand - 131.00 136.87 - 128.96 Nicaragua - 326.80 - 162.99 38.11 Niger - 879.32 3,447.02 5,128.05 67.18 Nigeria - 3,257.99 4,049.90 19,841.58 645.32 Norway - 579.55 795.02 1,023.62 661.12 Oman - 145.58 - 115.31 67.48 Pakistan - 899.04 4,569.44 48.838.70 956.64 Palau - 0.63 - - - - Palau - 0.63 - - - - - - - - - -	·					
Naturu - <td></td> <td></td> <td>,</td> <td>,</td> <td></td> <td></td>			,	,		
Nepal - 634.64 779.55 5,883.56 56.22 Netherlands 3.44 2,921.10 2,084.83 1,462.48 520.08 New Zealand - 131.00 136.87 - 128.99 Nicaragua - 326.80 - 162.99 38.11 Niger - 3757.99 4,049.90 159.81.58 645.32 Norway - 579.55 795.02 1,023.62 661.12 Oman - 145.58 - 115.31 674.82 Pakistan - 899.04 4,599.44 48.33.70 956.64 Palau - 0.63 - 115.31 674.82 Palau - 0.63 - - - Palau - 0.63 - - - Palau - 0.63 - - - Papua New Guinea - 1,223.71 334.56 301.18 24.46 Per			233.93	12.10	505.10	
Netherlands 3.44 2,921.10 2,084.83 1,462.48 520.08 New Zealand - 131.00 136.87 - 128.99 38.11 Nicaragua - 326.80 - 162.99 38.11 Niger - 879.32 3,447.02 5,128.05 67.16 Nigeria - 3,257.99 4,049.90 19,841.58 645.32 Norway - 579.55 795.02 1,023.62 661.12 Oman - 145.58 - 115.31 67.48 Pakistan - 899.04 4,569.44 48,838.70 956.64 Palau - 1,223.71 334.56 301.18 24.46 Palau - 1,223.71 334.56 301.18 24.46 Papua New Guinea - 1,223.71 334.56 301.18 24.46 Peru - 255.92 - 437.83 24.46 Peru - 87.73 -			634 64	779 55	5 883 56	
New Zealand - 131.00 136.87 - 128.96 Nicaragua - 326.80 - 162.99 38.11 Niger - 879.32 3.447.02 5,128.05 67.16 Nigeria - 3,257.99 4,049.90 19,841.58 645.32 Norway - 579.55 795.02 1,023.62 661.12 Oman - 145.58 - 115.31 67.48 Pakistan - 89.04 4,569.44 48,838.70 956.64 Palau - 0.63 - - - - Palau - 0.63 - - - - Palau - 0.63 -	•					
Nicaragua - 326.80 - 162.99 38.11 Niger - 879.32 3,447.02 5,128.05 67.16 Nigeria - 3,257.99 4,049.90 19,841.58 645.32 Norway - 579.55 795.02 1,023.62 661.12 Oman - 145.58 - 115.31 67.48 Pakistan - 899.04 4,569.44 48,838.70 956.64 Palau - 0.63 - - - Palau - 0.63 - - - Palau - 0.63 - - - Palau - 0.63 - - - - Palau - 0.63 -			,		-	128.96
Niger - 879.32 3,447.02 5,128.05 67.16 Nigeria - 3,257.99 4,049.90 19,841.58 645.32 Norway - 579.55 795.02 1,023.62 661.12 Oman - 145.58 - 115.31 67.46 Pakistan - 899.04 4,569.44 48,838.70 956.64 Palau - 0.63 - - - Panama - 1,223.71 334.56 301.18 24.46 Papua New Guinea - 413.57 - 514.48 - Paraguay - 255.92 - 437.83 24.46 Paraguay - 87.73 - 507.09 148.05 Pilippines - 394.03 1,038.63 5,738.78 57.84 Poland - 19.00 76.30 50.83 203.35 Pottugal - 22.79 27.11 92.12 24.96		_			162.99	38.11
Nigeria - 3,257.99 4,049.90 19,841.58 645.32 Norway - 579.55 795.02 1,023.62 661.12 Oman - 145.58 - 115.31 67.48 Pakistan - 899.04 4,569.44 48,383.70 956.64 Palau - 0.63 - - - Panama - 1,223.71 334.56 301.18 24.46 Papua New Guinea - 413.57 - 514.48 - Paraguay - 255.92 - 437.83 24.46 Peru - 87.73 - 507.09 148.05 Philippines - 3934.03 1,038.63 5,738.78 57.84 Poland - 19.00 76.30 50.83 203.35 Portugal - 22.79 27.11 19.212 24.92 Qatar - 8.88 46.40 - - -	<u>u</u>	-		3.447.02		67.16
Norway - 579.55 795.02 1,023.62 661.12 Oman - 145.58 - 115.31 67.48 Pakistan - 899.04 4,569.44 48,838.70 956.64 Palau - 0.63 - - - Panama - 1,223.71 334.56 301.18 24.46 Papua New Guinea - 413.57 - 514.48 - Paraguay - 255.92 - 437.83 24.46 Peru - 87.73 - 507.09 148.05 Philippines - 934.03 1,038.63 5,738.78 57.84 Poland - 19.00 76.30 50.83 203.35 Portugal - 22.79 27.11 92.12 24.96 Qatar - 8.88 46.40 - - - Republic of Korea - 70.11 13,518.73 99.27 531.04 <td>-</td> <td>-</td> <td></td> <td></td> <td></td> <td>645.32</td>	-	-				645.32
Pakistan - 899.04 4,569.44 48,838.70 956.64 Palau - 0.63 - - - Panama - 1,223.71 334.56 301.18 24.46 Papua New Guinea - 413.57 - 514.48 - Paraguay - 255.92 - 437.83 24.46 Peru - 87.73 - 507.09 148.05 Philippines - 934.03 1,038.63 5,738.78 57.84 Poland - 19.00 76.30 50.83 20.35 Portugal - 22.79 27.11 92.12 24.98 Qatar - 8.88 46.40 - - Republic of Korea - 70.11 13,518.73 99.27 531.04 Republic of Moldova - 170.58 60.28 170.49 60.93 Romania - 248.96 308.60 777.87 80.97 Russian Federation - 35.21 651.81 142.83 1,746.90 <td>Norway</td> <td>-</td> <td>579.55</td> <td>795.02</td> <td>1,023.62</td> <td>661.12</td>	Norway	-	579.55	795.02	1,023.62	661.12
Palau - 0.63 - - - Panama - 1,223.71 334.56 301.18 24.46 Paraguay - 413.57 - 514.48 - Paraguay - 255.92 - 437.83 24.46 Peru - 87.73 - 507.09 148.05 Philippines - 934.03 1,038.63 5,738.78 57.84 Poland - 19.00 76.30 50.83 203.35 Portugal - 19.00 76.30 50.83 203.35 Portugal - 22.79 27.11 92.12 24.98 Qatar - 8.88 46.40 - - - Republic of Korea - 70.11 13,518.73 99.27 531.04 Republic of Moldova - 170.58 60.28 170.49 60.93 Romania - 248.96 308.60 777.87 80.97 <td></td> <td>-</td> <td></td> <td>-</td> <td></td> <td>67.48</td>		-		-		67.48
Panama - 1,223.71 334.56 301.18 24.46 Papua New Guinea - 413.57 - 514.48 - Paraguay - 255.92 - 437.83 24.46 Peru - 87.73 - 507.09 148.05 Phillippines - 934.03 1,038.63 5,738.78 57.84 Poland - 19.00 76.30 50.83 203.35 Portugal - 19.00 76.30 50.83 203.35 Portugal - 22.79 27.11 92.12 24.98 Qatar - 8.88 46.40 - - - Republic of Korea - 70.11 13,518.73 99.27 531.04 Republic of Moldova - 170.58 60.28 170.49 60.93 Romania - 248.96 308.60 777.87 80.97 Russian Federation - 35.21 651.81 142.8		-		4,569.44	48,838.70	956.64
Papua New Guinea - 413.57 - 514.48 - Paraguay - 255.92 - 437.83 24.46 Peru - 87.73 - 507.09 148.05 Philippines - 934.03 1,038.63 5,738.78 57.84 Poland - 19.00 76.30 50.83 203.35 Portugal - 19.00 76.30 50.83 203.35 Portugal - 22.79 27.11 92.12 24.98 Qatar - 8.88 46.40 - - Republic of Korea - 70.11 13,518.73 99.27 531.04 Republic of Moldova - 170.58 60.28 170.49 60.93 Romania - 248.96 308.60 777.87 80.93 Russian Federation - 35.21 651.81 142.83 1,746.90 Rwanda - 567.83 4,815.08 1,592.67 41.60 Saint Kitts and Nevis - 7.43 - -		-		-	-	-
Paraguay - 255.92 - 437.83 24.46 Peru - 87.73 - 507.09 148.05 Philippines - 934.03 1,038.63 5,738.78 57.84 Poland - 19.00 76.30 50.83 203.35 Portugal - 22.79 27.11 92.12 24.98 Qatar - 8.88 46.40 - - - Republic of Korea - 70.11 13,518.73 99.27 531.04 Republic of Moldova - 170.58 60.28 170.49 60.93 Romania - 248.96 308.60 777.87 80.97 Russian Federation - 35.21 651.81 142.83 1,746.90 Rwanda - 35.21 651.81 142.83 1,746.90 Saint Kitts and Nevis - 7.43 - - - Saint Lucia - 4.00 - 8.31 1.71 Saint Vincent and the Grenadines - - -				334.56		24.46
Peru - 87.73 - 507.09 148.05 Philippines - 934.03 1,038.63 5,738.78 57.84 Poland - 19.00 76.30 50.83 203.35 Portugal - 22.79 27.11 92.12 24.98 Qatar - 8.88 46.40 - - Republic of Korea - 70.11 13,518.73 99.27 531.04 Republic of Moldova - 170.58 60.28 170.49 60.93 Romania - 248.96 308.60 777.87 80.97 Russian Federation - 35.21 651.81 142.83 1,746.90 Rwanda - 567.83 4,815.08 1,592.67 41.60 Saint Kitts and Nevis - 7.43 - - - Saint Lucia - 4.00 - 8.31 1.71 Saint Vincent and the Grenadines - - - -		-		-		
Philippines - 934.03 1,038.63 5,738.78 57.84 Poland - 19.00 76.30 50.83 203.35 Portugal - 22.79 27.11 92.12 24.98 Qatar - 8.88 46.40 - - - Republic of Korea - 70.11 13,518.73 99.27 531.04 Republic of Moldova - 170.58 60.28 170.49 60.93 Romania - 248.96 308.60 777.87 80.97 Russian Federation - 35.21 651.81 142.83 1,746.90 Rwanda - 567.83 4,815.08 1,592.67 41.60 Saint Kitts and Nevis - 7.43 - - - Saint Lucia - 4.00 - 8.31 1.71 Saint Vincent and the Grenadines - - - - - Sam Marino - - - <		-		-		24.46
Poland - 19.00 76.30 50.83 203.35 Portugal - 22.79 27.11 92.12 24.98 Qatar - 8.88 46.40 - - - Republic of Korea - 70.11 13,518.73 99.27 531.04 Republic of Moldova - 170.58 60.28 170.49 60.93 Romania - 248.96 308.60 777.87 80.97 Russian Federation - 248.96 308.60 777.87 80.97 Rwanda - 35.21 651.81 142.83 1,746.90 Rwanda - 567.83 4,815.08 1,592.67 41.60 Saint Kitts and Nevis - 7.43 - - - Saint Lucia - 4.00 - 8.31 1.71 Saint Vincent and the Grenadines - - - - - - - - - - -		-		-		148.05
Portugal - 22.79 27.11 92.12 24.98 Qatar - 8.88 46.40 - - - Republic of Korea - 70.11 13,518.73 99.27 531.04 Republic of Moldova - 170.58 60.28 170.49 60.93 Romania - 248.96 308.60 777.87 80.97 Russian Federation - 35.21 651.81 142.83 1,746.90 Rwanda - 567.83 4,815.08 1,592.67 41.60 Saint Kitts and Nevis - 7.43 - - - Saint Lucia - 4.00 - 8.31 1.71 Saint Vincent and the Grenadines - - - - - - Samoa - - - - - - - - San Marino - - - - - - - - -		-				57.84
Qatar - 8.88 46.40 - - Republic of Korea - 70.11 13,518.73 99.27 531.04 Republic of Moldova - 170.58 60.28 170.49 60.93 Romania - 248.96 308.60 777.87 80.97 Russian Federation - 35.21 651.81 142.83 1,746.90 Rwanda - 567.83 4,815.08 1,592.67 41.60 Saint Kitts and Nevis - 7.43 - - - Saint Lucia - 4.00 - 8.31 1.71 Saint Vincent and the Grenadines - - - - - - Samoa - - - - - - - - San Marino - - - - - - - - - - - - - - - - - -		-				
Republic of Korea - 70.11 13,518.73 99.27 531.04 Republic of Moldova - 170.58 60.28 170.49 60.93 Romania - 248.96 308.60 777.87 80.97 Russian Federation - 35.21 651.81 142.83 1,746.90 Rwanda - 567.83 4,815.08 1,592.67 41.60 Saint Kitts and Nevis - 7.43 - - - - Saint Lucia - 4.00 - 8.31 1.71 Saint Vincent and the Grenadines - - - - - Samoa - - - 8.14 - San Marino - - - - - Sao Tome and Principe - 159.77 - 24.19 9.88 Saudi Arabia - 1.00 645.56 91.97 6.57	•				92.12	
Republic of Moldova - 170.58 60.28 170.49 60.93 Romania - 248.96 308.60 777.87 80.97 Russian Federation - 35.21 651.81 142.83 1,746.90 Rwanda - 567.83 4,815.08 1,592.67 41.60 Saint Kitts and Nevis - 7.43 - - - Saint Lucia - 4.00 - 8.31 1.71 Saint Vincent and the Grenadines - - - - - Samoa - - - 8.14 - San Marino - - - - - Sao Tome and Principe - 159.77 - 24.19 9.88 Saudi Arabia - 1.00 645.56 91.97 6.57		-			-	
Romania - 248.96 308.60 777.87 80.97 Russian Federation - 35.21 651.81 142.83 1,746.90 Rwanda - 567.83 4,815.08 1,592.67 41.60 Saint Kitts and Nevis - 7.43 - - - - Saint Lucia - 4.00 - 8.31 1.71 Saint Vincent and the Grenadines - - - - - Samoa - - - 8.14 - San Marino - - - - - Sao Tome and Principe - 159.77 - 24.19 9.88 Saudi Arabia - 1.00 645.56 91.97 6.57		-				
Russian Federation - 35.21 651.81 142.83 1,746.90 Rwanda - 567.83 4,815.08 1,592.67 41.60 Saint Kitts and Nevis - 7.43 - - - Saint Lucia - 4.00 - 8.31 1.71 Saint Vincent and the Grenadines - - - - - Samoa - - - 8.14 - San Marino - - - - - Sao Tome and Principe - 159.77 - 24.19 9.88 Saudi Arabia - 1.00 645.56 91.97 6.57		-				
Rwanda - 567.83 4,815.08 1,592.67 41.60 Saint Kitts and Nevis - 7.43 - - - Saint Lucia - 4.00 - 8.31 1.71 Saint Vincent and the Grenadines - - - - - Samoa - - - - - San Marino - - - - - Sao Tome and Principe - 159.77 - 24.19 9.88 Saudi Arabia - 1.00 645.56 91.97 6.57		-				
Saint Kitts and Nevis - 7.43 - - - Saint Lucia - 4.00 - 8.31 1.71 Saint Vincent and the Grenadines - - - - - - Samoa - - - 8.14 - San Marino - - - - - Sao Tome and Principe - 159.77 - 24.19 9.88 Saudi Arabia - 1.00 645.56 91.97 6.57						,
Saint Lucia - 4.00 - 8.31 1.71 Saint Vincent and the Grenadines - - - - - - Samoa - - - - 8.14 - San Marino - - - - - - Sao Tome and Principe - 159.77 - 24.19 9.88 Saudi Arabia - 1.00 645.56 91.97 6.57				-,013.00		41.00
Saint Vincent and the Grenadines -		-		-		1 71
Samoa - - - - 8.14 - San Marino - - - - - - Sao Tome and Principe - 159.77 - 24.19 9.88 Saudi Arabia - 1.00 645.56 91.97 6.57						
San Marino - - - - - Sao Tome and Principe - 159.77 - 24.19 9.88 Saudi Arabia - 1.00 645.56 91.97 6.57		-		-		-
Sao Tome and Principe - 159.77 - 24.19 9.88 Saudi Arabia - 1.00 645.56 91.97 6.57		_				_
Saudi Arabia - 1.00 645.56 91.97 6.57		-		-		9.88
		_				6.57
	Senegal	-	2,107.37	2,268.15	1,899.86	725.25

	Procurem	ent of services	by UN organiz	ation (Thousar	nd USD)
Vendor Country	UNFCCC	UNFPA	UNHCR	UNICEF	UNIDO
Serbia	-	49.62	628.15	832.25	42.63
Seychelles	-	21.00	-	68.38	17.59
Sierra Leone	-	2,348.76	270.40	5,346.02	37.14
Singapore	-	159.22	35.94	111.25	58.48
Slovakia	-	48.89	66.36	3.00	12.55
Slovenia Solomon Islands	-	-	587.02	412.64 24.03	122.23
Somalia		123.77	1,702.21	6,189.58	154.65
South Africa	_	2,753.44	736.06	7,431.39	1,133.25
South Sudan	0.72	466.11	2,236.80	23,640.62	986.93
Spain	394.27	513.98	830.38	583.93	476.18
Sri Lanka	-	189.52	583.73	315.19	764.24
Sudan	-	2,181.04	6,214.41	5,498.76	144.86
Suriname	-	29.58	-	-	-
Swaziland	-	555.80	5.05	223.66	1.55
Sweden	-	317.16	716.96	886.20	79.67
Switzerland	397.78	683.42	41,970.42	10,294.38	1,799.31
Syrian Arab Republic	-	1,347.98	4,843.89	16,393.24	31.66
Tajikistan	-	117.57	133.12	367.52	-
Thailand	-	1,662.39	4,249.65	2,716.78	672.93
The former Yugoslav Republic of Macedonia	-	53.25	273.89	400.51	2.97
Timor-Leste	-	292.29	250.54	1,111.01	-
Togo	-	501.60	350.54	1,154.84	204.29
Tonga Trinidad and Tobago	-	- 14.20	129.46	-	-
Tunisia	-	361.45	742.04	621.36	1,258.67
Turkey		5,453.94	32,545.10	4,348.05	491.92
Turkmenistan	-	78.59	17.86	34.19	3.08
Tuvalu	-	70.55	-	J 4 .13	3.00
Uganda	_	1.753.06	21,593.17	8,711.11	213.01
Ukraine	-	252.37	1,493.70	7,026.72	1,132.31
United Arab Emirates	-	188.58	1,707.54	1,371.76	77.78
United Kingdom of Great Britain and Northern Ireland	350.07	5,768.29	15,532.23	24,571.67	632.10
United Republic of Tanzania	-	533.50	4,847.02	3,915.57	1,908.54
United States of America	322.87	15,936.52	33,215.50	51,583.22	3,457.39
Uruguay	-	197.82	-	1,148.83	134.16
Uzbekistan	-	174.60	-	516.54	-
Vanuatu	-	1.78	-	1,004.08	-
Venezuela (Bolivarian Republic of)	-	123.27	311.62	134.98	296.25
Viet Nam	-	657.73	81.51	241.78	1,489.39
Yemen	-	1,329.39	10,848.35	7,452.41	-
Zambia	-	1,463.40	1,471.79	9,507.16	72.35
Zimbabwe	6,861.57	1,229.12	777.79	33,679.14	22.29
Subtotal:	0,001.57	125,715.64	616,320.65	851,692.82	104,471.25
Other countries in:					
Africa	-	-	79.50	-	-
Arab states*	-	312.50	3.96	2,927.40	192.87
Asia	-	46.67	-	-	-
Europe	-	159.81	688.68	-	-
Latin America and the Caribbean	-	93.59	40.20	7.00	-
Northern America	-	-	-	-	-
Oceania	-	6.54	-	86.17	104.59
Unspecified	0.004.00	-	-	-	
Grand total:	6,861.57	126,334.74	617,132.99	854,713.39	104,768.71
Procurement of services in					
Developed regions	6,835.88	38,696.87	227,121.82	229,890.47	39,741.39
% of organization's total	99.63%	30.63%	36.80%	26.90%	37.93%
Developing regions &	24.96	48,481.18	285,467.11	382,066.03	56,785.64
economies in transition					
% of organization's total	0.36%	38.38%	46.26%	44.70%	54.20%
LDC regions	0.70	30 156 70	104 544 06	242 756 00	9 244 69
	0.72	39,156.70	104,544.06	242,756.88	8,241.68
% of organization's total	0.01%	30.99%	16.94%	28.40%	7.87%
Not explicitly classified	0.00	_	-	-	-
% of organization's total	0.00%	0.00%	0.00%	0.00%	0.00%
, o o o o o o o o o o o o o o o o o o o	0.0070	3.0070	0.0070	0.0070	0.0070

^{*} Procurement from the State of Palestine

	Procurem	ent of services	by UN organiz	ation (Thousar	nd USD)
Vendor Country	UNOG	UNON	UNOPS	UNOV	UNPD
Afghanistan	16.22	80.40	26,913.90	2,249.99	9,383.54
Albania	-	-	12.91	102.48	-
Algeria	-	-	26.62	237.10	70.22
Andorra	-	-	-	-	-
Angola Antiqua and Barbuda	-	-	1.20	13.34	5.29
Arigua and Barbuda Argentina	-	-	545.26	- 12.45	343.44
Armenia	-	-	6.01	5.00	-
Australia	-	74.00	204.32	8.00	517.43
Austria	-	-	236.43	8,925.60	114.49
Azerbaijan	-	-	21.69	19.60	-
Bahamas	-	-	11.84	42.99	- 451.90
Bahrain Bandladesh	-	13.61	288.32	62.02	451.90
Barbados	-	-	7.74	-	8.12
Belarus	-	7.67	27.41	15.64	-
Belgium	240.16	148.49	630.52	134.69	976.59
Belize	-	-	611.37	-	100.61
Benin	-	-	64.72	37.91	-
Bhutan Politica (Plurinational State of)	-	-	46.58	200.06	-
Bolivia (Plurinational State of) Bosnia and Herzegovina	-	-	38.03 7.42	288.06 16.92	-
Botswana	-	-	44.19	32.37	34.18
Brazil	18.00	-	2,024.60	132.80	18.34
Brunei Darussalam	-	-	´ -	-	-
Bulgaria	11.12	-	<u>-</u>	14.00	10,165.33
Burkina Faso	-	-	9.04	93.58	-
Burundi Cabo Verde	15.96	-	2,696.95 35.87	18.83	532.19 4.60
Cambodia	-	-	1,445.61	113.92	4.00
Cameroon	45.04	-	17.01	17.12	69.53
Canada	239.82	303.69	3,207.48	17.34	32,975.20
Central African Republic	30.61	10.96	2,515.21	5.30	4,017.86
Chad	76.74	-	36.38	59.66	-
Chile	- 070.00	-	162.37	5.20	4 000 40
China Colombia	370.68	-	7,377.95 1,108.03	291.22 6,434.41	4,900.16 260.23
Comoros	-	-	2.87	0,434.41	-
Congo	-	-	29.40	-	-
Costa Rica	-	-	659.39	-	3.30
Côte d'Ivoire	42.97	67.99	2,223.93	87.82	11,387.61
Croatia	-	-	264.25	-	-
Cuba	-	-	11.30 13.22	-	4,725.19
Cyprus Czechia	-	-	32.66	-	29.00
Democratic People's Republic of Korea	-	-	-	-	-
Democratic Republic of the Congo	390.14	-	8,990.25	29.22	28,958.47
Denmark	-	6.37	26,784.86	37.53	235,232.04
Djibouti	-	-	641.99	3.86	4.37
Dominica Dominican Dominica	-	-	9.78 200.98	13.30	1.033.48
Dominican Republic Ecuador	-	4.05	121.04	23.32	6.44
Egypt	90.09	425.00	128.63	1,492.95	875.72
El Salvador	-	-	5,471.58	137.06	-
Equatorial Guinea	-	-	-	-	-
Eritrea	-	-	6.23	-	-
Estonia	-	-	-	-	47.005.74
Ethiopia Fiji	15.00 34.43	52.09 -	5,554.39 79.91	162.94 8.79	47,835.74 25.87
Finland	1.21	-	28.16	0.79	25.67
France	2,410.73	598.08	4,544.30	496.23	99,800.38
Gabon	-,	-	-	0.98	299.53
Gambia	-	-	8.92	-	-
Georgia	-	-	36.18	29.85	7.00
Germany	88.33	270.14	1,189.59	72.38	18,269.69
Ghana Greece	-	-	1,252.72 99.00	116.92 - -	21.28
Grenada	-	-	18.91	-	-
Guatemala	34.89	-	2,271.50	33.42	-
Guinea	-	-	6,994.57	-	-
Guinea Bissau	-	22.26	3.33	132.23	687.53
Guyana	-	-	10.77	-	
Haiti	-	-	6,956.77	-	13,600.82
Honduras	-	-	552.51	-	-
Hungary	-	-	-	-	-

	Procureme	ent of services	by UN organiza	ation (Thous <u>a</u> r	nd USD)
Vendor Country	UNOG	UNON	UNOPS	UNOV	UNPD
Iceland	-	-	-	-	-
India	9.18	-	3,375.37	441.42	719.79
Indonesia Iran (Islamic Republic of)	-	-	348.83 31.77	402.44 398.60	36.84
Iran (Islamic Republic or)	42.00	-	5,173.28	398.60	- 7,567.81
Ireland	154.24	60.70	604.81	-	255.44
Israel	71.33	1,025.13	680.87	263.75	6,110.91
Italy	1,695.28	57.10	1,665.88	271.22	48,718.31
Jamaica	-	-	274.49	-	5.73
Japan	-	-	410.52	34.32	6,400.88
Jordan	547.42	886.61	7,643.66	575.86	18,912.66
Kazakhstan	10.00	9.92	13.60	63.54	-
Kenya	-	9,557.62	8,565.09	4,006.65	83,982.15
Kiribati	-	-	7.06	-	-
Kuwait	-	-	1,352.40	4 000 05	1,077.95
Kyrgyzstan	-	-	39.06 36.64	1,226.95 422.49	-
Lao People's Democratic Republic Latvia	9.61	-	0.61	422.49	-
Lebanon	191.35	929.51	410.11	866.44	4,777.35
Lesotho	-	929.51	11.12	-	4,777.55
Liberia	-	31.50	2,891.23	102.55	7,737.35
Libya	-	-	107.76	17.19	2,317.41
Liechtenstein	-	-	-	-	-
Lithuania	-	-	-	-	-
Luxembourg	41.35	3.96	85.24	7.44	31.83
Madagascar	-	-	139.06	-	-
Malawi	-	-	407.97	16.91	-
Malaysia	-	-	25.71	39.23	269.90
Maldives	-	-	752.58	11.94	40.007.40
Mali Malta	66.51	110.68	6,487.20	272.26 26.84	46,237.40 281.86
Marshall Islands		-		20.04	201.00
Mauritania	-	-	26.52	29.05	_
Mauritius	-	-	110.54	71.53	-
Mexico	-	41.58	225.81	846.27	-
Micronesia (Federated States of)	-	-	-	-	-
Monaco	-	-	-	-	-
Mongolia	-	-	8.92	-	5.38
Montenegro	-	-	-	-	5.69
Morocco	-	-	753.76	338.41	1,322.81
Mozambique	-	-	58.61	139.75	-
Myanmar	-	-	8,549.99	635.52	19.88
Namibia	-	-	22.62	23.74	-
Nauru Nepal	37.62	-	6,795.41	48.26	- 4,478.47
Netherlands	79.78	4.08	8,840.24	52.37	18,996.68
New Zealand	-	45.00	174.08	-	1.24
Nicaragua	-	-	2.54	-	-
Niger	-	-	23.48	87.78	-
Nigeria	111.58	28.38	851.94	4,115.62	639.15
Norway	1,055.08	-	1,298.01	6.59	1,471.74 -
Oman	-	-	2.14	-	
Pakistan	-	-	332.57	694.14	570.48
Palau	-	-			
Panama	-	-	2,154.55	1,621.24	814.60
Papua New Guinea	-	-	49.59	26.09	-
Paraguay Peru	-	-	3,965.18 124,012.74	462.94	-
Philippines	-	-	216.93	180.52	13.28
Poland	40.45	-	7.35	100.02	13.20
Portugal	-	8.71	79.71	6.33	2,182.77
Qatar	-	-	-	-	_,.0
Republic of Korea	-	-	302.41	-	4,082.23
Republic of Moldova	-	-	135.40	7.32	- 1
Romania	-	45.00	8.65	-	-
Russian Federation	186.95	29.69	36.48	163.29	234,448.32
Rwanda	-	87.00	8.42	28.15	1,025.46
Saint Kitts and Nevis	-	-	8.56	-	-
Saint Lucia	-	-	1,661.16	-	-
Saint Vincent and the Grenadines	-	-	11.40	-	-
Samoa San Marino	-	-	2.08	-	-
Sao Tome and Principe	-	-	-	16.94	-
Saudi Arabia	-	263.33	-	-	_
Senegal	84.84	200.00	291.73	458.05	146.35
•	· · · · · ·			. 50.00	

Vendor Country	UNOG	UNON	UNOPS	UNOV	UNPD
Serbia	-	-	13,310.60	215.29	349.18
Seychelles	-	-	58.72	131.67	-
Sierra Leone	-	-	3,881.73	-	110.40
Singapore	-	-	4,187.60	3.90	1,228.65
Slovakia	-	-	10.68	44.53	2.78
Slovenia	-	-	-	32.74	41.90
Solomon Islands	-	-	82.39	-	-
Somalia	-	866.92	13,162.35	24.64	7,192.13
South Africa	-	206.65	13,704.37	435.93	77,442.15
South Sudan	-	150.00	6,801.99	-	32,883.45
Spain	-	229.61	539.01	29.07	12,008.74
Sri Lanka	-	98.71	3,673.31	81.48	-
Sudan	-	104.49	2,057.00	29.00	10,908.55
Suriname	-	_	22.61	27.22	-
Swaziland	-	-	0.61	116.14	-
Sweden	125.82	-	96.34	-	8,711.09
Switzerland	33,468.98	2,947.40	8,329.45	63.64	7,554.62
Syrian Arab Republic	98.60	_,	2,933.25	-	4,675.34
Tajikistan	-	_	3.99	547.38	
Thailand	_	24.32	975.89	427.48	18.60
The former Yugoslav Republic of Macedonia	_	24.02	12.48	0.17	3.18
Timor-Leste			13.63	31.18	5.10
Togo	-	5.73	20.01	22.33	-
Tonga	-	5.73	20.01	-	-
	-	_	4.284.14	-	45.00
Trinidad and Tobago	-	-	, -	200.45	15.88
Tunisia	-	-	3,342.48	390.45	1,106.54
Turkey	62.89	-	168.68	42.06	817.62
Turkmenistan	-	-	2.06	18.32	-
Tuvalu	-	-	-	-	-
Jganda	-	14.02	1,972.21	33.30	17,911.16
Ukraine	-	-	1,783.10	-	66,695.72
United Arab Emirates	99.25	-	14,651.70	302.76	75,666.55
United Kingdom of Great Britain and Northern Ireland	33,017.31	230.88	71,489.49	83.65	105,429.77
United Republic of Tanzania	-	8.27	3,009.42	64.58	4.14
United States of America	2,879.70	1,222.24	24,544.23	490.65	456,687.13
Uruguay	-	-	8,283.99	-	52.74
Uzbekistan	-	-	0.40	200.96	28.06
Vanuatu	-	-	-	-	-
Venezuela (Bolivarian Republic of)	-	-	40.60	-	-
Viet Nam	-	-	60.42	534.35	7.10
Yemen	295.48	-	404.55	0.47	179.20
Zambia	-	-	47.09	-	-
Zimbabwe	_	_	502.04	37.42	17.90
Subtotal:	78,654.72	21,419.49	536,612.89	46,277.03	1,921,126.49
oustotui.	10,00-1112	21,410.40	000,012.00	-10,211100	1,021,120.10
Other countries in:					
Africa	-	_	_	_	38.22
Arab states*	136.12		2,506.12	12.87	142.89
Asia	130.12	-	2,500.12	12.07	142.03
	97.40	-	- -	-	2 E00 EE
Europe	87.40		514.07	-	2,589.55
Latin America and the Caribbean	-	766.07	88.92	-	7,802.24
Northern America	-	-	38,447.21	-	-
Oceania	-	-	150.47	-	-
Unspecified	-	-	-	-	-
Grand total:	78,878.24	22,185.55	578,319.69	46,289.90	1,931,699.38
Procurement of services in					
Developed regions	75,717.69	7,280.56	156,104.54	11,118.90	1,077,693.03
% of organization's total	95.99%	32.82%	26.99%	24.02%	55.79%
Developing regions &	0.404.40	40,000,00	004 050 00	00 740 00	000 440 04
economies in transition	2,131.42	13,360.69	301,852.30	29,743.82	620,146.61
% of organization's total	2.70%	60.22%	52.19%	64.26%	32.10%
o or organization o total	2.1070	OU.ZZ /0	JZ. 13 /0	04.2070	JZ. 10 /0
_DC regions	1 020 12	1 5// 21	120 362 94	5 407 47	233 850 73
% of organization's total	1,029.13	1,544.31	120,362.84	5,427.17	233,859.73
/o Ur Urganization's total	1.30%	6.96%	20.81%	11.72%	12.11%
Nat andiath, alongitical			0.00	0.00	
Not explicitly classified	-		0.00 -	0.00	-
% of organization's total	0.00%	0.00%	0.00%	0.00%	0.00%

Procurement of services by UN organization (Thousand USD)

^{*} Procurement from the State of Palestine

	Procurement of services by UN organization (Thousand USD)						
Vendor Country	UNRWA	UNU	UNV	UNWTO	UPU		
Afghanistan	-	-	-	-	-		
Albania	-	-	-	-	-		
Algeria	-	-	-	-	2.94		
Andorra	-	-	-	-	-		
Angola	-	-	-	-	-		
Antigua and Barbuda	-	-	-	-	-		
Argentina	-	-	-	-	0.47		
Armenia	- 0.70	-	1.62	-	-		
Australia Austria	0.70 14.75	-	20.16	-	95.22 24.21		
Austria Azerbaijan	14.75	-	-	-	10.10		
Bahamas	_	-	-	-	-		
Bahrain	252.87	-	-	-	-		
Bangladesh	-	-	-	-	2.37		
Barbados	-	-	-	-	94.74		
Belarus	-	-	-	-	-		
Belgium	57.36	121.03	26.39	1,146.16	167.34		
Belize	-	-	-	-	20.84		
Benin	-	-	-	-	16.47		
Bhutan	-	-	-	-	0.95		
Bolivia (Plurinational State of)	-	-	-	-	-		
Bosnia and Herzegovina	-	-	-	-	-		
Botswana	-	-	-	-	-		
Brazil	-	-	38.68	-	43.98		
Brunei Darussalam	-	-	-	-	-		
Bulgaria	-	-	-	-	1.94		
Burkina Faso	-	-	-	-	32.64		
Burundi Cabo Verde	_	-	-	-	-		
Canbo verde Cambodia	-	-	-	-	-		
Cameroon	_	-	-	-	34.77		
Canada	16.17	62.48	119.27	1.80	99.29		
Central African Republic	-	-	-	-	-		
Chad	_	-	-	-	3.53		
Chile		-	-	-	-		
China	-	405.69	-	6.14	215.21		
Colombia	-	-	-	-	-		
Comoros	-	-	-	-	17.67		
Congo	-	-	-	-	-		
Costa Rica	-	-	-	-	47.81		
Côte d'Ivoire	-	-	-	-	5.41		
Croatia	-	-	-	-	-		
Cuba	-	-	-	-	3.33		
Cyprus	-	-	-	-	-		
Czechia	-	-	0.31	-	3.61		
Democratic People's Republic of Korea	-	-	-	-	-		
Democratic Republic of the Congo	-	-	-	-	-		
Denmark Biil ii	1,295.63	-	113.43	-	114.74		
Djibouti	-	-	-	-	22.94		
Dominica Dominican Danublia	-	-	-	-	-		
Dominican Republic	-	-	-	-	-		
Ecuador Egypt	183.78	-	-	-	- 7.82		
Egypt El Salvador	183.78	-	-	-	7.82		
El Salvador Equatorial Guinea	-	-	-	-	-		
Eritrea	-	-	-	-	-		
Estonia	-	-	15.80	-	-		
Ethiopia	_	-	-	_	_		
Fiji	-	-	-	-	10.47		
Finland	-	878.16	-	-	-		
France	73.17	-	62.52	284.84	258.71		
Gabon	-	-	-	-	-		
Gambia	-	-	64.25	-	-		
Georgia	-	-	-	-	-		
Germany	299.92	340.58	5,241.27	53.37	505.06		
Ghana	-	157.32	-	-	11.81		
Greece	-	-	-	-	-		
Grenada	-	-	-	-	-		
Guatemala	-	-	-	-	-		
Guinea	-	-	-	-	-		
Guinea Bissau	-	-	-	-	-		
Guyana	-	-	-	-	-		
Haiti	-	-	0.15	-	-		
Honduras	-	-	-	-	-		
Hungary	_	-	-	-	_		

	Procurement of services by UN organization (Thousand U					
Vendor Country	UNRWA	UNU	UNV	UNWTO	UPU	
Iceland	-	-	-	-	-	
India	265.49	11.78	34.98	-	2.49	
Indonesia Iran (Islamic Republic of)	-	-	-	-	4.02	
Iran (Islamic Republic of)	-	-	-	-	-	
Ireland	40.75	-	1.77	-	216.20	
Israel	8,660.00	-	-	-	-	
Italy	2,809.09	20.00	59.28	-	11.84	
Jamaica	-	-	-	-	-	
Japan	96.00	3,195.81	-	13.57	16.95	
Jordan	19,738.93	-	-	-	12.33	
Kazakhstan	-	-	-	-	-	
Kenya	-	157.21	0.65	-	8.34	
Kiribati Kuwait	-	-	-	-	-	
Kyrgyzstan	· ·	-	-	-		
Lao People's Democratic Republic	-	-	-	-	-	
Latvia	-	-	-	-	-	
Lebanon	35,414.08	-	-	-	2.71	
Lesotho	-	-	-	-	-	
Liberia	-	-	-	-	-	
Libya	-	-	-	-	-	
Liechtenstein	-	-	-	-	-	
Lithuania	-	-	-	-		
Luxembourg	-	-	-	-	0.38	
Madagascar	-	-	- 0.45	-	-	
Malawi	-	-	0.15	-	-	
Malaysia Maldives	-	236.11	11.34	-	-	
Mali	· ·	-	12.15	-	-	
Malta	_	-	12.10	-	92.06	
Marshall Islands	-	-	-	-	-	
Mauritania	-	-	-	-	0.88	
Mauritius	-	-	-	-	-	
Mexico	-	39.26	14.00	-	35.61	
Micronesia (Federated States of)	-	-	-	-	-	
Monaco	-	-	-	-	-	
Mongolia	-	-	-	-	-	
Montenegro	-	-	-	-	-	
Morocco Mozambique	-	-	-	-	101.64	
Mozambique Myanmar		-	1.90	-	-	
Namibia		-	1.90	-	-	
Nauru	_	-	-	-	-	
Nepal	-	-	1.56	-	-	
Netherlands	89.95	469.97	9.06	-	91.79	
New Zealand	7.20	-	-	-	-	
Nicaragua	-	-	-	-	-	
Niger	-	-	-	-	-	
Nigeria	-	-	-	-	-	
Norway	375.31	-	-	-	-	
Oman	-	-	-	-	-	
Pakistan		-	-	-	-	
Palau Panama		-	-	-	- 2.74	
Papua New Guinea	-	-	-	-	3.74	
Paraguay	-	-	-	-	4.21	
Peru	_	-	_	_	-	
Philippines	-	-	-	-	0.85	
Poland	-	-	-	-	0.55	
Portugal	-	111.75	-	-	14.71	
Qatar	55.00	-	-	-	54.39	
Republic of Korea	-	-	-	-	11.01	
Republic of Moldova	-	-	-	-		
Romania	-	-	1.53	-	3.26	
Russian Federation	-	-	0.65	-	157.08	
Rwanda	-	-	-	-	-	
Saint Kitts and Nevis	-	-	-	-	-	
Saint Lucia Saint Vincent and the Grenadines	-	-	-	-	-	
Samoa	-	-	-	-	11.18	
San Marino	-	-	-	-	-	
Sao Tome and Principe	-	-	-	-	-	
Saudi Arabia	-	-	-	-	-	
Senegal	-	-	21.93	-	61.28	
-						

Serbia Seychelles	Vendor Country	UNRWA	UNU	UNV	UNWTO	UPU
Sierra Leone	Serbia	-	-	-	-	2.69
Sierra Leone	Seychelles		-	_	-	-
Singapore		-	-	-	-	-
Slovakia		_	10.20	_	-	221.68
Slovenia				-	-	98.0
Solomon Islands South Affrica South Affrica South Suddan Spain Sit Lanka Sit I anka Sit			-	-	-	15.4
Somalia				-	-	-
South Afficia		_	_	_	_	_
South Studen		_	49 23	_	_	10.8
Spain						-
Sit Lanka Sudam			96.92		1 220 00	
Sudam		1,709.77			1,220.99	- 17.0
Suriname		-			-	
Swazeland						3.0
1.37 9.75 6.73 5.80 5.30		-				-
Switzerland		4.07				-
Syrian Arab Republic 6,274.84 - - - -						-
Talikistan The former Yugoslav Republic of Macedonia Timoral earlinor-Lessie Togo Togo Timoral and Tobago Timoral and T			-		-	15,308.6
Thailand		6,274.84	-	-	-	-
The former Yugoslav Republic of Macedonia Timor-Leste Togo Togo Tonga Timidad and Tobago Turisia Turkey Tur		-	-	-	-	-
Timore Leste		-	-	-	-	-
Togg	The former Yugoslav Republic of Macedonia	-	-	-	-	-
Tonga		-	-	-	-	-
Toniga	Togo	-	-	-	-	6.2
Trinidad and Tobago	Tonga	-	-	-	-	-
Tunisa	Trinidad and Tobago	-	-	-	-	-
Turkey		_	-	_	_	117.8
Turkmenistan		112 38		1 78	-	28.2
Livalu	,				_	
Jamada			_			_
Ukraine						
United Arab Emirates					-	
United Kingdom of Great Britain and Northern Ireland						
United Republic of Tanzania United States of America 167.69 181.83 769.55 114.83 409 Uzbekistan						
United States of America 167.69 181.83 769.55 114.83 409 Jruguay 0.40 - 1,286 Jzbekistan		1,582.94	99.98	194.81	18.57	
Unuquay		-				
JZbekistan		167.69	181.83		114.83	
Vanuatu		-	-	0.40	-	1,286.3
Venezuela (Bolivarian Republic of) - - - - 71 Venen - - - - - 71 Yemen - <td></td> <td>-</td> <td>-</td> <td>-</td> <td>-</td> <td>-</td>		-	-	-	-	-
Viet Nam - - - 71. Yemen -		-	-	-	-	-
Verenen	Venezuela (Bolivarian Republic of)	-	-	-	-	-
Zambia	Viet Nam	-	-	-	-	71.7
Zimbabwe Subtotal: 79,666.99 6,644.98 6,978.87 2,860.27 20,596 Dither countries in: Arica	Yemen	-	-	-	-	-
Type	Zambia	-	-	-	-	-
Other countries in: Africa	Zimbabwe	-	-	-	-	-
Africa	Subtotal:	79,666.99	6,644.98	6,978.87	2,860.27	20,596.
Africa					•	
Arab states* Asia						
Asia		-		-	-	-
Europe		65,657.35	-	-	-	-
Latin America and the Caribbean 14. Northern America		-	-	-	-	-
Northern America		-	-	-	-	1.4
Coceania		-	-	-	-	14.2
Unspecified	Northern America	-	-	-	-	5.7
Procurement of services in	Oceania	-	-	-	-	-
Procurement of services in	Unspecified	-	-	_	-	-
Developed regions 17,346.66 5,578.16 6,713.37 2,854.13 17,749. % of organization's total 11.94% 83.95% 96.20% 99.79% 86.0 Developing regions & economies in transition 127,977.68 1,066.82 163.40 6.14 2,678. % of organization's total 88.06% 16.05% 2.34% 0.21% 12.9 LDC regions - - 102.09 - 189. % of organization's total 0.00% 0.00% 1.46% 0.00% 0.9 Not explicitly classified -	Grand total:	145,324.34	6,644.98	6,978.87	2,860.27	20,617.
Developed regions 17,346.66 5,578.16 6,713.37 2,854.13 17,749. % of organization's total 11.94% 83.95% 96.20% 99.79% 86.0 Developing regions & economies in transition 127,977.68 1,066.82 163.40 6.14 2,678. % of organization's total 88.06% 16.05% 2.34% 0.21% 12.9 LDC regions - - 102.09 - 189. % of organization's total 0.00% 0.00% 1.46% 0.00% 0.9 Not explicitly classified -	San and the san transfer					
Mode of organization's total 11.94% 83.95% 96.20% 99.79% 86.00		17 246 66	E E70 16	6 742 27	2.054.42	17 740 3
Developing regions & 127,977.68 1,066.82 163.40 6.14 2,678. economies in transition						
127,977.68	% of organization's total	11.94%	83.95%	96.20%	99.79%	86.09
127,977.68	Developing regions &					
Recommes in transition		127,977.68	1,066.82	163.40	6.14	2,678.5
LDC regions 102.09 - 189. % of organization's total 0.00% 0.00% 1.46% 0.00% 0.9 Not explicitly classified						
% of organization's total 0.00% 0.00% 1.46% 0.00% 0.9 Not explicitly classified	% of organization's total	88.06%	16.05%	2.34%	0.21%	12.99
% of organization's total 0.00% 0.00% 1.46% 0.00% 0.9 Not explicitly classified						
Not explicitly classified	LDC regions	-	-	102.09	-	189.7
Not explicitly classified	% of organization's total	0.00%	0.00%	1.46%	0.00%	0.92
	Not explicitly classified	-	-	-	-	-
	% of organization's total	0.00%	0.00%	0.00%	0.00%	0.00

Procurement of services by UN organization (Thousand USD)

^{*} Procurement from the State of Palestine

	Procurem	ent of services	by UN organiz	zation (Thous	and USD)	%
Vendor Country	WFP	WHO	WIPO	WMO	Total	of total
Afghanistan	14,032.44	26,335.11	-	-	128,360.74	1.43%
Albania	-	208.36	14.86	4.99	6,793.46	0.08%
Algeria	1,267.13	787.38	13.85	-	8,275.84	0.09%
Andorra Angola		- 1,427.49	- 8.93	-	90.00 7.453.49	0.00%
Antigua and Barbuda	30.07	1,421.49	2.14	-	44.58	0.00%
Argentina	5.80	663.49	74.37	0.97	16,311.33	0.18%
Armenia	355.34	576.45	2.60	-	5,154.69	0.06%
Australia	896.25	8,566.94	331.59	39.83	26,933.34	0.30%
Austria	17.87	1,124.35	131.39	4.29	78,318.79	0.87%
Azerbaijan Bahamas	-	210.06	19.21 -	-	7,953.19 220.11	0.09%
Bahrain	-	2,328.21	-	-	4,589.04	0.00%
Bangladesh	2,357.47	5,319.52	15.52	-	30,599.54	0.34%
Barbados	-	55.35	37.50	2.42	2,906.41	0.03%
Belarus	-	729.06	8.28	-	4,474.26	0.05%
Belgium	1,422.07	4,910.93	5,732.58	105.81	72,767.44	0.81%
Belize	-	20.00	11.50	-	1,340.91	0.01%
Benin	362.02	1,003.13	2.72	-	7,214.13	0.08%
Bhutan	32.63	113.80	3.08	-	1,195.83	0.01%
Bolivia (Plurinational State of) Bosnia and Herzegovina	260.11	33.30 514.13	- 4.72	-	7,286.81 20,105.56	0.08% 0.22%
Botswana	-	220.52	18.67	-	3,002.63	0.22%
Brazil	572.36	1,284.34	151.71	27.85	92,789.91	1.03%
Brunei Darussalam	-	8.66	75.50	-	120.77	0.00%
Bulgaria	1,641.32	1,440.66	11.93	-	14,542.61	0.16%
Burkina Faso	1,340.82	3,323.68	1.97	21.36	24,571.25	0.27%
Burundi	4,319.67	441.03	-	-	19,379.66	0.22%
Cabo Verde	-	245.67	-	-	1,509.26	0.02%
Cambodia Cameroon	1,201.73	1,691.13	37.88	-	10,297.65	0.11%
Canada	9,351.50 10,067.11	4,583.16 10,924.32	299.94 304.85	- 94.15	30,653.51 86,332.85	0.34% 0.96%
Central African Republic	5,770.61	1,861.67	-	94.13	24,882.39	0.90%
Chad	16,103.79	1,582.34	-	-	43,165.30	0.48%
Chile	219.10	97.68	33.54	-	20,334.61	0.23%
China	610.53	3,188.71	2,204.66	36.60	69,818.25	0.78%
Colombia	1,201.49	586.87	139.53	1.33	50,497.88	0.56%
Comoros	105.60	443.15	-	-	2,301.51	0.03%
Congo	1,049.60	10,158.44	-	-	14,386.27	0.16%
Costa Rica Côte d'Ivoire	942.60	216.71 3,415.67	10.59 20.24	-	13,258.10 38,523.76	0.15% 0.43%
Croatia	942.00	535.21	8.41	1.82	4,542.76	0.43%
Cuba	40.69	142.66	10.82	-	2,056.36	0.02%
Cyprus	84.46	322.52	-	-	11,594.25	0.13%
Czechia	7.38	193.65	3.72	-	5,032.55	0.06%
Democratic People's Republic of Korea	154.93	161.58	-	-	863.80	0.01%
Democratic Republic of the Congo	11,684.28	7,117.90	-	-	105,395.14	1.17%
Denmark	5,227.01	5,603.59	46.95	3.92	490,698.60	5.45%
Djibouti	11,055.52	1,782.73	7.68	-	17,099.70	0.19%
Dominica Dominican Republic	2.50	11.06	1.50 36.64	-	207.56 8,522.91	0.00% 0.09%
Ecuador	1,086.38	23.79	9.62	1.93	10,219.92	0.03%
Egypt	3,381.77	4,304.26	208.89	-	34,319.61	0.38%
El Salvador	796.81	152.77	2.00	-	10,826.21	0.12%
Equatorial Guinea	-	191.09	-	-	1,609.67	0.02%
Eritrea	67.38	411.87	-	-	1,951.99	0.02%
Estonia	-	305.54	3.73	-	615.77	0.01%
Ethiopia	40,997.92	13,495.02	4.07	-	155,407.41	1.73%
Fiji Finland	79.04	1,139.49	3.32	- 1.62	12,291.51 3,072.37	0.14% 0.03%
Finland France	11,145.73	760.67 15,269.40	3,332.76	32.64	201,633.41	2.24%
Gabon	11,145.75	550.05	-	32.04	2,639.80	0.03%
Gambia	329.84	906.50	1.55	-	3,860.40	0.04%
Georgia	88.73	1,181.11	12.35	-	11,691.69	0.13%
Germany	8,197.82	5,314.05	1,214.01	57.02	71,865.36	0.80%
Ghana	3,574.31	4,198.46	18.32	-	22,527.90	0.25%
Greece	1,475.39	469.11	18.47	-	45,386.63	0.50%
Grenada	4.005.00	-	-	-	496.43	0.01%
Guatemala Guinea	1,285.83	0.62	3.30	- 0.27	10,142.11	0.11%
Guinea Guinea Bissau	2,946.37 676.68	7,198.53 497.52	7.60 5.90	-	25,013.48 5,273.59	0.28% 0.06%
Guyana	-	2.69	0.76		1,647.79	0.00%
Haiti	7,777.55	87.50	0.71	-	40,269.83	0.02 %
Honduras	1,412.45	-	1.39	-	5,711.38	0.06%
Hungary	8.56	664.80	102.36	-	9,598.11	0.11%

Contame		Procureme	ent of services	by UN organiz	ation (Thousa	and USD)	
Incident	Vendor Country						% of total
India	_	68.33			-		
Iran (Islamic Republic of)	India			636.83	0.32		
Iraq	Indonesia	476.61	4,068.22	7.98	-	29,232.63	0.32%
Ireland	·			3.00	-	•	
Israel					-		
Italy					16.21		
Jamanica 1,28.76 35.90 - 2,568.15 0.039 0.329 0.039 0.036 0.05					- 274.78		
Japan	•	33,073.30					
Jordan		434.98			11.70		
Keryas (65,373.02 10.421.21 361.46 32.12 255,280.31 2.84% Klimbal (•						
Kimbatt 74.60	Kazakhstan	3.86	729.32	4.91	-	7,634.71	0.08%
Kuwait 74,60 941,72 3.32 - 11,429.00 0.13% Kyrgyzstan 539.57 555.23 3,70 - 11,773.70 1.3%		65,373.02		361.46	32.12		
Kyrgyzstan				-	-		
Lao People's Democratic Republic 2,088.99 997.15 35.79 1.03 7,270.88 0.09% Lebanon 10,989.57 3,276.61 16.01 4.56 195,246.70 21.7% Lebanon 10,989.57 3,276.61 16.01 4.56 195,246.70 21.7% Liberia 3,307.72 3,368.16 -							
Latvis							
Lebannon		2,000.99					
Lesotho		10 989 57					
Liberia 3,307.72 3,368.16 - 2,944.40 0,03% 0,06% Liberbaresin - - 5,630.44 0,06% 0,06% Liberbaresin - - - - 0,00% 0,06	Lesotho				-		0.04%
Liechtenstein					-	29,444.06	0.33%
Linhuania	Libya	1.95	46.81		-	5,630.54	0.06%
Luxembourg		-	-		-		
Madagascar Malayaki 15,662,70 1,533,99 21,29 22,21 32,765,26 0,36% Malaysia 3,679,99 1,868,73 48,09 - 21,506,86 0,24% Malaysia 7,491,67 3,448,71 1,00 - 90,637,31 1,01% Malay 16,749,167 3,448,71 1,00 - 90,637,31 1,01% Marshall Islands 21,44 58,44 28,04 - 2,435,75 0,30% Marshall Islands 2,504,74 1,00 - 90,637,31 1,01% Marshall Islands 5,504 3,25 - 112,72 0,00% Marshall Islands 5,504 3,25 - 112,72 0,00% Marshall Islands 5,504 3,658,89 115,96 43,46 1,01 5,271,83 0,06% Mary 16,204 3,658,89 115,96 43,46 1,01 5,271,83 0,06% Marshall Islands 5,504 3,658,89 115,96 43,46 1,01 5,271,83 0,06% Marshall Islands 5,504 3,658,89 115,96 43,46 1,01 5,271,83 0,06% Marshall Islands 5,504 3,658,89 115,96 43,46 1,01 5,271,83 0,06% Marshall Islands 5,504 3,658,89 115,96 43,46 1,01 5,271,83 0,06% Marshall Mar					-		
Malawi	-				-		
Malaysia					-		
Malives 680.22 - 3,052.91 0.3% Mali 7,491.67 3,448,71 1.00 - 90,637.31 1.01% Marthall Slands - 5.01 3,265 - 112,72 0.00% Maurithus 3,653.69 115,99 43.46 1.01 5.271.83 0.07% Mexico 52.01 361.05 53.47 - 12,284.23 0.21% Micronesia (Federated States of) - 19.42 - - 26.40 0.00% Monaco - 19.42 - - 26.40 0.00% Morocco 58.47 202.52 2.31 - 26.40 0.00% Morocco 58.47 202.52 2.31 - 3.348.40 0.01% Morocco 58.47 202.52 2.31 - 3.3482.51 0.03% Morocco 58.47 202.52 2.31 - 3.05.93.73 1.04 0.4% Mozambiu 14.652.62					-		
Malt 7,491,67 3,448,71 1.00 - 90,637,31 101% Marshall Islands 821,44 584,49 28.04 - 2,433,57 0.03% Marshall Islands - 5.01 3.25 - 112,72 0.00% Mauritius 3,653,68 115,98 43,46 1.01 5,271,83 0.06% Mexico 52.01 361,59 43,46 1.01 5,271,83 0.06% Mexico 52.01 361,59 43,46 1.01 5,271,83 0.06% Micronesia (Federated States of) - 11,43 - - 26,40 0.00% Microcco - 19,42 - - 452,86 0.01% Moramoticul - 718,34 16,45 - 3,191,49 0.04% Moramoticul - 861,80 116,53 11.39 11,356,15 0.13 Moramoticul - 861,80 116,53 11.39 11,356,15 0.34 Myanmar					-		
Marshall Islands	Mali	7,491.67	3,448.71	1.00	-	90,637.31	
Mauritania		821.44			-		
Mauritius 3,683,69 115,96 43,46 1.01 5,271,83 0,06% Mexico 52.01 361,05 53,47 - 19,282,32 0,21% Micronesia (Federated States of) - 11,43 - - 26,40 0,00% Monaco - 718,34 16,45 - 3,191,49 0,04% Mondelia - 718,34 16,45 - 3,191,49 0,04% Morteco - 861,80 116,53 11,39 11,366,15 0,13% Mozambique 14,652,62 1,748,18 14,16 - 30,509,87 0,34% Mayammar 2,641,18 2,544,31 26,90 - 3,103,84 0,33% Namibia 94,88 1,235,29 0,97 - 3,103,84 0,33% Nepal 4,138,36 2,298,63 45,94 0,96 33,292,69 0,37% New Zealand 3,303,48 6,182,09 329,28 41,35 9,027,39 1,00%					-		
Mexico 52.01 361.05 53.47 - 19.238.23 0.21% Micronesia (Federated States of) - 11.43 - - 26.40 0.00% Monaco - 19.42 - - 452.86 0.01% Mongolia - 718.34 16.45 - 3,374.04 0.04% Monteregro 58.47 202.52 2.21 - 3,374.04 0.04% Moreco - 861.80 116.53 11.39 11,356.15 0.13% Morambique 14.652.62 1.748.18 14.16 - 30,509.87 0.37% Myanmar 2.641.18 2.544.31 2.690 - 3,452.51 0.37% Myanmar 2.641.18 2.544.31 2.690 - 3,103.48 0.03% Naru 2.240.20 2.296.3 45.94 0.96 33.292.69 0.37% Nebral and 3.303.48 6.182.09 329.28 41.35 90.027.39 1.00%							
Micronesia (Federated States of)							
Monaco							
Mongolia - 718.34 16.45 - 3,191.49 0.04% Morceco 5.847 202.52 2.31 - 3,374.04 0.04% Morceco - 861.80 116.53 11.39 11,356.15 0.13% Mozambique 14,652.62 1,748.18 14.16 - 30,509.87 0.3% Namibia 94.88 1,235.29 0.97 - 3,103.48 0.3% Nauru - - - - - - 7.29 0.0% Nepal 4,138.36 2,298.63 45.94 0.96 33,292.69 0.37% Netherlands 3,303.48 6,182.09 329.28 41.35 90,027.39 1.00% New Zealand 358.24 98.38 8.94 - 3,983.12 0.04% Nicaragua 771.29 104.03 5.78 - 2,634.38 0.03% Nigeria 5,228.03 23,512.38 21.56 9.46 70,974.11 0	,	-		-	-		
Morocco - 861.80 116.53 11.39 11,356.15 0.13% Mozambique 14,652.62 1,748.18 14.16 - 30,509.87 0.34% Myanmar 2,641.18 2,544.31 26.90 - 33,452.51 0.37% Namibia 94.88 1,235.29 0.97 - 3,103.84 0.03% Neuru - - - 7.29 0.00% Nepal 4,138.36 2,298.63 45.94 0.96 33,292.69 0.37% Netherlands 33,03.48 6,182.09 329.28 41.35 90,027.39 1.00% New Zealand 358.24 983.88 8.94 - 3,983.12 0.04% Nicaragua 771.29 10.03 5.78 - 2,634.38 0.03% Niger 9,675.41 1,650.69 - - 2,430.741 0.27% Norway 11,461.46 3,762.74 1,769 - 32,594.21 0.36% Oman <td>Mongolia</td> <td>-</td> <td></td> <td>16.45</td> <td>-</td> <td></td> <td>0.04%</td>	Mongolia	-		16.45	-		0.04%
Mozambique 14,652,62 1,748,18 14,16 - 30,509,87 0,34% Myanmar 2,641,18 2,544,31 26,90 - 33,452,51 0,37% Namibia 94,88 1,235,29 0,97 - 3,103,84 0,03% Nauru - - - - - 7,29 0,00% Netpal 4,138,36 2,298,63 45,94 0,96 33,292,69 0,37% New Zealand 358,24 983,88 8,94 - 3,983,12 0,00% Nicaragua 771,29 104,03 5,78 - 2,634,38 0,03% Nicaragua 771,29 104,03 5,78 - 2,634,38 0,03% Nicaragua 771,29 104,03 2,512,38 8,94 - 3,983,12 0,00% Nigeria 9,675,41 1,650,69 - - 24,307,41 0,27% Norway 11,461,46 3,762,74 17,69 - 2,533,40	Montenegro	58.47					
Myanmar 2,641.18 2,544.31 26,90 - 33,452.51 0.37% Namibia 94.88 1,235.29 0.97 - 3,103.84 0.03% Namibia 94.88 1,235.29 0.97 - 3,103.84 0.03% Neuri - - - - 7.29 0.00% Netherlands 3,303.48 6,182.09 329.28 41.35 90.077.39 1.00% New Zealand 358.24 983.88 8.94 - 3,983.12 0.04% Niger 9,675.41 1,650.69 - - 26,3438 0.03% Niger 9,675.41 1,650.69 - - 24,307.41 0.27% Nigeria 5,228.03 23,512.38 21.56 9.46 70,974.71 0.79% Norway 11,461.46 3,762.74 17.69 - 22,302.0 0.00% Oma - 132,89.16 8,575.50 2.93 - 106,716.77 1.19%		-				•	
Namibia 94.88 1,235.29 0.97 - 3,103.84 0.03% Nauru - - 7.29 0.00% Nepal 4,138.36 2,298.63 45.94 0.96 33,292.69 0.37% Netherlands 3,303.48 6,182.09 329.28 41.35 90,027.39 1.00% New Zealand 358.24 983.88 8.94 - 3,983.12 0.04% Nicaragua 771.29 104.03 5.78 - 2,634.38 0.03% Niger 9,675.41 1,650.69 - - 2,4307.41 0.27% Nigeria 5,228.03 23,512.38 2.156 9.46 70,974.71 0.79% Norway 11,461.46 3,762.74 17.69 - 24,307.41 0.79% Oman 13,289.16 8,575.50 29.43 - 106,716.77 1.19% Palau - 5.83 - - 29.20 0.00% Papua New Guinea 121,23 <td></td> <td></td> <td></td> <td></td> <td>-</td> <td></td> <td></td>					-		
Nauru - - - - 7.29 0.00% Nepal 4,138.36 2,298.63 45.94 0.96 33,292.69 0.37% New Zealand 358.24 983.88 8.94 - 3,983.12 0.04% Nicaragua 771.29 104.03 5.78 - 2,634.38 0.03% Niger 9,675.41 1,650.69 - - 24,307.41 0.27% Nigeria 5,228.03 23,512.38 21.56 9.46 70,974.71 0.79% Norway 11,461.46 3,762.74 17.69 - 32,594.21 0.36% Oman - - 13,889.16 8,575.50 29.43 - 106,716.77 1.19% Palua - - 5.83 - - 22,188.95 0.01% Palua - - 5.83 - - 22,188.95 0.01% Palua New Guinea 121.23 876.43 - - 7,196.13					-		
Nepal 4,138.36 2,298.63 45.94 0.96 33,292.69 0.37% Netherlands 3,303.48 6,182.09 329.28 41.35 90,027.39 1.00% New Zealand 358.24 98.388 8.94 - 3,983.12 0.04% Nicaragua 771.29 104.03 5.78 - 2,634.38 0.03% Niger 9,675.41 1,650.69 - - 24,307.41 0.27% Nigeria 5,228.03 23,512.38 21.56 9,46 70,974.71 0.79% Norway 11,461.46 3,762.74 17.69 - 32,594.21 0.36% Oman - 134.84 8.81 - 556.95 0.01% Pakistan 13,289.16 8,575.50 29.43 - 106,716.77 1.19% Palau - 5.83 - - 29.20 0.00% Panama 3,070.32 67.80 7.89 - 22,188.95 0.25%		94.00	1,235.29	0.97	-		
Netherlands 3,303.48 6,182.09 329.28 41.35 90,027.39 1.00% New Zealand 358.24 983.88 8.94 - 3,983.12 0.04% Nicaragua 771.29 104.03 5.78 - 2,634.38 0.03% Niger 9.675.41 1,650.69 - - 24,307.41 0.27% Nigeria 5,228.03 23,512.38 21.56 9.46 70,974.71 0.79% Norway 11,461.46 3,762.74 17.69 - 32,594.21 0.36% Oman - 134.84 8.81 - 556.95 0.01% Pakistan 13,289.16 8,575.50 29.43 - 106,716.77 1.19% Palau - 5.83 - - 22,218.895 0.25% Papua New Guinea 121.23 876.43 - - 7,96.13 0.08% Paraguay 151.29 27.36 11.97 - 9,151.77 0.10%		4.138.36	2.298.63	45.94	0.96		
Nicaragua 771.29 104.03 5.78 - 2,634.38 0.03% Niger 9,675.41 1,650.69 - - 24,307.41 0.27% Nigeria 5,228.03 23,512.38 21,56 9.46 70,974.71 0.79% Norway 11,461.46 3,762.74 17.69 - 32,594.21 0.36% Oman - 134.84 8.81 - 556.95 0.01% Pakistan 13,289.16 8,575.50 29.43 - 106,716.77 1.19% Palau - 5.83 - - 29.20 0.00% Panama 3,070.32 67.80 7.89 - 22,188.95 0.25% Papua New Guinea 151.29 27.36							1.00%
Niger 9,675.41 1,650.69 - - 24,307.41 0.27% Nigeria 5,228.03 23,512.38 21.56 9.46 70,974.71 0.79% Norway 11,461.46 3,762.74 17.69 - 32,594.21 0.36% Oman 1-4 134.84 8.81 - 556.95 0.01% Pakistan 13,289.16 8,575.50 29.43 - 106,716.77 1.19% Palau - 5,83 - - 29.20 0.00% Panama 3,070.32 67.80 7.89 - 22,188.95 0.25% Papua New Guinea 121.23 876.43 - - 7,196.13 0.08% Paraguay 151.29 27.36 11.97 - 9,151.77 0.10% Peru 568.99 276.68 27.50 - 175,277.50 1.95% Philippines 2,303.94 8,892.31 82.71 - 35,777.44 0.40% P	New Zealand	358.24	983.88	8.94	-	3,983.12	0.04%
Nigeria 5,228.03 23,512.38 21.56 9.46 70,974.71 0.79% Norway 11,461.46 3,762.74 17.69 - 32,594.21 0.36% Oman - 134.84 8.81 - 556.95 0.01% Pakistan 13,289.16 8,575.50 29.43 - 106,716.77 1.19% Palau - 5.83 - - 29.20 0.00% Panama 3,070.32 67.80 7.89 - 29.20 0.00% Papua New Guinea 121.23 876.43 - - 7,196.13 0.08% Paraguay 151.29 27.36 11.97 - 9,151.77 0.10% Peru 568.99 276.68 27.50 - 175,277.50 1.95% Pollippines 2,303.94 8,892.31 82.71 - 35,777.44 0.40% Pollipines 2,363.94 8,892.31 82.71 - 35,777.44 0.40% <t< td=""><td></td><td></td><td></td><td>5.78</td><td>-</td><td></td><td>0.03%</td></t<>				5.78	-		0.03%
Norway 11,461.46 3,762.74 17.69 - 32,594.21 0.36% Oman - 134.84 8.81 - 556.95 0.01% Pakistan 13,289.16 8,575.50 29.43 - 106,716.77 1.19% Palau - 5.83 - - 29.20 0.00% Panama 3,070.32 67.80 7.89 - 22,188.95 0.25% Papua New Guinea 121.23 876.43 - - 7,196.13 0.08% Paraguay 151.29 27.36 11.97 - 9,151.77 0.10% Peru 568.99 276.68 27.50 - 175,277.50 1.95% Philippines 2,303.94 8,892.31 82.71 - 35,777.44 0.40% Poland - 385.14 102.45 - 1,793.05 0.02% Portugal 8.24 1,010.89 67.26 - 5,722.38 0.06% Qatar		-,		-	-		
Oman - 134.84 8.81 - 556.95 0.01% Pakistan 13,289.16 8,575.50 29.43 - 106,716.77 1.19% Palau - 5.83 - - 29.20 0.00% Panama 3,070.32 67.80 7.89 - 22,188.95 0.25% Papua New Guinea 121.23 876.43 - - 7,196.13 0.08% Paraguay 151.29 27.36 11.97 - 9,151.77 0.10% Peru 568.99 276.68 27.50 - 175,277.50 1.95% Philipipines 2,303.94 8,892.31 82.71 - 35,777.44 0.40% Poland - 385.14 102.45 - 1,793.05 0.02% Portugal 8.24 1,010.89 67.26 - 5,722.38 0.06% Qatar - 1,091.16 17.71 - 1,681.27 0.02% Republic of Korea	-		,		9.46	- , -	
Pakistan 13,289.16 8,575.50 29.43 - 106,716.77 1.19% Palau - 5.83 - 2.248.95 0.00% Papua New Guinea 3,070.32 67.80 7.89 - 22,188.95 0.25% Papua New Guinea 121.23 876.43 7,196.13 0.08% Paraguay 151.29 27.36 11.97 - 9,151.77 0.10% Peru 568.99 276.68 27.50 - 175,277.50 1.95% Philippines 2,303.94 8,892.31 82.71 - 35,777.44 0.40% Poland - 385.14 102.45 - 1,793.05 0.02% Portugal 8.24 1,010.89 67.26 - 5,722.38 0.06% Qatar - 1,091.16 17.71 - 1,681.27 0.02% Republic of Korea 26.44 405.57 2,691.83 - 27,179.80 0.30% Republic of Moldova 3,592.78 939.57 7.25 - 16,042.55 0.18% Russian Federation 1,093.01 3,409.27					-	- ,	
Palau - 5.83 - - 29.20 0.00% Panama 3,070.32 67.80 7.89 - 22,188.95 0.25% Papua New Guinea 121.23 876.43 - - 7,196.13 0.08% Paraguay 151.29 27.36 11.97 - 9,151.77 0.10% Peru 568.99 276.68 27.50 - 175,277.50 1.95% Philippines 2,303.94 8,892.31 82.71 - 35,777.44 0.40% Poland - 385.14 102.45 - 1,793.05 0.02% Portugal 8.24 1,010.89 67.26 - 5,722.38 0.06% Qatar - 1,091.16 17.71 - 1,681.27 0.02% Republic of Korea 26.44 405.57 2,691.83 - 27,179.80 0.30% Republic of Moldova 3,592.78 939.57 7.25 - 16,042.55 0.18%					-		
Panama 3,070.32 67.80 7.89 - 22,188.95 0.25% Papua New Guinea 121.23 876.43 - - 7,196.13 0.08% Paraguay 151.29 27.36 11.97 - 9,151.77 0.10% Peru 568.99 276.68 27.50 - 175,277.50 1.95% Philippines 2,303.94 8,892.31 82.71 - 35,777.44 0.40% Poland - 385.14 102.45 - 1,793.05 0.02% Pottugal 8.24 1,010.89 67.26 - 5,722.38 0.06% Qatar - 1,091.16 17.71 - 1,681.27 0.29% Republic of Korea 26.44 405.57 2,691.83 - 27,179.80 0.30% Republic of Moldova 3,592.78 393.57 7.25 - 16,602.05 0.18% Romania - 13,022.98 2.92 - 16,602.05 0.18%		-	- /		-		
Papua New Guinea 121.23 876.43 - - 7,196.13 0.08% Paraguay 151.29 27.36 11.97 - 9,151.77 0.10% Peru 568.99 276.68 27.50 - 175,277.50 1.95% Philippines 2,303.94 8,892.31 82.71 - 35,777.44 0.40% Poland - 385.14 102.45 - 1,793.05 0.02% Portugal 8.24 1,010.89 67.26 - 5,722.38 0.06% Qatar - 1,091.16 17.71 - 1,681.27 0.02% Republic of Korea 26.44 405.57 2,691.83 - 27,179.80 0.30% Republic of Moldova 3,592.78 939.57 7.25 - 16,042.55 0.18% Romania - 13,022.98 2.92 - 16,602.05 0.18% Russian Federation 1,093.01 3,409.27 363.49 47.23 248,762.76 2		3,070.32			-		0.25%
Peru 568.99 276.68 27.50 - 175,277.50 1.95% Philippines 2,303.94 8,892.31 82.71 - 35,777.44 0.40% Poland - 385.14 102.45 - 1,793.05 0.02% Portugal 8.24 1,010.89 67.26 - 5,722.38 0.06% Qatar - 1,091.16 17.71 - 1,681.27 0.02% Republic of Korea 26.44 405.57 2,691.83 - 27,179.80 0.30% Republic of Moldova 3,592.78 939.57 7.25 - 16,042.55 0.18% Romania - 13,022.98 2.92 - 16,602.05 0.18% Russian Federation 1,093.01 3,409.27 363.49 47.23 248,762.76 2.76% Rwanda 1,859.93 1,179.78 54.33 9.57 14,96.21 0.17% Saint Kitts and Nevis - - - 0.95 - 184.	Papua New Guinea	121.23	876.43	-	-	7,196.13	0.08%
Philippines 2,303.94 8,892.31 82.71 - 35,777.44 0.40% Poland - 385.14 102.45 - 1,793.05 0.02% Portugal 8.24 1,010.89 67.26 - 5,722.38 0.06% Qatar - 1,091.16 17.71 - 1,681.27 0.02% Republic of Korea 26.44 405.57 2,691.83 - 27,179.80 0.30% Republic of Moldova 3,592.78 939.57 7.25 - 16,042.55 0.18% Romania - 13,022.98 2.92 - 16,002.05 0.18% Russian Federation 1,093.01 3,409.27 363.49 47.23 248,762.76 2.76% Rwanda 1,859.93 1,179.78 54.33 9.57 14,976.21 0.17% Saint Kitts and Nevis - - - 0.95 - 184.78 0.00% Saint Lucia - - - 8.19 -	• •				-		0.10%
Poland - 385.14 102.45 - 1,793.05 0.02% Portugal 8.24 1,010.89 67.26 - 5,722.38 0.06% Qatar - 1,091.16 17.71 - 1,681.27 0.02% Republic of Korea 26.44 405.57 2,691.83 - 27,179.80 0.30% Republic of Moldova 3,592.78 939.57 7.25 - 16,042.55 0.18% Romania - 13,022.98 2.92 - 16,042.55 0.18% Russian Federation 1,093.01 3,409.27 363.49 47.23 248,762.76 2.76% Rwanda 1,859.93 1,179.78 54.33 9.57 14,976.21 0.17% Saint Kitts and Nevis - - - 0.95 - 184.78 0.00% Saint Lucia - - 8.19 - 1,973.96 0.02% Samoa - - 15.88 - 220.46 0.00% <td></td> <td></td> <td></td> <td></td> <td>-</td> <td>•</td> <td>1.95%</td>					-	•	1.95%
Portugal 8.24 1,010.89 67.26 - 5,722.38 0.06% Qatar - 1,091.16 17.71 - 1,681.27 0.02% Republic of Korea 26.44 405.57 2,691.83 - 27,179.80 0.30% Republic of Moldova 3,592.78 939.57 7.25 - 16,042.55 0.18% Romania - 13,022.98 2.92 - 16,602.05 0.18% Russian Federation 1,093.01 3,409.27 363.49 47.23 248,762.76 2.76% Rwanda 1,859.93 1,179.78 54.33 9.57 14,976.21 0.17% Saint Kitts and Nevis - - - 0.95 - 184.78 0.00% Saint Lucia - - 8.19 - 1,973.96 0.02% Saint Vincent and the Grenadines - - 15.88 - 220.46 0.00% Samoa - 239.93 - - 2,743.76	• • • • • • • • • • • • • • • • • • • •	2,303.94			-		
Qatar - 1,091.16 17.71 - 1,681.27 0.02% Republic of Korea 26.44 405.57 2,691.83 - 27,179.80 0.30% Republic of Moldova 3,592.78 939.57 7.25 - 16,042.55 0.18% Romania - 13,022.98 2.92 - 16,602.05 0.18% Russian Federation 1,093.01 3,409.27 363.49 47.23 248,762.76 2,76% Rwanda 1,859.93 1,179.78 54.33 9.57 14,976.21 0.17% Saint Kitts and Nevis - - 0.95 - 184.78 0.00% Saint Lucia - - - 8.19 - 1,973.96 0.02% Saint Vincent and the Grenadines - - 15.88 - 220.46 0.00% Samoa - 239.93 - - 2,743.76 0.03% San Marino - - - - - -		8 24			-		
Republic of Korea 26.44 405.57 2,691.83 - 27,179.80 0.30% Republic of Moldova 3,592.78 939.57 7.25 - 16,042.55 0.18% Romania - 13,022.98 2.92 - 16,602.05 0.18% Russian Federation 1,093.01 3,409.27 363.49 47.23 248,762.76 2.76% Rwanda 1,859.93 1,179.78 54.33 9.57 14,976.21 0.17% Saint Kitts and Nevis - - - 0.95 - 184.78 0.00% Saint Lucia - - - 0.95 - 184.78 0.00% Saint Vincent and the Grenadines - - 15.88 - 220.46 0.00% Samoa - 239.93 - - 2,743.76 0.03% San Marino - - - - - - 0.00% Sao Tome and Principe - 64.89 - -		-			-		
Republic of Moldova 3,592.78 939.57 7.25 - 16,042.55 0.18% Romania - 13,022.98 2.92 - 16,602.05 0.18% Russian Federation 1,093.01 3,409.27 363.49 47.23 248,762.76 2.76% Rwanda 1,859.93 1,179.78 54.33 9.57 14,976.21 0.17% Saint Kitts and Nevis - - 0.95 - 184.78 0.00% Saint Lucia - - 0.95 - 1,973.96 0.02% Saint Vincent and the Grenadines - - 15.88 - 220.46 0.00% Samoa - 239.93 - - 2,743.76 0.03% San Marino - - - - - - 0.00% Sao Tome and Principe - 64.89 - - 1,411.44 0.02% Saudi Arabia 19.97 368.22 - - 2,367.17 0.03%		26.44			-		0.30%
Romania - 13,022.98 2.92 - 16,602.05 0.18% Russian Federation 1,093.01 3,409.27 363.49 47.23 248,762.76 2.76% Rwanda 1,859.93 1,179.78 54.33 9.57 14,976.21 0.17% Saint Kitts and Nevis - - 0.95 - 184.78 0.00% Saint Lucia - - 8.19 - 1,973.96 0.02% Saint Vincent and the Grenadines - - 15.88 - 220.46 0.00% Samoa - 239.93 - - 2,743.76 0.03% San Marino - - - - - 0.00% Sao Tome and Principe - 64.89 - - 1,411.44 0.02% Saudi Arabia 19.97 368.22 - - 2,367.17 0.03%	·				-		0.18%
Rwanda 1,859.93 1,179.78 54.33 9.57 14,976.21 0.17% Saint Kitts and Nevis - - 0.95 - 184.78 0.00% Saint Lucia - - 8.19 - 1,973.96 0.02% Saint Vincent and the Grenadines - - 15.88 - 220.46 0.00% Samoa - 239.93 - - 2,743.76 0.03% San Marino - - - - 0.00% Sao Tome and Principe - 64.89 - - 1,411.44 0.02% Saudi Arabia 19.97 368.22 - - 2,367.17 0.03%		-	13,022.98	2.92		16,602.05	0.18%
Saint Kitts and Nevis - - 0.95 - 184.78 0.00% Saint Lucia - - 8.19 - 1,973.96 0.02% Saint Vincent and the Grenadines - - 15.88 - 220.46 0.00% Samoa - 239.93 - - 2,743.76 0.03% San Marino - - - - - 0.00% Sao Tome and Principe - 64.89 - - 1,411.44 0.02% Saudi Arabia 19.97 368.22 - - 2,367.17 0.03%						•	2.76%
Saint Lucia - - 8.19 - 1,973.96 0.02% Saint Vincent and the Grenadines - - 15.88 - 220.46 0.00% Samoa - 239.93 - - 2,743.76 0.03% San Marino - - - - - 0.00% Sao Tome and Principe - 64.89 - - 1,411.44 0.02% Saudi Arabia 19.97 368.22 - - 2,367.17 0.03%		1,859.93	1,179.78		9.57		
Saint Vincent and the Grenadines - - 15.88 - 220.46 0.00% Samoa - 239.93 - - 2,743.76 0.03% San Marino - - - - - 0.00% Sao Tome and Principe - 64.89 - - 1,411.44 0.02% Saudi Arabia 19.97 368.22 - - 2,367.17 0.03%		-	-		-		
Samoa - 239.93 - - 2,743.76 0.03% San Marino - - - - - 0.00% Sao Tome and Principe - 64.89 - - 1,411.44 0.02% Saudi Arabia 19.97 368.22 - - 2,367.17 0.03%			-				
San Marino - - - - - 0.00% Sao Tome and Principe - 64.89 - - 1,411.44 0.02% Saudi Arabia 19.97 368.22 - - 2,367.17 0.03%			239 93				
Sao Tome and Principe - 64.89 - - 1,411.44 0.02% Saudi Arabia 19.97 368.22 - - 2,367.17 0.03%		_		-	-	_,, -0., 0	
Saudi Arabia 19.97 368.22 2,367.17 0.03%		-		-	-	1,411.44	0.02%
Senegal 1,730.86 1,878.10 24.30 - 74,747.84 0.83%	Saudi Arabia		368.22	-	-	2,367.17	0.03%
	Senegal	1,730.86	1,878.10	24.30	-	74,747.84	0.83%

Seychelles		Procurem	ent of services	by UN organi	zation (Thous	and USD)	
Serbials - 8.524,95 47,29 25,63 32,427,80 0.01% Silvara Loone	Vendor Country	WFP	WHO	WIPO	WMO	Total	% of total
Sierra Leone	Serbia	-	8,524.95	47.29	25.63		
Singapone 3,003.05	Seychelles	-	102.13	5.08	-	694.54	0.01%
Slovakia 0.32 173.86				-	-		
Slovenia 2	Singapore	,				,	
Schomon Islands		0.32					
Somalia		-				,	
South Alfrica							
South Studen		,				•	
Spain				195.20	54.06		
Sil Lanka				3 064 74	184 09	•	
Sudam			-,		-		
Suriname			,	-	-		
Sweten 634.18 1,033.76 31.80 11,201.36 0.17%	Suriname	-	-	2.61	-		
Switzerland	Swaziland	395.85	195.93		-	3,097.86	
Syrian Arab Republic 24,109.61 4,453.79 - 72,877.08 0.81% Thailaind 709.54 964.67 7.45 - 9,643.20 0.11% Thailaind 1,256.73 3,179.04 116.48 - 35,861.72 0.39% 17.16 16.75 17.25	Sweden	634.18	1,033.76	31.80	-	15,201.36	0.17%
Tajikstan	Switzerland	18,519.33	71,903.53	55,791.70	11,411.03	342,365.81	3.80%
The laland	Syrian Arab Republic				-		
The former Yugoslav Republic of Macedonia - 282 13	Tajikistan				-		
Timor-Leste 386.21 \$83.24 - 7.085.55 0.08% Togo 957.87 \$43.81 2.96 - 9.556.68 0.11% Togo 957.87 \$43.81 2.96 - 9.556.68 0.11% Tonga 0.46 23.40 - 158.04 0.00% Tonga 0.46 23.40 - 158.04 0.00% Tonga 0.46 23.40 - 158.04 0.00% Tonga 0.48 23.40 - 20.85 25.43 - 9.719.71 0.11% Tunisia 743.17 1.595.13 174.97 - 20.123.86 0.22% Turkey 9.23.87 3.183.88 5.36 - 74.546.89 0.83% Turkmenistan - 576.44 7.27 - 1.686.52 0.02% Turkmenistan - 2.576.44 7.27 - 1.686.52 0.02% Turkmenistan - 6.961.88 2.756.88 13.64 - 100.330.57 1.11% United Arab Emirates - 6.961.88 2.756.88 13.64 - 100.330.57 1.11% United Arab Emirates - 11.343.23 201.50 4.81 - 100.330.57 1.11% United Arab Emirates - 11.343.23 201.50 4.81 - 100.330.57 1.11% United Arab Emirates - 13.386.00 2.7743.99 1.0660.82 30.594 420.203.6 4.67% United Republic of Tanzania - 8.415.97 3.230.07 5.144 - 3.588.91 0.40% United Republic of Tanzania - 8.415.97 3.230.07 5.144 - 3.588.91 0.40% United Republic of Tanzania - 8.415.97 3.230.07 5.144 - 3.588.91 0.40% United Republic of Tanzania - 8.415.97 3.230.07 5.144 - 3.588.91 0.40% United Republic of Tanzania - 8.415.97 3.230.07 5.144 - 3.588.91 0.40% United Republic of Tanzania - 8.415.97 3.230.07 5.144 - 4.472.9 0.05% Vanuata - 101.87 - 1.181.30 0.02% Vanuata - 1.080.68 0.18% United Republic of Tanzania - 1.26.00 - 2.43 - 2.052.23 0.02% Viet Nam - 3.058.43 1 4.077.50 0.06 7.551.13 0.04% Vanuata - 1.26.00 - 2.43 - 2.052.23 0.02% Viet Nam - 3.058.43 1 4.077.50 0.06 7.551.30 0.06% Vanuata - 1.26.00 0.05 7.551.30 0.05% Vanuata - 1.26.00 0.05 7.551.30 0	Thailand	1,256.73			-		
Section		-					
Tonga	Timor-Leste					•	
Trinidad and Tobago Unisia 174.317. 1,595.13 174.97 - 20,123.86 0.25% Turkey 9,238.87 3,183.88 5.36 - 74,548.69 0.83% Turkmenistan - 576.44 7.27 - 1,688.52 0.029% Turkulu 17.877.17 5.421.28 24.99 - 85,635.44 0.95% Ulganda 17.877.17 5.421.28 24.99 - 85,635.44 0.95% Ulganda 17.877.17 5.421.28 24.99 - 85,635.44 0.95% Ultraine 6,961.88 2,755.88 13.64 - 100,330.57 1.11% United Arab Emirates 11.343.23 201.50 44.81 - 143,833.88 1.60% United Kingdom of Great Britain and Northern Ireland United Republic of Tanzania United Republic of Tanzania United States of America 66,786.28 39,699.97 14,151.15 499.27 88,582.42 93.00.00% Urguay - 53.51 57.98 - 14,085.08 0.16% Uzbekistan - 60,786.28 39,699.97 14,151.15 499.27 88,582.42 93.000 5.144 - 10.187 - 1,168.00 0.16% Uzbekistan - 60,786.28 30,699.97 14,151.15 499.27 88,582.42 93.000 5				2.96	-		
Tunksia		0.46		-	-		
Turkey		740.47					
Turkmenistan			,			•	
Tuvalu	·	· ·					
Uganda		-					
Ukraine Uhried Arab Emirates 11,343,23 2 01,50 44,81 - 100,330,57 1,11% United Kingdom of Great Britain and Northern Ireland United States of America 8,415.97 3,230,07 5,144 - 35,988,91 0,40% United States of America 66,786,28 39,699.97 14,151,15 499,27 885,562,42 9,83% Uruguay - 53,51 57,98 - 14,085,08 0,16% Uzbekistan - 623,40 5,44 - 4,447,29 0,05% Vanuatu - 101,87 1,151,330 0,02% Venezuela (Bolivarian Republic of) - 126,00 2,43 - 2,052,23 0,02% Viet Nam 9,20 965,25 19,84 0,06 13,078,22 0,15% Vernen 39,584,31 4,077,50 0,06 - 75,511,93 0,45% Zambia 6,931,26 1,189,36 2,39 - 31,702,39 0,55% Zimbabwe 7,419,16 3,045,11 342,55 - 61,270,21 0,68% Subtotal: 826,930,61 566,839,68 111,333,85 13,383,42 7,969,954,26 88,52% Other countries in: Arica 167,46 0,00% Arab states 1,241,99 2,027,58 107,055,941,26 88,52% Other countries and the Caribbean 528,210,61 5,87% Europe 528,210,61 5,87% Europe 528,210,61 5,87% Europe 528,210,61 5,87% Europe 167,46 0,00% Northern America 167,46 0,00% Northern America and the Caribbean 177,055,37 1,194 Unspecified 332,47 38,452,96 0,43% Oceania 1,356,602,34 569,107,38 111,361,36 13,383,99 9,003,607,08 100,00% Procurement of services in Developed regions - 236,062,75 236,957,48 101,528,95 13,085,46 3,238,498,91 35,97% of organization's total 57,01% 35,87% 8,459 1,96% 42,83% economies in transition - 57,01% 35,87% 8,459 1,96% 12,507,597,37 17,41% of organization's total 25,57% 22,50% 0,38% 0,27% 17,41% 17,41% Not explicitly classified		17 977 17			-		
United Kingdom of Great Britain and Northern Ireland 53,386.00 27,734.39 10,650.82 305.94 420,203.36 4,67% 1,016 1,0		,			_	•	
United Kingdom of Great Britain and Northern Ireland United Kingdom of Great Britain and Northern Ireland United Republic of Tanzania 8,415.97 3,230.07 51.44 - 35,88.91 0,40% United States of America 66,786.28 39,599.97 14,151.15 499.27 885,362.42 9,33% Uruguay - 56,786.28 9,369.99 14,151.15 499.27 885,362.42 9,33% 116,885.98 116,885.98 116,885.98 116,885.98 116,885.98 116,885.98 116,885.98 116,885.98 116,885.98 116,885.98 116,886.88 116,886.8							
United States of America United States of America (66,786,28 39,699.97 14,151.15 499.27 885,362.42 9.83% Unity States of America (66,786,28 39,699.97 14,151.15 499.27 885,362.42 9.83% Uzbekistan - 623.40 5.44 - 4,447.29 0.15% Venezuela (Bolivarian Republic of) - 101.87 1,513.30 0.02% Venezuela (Bolivarian Republic of) - 126.00 2.43 - 2,052.23 0.02% Venezuela (Bolivarian Republic of) - 126.00 2.43 - 2,052.23 0.02% Venezuela (Bolivarian Republic of) - 126.00 2.43 - 2,052.23 0.02% Venezuela (Bolivarian Republic of) - 126.00 2.43 - 2,052.23 0.02% Venezuela (Bolivarian Republic of) - 126.00 2.43 - 2,052.23 0.02% Venezuela (Bolivarian Republic of) - 126.00 2.43 - 2,052.23 0.02% Venezuela (Bolivarian Republic of) - 126.00 2.43 - 2,052.23 0.02% Venezuela (Bolivarian Republic of) - 126.00 2.43 - 2,052.23 0.02% Venezuela (Bolivarian Republic of) - 126.00 2.43 - 2,052.23 0.02% Venezuela (Bolivarian Republic of) - 126.00 2.43 - 2,052.23 0.02% Venezuela (Bolivarian Republic of) - 126.00 2.43 - 2,052.23 0.02% Venezuela (Bolivarian Republic of) - 126.00 2.43 - 2,052.23 0.02% Venezuela (Bolivarian Republic of) - 126.00 2.43 - 2,052.23 0.02% Venezuela (Bolivarian Republic of) - 126.00 2.43 - 2,052.23 0.02% Venezuela (Bolivarian Republic of) - 126.00 2.43 - 2,052.23 0.02% Venezuela (Bolivarian Republic of) - 126.00 2.43 - 2,052.23 0.02% Venezuela (Bolivarian Republic of) - 126.00 2.43 - 2,052.23 0.02% Venezuela (Bolivarian Republic of) - 126.00 2.43 - 2,052.23 0.02% Venezuela (Bolivarian Republic of) - 126.00 2.43 - 2,052.23 0.02% Venezuela (Bolivarian Republic of) - 126.00 2.43 - 2,052.23 0.02% Venezuela (Bolivarian Republic of) - 126.00 2.43 - 2,052.23 0.02% Venezuela (Bolivarian Republic of) - 126.00 2.43 - 2.052.23 0.02% Venezuela (Bolivarian Republic of) - 126.00 2.43 - 2.052.23 0.02% Venezuela (Bolivarian Republic of) - 126.00 2.43 - 2.06.25 - 126.20 2.43 1.333.85 Venezuela (Bolivarian Republic of) - 126.00 2.43 - 2.052.25 Venezuela (Bolivarian Republic of) - 126.00 2.43 - 2.052.25 Venezuela (Bolivarian Republic of) -					305 94		
United States of America 66,786.28 39,699.97 14,151.15 499.27 885,362.42 9.83% Uruguay - 53.51 57.98 - 14,085.08 0.16% Uzbekistan - 6623.40 5.44 - 4,447.29 0.05% Vanuatu - 101.87 1,1513.30 0.02% Venezuela (Bolivarian Republic of) - 126.00 2.43 - 2,052.23 0.02% Viet Nam 9.20 965.25 19.84 0.06 13,078.22 0.15% Yemen 39,584.31 4,077.50 0.06 - 75,511.93 0.84% Yemen 39,584.31 4,077.50 0.06 - 75,511.93 0.84% Subtotal: 6,931.26 1,189.36 2.39 - 31,702.39 0.35% Zimbabwe 7,419.16 3,045.11 342.55 - 61,270.21 0,88% Subtotal: 826,930.61 566,839.68 111,333.85 13,383.42 7,369,954.26 88.52% Other countries in: Africa 167.46 0.00% Arab states* 1,241.99 2,027.58 - 107,055.94 11.9% Asia 528,095.44 52,210.61 5.87% Europe 107,055.94 11.9% Asia 528,095.44 5,662.64 0.09% Latin America and the Caribbean - 17.91 - 0.56 9,661.02 0.11% Northern America 34,492.82 3.79% Grand total: 1,356,602.34 569,107.38 111,361.36 13,383.99 9,003,607.08 100.00% Procurement of services in Developed regions 236,062.75 236,957.48 101,528.95 13,085.46 3,238,498.91 35.97% Grand total: 77,344.66 204,113.08 9,409.31 262.47 3,856,017.99 42.83% For organization's total 57.01% 35.87% 8.45% 1.96% 42.83% 42.83% LDC regions 346,862.46 128,036.83 423.10 36.05 1,567,597.37 17,41% For organization's total 25.57% 22.50% 0.38% 0.27% 17,41% 17,41% Not explicitly classified 332.47 341,492.82 3.79%					-		
Uzuguay	•				499.27	•	
Uzbekistan	Uruguay	-					
Venezuela (Bolivarian Republic of) - 126.00 2.43 - 2,052.23 0.02% Viet Nam Viet Nam 9.20 965.25 19.84 0.06 13,078.22 0.02% Control Yemen 39,584.31 4,077.50 0.06 - 75,511.93 0.84% Control Zambia 6,931.26 1,189.36 2.39 - 31,702.39 0.35% Zimbabwe 7,419.16 3,045.11 342.55 - 61,270.21 0.68% Subtotal: 826,930.61 566,839.68 111,333.85 13,383.42 7,959,954.26 88.52% Other countries in: 826,930.61 566,839.68 111,333.85 13,383.42 7,959,954.26 88.52% Other countries in: 826,930.61 566,839.68 111,333.85 13,383.42 7,959,954.26 88.52% Other countries in: 826,930.61 2027.58 - - 167.46 0.00% Arica and the Caribbean 1,241.99 2,027.58 - - 107,055.94 1.19% <t< td=""><td>Uzbekistan</td><td>-</td><td>623.40</td><td>5.44</td><td>-</td><td>4,447.29</td><td>0.05%</td></t<>	Uzbekistan	-	623.40	5.44	-	4,447.29	0.05%
Viet Nam 9.20 965.25 19.84 0.06 13,078.22 0.15% Yemen 39,584.31 4,077.50 0.06 - 75,511.93 0.84% Zambia 6,931.26 1,189.36 2.39 - 31,702.39 0.35% Zimbabwe 7,419.16 3,045.11 342.55 - 61,270.21 0.68% Subtotal: 826,930.61 566,839.68 111,333.85 13,383.42 7,969,954.26 88.52% Other countries in: Africa - - - - 167.46 0.00% Arab states* 1,241.99 2,027.58 - - 107,055.94 1.19% Asia 528,095.44 - - - - 8,062.64 0.09% Latin America and the Caribbean - 171.91 - 0.56 9,661.02 0.11% Northern America - - - - - - 38,452.96 0.43% Cocania 1,8	Vanuatu	-	101.87	-	-	1,513.30	0.02%
Yemen 39,584.31 4,077.50 0.06 - 75,511.93 0.84% Zambia 6,931.26 1,189.36 2.39 - 31,702.39 0.35% Zimbabwe 7,419.16 3,045.11 342.55 - 6,1270.21 0.68% Subtotal: 826,930.61 566,839.68 111,333.85 13,383.42 7,969,954.26 88.52% Other countries in: Africa - - - - 167.46 0.00% Arab states* 1,241.99 2,027.58 - - 170,055.94 1,19% Asia 528,095.44 - - - 528,210.61 5.87% Europe - - - - - 8,062.64 0.09% Latin America and the Caribbean - 171.91 - 0.56 9,661.02 0.11% Northern America - - - - - 38,452.96 0.43% Oceania 1.83 68.21 27.50 - 549.37 0.01% Unspecified 332.47 <td>Venezuela (Bolivarian Republic of)</td> <td>-</td> <td>126.00</td> <td>2.43</td> <td>-</td> <td>2,052.23</td> <td>0.02%</td>	Venezuela (Bolivarian Republic of)	-	126.00	2.43	-	2,052.23	0.02%
Zambia 6,931.26 1,189.36 2.39 31,702.39 0.35% Zimbabwe 7,419.16 3,045.11 342.55 - 61,270.21 0.68% Subtotal: 826,930.61 566,839.68 111,333.85 13,383.42 7,969,954.26 88.52% Other countries in: Africa - - - - 1 167.46 0.00% Arab states* 1,241.99 2,027.58 - - 107,055.94 1.19% Asia 528,095.44 - - - - 528,210.61 5.87% Europe - - - - - - - 528,210.61 5.87% Lory enemetrica - <td>Viet Nam</td> <td></td> <td>965.25</td> <td></td> <td>0.06</td> <td>13,078.22</td> <td></td>	Viet Nam		965.25		0.06	13,078.22	
Zimbabwe Subtotal: 7,419,16 3,045,11 342,55 - 61,270,21 0,68% Subtotal: Subtotal: 826,930,61 566,839,68 111,333,85 13,383,42 7,969,954,26 88,52% Other countries in: Africa - - - - 107,46 0.00% Arab states* 1,241,99 2,027,58 - - 107,055,94 1,19% Asia 528,095,44 - - - 528,210,61 5.87% Europe - - - - 8,062,64 0.09% Latin America and the Caribbean - 171,91 - - 8,062,64 0.09% Northern America - - 171,91 - - 549,37 0.01% Oceania 1,83 68,21 27.50 - 549,37 0.01% Unspecified 332,47 - - - - 341,492,82 3,79% Grand total: 1,35					-		
Subtotal: 826,930.61 566,839.68 111,333.85 13,383.42 7,969,954.26 88.52% Other countries in: Africa - - - - 167.46 0.00% Arab states* 1,241.99 2,027.58 - - 107,055.94 1.19% Asia 528,095.44 - - - 528,210.61 5.87% Europe - - - - 528,210.61 5.87% Latin America and the Caribbean - - - - - 8,062.64 0.09% Latin America and the Caribbean -					-		
Other countries in: Africa - - - 107,055.94 1.19% Arab states* 1,241.99 2,027.58 - - 107,055.94 1.19% Asia 528,095.44 - - - 528,210.61 5.87% Europe - - - - 8,062.64 0.09% Latin America and the Caribbean - 171.91 - 0.56 9,661.02 0.11% Northern America - - - - 38,452.96 0.43% Oceania 1.83 68.21 27.50 - 549.37 0.01% Unspecified 332.47 - - - 341,492.82 3.79% Grand total: 1,356,602.34 569,107.38 111,361.36 13,383.99 9,003,607.08 100.00% Procurement of services in Developed regions 236,062.75 236,957.48 101,528.95 13,085.46 3,238,498.91 35.97% % of organization's					-		
Africa - - - 167.46 0.00% Arab states* 1,241.99 2,027.58 - - 107,055.94 1.19% Asia 528,095.44 - - - 528,210.61 5.87% Europe - - - - 8,062.64 0.09% Latin America and the Caribbean - 171.91 - 0.56 9,661.02 0.11% Northern America - - - - - 38,452.96 0.43% Oceania 1.83 68.21 27.50 - 549.37 0.01% Unspecified 332.47 - - - 341,492.82 3.79% Grand total: 1,356,602.34 569,107.38 111,361.36 13,383.99 9,003,607.08 100.00% Procurement of services in Developed regions 236,062.75 236,957.48 101,528.95 13,085.46 3,238,498.91 35.97% % of organization's total 773,344.66 20	Subtotal:	826,930.61	566,839.68	111,333.85	13,383.42	7,969,954.26	88.52%
Africa - - - 167.46 0.00% Arab states* 1,241.99 2,027.58 - - 107,055.94 1.19% Asia 528,095.44 - - - 528,210.61 5.87% Europe - - - - 8,062.64 0.09% Latin America and the Caribbean - 171.91 - 0.56 9,661.02 0.11% Northern America - - - - - 38,452.96 0.43% Oceania 1.83 68.21 27.50 - 549.37 0.01% Unspecified 332.47 - - - 341,492.82 3.79% Grand total: 1,356,602.34 569,107.38 111,361.36 13,383.99 9,003,607.08 100.00% Procurement of services in Developed regions 236,062.75 236,957.48 101,528.95 13,085.46 3,238,498.91 35.97% % of organization's total 773,344.66 20	Other countries in:						
Arab states*						167.46	0.00%
Asia 528,095.44 528,210.61 5.87% Europe 8,062.64 0.09% Latin America and the Caribbean - 171.91 - 0.56 9,661.02 0.11% Northern America 38,452.96 0.43% Oceania 1.83 68.21 27.50 - 38,452.96 0.43% Unspecified 332.47 341,492.82 3.79% Grand total: 1,356,602.34 569,107.38 111,361.36 13,383.99 9,003,607.08 100.00% Procurement of services in Developed regions 236,062.75 236,957.48 101,528.95 13,085.46 3,238,498.91 35.97% of organization's total 17.40% 41.64% 91.17% 97.77% 35.97% 35.97% Developing regions & 236,062.75 204,113.08 9,409.31 262.47 3,856,017.99 42.83% economies in transition 773,344.66 204,113.08 9,409.31 262.47 3,856,017.99 42.83% economies in transition 57.01% 35.87% 8.45% 1.96% 42.83% 42.83% LDC regions 346,862.46 128,036.83 423.10 36.05 1,567,597.37 17.41% of organization's total 25.57% 22.50% 0.38% 0.27% 17.41% 17.41% Not explicitly classified 332.47 341,492.82 3.79%		1 2/11 00		_			
Europe Latin America and the Caribbean - 171.91 - 0.56 9,661.02 0.11% Northern America - 171.91 - 0.56 9,661.02 0.11% Northern America 38,452.96 0.43% Oceania 1.83 68.21 27.50 - 549.37 0.01% Unspecified 332.47 341,492.82 3.79% Grand total: 1,356,602.34 569,107.38 111,361.36 13,383.99 9,003,607.08 100.00% Procurement of services in Developed regions 236,062.75 236,957.48 101,528.95 13,085.46 3,238,498.91 35.97% % of organization's total 17.40% 41.64% 91.17% 97.77% 35.97% 35.97% Developing regions & 204,113.08 9,409.31 262.47 3,856,017.99 42.83% economies in transition % of organization's total 57.01% 35.87% 8.45% 1.96% 42.83% 42.83% LDC regions 346,862.46 128,036.83 423.10 36.05 1,567,597.37 17.41% of organization's total 25.57% 22.50% 0.38% 0.27% 17.41% 17.41% Not explicitly classified 332.47 341,492.82 3.79%		,	2,027.30	-	-		
Latin America and the Caribbean - 171.91 - 0.56 9,661.02 0.11% Northern America - - - - - 38,452.96 0.43% Oceania 1.83 68.21 27.50 - 549.37 0.01% Unspecified 332.47 - - 341,492.82 3.79% Grand total: 1,356,602.34 569,107.38 111,361.36 13,383.99 9,003,607.08 100.00% Procurement of services in Developed regions 236,062.75 236,957.48 101,528.95 13,085.46 3,238,498.91 35.97% % of organization's total 17.40% 41.64% 91.17% 97.77% 35.97% 35.97% Developing regions & economies in transition 773,344.66 204,113.08 9,409.31 262.47 3,856,017.99 42.83% LDC regions 346,862.46 128,036.83 423.10 36.05 1,567,597.37 17.41% % of organization's total 25.57% 22.50% 0.38% 0.27% 17.41% 17.41% Not explicitly classified 332.47		-	_	-	_		
Northern America		-	171 91	-	0.56	•	
Oceania 1.83 68.21 27.50 - 549.37 0.01% Unspecified 332.47 - - - 341,492.82 3.79% Grand total: 1,356,602.34 569,107.38 111,361.36 13,383.99 9,003,607.08 100.00% Procurement of services in Developed regions 236,062.75 236,957.48 101,528.95 13,085.46 3,238,498.91 35.97% % of organization's total 17.40% 41.64% 91.17% 97.77% 35.97% 35.97% Developing regions & economies in transition 773,344.66 204,113.08 9,409.31 262.47 3,856,017.99 42.83% & of organization's total 57.01% 35.87% 8.45% 1.96% 42.83% 42.83% LDC regions 346,862.46 128,036.83 423.10 36.05 1,567,597.37 17.41% % of organization's total 25.57% 22.50% 0.38% 0.27% 17.41% 17.41% Not explicitly classified 332.47 - -		-	-	-	-		
Unspecified 332.47 - - 341,492.82 3.79% Grand total: 1,356,602.34 569,107.38 111,361.36 13,383.99 9,003,607.08 100.00% Procurement of services in Developed regions 236,062.75 236,957.48 101,528.95 13,085.46 3,238,498.91 35.97% % of organization's total 17.40% 41.64% 91.17% 97.77% 35.97% 35.97% Developing regions & economies in transition 773,344.66 204,113.08 9,409.31 262.47 3,856,017.99 42.83% & of organization's total 57.01% 35.87% 8.45% 1.96% 42.83% 42.83% LDC regions 346,862.46 128,036.83 423.10 36.05 1,567,597.37 17.41% % of organization's total 25.57% 22.50% 0.38% 0.27% 17.41% 17.41% Not explicitly classified 332.47 - - 341,492.82 3.79%		1 83	68 21		-		
Grand total: 1,356,602.34 569,107.38 111,361.36 13,383.99 9,003,607.08 100.00% Procurement of services in Developed regions 236,062.75 236,957.48 101,528.95 13,085.46 3,238,498.91 35.97% % of organization's total 17.40% 41.64% 91.17% 97.77% 35.97% 35.97% Developing regions & economies in transition 773,344.66 204,113.08 9,409.31 262.47 3,856,017.99 42.83% % of organization's total 57.01% 35.87% 8.45% 1.96% 42.83% 42.83% LDC regions 346,862.46 128,036.83 423.10 36.05 1,567,597.37 17.41% % of organization's total 25.57% 22.50% 0.38% 0.27% 17.41% Not explicitly classified 332.47 - - 341,492.82 3.79%			-	-	-		
Procurement of services in 236,062.75 236,062.75 236,957.48 101,528.95 13,085.46 3,238,498.91 35.97% % of organization's total 17.40% 41.64% 91.17% 97.77% 35.97% 35.97% Developing regions & economies in transition 773,344.66 204,113.08 9,409.31 262.47 3,856,017.99 42.83% economies in transition 57.01% 35.87% 8.45% 1.96% 42.83% 42.83% LDC regions 346,862.46 128,036.83 423.10 36.05 1,567,597.37 17.41% % of organization's total 25.57% 22.50% 0.38% 0.27% 17.41% 17.41% Not explicitly classified 332.47 - - 341,492.82 3.79%			569,107.38	111,361.36	13,383.99		
Developed regions 236,062.75 236,957.48 101,528.95 13,085.46 3,238,498.91 35.97% % of organization's total 17.40% 41.64% 91.17% 97.77% 35.97% 35.97% Developing regions & economies in transition 773,344.66 204,113.08 9,409.31 262.47 3,856,017.99 42.83% % of organization's total 57.01% 35.87% 8.45% 1.96% 42.83% 42.83% LDC regions 346,862.46 128,036.83 423.10 36.05 1,567,597.37 17.41% % of organization's total 25.57% 22.50% 0.38% 0.27% 17.41% 17.41% Not explicitly classified 332.47 - - - 341,492.82 3.79%							
% of organization's total 17.40% 41.64% 91.17% 97.77% 35.97% 35.97% Developing regions & economies in transition 773,344.66 204,113.08 9,409.31 262.47 3,856,017.99 42.83% % of organization's total 57.01% 35.87% 8.45% 1.96% 42.83% 42.83% LDC regions 346,862.46 128,036.83 423.10 36.05 1,567,597.37 17.41% % of organization's total 25.57% 22.50% 0.38% 0.27% 17.41% 17.41% Not explicitly classified 332.47 - - 341,492.82 3.79%							
Developing regions & economies in transition 773,344.66 204,113.08 9,409.31 262.47 3,856,017.99 42.83% % of organization's total 57.01% 35.87% 8.45% 1.96% 42.83% 42.83% LDC regions 346,862.46 128,036.83 423.10 36.05 1,567,597.37 17.41% % of organization's total 25.57% 22.50% 0.38% 0.27% 17.41% 17.41% Not explicitly classified 332.47 - - - 341,492.82 3.79%							
economies in transition 7/3,344.66 204,113.08 9,409.31 262.47 3,856,017.99 42.83% % of organization's total 57.01% 35.87% 8.45% 1.96% 42.83% 42.83% LDC regions 346,862.46 128,036.83 423.10 36.05 1,567,597.37 17.41% % of organization's total 25.57% 22.50% 0.38% 0.27% 17.41% 17.41% Not explicitly classified 332.47 - - - 341,492.82 3.79%	% of organization's total	17.40%	41.64%	91.17%	97.77%	35.97%	35.97%
economies in transition 7/3,344.66 204,113.08 9,409.31 262.47 3,856,017.99 42.83% % of organization's total 57.01% 35.87% 8.45% 1.96% 42.83% 42.83% LDC regions 346,862.46 128,036.83 423.10 36.05 1,567,597.37 17.41% % of organization's total 25.57% 22.50% 0.38% 0.27% 17.41% 17.41% Not explicitly classified 332.47 - - - 341,492.82 3.79%							
Economies in transition 57.01% 35.87% 8.45% 1.96% 42.83% 42.83% LDC regions 346,862.46 128,036.83 423.10 36.05 1,567,597.37 17.41% % of organization's total 25.57% 22.50% 0.38% 0.27% 17.41% 17.41% Not explicitly classified 332.47 - - - 341,492.82 3.79%		773 344 66	204.113.08	9,409 31	262 47	3.856,017.99	42 83%
LDC regions 346,862.46 128,036.83 423.10 36.05 1,567,597.37 17.41% % of organization's total 25.57% 22.50% 0.38% 0.27% 17.41% 17.41% Not explicitly classified 332.47 341,492.82 3.79%	economies in transition	,					
% of organization's total 25.57% 22.50% 0.38% 0.27% 17.41% 17.41% Not explicitly classified 332.47 341,492.82 3.79%	% of organization's total	57.01%	35.87%	8.45%	1.96%	42.83%	42.83%
% of organization's total 25.57% 22.50% 0.38% 0.27% 17.41% 17.41% Not explicitly classified 332.47 341,492.82 3.79%							
Not explicitly classified 332.47 341,492.82 3.79%	LDC regions						
	% of organization's total	25.57%	22.50%	0.38%	0.27%	17.41%	17.41%
	Not a selected at a selected	200 1=				044 100 55	0.7001
% or organization's total 0.02% 0.00% 0.00% 0.00% 3.79% 3.79%			-	- 0.0001	-		
	% or organization's total	0.02%	0.00%	0.00%	0.00%	3.79%	3.79%

^{*} Procurement from the State of Palestine

Procurement of					
services	Afghanistan	Albania	Algeria	Andorra	Angola
(Thousand USD)					
ECLAC	-	-	-	-	-
ESCAP	-	-	-	-	-
ESCWA	-	-	-	-	-
FAO	4,481.22	0.65	174.05	-	563.67
IAEA	17.89	16.89	142.16	-	3.88
IFAD	-	26.20	-	-	-
ILO	696.40	63.20	2,338.09	-	-
IMO	-	-	-	-	-
IOM	-	-	-	-	-
ITC	-	-	-	-	-
ITU	-	1.56	-	-	-
OPCW	-	-	-	-	-
PAHO	-	-	-	-	-
UN-ICTY/MICT	-	-	-	-	-
UN WOMEN	2,241.37	922.17	264.77	-	-
UNAIDS	-	43.90	71.44	-	104.93
UNAKRT	-	-	-	-	-
UNDP	7,650.87	4,040.46	1,193.50	-	3,074.62
UNECA	-	-	-	-	-
UNESCO	4,307.70	211.58	40.09	90.00	87.07
UNFCCC	-	-	-	-	-
UNFPA	3,008.52	232.13	429.89	-	483.15
UNHCR	11,156.42	496.49	471.29	-	200.43
UNICEF	15,743.89	393.04	522.30	-	1,480.70
UNIDO	44.85	1.59	223.03	-	-
UNOG	16.22	-	-	-	-
UNON	80.40	-	-	-	-
UNOPS	26,913.90	12.91	26.62	-	-
UNOV	2,249.99	102.48	237.10	-	13.34
UNPD	9,383.54	-	70.22	-	5.29
UNRWA	-	-	-	-	-
UNU	-	-	-	-	-
UNV	-	-	-	-	-
UNWTO	-	-	-	-	-
UPU	-	-	2.94	-	-
WFP	14,032.44	-	1,267.13	-	-
WHO	26,335.11	208.36	787.38	-	1,427.49
WIPO	· -	14.86	13.85	-	8.93
WMO	-	4.99	-	-	-
Total	128,360.74	6,793.46	8,275.84	90.00	7,453.49
%	1.43%	0.08%	0.09%	0.00%	0.08%

Procurement of					
services	Antigua and Barbuda	Argentina	Armenia	Australia	Austria
(Thousand USD)	Ailtigua ailu baibuua	Aigeillila	Ailliellia	Australia	Austria
	5.00	100.00			
ECLAC	5.22	186.96	-	-	-
ESCAP	-	-	•	-	-
ESCWA	-	-	-	-	-
FAO	0.44	191.60	153.10	201.29	172.00
IAEA	-	549.62	59.06	258.76	41,868.56
IFAD	-	42.00	-	5.46	2.41
ILO	-	495.45	23.67	178.31	63.42
IMO	-	-	-	5.10	-
IOM	-	-	-	-	-
ITC	-	-		12.81	
ITU	-	-	3.44	114.48	107.27
OPCW	-		-	<u>,-</u> ,,	
PAHO	-	1,121.16	-	8.00	43.44
UN-ICTY/MICT	-	-	-	-	23.57
UN WOMEN	0.01	156.24	0.06	1,288.58	39.68
UNAIDS	-	74.79	5.40	167.14	-
UNAKRT	-	-	-	-	-
UNDP	2.55	2,805.45	2,556.66	7,329.47	1,756.77
UNECA	-	-	-	2,760.05	-
UNESCO	-	586.82	-	514.76	150.29
UNFCCC	-	-	-	60.50	-
UNFPA	0.06	248.46	92.16	552.75	42.76
UNHCR	-	294.15	172.18	553.54	392.09
UNICEF	2.89	7,827.27	198.81	1,977.29	381.05
UNIDO	-	85.09	943.13	190.63	22,682.09
UNOG	-	-	-	-	-
UNON	-	-	-	74.00	-
UNOPS	1.20	545.26	6.01	204.32	236.43
UNOV	-	12.45	5.00	8.00	8,925.60
UNPD	-	343.44	-	517.43	114.49
UNRWA	-	-	-	0.70	14.75
UNU	-	-	_	-	-
UNV	-	-	1.62	20.16	-
UNWTO	-	-	-	-	-
UPU	-	0.47	-	95.22	24.21
WFP	30.07	5.80	355.34	896.25	17.87
WHO	-	663.49	576.45	8,566.94	1,124.35
WIPO	2.14	74.37	2.60	331.59	131.39
WMO	-	0.97	-	39.83	4.29
-				-	
Total	44.58	16,311.33	5,154.69	26,933.34	78,318.79
%	0.00%	0.18%	0.06%	0.30%	0.87%

Procurement of					
services	Azerbaijan	Bahamas	Bahrain	Bangladesh	Barbados
(Thousand USD)					
ECLAC	-	-	-	-	-
ESCAP	-	-	-	-	-
ESCWA	-	-	-	-	-
FAO	66.89	5.17	-	1,795.71	355.87
IAEA	2.71	-	22.62	131.94	-
IFAD	-	-	-	12.00	-
ILO	141.33	-	23.45	6,385.82	-
IMO	-	-	-	6.00	-
IOM	-	-	-	-	-
ITC	-	-	-	5.40	-
ITU	-	-	-	-	-
OPCW	-	-	-	-	-
PAHO	-	160.12	-	-	747.35
UN-ICTY/MICT	-	-	-	-	-
UN WOMEN	-	-	-	807.38	281.01
UNAIDS	-	-	-	44.90	10.08
UNAKRT	-	-	-	-	-
UNDP	6,345.25	-	675.44	7,045.29	1,175.47
UNECA	-	-	-	-	-
UNESCO	-	-	0.59	264.60	-
UNFCCC	-	-	-	-	-
UNFPA	176.23	-	7.86	953.90	24.40
UNHCR	756.86	-	715.20	648.33	-
UNICEF	118.61	-	-	3,736.67	106.33
UNIDO	64.66	-	97.31	716.38	-
UNOG	-	-	-	-	-
UNON	-	-	13.61	-	-
UNOPS	21.69	11.84	-	288.32	7.74
UNOV	19.60	42.99	-	62.02	-
UNPD	-	-	451.90	-	8.12
UNRWA	-	-	252.87	-	-
UNU	-	-	-	-	-
UNV	-	-	-	-	-
UNWTO	-	-	-	-	-
UPU	10.10	-	-	2.37	94.74
WFP	-	-	-	2,357.47	-
WHO	210.06	-	2,328.21	5,319.52	55.35
WIPO	19.21	-	-	15.52	37.50
WMO	-	-	-	-	2.42
Total	7,953.19	220.11	4,589.04	30,599.54	2,906.41
%	0.09%	0.00%	0.05%	0.34%	0.03%

Procurement of					
services	Belarus	Belgium	Belize	Benin	Bhutan
(Thousand USD)					
ECLAC	_	_	_	_	_
ESCAP	_			-	_
ESCWA	_	_	_	_	_
FAO	_	231.71	2.84	109.11	13.33
IAEA	192.11	355.85	1.89	28.40	-
IFAD	_	699.94	-	71.72	21.64
ILO	3.58	1,102.25	-	9.86	-
IMO	-	30.41	-	-	-
IOM	-	-	-	-	-
ITC	-	13.69	-	21.20	-
ITU	-	20,776.40	-	17.15	-
OPCW	-	8.11	-	-	-
PAHO	-	2,117.84	101.57	-	-
UN-ICTY/MICT	-	55.05	-	-	-
UN WOMEN		135.63	-	141.23	23.61
UNAIDS	113.62	87.29	-	40.53	-
UNAKRT	-	-	-	-	-
UNDP	2,673.56	8,529.98	290.80	2,747.65	775.16
UNECA	-	59.00	8.02	-	-
UNESCO	-	1,682.16	-	44.56	33.04
UNFCCC	-	862.49	-	-	-
UNFPA	168.66	1,109.01	58.83	806.30	56.87
UNHCR	92.00	1,622.58	7.86	113.80	-
UNICEF	314.14	17,015.65	89.67	1,364.21	75.14
UNIDO	128.52	452.29	15.12	211.44	-
UNOG		240.16	-	-	-
UNON	7.67	148.49	-	-	-
UNOPS	27.41	630.52	611.37	64.72	46.58
UNOV	15.64	134.69	-	37.91	-
UNPD	-	976.59	100.61	-	-
UNRWA UNU	-	57.36	-	-	-
UNV	-	121.03 26.39	-	-	-
UNWTO	-	1,146.16	-	-	-
UPU	-	1,146.16	20.84	16.47	0.95
WFP	-	1,422.07	20.04	362.02	32.63
WHO	729.06	4,910.93	20.00	1,003.13	113.80
WIPO	8.28	5,732.58	11.50	2.72	3.08
WMO	-	105.81	-	2.12	3.00
VVIVIO	-	103.61	-	-	•
Total	4.474.26	72,767.44	1,340.91	7,214.13	1,195.83
%	0.05%	0.81%	0.01%	0.08%	0.01%
70	0.0376	0.0176	0.0176	0.0076	0.0176

Procurement of services (Thousand USD)	Bolivia (Plurinational State of)	Bosnia and Herzegovina	Botswana	Brazil	Brunei Darussalam
ECLAC	-	-	-	72.34	-
ESCAP	-	-	-	-	-
ESCWA	-	-	-	-	-
FAO	438.79	-	86.37	1,255.69	-
IAEA	1.24	34.85	6.75	629.69	-
IFAD	10.74	-	-	60.51	-
ILO	404.40	92.96	22.10	2,276.06	-
IMO	-	-	-	•	-
IOM	-	-	-	-	-
ITC	-	-	3.70	-	-
ITU	-	-	19.81	2,320.14	-
OPCW	-	-	-	-	-
PAHO	921.45	-	-	29,954.35	-
UN-ICTY/MICT	-	111.06	-	•	-
UN WOMEN	399.51	274.20	82.10	841.48	-
UNAIDS	12.70	-	80.13	209.73	-
UNAKRT	-	-	-	-	-
UNDP	3,105.89	17,999.51	1,658.98	34,777.03	34.60
UNECA	-	-	-	-	-
UNESCO	50.93	144.58	20.59	10,816.66	2.00
UNFCCC	-	-	-	-	-
UNFPA	477.82	124.15	324.52	455.35	-
UNHCR	-	503.09	125.78	581.97	-
UNICEF	488.76	241.85	198.83	4,142.14	-
UNIDO	355.07	36.11	23.03	84.16	-
UNOG	-	-	-	18.00	-
UNON	-	-	-	-	-
UNOPS	38.03	7.42	44.19	2,024.60	-
UNOV	288.06	16.92	32.37	132.80	-
UNPD	-	-	34.18	18.34	-
UNRWA	-	-	-	-	-
UNU	-	-	-	-	-
UNV	-	-	-	38.68	-
UNWTO	-	-	-	-	-
UPU	-	-	-	43.98	-
WFP	260.11	-	-	572.36	-
WHO	33.30	514.13	220.52	1,284.34	8.66
WIPO	-	4.72	18.67	151.71	75.50
WMO	-	-	-	27.85	-
Total	7,286.81	20,105.56	3,002.63	92,789.91	120.77
%	0.08%	0.22%	0.03%	1.03%	0.00%

Procurement of					
services	Bulgaria	Burkina Faso	Burundi	Cabo Verde	Cambodia
(Thousand USD)					
ECLAC	-	-	-	-	-
ESCAP	-	-	-	-	-
ESCWA	-	-	-	-	-
FAO	58.45	4,436.70	268.19	56.05	185.16
IAEA	26.22	124.80	20.56	-	0.90
IFAD	-	79.08	61.75	-	23.93
ILO	4.20	21.42	-	92.58	650.87
IMO	-	-	-	-	-
IOM	-	-	-	-	-
ITC	-	31.81	-	-	-
ITU	-	2.17	-	-	8.85
OPCW	18.14	-	-	-	-
PAHO	-	-	-	-	-
UN-ICTY/MICT	-	-	-	-	-
UN WOMEN	9.74	15.30	214.98	73.46	349.71
UNAIDS	-	5,076.23	75.50	-	116.95
UNAKRT	-	· -	-	-	589.82
UNDP	536.04	2,231.89	1,670.97	855.60	1,872.27
UNECA	-	· -	· -	-	-
UNESCO	-	107.34	285.23	15.45	259.08
UNFCCC	-	-	-	-	-
UNFPA	101.58	929.94	754.93	90.33	290.27
UNHCR	156.10	1,043.68	1,692.10	-	-
UNICEF	345.83	5,549.60	6,313.93	-	1,272.11
UNIDO	-	98.21	15.73	20.82	187.46
UNOG	11.12	-	15.96	-	-
UNON	-	-	-	-	-
UNOPS	-	9.04	2,696.95	35.87	1,445.61
UNOV	14.00	93.58	-	18.83	113.92
UNPD	10,165.33	-	532.19	4.60	-
UNRWA	-	-	-	-	-
UNU	-	-	-	-	-
UNV	-	-	-	-	-
UNWTO	-	-	-	-	-
UPU	1.94	32.64	-	-	-
WFP	1,641.32	1,340.82	4,319.67	-	1,201.73
WHO	1,440.66	3,323.68	441.03	245.67	1,691.13
WIPO	11.93	1.97	-	-	37.88
WMO	-	21.36	-	-	-
Total	14,542.61	24,571.25	19,379.66	1,509.26	10,297.65
%	0.16%	0.27%	0.22%	0.02%	0.11%

Procurement of			Central African		01.11
services	Cameroon	Canada	Republic	Chad	Chile
(Thousand USD)					
ECLAC	-	-	-	-	2,393.50
ESCAP	-	-	-	-	-
ESCWA	-	-	-	-	-
FAO	319.18	379.83	673.86	1,414.30	693.63
IAEA	102.53	468.48	11.10	6.02	119.25
IFAD	212.79	148.98	-	-	92.19
ILO	1,642.56	543.66	8.58	6.62	1,248.38
IMO	-	-	-	-	15.53
IOM	-	-	-	-	-
ITC	-	1.17	-	-	-
ITU	11.32	15.72	-	-	0.04
OPCW	-	-	-	-	-
PAHO	-	266.93	-	-	812.46
UN-ICTY/MICT	-	317.14	-	-	-
UN WOMEN	819.10	1,416.49	67.29	-	251.69
UNAIDS	107.13	345.02	24.10	77.55	-
UNAKRT	-	292.93	-	-	-
UNDP	2,412.90	11,010.30	1,859.00	2,354.20	9,093.97
UNECA	337.45	-	-	-	-
UNESCO	987.42	2,696.70	-	1,697.14	3,294.66
UNFCCC	-	13.50	-	-	-
UNFPA	1,364.46	583.10	1,208.43	1,985.69	65.98
UNHCR	3,659.62	3,716.69	1,540.75	5,148.36	87.33
UNICEF	4,133.97	5,053.76	5,255.44	12,591.74	1,425.17
UNIDO	125.01	629.48	21.61	21.24	222.94
UNOG	45.04	239.82	30.61	76.74	-
UNON	-	303.69	10.96	-	-
UNOPS	17.01	3,207.48	2,515.21	36.38	162.37
UNOV	17.12	17.34	5.30	59.66	5.20
UNPD	69.53	32,975.20	4,017.86	-	-
UNRWA	-	16.17	-	-	-
UNU	-	62.48	-	-	-
UNV	-	119.27	-	-	-
UNWTO	-	1.80	-	-	-
UPU	34.77	99.29	-	3.53	-
WFP	9,351.50	10,067.11	5,770.61	16,103.79	219.10
WHO	4,583.16	10,924.32	1,861.67	1,582.34	97.68
WIPO	299.94	304.85	-	-	33.54
WMO	-	94.15	-	-	-
Total	30,653.51	86,332.85	24,882.39	43,165.30	20,334.61
%	0.34%	0.96%	0.28%	0.48%	0.23%

Procurement of					
services	China	Colombia	Comoros	Congo	Costa Rica
(Thousand USD)					
ECLAC		59.99	<u>.</u>		<u>-</u>
ESCAP	50.99	39.99	-	<u>-</u>	-
ESCWA	30.99	-		-	-
FAO	1,549.66	1,753.86	53.43	167.66	15.76
IAEA	347.47	6.02	1.01	0.78	104.73
IFAD	-	74.73	-	-	95.00
ILO	1,494.00	2,099.81	-	-	4,876.86
IMO	16.55	2,033.01			4,070.00
IOM	-	-	-	_	-
ITC	172.63	-	-		6.52
ITU	96.02	20.70	-	-	-
OPCW	-	20.70	<u>_</u>	<u> </u>	-
PAHO	94.92	12.551.81	-	-	505.67
UN-ICTY/MICT	-	12,001.01			-
UN WOMEN	272.85	2,416.02	_	_	180.44
UNAIDS	194.06	8.49		100.22	7.55
UNAKRT	-	-	-	100.22	7.00
UNDP	7.371.45	15.945.10	574.30	1.009.02	4,939.09
UNECA	7,071.40	10,540.10	-	1,003.02	-,505.05
UNESCO	708.87	150.72	3.68	269.54	328.17
UNFCCC	-	-	-	-	-
UNFPA	1,413.95	681.83	151.44	382.91	102.46
UNHCR	5,169.42	1,120.16	-	390.48	861.34
UNICEF	6,663.85	3,328.13	948.35	576.77	251.57
UNIDO	24,594.00	548.63	-	251.44	45.15
UNOG	370.68	-	-	-	-
UNON	-	_	_	_	_
UNOPS	7.377.95	1,108.03	2.87	29.40	659.39
UNOV	291.22	6,434.41	-	-	-
UNPD	4,900.16	260.23	-	-	3.30
UNRWA	-	-	-		-
UNU	405.69	-	-	-	-
UNV	-	-	-		-
UNWTO	6.14	-	-	-	-
UPU	215.21	<u>-</u>	17.67	-	47.81
WFP	610.53	1.201.49	105.60	1.049.60	-
WHO	3,188.71	586.87	443.15	10,158.44	216.71
WIPO	2,204.66	139.53	-		10.59
WMO	36.60	1.33	-	-	-
Total	69,818.25	50,497.88	2,301.51	14,386.27	13,258.10
%	0.78%	0.56%	0.03%	0.16%	0.15%



Procurement of					
services	Côte d'Ivoire	Croatia	Cuba	Cyprus	Czechia
(Thousand USD)					
ECLAC	-	-	-	-	-
ESCAP	-	-	-	-	-
ESCWA	-	-	-	-	-
FAO	894.21	5.52	226.01	134.15	35.48
IAEA	35.46	141.50	127.09	0.34	1,337.80
IFAD	79.94	-	-	-	1.55
ILO	1,490.84	14.39	-	-	18.55
IMO	-	-	_	-	-
IOM	-	-	-	-	-
ITC	-	-	-	-	-
ITU	9.53	-	-	-	19.19
OPCW	-	-	-	-	1.02
PAHO	-	-	705.31	-	-
UN-ICTY/MICT	-	_	-	-	-
UN WOMEN	308.49	31.74	4.63	146.13	9.77
UNAIDS	285.87	2.70	-	-	-
UNAKRT	-	-	_	-	_
UNDP	3,744.34	2,646.37	177.37	5,343.95	1,144.98
UNECA	21.30	2,040.07	-	-	1,111.00
UNESCO	458.66	8.13	244.80	-	1.588.56
UNFCCC	-	-	-	_	1,000.00
UNFPA	2,421.11	22.63	63.46	_	16.70
UNHCR	834.20	323.81	-	163.61	71.78
UNICEF	4,808.88	315.00	285.92	660.68	19.52
UNIDO	4,936.69	221.27	12.99	-	497.33
UNOG	42.97	221.21	-	-	-
UNON	67.99	_	_	_	
UNOPS	2,223.93	264.25	11.30	13.22	32.66
UNOV	87.82	-	-	10.22	-
UNPD	11,387.61			4.725.19	29.00
UNRWA	11,567.61	_	_	4,725.15	-
UNU		_			-
UNV	-	_	-	-	0.31
UNWTO	-	-	-	<u> </u>	-
UPU	5.41	-	3.33	<u>-</u>	3.61
WFP	942.60	<u> </u>	40.69	84.46	7.38
WHO	3,415.67	535.21	142.66	322.52	193.65
WIPO	20.24	8.41	10.82	322.32	3.72
WMO	20.24	1.82	10.02	-	3.12
VVIVIO	-	1.02	-	-	-
Total	38,523.76	4,542.76	2,056.36	11,594.25	5,032.55
%	0.43%	0.05%	0.02%	0.13%	0.06%
/0	0.43%	0.05%	0.0270	0.13%	0.00%

Procurement of services (Thousand USD)	Democratic People's Republic of Korea	Democratic Republic of the Congo	Denmark	Djibouti	Dominica
ECLAC	-	-	0.75	-	-
ESCAP	-	-	80.57	-	-
ESCWA	-	-	-	-	-
FAO	24.48	1,317.13	4,506.89	999.97	6.57
IAEA	-	13.54	116.65	29.87	-
IFAD	-	-	52.88	-	-
ILO	-	1,148.95	2,734.46	1.55	-
IMO	-	-	1.68	209.27	-
IOM	-	-	-	-	-
ITC	-	-	25.30	-	-
ITU	-	-	14.55	-	-
OPCW	-	-	30,436.50	-	-
PAHO	-	-	616.57	-	76.61
UN-ICTY/MICT	-	-	3.58	-	-
UN WOMEN	-	848.17	870.70	-	1.68
UNAIDS	-	228.53	191.54	33.62	-
UNAKRT	-	-	-	-	-
UNDP	116.59	5,642.91	24,665.84	1,127.60	106.94
UNECA	-	-	27.77	33.05	-
UNESCO	19.60	908.95	180.62	45.80	3.72
UNFCCC	-	-	144.30	-	-
UNFPA	156.60	3,093.75	4,304.75	228.87	0.77
UNHCR	-	5,032.02	48,734.21	651.79	-
UNICEF	227.77	29,814.07	97,584.09	204.42	-
UNIDO	2.25	176.85	938.34	14.80	-
UNOG	-	390.14	-	-	-
UNON	-	-	6.37	-	-
UNOPS	-	8,990.25	26,784.86	641.99	9.78
UNOV	-	29.22	37.53	3.86	-
UNPD	-	28,958.47	235,232.04	4.37	-
UNRWA	-	-	1,295.63	-	-
UNU	-	-		-	-
UNV	-	-	113.43	-	-
UNWTO	-	-	-		-
UPU	-	.	114.74	22.94	-
WFP	154.93	11,684.28	5,227.01	11,055.52	-
WHO	161.58	7,117.90	5,603.59	1,782.73	
WIPO	-	-	46.95	7.68	1.50
WMO	-	-	3.92	-	-
Total	863.80	105,395.14	490,698.60	17,099.70	207.56
%	0.01%	1.17%	5.45%	0.19%	0.00%

Procurement of					
services (Thousand USD)	Dominican Republic	Ecuador	Egypt	El Salvador	Equatorial Guinea
(Thousand USD)	24.74	8.77		22.15	
ESCAP	24.74		-	22.15	-
ESCWA	-	-	- 85.10	-	-
FAO	296.98	358.96	438.53	- 516.19	130.78
IAEA	0.56	9.15	1,933.59	14.69	130.70
IFAD	0.50	9.15	23.70	107.00	-
ILO	10.90	126.40	4,350.48	29.92	-
IMO	10.90	120.40	4,330.46	29.92	-
IOM	-	-	-	-	-
ITC	5.06	-	47.06	-	-
ITU	5.00	2.95	18.46	-	-
OPCW	<u>-</u>	2.95	18.40	-	-
PAHO	704.36	1,342.39	-	448.23	-
UN-ICTY/MICT	704.30	1,342.39	-	440.23	-
UN WOMEN	250.87	360.04	4,551.88	211.48	-
UNAIDS	190.53	0.60	145.69	25.53	26.44
UNAKRT	190.55	-	145.09	20.00	20.44
UNDP	5.355.24	2.920.47	2.726.49	2.009.19	989.45
UNECA	5,355.24	2,920.47	2,720.49	2,009.19	
UNESCO	55.37	371.55	716.86	48.00	-
UNFCCC	55.57	37 1.55	7 10.00	40.00	-
UNFPA	102.21	262.65	1,619.34	437.08	85.90
UNHCR	10.20	930.04	3,880.53	200.68	-
UNICEF	189.09	2,178.19	1,380.94	162.99	186.01
UNIDO	28.84	71.17	1,302.05	32.85	100.01
UNOG	20.04	71.17	90.09	32.00	-
UNON	-	4.05	425.00	-	
UNOPS	200.98	121.04	128.63	5,471.58	-
UNOV	13.30	23.32	1,492.95	137.06	-
UNPD	1,033.48	6.44	875.72	137.00	-
UNRWA	1,033.46	-	183.78	-	-
UNU		- -	103.70	- -	-
UNV	-	-	-	-	
UNWTO		- -	-	-	-
UPU	- -	-	7.82	-	
WFP	2.50	1,086.38	3,381.77	796.81	-
WHO	11.06	23.79	4,304.26	152.77	191.09
WIPO	36.64	9.62	208.89	2.00	191.09
WMO	- 30.04	1.93	200.09	2.00	-
VVIVIO	-	1.33	-	-	-
Total	8,522.91	10,219.92	34,319.61	10,826.21	1,609.67
%	0.09%	0.11%	0.38%	0.12%	0.02%

Procurement of					
services	Eritrea	Estonia	Ethiopia	Fiji	Finland
(Thousand USD)					
ECLAC	_	_	_	_	_
ESCAP	-	-	_	102.06	-
ESCWA	-		-	-	-
FAO	14.42	1.69	1.223.76	289.33	0.63
IAEA	2.71	39.47	164.61	13.06	18.70
IFAD	-	-	199.25	3.51	-
ILO	-	-	2,973.30	1,277.51	18.04
IMO	-	-	· -	-	-
IOM	-	-	-	-	-
ITC	-	-	45.59	89.35	12.08
ITU	-	-	16.45	19.58	-
OPCW	-	-	-	-	-
PAHO	-	-	-	-	170.96
UN-ICTY/MICT	-	-	-	-	-
UN WOMEN	-	-	624.51	1,814.20	13.85
UNAIDS	6.96	-	209.57	26.42	-
UNAKRT	-	-	-	-	-
UNDP	721.43	157.74	6,382.19	5,617.03	993.93
UNECA	-	-	3,878.52	-	-
UNESCO	-	-	357.18	50.11	110.95
UNFCCC	-	-	-	-	-
UNFPA	67.76	2.84	1,303.77	343.82	3.92
UNHCR	234.89	88.96	9,405.26	-	10.64
UNICEF	410.76	-	20,210.52	1,264.22	46.15
UNIDO	7.57	-	295.76	-	2.71
UNOG	-	-	15.00	34.43	1.21
UNON	-	-	52.09	-	-
UNOPS	6.23	-	5,554.39	79.91	28.16
UNOV	-	-	162.94	8.79	-
UNPD	-	-	47,835.74	25.87	-
UNRWA	-	-	-	-	-
UNU	-	-	-	-	878.16
UNV	-	15.80	-	-	-
UNWTO	-	-	-		-
UPU	-	-		10.47	-
WFP	67.38		40,997.92	79.04	
WHO	411.87	305.54	13,495.02	1,139.49	760.67
WIPO	-	3.73	4.07	3.32	-
WMO	-	-	-	-	1.62
Total	1,951.99	615.77	155,407.41	12,291.51	3,072.37
%	0.02%	0.01%	1.73%	0.14%	0.03%



Procurement of services	France	Gabon	Gambia	Georgia	Germany
(Thousand USD)					
ECLAC	12.85	-	-	-	2.21
ESCAP	-	-	-	-	
ESCWA	-	-	-	-	-
FAO	1,313.14	824.49	323.65	192.72	346.00
IAEA	940.36	8.00	0.49	7.63	2,482.55
IFAD	187.71	-	-	68.04	880.53
LO	2,483.07	1.55	-	305.22	818.13
MO	15.49	-	-	23.29	13.49
OM	-	-	-	-	-
ITC	155.72	-	-	-	109.96
ITU	467.04	-	-	-	175.66
OPCW	28.77	-	-	-	20.04
PAHO	4,647.00	-	-	-	543.88
UN-ICTY/MICT	-	-	-	0.59	6.88
UN WOMEN	439.65	-	-	399.34	413.12
UNAIDS	428.04	64.51	20.55	153.77	299.50
UNAKRT	98.00	-	-	-	0.74
UNDP	20,438.71	85.77	1,597.03	5,214.02	5,783.69
UNECA	61.06	-	-	-	-
UNESCO	18,504.30	366.07	25.66	16.89	1,705.49
UNFCCC	129.21	-	-	-	4,122.78
UNFPA	765.38	120.22	361.39	188.61	1,702.82
UNHCR	5,592.23	0.84	78.01	3,036.08	4,911.57
UNICEF	5,451.60	100.12	39.44	700.18	4,847.71
UNIDO	1,164.62	217.67	103.12	30.10	1,565.41
UNOG	2,410.73	-	-	-	88.33
UNON	598.08	-	-	-	270.14
UNOPS	4,544.30	-	8.92	36.18	1,189.59
UNOV	496.23	0.98	-	29.85	72.38
UNPD	99,800.38	299.53	-	7.00	18,269.69
UNRWA	73.17	-	-	-	299.92
UNU	-	-	-	-	340.58
UNV	62.52	-	64.25	-	5,241.27
UNWTO	284.84	-	-	-	53.37
UPU	258.71	-	-	-	505.06
WFP	11,145.73	-	329.84	88.73	8,197.82
WHO	15,269.40	550.05	906.50	1,181.11	5,314.05
WIPO	3,332.76	-	1.55	12.35	1,214.01
WMO	32.64	-	-	-	57.02
Total	201.633.41	2.639.80	3.860.40	11.691.69	71.865.36

Total	201,633.41	2,639.80	3,860.40	11,691.69	71,865.36
%	2.24%	0.03%	0.04%	0.13%	0.80%

Procurement of					
services	Ghana	Greece	Grenada	Guatemala	Guinea
(Thousand USD)					
ECLAC	_	-		6.15	-
ESCAP	-	-	-	-	_
ESCWA	-	-	-	-	-
FAO	818.76	-	26.64	222.04	229.71
IAEA	419.95	92.84	-	26.19	-
IFAD	64.31	-	-	12.97	-
ILO	561.73	118.50	-	5.90	11.35
IMO	-	13.07	-	-	-
IOM	-	-	-	-	-
ITC	-	-	-	-	7.27
ITU	-	-	-	-	-
OPCW	-	-	-	-	-
PAHO	-	-	50.71	1,082.59	-
UN-ICTY/MICT	-	-	-	-	-
UN WOMEN	68.73	-	63.96	530.03	15.84
UNAIDS	154.93	-	-	115.29	73.40
UNAKRT	-	-	-	-	
UNDP	3,605.00	3,646.77	274.23	2,766.31	3,339.82
UNECA	-	-	-	-	-
UNESCO	296.26	34.25	-	187.65	8.10
UNFCCC	-	-	-	-	-
UNFPA	425.33	26.31	0.99	268.95	559.94
UNHCR UNICEF	723.09	39,190.58 132.89	61.00	88.76	315.89
UNICEF	5,952.07		61.00	859.04	2,946.79
UNOG	129.16	69.45		340.68 34.89	358.03
UNOG	-	- -	-	34.89	-
UNOPS	1.252.72	99.00	18.91	2,271.50	6,994.57
UNOV	116.92	99.00	10.91	33.42	0,994.57
UNPD	- 21.28	<u> </u>		33.42	-
UNRWA	- 21.20	-	-	-	-
UNU	157.32	<u> </u>			
UNV	-	-	-	-	-
UNWTO	_	-	_	_	-
UPU	11.81	_	_	_	_
WFP	3,574.31	1,475.39	-	1,285.83	2,946.37
WHO	4,198.46	469.11	_	0.62	7,198.53
WIPO	18.32	18.47	-	3.30	7.60
WMO	-	-	-	-	0.27
Total	22,527.90	45,386.63	496.43	10,142.11	25,013.48
%	0.25%	0.50%	0.01%	0.11%	0.28%

Procurement of services	Guinea Bissau	Guyana	Haiti	Honduras	Hungary
(Thousand USD)	Guillea Dissau	Guyana	паш	nonduras	пиндагу
ECLAC			6,25		
ESCAP	-	-	0.20	-	-
ESCWA	-	-	-	-	-
FAO	43.82	96.86	888.26	428.63	349.38
IAEA	-	-	-	420.00	100.16
IFAD			- -	-	-
ILO	12.02	_	1,052.13	29.50	342.00
IMO	-	_	-	-	-
IOM	_	_	_	_	_
ITC	_	_	42.24	_	-
ITU	_	_	-	3.54	47.21
OPCW	-	-	-	-	-1.21
PAHO	-	758.98	2.158.33	873.01	5.65
UN-ICTY/MICT	-	-	=,	-	-
UN WOMEN	107.34	0.03	571.87	86.59	-
UNAIDS	19.13	92.15	181.37	70.97	-
UNAKRT	-	=	-	=	-
UNDP	767.54	579.30	4.627.31	1.474.47	549.28
UNECA	-	-	-	-,	-
UNESCO	17.38	-	526.19	10.00	79.00
UNFCCC	-	-	-	-	-
UNFPA	61.41	21.66	604.72	465.20	11.87
UNHCR	42.84	-	1.36	57.03	6,008.07
UNICEF	2,067.45	84.59	1,185.24	196.83	1,270.82
UNIDO	109.23	-	1.05	49.25	58.94
UNOG	-	-	-	-	-
UNON	22.26	-	-	-	-
UNOPS	3.33	10.77	6,956.77	552.51	-
UNOV	132.23	-	-	-	-
UNPD	687.53	-	13,600.82	-	-
UNRWA	-	-	-	-	-
UNU	-	-	-	-	-
UNV	-	-	0.15	-	-
UNWTO	-	-	-	-	-
UPU	-	-	-	-	-
WFP	676.68	-	7,777.55	1,412.45	8.56
WHO	497.52	2.69	87.50	-	664.80
WIPO	5.90	0.76	0.71	1.39	102.36
WMO	-	-	-	-	-
Total	5,273.59	1,647.79	40,269.83	5,711.38	9,598.11
%	0.06%	0.02%	0.45%	0.06%	0.11%

Procurement of					
services	Iceland	India	Indonesia	Iran (Islamic Republic	Iraq
(Thousand USD)	iodiana	IIIdid	maomoola	of)	n a q
,					
ECLAC ESCAP	-	- 158.82	31.06	-	-
ESCWA	-	150.02	31.00	-	38.64
FAO	-	483.44	1,187.03	164.32	228.47
IAEA	-	8,458.47	365.82	78.61	6.25
IFAD	-	688.09	1.88	70.01	0.25
ILO	-		1,543.80	-	28.31
	-	3,368.03	1,543.80	-	
IMO IOM	-	9.20	•	-	-
	-	400.00	-	-	-
ITC	-	188.02	-	-	-
ITU OPCW	-	56.24	40.89	-	-
PAHO	-	- 0.422.04		-	-
UN-ICTY/MICT	-	8,133.84	230.13	-	-
UN-ICTY/MICT	400.40	-	- 440.71	-	-
	126.48	5,008.06	136.92	420.07	33.38
UNAIDS	-	738.22		138.27	-
UNAKRT	-	-	- 44.000.45	-	40.050.05
UNDP	151.55	36,074.92	14,909.15	2,094.99	46,252.05
UNECA	-	4 400 07	4 000 00	-	004.00
UNESCO	-	1,169.07	1,283.02	80.02	821.30
UNFCCC	-	4.83	-	-	4 504 70
UNFPA	-	1,902.35	338.66	117.11	1,561.79
UNHCR	-	11,321.11	547.04	4,389.41	11,000.11
UNICEF	-	39,963.66	2,578.70	371.18	23,639.88
UNIDO	-	5,500.44	252.91	161.70	171.85
UNOG	-	9.18	-	-	42.00
UNON	-	- 0.075.07	- 040.00	-	
UNOPS	-	3,375.37	348.83	31.77	5,173.28
UNOV	-	441.42	402.44	398.60	7 507 04
UNPD	-	719.79	36.84	-	7,567.81
UNRWA	-	265.49	-	-	-
UNU	-	11.78	-	-	-
UNV	-	34.98	-	-	-
UNWTO	-	-	-	-	-
UPU	-	2.49	4.02	-	
WFP	68.33	1,136.76	476.61	148.13	9,781.89
WHO	64.80	32,106.76	4,068.22	547.81	8,944.78
WIPO	-	636.83	7.98	3.00	-
WMO	-	0.32	-	-	-
Total	411.17	161,967.99	29,232.63	8,724.91	115,291.79
%	0.00%	1.80%	0.32%	0.10%	1.28%



Procurement of					
services	Ireland	Israel	Italy	Jamaica	Japan
(Thousand USD)					
ECLAC	17.38	-	-	-	-
ESCAP	11.04	-	-	-	139.42
ESCWA	-	-	4.50	-	-
FAO	200.00	247.57	18,669.93	70.78	178.17
IAEA	17.12	24.35	5,433.10	23.67	487.73
IFAD	89.34	20.00	25,190.41	-	6.08
ILO	209.88	99.93	12,175.13	-	397.56
IMO	-	-	-	0.46	107.43
IOM	-	-	-	-	-
ITC	6.76	-	30.32	18.64	64.07
ITU	40.81	-	97.22	1.97	-
OPCW	11.07	-	0.32	-	-
PAHO	20.59	-	50.56	532.76	-
UN-ICTY/MICT	-	-	12.79	-	-
UN WOMEN	345.92	223.38	564.96	235.78	331.36
UNAIDS	39.82	8.00	243.49	119.18	8.40
UNAKRT	-	-	2.40	-	-
UNDP	1,101.42	3,160.98	4,741.09	638.57	7,940.95
UNECA	35.25	9.71	-	-	-
UNESCO	155.38	128.87	4,318.70	209.92	465.01
UNFCCC	2.26	-	4.76	-	-
UNFPA	65.39	149.36	1,877.47	234.38	71.89
UNHCR	4,187.50	243.01	13,443.15	-	532.54
UNICEF	554.10	524.87	1,070.28	37.14	59.40
UNIDO	9.02	135.05	1,875.62	-	1,037.08
UNOG	154.24	71.33	1,695.28	-	-
UNON	60.70	1,025.13	57.10	-	-
UNOPS	604.81	680.87	1,665.88	274.49	410.52
UNOV	-	263.75	271.22	-	34.32
UNPD	255.44	6,110.91	48,718.31	5.73	6,400.88
UNRWA	40.75	8,660.00	2,809.09	-	96.00
UNU	-	-	20.00	-	3,195.81
UNV	1.77	-	59.28	-	-
UNWTO	-	-	-	-	13.57
UPU	216.20	-	11.84	-	16.95
WFP	4,833.54	484.01	33,075.58	-	434.98
WHO	2,002.77	476.79	5,918.81	128.78	1,095.63
WIPO	274.62	10.79	350.68	35.90	4,952.86
WMO	16.21	-	274.78	-	11.70
Total	15,581.08	22,758.66	184,734.04	2,568.15	28,490.30
%	0.17%	0.25%	2.05%	0.03%	0.32%

Procurement of					
services	Jordan	Kazakhstan	Kenya	Kiribati	Kuwait
(Thousand USD)			,		
ECLAC					
ESCAP	-	36.02	- -	-	-
ESCWA	46.70	30.02		-	-
FAO	765.33	22.03	4.354.45	-	138.07
IAEA	167.31	772.40	111.73		34.67
IFAD	22.10	-	449.00	_	-
ILO	1.603.03	-	1.481.88	_	125.66
IMO	-	_	2.83	_	-
IOM	_	_	-	_	-
ITC	20.24	-	115.30	_	-
ITU		-	27.35	_	1.03
OPCW	1.60	-	-	-	-
PAHO	-	-	-	-	-
UN-ICTY/MICT	-	-	31.74	-	-
UN WOMEN	3.143.74	131.42	5.824.50	-	79.92
UNAIDS	-	31.30	183.79	1.50	4.46
UNAKRT	-	-	-	-	-
UNDP	21,225.93	4,710.22	14,680.42	56.96	4,475.74
UNECA	· -	· -	218.48	-	
UNESCO	2,585.56	344.67	1,384.63	-	146.54
UNFCCC	-	-	3.56	-	-
UNFPA	948.74	126.12	2,953.55	-	337.19
UNHCR	61,716.32	286.58	26,376.92	-	2,496.04
UNICEF	57,305.07	338.81	14,165.83	323.67	-
UNIDO	389.24	-	448.86	-	139.70
UNOG	547.42	10.00	-	-	-
UNON	886.61	9.92	9,557.62	-	-
UNOPS	7,643.66	13.60	8,565.09	7.06	1,352.40
UNOV	575.86	63.54	4,006.65	-	-
UNPD	18,912.66	-	83,982.15	-	1,077.95
UNRWA	19,738.93	-	-	-	-
UNU	-	-	157.21	-	-
UNV	-	-	0.65	-	-
UNWTO		-	_ -	-	-
UPU	12.33	<u>-</u>	8.34	-	-
WFP	8,588.05	3.86	65,373.02		74.60
WHO	2,992.91	729.32	10,421.21	54.93	941.72
WIPO	13.36	4.91	361.46	-	3.32
WMO	-	-	32.12	-	-
Total	209,852.69	7,634.71	255,280.31	444.11	11,429.00
%	2.33%	0.08%	2.84%	0.00%	0.13%

Procurement of services (Thousand USD)	Kyrgyzstan	Lao People's Democratic Republic	Latvia	Lebanon	Lesotho
ECLAC	-	-	-	-	-
ESCAP	-	6.81	-	-	-
ESCWA	-	-	-	2,895.76	-
FAO	171.04	219.09	-	594.29	573.88
IAEA	16.39	32.67	223.15	96.04	14.87
IFAD	25.03	-	-	71.17	-
ILO	56.33	364.60	11.04	2,124.52	1.00
IMO	-	-	-	-	-
IOM	-	-	-	-	-
ITC	33.79	7.50	-	-	44.01
ITU	14.25	7.50	22.28	52.77	-
OPCW	-	-	-	-	-
PAHO	-	-	-	-	-
UN-ICTY/MICT	_	-	-	-	-
UN WOMEN	892.33	33.55	6.89	2,814.58	0.40
UNAIDS	80.70	13.85	1.00	11.43	41.85
UNAKRT	-	-	-	-	-
UNDP	7.236.90	942.73	236.05	37.781.88	855.74
UNECA	-,	=		-	-
UNESCO	43.04	482.77	_	1.669.82	17.71
UNFCCC	-	-	-	-	-
UNFPA	177.27	359.88	4.25	367.02	368.61
UNHCR	63.01	-	58.88	61,202.37	-
UNICEF	455.52	1.051.09	3.00	28.133.00	110.30
UNIDO	43.28	256.84	-	553.76	-
UNOG	-	-	9.61	191.35	-
UNON		_	-	929.51	_
UNOPS	39.06	36.64	0.61	410.11	11.12
UNOV	1,226.95	422.49	-	866.44	-
UNPD	1,220.00	-	_	4.777.35	-
UNRWA		-		35,414.08	-
UNU				-	
UNV	_				-
UNWTO	<u> </u>	-	-	-	-
UPU		-	-	2.71	-
WFP	539.57	2.088.99	- -	10,989.57	1,195.50
WHO	655.23	907.15	267.83	3,276.61	202.00
WIPO	9.70	35.79	5.20	16.01	6.57
WMO	9.70	1.03	5.20	4.56	0.57
VVIVIO	-	1.03	-	4.50	-
Total	11,779.37	7,270.98	849.79	195,246.70	3,443.55
%	0.13%	0.08%	0.01%	2.17%	0.04%

Procurement of					
services	Liberia	Libya	Liechtenstein	Lithuania	Luxembourg
(Thousand USD)					
ECLAC	-	-	-	-	-
ESCAP	-	-	-	-	-
ESCWA	-	-	-	-	-
FAO	519.11	-	-	9.79	1.09
IAEA	0.42	5.40	-	72.83	-
IFAD	-	-	-	-	4.37
ILO	124.70	-	-	1.50	49.69
IMO	-	-	-	-	-
IOM	-	-	-	-	-
ITC	46.06	-	-	-	57.82
ITU	1.92	-	-	-	3.47
OPCW	-	-	-	-	-
PAHO	-	-	-	-	45.18
UN-ICTY/MICT	-	-	-	-	-
UN WOMEN	1,085.55	18.00	-	-	-
UNAIDS	60.10	-	-	-	17.92
UNAKRT	2.14	-	-	-	-
UNDP	3,192.52	1,073.90	-	366.17	107.08
UNECA	-	-	-	-	-
UNESCO	73.38	46.77	-	8.31	455.73
UNFCCC	-	-	-	-	27.66
UNFPA	766.34	83.35	-	1.82	12.90
UNHCR	889.69	1,800.23	-	74.52	164.71
UNICEF	5,056.70	111.78	-	-	654.92
UNIDO	186.94	-	-	-	13.17
UNOG	-	-	-	-	41.35
UNON	31.50	-	-	-	3.96
UNOPS	2,891.23	107.76	-	-	85.24
UNOV	102.55	17.19	-	-	7.44
UNPD	7,737.35	2,317.41	-	-	31.83
UNRWA	-	-	-	-	-
UNU	-	-	-	-	-
UNV	-	-	-	-	-
UNWTO	-	-	-	-	-
UPU	-	-	-	-	0.38
WFP	3,307.72	1.95	-	1.68	0.85
WHO	3,368.16	46.81	-	201.02	308.14
WIPO	-	-	-	4.82	438.55
WMO	-	-	-	-	-
Total	29,444.06	5,630.54	0.00	742.47	2,533.45
%	0.33%	0.06%	0.00%	0.01%	0.03%

Procurement of					
services	Madagascar	Malawi	Malaysia	Maldives	Mali
(Thousand USD)					
ECLAC	-	-	-	-	-
ESCAP	-	-	-	12.30	-
ESCWA	-	-	-	-	-
FAO	2,916.20	668.24	41.10	-	1,478.78
IAEA	41.42	3.39	424.22	-	25.87
IFAD	127.44	-	19.85	-	60.00
ILO	2,383.28	1,423.02	84.95	-	47.93
IMO	2.67	-	59.94	-	-
IOM	-	-	-	-	-
ITC	48.30	-	-	-	-
ITU	-	-	211.21	-	14.62
OPCW	-	-	-	-	-
PAHO	-	-	7.59	-	-
UN-ICTY/MICT	-	-	-	-	-
UN WOMEN	2.31	622.95	53.82	3.00	1,355.86
UNAIDS	41.39	210.73	6,512.47	-	68.05
UNAKRT	-	-	_	-	-
UNDP	2,038.64	2,546.97	2,231.99	1,359.12	7,001.75
UNECA	· -	· -	· -	· -	· -
UNESCO	160.38	6.07	168.98	-	653.30
UNFCCC	-	-	-	-	-
UNFPA	831.77	1,688.98	271.28	95.92	578.88
UNHCR	-	554.13	1,460.33	-	1,422.02
UNICEF	6,096.75	7,376.25	3,536.70	123.77	13,651.38
UNIDO	242.14	21.51	343.32	14.06	151.29
UNOG	-	-	-	-	66.51
UNON	-	-	-	-	110.68
UNOPS	139.06	407.97	25.71	752.58	6,487.20
UNOV	-	16.91	39.23	11.94	272.26
UNPD	-	-	269.90	-	46,237.40
UNRWA	-	-	-	-	· -
UNU	-	-	236.11	-	-
UNV	-	0.15	11.34	-	12.15
UNWTO	-	-	-	-	-
UPU	-	-	-	-	-
WFP	3,218.98	15,662.70	3,679.99	-	7,491.67
WHO	334.01	1,533.99	1,868.73	680.22	3,448.71
WIPO	6.34	21.29	48.09	-	1.00
WMO	-	-	-	-	-
Total	18,631.09	32,765.26	21,606.86	3,052.91	90,637.31
%	0.21%	0.36%	0.24%	0.03%	1.01%

Procurement of					
services	Malta	Marshall Islands	Mauritania	Mauritius	Mexico
(Thousand USD)					
ECLAC	-	<u>-</u>	-	<u>-</u>	808.17
ESCAP	-	-	-	<u>-</u>	-
ESCWA	-	-	-	-	-
FAO	23.33	-	469.22	364.66	1,288.86
IAEA	-	-	19.93	56.81	163.55
IFAD	-	-	-	-	134.36
ILO	-	-	59.51	10.63	738.07
IMO	-	-	-	-	-
IOM	-	-	-	-	-
ITC	-	-	-	106.25	-
ITU	19.39	-	-	-	20.80
OPCW	-	-	-	-	-
PAHO	-	-	-	-	892.19
UN-ICTY/MICT	-	-	-	-	-
UN WOMEN	1.32	2.99	39.35	46.37	1,303.08
UNAIDS	-	1.50	14.09	9.75	11.20
UNAKRT	120.06	-	-	-	-
UNDP	154.27	96.94	1,857.60	461.82	5,894.76
UNECA	-	· -	,	-	-
UNESCO	14.96	-	71.81	53.67	540.55
UNFCCC	-	-	-	-	-
UNFPA	0.61	3.03	439.18	85.82	504.82
UNHCR	85.00	-	563.24	-	2,220.52
UNICEF	179.90	-	1,182.10	39.51	2,695.09
UNIDO	-	-	121.17	40.37	353.16
UNOG	-	-	-	-	-
UNON	-	-	-	-	41.58
UNOPS	-	-	26.52	110.54	225.81
UNOV	26.84	-	29.05	71.53	846.27
UNPD	281.86	-	-	-	-
UNRWA	-	-	-	-	-
UNU	-	-	-	-	39.26
UNV	-	-	-	-	14.00
UNWTO	-	-	-	-	-
UPU	92.06	-	0.88	-	35.61
WFP	821.44	-	1,502.13	3,653.69	52.01
WHO	584.49	5.01	305.88	115.96	361.05
WIPO	28.04	3.25	7.04	43.46	53.47
WMO	-	-	-	1.01	-
Total	2,433.57	112.72	6,708.70	5,271.83	19,238.23
%	0.03%	0.00%	0.07%	0.06%	0.21%



Procurement of services (Thousand USD)	Micronesia (Federated States of)	Monaco	Mongolia	Montenegro	Morocco
ECLAC	-	-	-	-	-
ESCAP	-	-	-	-	-
ESCWA	-	-	-	-	-
FAO	6.10	0.34	663.83	-	793.18
IAEA	-	252.93	91.55	7.35	516.64
IFAD	-	-	-	-	65.97
ILO	-	-	185.71	89.04	374.38
IMO	-	-	-	-	-
IOM	-	-	-	-	-
ITC	-	-	-	-	25.88
ITU	-	-	-	12.26	6.30
OPCW	-	-	-	-	-
PAHO	-	-	-	-	-
UN-ICTY/MICT	-	-	-	-	-
UN WOMEN	1.75	-	47.90	-	1,020.82
UNAIDS	-	-	49.11	-	94.51
UNAKRT	-	-	-	-	-
UNDP	3.68	4.54	900.88	2,813.20	2,008.09
UNECA	-	-	-	-	64.57
UNESCO	-	0.68	212.17	1.49	639.44
UNFCCC	-	-	-	-	16.57
UNFPA	3.44	-	159.81	-	98.88
UNHCR	-	174.97	-	81.53	476.51
UNICEF	-	-	126.05	80.10	600.11
UNIDO	-	-	5.41	20.08	1,047.95
UNOG	-	-	-	-	-
UNON	-	-	-	-	-
UNOPS	-	-	8.92	-	753.76
UNOV	-	-	-	-	338.41
UNPD	-	-	5.38	5.69	1,322.81
UNRWA		-	-	-	-
UNU	-	-	-	-	-
UNV		-	-	-	-
UNWTO	-	-	-	-	
UPU	-	-	-	-	101.64
WFP	-	-	-	58.47	-
WHO	11.43	19.42	718.34	202.52	861.80
WIPO	-	-	16.45	2.31	116.53
WMO	-	-	-	-	11.39
Total	26.40	452.86	3,191.49	3,374.04	11,356.15
%	0.00%	0.01%	0.04%	0.04%	0.13%

Procurement of					
services	Mozambique	Myanmar	Namibia	Nauru	Nepal
(Thousand USD)					
ECLAC	-	-	-	-	-
ESCAP	-	286.93	-	-	27.13
ESCWA	-	-	-	-	-
FAO	980.83	491.07	305.63	-	439.84
IAEA	37.56	41.31	12.37	-	7.09
IFAD	205.27	-	-	-	26.50
ILO	3,233.11	2,787.73	22.52	-	1,777.83
IMO	·, · · · <u>-</u>	, - <u>-</u>	=	-	
IOM	-	-	-	-	-
ITC	-	-	20.77	_	48.37
ITU	-	_	-	_	-
OPCW	-	_	_	_	_
PAHO	-	_	-	_	-
UN-ICTY/MICT	-	_	_	_	-
UN WOMEN	920.52	139.84	_	_	659.21
UNAIDS	170.38	860.82	73.92	1.50	65.92
UNAKRT	-	-	-	-	-
UNDP	3.162.80	5.412.51	362.27	5.79	4,452.54
UNECA	-	-	-	-	-,402.04
UNESCO	428.01	338.45	334.65	_	589.09
UNFCCC	-	-	-	_	-
UNFPA	703.95	1,078.55	233.95		634.64
UNHCR	247.38	2,717.18	12.16	_	779.55
UNICEF	3,578.63	4,849.98	305.16		5.883.56
UNIDO	228.13	28.44	42.93		56.22
UNOG	-	-	-		37.62
UNON	-	-	-	-	-
UNOPS	58.61	8,549.99	22.62	-	6,795.41
UNOV	139.75	635.52	23.74	-	48.26
UNPD	139.73	19.88	23.74	-	4,478.47
UNRWA	-	19.00	-	-	4,470.47
UNU	-	- -	-	<u> </u>	-
UNV	-	1.90	-	-	1.56
UNWTO	-	1.90	-	-	1.30
UPU	-	- -	<u>-</u>	-	-
WFP	14,652.62	- 2,641.18	94.88	•	4,138.36
WHO	14,052.02	2,544.31	1.235.29	-	2,298.63
WIPO	,	2,544.31	,	-	2,298.63
	14.16		0.97	-	
WMO	-	-	-	-	0.96
Total	30,509.87	33,452.51	3,103.84	7.29	33,292.69
%	0.34%	0.37%	0.03%	0.00%	0.37%



Procurement of					
services	Netherlands	New Zealand	Nicaragua	Niger	Nigeria
(Thousand USD)					
ECLAC	35.82	-	0.99	-	-
ESCAP	5.83	-	-	-	-
ESCWA	6.60	-	-	-	-
FAO	3,140.91	279.40	290.39	1,013.13	720.24
IAEA	693.95	35.81	0.69	9.44	81.24
IFAD	485.34	3.18	-	106.45	81.01
ILO	198.00	73.33	340.20	86.90	755.77
IMO	13.97	-	-	-	-
IOM	-	-	-	-	-
ITC	135.66	-	-	-	-
ITU	3,242.92	-	-	-	18.32
OPCW	11,886.84	-	-	-	-
PAHO	1,639.00	-	366.55	-	-
UN-ICTY/MICT	7,986.12	-	-	-	-
UN WOMEN	180.53	287.96	14.80	68.59	779.09
UNAIDS	14.21	-	-	65.46	178.66
UNAKRT	136.10	-	-	-	-
UNDP	14,394.56	1,237.12	209.23	1,829.78	5,235.43
UNECA	46.67	-	-	110.23	-
UNESCO	302.32	90.91	-	58.53	812.08
UNFCCC	3.44	-	-	-	-
UNFPA	2,921.10	131.00	326.80	879.32	3,257.99
UNHCR	2,084.83	136.87	-	3,447.02	4,049.90
UNICEF	1,462.48	-	162.99	5,128.05	19,841.58
UNIDO	520.08	128.96	38.11	67.16	645.32
UNOG	79.78	-	-	-	111.58
UNON	4.08	45.00	-	-	28.38
UNOPS	8,840.24	174.08	2.54	23.48	851.94
UNOV	52.37	-	-	87.78	4,115.62
UNPD	18,996.68	1.24	-	-	639.15
UNRWA	89.95	7.20	-	-	-
UNU	469.97	-	-	-	-
UNV	9.06	-	-	-	-
UNWTO		-	-	-	-
UPU	91.79				-
WFP	3,303.48	358.24	771.29	9,675.41	5,228.03
WHO	6,182.09	983.88	104.03	1,650.69	23,512.38
WIPO	329.28	8.94	5.78	-	21.56
WMO	41.35	-	-	-	9.46
Total	90,027.39	3,983.12	2,634.38	24,307.41	70,974.7
%	1.00%	0.04%	0.03%	0.27%	0.79%

services	Norway	Oman	Pakistan	Palau	Panama
(Thousand USD)					
ECLAC	_	<u>.</u>	_	-	4.07
ESCAP	<u>-</u>	-	23.72	-	-
ESCWA	-	-	-	-	-
FAO	180.00	5.45	2,624.56	-	528.68
IAEA	-	-	6,809.05	-	40.85
IFAD	-	-	95.58	-	75.00
ILO	189.65	-	2,125.45	-	144.60
IMO	34.08	-	-	-	-
IOM	-	-	-	-	-
ITC	13.68	-	-	-	-
ITU	-	-	-	-	-
OPCW	-	-	-	-	-
PAHO	29.34	-	-	-	1,086.92
UN-ICTY/MICT	11.08	-	-	-	-
UN WOMEN	26.93	2.79	615.47	-	526.52
UNAIDS	0.90	-	176.96	1.50	262.36
UNAKRT	-	-	-	-	-
UNDP	9,496.42	20.55	13,814.48	21.25	9,857.30
UNECA	-	-	-	-	-
UNESCO	104.21	54.00	1,676.42	-	38.61
UNFCCC	-	-	-	-	-
UNFPA	579.55	145.58	899.04	0.63	1,223.71
UNHCR	795.02	-	4,569.44	-	334.56
UNICEF	1,023.62	115.31	48,838.70	-	301.18
UNIDO	661.12	67.48	956.64	-	24.46
UNOG	1,055.08	-	-	-	-
UNON	-	-	-	-	-
UNOPS	1,298.01	2.14	332.57	-	2,154.55
UNOV	6.59	-	694.14	-	1,621.24
UNPD	1,471.74	-	570.48	-	814.60
UNRWA	375.31	-	-	-	-
UNU	-	-	-	-	-
UNV	-	-	-	-	-
UNWTO	-	-	-	-	<u>-</u>
UPU		-		-	3.74
WFP	11,461.46	-	13,289.16		3,070.32
WHO	3,762.74	134.84	8,575.50	5.83	67.80
WIPO	17.69	8.81	29.43	-	7.89
WMO	-	-	-	-	-
Total	32,594.21	556.95	106,716.77	29.20	22,188.95
%	0.36%	0.01%	1.19%	0.00%	0.25%



Procurement of services	Papua New Guinea	Paraguay	Peru	Philippines	Poland
(Thousand USD)	rapua New Guillea	raiaguay	reiu	Fillippines	FOIAIIU
ECLAC	-	-	14.12	-	-
ESCAP	-	-	-	83.46	-
ESCWA	-	-	-		-
FAO	430.64	490.76	463.69	521.80	1.23
AEA	1.00	-	123.74	185.93	114.11
FAD	-	52.73	41.20	99.41	
LO		222.86	2,121.62	2,885.44	10.91
MO	-	-	-	-	-
IOM		-	-		-
ITC	-	-	61.24	13.92	-
ITU	-	-	13.31	-	21.25
OPCW	-	-	-	-	-
PAHO	-	554.10	1,485.44	-	-
UN-ICTY/MICT	-	-	-	-	-
UN WOMEN	646.60	169.69	96.78	489.45	-
UNAIDS	127.14	-	107.44	46.04	-
UNAKRT		-	-	-	-
UNDP	4,015.46	2,742.95	36,356.61	11,856.62	750.79
UNECA	-	-	-	-	-
UNESCO	-	14.37	8,300.60	135.55	9.33
UNFCCC	-	-	-	-	-
UNFPA	413.57	255.92	87.73	934.03	19.00
UNHCR	-	-	-	1,038.63	76.30
UNICEF	514.48	437.83	507.09	5,738.78	50.83
UNIDO	-	24.46	148.05	57.84	203.35
UNOG	-	-	-	-	40.45
UNON	-	-	-	-	-
UNOPS	49.59	3,965.18	124,012.74	216.93	7.35
UNOV	-	26.09	462.94	180.52	-
UNPD	-	-	-	13.28	-
UNRWA	-	-	-	-	-
UNU	-	-	-	-	-
UNV	-	-	-	-	-
UNWTO	-	-	-	-	-
UPU	-	4.21	-	0.85	0.55
WFP	121.23	151.29	568.99	2,303.94	-
WHO	876.43	27.36	276.68	8.892.31	385.14
WIPO	-	11.97	27.50	82.71	102.45
WMO	-	-	-	-	-
Total	7,196.13	9,151.77	175,277.50	35,777.44	1,793.0
%	0.08%	0.10%	1.95%	0.40%	0.02%
Procurement of					
services	Portugal	Qatar	Republic of Korea	Republic of Moldova	Romania

Procurement of services (Thousand USD)
Services Portugal Qatar Republic of Korea Republic of Moldova Romania
CThousand USD CELIAC -
ECLAC ESCAP
ESCAP ESCWA
FSCWA
FAO
IAEA
IFAD
ILO
IMO
IOM
TTC
ITU
OPCW 0.43 - - - 2.6 PAHO - 74.01 3,259.87 - 5.2 UN-ICTY/MICT -
PAHO UN-ICTY/MICT UN-ICTY/MICT UN WOMEN UN WOMEN UN WOMEN UN WOMEN 354.35
UN-ICTY/MICT - <t< td=""></t<>
UN WOMEN 354.35 618.54 - 17.46 UNAIDS 6.08 7.27.46 - 17.46 - 17.46 UNAKRT 17.46 - 17.46 - 17.46 UNAKRT 17.46 UN ECA - 17.46 - 17.46 UN ECA - 17.46 UN ECA - 17.46 UN ECA - 17.41
UNAIDS 6.08 27.46 - UNAKRT 27.46 - UNAKRT
UNAKRT UNDP 1,186.80 93.83 1,198.60 10,106.94 1,958.1 UNECA 47.91
UNDP 1,186.80 93.83 1,198.60 10,106.94 1,958.1 UNECA 47.91
UNECA 47.91
UNESCO 44.54 239.88 289.92 58.19 4.9 UNFCCC
UNFPA 22.79 8.88 70.11 170.58 248.9 UNHCR 27.11 46.40 13,518.73 60.28 308.6 UNICEF 92.12 - 99.27 170.49 777.8 UNICEF 92.12 - 99.27 170.49 777.8 60.28
UNHCR 27.11 46.40 13,518.73 60.28 308.6 UNICEF 92.12 - 99.27 170.49 777.8 UNIDO 24.98 - 531.04 60.93 80.9 UNOG - - - - - UNON 8.71 - - - 45.0 UNOPS 79.71 - 302.41 135.40 8.6 UNOV 6.33 - - - 7.32 - UNPD 2,182.77 - 4,082.23 - - - UNRWA - 55.00 - - - - UNU 111.75 - - - - -
UNICEF 92.12 - 99.27 170.49 777.8 UNIDO 24.98 - 531.04 60.93 80.9 UNOG - - - - - - 45.0 UNON 8.71 - - - 45.0 UNOPS 79.71 - 302.41 135.40 8.6 UNOV 6.33 - - - 7.32 - UNPD 2,182.77 - 4,082.23 - - - UNRWA - 55.00 - - - - UNU 111.75 - - - - - -
UNICEF 92.12 - 99.27 170.49 777.8 UNIDO 24.98 - 531.04 60.93 80.9 UNOG 45.0 UNON 8.71 - 302.41 135.40 8.6 UNOY 6.33 7.32 - UNPD 2,182.77 - 4,082.23 UNRWA - 55.00
UNOG -
UNON 8.71 - - - 45.0 UNOPS 79.71 - 302.41 135.40 8.6 UNOV 6.33 - - - 7.32 - UNPD 2,182.77 - 4,082.23 - - - UNWA - 55.00 - - - - UNU 111.75 - - - - -
UNOPS 79.71 - 302.41 135.40 8.6 UNOV 6.33 - - 7.32 - UNPD 2,182.77 - 4,082.23 - - - UNRWA - 55.00 - - - - UNU 111.75 - - - - -
UNOV 6.33 7.32 - UNPD 2,182.77 - 4,082.23 UNRWA - 55.00 UNU 111.75
UNPD 2,182.77 - 4,082.23 - - UNRWA - 55.00 - - - UNU 111.75 - - - -
UNRWA - 55.00 UNU 111.75
UNU 111.75
UNV 1.5
UNWTO
UPU 14.71 54.39 11.01 - 3.2
WFP 8.24 - 26.44 3,592.78 -
WHO 1,010.89 1,091.16 405.57 939.57 13,022.9
WIPO 67.26 17.71 2,691.83 7.25 2.9
WMO
Total 5,722.38 1,681.27 27,179.80 16,042.55 16,602.0
% 0.06% 0.02% 0.30% 0.18% 0.18

Procurement of services (Thousand USD)	Russian Federation	Rwanda	Saint Kitts and Nevis	Saint Lucia	Saint Vincent and the Grenadines
ECLAC	-	-	24.31	-	-
ESCAP	16.57	-	-	-	-
ESCWA	-	-	-	-	-
FAO	175.60	546.59	5.05	35.46	2.03
IAEA	389.56	-	-	-	-
IFAD	-	126.22	-	-	-
ILO	2,955.10	63.97	-	-	-
IMO	-	-	-	-	-
IOM	-	-	-	-	-
ITC	92.56	14.07	-	-	-
ITU	107.02	1.96	-	-	-
OPCW	2.67	-	-	-	-
PAHO	-	-	-	13.93	55.92
UN-ICTY/MICT	_	420.90	_	-	-
UN WOMEN	36.65	744.00	-	0.02	-
UNAIDS	207.10	117.71	_	-	_
UNAKRT	-	-	_	_	_
UNDP	2.136.06	1.341.46	114.18	234.41	135.23
UNECA	2,100.00	218.99	-	204.41	100.20
UNESCO	131.66	110.51	24.30	6.77	
UNFCCC	131.00	-	24.30	-	-
UNFPA	35.21	567.83	7.43	4.00	
UNHCR	651.81	4,815.08	7.45	4.00	-
UNICEF	142.83	1,592.67	-	8.31	-
UNIDO	1.746.90	41.60		1.71	
UNOG	1,746.90				-
UNON	29.69	- 87.00	-	-	-
	29.69 36.48	87.00	8.56	1.661.16	11.40
UNOPS UNOV				,	
	163.29	28.15	-	-	-
UNPD	234,448.32	1,025.46	-	-	-
UNRWA	-	-	-	-	-
UNU	-	-	-	-	-
UNV	0.65	-	-	-	-
UNWTO		-	-	-	-
UPU	157.08		-	-	-
WFP	1,093.01	1,859.93	-	-	-
WHO	3,409.27	1,179.78	-	-	-
WIPO	363.49	54.33	0.95	8.19	15.88
WMO	47.23	9.57	-	-	-
Total	248,762.76	14,976.21	184.78	1,973.96	
%	2.76%	0.17%	0.00%	0.02%	0.00%

Procurement of services (Thousand USD)	Samoa	San Marino	Sao Tome and Principe	Saudi Arabia	Senegal
ECLAC	-	-	-	-	-
ESCAP	-	-	-	-	-
ESCWA	-	-	-	-	-
FAO	646.49	-	44.84	137.97	896.19
IAEA	-	-	-	9.02	350.65
IFAD	-	-	-	-	235.08
ILO	-	-	3.15	-	2,913.41
IMO	-	-	4.23	-	-
IOM	-	-	-	-	-
ITC	-	-	-	99.00	-
ITU	-	-	-	-	12.10
OPCW	-	-	-	-	-
PAHO	-	-	-	-	-
UN-ICTY/MICT	-		-	-	26.00
UN WOMEN	14.82	-	-	-	5,090.89
UNAIDS	1.50		-	-	166.69
UNAKRT	-	-	-	-	-
UNDP	1,477.63	-	1,083.55	689.35	51,961.06
UNECA	-	-	-	-	48.18
UNESCO	341.98	-	-	35.20	1,349.54
UNFCCC	-	-	-	-	-
UNFPA	-	-	159.77	1.00	2,107.37
UNHCR	-	-	-	645.56	2,268.15
UNICEF	8.14	-	24.19	91.97	1,899.86
UNIDO	-	-	9.88	6.57	725.25
UNOG	-	-	-	-	84.84
UNON	-	-	-	263.33	-
UNOPS	2.08	-	-	-	291.73
UNOV	-	-	16.94	-	458.05
UNPD	-		-	-	146.35
UNRWA	-	-	-	-	-
UNU	-	-	-	-	-
UNV	-	-	-	-	21.93
UNWTO	-	-	-	-	-
UPU	11.18	-	-	-	61.28
WFP	-	-	-	19.97	1,730.86
WHO	239.93	-	64.89	368.22	1,878.10
WIPO	-	-	-	-	24.30
WMO	-	-	-	-	-
Total	2,743.76	0.00	1,411.44	2,367.17	74,747.84
%	0.03%	0.00%	0.02%	0.03%	0.83%

Procurement of services (Thousand USD)	Serbia	Seychelles	Sierra Leone	Singapore	Slovakia
ECLAC	-	-	-	-	-
ESCAP	-	-	-	4.58	-
ESCWA	-	-	-	-	-
FAO	150.39	77.88	281.92	108.02	-
IAEA	28.93	-	25.36	116.49	85.31
IFAD	-	-	2.60	-	-
ILO	177.58	-	19.83	700.62	2.50
IMO	-	-	-	122.32	-
IOM	-	-	-	-	-
ITC	-	25.99	-	-	-
ITU	-	-	1.97	8.88	-
OPCW	17.08	-	-	-	-
PAHO	-	-	-	-	-
UN-ICTY/MICT	104.81	-	-	-	-
UN WOMEN	202.62	-	629.22	20.81	55.73
UNAIDS	-	-	90.32	-	-
UNAKRT	-	-	-	1.23	-
UNDP	7,701.42	173.55	2,843.65	1,355.21	1,318.34
UNECA	-	-	-	-	-
UNESCO	16.70	12.55	-	49.43	-
UNFCCC	-	-	-	-	-
UNFPA	49.62	21.00	2,348.76	159.22	48.89
UNHCR	628.15	-	270.40	35.94	66.36
UNICEF	832.25	68.38	5,346.02	111.25	3.00
UNIDO	42.63	17.59	37.14	58.48	12.55
UNOG	-	-	-	-	-
UNON	-	-	-	-	-
UNOPS	13,310.60	58.72	3,881.73	4,187.60	10.68
UNOV	215.29	131.67	-	3.90	44.53
UNPD	349.18	-	110.40	1,228.65	2.78
UNRWA	-	-	-	· -	-
UNU	-	-	-	10.20	-
UNV	-	-	-	-	-
UNWTO	-	-	-	-	-
UPU	2.69	-	-	221.68	98.05
WFP		-	2,508.88	3,003.05	0.32
WHO	8,524.95	102.13	5,354.45	601.16	173.85
WIPO	47.29	5.08	-	144.83	-
WMO	25.63	-	-	-	-
Total %	32,427.80 0.36%	694.54 0.01%	23,752.64 0.26%	12,253.56 0.14%	1,922.87 0.02%

Procurement of					
services	Slovenia	Solomon Islands	Somalia	South Africa	South Sudan
(Thousand USD)	Oloveilla	Colonion Islands	Comana	Goulli Allica	Oodiii Oddaii
· · · · · · · · · · · · · · · · · · ·					
ECLAC	-	-	-	-	-
ESCAP	-	-	-	-	-
ESCWA	-	-	-	-	-
FAO	4.53	4.09	2,563.35	1,077.33	2,370.33
IAEA	52.78	-	-	1,696.15	-
IFAD	-	-	-	49.87	-
ILO	8.92	-	-	3,773.70	35.41
IMO	-	-	-	-	-
IOM	-	-	-	-	-
ITC	-	-	-	319.49	-
ITU	-	-	-	22.36	-
OPCW	-	-	-	-	-
PAHO	-	-	-	53.37	-
UN-ICTY/MICT	-	-	-	3.36	-
UN WOMEN	83.31	151.59	76.65	1,289.17	1,424.26
UNAIDS	4.43	1.50	19.23	3,567.47	163.28
UNAKRT	-	-	-	-	-
UNDP	232.20	1,259.06	5,626.20	11,769.32	2,994.92
UNECA	-	-	-	621.59	-
UNESCO	95.41	-	324.45	609.91	807.96
UNFCCC	-	-	-	-	0.72
UNFPA	-	-	123.77	2,753.44	466.11
UNHCR	587.02	-	1,702.21	736.06	2,236.80
UNICEF	412.64	24.03	6,189.58	7,431.39	23,640.62
UNIDO	122.23	-	154.65	1,133.25	986.93
UNOG	-	-	-	-	-
UNON	-	-	866.92	206.65	150.00
UNOPS	-	82.39	13,162.35	13,704.37	6,801.99
UNOV	32.74	-	24.64	435.93	-
UNPD	41.90	-	7,192.13	77,442.15	32,883.45
UNRWA	-	-	· -	· -	· -
UNU	-	-	-	49.23	-
UNV	-	-	-	-	-
UNWTO	-	-	-	-	-
UPU	15.43	-	-	10.85	-
WFP	-	2.64	13,725.65	15,660.33	45.079.74
WHO	218.58	471.79	2,903.64	6,705.56	4,024.72
WIPO	1.86	-	-	195.26	-,
WMO	-	-	2.86	54.06	
			2.00	200	
Total	1,913.97	1,997.09	54,658.28	151,371.61	124,067.25
%	0.02%	0.02%	0.61%	1.68%	1.38%
, .	J.UZ /0	U.JZ /0	0.0170	1.30 /0	1.00 /0

Procurement of					
services	Spain	Sri Lanka	Sudan	Suriname	Swaziland
(Thousand USD)					
ECLAC	5.04	-	-	-	-
ESCAP	-	5.78	-	-	-
ESCWA	-	-	-	-	-
FAO	285.10	3,799.57	515.22	-	450.29
IAEA	307.27	133.51	88.69	-	0.47
IFAD	125.08	26.21	-	-	12.50
ILO	461.11	1,947.24	131.90	188.64	-
IMO	1.33	-	-	-	-
IOM	-	-	-	-	-
ITC	47.49	48.50	-	-	-
ITU	110.68	-	7.88	-	-
OPCW	-	-	-	-	-
PAHO	373.83	-	-	240.53	-
UN-ICTY/MICT	-	-	-	-	-
UN WOMEN	614.17	156.69	291.40	-	12.14
UNAIDS	26.36	18.77	90.56	-	83.27
UNAKRT	18.13	-	-	-	-
UNDP	6,767.52	6,833.25	5,995.73	424.76	1,044.60
UNECA	18.36	-	-	-	-
UNESCO	552.22	207.14	140.41	12.80	-
UNFCCC	394.27	-	-	-	-
UNFPA	513.98	189.52	2,181.04	29.58	555.80
UNHCR	830.38	583.73	6,214.41	-	5.05
UNICEF	583.93	315.19	5,498.76	-	223.66
UNIDO	476.18	764.24	144.86	-	1.55
UNOG	-	-	-	-	-
UNON	229.61	98.71	104.49	<u>-</u>	-
UNOPS	539.01	3,673.31	2,057.00	22.61	0.61
UNOV	29.07	81.48	29.00	27.22	116.14
UNPD	12,008.74	-	10,908.55	-	-
UNRWA	1,709.77	-	-	-	-
UNU	86.82	-	-	-	-
UNV	62.89	-	-	-	-
UNWTO	1,220.99	-	-	-	-
UPU	17.67	-	3.85	-	-
WFP	1,693.83	495.78	21,064.37	-	395.85
WHO	3,500.31	1,817.49	3,302.76	-	195.93
WIPO	3,064.74	28.78	-	2.61	-
WMO	184.09	-	-	-	-
Total	36,859.95	21,224.87	58,770.88	948.75	3,097.86
%	0.41%	0.24%	0.65%	0.01%	0.03%

Procurement of					
services	Sweden	Switzerland	Syrian Arab Republic	Tajikistan	Thailand
(Thousand USD)					
ECLAC	-	-	-	-	-
ESCAP	-	-	-	5.10	4,407.07
ESCWA	4.12	-	-	-	-
FAO	24.52	1,266.54	761.37	305.20	1,047.46
IAEA	108.53	1,720.00	33.95	18.02	195.42
IFAD	5.06	4,426.98	-	-	41.00
ILO	27.47	23,304.24	30.25	70.19	2,687.58
IMO	38.74	255.52	-	-	-
IOM	-	-	-	-	-
ITC	14.43	3,092.40	-	99.25	-
ITU	-	10,276.77	-	-	1,125.81
OPCW	11.74	98.80	192.10	-	-
PAHO	18.12	1,002.99	-	-	-
UN-ICTY/MICT	3.00	-	-	-	-
UN WOMEN	310.34	217.67	36.89	270.64	1,104.14
UNAIDS	8.20	704.27	-	36.69	415.11
UNAKRT	-	-	-	-	-
UNDP	1,949.21	13,279.99	5,911.42	5,986.12	7,230.78
UNECA	-	497.87	-	-	-
UNESCO	27.04	1,720.59	748.90	0.76	1,807.07
UNFCCC	-	397.78	-	-	-
UNFPA	317.16	683.42	1,347.98	117.57	1,662.39
UNHCR	716.96	41,970.42	4,843.89	133.12	4,249.65
UNICEF	886.20	10,294.38	16,393.24	367.52	2,716.78
UNIDO	79.67	1,799.31	31.66	-	672.93
UNOG	125.82	33,468.98	98.60	-	-
UNON	-	2,947.40	-	-	24.32
UNOPS	96.34	8,329.45	2,933.25	3.99	975.89
UNOV	-	63.64	-	547.38	427.48
UNPD	8,711.09	7,554.62	4,675.34	-	18.60
UNRWA	1.37	48.90	6,274.84	-	-
UNU	9.75	-	-	-	-
UNV	6.73	8.60	-	-	-
UNWTO	-	-	-	-	-
UPU	-	15,308.66	-	-	-
WFP	634.18	18,519.33	24,109.61	709.54	1,256.73
WHO	1,033.76	71,903.53	4,453.79	964.67	3,179.04
WIPO	31.80	55,791.70	-	7.45	116.48
WMO	-	11,411.03	-	-	-
Total	15,201.36	342,365.81	72,877.08	9,643.20	35,361.72
%	0.17%	3.80%	0.81%	0.11%	0.39%

Procurement of services (Thousand USD)	The former Yugoslav Republic of Macedonia	Timor-Leste	Togo	Tonga	Trinidad and Tobago
ECLAC	-	-	-	-	558.98
ESCAP	-	-	-	-	-
ESCWA	-	-	-	-	-
FAO	-	40.66	267.93	2.83	133.11
IAEA	91.37	-	12.14	-	-
IFAD	-	-	-	-	-
ILO	263.25	2,624.04	235.37	-	1,145.47
IMO	-	-	-	-	-
IOM	-	-	-	-	-
ITC	-	-	-	-	859.84
ITU	28.41	-	-	-	10.64
OPCW	-	-	-	-	-
PAHO	-	-	-	-	469.66
UN-ICTY/MICT	-	-	-	-	-
UN WOMEN	284.08	361.29	35.74	1.51	124.82
UNAIDS	-	-	88.28	1.50	7.87
UNAKRT	-	-	-	-	-
UNDP	7,698.71	1,763.43	4,831.48	79.43	1,919.36
UNECA	-	· -	· -	-	
UNESCO	_	98.57	15.48	48.90	-
UNFCCC	-	-	-	-	-
UNFPA	53.25	292.29	501.60	-	14.20
UNHCR	273.89	-	350.54	-	129.46
UNICEF	400.51	1,111.01	1,154.84	-	-
UNIDO	2.97	· -	204.29	-	-
UNOG	_	-	-	-	-
UNON	-	-	5.73	-	-
UNOPS	12.48	13.63	20.01	-	4,284.14
UNOV	0.17	31.18	22.33	-	· -
UNPD	3.18	-	-	-	15.88
UNRWA	-	-	-	-	-
UNU	_	-	-	-	-
UNV	-	-	-	-	-
UNWTO	-	-	-	-	-
UPU	-	-	6.29	-	-
WFP	-	386.21	957.87	0.46	-
WHO	282.13	363.24	843.81	23.40	20.85
WIPO	4.07	-	2.96		25.43
WMO	-	-	-	-	-
Total	9,398.48	7,085.55	9,556.68	158.04	9,719.71

/0	0.10 /6	0.06 /6	0.1176	0.00 /6	U.11/0
Procurement of services (Thousand USD)	Tunisia	Turkey	Turkmenistan	Tuvalu	Uganda
ECLAC	-	-	-	-	-
ESCAP	-	-	-	-	-
ESCWA	-	-	-	-	-
FAO	854.16	819.88	-	-	1,530.28
IAEA	105.18	57.40	-	-	69.20
ILVD	7.01	22.40			200.40

Total %	20,123.86 0.22%	74,548.69 0.83%	1,688.52 0.02%	11.29 0.00%	85,635.44 0.95%
VVIVIO	-	-	-	-	-
WMO	174.97	5.36	1.21	-	24.99
WHO WIPO	1,595.13 174.97	3,183.88 5.36	576.44 7.27	2.25	5,421.28 24.99
WFP	743.17	9,238.87	- 	- 0.05	17,877.17
UPU	117.80	28.26	-	-	47.077.47
UNWTO	-	-	-	-	-
UNV	-	1.78	-	-	-
UNU	-		-	-	-
UNRWA	-	112.38	-	-	-
UNPD	1,106.54	817.62	-	-	17,911.16
UNOV	390.45	42.06	18.32	-	33.30
UNOPS	3,342.48	168.68	2.06	-	1,972.21
UNON	-			-	14.02
UNOG	-	62.89	-	-	-
UNIDO	1,258.67	491.92	3.08	-	213.01
UNICEF	621.36	4,348.05	34.19	-	8,711.11
UNHCR	742.04	32,545.10	17.86	-	21,593.17
UNFPA	361.45	5,453.94	78.59	-	1,753.06
UNFCCC	-	-	-	-	-
UNESCO	188.55	65.30	1.70	-	283.18
UNECA	400.55	-	- 4.70	-	- 000.40
UNDP	5,981.49	14,673.40	947.94	9.04	4,656.71
UNAKRT	-	-	-	-	4.050.74
UNAIDS	7.50	10.71	-	-	192.56
UN WOMEN	435.51	853.63	0.13	-	1,387.21
	405.54	-	- 0.40	•	4 207 04
UN-ICTY/MICT	-	-	-	-	-
OPCW PAHO	-	-	-	- ·	-
ITU	110.53	-	-	-	-
			-	-	
IOM ITC	- 38.51	- 124.65	-	-	- 190.18
IMO	-	-	-	-	-
ILO	1,941.38	1,419.85	0.95	-	1,511.55
IFAD	7.01	23.10	-	-	290.10
IAEA	105.18	57.40	-	-	69.20
FAO	854.16	819.88	-	-	1,530.28
ESCWA	-		-	-	
ESCAP	-	-	-	-	-
ECLAC	-	-	-	-	-
ECL AC					

Procurement of services (Thousand USD)	Ukraine	United Arab Emirates	United Kingdom of Great Britain and Northern Ireland	United Republic of Tanzania	United States of America
ECLAC	-	-	35.00	-	418.12
ESCAP	-	-	27.24	-	937.18
ESCWA	-	-	-	-	582.66
FAO	32.72	9,855.61	4,902.64	392.26	3,648.52
IAEA	146.22	58.57	6,589.56	203.82	4,310.51
IFAD	-	132.17	3,658.75	162.63	3,378.90
ILO	141.69	147.46	2,900.20	3,370.72	3,917.17
IMO	-	-	11,310.36	-	201.28
IOM	-	-	· -	-	-
ITC	-	89.54	251.05	113.41	456.24
ITU	5.64	37.76	732.14	6.64	1,109.62
OPCW	-	-	193.05	-	76.27
PAHO	-	1,373.58	187.48	-	25,622.36
UN-ICTY/MICT	-	, i	107.52	1.991.51	244.47
UN WOMEN	518.17	195.04	3.623.97	692.55	23.008.28
UNAIDS	156.94	1.50	1,292.16	263.14	2,846.62
UNAKRT	-	-	65.31		2.18
UNDP	11.209.66	26.021.34	31.353.84	1.817.77	98.876.15
UNECA		10.32	134.77	-	909.48
UNESCO	4.22	173.27	1.579.14	965.10	1.696.44
UNFCCC	-	-	350.07	-	322.87
UNFPA	252.37	188.58	5,768.29	533.50	15,936.52
UNHCR	1,493.70	1,707.54	15,532.23	4.847.02	33,215.50
UNICEF	7.026.72	1.371.76	24.571.67	3.915.57	51.583.22
UNIDO	1,132.31	77.78	632.10	1,908.54	3,457.39
UNOG	1,102.01	99.25	33,017.31	1,000.04	2,879.70
UNON	_	-	230.88	8.27	1.222.24
UNOPS	1.783.10	14.651.70	71,489.49	3.009.42	24,544.23
UNOV	1,700.10	302.76	83.65	64.58	490.65
UNPD	66,695.72	75,666.55	105,429.77	4.14	456,687.13
UNRWA	-	22.97	1,582.94	-	167.69
UNU		-	99.98	-	181.83
UNV		59.31	194.81	_	769.55
UNWTO	<u> </u>	-	18.57	-	114.83
UPU	-	-	180.26	20.83	409.95
WFP	6,961.88	11,343.23	53,386.00	8,415.97	66.786.28
WHO	2,755.88	201.50	27,734.39	3,230.07	39,699.97
WIPO	13.64	44.81	10.650.82	51.44	14,151.15
WMO	-	-	305.94	-	499.27
Total %	100,330.57 1.11%	143,833.88 1.60%	420,203.36 4.67%	35,988.91 0.40%	885,362.42 9.83%

Procurement of services (Thousand USD)	Uruguay	Uzbekistan	Vanuatu	Venezuela (Bolivarian Republic of)	Viet Nam
ECLAC	89.01	-	-	-	-
ESCAP	-	-	-	-	-
ESCWA	-	-	-	-	-
FAO	417.36	151.43	14.34	90.18	478.92
IAEA	72.51	56.71	-	16.25	245.10
IFAD	-	-	-	-	45.57
ILO	814.22	305.45	-	-	2,773.67
IMO	-	-	-	-	-
IOM	-	-	-	-	-
ITC	-	-	21.60	-	37.63
ITU	1.38	4.92	-	-	15.67
OPCW	-	-	-	-	-
PAHO	466.77	-	-	128.52	-
UN-ICTY/MICT UN WOMEN	- 159.86	- 0.11	- 124.95	- 4.50	903.74
	159.80			4.50 289.52	903.74
UNAIDS	-	70.47	1.53		-
UNAKRT UNDP	553.52		243.15	473.73	
UNECA		2,218.05		4/3./3	4,034.45
UNESCO	- 294.71	90.75	-	14.37	405.12
UNFCCC	294.71	90.75	- -	14.57	405.12
UNFPA	197.82	174.60	1.78	123.27	657.73
UNHCR	197.02	174.00	1.70	311.62	81.51
UNICEF	1.148.83	516.54	1.004.08	134.98	241.78
UNIDO	1,146.63	510.54	1,004.00	296.25	1,489.39
UNOG	134.10	<u> </u>	-	290.25	1,409.39
UNON	-	-	-	-	-
UNOPS	8.283.99	0.40	-	40.60	60.42
UNOV	0,203.99	200.96	-	40.00	534.35
UNPD	52.74	28.06		· · · · · · · · · · · · · · · · · · ·	7.10
UNRWA	-	20.00	-	-	7.10
UNU	-			<u> </u>	<u> </u>
UNV	0.40		-	-	-
UNWTO	-			-	-
UPU	1.286.33	-	-	-	71.71
WFP	1,200.00		-	-	9.20
WHO	53.51	623.40	101.87	126.00	965.25
WIPO	57.98	5.44	101.07	2.43	19.84
WMO	-	-	-	-	0.06
Total	14,085.08	4.447.29	1,513.30	2,052.23	13.078.22
%	0.16%	0.05%	0.02%	0.02%	0.15%

Procurement of					
services	Yemen	Zambia	Zimbabwe	Subtotal	Africa
(Thousand USD)					
ECLAC	-	-	-	4,812.88	-
ESCAP	-	-	-	6,825.33	-
ESCWA	-	-	-	3,664.07	-
FAO	633.61	748.97	3,743.45	136,654.95	-
AEA	15.07	96.16	110.71	97,840.00	-
FAD	-	-	-	44,441.44	-
LO	178.10	43.22	1,174.83	157,933.63	-
IMO	-	-	-	12,548.68	-
OM	-	-	-	-	-
TC	-	36.26	16.03	8,019.43	-
ITU	-	23.36	-	42,195.01	-
OPCW	-	-	-	43,007.22	-
PAHO	-	-	-	112,011.97	-
JN-ICTY/MICT	-	-	-	11,461.15	-
JN WOMEN	162.10	92.25	1,254.59	106,228.62	-
JNAIDS	4.31	160.23	365.05	32,809.08	-
JNAKRT	-	-	-	1,329.03	-
JNDP	10.328.51	9.390.70	6,547.82	1,087,981.16	49.7
JNECA	-	· · · · · -		10,178.58	-
UNESCO	18.50	426.44	985.19	105,624.61	-
JNFCCC	-	-	-	6.861.57	-
JNFPA	1.329.39	1.463.40	1,229,12	125,715.64	-
JNHCR	10.848.35	1,471,79	777.79	616,320.65	79.5
JNICEF	7,452.41	9.507.16	33,679.14	851,692.82	-
JNIDO	-,,,,,,,,,,,,,,,,,,,,,,,,,,,,,,,,,,,,,,	72.35	22.29	104,471,25	-
JNOG	295.48	- 2.00	-	78.654.72	_
JNON	-	_	-	21,419.49	_
JNOPS	404.55	47.09	502.04	536,612.89	-
JNOV	0.47	-	37.42	46,277.03	_
JNPD	179.20	_	17.90	1,921,126.49	38.2
JNRWA	-	_	-	79,666.99	-
JNU	_	_	_	6,644.98	_
JNV	_	_	-	6,978.87	_
JNWTO		-	-	2.860.27	_
JPU	-		-	20.596.19	-
WFP	39.584.31	6.931.26	7.419.16	826,930.61	-
WHO	4.077.50	1.189.36	3.045.11	566.839.68	-
WIPO	4,077.50	2.39	3,045.11	111.333.85	-
WIPO WMO				13,383.42	-
/V IVIO	-	-	-	13,303.42	-
Total	75,511.93	31,702.39	61,270.21	7,969,954.26	167.4
%	0.84%	0.35%	0.68%	88.52%	0.00

Procurement of services (Thousand USD)	Arab states *	Asia **	Europe **	Latin America and the Caribbean **	Northern America**
ECLAC		_	_	_	_
ESCAP	-	-	-	- -	-
ESCWA	-	-	-		-
FAO	904.21		173.87	4.25	
IAEA	19.20	-	-	-	-
IFAD	0.80	_	-	_	-
ILO	258.06	_	234.36	_	_
IMO	-	_	-	_	-
IOM	-	_	-	_	-
ITC	-	-	-	-	-
ITU	-		-	-	-
OPCW	-	_	_	_	-
PAHO	-	-	-	150.09	-
UN-ICTY/MICT	-	-	-	-	-
UN WOMEN	1.258.99	4.00	164.62	-	-
UNAIDS	-	-	-	-	-
UNAKRT	-	-	-	-	-
UNDP	29,123.13	64.50	3.445.79	477.59	-
UNECA	-	-	-	-	-
UNESCO	329.91	-	3.01	44.41	-
UNFCCC	-	-	-	-	-
UNFPA	312.50	46.67	159.81	93.59	-
UNHCR	3.96	-	688.68	40.20	-
UNICEF	2,927.40	-	-	7.00	-
UNIDO	192.87	-	-	-	-
UNOG	136.12	-	87.40	-	-
UNON	-	-	-	766.07	-
UNOPS	2,506.12	-	514.07	88.92	38,447.21
UNOV	12.87	-	-	-	-
UNPD	142.89	-	2,589.55	7,802.24	-
UNRWA	65,657.35	-	-	-	-
UNU	-	-	-	-	-
UNV		-	-	-	-
UNWTO	-	-	-	-	-
UPU	-	-	1.48	14.20	5.75
WFP	1,241.99	528,095.44	-	-	
WHO	2,027.58	-	-	171.91	-
WIPO	-	-	-	-	-
WMO	* Procurement from the State of P	alestine	-	0.56	-
Total	107,055.94	528,210.61	8,062.64	9,661.02	38,452.96
%	1.19%	5.87%	0.09%	0.11%	0.43%

Procurement of				I
services	Oceania **	Unspecified	Grand total	
(Thousand USD)				
ECLAC	-	-	4,812.88	
ESCAP	-	-	6,825.33	
ESCWA	-	-	3,664.07	
FAO	38.80	21,208.69	158,984.77	
IAEA	-	-	97,859.20	
IFAD	-	-	44,442.25	
ILO	-	-	158,426.05	
IMO	-	-	12,548.68	
IOM	-	319,951.70	319,951.70	
ITC	-	-	8,019.43	
ITU	15.61	-	42,210.62	
OPCW	-	-	43,007.22	
PAHO	-	-	112,162.06	
UN-ICTY/MICT	-	-	11,461.15	
UN WOMEN	-	-	107,656.22	
UNAIDS	1.50	-	32,810.58	
UNAKRT	-	-	1,329.03	
UNDP	46.35	-	1,121,188.27	
UNECA	-	-	10,178.58	
UNESCO	1.80	-	106,003.74	
UNFCCC	-	-	6,861.57	
UNFPA	6.54	-	126,334.74	
UNHCR	-	-	617,132.99	
UNICEF	86.17	-	854,713.39	
UNIDO	104.59	-	104,768.71	
UNOG	-	-	78,878.24	
UNON	-	-	22,185.55	
UNOPS	150.47	-	578,319.69	
UNOV	-	-	46,289.90	
UNPD	-	-	1,931,699.38	
UNRWA	-	-	145,324.34	
UNU	-	-	6,644.98	
UNV	-	-	6,978.87	
UNWTO	-	-	2,860.27	
UPU	-	-	20,617.62	
WFP	1.83	332.47	1,356,602.34	
WHO	68.21	-	569,107.38	
WIPO	27.50	-	111,361.36	
WMO	-	-	13,383.99	
-	** Procurement from remaining co	ountries in these regions	,	
Total	549.37	341.492.86	9,003,607.12	
%	0.01%	3.79%	100.00%	
,,	0.0170	3.7070	100.0070	



PROCUREMENT PROFILES OF 39 UN ORGANIZATIONS

ECLAC

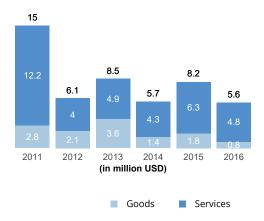
For visual purposes data labels smaller than 3% have been omitted from all pie charts and small data labels have been omitted from the chart in section 1

This organization had vendors from 25 different countries in the year 2016

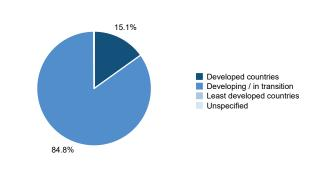
Procurement value: 5.63 million USD Growth over previous year: -31.2% % of total UN procurement: 0.03%

This organization was the 36th largest in terms of procurement in the year 2016

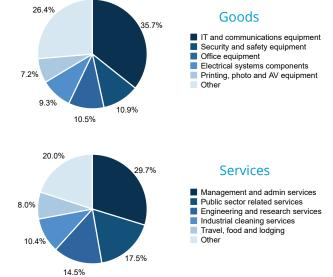
1 Goods and services distribution

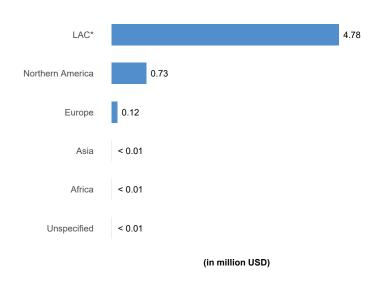


Procurement share



3 Categories distribution





ESCAP

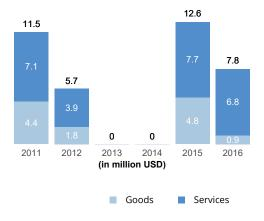
For visual purposes data labels smaller than 3% have been omitted from all pie charts and small data labels have been omitted from the chart in section 1

This organization had vendors from 25 different countries in the year 2016

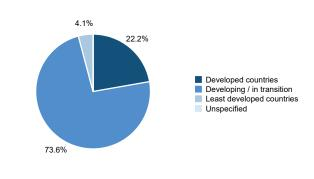
Procurement value: 7.77 million USD Growth over previous year: -38.18% % of total UN procurement: 0.04%

This organization was the 33rd largest in terms of procurement in the year 2016

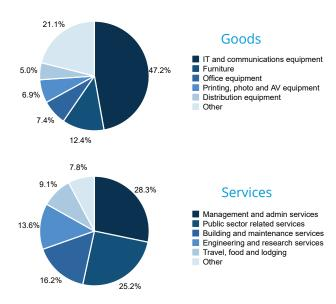
1 Goods and services distribution

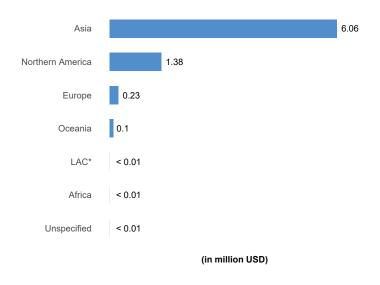


2 Procurement share



3 Categories distribution





ESCWA

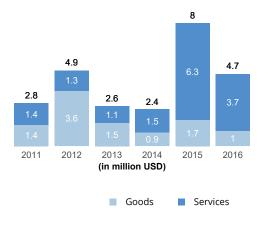
For visual purposes data labels smaller than 3% have been omitted from all pie charts and small data labels have been omitted from the chart in section 1

This organization had vendors from 17 different countries in the year 2016

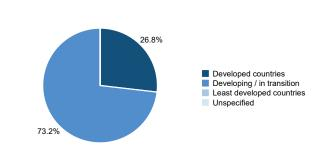
Procurement value: 4.68 million USD Growth over previous year: -41.22% % of total UN procurement: 0.03%

This organization was the 37th largest in terms of procurement in the year 2016

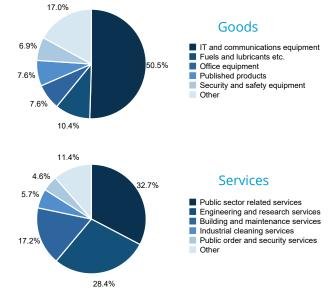
1 Goods and services distribution

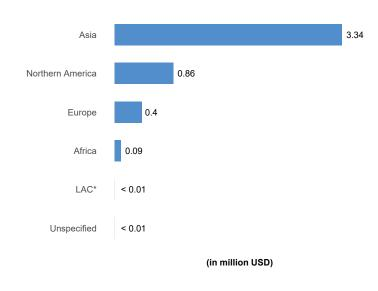


2 Procurement share



3 Categories distribution







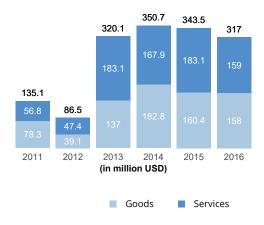
For visual purposes data labels smaller than 3% have been omitted from all pie charts and small data labels have been omitted from the chart in section 1

This organization had vendors from 183 different countries in the year 2016

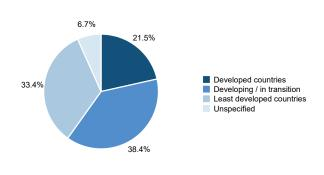
Procurement value: 317 million USD Growth over previous year: -7.71% % of total UN procurement: 1.79%

This organization was the 10th largest in terms of procurement in the year 2016

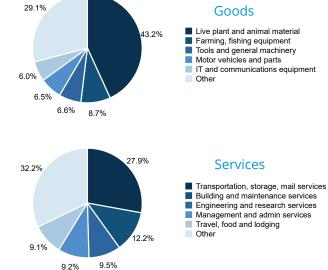
1 Goods and services distribution

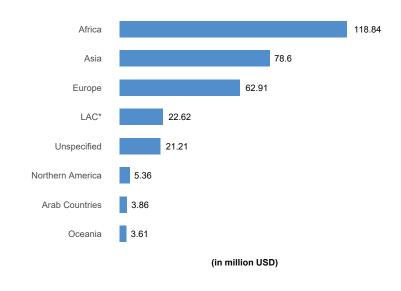


2 Procurement share



3 Categories distribution





IAEA

For visual purposes data labels smaller than 3% have been omitted from all pie charts and small data labels have been omitted from the chart in section 1

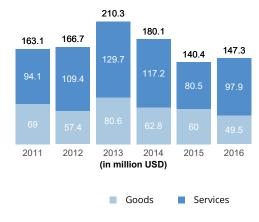
This organization had vendors from 149 different countries in the year 2016

Procurement value: 147.31 million USD Growth over previous year: 4.89% % of total UN procurement: 0.83%

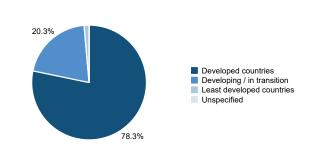
This organization was the 14th largest in terms of procurement

in the year 2016

1 Goods and services distribution

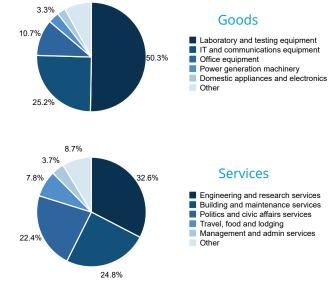


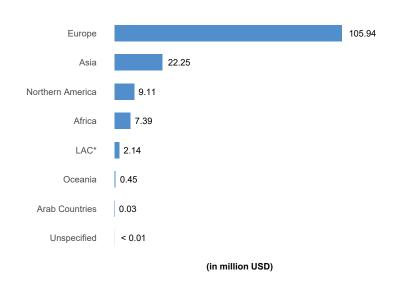
2 Procurement share



3 Categories distribution

8.0%







IFAD

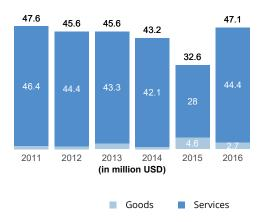
For visual purposes data labels smaller than 3% have been omitted from all pie charts and small data labels have been omitted from the chart in section 1

This organization had vendors from 78 different countries in the year 2016

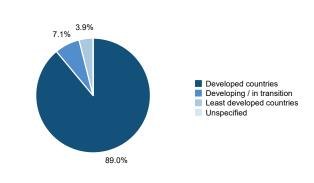
Procurement value: 47.14 million USD Growth over previous year: 44.54% % of total UN procurement: 0.27%

This organization was the 22nd largest in terms of procurement in the year 2016

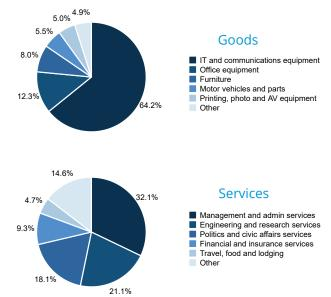
1 Goods and services distribution

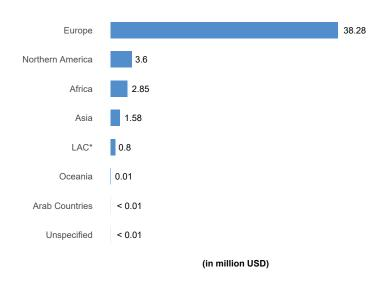


2 Procurement share



3 Categories distribution





ILO

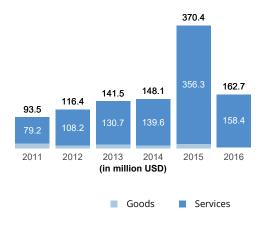
For visual purposes data labels smaller than 3% have been omitted from all pie charts and small data labels have been omitted from the chart in section 1

This organization had vendors from 144 different countries in the year 2016

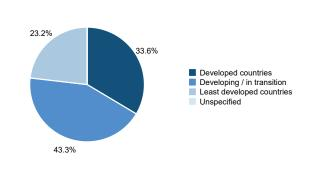
Procurement value: 162.68 million USD Growth over previous year: -56.08% % of total UN procurement: 0.92%

This organization was the 13rd largest in terms of procurement in the year 2016

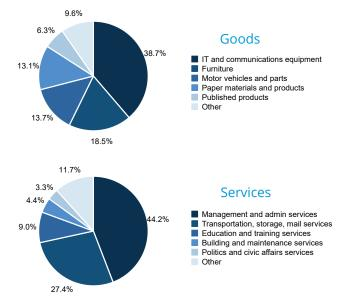
1 Goods and services distribution

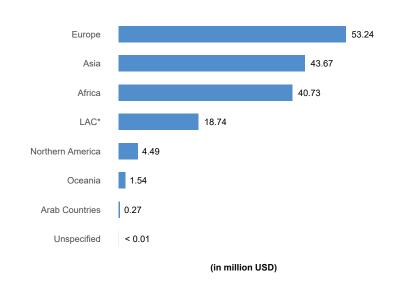


2 Procurement share



3 Categories distribution





IMO

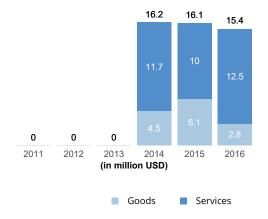
For visual purposes data labels smaller than 3% have been omitted from all pie charts and small data labels have been omitted from the chart in section 1

This organization had vendors from 31 different countries in the year 2016

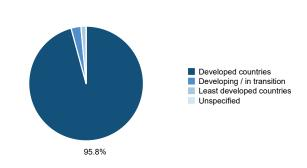
Procurement value: 15.39 million USD Growth over previous year: -4.46% % of total UN procurement: 0.09%

This organization was the 28th largest in terms of procurement in the year 2016

1 Goods and services distribution



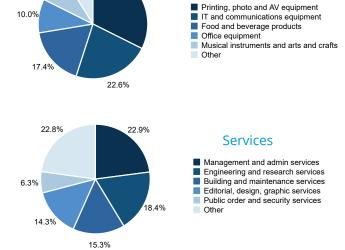
2 Procurement share



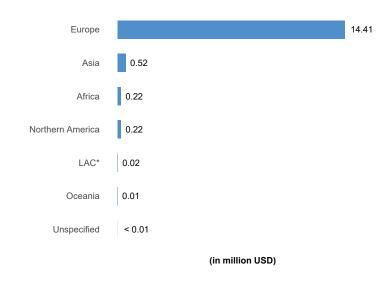
3 Categories distribution

8.8%

8.8%



Goods



IOM

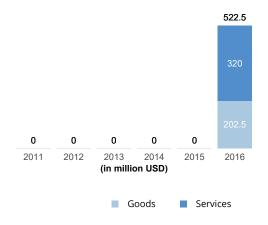
For visual purposes data labels smaller than 3% have been omitted from all pie charts and small data labels have been omitted from the chart in section 1

The organization could not report vendor countries in the year 2016

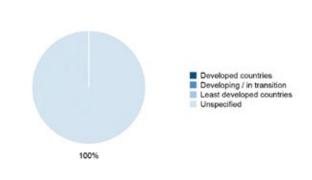
Procurement value: 522.49 million USD Growth over previous year: – % of total UN procurement: 2.95%

This organization was the 9th largest in terms of procurement in the year 2016

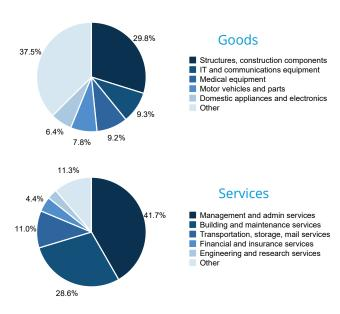


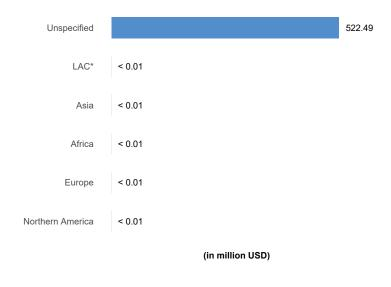


2 Procurement share



3 Categories distribution





ITC

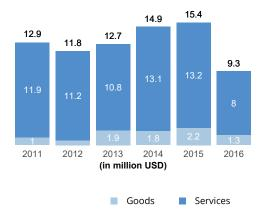
For visual purposes data labels smaller than 3% have been omitted from all pie charts and small data labels have been omitted from the chart in section 1

This organization had vendors from 64 different countries in the year 2016

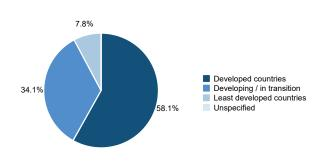
Procurement value: 9.29 million USD Growth over previous year: -39.69% % of total UN procurement: 0.05%

This organization was the 31st largest in terms of procurement in the year 2016

1 Goods and services distribution



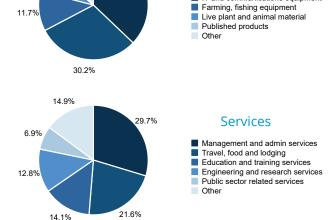
2 Procurement share



3 Categories distribution

10.9%

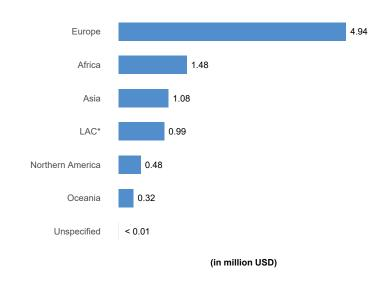
7.3%



37.1%

Goods

Laboratory and testing equipmentIT and communications equipment



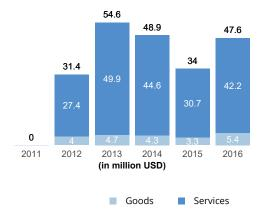
ITU

For visual purposes data labels smaller than 3% have been omitted from all pie charts and small data labels have been omitted from the chart in section 1

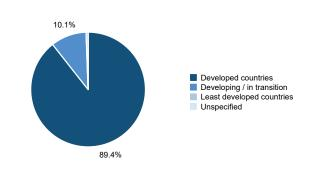
This organization had vendors from 82 different countries in the year 2016

Procurement value: 47.64 million USD Growth over previous year: 40.03% % of total UN procurement: 0.27% This organization was the 21st largest in terms of procurement in the year 2016

1 Goods and services distribution

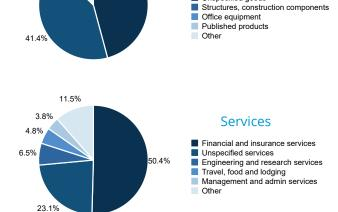


2 Procurement share



3 Categories distribution

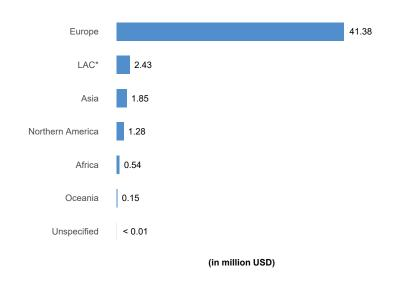
5.6%



45.8%

Goods

IT and communications equipmentUnspecified goods



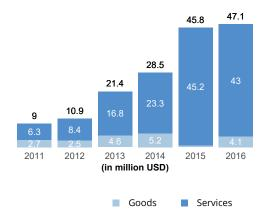
OPCW

For visual purposes data labels smaller than 3% have been omitted from all pie charts and small data labels have been omitted from the chart in section 1

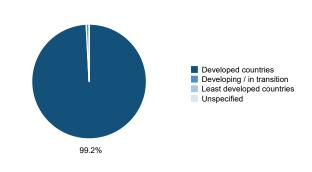
This organization had vendors from 23 different countries in the year 2016

Procurement value: 47.06 million USD Growth over previous year: 2.69% % of total UN procurement: 0.27% This organization was the 23rd largest in terms of procurement in the year 2016

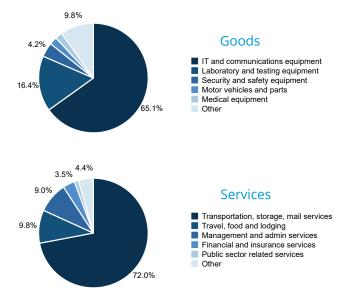
1 Goods and services distribution

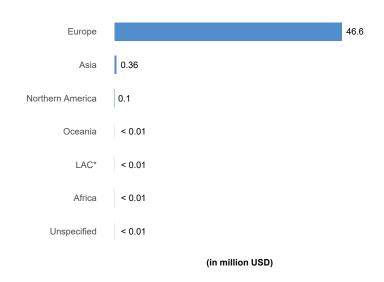


2 Procurement share



3 Categories distribution





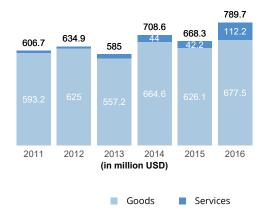
PAHO

For visual purposes data labels smaller than 3% have been omitted from all pie charts and small data labels have been omitted from the chart in section 1

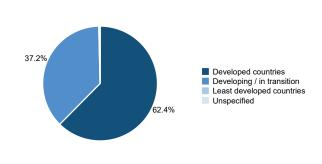
This organization had vendors from 62 different countries in the year 2016

Procurement value: 789.67 million USD Growth over previous year: 18.17% % of total UN procurement: 4.46% This organization was the 7th largest in terms of procurement in the year 2016

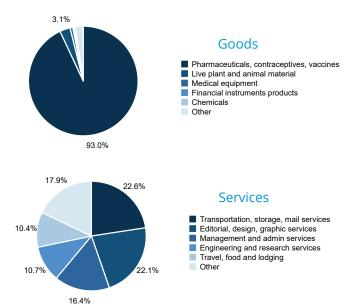
1 Goods and services distribution

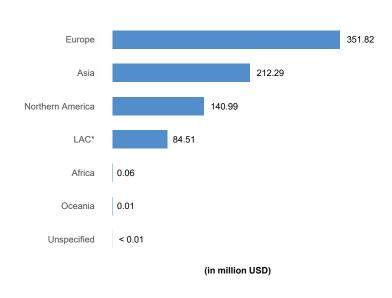


2 Procurement share



3 Categories distribution





UN-ICTY/MICT

For visual purposes data labels smaller than 3% have been omitted from all pie charts and small data labels have been omitted from the chart in section 1

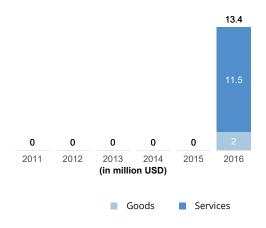
This organization had vendors from 22 different countries in the year 2016

Procurement value: 13.44 million USD Growth over previous year: – % of total UN procurement: 0.08%

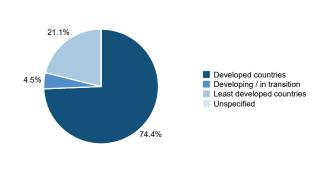
This organization was the 29th largest in terms of procurement

in the year 2016

Goods and services distribution

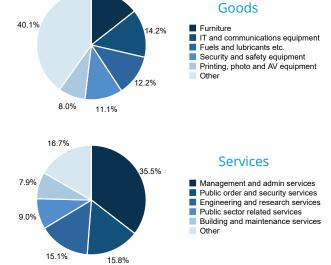


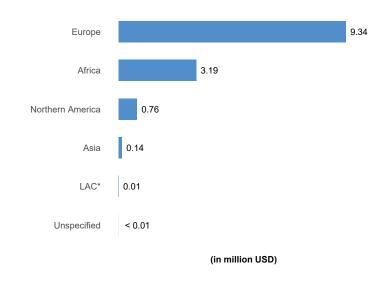
2 Procurement share



3 Categories distribution

14.4%





UN WOMEN

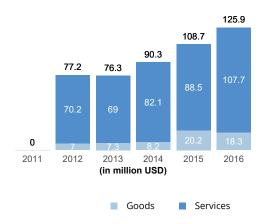
For visual purposes data labels smaller than 3% have been omitted from all pie charts and small data labels have been omitted from the chart in section 1

This organization had vendors from 156 different countries in the year 2016

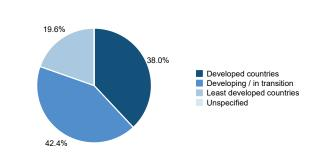
Procurement value: 125.94 million USD Growth over previous year: 15.91% % of total UN procurement: 0.71% This organization was the 15th largest in terms of procurement

in the year 2016

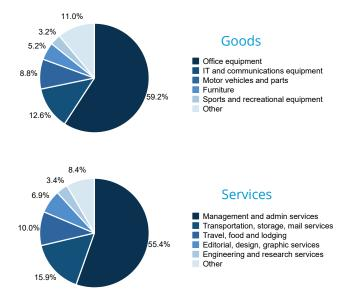
Goods and services distribution

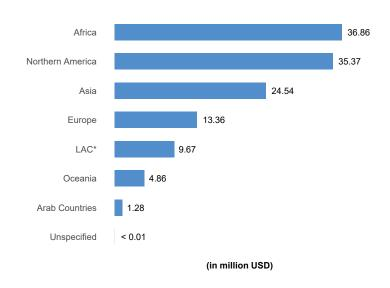


2 Procurement share



3 Categories distribution







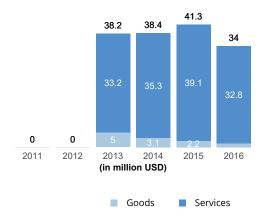
UNAIDS

For visual purposes data labels smaller than 3% have been omitted from all pie charts and small data labels have been omitted from the chart in section 1

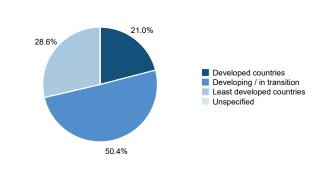
This organization had vendors from 133 different countries in the year 2016

Procurement value: 34.02 million USD Growth over previous year: -17.59% % of total UN procurement: 0.19% This organization was the 24th largest in terms of procurement in the year 2016

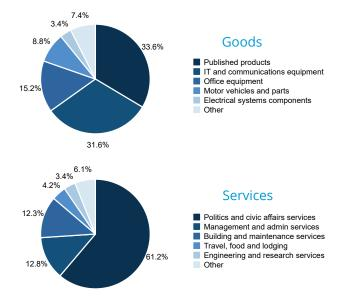
1 Goods and services distribution

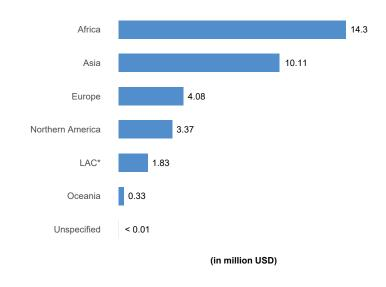


2 Procurement share



3 Categories distribution





UNAKRT

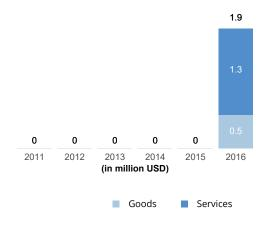
For visual purposes data labels smaller than 3% have been omitted from all pie charts and small data labels have been omitted from the chart in section 1

This organization had vendors from 16 different countries in the year 2016

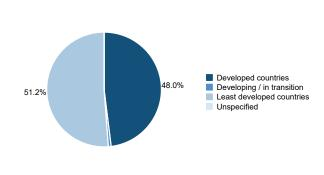
Procurement value: 1.85 million USD Growth over previous year: – % of total UN procurement: 0.01%

This organization was the 39th largest in terms of procurement in the year 2016

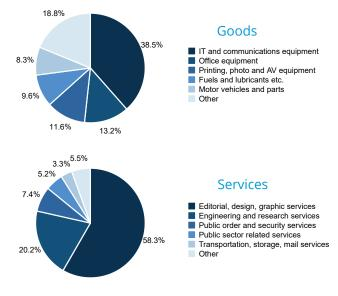


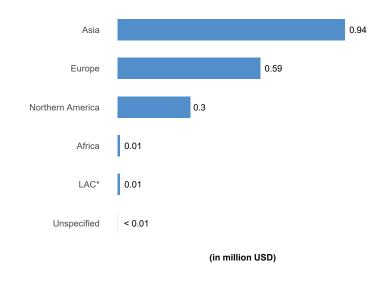


2 Procurement share



3 Categories distribution





UNDP

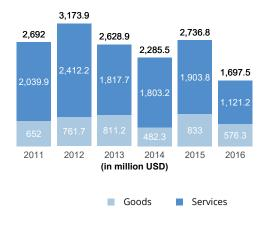
For visual purposes data labels smaller than 3% have been omitted from all pie charts and small data labels have been omitted from the chart in section 1

This organization had vendors from 209 different countries in the year 2016

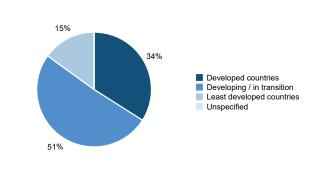
Procurement value: 1,697.47 million USD Growth over previous year: -37.98% % of total UN procurement: 9.58%

This organization was the 4th largest in terms of procurement in the year 2016

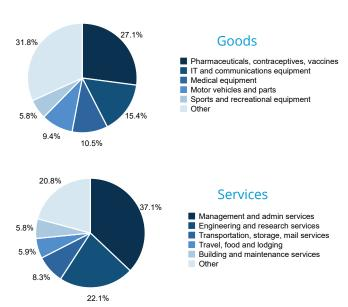
1) Goods and services distribution

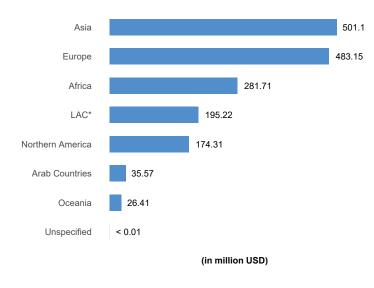


2 Procurement share



3 Categories distribution





UNECA

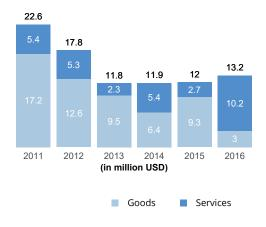
For visual purposes data labels smaller than 3% have been omitted from all pie charts and small data labels have been omitted from the chart in section 1

This organization had vendors from 27 different countries in the year 2016

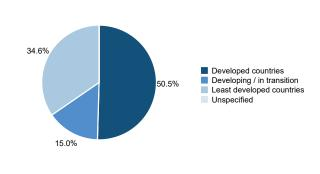
Procurement value: 13.2 million USD Growth over previous year: 10.15% % of total UN procurement: 0.07% This organization was the 30th largest in terms of procurement

in the year 2016

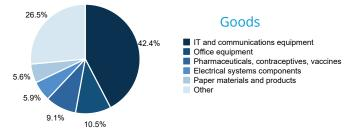
1 Goods and services distribution

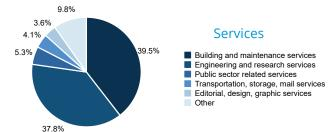


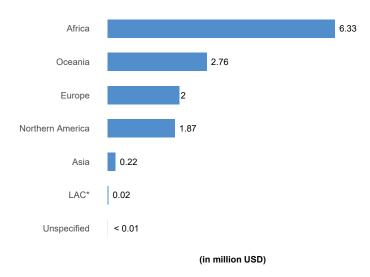
2 Procurement share



3 Categories distribution







UNESCO

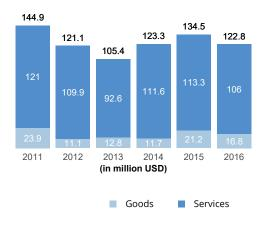
For visual purposes data labels smaller than 3% have been omitted from all pie charts and small data labels have been omitted from the chart in section 1

This organization had vendors from 164 different countries in the year 2016

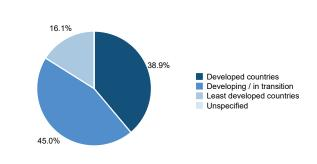
Procurement value: 122.84 million USD Growth over previous year: -8.68% % of total UN procurement: 0.69%

This organization was the 17th largest in terms of procurement in the year 2016

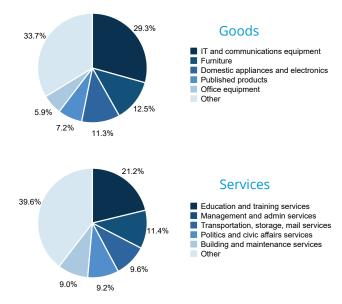
1 Goods and services distribution

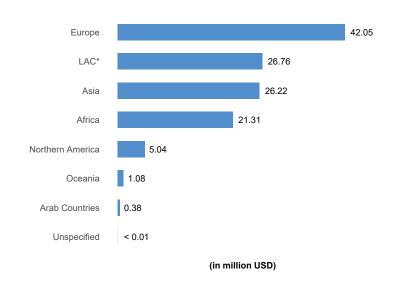


Procurement share



3 Categories distribution





UNFCCC

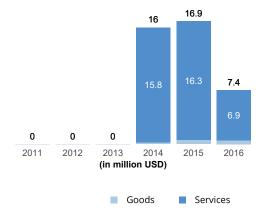
For visual purposes data labels smaller than 3% have been omitted from all pie charts and small data labels have been omitted from the chart in section 1

This organization had vendors from 18 different countries in the year 2016

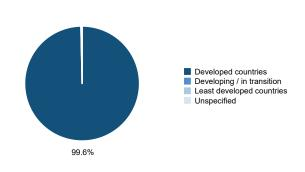
Procurement value: 7.37 million USD Growth over previous year: -56.28% % of total UN procurement: 0.04%

This organization was the 34th largest in terms of procurement in the year 2016

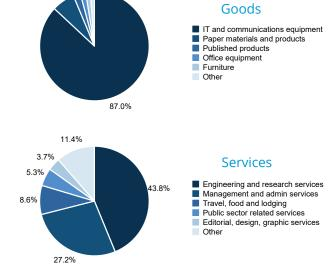
1 Goods and services distribution

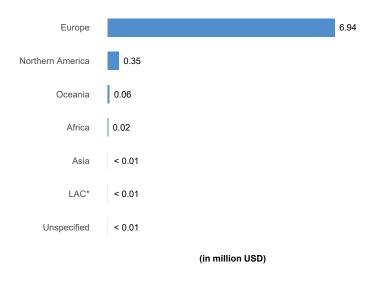


2 Procurement share



3 Categories distribution







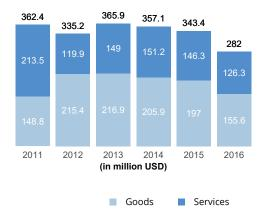
UNFPA

For visual purposes data labels smaller than 3% have been omitted from all pie charts and small data labels have been omitted from the chart in section 1

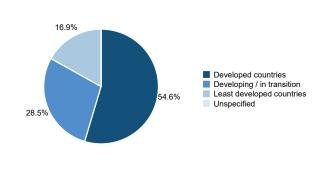
This organization had vendors from 188 different countries in the year 2016

Procurement value: 281.96 million USD Growth over previous year: -17.88% % of total UN procurement: 1.59% This organization was the 12nd largest in terms of procurement in the year 2016

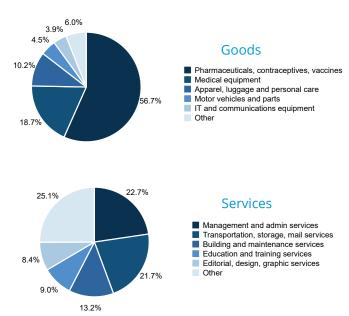
1 Goods and services distribution

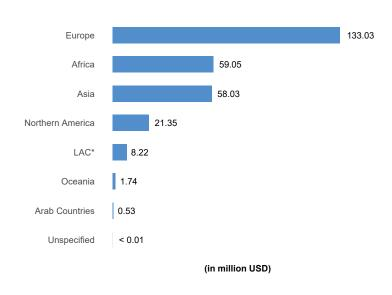


2 Procurement share



3 Categories distribution







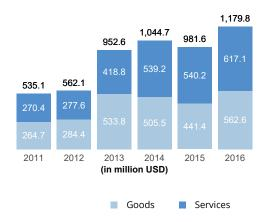
UNHCR

For visual purposes data labels smaller than 3% have been omitted from all pie charts and small data labels have been omitted from the chart in section 1

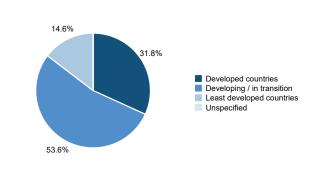
This organization had vendors from 148 different countries in the year 2016

Procurement value: 1,179.76 million USD Growth over previous year: 20.19% % of total UN procurement: 6.66% This organization was the 5th largest in terms of procurement in the year 2016

1 Goods and services distribution

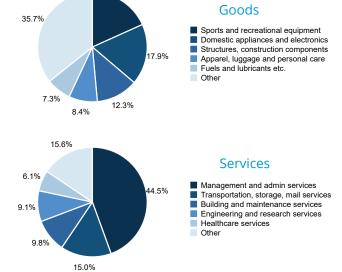


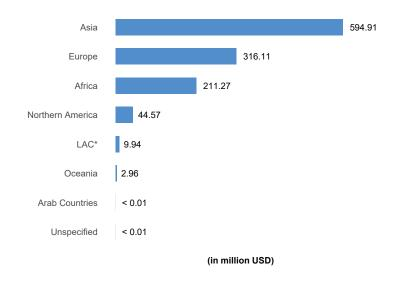
2 Procurement share



3 Categories distribution

18.3%







UNICEF

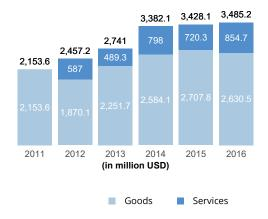
For visual purposes data labels smaller than 3% have been omitted from all pie charts and small data labels have been omitted from the chart in section 1

This organization had vendors from 175 different countries in the year 2016

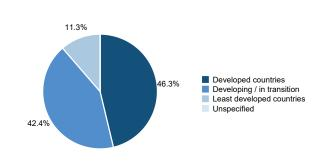
Procurement value: 3,485.19 million USD Growth over previous year: 1.66% % of total UN procurement: 19.68%

This organization was the 1st largest in terms of procurement in the year 2016

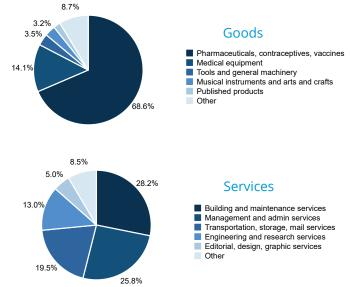
1 Goods and services distribution

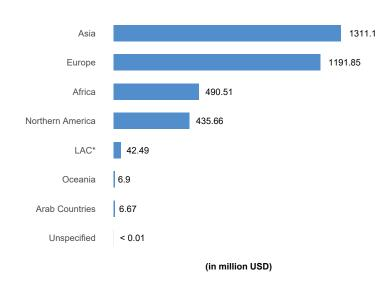


2 Procurement share



3 Categories distribution





UNIDO

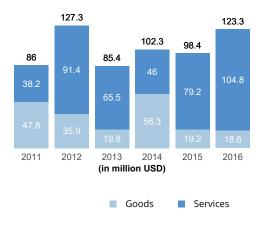
For visual purposes data labels smaller than 3% have been omitted from all pie charts and small data labels have been omitted from the chart in section 1

This organization had vendors from 151 different countries in the year 2016

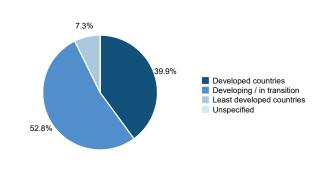
Procurement value: 123.34 million USD Growth over previous year: 25.39% % of total UN procurement: 0.7%

This organization was the 16th largest in terms of procurement in the year 2016

1 Goods and services distribution

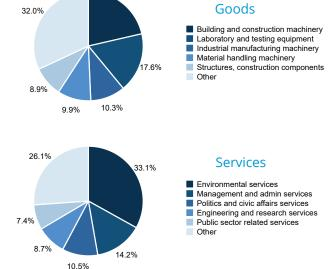


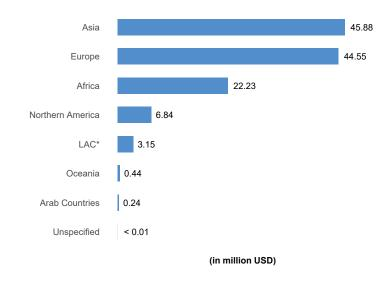
Procurement share



3 Categories distribution

21.4%





UNOG

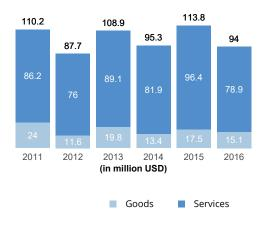
For visual purposes data labels smaller than 3% have been omitted from all pie charts and small data labels have been omitted from the chart in section 1

This organization had vendors from 51 different countries in the year 2016

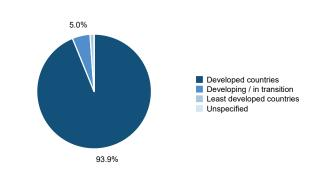
Procurement value: 94.03 million USD Growth over previous year: -17.4% % of total UN procurement: 0.53%

This organization was the 19th largest in terms of procurement in the year 2016

1 Goods and services distribution

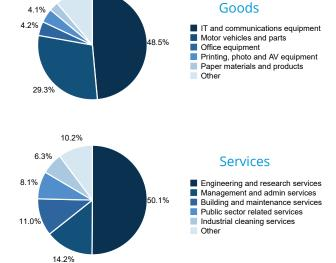


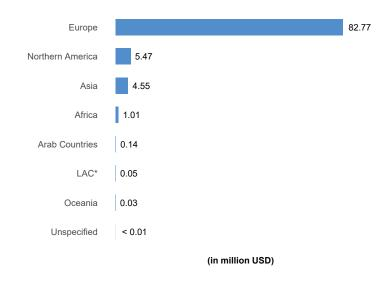
Procurement share



3 Categories distribution

11 1%







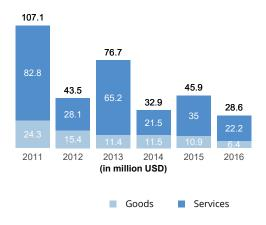
UNON

For visual purposes data labels smaller than 3% have been omitted from all pie charts and small data labels have been omitted from the chart in section 1

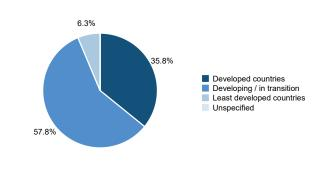
This organization had vendors from 55 different countries in the year 2016

Procurement value: 28.61 million USD Growth over previous year: -37.69% % of total UN procurement: 0.16% This organization was the 25th largest in terms of procurement in the year 2016

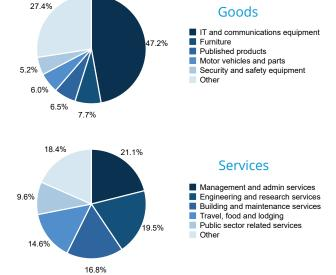
1 Goods and services distribution

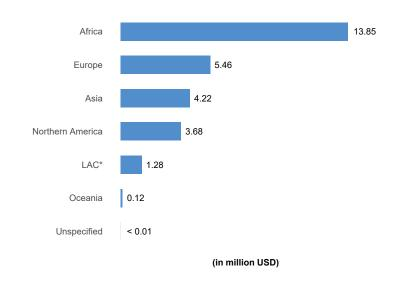


2 Procurement share



3 Categories distribution







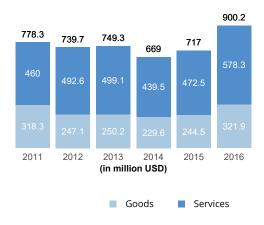
UNOPS

For visual purposes data labels smaller than 3% have been omitted from all pie charts and small data labels have been omitted from the chart in section 1

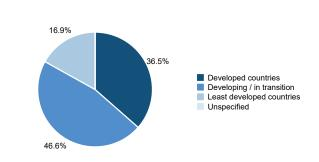
This organization had vendors from 175 different countries in the year 2016

Procurement value: 900.18 million USD Growth over previous year: 25.55% % of total UN procurement: 5.08% This organization was the 6th largest in terms of procurement in the year 2016

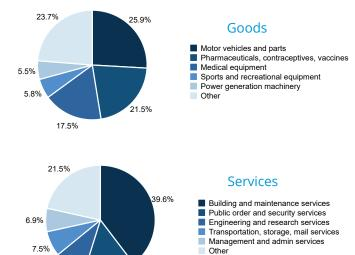
1 Goods and services distribution



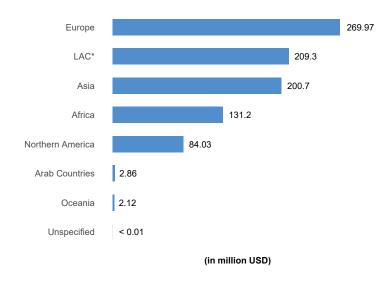
2 Procurement share



3 Categories distribution



4 Procurement by regions



9.3%

15.2%

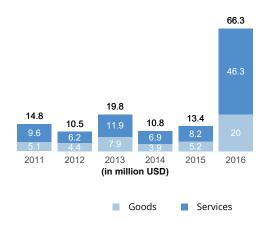
UNOV

For visual purposes data labels smaller than 3% have been omitted from all pie charts and small data labels have been omitted from the chart in section 1

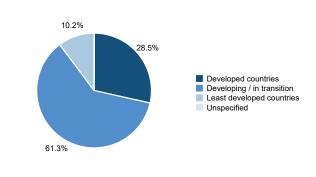
This organization had vendors from 127 different countries in the year 2016

Procurement value: 66.27 million USD Growth over previous year: 394.09% % of total UN procurement: 0.37% This organization was the 20th largest in terms of procurement in the year 2016

1 Goods and services distribution

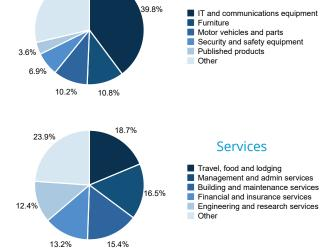


2 Procurement share

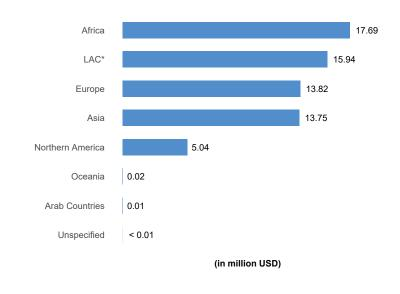


3 Categories distribution

28.7%



Goods





UNPD

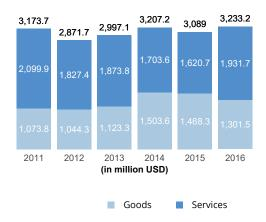
For visual purposes data labels smaller than 3% have been omitted from all pie charts and small data labels have been omitted from the chart in section 1

This organization had vendors from 109 different countries in the year 2016

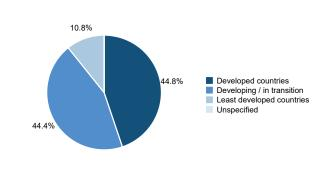
Procurement value: 3,233.21 million USD Growth over previous year: 4.67% % of total UN procurement: 18.25%

This organization was the 2nd largest in terms of procurement in the year 2016

1 Goods and services distribution

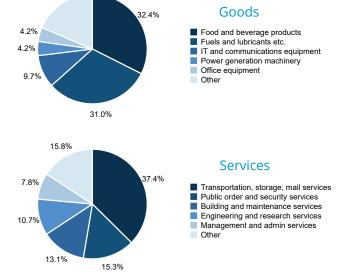


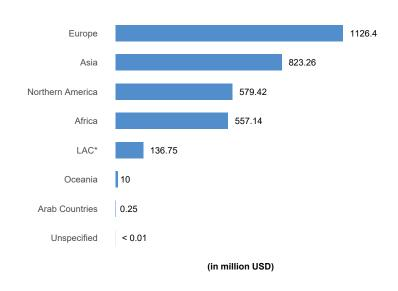
2 Procurement share



3 Categories distribution

18.6%





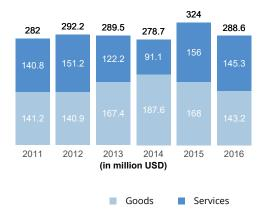
UNRWA

For visual purposes data labels smaller than 3% have been omitted from all pie charts and small data labels have been omitted from the chart in section 1

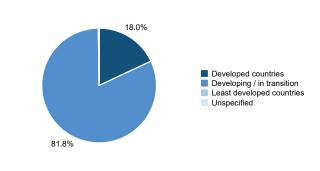
This organization had vendors from 38 different countries in the year 2016

Procurement value: 288.56 million USD Growth over previous year: -10.93% % of total UN procurement: 1.63% This organization was the 11st largest in terms of procurement in the year 2016

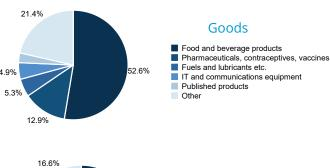
1 Goods and services distribution

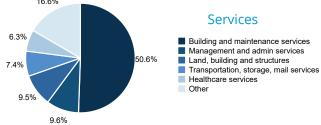


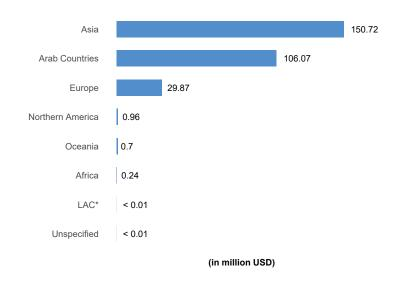
Procurement share



3 Categories distribution







UNU

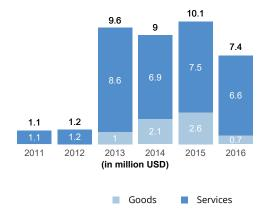
For visual purposes data labels smaller than 3% have been omitted from all pie charts and small data labels have been omitted from the chart in section 1

This organization had vendors from 21 different countries in the year 2016

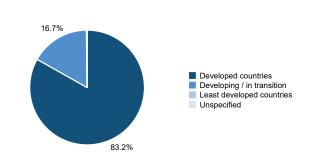
Procurement value: 7.36 million USD Growth over previous year: -27.26% % of total UN procurement: 0.04%

This organization was the 35th largest in terms of procurement in the year 2016

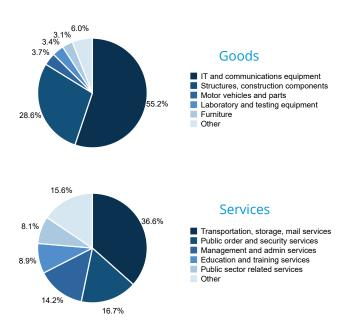
1 Goods and services distribution

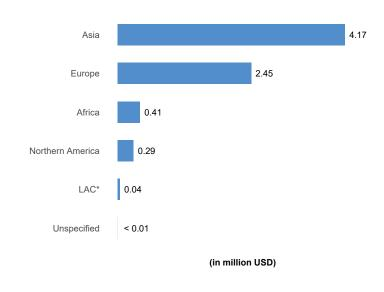


2 Procurement share



3 Categories distribution





UNV

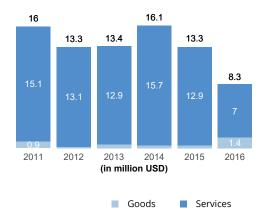
For visual purposes data labels smaller than 3% have been omitted from all pie charts and small data labels have been omitted from the chart in section 1

This organization had vendors from 34 different countries in the year 2016

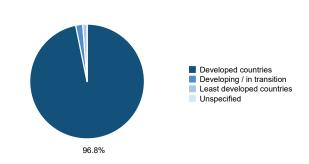
Procurement value: 8.35 million USD Growth over previous year: -37.44% % of total UN procurement: 0.05%

This organization was the 32nd largest in terms of procurement in the year 2016

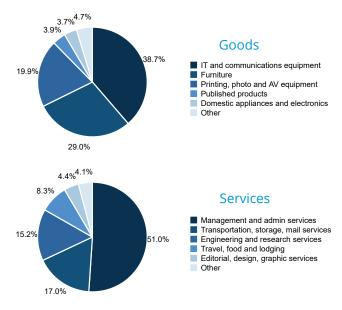
1 Goods and services distribution

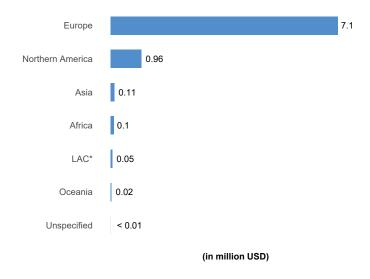


2 Procurement share



3 Categories distribution





UNWTO

For visual purposes data labels smaller than 3% have been omitted from all pie charts and small data labels have been omitted from the chart in section 1

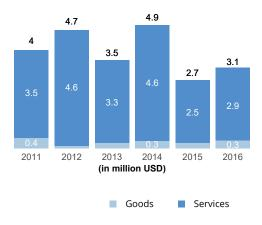
This organization had vendors from 9 different countries in the year 2016

Procurement value: 3.11 million USD Growth over previous year: 16.23% % of total UN procurement: 0.02%

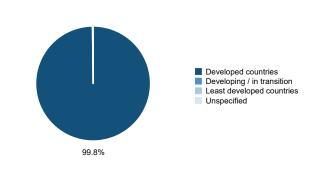
This organization was the 38th largest in terms of procurement

in the year 2016

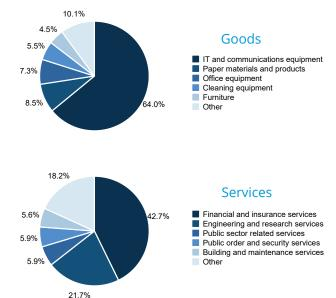
1 Goods and services distribution

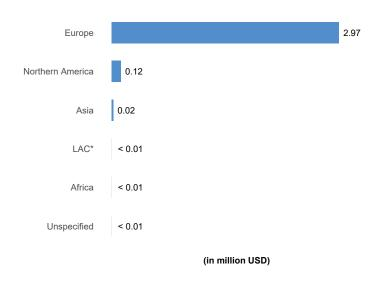


2 Procurement share



3 Categories distribution





UPU

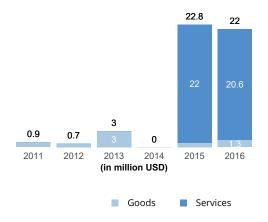
For visual purposes data labels smaller than 3% have been omitted from all pie charts and small data labels have been omitted from the chart in section 1

This organization had vendors from 74 different countries in the year 2016

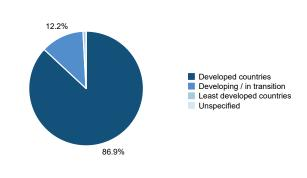
Procurement value: 21.95 million USD Growth over previous year: -3.68% % of total UN procurement: 0.12%

This organization was the 26th largest in terms of procurement in the year 2016

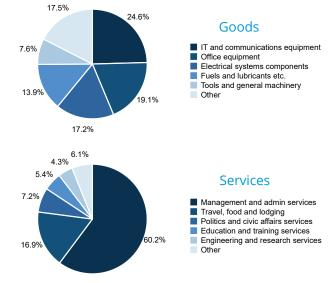
1 Goods and services distribution

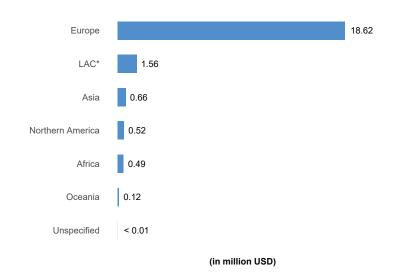


2 Procurement share



3 Categories distribution





WFP

For visual purposes data labels smaller than 3% have been omitted from all pie charts and small data labels have been omitted from the chart in section 1

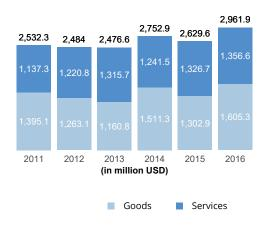
This organization had vendors from 150 different countries in the year 2016

Procurement value: 2,961.9 million USD Growth over previous year: 12.64% % of total UN procurement: 16.72%

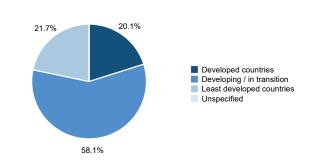
This organization was the 3rd largest in terms of procurement

in the year 2016

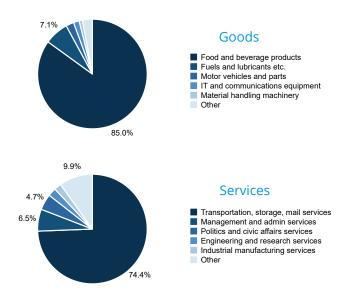
1 Goods and services distribution

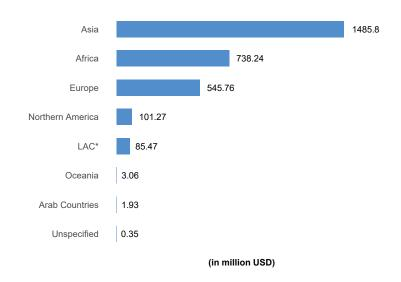


2 Procurement share



3 Categories distribution





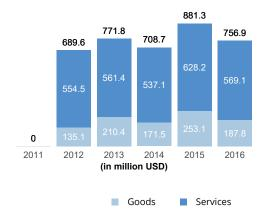
WHO

For visual purposes data labels smaller than 3% have been omitted from all pie charts and small data labels have been omitted from the chart in section 1

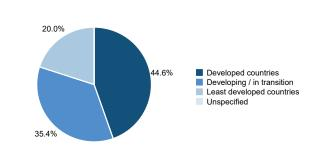
This organization had vendors from 190 different countries in the year 2016

Procurement value: 756.94 million USD Growth over previous year: -14.11% % of total UN procurement: 4.27% This organization was the 8th largest in terms of procurement in the year 2016

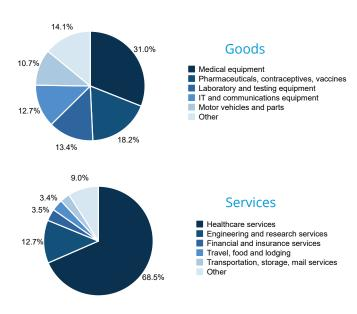
1 Goods and services distribution

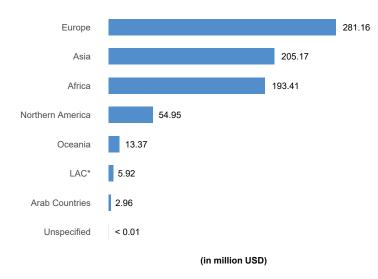


Procurement share



3 Categories distribution





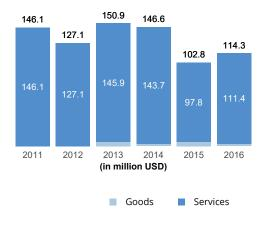
WIPO

For visual purposes data labels smaller than 3% have been omitted from all pie charts and small data labels have been omitted from the chart in section 1

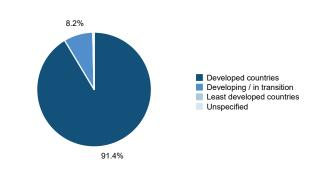
This organization had vendors from 147 different countries in the year 2016

Procurement value: 114.31 million USD Growth over previous year: 11.19% % of total UN procurement: 0.65% This organization was the 18th largest in terms of procurement in the year 2016

1 Goods and services distribution

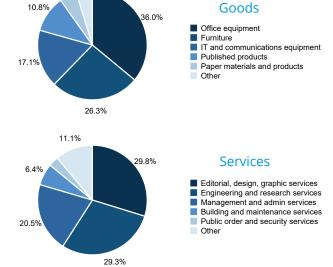


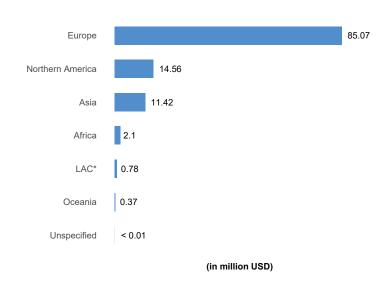
2 Procurement share



3 Categories distribution

5.1% 4.8%





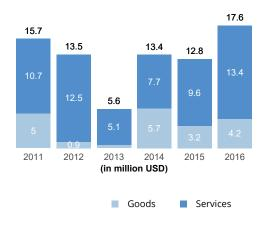
WMO

For visual purposes data labels smaller than 3% have been omitted from all pie charts and small data labels have been omitted from the chart in section 1

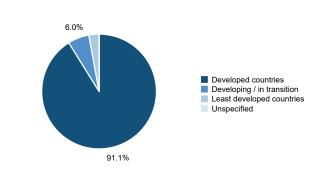
This organization had vendors from 47 different countries in the year 2016

Procurement value: 17.61 million USD Growth over previous year: 37.74% % of total UN procurement: 0.1% This organization was the 27th largest in terms of procurement in the year 2016

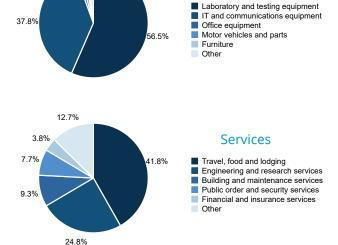
1 Goods and services distribution



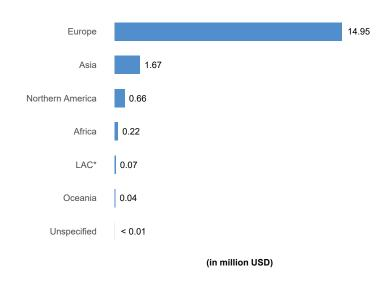
2 Procurement share



3 Categories distribution



Goods



SHARE OF UN
ORGANIZATION
FOR EACH
PROCUREMENT
CATEGORY

Spend at family level (Thousand USD)	Family	Total	ECLAC	%	ESCAP	%	ESCWA	%
Live plant and animal material		98,196.63	14.36	0.01%	-		15.64	0.02%
Unspecified at family level		921.95	14.36	1.56%	-		15.64	1.70%
Live animals	1010	10,284.51	-		-		-	
Animal feed	1012	7,221.51	-		-		-	
Animal containment and habitats	1013	825.96	-		-		-	
Seeds and bulbs and seedlings and c Floriculture and silviculture produ	1015	43,867.21	-		-		-	
Fortilizers and plant nutrients and	1016 1017	1,690.95 9,598.25	-		-		-	
Pest control products	1017	23,772.78	-				-	
Live plants of high species or vari	1021	6.80	_		_		_	
Fresh cut floral bouquets	1034	6.70	-		-		-	
Mineral and textile materials		11,753.55	0.24	0.00%				
Unspecified at family level		118.66	-		-		-	
Minerals and ores and metals	1110	135.91	-		-		-	
Earth and stone	1111	7,158.98	-	0.040/	-		-	
Non edible plant and forestry produ	1112	3,813.19	0.24	0.01%	-		-	
Non edible animal products Fibers and threads and yarns	1113 1115	42.63 216.13	-		-		-	
Fabrics and leather materials	1116	227.92					-	
Alloys	1117	40.12	-		_		-	
Chemicals		6,121.91	-		-		-	·
Unspecified at family level		1,224.27	-		-		-	
Explosive materials	1213	410.88	-		-		-	
Elements and gases	1214	1,437.33	-		-		-	
Additives	1216	2,494.95	-		-		-	
Colorants Waxes and oils	1217	15.81	-		-		-	
Solvents	1218 1219	362.50 3.90	-		-		-	
Compounds and mixtures	1235	172.05	-		<u>-</u>		-	
Pharmaceutical drug precursors	1236	0.23	-		_		-	
Resin, rubber, elastomeric material	.200	377.45	-		-			
Unspecified at family level		2.42	-		-		-	
Rubber and elastomers	1310	0.65	-		-		-	
Resins and rosins and other resin d	1311	374.38	-		-		-	
Paper materials and products	1110	12,187.56	48.71	0.40%	5.25	0.04%	50.56	0.41%
Paper materials	1410	348.52	-	0.440/	-	0.050/	-	0.440/
Paper products Industrial use papers	1411 1412	10,950.17 888.87	48.71	0.44%	5.25	0.05%	15.75 34.81	0.14% 3.92%
Fuels and lubricants etc.	1412	589,861.70	0.81	0.00%	7.22	0.00%	106.39	0.02%
Unspecified at family level		9,551.15	- U.U I	0.00 /0		0.0070	100.55	0.02 /0
Fuels	1510	576,465.59	0.81	0.00%	7.22	0.00%	106.39	0.02%
Gaseous fuels and additives	1511	573.90	-		-		-	
Lubricants and oils and greases and	1512	3,271.06	-		-		-	
Mining and well drilling equipment		4,659.57	-		-		-	
Mining and quarrying machinery and	2010	2,245.34	-		-		-	
Well drilling and operation equipme	2011	1,076.66	-		-		-	
Oil and gas drilling and exploratio Oil and gas operating and productio	2012 2014	1,284.00 53.57	-		-		-	
Farming, fishing equipment	2014	39,964.17	<u> </u>					
Agricultural and forestry and lands	2110	33,917.90	-		-		-	
Fishing and aquaculture equipment	2111	6,046.27	-		-		-	
Building and construction machinery		8,643.38						
Unspecified at family level		2,895.63	-		-		-	
Heavy construction machinery and eq	2210	5,747.75	-		-		-	
Industrial manufacturing machinery		13,384.46	-		-			
Unspecified at family level	0040	159.70	-		-		-	
Raw materials processing machinery Textile and fabric machinery and ac	2310 2312	2,339.02 1,343.84	-		-		-	
Lapidary machinery and equipment	2312	51.89	-		-		-	
Leatherworking repairing machinery	2314	1,743.36	_		_		_	
Industrial process machinery and eq	2315	903.03	-		-		-	
Foundry machines and equipment and	2316	27.39	-		-		-	
Industrial food and beverage equipm	2318	1,529.63	-		-		-	
Mixers and their parts and accessor	2319	100.08	-		-		-	
Mass transfer equipment	2320	418.07	-		-		-	
Electronic manufacturing machinery	2321	4.31	-		-		-	
Sawmilling and lumber processing ma	2323	56.40	-		-		-	
Metal cutting machinery and accesso	2324 2325	952.08	-		-		-	
Metal forming machinery and accesso Welding and soldering and brazing m	2325	1,049.87 440.76	-		-		-	
Metal treatment machinery	2328	47.86	-				-	
Industrial machine tools	2329	2,111.36	-		-		-	
Wire machinery and equipment	2330	105.82			-		-	
Material handling machinery		73,549.32	-		7.95	0.01%	-	
Unspecified at family level		9,779.97	-		-		-	
Material handling machinery and equ	2410	12,764.47	-		-		-	
Containers and storage	2411	33,147.96	-		-		-	
Packaging materials	2412	4,835.04	-		- 7.05	0.420/	-	
Industrial refrigeration Packing supplies	2413 2414	6,823.96 6.197.92	-		7.95 -	0.12%	-	
Motor vehicles and parts	4717	373,728.80			<u>-</u>		-	
Unspecified at family level		44,507.11	-				-	
Motor vehicles	2510	283,816.91	-		-		-	
Marine transport	2511	4,873.18	-		-		-	
Railway and tramway machinery and e	2512	339.40	-		-		-	



Spand at family layer (They and USD)	Family	Total	ECLAC	0/	ESCAP	0/	ESCWA	0/
Spend at family level (Thousand USD) Aircraft	Family 2513	Total 250.72	ECLAC	%	ESCAP	%	ESCWA	%
Spacecraft	2515	0.79	-		-		-	
Non motorized cycles	2516	946.23	-		_		-	
Transportation components and syste	2517	34,571.66	-		-		-	
Vehicle bodies and trailers	2518	1,366.60	-		-		_	
Transportation services equipment	2519	3,046.73	-		-		-	
Aerospace systems and components an	2520	9.47	-		-		-	
Power generation machinery		121,006.93	9.40	0.01%	-		31.44	0.03%
Unspecified at family level		3.59	-		-		-	
Power sources	2610	24,359.32	-		-		-	
Batteries and generators and kineti	2611	55,828.49	-		-		-	
Electrical wire and cable and harne	2612	9,549.62	9.40	0.10%	-		31.44	0.33%
Power generation	2613	29,652.26	-		-		-	
Atomic and nuclear energy machinery Tools and general machinery	2614	1,613.66 113.917.45	3.14	0.00%	-		<u> </u>	
Unspecified at family level		91,029.25	3.14 -	0.00%	-		•	
Hand tools	2711	21,568.71	3.14	0.01%			_	
Hydraulic machinery and equipment	2712	733.79	-	0.0170	_		_	
Pneumatic machinery and equipment	2713	99.29	-		-		_	
Automotive specialty tools	2714	486.40	-		-		-	
Structures, construction components		197,255.78	2.03	0.00%	12.13	0.01%		
Unspecified at family level		86,660.48	-		-		-	·
Structural components and basic sha	3010	7,847.39	-		-		-	
Concrete and cement and plaster	3011	8,280.84	-		-		-	
Roads and landscape	3012	6,096.48	-		2.52	0.04%	-	
Structural building products	3013	16,267.37	-		-		-	
Insulation	3014	434.72	-		-		-	
Exterior finishing materials	3015 3016	7,808.69	2.03	0.10%	-		-	
Interior finishing materials Doors and windows and glass	3016	1,966.43 1,104.29	2.03	0.10%	-		-	
Plumbing fixtures	3018	832.45			9.61	1.15%	-	
Construction and maintenance suppor	3019	2,027.18	-		-	1.1070	_	
Portable Structure Building Compone	3024	4,274.46	-		-		-	
Structural materials	3026	53.654.99	-		-		-	
Manufacturing components		15,437.19	8.08	0.05%	10.18	0.07%		
Unspecified at family level		0.22	-		-		-	
Forgings	3113	1.21	-		-		-	
Rope and chain and cable and wire a	3115	3,980.70	-		-		-	
Hardware	3116	8,295.96	-		-		-	
Bearings and bushings and wheels an	3117	40.54	-		10.18	25.12%	-	
Packings glands boots and covers	3118	0.18	-		-		-	
Grinding and polishing and smoothin	3119	9.40	-	0.000/	-		-	
Adhesives and sealants	3120	227.81	0.13	0.06%	-		-	
Paints and primers and finishes Industrial optics	3121 3124	859.19 8.50	0.95	0.11%	-		-	
Pneumatic and hydraulic and electri	3124	1,910.80	7.00	0.37%	- -		<u>-</u>	
Housings and cabinets and casings	3126	41.07	7.00	0.01 /0			_	
Stampings and sheet components	3128	0.89	-		-		_	
Fabricated sheet assemblies	3134	7.53	_		-		_	
Magnets and magnetic materials	3138	2.47	-		-		-	
Machinings	3139	0.37	-		-		-	
Gaskets	3140	17.00	-		-		-	
Seals	3141	33.36	-		-		-	
Electronic components		3,513.61	-		9.04	0.26%	-	
Printed circuits and integrated cir	3210	535.03	-		9.04	1.69%	-	
Discrete semiconductor devices	3211	1.33	-		-		-	
Passive discrete components	3212	272.25	-		-		-	
Electronic hardware and component p Automation control devices and comp	3213 3215	2,511.34	-		-		-	
Electrical systems components	3213	193,66 73,220.68	75.67	0.10%	22.52	0.03%	-	
Unspecified at family level		1.58	-	0.10/0	-	0.0570	-	
Lamps and lightbulbs and lamp compo	3910	33,510.72	12.40	0.04%	6.02	0.02%	_	
Lighting Fixtures and Accessories	3911	7,173.61	-	0.0170	-	0.0270	-	
Electrical equipment and components	3912	31,751.63	63.27	0.20%	16.50	0.05%	-	
Electrical wire management devices	3913	783.15	-		-		-	
Distribution equipment		35,297.91	10.37	0.03%	46.97	0.13%	10.49	0.03%
Unspecified at family level		0.31	-		-		-	
Heating and ventilation and air cir	4010	13,636.07	-		-		10.49	0.08%
Fluid and gas distribution	4014	691.87	-		_ -		-	
Industrial pumps and compressors	4015	12,788.47	-	0.0001	24.72	0.19%	-	
Industrial filtering and purificati	4016	3,607.07	7.36	0.20%	22.24	0.62%	-	
Pipe piping and pipe fittings	4017	4,517.07	3.00	0.07%	-		-	
Tubes tubing and tube fittings Laboratory and testing equipment	4018	57.05 113,017.80	8.82	0.01%	21.16	0.02%	11.07	0.01%
Unspecified at family level		20,107.68	8.82	0.01%	21.16 -	0.02%	11.07	0.01%
Laboratory and scientific equipment	4110	42,425.30	-		-		-	
Measuring and observing and testing	4111	36,091.52	8.82	0.02%	21.16	0.06%	11.07	0.03%
Laboratory supplies and fixtures	4112	14.393.29	-	0.02 /0	-	3.0070	-	3.0070
			10.61	0.00%	_		-	
Medical equipment		615,732.11						
Medical equipment Unspecified at family level	4.2e	615,732.11 271,504.75	-		-		-	
					-		-	
Unspecified at family level Veterinary equipment and supplies Medical apparel and textiles	4.2e 4212 4213	271,504.75 3,752.45 1,115.55			- - -		-	
Unspecified at family level Veterinary equipment and supplies Medical apparel and textiles Patient care and treatment products	4.2e 4212 4213 4214	271,504.75 3,752.45 1,115.55 49,625.49			- - -		- - -	
Unspecified at family level Veterinary equipment and supplies Medical apparel and textiles	4.2e 4212 4213	271,504.75 3,752.45 1,115.55			- - - -		- - - -	



Consider the state of the second LICD)	Family	Tetal	ECLAC	0/	ESCAP	0/	ECCIMA	0/
Spend at family level (Thousand USD)	Family	Total		%	ESCAP	%	ESCWA	%
Mobile medical services products	4040	76,320.91	10.61	0.01%	-		-	
Patient exam and monitoring product	4218	18,495.91	-		-		-	
Medical facility products	4219	18,566.44	-		-		-	
Medical diagnostic imaging and nucl	4220	3,439.35	-		-		-	
Independent living aids for the phy	4221	13,529.71	-		-		-	
Intravenous and arterial administra	4222	189.31	-		-		-	
Clinical nutrition	4223	151,073.34	-		-		-	
Orthopedic and prosthetic and sport	4224	211.85	-		-		-	
Physical and occupational therapy a	4225	5.04	-		-		-	
Postmortem and mortuary equipment a	4226	38.21	-		-		-	
Respiratory and anesthesia and resu	4227	3,081.43	-		-		-	
Medical cleaning and sterilization	4228	1,474.50	-		-		-	
Surgical products	4229	1,086.03	-		-		-	
Medical training and education supp	4230	1,023.61	-		-		-	
Wound care products	4231	422.73	-		-		-	
IT and communications equipment		458,930.92	290.43	0.06%	443.55	0.10%	514.90	0.11%
Unspecified at family level		51,903.44	-		-		-	
Communications Devices and Accessor	4319	21,128.09	-		7.66	0.04%	15.86	0.08%
Components for information technolo	4320	24,208.98	110.58	0.46%	124.98	0.52%	-	
Computer Equipment and Accessories	4321	196,122.15	101.54	0.05%	199.08	0.10%	102.20	0.05%
Data Voice or Multimedia Network Eq	4322	101,422.09	3.51	0.00%	57.62	0.06%	251.78	0.25%
Software	4323	64,146.16	74.80	0.12%	54.21	0.08%	145.06	0.23%
Office equipment		157,379.21	85.36	0.05%	69.84	0.04%	77.47	0.05%
Unspecified at family level		28,656.02	-		-		-	
Office machines and their supplies	4410	84,148.09	77.00	0.09%	54.37	0.06%	77.47	0.09%
Office and desk accessories	4411	10,702.82	-		-		-	
Office supplies	4412	33,872.28	8.36	0.02%	15.47	0.05%		
Printing, photo and AV equipment		16,408.01	58.92	0.36%	64.75	0.39%	-	
Unspecified at family level		24.27	-		-		-	
Printing and publishing equipment	4510	2,613.63	-		-		-	
Audio and visual presentation and c	4511	9,382.16	58.84	0.63%	54.82	0.58%	_	
Photographic or filming or video eq	4512	4,024.22	-	0.00.1	9.93	0.25%	-	
Photographic and recording media	4513	345.78	0.08	0.02%	-		_	
Photographic filmmaking supplies	4514	17.95	-	0.0270	-		-	
Security and safety equipment		71,568.55	88.75	0.12%	26.70	0.04%	70.36	0.10%
Unspecified at family level		75.75	-	0.1270		0.0-170	-	0.1070
Light weapons and ammunition	4610	8,744.01	_		_		17.90	0.20%
Rockets and subsystems	4613	13.39	_		_		-	0.2070
Law enforcement	4615	12,429.07	_		_		30.22	0.24%
Public safety and control	4616	452.17	16.97	3.75%	_		50.22	0.2470
Security surveillance and detection	4617	17,552.48	43.40	0.25%	26.70	0.15%	11.55	0.07%
Personal safety and protection	4618	8,350.64	17.36	0.23%	20.70	0.13%	3.92	0.07%
	4619				-		3.92	0.05%
Fire protection		3,024.14	11.02	0.36%	-		6.76	0.059/
Defense and law enforcement and sec	4620	12,513.71	-		-			0.05%
Workplace safety equipment and supp	4621	1,290.22	-		-		-	
Military weapon and ammunition disa	4622	7,122.98	-	0.040/	-	0.040/	-	ı
Cleaning equipment		28,313.84	3.36	0.01%	2.27	0.01%	-	
Unspecified at family level		48.12	-		-		-	
Water and wastewater treatment supp	4710	22,569.12	3.36	0.01%	-		-	
Industrial laundry and dry cleaning	4711	388.45	-		-		-	
Janitorial equipment	4712	1,748.88	-		2.27	0.13%	-	
Cleaning and janitorial supplies	4713	3,559.26	-		-		-	
Services industry equipment		13,840.49	-		15.22	0.11%	-	
Institutional food services equipme	4810	13,562.49	-		15.22	0.11%	-	
Vending machines	4811	39.96	-		-		-	
Funeral equipment and materials	4813	238.04	-		-			
Sports and recreational equipment		170,462.56	-		15.64	0.01%	-	
Unspecified at family level		3.94	-		-		-	
Collectibles and awards	4910	2,029.89	-		-		-	
Camping and outdoor equipment and a	4912	164,067.13	-		15.64	0.01%	-	
Fishing and hunting equipment	4913	17.06	-		-		-	
Winter sports equipment	4915	36.13	-		-		-	
Field and court sports equipment	4916	488.29	-		-		-	
Gymnastics and boxing equipment	4917	107.18	-		-		-	
Target and table games and equipmen	4918	97.95	-		-		-	
Fitness equipment	4920	998.67	-		-		-	
Other sports	4921	77.95	-		-		-	
Sports equipment and accessories	4922	2,528.10	-		-		-	
Recreation and playground and swimm	4924	10.28	-				-	
Food and beverage products		1,891,217.08	14.13	0.00%	-		-	
Unspecified at family level		1,361,183.19	-		-		-	
Nuts and seeds	5010	1,268.24	-		-		-	
Meat and poultry products	5011	974.84	-		-		-	
Seafood	5012	8,543.14	-		-		-	
Dairy products and eggs	5013	13,197.83	-		-		-	
Edible oils and fats	5015	8,598.83	-		-		-	
Chocolate and sugars and sweeteners	5016	3,663.88	-		-		-	
Seasonings and preservatives	5017	35.79	-		-		-	
Bread and bakery products	5018	4,099.17	-		-		-	
Prepared and preserved foods	5019	443,400.63	13.28	0.00%	-		-	
Beverages	5020	3,050.57	0.85	0.03%	-		-	
Tobacco and smoking products and su	5021	12.23	-		-		-	
Cereal and pulse products	5022	32,506.24	-		-		_	
Fresh fruits	5030	163.88	-		-		-	
Dried fruit	5032	16.46	-		_			

Direct organic fruit	0 d -4 (! . l	E a contibu	Tetal	EQL AQ	0/	FOOAB	0/	FOOMA	0/
Camend oi pared fuel	Spend at family level (Thousand USD)	Family	Total	ECLAC	%	ESCAP	%	ESCWA	%
Cannot or jarred organic field 5037 3.9.56				-		-		-	
Fresh fruit purees		5036	19.45	-		-		-	
Fresh vegelables	Canned or jarred organic fruit	5037	39.56	-		-		-	
Fresh vegelables	Fresh fruit purees	5038	1.30	-		-		-	
Organic flesh vegelables		5040	2.953.94	-		_		_	
Diried vegetables				_		_		_	
Gamed of jarred registrations 5046									
Ganned or jarrod organic vegleables 5967 32.26				-		-		-	
Nutritional supplements 1,000 1,				-		-		-	
Pharmaceuticals, contraceptives, vasccines				-		-		-	
Unspecified at family level 1,877,084.90				-		-		-	
Amellicides and tric/nomoandes and 5110 140,208.70	Pharmaceuticals, contraceptives, vaccine	s	2,832,451.84	7.34	0.00%	6.12	0.00%	14.41	0.00%
Antianythmics and antianginals and 5112 1,039.55	Unspecified at family level		1,897,084.90	-		-		-	
Anthanythmics and antanginals and 5112 1.038.56	Amebicides and trichomonacides and	5110	140,208,70	-		-		-	
Hematicilic drugs				_		_		_	
Central nervous system drugs	, ,			_		_		_	
Autonomic nervous system drugs Drugs affecting the respiratory ta S116 S57.83 S7.225.17 S2.17					0.10%			12.24	0.70%
Drugs affecting the respiratory tan 5116					0.1076	-		12.24	0.7076
Donigs affecting the gastroniestina 5117 83.4.77 2.90 0.35% - -				-		-		-	
Hormones and hormone antagonists Agents affecting water and electrol 119				-		-		-	
Agents affecting water and electrol 5119 12,999,54	Drugs affecting the gastrointestina	5117	834.77	2.90	0.35%	-		-	
Immunomodulating drugs	Hormones and hormone antagonists	5118	37,925.13	-		-		-	
Immunomodulating drugs		5119	2,999.54	_		_		_	
Drugs affecting the ears, eye, nose				2 75	0.00%	6 12	0.00%	2 17	0.00%
Adrenergic blocking agents 5126 184.24 -	Drugs affecting the ears, eve nose				0.0070	0.12	0.0070		0.0070
Anaestheid orlugs and related adjun 5127 174.47						-		-	
Antibacterials 5129 4.31 Antidarpersants 5129 4.31 Antidarpersants 5129 4.31 Antidarpersants 5120 4.31 Antidarpersants 5130 464.47 Antibatamines or H1 blockers 5131 541.96 Anthipportipidemic and hypocholeste 5132 490.69 Antibyportipidemic and hypocholeste 5132 490.69 Antibyral drugs 5136 40.042.2 Antivaria drugs 5136 683.65 Sympathonimente or ardenergic drugs 5138 683.65 Sympathonimente or ardenergic drugs 5138 5337.68 Tranquilizers and antimanic and ant 5140 1.68 Corticosteroids 5142 173.99 Antibyportensive drugs 5143 7,604.33 Tranquilizers and antimanic and ant 5140 1.68 Corticosteroids 5142 173.99 Antibyportensive drugs 5143 7,604.33 Tranquilizers and antimanic and ant 5140 1.68 Corticosteroids 5147 93.65 Antibyportensive drugs 5143 7,604.33 Tranquilizers and antimanic and ant 5140 1.68 Corticosteroids 5147 93.65 Tranquilizers and antimanic and ant 5140 1.68 Corticosteroids 5147 93.65 Tranquilizers and antimanic and ant 5140 1.68 Corticosteroids 5144 222.95 Antiberoids 5145 99.56 Domestic appliances and electronics 5147 93.65 Domestic appliances and alable and kitchen ii 5212 79.574.41 Window treatments 5213 654.97 Domestic Appliances 5214 2,785.40 Domestic Appliances 5214 2,785.40 Domestic Appliances 5214 2,785.40 Domestic Appliances 5214 2,785.40 Domestic Appliances 6214 2,785.40 Domestic Appliance 6214 2,785.40 Domes	5 5 5			-		-		-	
Antidepressants 5129 4.31				-		-		-	
Antihigal drugs 5130 484.47				-		-		-	
Anthissamines or HI blockers 5132 490.69	Antidepressants		4.31	-		-		-	
Anthissamines or HI blockers 5132 490.69	Antifungal drugs	5130	464.47	-		-		-	
Antihyperlipidemic and hypocholeste 5132 490.89				-		-			
Antisyscholics				_		_		_	
Antivirial drugs Estrogens and progestins and interm Controlled substance analgesics 5135 57,989,38 Controlled substance analgesics 5137 12,41 Controlled and inflammantory drug 5138 683,65 Sympathornimetic or adrenergic drugs 5139 337,58									
Estrogens and progestins and interm 5135 76,909.36 - - - -				-		-		-	
Controlled substance analgesics 5137 12.41				-		-		-	
Nonsteroidal anti inflammatory drug			•	-		-		-	
Sympathomimetic or adrenergic drugs 5139 337.58 - - -	Controlled substance analgesics	5137	12.41	-		-		-	
Tranquitzers and antimanic and ant	Nonsteroidal anti inflammatory drug	5138	663.65	-		-		-	
Tranquilizers and antimanic and ant	Sympathomimetic or adrenergic drugs	5139	337.58	-		-		-	
Corticosteroids		5140		-		_		_	
Anthlypertensive drugs Radiopharmaceuticals and contrast m 5144 22.95				_		_		_	
Radiopharmaceuticals and contrast m									
Antiselnitics 5145 99.66				-		-		-	
Antiseptics South				-		-		-	
Domestic appliances and electronics				-		-		-	
Unspecified at family level 2,940.64 - - - -	Antiseptics	5147	33.82	-		-		-	
Floor coverings	Domestic appliances and electronics		130,116.42	0.52	0.00%				
Floor coverings	Unspecified at family level		2,940.64	-		-		-	
Bedclothes and table and kitchen ii		5210		-		_		_	
Window treatments				_		_		_	
Domestic appliances									
Domestic kirchenware and kitchen su 5215 29,054.57 - - - -				-		-		-	
Apparel Liggage and personal care 133,075.19 0.52 0.00%				-		-		-	
Apparel, luggage and personal care				-		-		-	
State	Consumer electronics	5216	13,075.19	0.52	0.00%	-		-	
Clothing	Apparel, luggage and personal care		133,303.03			9.05	0.01%	32.08	0.02%
Clothing			51,445,52	_		-		_	
Footwear 5311 2,443.26		5310		_		9.05	0.03%	32.08	0.11%
Luggage and handbags and packs and 5312 177.36 - - - - - - - - -						0.00	0.0070	02.00	0.1170
Personal care products Sewing supplies and accessories 5314 5,13 5,13 5,13 5,13 5,13 5,13 5,13 5,13				-		-		-	
Sewing supplies and accessories 5314 5,13 76,27 10,67 13,99% 10,67 13,99% 10,67 13,99% 10,67 13,99% 10,67 17,59% 10,67 17,14 10,00% 17,14 10,00% 17,14 10,00% 17,14 10,00% 17,14 10,00% 18,50 10,00% 18,50 10,00% 18,50 10,00% 18,50 10,00% 18,50 10,00% 18,50 10,00% 18,50 10,00% 18,50 10,00% 18,50 10,00% 18,50 10,00% 16,55 10,13% 10,00% 18,50 10,00% 16,55 10,13% 10,00% 16,55 10,				-		-		-	
Timepieces jewelry and gemstones 76.27				-		-		-	
Unspecified at family level 5411 15.63 - - - - -		5314		-		-		-	
Timepieces	Timepieces, jewelry and gemstones		76.27	-		10.67	13.99%	-	
Published products	Unspecified at family level		60.64	-		10.67	17.59%	-	
Published products	Timepieces	5411	15.63	-		-		-	
Unspecified at family level 54,802.70				33.08	0.04%	17 14	0.02%	77.31	0.09%
Printed media 5510 28,968.94 4.79 0.02% - 8.50 0.03% Electronic reference material 5511 1,033.91 24.32 2.35% - 66.96 6.48% Signage and accessories 5512 5,721.44 3.97 0.07% 17.14 0.30% 1.85 0.03% Furniture 92,147.19 39.56 0.04% 116.55 0.13% 8.10 0.01% Unspecified at family level 361.55 - - - - - Accommodation furniture 5610 75,811.31 - - - - Accommodation furniture 5611 13,962.64 36.45 0.26% 116.55 0.83% 8.10 0.06% Classroom and instructional and ins 5612 1,967.79 -					0.0170		/U		J. 00 /0
Electronic reference material 5511 1,033.91 24.32 2.35% - 66.96 6.48%		5510			0.02%				0.020/
Signage and accessories 5512 5,721.44 3.97 0.07% 17.14 0.30% 1.85 0.03%			•						
Securities							0.0001		
Unspecified at family level Accommodation furniture 5610 75,811.31		5512							0.03%
Accommodation furniture 5610 75,811.31					0.04%	116.55	0.13%		0.01%
Commercial and industrial furniture	Unspecified at family level		361.55	-		-		-	
Commercial and industrial furniture	Accommodation furniture	5610	75,811.31	-		-		-	
Classroom and instructional and ins 5612 1,967.79 -				36.45	0.26%	116.55	0.83%	8.10	0.06%
Merchandising furniture and accesso 5613 25.18 3.11 12.36% - - - Decorative adomments 5614 18.73 - - - - Musical instruments and arts and crafts 96,291.68 - - - - Unspecified at family level 83,224.02 - - - - Developmental and professional teac 6010 9,569.22 - - - Arts and crafts equipment and acces 6012 162.64 - - - Musical Instruments and parts and a footal games 6013 3,243.52 - - - Toys and games 6014 92.28 - - - - Financial instruments products 2,766.30 - - - - Bank offered products 6410 0.58 - - - Securities 6411 8.47 - - - Insurable interest contracts 6412 104.85 <						-			
Decorative adomments 5614 18.73 - - - Musical instruments and arts and crafts 96,291.68 - - Unspecified at family level 83,224.02 - - Developmental and professional teac 6010 9,569.22 - - Arts and crafts equipment and acces 6012 162.64 - - Musical Instruments and parts and a 6013 3,243.52 - - Toys and games 6014 92.28 - - Financial instruments products 2,766.30 - - Bank offered products 6410 0.58 - - Securities 6411 8.47 - - Insurable interest contracts 6412 104.85 - -					12 36%				
Musical instruments and arts and crafts 96,291.68 - - - Unspecified at family level 83,224.02 - - - Developmental and professional teac 6010 9,569.22 - - - Arts and crafts equipment and acces 6012 162.64 - - - Musical Instruments and parts and a footal games 6013 3,243.52 - - - Toys and games 6014 92.28 - - - - Financial instruments products 2,766.30 - - - - Bank offered products 6410 0.58 - - - Securities 6411 8.47 - - - Insurable interest contracts 6412 104.85 - - - -					12.0070	-		-	
Unspecified at family level 83,224.02		DO 14							
Developmental and professional teac 6010 9,569.22 - - - Arts and crafts equipment and acces 6012 162.64 - - - Musical Instruments and parts and a Troys and games 6014 92.28 - - - Toys and games 6014 92.28 - - - Financial instruments products 2,766.30 - - - Bank offered products 6410 0.58 - - - Securities 6411 8.47 - - - Insurable interest contracts 6412 104.85 - - -									
Arts and crafts equipment and acces 6012 162.64 - - - Musical Instruments and parts and a foot of the provided standard parts and a foot of the provided standard provided standard provided standard products 6014 92.28 - - - Financial instruments products 2,766.30 - - - - Bank offered products 6410 0.58 - - - - Securities 6411 8.47 - - - - Insurable interest contracts 6412 104.85 - - - -				-		-		-	
Arts and crafts equipment and acces 6012 162.64 - - - Musical Instruments and parts and a foot of the provided standard of the parts and games 6014 92.28 - - - Toys and games 6014 92.28 - - - Financial instruments products 2,766.30 - - - Bank offered products 6410 0.58 - - - Securities 6411 8.47 - - - Insurable interest contracts 6412 104.85 - - -	Developmental and professional teac	6010	9,569.22	-		-		-	
Musical Instruments and parts and a Toys and games 6013 3,243.52 -				-		-		-	
Toys and games 6014 92,28 - - - Financial instruments products 2,766.30 - - - Bank offered products 6410 0.58 - - - Securities 6411 8.47 - - - Insurable interest contracts 6412 104.85 - - -				_		_		_	
Financial instruments products 2,766.30 - - - Bank offered products 6410 0.58 - - - Securities 6411 8.47 - - - Insurable interest contracts 6412 104.85 - - -				_		_		_	
Bank offered products 6410 0.58 - - - Securities 6411 8.47 - - - Insurable interest contracts 6412 104.85 - - -		0017							
Securities 6411 8.47 - - - Insurable interest contracts 6412 104.85 - - - -		6410						-	
Insurable interest contracts 6412 104.85				-		-		-	
				-		-		-	
General agreements and contracts 6413 2,652.40				-		-		-	
	General agreements and contracts	6413	2,652.40	-		-		-	



Spend at family level (Thousand USD)	Family	Total	ECLAC	%	ESCAP	%	ESCWA	%
Farming, fishing, forestry services	1 anning	31,759.11	LULAU	/0	LOOAI	70	4.75	0.01%
Unspecified at family level		79.22	_		_		4.75	6.00%
Fisheries and aquaculture	7010	1,197.66	-		-		-	
Horticulture	7011	5,472.71	-		-		-	
Livestock services	7012	2,149.07	-		-		-	
Land and soil preparation and manag	7013	651.31	-		-		-	
Crop production and management and	7014	3,374.14	-		-		-	
Forestry	7015	1,409.60	-		-		-	
Wildlife and flora	7016	583.75	-		-		-	
Water resources development and ove	7017	16,841.64	-		-		-	
Mining, oil and gas services		2,392.55	-		-		-	
Mining services	7110	206.14	-		-		-	
Oil and gas exploration services	7111	79.38	-		-		-	
Well drilling and construction serv	7112	2,092.11	-		-		-	
Oil and gas data management and pro	7115	13.40	-		-		-	
Oil and gas well project management	7116	1.53 1,185,471.98	200.00	0.020/	4 402 02	0.000/	C20 F2	0.05%
Building and maintenance services Unspecified at family level		1,185,471.98 296,089.54	380.88	0.03% 0.02%	1,103.83 39.09	0.09% 0.01%	629.53	0.05%
Building and facility maintenance a	7210	328,446.83	63.84 205.90	0.02%	887.57	0.01%	540.63	0.16%
Residential building construction s	7210	22,039.85	203.90	0.0070	007.37	0.21 /0	340.03	0.1070
Nonresidential building constructio	7211	313,677.06	-		-		-	
Heavy construction services	7214	91,776.21	_		_		_	
Specialized trade construction and	7215	133,442.50	111.14	0.08%	177.17	0.13%	88.90	0.07%
Industrial manufacturing services		53,123.60	227.92	0.43%	120.21	0.23%	5.08	0.01%
Unspecified at family level		65.42	-		-		-	
Plastic and chemical industries	7310	43.26	-		-		-	
Wood and paper industries	7311	35.53	_		_		-	
Food and beverage industries	7313	859.50	-		-		-	
Fibers and textiles and fabric indu	7314	133.88	-		-		-	
Manufacturing support services	7315	27,308.35	227.92	0.83%	120.21	0.44%	5.08	0.02%
Machinery and transport equipment m	7316	19.03	-		-		-	
Manufacture of electrical goods and	7317	4.39	-		-		-	
Machining and processing services	7318	24,654.23	-		-		-	
Industrial cleaning services		96,211.86	498.56	0.52%	56.76	0.06%	208.78	0.22%
Unspecified at family level		10.21	-		-		-	
Decontamination services	7610	1,382.77	-		-		-	
Cleaning and janitorial services	7611	80,843.89	482.14	0.60%	56.76	0.07%	208.78	0.26%
Refuse disposal and treatment	7612	12,821.47	16.42	0.13%	-		-	
Toxic and hazardous waste cleanup	7613	1,153.52	-		-		-	
Environmental services		65,151.27	-		-		-	
Unspecified at family level	77.10	77.23	-		-		-	
Environmental management	7710	43,840.28	-		-		-	
Environmental protection	7711	19,273.27	-		-		-	
Pollution tracking and monitoring a	7712	1,804.28	-		-		-	
Pollutants tracking and monitoring	7713	146.72	-		-		-	
Environmental laboratory services	7714	9.48	400.40	0.040/	07.00	0.000/	400.00	0.040/
Transportation, storage, mail services Unspecified at family level		2,407,901.97	123.43	0.01%	87.09	0.00%	128.66	0.01%
Mail and cargo transport	7010	191,754.85 1,009,705.06	107.47	0.010/	- 45.57	0.000/	- 71.46	0.01%
e i	7810 7811		107.47	0.01%	7.00	0.00%	38.64	0.01%
Passenger transport Material packing and handling	7812	793,817.82 43,117.39	-		7.00	0.00%	-	0.00%
Storage	7813	77,174.62	8.65	0.01%	20.11	0.03%	-	
Transport services	7814	257,489.12	5.32	0.00%	8.41	0.00%	-	
Transport services Transportation repair or maintenanc	7818	34,843.11	1.98	0.01%	6.00	0.02%	18.56	0.05%
Management and admin services	7010	1,667,639.19	1.431.69	0.09%	1,929.12	0.12%	124.98	0.01%
Unspecified at family level		283,397.63	0.46	0.00%	27.58	0.01%	- 124.50	0.01/0
Management advisory services	8010	288,617.84	50.55	0.02%	185.76	0.06%	41.39	0.01%
Human resources services	8011	78,902.03	-	0.0270	-	0.0070	-	0.0170
Legal services	8012	4,756.29	-		_		-	
Real estate services	8013	342,778.23	1,299.55	0.38%	1,324.93	0.39%	12.90	0.00%
Marketing and distribution	8014	102,998.51	-		-		11.12	0.01%
Trade policy and services	8015	7,022.87	-		-		-	
Business administration services	8016	551,348.80	81.13	0.01%	390.85	0.07%	59.57	0.01%
Public relations and professional c	8017	7,816.99	-		-		-	
Engineering and research services		998,102.93	696.87	0.07%	924.97	0.09%	1,041.48	0.10%
Unspecified at family level		111,735.76	-		-		-	
Professional engineering services	8110	345,892.45	-		22.33	0.01%	558.24	0.16%
Computer services	8111	339,763.39	649.51	0.19%	819.26	0.24%	268.79	0.08%
Economics	8112	3,306.51	-		-		-	
Statistics	8113	14,000.08	-		-		-	
Manufacturing technologies	8114	31,705.06	-	0.045	-		-	
Earth science services	8115	3,630.24	11.10	0.31%	-	0.000	-	0.1551
Information Technology Service Deli	8116	145,143.14	36.27	0.02%	83.38	0.06%	214.46	0.15%
Biological science services	8117	2,926.31	-	0.000	-	0.0404		
Editorial, design, graphic services		232,418.49	50.73	0.02%	95.24	0.04%	-	
Unspecified at family level	0040	42,685.66	-	0.040/	-	0.540/	-	
Advertising	8210	8,931.13	1.29	0.01%	45.90	0.51%	-	
Writing and translations	8211	98,833.24	30.92	0.03%	39.61	0.04%	-	
Reproduction services	8212 8213	61,317.45	10 50	0.30%	0.72	0.16%	-	
Photographic services Graphic design	8213	6,088.30	18.52 -	0.30%	9.73	0.10%	-	
Professional artists and performers	8214 8215	14,008.37 554.35	- -		-		-	
Public sector related services	U <u>L</u> IU	177,630.70	841.83	0.47%	1,716.97	0.97%	1,197.42	0.67%
Unspecified at family level		90.06	041.03	U.+1 /0	1,7 10.97	0.31 /0	1,137.42	0.01 /8
Utilities	8310	88,048.90	485.69	0.55%	1,278.79	1.45%	942.64	1.07%
	5510	30,0 10.00	100.00	0.0070	.,210.10	1070	0 12.04	



y Total 73,284.41 16,207.33 202,415.66 23,909.39 49,108.25 38,404.14 28,171.04 62,498.52 324.32 478,362.89 1,409.84 444,150.32 5,290.95 23,467.81 879.88 2,766.24 305.39 81.59 10.44 0.43 174,733.74 9,345.89 104,235.73 3,275.93 1,090.71 43,760.81 13,024.67	235.25 120.90 4.44 - - - 4.44 3.75 - - 3.63 - - 0.12 - - 31.98 - -	0.32% 0.75% 0.00% 0.01% 0.00% 0.02% 0.04% 0.02%	95.02 	0.46% 0.63% 0.05% 0.15%	9.66 	% 0.33% 0.06% 0.01% 0.03% 0.04%
16,207.33 202,415.66 23,909.39 49,108.25 38,404.14 28,171.04 62,498.52 324.32 478,362.89 1,409.84 444,150.32 5,290.95 23,467.81 879.88 2,766.24 305.39 81.59 10.44 0.43 174,733.74 9,345.89 104,225.73 3,275.93 1,090.71 43,760.81 13,024.67	120.90 4.44 4.44 3.75 3.63 31.98 31.98	0.75% 0.00% 0.01% 0.00% 0.02%	101.36 95.02 - - 95.02 - - - - - - - - - - - - -	0.63% 0.05% 0.15%	9.87 20.12 - - - 20.12 - - 9.66 - - - - - 46.51	0.06% 0.01% 0.03% 0.00%
202,415.66 23,909.39 49,108.25 38,404.14 28,171.04 62,498.52 324.32 478,362.89 1,409.84 444,150.32 5,290.95 23,467.81 879.88 2,766.24 305.39 81.59 10.44 0.43 174,733.74 9,345.89 104,225.73 3,275.93 1,090.71 43,760.81 13,024.67	4.44 4.44 3.75 3.63 0.12 31.98 31.98	0.00% 0.01% 0.00% 0.02% 0.04%	95.02 - - - 95.02 - - - - - - - - 25.60	0.05%	20.12 - - 20.12 - 9.66 - - 9.66 - - - 46.51	0.01% 0.03% 0.00% 0.04%
23,909.39 49,108.25 38,404.14 28,171.04 62,498.52 324.32 478,362.89 1,409.84 444,150.32 5,290.95 23,467.81 879.88 2,766.24 305.39 81.59 10.44 0.43 174,733.74 9,345.89 104,235.73 3,275.93 1,090.71 43,760.81 13,024.67	4.44 	0.01% 0.00% 0.02% 0.04%	95.02	0.15%	- - 20.12 - 9.66 - - 9.66 - - - - 46.51	0.03% 0.00% 0.04%
49,108.25 38,404.14 28,171.04 62,498.52 324.32 478,362.89 1,409.84 444,150.32 5,290.95 23,467.81 879.88 2,766.24 305.39 81.59 10.44 0.43 174,733.74 9,345.89 104,235.73 3,275.93 1,090.71 43,760.81	- - - 4.44 - - - - 3.63 - - 0.12 - - - - 31.98 - -	0.00% 0.02% 0.04%	95.02 - - - - - - - - - - - 25.60	0.01%	20.12 - 9.66 - - 9.66 - - - - - 46.51	0.00%
38,404.14 28,171.04 62,498.52 324.32 478,362.89 1,409.84 444,150.32 5,290.95 23,467.81 879.88 2,766.24 305.39 81.59 10.44 0,43 174,733.74 9,345.89 104,235.73 3,275.93 1,090.71 43,760.81 13,024.67	3.75 - - 3.63 - - 0.12 - - - 31.98 - -	0.00% 0.02% 0.04%	95.02 - - - - - - - - - - - - -	0.01%	20.12 - 9.66 - - 9.66 - - - - - 46.51	0.00%
28,171.04 62,498.52 324.32 478,362.89 1,409.84 444,150.32 5,290.95 23,467.81 879.88 2,766.24 305.39 81.59 10.44 0.43 174,733.74 9,345.89 104,235.73 3,275.93 1,090.71 43,760.81	3.75 - - 3.63 - - 0.12 - - - 31.98 - -	0.00% 0.02% 0.04%	95.02 - - - - - - - - - - - - -	0.01%	20.12 - 9.66 - - 9.66 - - - - - 46.51	0.00%
62,498.52 324.32 478,362.89 1,409.84 444,150.32 5,290.95 23,467.81 879.88 2,766.24 305.39 81.59 10.44 0.43 174,733.74 9,345.89 104,235.73 3,275.93 1,090.71 43,760.81	4.44 3.75 3.63 - 0.12 - 31.98 - 31.98	0.00% 0.02% 0.04%	95.02	0.01%	20.12 - 9.66 - - 9.66 - - - - - 46.51	0.00%
324.32 478,362.89 1,409.84 444,150.32 5,290.95 23,467.81 879.88 2,766.24 305.39 81.59 10.44 0.43 174,733.74 9,345.89 104,235.73 3,275.93 1,090.71 43,760.81 13,024.67	3.75 - - 3.63 - - 0.12 - - 31.98 - -	0.00% 0.02% 0.04%		0.01%	9.66 - - 9.66 - - - - - 46.51	0.00%
478,362.89 1,409.84 444,150.32 5,290.95 23,467.81 879.88 2,766.24 305.39 81.59 10.44 0.43 174,733.74 9,345.89 104,235.73 3,275.93 1,090.71 43,760.81 13,024.67	3.75 - - 3.63 - 0.12 - - - 31.98 - -	0.02%	- - - - - - - - 25.60		9.66 - - 9.66 - - - - - 46.51	0.04%
1,409.84 444,150.32 5,290.95 23,467.81 879.88 2,766.24 305.39 81.59 10.44 0.43 174,733.74 9,345.89 104,235.73 3,275.93 1,090.71 43,760.81 13,024.67	3.63 - 0.12 - - 31.98 - 31.98	0.02%	- - - - - - - 25.60		- - 9.66 - - - - - - 46.51	0.04%
444,150.32 5,290.95 23,467.81 879.88 2,766.24 305.39 81.59 10.44 0.43 174,733.74 9,345.89 104,235.73 3,275.93 1,090.71 43,760.81 13,024.67	3.63 - 0.12 - - - 31.98 - 31.98	0.04%	25.60		- 9.66 - - - - - - - 46.51	
5,290.95 23,467.81 879.88 2,766.24 305.39 81.59 10.44 0.43 174,733.74 9,345.89 104,235.73 3,275.93 1,090.71 43,760.81 13,024.67	3.63 - 0.12 - - 31.98 - -	0.04%	- - - - - - 25.60		- 9.66 - - - - - - - 46.51	
23,467.81 879.88 2,766.24 305.39 81.59 10.44 0.43 174,733.74 9,345.89 104,235.73 3,275.93 1,090.71 43,760.81 13,024.67	3.63 - 0.12 - - 31.98 - -	0.04%	- - - - - 25.60		9.66 - - - - - - - 46.51	
23,467.81 879.88 2,766.24 305.39 81.59 10.44 0.43 174,733.74 9,345.89 104,235.73 3,275.93 1,090.71 43,760.81 13,024.67	- 0.12 	0.04%	- - - - - 25.60		- - - - - 46.51	
879.88 2,766.24 305.39 81.59 10.44 0.43 174,733.74 9,345.89 104,235.73 3,275.93 1,090.71 43,760.81 13,024.67	- 0.12 	0.04%	- - - 25.60		- - - - - 46.51	
2,766.24 305.39 81.59 10.44 0.43 174,733.74 9,345.89 104,235.73 3,275.93 1,090.71 43,760.81 13,024.67	0.12 - - - 31.98 - 31.98	0.02%	- - - 25.60		- 46.51	0.03%
305.39 81.59 10.44 0.43 174,733.74 9,345.89 104,235.73 3,275.93 1,090.71 43,760.81 13,024.67	0.12 - - - 31.98 - 31.98	0.02%	25.60		46.51	0.03%
81.59 10.44 0.43 174,733.74 9,345.89 104,235.73 3,275.93 1,090.71 43,760.81 13,024.67	31.98 - 31.98 -	0.02%	25.60		46.51	0.03%
10.44 0.43 174,733.74 9,345.89 104,235.73 3,275.93 1,090.71 43,760.81 13,024.67	31.98 31.98		25.60		46.51	0.03%
0.43 174,733.74 9,345.89 104,235.73 3,275.93 1,090.71 43,760.81 13,024.67	31.98 - 31.98 - -		25.60		46.51	0.03%
174,733.74 9,345.89 104,235.73 3,275.93 1,090.71 43,760.81 13,024.67	- 31.98 - -		-			0.03%
9,345.89 104,235.73 3,275.93 1,090.71 43,760.81 13,024.67	- 31.98 - -		-			0.03%
104,235.73 3,275.93 1,090.71 43,760.81 13,024.67	31.98 - -	0.03%			_	
3,275.93 1,090.71 43,760.81 13,024.67	-	0.03%	20.80			0.000/
1,090.71 43,760.81 13,024.67	-			0.02%	32.51	0.03%
43,760.81 13,024.67			4.80	0.15%	14.00	0.43%
13,024.67	_		-		-	
			-		-	
00-00-	-		-		-	
265,967.52	383.69	0.14%	619.19	0.23%	63.19	0.02%
39,073.70	-		_			
37.893.50	303.59	0.80%	276.90	0.73%	63.19	0.17%
132,490.21	80.10	0.06%	342.29	0.26%	-	
55,095.82	-	0.0070	-	0.2070	_	
5.25	_					
55.43	-		-		-	
	-		-		-	
1,353.61		0.000/		0.040/	40.00	0.700/
2,032.94	4.45	0.22%	4.88	0.24%	16.00	0.79%
0.99	-		-		-	
31.71	-		-		-	
2,000.24	4.45	0.22%	4.88	0.24%	16.00	0.80%
513,287.39	115.50	0.02%	46.46	0.01%	167.92	0.03%
25,035.97	-		-		-	
9,079.72	-		-		-	
122,869.14	-		-		-	
356,302,56	115.50	0.03%	46.46	0.01%	167.92	0.05%
	-		-		-	,
	_		_		_	
	-		-			
	-		-		-	
	-		-		-	
			-		-	
,			-		-	
	-		-		-	
	-		-		-	
2,582.49	-		-		-	
17,936.73	-		-		-	
78.50	-		-		-	
7,641.59	-		-		-	
	-		-		-	
	17 16	0.01%	_		_	
348 53						
	-		-		-	
28,768.88	17.16	0.040/	-		-	
28,768.88 19,516.05	17.10	0.0170	-			
	9,079.72 122,869.14 356,302.56 240,768.64 1,655.45 553.03 1,119.00 55,400.89 89,365.08 47,051.16 42,121.94 919.60 2,582.49 17,936.73 78.50 7,641.59 10,216.64 179,993.16 348.53 28,768.88 19,516.05	9,079.72 - 122,869.14 - 356,302.56 115.50 240,768.64 - 1,655.45 - 553.03 - 1,119.00 - 55,400.89 - 89,365.08 - 47,051.16 - 42,121.94 - 919.60 - 2,582.49 - 17,936.73 - 78.50 - 7,641.59 - 10,216.64 - 179,993.16 17.16 348.53 - 28,768.88 -	9,079.72 122,869.14 356,302.56 115.50 0.03% 240,768.64 1,655.45 553.03 1,119.00 55,400.89 89,365.08 47,051.16 42,121.94 919.60 2,582.49 17,936.73 78.50 7,641.59 10,216.64 179,993.16 17.16 348.53 28,768.88 19,516.05	9,079.72	9,079.72 122,869.14	9,079.72



Spand at family lavel (They and USD)	Family	Total	FAO	%	IAEA	%	IFAD	%
Spend at family level (Thousand USD) Live plant and animal material	Family	98,196.63	68,243.11	69.50%	17.69	0.02%	IFAU	%
Unspecified at family level		921.95	- 00,243.11	09.50 /6	17.09	0.02 /6	-	
Live animals	1010	10,284.51	8,046.57	78.24%	-		-	
Animal feed	1010	7,221.51	7,054.73	97.69%	-		_	
Animal containment and habitats	1013	825.96	537.19	65.04%	_		_	
Seeds and bulbs and seedlings and c	1015	43,867.21	42,993.96	98.01%	_		_	
Floriculture and silviculture produ	1016	1,690.95	169.46	10.02%	-		_	
Fertilizers and plant nutrients and	1017	9,598.25	8,982.58	93.59%	17.69	0.18%	_	
Pest control products	1019	23,772.78	458.62	1.93%	-	0.1070	_	
Live plants of high species or vari	1013	6.80		1.5070	_		_	
Fresh cut floral bouquets	1034	6.70	_		-		_	
Mineral and textile materials	1004	11.753.55	100.91	0.86%	_			
Unspecified at family level		118.66	100.51	0.0070				
Minerals and ores and metals	1110	135.91	_		_		_	
Earth and stone	1111	7,158.98	21.40	0.30%				
Non edible plant and forestry produ	1112	3,813.19	37.34	0.98%	_		_	
Non edible animal products	1113	42.63	42.17	98.92%			_	
Fibers and threads and yarns	1115	216.13	42.17	30.32 /0	-		-	
Fabrics and leather materials	1116	227.92			-		-	
			-		-		-	
Alloys	1117	40.12	46,22	0.769/	536,91	0.770/	0.54	0.01%
Chemicals		6,121.91		0.76%		8.77%	0.54	0.01%
Unspecified at family level	4040	1,224.27	46.22	3.78%	-		-	
Explosive materials	1213	410.88	-		-	07.050/	-	0.040/
Elements and gases	1214	1,437.33	-		536.91	37.35%	0.54	0.04%
Additives	1216	2,494.95	-		-		-	
Colorants	1217	15.81	-		-		-	
Waxes and oils	1218	362.50	-		-		-	
Solvents	1219	3.90	-		-		-	
Compounds and mixtures	1235	172.05	-		-		-	
Pharmaceutical drug precursors	1236	0.23	-		-		-	
Resin, rubber, elastomeric material		377.45	341.44	90.46%	-		-	
Unspecified at family level		2.42	-		-		-	
Rubber and elastomers	1310	0.65	-		-		-	
Resins and rosins and other resin d	1311	374.38	341.44	91.20%	-			
Paper materials and products		12,187.56	476.02	3.91%	94.55	0.78%	-	
Paper materials	1410	348.52	-		-		-	
Paper products	1411	10,950.17	473.47	4.32%	94.55	0.86%	-	
Industrial use papers	1412	888.87	2.55	0.29%	-		-	
Fuels and lubricants etc.		589,861.70	1,697.34	0.29%			9.42	0.00%
Unspecified at family level		9,551.15	-		-		-	
Fuels	1510	576,465.59	1,594.14	0.28%	-		9.42	0.00%
Gaseous fuels and additives	1511	573.90	-		-		-	
Lubricants and oils and greases and	1512	3,271.06	103.20	3.15%	-		-	
Mining and well drilling equipment		4,659.57	0.22	0.00%				/
Mining and guarrying machinery and	2010	2,245.34	-		-		-	
Well drilling and operation equipme	2011	1,076.66	0.22	0.02%	-		-	
Oil and gas drilling and exploratio	2012	1,284.00	-		-		_	
Oil and gas operating and productio	2014	53.57	-		-		-	
Farming, fishing equipment		39.964.17	13,814.21	34.57%	310.12	0.78%		
Agricultural and forestry and lands	2110	33,917.90	8,658.67	25.53%	310.12	0.91%	-	
Fishing and aquaculture equipment	2111	6,046.27	5,155.55	85.27%	-		_	
Building and construction machinery		8.643.38	-		-		_	
Unspecified at family level		2,895.63	-		-		-	
Heavy construction machinery and eq	2210	5,747.75	_		-		-	
Industrial manufacturing machinery		13,384.46	914.21	6.83%	-		_	
Unspecified at family level		159.70	-	0.0070	-		-	,
Raw materials processing machinery	2310	2,339.02	-		-		_	
Textile and fabric machinery and ac	2312	1,343.84	_		_		_	
Lapidary machinery and equipment	2313	51.89	_		_		_	
Leatherworking repairing machinery	2314	1,743.36	_		_		_	
Industrial process machinery and eq	2315	903.03	29.89	3.31%	_		_	
Foundry machines and equipment and	2316	27.39		3.0170	-		-	
Industrial food and beverage equipm	2318	1,529.63	884.32	57.81%	<u>-</u>			
Mixers and their parts and accessor	2319	100.08	-	37.0170	_		_	
Mass transfer equipment	2320	418.07					_	
Electronic manufacturing machinery	2321	4.31	-		-		_	
Sawmilling and lumber processing ma	2323	56.40	-		-		-	
Metal cutting machinery and accesso	2324	952.08	-		-		-	
Metal forming machinery and accesso	2324	1,049.87	-		-		-	
Welding and soldering and brazing m	2327	440.76	-		-		-	
	2328						-	
Metal treatment machinery Industrial machine tools	2328	47.86	-		-		-	
		2,111.36	-		-		-	
Wire machinery and equipment	2330	105.82	3,315.26	1 E40/	12.00	0.029/		
Material handling machinery		73,549.32	3,315.26	4.51%	13.98	0.02%	-	
Unspecified at family level	2/10	9,779.97	150.40	1 100/		0.110/	-	
Material handling machinery and equ	2410	12,764.47	150.42	1.18%	13.98	0.11%	-	
Containers and storage	2411	33,147.96	2,549.40	7.69%	-		-	
Packaging materials	2412	4,835.04	202.86	4.20%	-		-	
Industrial refrigeration	2413	6,823.96	401.00	5.88%	-		-	
Packing supplies	2414	6.197.92	11.59	0.19%	- 07.04	0.000/	440.52	0.0494
Motor vehicles and parts		373,728.80	10,270.70	2.75%	97.94	0.03%	148.53	0.04%
Unspecified at family level		44 ED7 44	_		-		-	
	0540	44,507.11	0.007.00	0.4507	o= o :	0.0007	445.00	0.050
Motor vehicles	2510	283,816.91	8,931.08	3.15%	97.94	0.03%	145.39	0.05%
	2510 2511 2512		8,931.08 429.22	3.15% 8.81%	97.94 -	0.03%	145.39 -	0.05%



Spend at family level (Thousand USD) Aircraft	Family 2513	Total 250.72	FAO 19.96	% 7.96%	IAEA	%	IFAD	%
Spacecraft	2515	0.79	19.90	1.5070	-		-	
Non motorized cycles	2516	946.23	122.70	12.97%	-		-	
Transportation components and syste	2517	34,571.66	659.11	1.91%	-		3.14	0.01%
Vehicle bodies and trailers	2518	1,366.60	108.65	7.95%	-		-	
Transportation services equipment	2519	3,046.73	-		-		-	
Aerospace systems and components an	2520	9.47	-		-		_	
Power generation machinery		121,006.93	1,719.08	1.42%	1,613.25	1.33%	7.68	0.01%
Unspecified at family level	2610	3.59	- 506.90	2.450/	-		- 7.60	0.020/
Power sources Batteries and generators and kineti	2610 2611	24,359.32 55,828.49	596.80 1,055.70	2.45% 1.89%	-		7.68 -	0.03%
Electrical wire and cable and harne	2612	9,549.62	66.58	0.70%	-		-	
Power generation	2613	29,652.26	-	0.7070	-		-	
Atomic and nuclear energy machinery	2614	1,613.66	-		1,613.25	99.97%	-	
Tools and general machinery		113,917.45	10,351.31	9.09%				
Unspecified at family level		91,029.25	-		-		-	
Hand tools	2711	21,568.71	10,351.31	47.99%	-		-	
Hydraulic machinery and equipment	2712	733.79	-		-		-	
Pneumatic machinery and equipment	2713	99.29	-		-		-	
Automotive specialty tools Structures, construction components	2714	486.40 197,255.78	4,066.91	2.06%	-		1.35	0.00%
Unspecified at family level		86,660.48	4,000.91	2.00 /0			1.35	0.00%
Structural components and basic sha	3010	7,847.39	123.85	1.58%	-		-	0.0070
Concrete and cement and plaster	3011	8,280.84	20.76	0.25%	-		-	
Roads and landscape	3012	6,096.48	-		-		-	
Structural building products	3013	16,267.37	285.77	1.76%	-		-	
Insulation	3014	434.72			-		-	
Exterior finishing materials	3015	7,808.69	315.66	4.04%	-		-	
Interior finishing materials	3016	1,966.43	9.90	0.50%	-		-	
Doors and windows and glass Plumbing fixtures	3017 3018	1,104.29 832.45	19.72 0.89	1.79% 0.11%	-		-	
Construction and maintenance suppor	3019	2,027.18	-	0.1170	-		-	
Portable Structure Building Compone	3024	4,274.46	-		-		-	
Structural materials	3026	53.654.99	3,290.36	6.13%	-		-	
Manufacturing components		15,437.19	265.37	1.72%	-		1.02	0.01%
Unspecified at family level		0.22	-		-		0.22	100.00%
Forgings Rope and chain and cable and wire a	3113 3115	1.21	116.09	2.92%	-		-	
Hardware	3116	3,980.70 8,295.96	119.79	1.44%	-		-	
Bearings and bushings and wheels an	3117	40.54	-	1.44 /0	-		-	
Packings glands boots and covers	3118	0.18	-		-		-	
Grinding and polishing and smoothin	3119	9.40	-		-		-	
Adhesives and sealants	3120	227.81	1.51	0.66%	-		0.80	0.35%
Paints and primers and finishes	3121	859.19	27.98	3.26%	-		-	
Industrial optics	3124	8.50	-		-		-	
Pneumatic and hydraulic and electri Housings and cabinets and casings	3125 3126	1,910.80 41.07	-		-		-	
Stampings and sheet components	3128	0.89	-		-		-	
Fabricated sheet assemblies	3134	7.53	-		-		-	
Magnets and magnetic materials	3138	2.47	-		-		-	
Machinings	3139	0.37	-		-		-	
Gaskets	3140	17.00	-		-		-	
Seals Electronic components	3141	33.36 3,513.61	-		-		-	
Printed circuits and integrated cir	3210	535.03	-					
Discrete semiconductor devices	3211	1.33	_		-		-	
Passive discrete components	3212	272.25	-		-		-	
Electronic hardware and component p	3213	2,511.34	-		-		-	
Automation control devices and comp	3215	193.66			-		-	
Electrical systems components		73,220.68	605.23	0.83%	-		-	
Unspecified at family level Lamps and lightbulbs and lamp compo	3910	1.58 33,510.72	- 16.66	0.05%	-		-	
Lighting Fixtures and Accessories	3911	7,173.61	14.63	0.03%	-			
Electrical equipment and components	3912	31,751.63	573.94	1.81%	_		_	
Electrical wire management devices	3913	783.15	-		-		-	
Distribution equipment		35,297.91	4,533.31	12.84%	16.85	0.05%	_	
Unspecified at family level		0.31			-		-	
Heating and ventilation and air cir	4010	13,636.07	853.57	6.26%	16.85	0.12%	-	
Fluid and gas distribution Industrial pumps and compressors	4014 4015	691.87 12,788.47	3,011.98	23.55%	-		-	
Industrial filtering and purificati	4016	3,607.07	3,011.90	23.55%	-			
Pipe piping and pipe fittings	4017	4,517.07	667.76	14.78%	-		-	
Tubes tubing and tube fittings	4018	57.05	-		-		-	
Laboratory and testing equipment		113,017.80	5,601.71	4.96%	24,868.83	22.00%	4.22	0.00%
Unspecified at family level	4440	20,107.68	-	E 0001	-	0.0001	-	
Laboratory and scientific equipment	4110	42,425.30	2,283.57	5.38%	1,644.51	3.88%	-	
Measuring and observing and testing Laboratory supplies and fixtures	4111 4112	36,091.52	1,464.35 1,853.79	4.06% 12.88%	12,792.91	35.45% 72.47%	- 4.22	0.03%
Medical equipment	4114	14.393.29 615,732.11	4,150.05	0.67%	10,431.40 1,133.45	0.18%	10.14	0.03%
Unspecified at family level	4.2e	271,504.75	301.68	0.11%	1,155.45	0.1070	- 10.1-	0.0070
Veterinary equipment and supplies	4212	3,752.45	3,743.49	99.76%	-		-	
Medical apparel and textiles	4213	1,115.55	-		-		-	
Patient care and treatment products	4214	49,625.49	-		-		-	
Dental equipment and supplies	4215	774.57	-		-		-	
Dialysis equipment and supplies	4216	0.94	-		-		-	



Mobile medical services products				E10	0/	1050	0/	15.45	0/
Pallette learn and monitoring product Medical facility products Medical dispressite imaging and nut 4219 18,566.44	Spend at family level (Thousand USD)	Family	Total	FAO	%	IAEA	%	IFAD	%
Medical triangly products	Mobile medical services products		76,320.91	98.32	0.13%	-		-	
Medical disgrootic imaging and nucl integrations from party asks for her phy decided integration of the phy decided in the integration of the phy decided in the integration of the phy decided in the phy	Patient exam and monitoring product	4218	18,495.91	-		-		-	
Medical disgrootic imaging and nucl integrations from party asks for her phy decided integration of the phy decided in the integration of the phy decided in the integration of the phy decided in the phy	Medical facility products	4219	18.566.44	_		_		10.14	0.05%
Independent living acids for the phy Intravenous and arterial administra 4222 159,033 1				_		9// 10	27 45%		0.0070
Intervenous and arterial administra 198.31 19.073.34 - -				-		344.10	21.4370	-	
Clinical hunthon	1 3 1 7			-		-		-	
Components for information characteristics Components for information and morturary equipment 4229 38.34.1 -				-		-		-	
Physical and occupational therapy a				-		-		-	
Pestignation and anotherise and result and result and anotherise and result and anotherise and anotherise and result and resul	Orthopedic and prosthetic and sport	4224	211.85	-		189.35	89.38%	-	
Pestignation and anotherise and result and result and anotherise and result and anotherise and anotherise and result and resul	Physical and occupational therapy a	4225	5.04	0.03	0.60%	_		_	
Respiratory and anosthesis and resu 4227 3,081.43 - -		4226		_		_		_	
Medical classining and statilization 4229 1,086.03									
Surgical products					0.440/	-		-	
Medical fraining and education supple 4230 1,023.81 422.73 1,245.47 2,71% 1,729.14 1,023.81 1,023.81 1,025.47 1,029.14					0.44%	-		-	
Wound carse products	Surgical products		1,086.03	-		-		-	
Wound care products	Medical training and education supp	4230	1,023.61	-		_		-	
Tand communications equipment	Wound care products	4231	422.73	-		-		-	
Unspecified at family level 51,903.44 Communication Bevices and Accessor 4319 21,128.09 330.58 1,56% 72.24 0,34% 120.00 0.1 Components for information technolo 4320 42,028.88 183.01 0,37% 2,000.81 1,43% 220.24 0.24% 20.00 0.1 Components for information technolo 4320 42,028.88 183.01 0,37% 2,000.81 1,43% 220.24 0.1 Components for information technolo 4320 43,028.88 1,23% 2,29% 2,000.81 1,43% 220.24 0.1 Components for information technology 4321 43,023.21 43,041.58 2,000.81 1,43% 220.24 0.1 Components for information technology 4322 43,041.68 1,09% 63,313.44 3,38% 338.81 0.0 Components for information technology 4410 43,414.69 1,598.52 1,90% 5,313.34 3,38% 338.81 0.0 Components for information technology 4411 10,702.22 26,26 0,25% 5,313.34 3,38% 338.81 0.0 Components for information technology 4411 3,702.22 26,26 0,25% 5,313.34 3,38% 3,38% 0.0 Components for information technology 4411 3,387.28 1,313.47 2,38% - 2,378.80 0.0 Components for information technology 4411 3,387.28 1,313.44 2,70% - 3,384 3,38% - 3,371 0.0 Components for information technology 4412 3,387.28 1,313.44 2,70% - 3,384 3,38% - 3,371 0.0 Components and the technology 4412 3,387.28 1,313.34 3,38% - 3,378 0.0 Components and technology 4412 3,387.28 1,313.34 3,38% - 3,378 0.0 Components and technology 4412 3,387.28 1,313.34 3,38% - 3,378 0.0 Components and technology 4412 3,387.28 1,313.34 3,38% - 3,				9 419 42	2.05%	12 452 47	2 71%	1 729 14	0.38%
Communications Devices and Accessor 4310 21,128.09 330.58 1.56% 72.34 0.34% 21.00 0.1 Computer Equipment and Accessories 4321 430.122.59 5.871.88 2.99% 2.806.81 1.43% 292.24 0.1 Data Voice or fulfilimedia Network Eq. 4322 101,422.59 1.387.88 2.99% 2.806.81 1.43% 292.24 0.1 Data Voice or fulfilimedia Network Eq. 4322 101,422.59 1.387.88 2.99% 2.806.81 1.43% 292.24 0.1 Data Voice or fulfilimedia Network Eq. 4322 101,422.59 1.387.88 2.99% 2.806.81 1.43% 292.24 0.1 Data Voice or fulfilimedia Network Eq. 4322 101,422.59 1.387.88 2.99% 2.806.81 1.43% 292.24 0.1 Data Voice or fulfilimedia Network Eq. 4322 101,422.59 1.387.88 2.99% 2.806.81 1.43% 2.902.81				3,713.72	2.00/0	12,402.41	2.7 1 /0	1,723.14	0.50 /0
Components for information technolo 4320 24,288.88 183.01 0.67% 2,806.81 1.43% 2992.40 0.10		10.10		-	4.500/	70.04	0.040/	-	0.400/
Computer Equipment and Accessories						72.34	0.34%		0.10%
Data Voice or Multimedia Network Eq. 4322 101,422.09 1,337.89 1,34% 420.88 0.41% - Software 433 364,164,16 1,666,0 2,64% 9,152,46 1,427% 1,286,65 2,000 2,00	Components for information technolo	4320	24,208.98	163.01	0.67%	-		129.26	0.53%
Data Voice or Multimedia Network Eq. 4322 101,422.09 1,357.89 1,34% 420.86 0.41%	Computer Equipment and Accessories	4321	196,122.15	5,871.88	2.99%	2,806.81	1.43%	292.24	0.15%
Software								_	
157,379.21 3,441.53 2,19% 5,313.43 3,38% 332.31 0.2			•					1 206 65	2.01%
Unspecified at family level Office machines and their supplies 4410 84,148.09 1,598.52 1,99% 5,313.34 6,31% 0.05 0.0 0.0 0.0 0.0 0.0 0.0 0.0 0.0 0.		4323							
Office machines and their supplies				3,441.53	2.19%	5,313.34	3.38%		0.21%
Office and desk accessories				-		-			0.25%
Office and desk accessories	Office machines and their supplies	4410	84,148.09	1,598.52	1.90%	5,313.34	6.31%	0.05	0.00%
Office supplies		4411				-			0.03%
Printing photo and AV equipment 16,409.01 443.11 2.70% - 8.89 37.0 Printing and publishing equipment 4510 2,613.63 27.88 1.07% - 24.41 0.3 0.2 0.1 0.2 0.1 0.2 0.1 0.2 0.2 0.1 0.2 0						_			0.76%
Unspecified at family level Printing and publishing equipment 4510 2,813.83 27.88 1.07% - 24.41 0.9 Audio and visual presentation and c 4511 9,332.16 180.92 1.93% - 101.81 1.0 Photographic or filming or video eq 4512 4,024.22 234.31 5.82%		1114							0.70%
Printing and publishing equipment				443.11	2.70%	-			
Audio and visual presentation and c 4511 9.382.16 180.92 1.93% - - - - - - - - -		45.5		-	,	-			37.00%
Photographic or filming or video eq	Printing and publishing equipment	4510	2,613.63	27.88		-		24.41	0.93%
Photographic and recording media 4513 345.78	Audio and visual presentation and c	4511	9,382.16	180.92	1.93%	-		101.81	1.09%
Photographic and recording media 4513 345.78	Photographic or filming or video eg	4512	4.024.22	234.31	5.82%	_		_	
Photographic filmmaking supplies 4514 17.95 1.379.57 1.393% 140.19 0.20% 76.23 0.1						_		_	
Security and safety equipment	3 1								
Unspecified at family level 75.75 - - - - - -		4314		4.000.00	4.000/	440.40	0.000/	=0.00	0.440/
Light weapons and ammunition					1.93%	140.19	0.20%		0.11%
Rockets and subsystems	Unspecified at family level		75.75	-		-		-	
Law enforcement	Light weapons and ammunition	4610	8,744.01	-		-		-	
Law enforcement	Rockets and subsystems	4613	13.39	-		-		-	
Public safety and control 4616 452.17 90.69 20.66% - 0.33 0.05	•			344 25	2 77%	140 19	1 13%	0.79	0.01%
Security surveillance and detection 4617 17,552.48 267.55 1,52% - 75.11 0.4							1.1070		0.01%
Personal safety and protection						-			
Fire protection						-		/5.11	0.43%
Defense and law enforcement and sec 4620 12,513.71 - - -	Personal safety and protection	4618	8,350.64	621.64	7.44%	-		-	
Defense and law enforcement and sec 4620 12,513.71 - - -	Fire protection	4619	3,024.14	55.44	1.83%	-		-	
Workplace safety equipment and supp 4621 1,290.22 - - -		4620		_		_		_	
Military weapon and ammunition disa 4622 7,122,98 - - - - - - - - -									
Cleaning equipment				-		-		-	
Unspecified at family level		4622				-			
Water and wastewafer treatment supp	Cleaning equipment		28,313.84	207.90		-			0.02%
Industrial laundry and dry cleaning	Unspecified at family level		48.12	46.33	96.27%	-		1.79	3.73%
Industrial laundry and dry cleaning	Water and wastewater treatment supp	4710	22.569.12	157 56	0.70%	_		2 51	0.01%
Janitorial equipment				-		_			
Cleaning and ianitorial supplies 4713 3,559,26 - - - - - - - - - - - - - -				4.01	0.220/				
Services industry equipment				4.01	0.2370	-		-	
Institutional food services equipme		4/13		-		-		-	
Vending machines						-		-	
Funeral equipment and materials	Institutional food services equipme	4810	13,562.49	506.37	3.73%	-		-	
Funeral equipment and materials	Vending machines	4811	39.96	_		_		_	
Sports and recreational equipment 170,462.56 132.49 0.08% - 0.10 0.0				_		_		_	
Unspecified at family level Collectibles and awards 4910 2,029.89 23.92 1.18% - 0.10 0.00 Camping and outdoor equipment and a 4912 164,067.13 108.57 0.07% Fishing and hunting equipment 4913 17.06 - Winter sports equipment 4915 36.13 - Field and court sports equipment 4916 488.29 - Gymnastics and boxing equipment 4917 107.18		4010			0.000/			0.40	0.00%
Collectibles and awards				132.49	0.00%				0.00%
Camping and outdoor equipment and a 4912 164,067.13 108.57 0.07%		1010		-	4 4004				0.0101
Fishing and hunting equipment								0.10	0.01%
Fishing and hunting equipment		4912	164,067.13	108.57	0.07%	-			
Winter sports equipment 4915 36.13 - <td< td=""><td></td><td>4913</td><td>17.06</td><td>-</td><td></td><td>-</td><td></td><td>-</td><td></td></td<>		4913	17.06	-		-		-	
Field and court sports equipment	0 0 1 1					-		-	
Gymnastics and boxing equipment 4917 107.18 -									
Target and table games and equipmen 4918 97.95 -						-		-	
Fitness equipment 4920 998.67						-		-	
Other sports 4921 77.95 - - - Sports equipment and accessories 4922 2,528.10 - - - Recreation and playground and swimm 4924 10.28 - - - Food and beverage products 1,891,217.08 136.91 0.01% - 0.04 0.0 Unspecified at family level 1,361,183.19 -				-		-		-	
Other sports 4921 77.95 - - - Sports equipment and accessories 4922 2,528.10 - - - Recreation and playground and swimm 4924 10.28 - - - Food and beverage products 1,891,217.08 136.91 0.01% - 0.04 0.0 Unspecified at family level 1,361,183.19 -	Fitness equipment	4920	998.67			-			
Sports equipment and accessories 4922 2,528.10 - - - -	Other sports	4921	77.95	-		-		-	
Recreation and playground and swimm				-		-		-	
The standard Severage products				<u>-</u>		-		<u>-</u>	
Unspecified at family level 1,361,183.19		7324		420.04	0.049/			0.04	0.000/
Nuts and seeds 5010 1,268.24 - - - Meat and poultry products 5011 974.84 - - - Seafood 5012 8,543.14 - - - Dairy products and eggs 5013 13,197.83 - - - Edible oils and fats 5015 8,598.83 - - - Chocolate and sugars and sweeteners 5016 3,663.88 - - - Seasonings and preservatives 5017 35.79 - - - Bread and bakery products 5018 4,099.17 - - - Prepared and preserved foods 5019 443,400.63 - - - - Beverages 5020 3,050.57 - 0.04 0.04 0.00					0.01%	-		0.04	0.00%
Meat and poultry products 5011 974.84 - - - Seafood 5012 8,543.14 - - - Dairy products and eggs 5013 13,197.83 - - - Edible oils and fats 5015 8,598.83 - - - - Chocolate and sugars and sweeteners 5016 3,663.88 - - - - Seasonings and preservatives 5017 35.79 - - - - Bread and bakery products 5018 4,099.17 - - - - Prepared and preserved foods 5019 443,400.63 - - - - Beverages 5020 3,050.57 - - 0.04 0.04						-		-	
Seafood 5012 8,543.14 - - - Dairy products and eggs 5013 13,197.83 - - - Edible oils and fats 5015 8,598.83 - - - - Chocolate and sugars and sweeteners 5016 3,663.88 - - - - Seasonings and preservatives 5017 35.79 - - - - Bread and bakery products 5018 4,099.17 - - - - Prepared and preserved foods 5019 443,400.63 - - - - Beverages 5020 3,050.57 - - 0.04 0.0	Nuts and seeds	5010	1,268.24			-		-	
Seafood 5012 8,543.14 - - - Dairy products and eggs 5013 13,197.83 - - - Edible oils and fats 5015 8,598.83 - - - - Chocolate and sugars and sweeteners 5016 3,663.88 - - - - Seasonings and preservatives 5017 35.79 - - - - Bread and bakery products 5018 4,099.17 - - - - Prepared and preserved foods 5019 443,400.63 - - - - Beverages 5020 3,050.57 - - 0.04 0.0	Meat and poultry products	5011	974.84	-		-		-	
Dairy products and eggs 5013 13,197.83 - - - Edible oils and fats 5015 8,598.83 - - - Chocolate and sugars and sweeteners 5016 3,663.88 - - - Seasonings and preservatives 5017 35.79 - - - Bread and bakery products 5018 4,099.17 - - - Prepared and preserved foods 5019 443,400.63 - - - - Beverages 5020 3,050.57 - - 0.04 0.0				-		-		-	
Edible oils and fats 5015 8,598.83 - - - Chocolate and sugars and sweeteners 5016 3,663.88 - - - Seasonings and preservatives 5017 35.79 - - - Bread and bakery products 5018 4,099.17 - - - Prepared and preserved foods 5019 443,400.63 - - - - Beverages 5020 3,050.57 - - 0.04 0.0									
Chocolate and sugars and sweeteners 5016 3,663.88 - - - - Seasonings and preservatives 5017 35.79 - - - - Bread and bakery products 5018 4,099.17 - - - - Prepared and preserved foods 5019 443,400.63 - - - - Beverages 5020 3,050.57 - - 0.04 0.0			•	-				-	
Seasonings and preservatives 5017 35.79 - - - - Bread and bakery products 5018 4,099.17 - - - - Prepared and preserved foods 5019 443,400.63 - - - - Beverages 5020 3,050.57 - - 0.04 0.0				-		-		-	
Bread and bakery products 5018 4,099.17 - - - - Prepared and preserved foods 5019 443,400.63 - - - - Beverages 5020 3,050.57 - - 0.04 0.0				-		-		-	
Bread and bakery products 5018 4,099.17 - - - - Prepared and preserved foods 5019 443,400.63 - - - - Beverages 5020 3,050.57 - - 0.04 0.0	Seasonings and preservatives	5017	35.79	-		-		-	
Prepared and preserved foods 5019 443,400.63 - - - - - 0.04				_				_	
Beverages 5020 3,050.57 0.04 0.0									
	·					-		-	0.000/
Lobacco and smoking products and su 5021 42.22 -						-		0.04	0.00%
	Tobacco and smoking products and su	5021	12.23	-		-		-	
Cereal and pulse products 5022 32,506.24	Cereal and pulse products	5022	32,506.24	-		-		-	
Fresh fruits 5030 163.88				-		-		-	
Dried fruit 5032 16.46				_		_		_	

Spend at family level (Thousand USD Dried organic fruit								
) Family	Total _	FAO	%	IAEA	%	IFAD	%
	5033	0.18	-		-		-	
Canned or jarred fruit	5036	19.45	-		-		-	
Canned or jarred organic fruit	5037	39.56	_		_		_	
Fresh fruit purees	5038	1.30						
			<u>-</u>		<u>-</u>		-	
Fresh vegetables	5040	2,953.94	-		-		-	
Organic fresh vegetables	5041	11.37	-		-		-	
Dried vegetables	5042	6,372.55	-		-		-	
Canned or jarred vegetables	5046	361.90	-		-		-	
Canned or jarred organic vegetables	5047	32.26	_		_		_	
Nutritional supplements	5050	709.64	136.91	19.29%	_		_	
			6,878.36	0.24%	209.07	0.01%	_	
Pharmaceuticals, contraceptives, vaccin	ies	2,832,451.84				0.01%	•	
Unspecified at family level		1,897,084.90	915.90	0.05%	-		-	
Amebicides and trichomonacides and	5110	140,208.70	-		-		-	
Antiarrythmics and antianginals and	5112	1,039.55	-		-		-	
Hematolic drugs	5113	3,415.26	-		-		-	
Central nervous system drugs	5114	1,749.82	_		_		_	
Autonomic nervous system drugs	5115		-					
		53.78	-		-		-	
Drugs affecting the respiratory tra	5116	567.83	-		-		-	
Drugs affecting the gastrointestina	5117	834.77	-		-		-	
Hormones and hormone antagonists	5118	37,925.13	-		-		-	
Agents affecting water and electrol	5119	2,999.54	-		-		-	
Immunomodulating drugs	5120	612,146.00	5,962.46	0.97%	-		_	
Drugs affecting the ears, eye, nose	5124	865.68	0,002.10	0.01 70				
			-		-		-	
Adrenergic blocking agents	5126	184.24	-		-		-	
Anaesthetic drugs and related adjun	5127	174.47	-		-		-	
Antibacterials	5128	5,557.04	-		-		-	
Antidepressants	5129	4.31	-		-		-	
Antifungal drugs	5130	464.47	-		-		-	
Antihistamines or H1 blockers	5131	541.96	_		_		_	
			-		-		-	
Antihyperlipidemic and hypocholeste	5132	490.69	-		-		-	
Antipsychotics	5133	0.02	-		-		-	
Antiviral drugs	5134	40,084.26	-		-		-	
Estrogens and progestins and intern	5135	76,909.36	_		_		_	
Controlled substance analgesics	5137	12.41	_		_		_	
Nonsteroidal anti inflammatory drug	5138	663.65						
			-		-		-	
Sympathomimetic or adrenergic drugs	5139	337.58	-		-		-	
Tranquilizers and antimanic and ant	5140	1.68	-		-		-	
Corticosteroids	5142	173.99	-		-		-	
Antihypertensive drugs	5143	7,604.33	_		_		-	
Radiopharmaceuticals and contrast m	5144	222.95	_		209.07	93.78%	_	
			-		203.01	33.7070	-	
Anthelmintics	5145	99.66	-		-		-	
Antiseptics	5147	33.82	-		-		-	
Domestic appliances and electronics		130,116.42	786.97	0.60%	1,233.61	0.95%		
Unspecified at family level		2,940.64	-		-		-	
Floor coverings	5210	2,031.24	_		_		_	
Bedclothes and table and kitchen li	5212	79,574.41	0.42	0.00%				
					-		-	
Window treatments	5213	654.97	10.74	1.64%	-		-	
Domestic appliances	5214	2,785.40	54.35	1.95%	-		-	
		29,054.57	58.88	0.20%	_			
Domestic kitchenware and kitchen su	5215		00.00				-	
Domestic kitchenware and kitchen su				5.07%	1.233.61	9.43%	-	
Domestic kitchenware and kitchen su Consumer electronics	5215 5216	13,075.19	662.60	5.07%	1,233.61	9.43%	0.30	0.00%
Domestic kitchenware and kitchen su Consumer electronics Apparel, luggage and personal care		13,075.19 133,303.03	662.60 500.20	5.07% 0.38%	1,233.61 -	9.43%	0.30	0.00%
Domestic kitchenware and kitchen su Consumer electronics Apparel, luggage and personal care Unspecified at family level	5216	13,075.19 133,303.03 51,445.52	662.60 500.20	0.38%	1,233.61 - -	9.43%	-	0.00%
Domestic kitchenware and kitchen su Consumer electronics Apparel, luggage and personal care Unspecified at family level Clothing	5216 5310	13,075.19 133,303.03 51,445.52 29,783.56	662.60 500.20 - 469.49	0.38% 1.58%	1,233.61 - - -	9.43%	0.30	0.00%
Domestic kitchenware and kitchen su Consumer electronics Apparel, luggage and personal care Unspecified at family level	5216 5310 5311	13,075.19 133,303.03 51,445.52	662.60 500.20	0.38%	1,233.61 - - - -	9.43%	- - -	
Domestic kitchenware and kitchen su Consumer electronics Apparel, luggage and personal care Unspecified at family level Clothing	5216 5310	13,075.19 133,303.03 51,445.52 29,783.56	662.60 500.20 - 469.49	0.38% 1.58%	- :	9.43%	-	
Domestic kitchenware and kitchen su Consumer electronics Apparel, luggage and personal care Unspecified at family level Clothing Footwear Luggage and handbags and packs and	5216 5310 5311 5312	13,075.19 133,303.03 51,445.52 29,783.56 2,443.26 177.36	662.60 500.20 - 469.49 4.42 26.29	0.38% 1.58% 0.18%	- :	9.43%	- - - 0.30	
Domestic kitchenware and kitchen su Consumer electronics Apparel, luggage and personal care Unspecified at family level Clothing Footwear Luggage and handbags and packs and Personal care products	5216 5310 5311 5312 5313	13,075.19 133,303.03 51,445.52 29,783.56 2,443.26 177.36 49,448.19	662.60 500.20 - 469.49 4.42	0.38% 1.58% 0.18%	- :	9.43%	- - -	
Domestic kitchenware and kitchen su Consumer electronics Apparel, luggage and personal care Unspecified at family level Clothing Footwear Luggage and handbags and packs and Personal care products Sewing supplies and accessories	5216 5310 5311 5312	13.075.19 133,303.03 51,445.52 29,783.56 2,443.26 177.36 49,448.19 5.13	662.60 500.20 - 469.49 4.42 26.29	0.38% 1.58% 0.18%	: : : :	9.43%	- - - 0.30 - -	0.17%
Domestic kitchenware and kitchen su Consumer electronics Apparel, luggage and personal care Unspecified at family level Clothing Footwear Luggage and handbags and packs and Personal care products Sewing supplies and accessories Timepieces, jewelry and gemstones	5216 5310 5311 5312 5313	13.075.19 133,303.03 51,445.52 29,783.56 2,443.26 177.36 49,448.19 5.13 76.27	662.60 500.20 - 469.49 4.42 26.29 - -	0.38% 1.58% 0.18%		9.43%	- - - 0.30 - - - 1.02	0.17%
Domestic kitchenware and kitchen su Consumer electronics Apparel, luggage and personal care Unspecified at family level Clothing Footwear Luggage and handbags and packs and Personal care products Sewing supplies and accessories Timepieces, jewelry and gemstones Unspecified at family level	5216 5310 5311 5312 5313 5314	13.075.19 133,303.03 51,445.52 29,783.56 2,443.26 177.36 49,448.19 5.13 76.27 60.64	662.60 500.20 - 469.49 4.42 26.29	0.38% 1.58% 0.18%	: : : :	9.43%	- - 0.30 - - - 1.02	0.17%
Domestic kitchenware and kitchen su Consumer electronics Apparel, luggage and personal care Unspecified at family level Clothing Footwear Luggage and handbags and packs and Personal care products Sewing supplies and accessories Timepieces, jewelry and gemstones Unspecified at family level Timepieces	5216 5310 5311 5312 5313	13.075.19 133,303.03 51,445.52 29,783.56 2,443.26 177.36 49,448.19 5.13 76.27	662.60 500.20 - 469.49 4.42 26.29 - -	0.38% 1.58% 0.18% 14.83%	-		- - - 0.30 - - - 1.02	0.17% 1.33% 6.49%
Domestic kitchenware and kitchen su Consumer electronics Apparel, luggage and personal care Unspecified at family level Clothing Footwear Luggage and handbags and packs and Personal care products Sewing supplies and accessories Timepieces, jewelry and gemstones Unspecified at family level	5216 5310 5311 5312 5313 5314	13.075.19 133,303.03 51,445.52 29,783.56 2,443.26 177.36 49,448.19 5.13 76.27 60.64	662.60 500.20 - 469.49 4.42 26.29 - -	0.38% 1.58% 0.18%	-	9.43%	- - 0.30 - - - 1.02	0.17% 1.33% 6.49%
Domestic kitchenware and kitchen su Consumer electronics Apparel, luggage and personal care Unspecified at family level Clothing Footwear Luggage and handbags and packs and Personal care products Sewing supplies and accessories Timepieces, jewelry and gemstones Unspecified at family level Timepieces Published products	5216 5310 5311 5312 5313 5314	13,075.19 133,303.03 51,445.52 29,783.56 2,443.26 177.36 49,448.19 5.13 76.27 60.64 15.63 90,526.99	662.60 500.20 - 469.49 4.42 26.29 - - -	0.38% 1.58% 0.18% 14.83%	-		- - 0.30 - - - 1.02	0.17% 1.33% 6.49%
Domestic kitchenware and kitchen su Consumer electronics Apparel, luggage and personal care Unspecified at family level Clothing Footwear Luggage and handbags and packs and Personal care products Sewing supplies and accessories Timepieces, jewelry and gemstones Unspecified at family level Timepieces Published products Unspecified at family level	5216 5310 5311 5312 5313 5314	13,075.19 133,303.03 51,445.52 29,783.56 2,443.26 177.36 49,448.19 5.13 76.27 60.64 15.63 90,526.99 54,802.70	662.60 500.20 - 469.49 4.42 26.29 - - - 1,808.53	0.38% 1.58% 0.18% 14.83%	- - - - - - - 1,007.67	1.11%	0.30 - - 1.02 - 1.02 - 5.41	0.17% 1.33% 6.49% 0.01%
Domestic kitchenware and kitchen su Consumer electronics Apparel, luggage and personal care Unspecified at family level Clothing Footwear Luggage and handbags and packs and Personal care products Sewing supplies and accessories Timepieces, jewelry and gemstones Unspecified at family level Timepieces Published products Unspecified at family level Printed media	5216 5310 5311 5312 5313 5314 5411	13,075.19 133,303.03 51,445.52 29,783.56 2,443.26 177.36 49,448.19 5.13 76.27 60.64 15.63 90,526.99 54,802.70 28,968.94	662.60 500.20 - 469.49 4.42 26.29 - - - 1,808.53 - 1,495.88	0.38% 1.58% 0.18% 14.83% 2.00%	-		- 0.30 - - 1.02 - 1.02 5.41	0.17% 1.33% 6.49% 0.01%
Domestic kitchenware and kitchen su Consumer electronics Apparel, luggage and personal care Unspecified at family level Clothing Footwear Luggage and handbags and packs and Personal care products Sewing supplies and accessories Timepieces, jewelry and gemstones Unspecified at family level Timepieces Published products Unspecified at family level Printed media Electronic reference material	5216 5310 5311 5312 5313 5314 5411 5510 5511	13,075.19 133,303.03 51,445.52 29,783.56 2,443.26 177.36 49,448.19 5.13 76.27 60.64 15.63 90,526.99 54,802.70 28,968.94 1,033.91	662.60 500.20 - 469.49 4.42 26.29 - - - 1,808.53 1,495.88 83.06	0.38% 1.58% 0.18% 14.83% 2.00% 5.16% 8.03%	- - - - - - - 1,007.67	1.11%	- 0.30 - 1.02 - 1.02 5.41 - 0.80	0.17% 1.33% 6.49% 0.01% 0.00%
Domestic kitchenware and kitchen su Consumer electronics Apparel, luggage and personal care Unspecified at family level Clothing Footwear Luggage and handbags and packs and Personal care products Sewing supplies and accessories Timepieces, jewelry and gemstones Unspecified at family level Timepieces Published products Unspecified at family level Printed media Electronic reference material Signage and accessories	5216 5310 5311 5312 5313 5314 5411	13.075.19 133,303.03 51,445.52 29,783.56 2,443.26 177.36 49,448.19 5.13 76.27 60.64 15.63 90,526.99 54,802.70 28,968.94 1,033.91 5,721.44	662.60 500.20 - 469.49 4.42 26.29 - - - 1,808.53 - 1,495.88 83.06 229.59	0.38% 1.58% 0.18% 14.83% 2.00% 5.16% 8.03% 4.01%	- - - - - - - 1,007.67	1.11%	- - 0.30 - - 1.02 - 1.02 5.41 - 0.80 - 4.61	0.17% 1.33% 6.49% 0.01% 0.00% 0.08%
Domestic kitchenware and kitchen su Consumer electronics Apparel, luggage and personal care Unspecified at family level Clothing Footwear Luggage and handbags and packs and Personal care products Sewing supplies and accessories Timepieces, jewelry and gemstones Unspecified at family level Timepieces Published products Unspecified at family level Printed media Electronic reference material Signage and accessories Furniture	5216 5310 5311 5312 5313 5314 5411 5510 5511	13,075.19 133,303.03 51,445.52 29,783.56 2,443.26 177.36 49,448.19 5.13 76.27 60.64 15.63 90,526.99 54,802.70 28,968.94 1,033.91 5.721.44 92,147.19	662.60 500.20 - 469.49 4.42 26.29 - - - 1,808.53 1,495.88 83.06	0.38% 1.58% 0.18% 14.83% 2.00% 5.16% 8.03%	- - - - - - - 1,007.67	1.11%	0.30 - 1.02 - 1.02 5.41 - 0.80 - 4.61 216.07	0.17% 1.33% 6.49% 0.01% 0.00% 0.08% 0.23%
Domestic kitchenware and kitchen su Consumer electronics Apparel, luggage and personal care Unspecified at family level Clothing Footwear Luggage and handbags and packs and Personal care products Sewing supplies and accessories Timepieces, jewelry and gemstones Unspecified at family level Timepieces Published products Unspecified at family level Printed media Electronic reference material Signage and accessories Furniture Unspecified at family level	5216 5310 5311 5312 5313 5314 5411 5510 5511 5512	13,075.19 133,303.03 51,445.52 29,783.56 2,443.26 177.36 49,448.19 5.13 76.27 60.64 15.63 90,526.99 54,802.70 28,968.94 1,033.91 5,721.44 92,147.19 361.55	662.60 500.20 	0.38% 1.58% 0.18% 14.83% 2.00% 5.16% 8.03% 4.01% 1.95%	- - - - - - 1,007.67 - 1,007.67 - 390.25	1.11% 3.48% 0.42%	- 0.30 - 1.02 - 1.02 5.41 - 0.80 - 4.61 216.07	0.17% 1.33% 6.49% 0.01% 0.00% 0.08% 0.23% 3.08%
Domestic kitchenware and kitchen su Consumer electronics Apparel, luggage and personal care Unspecified at family level Clothing Footwear Luggage and handbags and packs and Personal care products Sewing supplies and accessories Timepieces, jewelry and gemstones Unspecified at family level Timepieces Published products Unspecified at family level Printed media Electronic reference material Signage and accessories Furniture	5216 5310 5311 5312 5313 5314 5411 5510 5511	13,075.19 133,303.03 51,445.52 29,783.56 2,443.26 177.36 49,448.19 5.13 76.27 60.64 15.63 90,526.99 54,802.70 28,968.94 1,033.91 5.721.44 92,147.19	662.60 500.20 - 469.49 4.42 26.29 - - - 1,808.53 - 1,495.88 83.06 229.59	0.38% 1.58% 0.18% 14.83% 2.00% 5.16% 8.03% 4.01%	- - - - - - - 1,007.67	1.11%	0.30 - 1.02 - 1.02 5.41 - 0.80 - 4.61 216.07	0.17% 1.33% 6.49% 0.01% 0.00% 0.08% 0.23%
Domestic kitchenware and kitchen su Consumer electronics Apparel, luggage and personal care Unspecified at family level Clothing Footwear Luggage and handbags and packs and Personal care products Sewing supplies and accessories Timepieces, jewelry and gemstones Unspecified at family level Timepieces Published products Unspecified at family level Printed media Electronic reference material Signage and accessories Furniture Unspecified at family level Accommodation furniture	5216 5310 5311 5312 5313 5314 5411 5510 5511 5512	13,075.19 133,303.03 51,445.52 29,783.56 2,443.26 177.36 49,448.19 5.13 76.27 60.64 15.63 90,526.99 54,802.70 28,968.94 1,033.91 5,721.44 92,147.19 361.55 75,811.31	662.60 500.20 - 469.49 4.42 26.29 - - - 1,808.53 1,495.88 83.06 229.59 1,801.28	0.38% 1.58% 0.18% 14.83% 2.00% 5.16% 8.03% 4.01% 1.95% 2.28%	- - - - - - 1,007.67 - 1,007.67 - 390.25	1.11% 3.48% 0.42%	0.30 - - 1.02 - 1.02 5.41 - 0.80 - 4.61 216.07 11.15	0.17% 1.33% 6.49% 0.01% 0.00% 0.08% 0.23% 3.08%
Domestic kitchenware and kitchen su Consumer electronics Apparel, luggage and personal care Unspecified at family level Clothing Footwear Luggage and handbags and packs and Personal care products Sewing supplies and accessories Timepieces, jewelry and gemstones Unspecified at family level Timepieces Published products Unspecified at family level Printed media Electronic reference material Signage and accessories Furniture Unspecified at family level Accommodation furniture Commercial and industrial furniture	5216 5310 5311 5312 5313 5314 5411 5510 5511 5512 5610 5611	13,075.19 133,303.03 51,445.52 29,783.56 2,443.26 177.36 49,448.19 5.13 76.27 60.64 15.63 90,526.99 54,802.70 28,968.94 1,033.91 5.721.44 92,147.19 361.55 75,811.31 13,962.64	662.60 500.20 	0.38% 1.58% 0.18% 14.83% 2.00% 5.16% 8.03% 4.01% 1.95% 2.28% 0.01%	- - - - - - 1,007.67 - 1,007.67 - 390.25	1.11% 3.48% 0.42%	0.30 - - 1.02 - 1.02 5.41 - 0.80 - 4.61 216.07 11.15 199.99	0.17% 1.33% 6.49% 0.01% 0.00% 0.08% 0.23% 3.08%
Domestic kitchenware and kitchen su Consumer electronics Apparel, luggage and personal care Unspecified at family level Clothing Footwear Luggage and handbags and packs and Personal care products Sewing supplies and accessories Timepieces, jewelry and gemstones Unspecified at family level Timepieces Published products Unspecified at family level Printed media Electronic reference material Signage and accessories Furniture Unspecified at family level Accommodation furniture Commercial and industrial furniture Classroom and instructional and ins	5216 5310 5311 5312 5313 5314 5411 5510 5511 5512 5610 5611 5612	13,075.19 133,303.03 51,445.52 29,783.56 2,443.26 177.36 49,448.19 5.13 76.27 60.64 15.63 90,526.99 54,802.70 28,968.94 1,033.91 5.721.44 92,147.19 3661.55 75,811.31 13,962.64 1,967.79	662.60 500.20 	0.38% 1.58% 0.18% 14.83% 2.00% 5.16% 8.03% 4.01% 1.95% 2.28%	- - - - - - 1,007.67 - 1,007.67 - 390.25	1.11% 3.48% 0.42%	0.30 - 1.02 - 1.02 5.41 - 0.80 - 4.61 216.07 11.15 199.99	0.17% 1.33% 6.49% 0.01% 0.00% 0.08% 0.23% 3.08%
Domestic kitchenware and kitchen su Consumer electronics Apparel, luggage and personal care Unspecified at family level Clothing Footwear Luggage and handbags and packs and Personal care products Sewing supplies and accessories Timepieces, jewelry and gemstones Unspecified at family level Timepieces Published products Unspecified at family level Printed media Electronic reference material Signage and accessories Furniture Unspecified at family level Accommodation furniture Commercial and industrial furniture Classroom and instructional and ins Merchandising furniture and accesso	5216 5310 5311 5312 5313 5314 5411 5510 5511 5512 5610 5611 5612 5613	13,075.19 133,303.03 51,445.52 29,783.56 2,443.26 177.36 49,448.19 5.13 76.27 60.64 15.63 90,526.99 54,802.70 28,968.94 1,033.91 5,721.44 92,147.19 361.55 75,811.31 13,962.64 1,967.79 25.18	662.60 500.20 469.49 4.42 26.29 - - 1,808.53 1,495.88 83.06 229.59 1,801.28 - 1,731.01 2.05 68.23	0.38% 1.58% 0.18% 14.83% 2.00% 5.16% 8.03% 4.01% 1.95% 2.28% 0.01%	1,007.67 1,007.67 - 390.25	1.11% 3.48% 0.42%	0.30 - 1.02 - 1.02 5.41 - 0.80 - 4.61 216.07 11.15 199.99	0.17% 1.33% 6.49% 0.01% 0.00% 0.08% 0.23% 3.08% 0.26%
Domestic kitchenware and kitchen su Consumer electronics Apparel, luggage and personal care Unspecified at family level Clothing Footwear Luggage and handbags and packs and Personal care products Sewing supplies and accessories Timepieces, jewelry and gemstones Unspecified at family level Timepieces Published products Unspecified at family level Printed media Electronic reference material Signage and accessories Furniture Unspecified at family level Accommodation furniture Commercial and industrial furniture Classroom and instructional and ins Merchandising furniture and accesso Decorative adornments	5216 5310 5311 5312 5313 5314 5411 5510 5511 5512 5610 5611 5612 5613 5614	13,075.19 133,303.03 51,445.52 29,783.56 2,443.26 177.36 49,448.19 5.13 76.27 60.64 15.63 90,526.99 54,802.70 28,968.94 1,033.91 5.721.44 92,147.19 361.55 75,811.31 13,962.64 1,967.79 25.18 18.73	662.60 500.20 - 469.49 4.42 26.29 - - - 1,808.53 1,495.88 83.06 229.59 1,801.28 - 1,731.01 2.05 68.23	0.38% 1.58% 0.18% 14.83% 2.00% 5.16% 8.03% 4.01% 1.95% 2.28% 0.01% 3.47%	- - - - - - 1,007.67 - 1,007.67 - 390.25	1.11% 3.48% 0.42%	0.30 - - 1.02 - 1.02 5.41 - 0.80 - 4.61 216.07 11.15 199.99	0.17% 1.33% 6.49% 0.01% 0.00% 0.08% 0.23% 0.26%
Domestic kitchenware and kitchen su Consumer electronics Apparel, luggage and personal care Unspecified at family level Clothing Footwear Luggage and handbags and packs and Personal care products Sewing supplies and accessories Timepieces, jewelry and gemstones Unspecified at family level Timepieces Published products Unspecified at family level Printed media Electronic reference material Signage and accessories Furniture Unspecified at family level Accommodation furniture Commercial and industrial furniture Classroom and instructional and ins Merchandising furniture and accesso	5216 5310 5311 5312 5313 5314 5411 5510 5511 5512 5610 5611 5612 5613 5614	13,075.19 133,303.03 51,445.52 29,783.56 2,443.26 177.36 49,448.19 5.13 76.27 60.64 15.63 90,526.99 54,802.70 28,968.94 1,033.91 5,721.44 92,147.19 361.55 75,811.31 13,962.64 1,967.79 25.18	662.60 500.20 469.49 4.42 26.29 - - 1,808.53 1,495.88 83.06 229.59 1,801.28 - 1,731.01 2.05 68.23	0.38% 1.58% 0.18% 14.83% 2.00% 5.16% 8.03% 4.01% 1.95% 2.28% 0.01%	1,007.67 1,007.67 - 390.25	1.11% 3.48% 0.42%	0.30 - 1.02 - 1.02 5.41 - 0.80 - 4.61 216.07 11.15 199.99	0.17% 1.33% 6.49% 0.01% 0.00% 0.08% 0.23% 0.26%
Domestic kitchenware and kitchen su Consumer electronics Apparel, luggage and personal care Unspecified at family level Clothing Footwear Luggage and handbags and packs and Personal care products Sewing supplies and accessories Timepieces, jewelry and gemstones Unspecified at family level Timepieces Published products Unspecified at family level Printed media Electronic reference material Signage and accessories Furniture Unspecified at family level Accommodation furniture Commercial and industrial furniture Classroom and instructional and ins Merchandising furniture and accesso Decorative adornments	5216 5310 5311 5312 5313 5314 5411 5510 5511 5512 5610 5611 5612 5613 5614	13,075.19 133,303.03 51,445.52 29,783.56 2,443.26 177.36 49,448.19 5.13 76.27 60.64 15.63 90,526.99 54,802.70 28,968.94 1,033.91 5.721.44 92,147.19 361.55 75,811.31 13,962.64 1,967.79 25.18 18.73	662.60 500.20 - 469.49 4.42 26.29 - - - 1,808.53 1,495.88 83.06 229.59 1,801.28 - 1,731.01 2.05 68.23	0.38% 1.58% 0.18% 14.83% 2.00% 5.16% 8.03% 4.01% 1.95% 2.28% 0.01% 3.47%	- - - - - - 1,007.67 - 1,007.67 - - 390.25 - -	1.11% 3.48% 0.42%	0.30 - - 1.02 - 1.02 5.41 - 0.80 - 4.61 216.07 11.15 199.99	0.17% 1.33% 6.49% 0.01% 0.00% 0.08% 0.23% 0.26%
Domestic kitchenware and kitchen su Consumer electronics Apparel, luggage and personal care Unspecified at family level Clothing Footwear Luggage and handbags and packs and Personal care products Sewing supplies and accessories Timepieces, jewelry and gemstones Unspecified at family level Timepieces Published products Unspecified at family level Printed media Electronic reference material Signage and accessories Furniture Unspecified at family level Accommodation furniture Commercial and industrial furniture Classroom and instructional and ins Merchandising furniture and accesso Decorative adomments Musical instruments and arts and crafts Unspecified at family level	5216 5310 5311 5312 5313 5314 5411 5510 5511 5512 5610 5611 5612 5613 5614	13,075.19 133,303.03 51,445.52 29,783.56 2,443.26 177.36 49,448.19 5.13 76.27 60.64 15.63 90,526.99 54,802.70 28,968.94 1,033.91 5.721.44 92,147.19 361.55 75,811.31 13,962.64 1,967.79 25.18 18.73 96,291.68 83,224.02	662.60 500.20 	0.38% 1.58% 0.18% 14.83% 2.00% 5.16% 8.03% 4.01% 1.95% 2.28% 0.01% 3.47%	- - - - - - 1,007.67 - 1,007.67 - 390.25 - - -	1.11% 3.48% 0.42%	0.30 	0.17% 1.33% 6.49% 0.01% 0.00% 0.23% 3.08% 0.26% 26.31% 0.01%
Domestic kitchenware and kitchen su Consumer electronics Apparel, luggage and personal care Unspecified at family level Clothing Footwear Luggage and handbags and packs and Personal care products Sewing supplies and accessories Timepieces, jewelry and gemstones Unspecified at family level Timepieces Published products Unspecified at family level Printed media Electronic reference material Signage and accessories Funiture Unspecified at family level Accommodation furniture Commercial and industrial furniture Classroom and instructional and ins Merchandising furniture and accesso Decorative adornments Musical instruments and arts and crafts Unspecified at family level Developmental and professional teac	5216 5310 5311 5312 5313 5314 5411 5510 5511 5512 5610 5611 5612 5613 5614	13,075.19 133,303.03 51,445.52 29,783.56 2,443.26 177.36 49,448.19 5.13 76.27 60.64 15.63 90,526.99 54,802.70 28,968.94 1,033.91 5.721.44 92,147.19 361.55 75,811.31 13,962.64 1,967.79 25.18 18.73 96,291.68 83,224.02 9,569.22	662.60 500.20 	0.38% 1.58% 0.18% 14.83% 2.00% 5.16% 8.03% 4.01% 1.95% 2.28% 0.01% 3.47% 0.07% 0.59%	- - - - - - 1,007.67 - - 390.25 - - - - -	1.11% 3.48% 0.42%	0.30 	0.17% 1.33% 6.49% 0.01% 0.00% 0.08% 0.23% 0.26% 26.31% 0.01%
Domestic kitchenware and kitchen su Consumer electronics Apparel, luggage and personal care Unspecified at family level Clothing Footwear Luggage and handbags and packs and Personal care products Sewing supplies and accessories Timepieces, jewelry and gemstones Unspecified at family level Timepieces Published products Unspecified at family level Printed media Electronic reference material Signage and accessories Furniture Unspecified at family level Accommodation furniture Commercial and industrial furniture Classroom and instructional and ins Merchandising furniture and accesso Decorative adornments Musical instruments and arts and crafts Unspecified at family level Developmental and professional teac Arts and crafts equipment and acces	5216 5310 5311 5312 5313 5314 5411 5510 5511 5512 5610 5611 5612 5613 5614	13,075.19 133,303.03 51,445.52 29,783.56 2,443.26 177.36 49,448.19 5.13 76.27 60.64 15.63 90,526.99 54,802.70 28,968.94 1,033.91 5,721.44 92,147.19 361.55 75,811.31 13,962.64 1,967.79 25.18 18.73 96,291.68 83,224.02 9,569.22 162.64	662.60 500.20 	0.38% 1.58% 0.18% 14.83% 2.00% 5.16% 8.03% 4.01% 1.95% 2.28% 0.01% 3.47%	- - - - - - 1,007.67 - 390.25 - - - -	1.11% 3.48% 0.42%	0.30 	0.17% 1.33% 6.49% 0.01% 0.00% 0.08% 0.23% 0.26% 26.31% 0.01%
Domestic kitchenware and kitchen su Consumer electronics Apparel, luggage and personal care Unspecified at family level Clothing Footwear Luggage and handbags and packs and Personal care products Sewing supplies and accessories Timepieces, jewelry and gemstones Unspecified at family level Timepieces Unspecified at family level Printed media Electronic reference material Signage and accessories Furniture Unspecified at family level Accommodation furniture Commercial and industrial furniture Classroom and instructional and ins Merchandising furniture and accesso Decorative adornments Musical instruments and arts and crafts Unspecified at family level Developmental and professional teac Arts and crafts equipment and acces Musical Instruments and parts and a	5216 5310 5311 5312 5313 5314 5411 5510 5511 5512 5610 5611 5612 5613 5614 6010 6012 6013	13,075.19 133,303.03 51,445.52 29,783.56 2,443.26 177.36 49,448.19 5.13 76.27 60.64 15.63 90,526.99 54,802.70 28,968.94 1,033.91 5.721.44 92,147.19 361.55 75,811.31 13,962.64 1,967.79 25.18 18.73 96,291.68 83,224.02 9,569.22 162.64 3,243.52	662.60 500.20 469.49 4.42 26.29 - - 1,808.53 1,495.88 83.06 229.59 1,801.28 - 1,731.01 2.05 68.23 - - 63.25 - 56.59 6.66	0.38% 1.58% 0.18% 14.83% 2.00% 5.16% 8.03% 4.01% 1.95% 2.28% 0.01% 3.47% 0.07% 0.59%	- - - - - - 1,007.67 - 1,007.67 - - 390.25 - - - -	1.11% 3.48% 0.42%	0.30 	0.17% 1.33% 6.49% 0.01% 0.00% 0.08% 0.23% 0.26% 26.31% 0.01%
Domestic kitchenware and kitchen su Consumer electronics Apparel, luggage and personal care Unspecified at family level Clothing Footwear Luggage and handbags and packs and Personal care products Sewing supplies and accessories Timepieces, jewelry and gemstones Unspecified at family level Timepieces Published products Unspecified at family level Printed media Electronic reference material Signage and accessories Furniture Unspecified at family level Accommodation furniture Commercial and industrial furniture Classroom and instructional and ins Merchandising furniture and accesso Decorative adomments Musical instruments and arts and crafts Unspecified at family level Developmental and professional teac Arts and crafts equipment and acces Musical Instruments and parts and a Toys and games	5216 5310 5311 5312 5313 5314 5411 5510 5511 5512 5610 5611 5612 5613 5614	13,075.19 133,303.03 51,445.52 29,783.56 2,443.26 177.36 49,448.19 5.13 76.27 60.64 15.63 90,526.99 54,802.70 28,968.94 1,033.91 5.721.44 92,147.19 361.55 75,811.31 13,962.64 1,967.79 25.18 18.73 96,291.68 83,224.02 9,569.22 162.64 3,243.52 92.28	662.60 500.20 	0.38% 1.58% 0.18% 14.83% 2.00% 5.16% 8.03% 4.01% 1.95% 2.28% 0.01% 3.47% 0.07% 0.59%	- - - - - - 1,007.67 - - 390.25 - - - - -	1.11% 3.48% 0.42%	0.30 	0.17% 1.33% 6.49% 0.01% 0.00% 0.08% 0.23% 0.26% 26.31% 0.01%
Domestic kitchenware and kitchen su Consumer electronics Apparel, luggage and personal care Unspecified at family level Clothing Footwear Luggage and handbags and packs and Personal care products Sewing supplies and accessories Timepieces, jewelry and gemstones Unspecified at family level Timepieces Unspecified at family level Printed media Electronic reference material Signage and accessories Furniture Unspecified at family level Accommodation furniture Commercial and industrial furniture Classroom and instructional and ins Merchandising furniture and accesso Decorative adornments Musical instruments and arts and crafts Unspecified at family level Developmental and professional teac Arts and crafts equipment and acces Musical Instruments and parts and a	5216 5310 5311 5312 5313 5314 5411 5510 5511 5512 5610 5611 5612 5613 5614 6010 6012 6013	13,075.19 133,303.03 51,445.52 29,783.56 2,443.26 177.36 49,448.19 5.13 76.27 60.64 15.63 90,526.99 54,802.70 28,968.94 1,033.91 5.721.44 92,147.19 361.55 75,811.31 13,962.64 1,967.79 25.18 18.73 96,291.68 83,224.02 9,569.22 162.64 3,243.52	662.60 500.20 469.49 4.42 26.29 - - 1,808.53 1,495.88 83.06 229.59 1,801.28 - 1,731.01 2.05 68.23 - - 63.25 - 56.59 6.66	0.38% 1.58% 0.18% 14.83% 2.00% 5.16% 8.03% 4.01% 1.95% 2.28% 0.01% 3.47% 0.07% 0.59%	- - - - - - 1,007.67 - 1,007.67 - - 390.25 - - - -	1.11% 3.48% 0.42%	0.30 	0.17% 1.33% 6.49% 0.01% 0.00% 0.08% 0.23% 0.26% 26.31% 0.01%
Domestic kitchenware and kitchen su Consumer electronics Apparel, luggage and personal care Unspecified at family level Clothing Footwear Luggage and handbags and packs and Personal care products Sewing supplies and accessories Timepieces, jewelry and gemstones Unspecified at family level Timepieces Published products Unspecified at family level Printed media Electronic reference material Signage and accessories Furniture Unspecified at family level Accommodation furniture Commercial and industrial furniture Classroom and instructional and ins Merchandising furniture and accesso Decorative adornments Musical instruments and arts and crafts Unspecified at family level Developmental and professional teac Arts and crafts equipment and acces Musical Instruments and parts and a Toys and games Financial instruments products	5216 5310 5311 5312 5313 5314 5411 5510 5511 5512 5610 5611 5612 5613 5614 6010 6012 6013 6014	13,075.19 133,303.03 51,445.52 29,783.56 2,443.26 177.36 49,448.19 5.13 76.27 60.64 15.63 90,526.99 54,802.70 28,968.94 1,033.91 5,721.44 92,147.19 361.55 75,811.31 13,962.64 1,967.79 25.18 18.73 96,291.68 83,224.02 9,569.22 162.64 3,243.52 92.28 2,766.30	662.60 500.20 	0.38% 1.58% 0.18% 14.83% 2.00% 5.16% 8.03% 4.01% 1.95% 2.28% 0.01% 3.47% 0.07% 0.59%	- - - - - - 1,007.67 - 1,007.67 - - 390.25 - - - -	1.11% 3.48% 0.42%	0.30 	0.17% 1.33% 6.49% 0.01% 0.00% 0.23% 3.08% 0.26% 26.31% 0.01%
Domestic kitchenware and kitchen su Consumer electronics Apparel, luggage and personal care Unspecified at family level Clothing Footwear Luggage and handbags and packs and Personal care products Sewing supplies and accessories Timepieces, jewelry and gemstones Unspecified at family level Timepieces Published products Unspecified at family level Printed media Electronic reference material Signage and accessories Furniture Unspecified at family level Accommodation furniture Commercial and industrial furniture Classroom and instructional and ins Merchandising furniture and accesso Decorative adornments Musical instruments and arts and crafts Unspecified at family level Developmental and professional teac Arts and crafts equipment and acces Musical Instruments and parts and a Toys and games Financial instruments products Bank offered products	5216 5310 5311 5312 5313 5314 5411 5510 5511 5512 5610 5611 5612 5613 5614 6010 6012 6013 6014 6410	13,075.19 133,303.03 51,445.52 29,783.56 2,443.26 49,448.19 5,13 76.27 60.64 15.63 90,526.99 54,802.70 28,968.94 1,033.91 5,721.44 92,147.19 361.55 75,811.31 13,962.64 1,967.79 25.18 18.73 96,291.68 83,224.02 9,569.22 162.64 3,243.52 92.28 2,766.30 0.58	662.60 500.20 - 469.49 4.42 26.29 - - - 1,808.53 1,495.88 83.06 229.59 1,801.28 - 1,731.01 2.05 68.23 - - - 56.59 6.66	0.38% 1.58% 0.18% 14.83% 2.00% 5.16% 8.03% 4.01% 1.95% 2.28% 0.01% 3.47% 0.07% 0.59%	- - - - - - 1,007.67 - - 390.25 - - - - - -	1.11% 3.48% 0.42%	0.30 - - 1.02 - 1.02 5.41 - 0.80 - 4.61 216.07 11.15 199.99 - - 4.93 10.94 - -	0.17% 1.33% 6.49% 0.01% 0.00% 0.23% 3.08% 0.26% 26.31% 0.01%
Domestic kitchenware and kitchen su Consumer electronics Apparel, luggage and personal care Unspecified at family level Clothing Footwear Luggage and handbags and packs and Personal care products Sewing supplies and accessories Timepieces, jewelry and gemstones Unspecified at family level Timepieces Published products Unspecified at family level Printed media Electronic reference material Signage and accessories Furniture Unspecified at family level Accommodation furniture Classroom and instructional and ins Merchandising furniture and accesso Decorative adomments Musical instruments and arts and crafts Unspecified at family level Developmental and professional teac Arts and crafts equipment and acces Musical Instruments and parts and a Toys and games Financial instruments products Bank offered products Securities	5216 5310 5311 5312 5313 5314 5411 5510 5511 5512 5610 5611 5612 5613 5614 6010 6012 6013 6014 6410 6410 6411	13,075.19 133,303.03 51,445.52 29,783.56 2,443.26 177.36 49,448.19 5.13 76.27 60.64 15.63 90,526.99 54,802.70 28,968.94 1,033.91 5,721.44 92,147.19 361.55 75,811.31 13,962.64 1,967.79 25.18 18.73 96,291.68 83,224.02 9,569.22 162.64 3,243.52 92.28 2,766.30 0.58	662.60 500.20 469.49 4.42 26.29 - - 1,808.53 1,495.88 83.06 229.59 1,801.28 - 1,731.01 2.05 68.23 - 56.59 6.66	0.38% 1.58% 0.18% 14.83% 2.00% 5.16% 8.03% 4.01% 1.95% 2.28% 0.01% 3.47% 0.07% 0.59%	- - - - - - 1,007.67 - - 390.25 - - - - - -	1.11% 3.48% 0.42%	0.30 - - 1.02 - 1.02 5.41 - 0.80 - 4.61 216.07 11.15 199.99 - - 4.93 10.94 - -	0.17% 1.33% 6.49% 0.01% 0.00% 0.08% 0.23% 3.08%
Domestic kitchenware and kitchen su Consumer electronics Apparel, luggage and personal care Unspecified at family level Clothing Footwear Luggage and handbags and packs and Personal care products Sewing supplies and accessories Timepieces, jewelry and gemstones Unspecified at family level Timepieces Published products Unspecified at family level Printed media Electronic reference material Signage and accessories Furniture Unspecified at family level Accommodation furniture Commercial and industrial furniture Classroom and instructional and ins Merchandising furniture and accesso Decorative adornments Musical instruments and arts and crafts Unspecified at family level Developmental and professional teac Arts and crafts equipment and acces Musical Instruments and parts and a Toys and games Financial instruments products Bank offered products	5216 5310 5311 5312 5313 5314 5411 5510 5511 5512 5610 5611 5612 5613 5614 6010 6012 6013 6014 6410	13,075.19 133,303.03 51,445.52 29,783.56 2,443.26 49,448.19 5,13 76.27 60.64 15.63 90,526.99 54,802.70 28,968.94 1,033.91 5,721.44 92,147.19 361.55 75,811.31 13,962.64 1,967.79 25.18 18.73 96,291.68 83,224.02 9,569.22 162.64 3,243.52 92.28 2,766.30 0.58	662.60 500.20 - 469.49 4.42 26.29 - - - 1,808.53 1,495.88 83.06 229.59 1,801.28 - 1,731.01 2.05 68.23 - - 63.25 - - - - - - - - - - - - -	0.38% 1.58% 0.18% 14.83% 2.00% 5.16% 8.03% 4.01% 1.95% 2.28% 0.01% 3.47% 0.07% 0.59%	- - - - - - 1,007.67 - - 390.25 - - - - - -	1.11% 3.48% 0.42%	0.30 - - 1.02 - 1.02 5.41 - 0.80 - 4.61 216.07 11.15 199.99 - - 4.93 10.94 - -	0.17% 1.33% 6.49% 0.01% 0.00% 0.23% 3.08% 0.26% 26.31% 0.01%



Spend at family level (Thousand USD)	Family	Total	FAO	%	IAEA	%	IFAD	%
	ганну				IALA	/0		
Farming, fishing, forestry services		31,759.11	13,209.24	41.59%	-		22.54	0.07%
Unspecified at family level		79.22	-		-		-	
Fisheries and aquaculture	7010	1,197.66	796.34	66.49%	_		_	
Horticulture	7011	5,472.71	61.64	1.13%	_		22.54	0.41%
Livestock services	7012	2,149.07	897.30	41.75%				0.1170
					-			
Land and soil preparation and manag	7013	651.31	44.73	6.87%	-		-	
Crop production and management and	7014	3,374.14	2,084.94	61.79%	-		-	
Forestry	7015	1,409.60	863.21	61.24%	-		-	
Wildlife and flora	7016	583.75	52.36	8.97%	_		_	
Water resources development and ove	7017	16,841.64	8,408.73	49.93%	_		_	
	7017			4 3.3370			4.50	0.000/
Mining, oil and gas services		2,392.55	-		-		1.53	0.06%
Mining services	7110	206.14	-		-		-	
Oil and gas exploration services	7111	79.38	-		-		-	
Well drilling and construction serv	7112	2.092.11	-		-		-	
Oil and gas data management and pro	7115	13.40	_		_		_	
Oil and gas well project management	7116	1.53					1.53	100.00%
	7110		40.450.00	4.040/	-	0.040/		
Building and maintenance services		1,185,471.98	19,450.69	1.64%	24,239.75	2.04%	1,066.89	0.09%
Unspecified at family level		296,089.54	-		-		-	
Building and facility maintenance a	7210	328,446.83	5,787.76	1.76%	-		1,028.08	0.31%
Residential building construction s	7211	22,039.85	57.23	0.26%	_		30.90	0.14%
Nonresidential building constructio	7212	313,677.06	9,603.57	3.06%	4,649.71	1.48%	2.75	0.00%
	7214		1,314.17	1.43%	-,0-0.71	1.4070	2.70	0.0070
Heavy construction services		91,776.21				4.4.000/		0.000/
Specialized trade construction and	7215	133,442.50	2,687.97	2.01%	19,590.04	14.68%	5.15	0.00%
Industrial manufacturing services		53,123.60	32.58	0.06%	-		20.97	0.04%
Unspecified at family level		65.42	-		-		-	
Plastic and chemical industries	7310	43.26	-		-		-	
Wood and paper industries	7311	35.53	_				_	
	7313		32.58	3.79%	_		_	
Food and beverage industries		859.50		3.1970	-		-	
Fibers and textiles and fabric indu	7314	133.88	-		-		-	
Manufacturing support services	7315	27,308.35	-		-		20.97	0.08%
Machinery and transport equipment m	7316	19.03	_		_		-	
Manufacture of electrical goods and	7317	4.39	_		_		_	
Machining and processing services	7318	24,654.23						
	7310			OO/	0.400.00	0.050/	007.47	4.040/
Industrial cleaning services		96,211.86	5,350.61	5.56%	3,126.32	3.25%	967.47	1.01%
Unspecified at family level		10.21	-		-		-	
Decontamination services	7610	1,382.77	-		-		-	
Cleaning and janitorial services	7611	80,843.89	4,098.74	5.07%	1,972.80	2.44%	967.25	1.20%
Refuse disposal and treatment	7612	12,821.47	1,251.87	9.76%	.,		0.22	0.00%
Toxic and hazardous waste cleanup	7613		1,201.07	3.7070	1 152 52	100.00%	0.22	0.0070
	7013	1,153.52	4.55.05	0.040/	1,153.52	100.00%	44.00	0.000/
Environmental services		65,151.27	157.67	0.24%	•		41.00	0.06%
Unspecified at family level		77.23	-		-		41.00	53.09%
Environmental management	7710	43,840.28	100.58	0.23%	-		-	
Environmental protection	7711	19,273.27	-		-		-	
	7712	4 004 00	57.09	3.16%	_		-	
Pollution tracking and monitoring a	1112	1.804.28						
Pollution tracking and monitoring a		1,804.28		3.1070			_	
Pollutants tracking and monitoring	7713	146.72	-	3.1070	-		-	
Pollutants tracking and monitoring Environmental laboratory services		146.72 9.48	- -		-	0.400/	-	0.000/
Pollutants tracking and monitoring Environmental laboratory services Transportation, storage, mail services	7713	146.72 9.48 2,407,901.97		1.84%		0.10%	484.16	0.02%
Pollutants tracking and monitoring Environmental laboratory services Transportation, storage, mail services Unspecified at family level	7713 7714	146.72 9.48 2,407,901.97 191,754.85	44,291.93	1.84%	2,440.04 -		- 484.16 6.46	0.00%
Pollutants tracking and monitoring Environmental laboratory services Transportation, storage, mail services	7713	146.72 9.48 2,407,901.97	- -		-	0.10% 0.24%	484.16	
Pollutants tracking and monitoring Environmental laboratory services Transportation, storage, mail services Unspecified at family level	7713 7714	146.72 9.48 2,407,901.97 191,754.85	44,291.93	1.84%	2,440.04 -		- 484.16 6.46	0.00%
Pollutants tracking and monitoring Environmental laboratory services Transportation, storage, mail services Unspecified at family level Mail and cargo transport Passenger transport	7713 7714 7810 7811	146.72 9.48 2,407,901.97 191,754.85 1,009,705.06 793,817.82	44,291.93 - 8,283.30 27,665.47	1.84% 0.82% 3.49%	2,440.04 -		484.16 6.46 216.68	0.00% 0.02%
Pollutants tracking and monitoring Environmental laboratory services Transportation, storage, mail services Unspecified at family level Mail and cargo transport Passenger transport Material packing and handling	7713 7714 7810 7811 7812	146.72 9.48 2,407,901.97 191,754.85 1,009,705.06 793,817.82 43,117.39	- 44,291.93 - 8,283.30 27,665.47 524.35	1.84% 0.82% 3.49% 1.22%	2,440.04 -		484.16 6.46 216.68 259.62	0.00% 0.02%
Pollutants tracking and monitoring Environmental laboratory services Transportation, storage, mail services Unspecified at family level Mail and cargo transport Passenger transport Material packing and handling Storage	7713 7714 7810 7811 7812 7813	146.72 9.48 2,407,901.97 191,754.85 1,009,705.06 793,817.82 43,117.39 77,174.62	44,291.93 - 8,283.30 27,665.47 524.35 285.89	1.84% 0.82% 3.49% 1.22% 0.37%	2,440.04 -		484.16 6.46 216.68 259.62	0.00% 0.02% 0.03%
Pollutants tracking and monitoring Environmental laboratory services Transportation, storage, mail services Unspecified at family level Mail and cargo transport Passenger transport Material packing and handling Storage Transport services	7713 7714 7810 7811 7812 7813 7814	146.72 9.48 2,407,901.97 191,754.85 1,009,705.06 793,817.82 43,117.39 77,174.62 257,489.12	44,291.93 - 8,283.30 27,665.47 524.35 285.89 6,306.08	1.84% 0.82% 3.49% 1.22% 0.37% 2.45%	2,440.04 -		484.16 6.46 216.68 259.62	0.00% 0.02%
Pollutants tracking and monitoring Environmental laboratory services Transportation, storage, mail services Unspecified at family level Mail and cargo transport Passenger transport Material packing and handling Storage Transport services Transportation repair or maintenanc	7713 7714 7810 7811 7812 7813	146.72 9.48 2,407,901.97 191,754.85 1,009,705.06 793,817.82 43,117.39 77,174.62 257,489.12 34,843.11	44,291.93 8,283.30 27,665.47 524.35 285.89 6,306.08 1,226.84	1.84% 0.82% 3.49% 1.22% 0.37% 2.45% 3.52%	2,440.04 - 2,440.04 - - - -	0.24%	484.16 6.46 216.68 259.62 - 1.40	0.00% 0.02% 0.03% 0.00%
Pollutants tracking and monitoring Environmental laboratory services Transportation, storage, mail services Unspecified at family level Mail and cargo transport Passenger transport Material packing and handling Storage Transport services Transportation repair or maintenanc Management and admin services	7713 7714 7810 7811 7812 7813 7814	146.72 9.48 2,407,901.97 191,754.85 1,009,705.06 793,817.82 43,117.39 77,174.62 257,489.12 34,843.11 1,667,639.19	44,291.93 - 8,283.30 27,665.47 524.35 285.89 6,306.08	1.84% 0.82% 3.49% 1.22% 0.37% 2.45%	2,440.04 -		484.16 6.46 216.68 259.62 - 1.40 - 14,277.35	0.00% 0.02% 0.03% 0.00%
Pollutants tracking and monitoring Environmental laboratory services Transportation, storage, mail services Unspecified at family level Mail and cargo transport Passenger transport Material packing and handling Storage Transport services Transportation repair or maintenanc	7713 7714 7810 7811 7812 7813 7814	146.72 9.48 2,407,901.97 191,754.85 1,009,705.06 793,817.82 43,117.39 77,174.62 257,489.12 34,843.11	44,291.93 8,283.30 27,665.47 524.35 285.89 6,306.08 1,226.84	1.84% 0.82% 3.49% 1.22% 0.37% 2.45% 3.52%	2,440.04 - 2,440.04 - - - -	0.24%	484.16 6.46 216.68 259.62 - 1.40	0.00% 0.02% 0.03% 0.00%
Pollutants tracking and monitoring Environmental laboratory services Transportation, storage, mail services Unspecified at family level Mail and cargo transport Passenger transport Material packing and handling Storage Transport services Transportation repair or maintenanc Management and admin services Unspecified at family level	7713 7714 7810 7811 7812 7813 7814	146.72 9.48 2,407,901.97 191,754.85 1,009,705.06 793,817.82 43,117.39 77,174.62 257,489.12 34,843.11 1,667,639.19 283,397.63	44,291.93 8,283.30 27,665.47 524.35 285.89 6,306.08 1,226.84 14,592.57	1.84% 0.82% 3.49% 1.22% 0.37% 2.45% 3.52% 0.88%	2,440.04 2,440.04 - - - - - 3,656.77	0.24%	484.16 6.46 216.68 259.62 - 1.40 - 14,277.35 2.30	0.00% 0.02% 0.03% 0.00% 0.86% 0.00%
Pollutants tracking and monitoring Environmental laboratory services Transportation, storage, mail services Unspecified at family level Mail and cargo transport Passenger transport Material packing and handling Storage Transport services Transportation repair or maintenanc Management and admin services Unspecified at family level Management advisory services	7713 7714 7810 7811 7812 7813 7814 7818	146.72 9.48 2,407,901.97 191,754.85 1,009,705.06 793,817.82 43,117.39 77,174.62 257,489.12 34.843.11 1,667,639.19 283,397.63 288,617.84	44,291.93 8,283.30 27,665.47 524.35 285.89 6,306.08 1,226.84 14,592.57 2,273.07	1.84% 0.82% 3.49% 1.22% 0.37% 2.45% 3.52% 0.88%	2,440.04 2,440.04 - - - 3,656.77 2,035.46	0.24% 0.22% 0.71%	484.16 6.46 216.68 259.62 - 1.40 - 14,277.35 2.30 5,578.42	0.00% 0.02% 0.03% 0.00% 0.86% 0.00% 1.93%
Pollutants tracking and monitoring Environmental laboratory services Transportation, storage, mail services Unspecified at family level Mail and cargo transport Passenger transport Material packing and handling Storage Transport services Transportation repair or maintenanc Management and admin services Unspecified at family level Management advisory services Human resources services	7713 7714 7810 7811 7812 7813 7814 7818	146.72 9.48 2,407,901.97 191,754.85 1,009,705.06 793,817.82 43,117.39 77,174.62 257,489.12 34,843.11 1,667,639.19 283,397.63 288,617.84 78,902.03	44,291.93 8,283.30 27,665.47 524.35 285.89 6,306.08 1,226.84 14,592.57 2,273.07 417.41	1.84% 0.82% 3.49% 1.22% 0.37% 2.45% 3.52% 0.88% 0.79% 0.53%	2,440.04 - 2,440.04 - - - - 3,656.77 - 2,035.46 286.79	0.24%	484.16 6.46 216.68 259.62 - 1.40 - 14,277.35 2.30 5,578.42 3.49	0.00% 0.02% 0.03% 0.00% 0.86% 0.00% 1.93% 0.00%
Pollutants tracking and monitoring Environmental laboratory services Transportation, storage, mail services Unspecified at family level Mail and cargo transport Passenger transport Material packing and handling Storage Transport services Transportation repair or maintenanc Management and admin services Unspecified at family level Management advisory services Human resources services Legal services	7713 7714 7810 7811 7812 7813 7814 7818 8010 8011 8012	146.72 9.48 2,407,901.97 191,754.85 1,009,705.06 793,817.82 43,117.39 77,174.62 257,489.12 34,843.11 1,667,639.19 283,397.63 288,617.84 78,902.03 4,756.29	44,291.93 8,283.30 27,665.47 524.35 285.89 6,306.08 1,226.84 14,592.57 2,273.07 417.41 132.01	1.84% 0.82% 3.49% 1.22% 0.37% 2.45% 3.52% 0.88% 0.79% 0.53% 2.78%	2,440.04 - 2,440.04 - - - 3,656.77 2,035.46 286.79	0.24% 0.22% 0.71% 0.36%	484.16 6.46 216.68 259.62 - 1.40 - 14,277.35 2.30 5.578.42 3.49 144.67	0.00% 0.02% 0.03% 0.00% 0.86% 0.00% 1.93% 0.00% 3.04%
Pollutants tracking and monitoring Environmental laboratory services Transportation, storage, mail services Unspecified at family level Mail and cargo transport Passenger transport Material packing and handling Storage Transport services Transportation repair or maintenanc Management and admin services Unspecified at family level Management advisory services Human resources services Legal services Real estate services	7713 7714 7810 7811 7812 7813 7814 7818 8010 8011 8012 8013	146.72 9.48 2,407,901.97 191,754.85 1,009,705.06 793,817.82 43,117.39 77,174.62 257,489.12 34,843.11 1,667,639.19 283,397.63 288,617.84 78,902.03 4,756.29 342,778.23	44,291.93 8,283.30 27,665.47 524.35 285.89 6,306.08 1,226.84 14,592.57 2,273.07 417.41 132.01 7,664.88	1.84% 0.82% 3.49% 1.22% 0.37% 2.45% 3.52% 0.88% 0.79% 0.53% 2.78% 2.24%	2,440.04 - 2,440.04 - - - - 3,656.77 - 2,035.46 286.79	0.24% 0.22% 0.71%	484.16 6.46 216.68 259.62 - 1.40 - 14,277.35 2.30 5,578.42 3.49 144.67 7,750.57	0.00% 0.02% 0.03% 0.00% 0.86% 0.00% 1.93% 0.00% 3.04% 2.26%
Pollutants tracking and monitoring Environmental laboratory services Transportation, storage, mail services Unspecified at family level Mail and cargo transport Passenger transport Material packing and handling Storage Transport services Transportation repair or maintenanc Management and admin services Unspecified at family level Management advisory services Human resources services Legal services Real estate services Marketing and distribution	7713 7714 7810 7811 7812 7813 7814 7818 8010 8011 8012 8013 8014	146.72 9.48 2,407,901.97 191,754.85 1,009,705.06 793,817.82 43,117.39 77,174.62 257,489.12 34,843.11 1,667,639.19 283,397.63 288,617.84 78,902.03 4,756.29 342,778.23 102,998.51	44,291.93 8,283.30 27,665.47 524.35 285.89 6,306.08 1,226.84 14,592.57 2,273.07 417.41 132.01	1.84% 0.82% 3.49% 1.22% 0.37% 2.45% 3.52% 0.88% 0.79% 0.53% 2.78%	2,440.04 - 2,440.04 - - - 3,656.77 2,035.46 286.79	0.24% 0.22% 0.71% 0.36%	484.16 6.46 216.68 259.62 - 1.40 - 14,277.35 2.30 5.578.42 3.49 144.67	0.00% 0.02% 0.03% 0.00% 0.86% 0.00% 1.93% 0.00% 3.04%
Pollutants tracking and monitoring Environmental laboratory services Transportation, storage, mail services Unspecified at family level Mail and cargo transport Passenger transport Material packing and handling Storage Transport services Transportation repair or maintenanc Management and admin services Unspecified at family level Management advisory services Human resources services Legal services Real estate services	7713 7714 7810 7811 7812 7813 7814 7818 8010 8011 8012 8013	146.72 9.48 2,407,901.97 191,754.85 1,009,705.06 793,817.82 43,117.39 77,174.62 257,489.12 34,843.11 1,667,639.19 283,397.63 288,617.84 78,902.03 4,756.29 342,778.23	44,291.93 8,283.30 27,665.47 524.35 285.89 6,306.08 1,226.84 14,592.57 2,273.07 417.41 132.01 7,664.88	1.84% 0.82% 3.49% 1.22% 0.37% 2.45% 3.52% 0.88% 0.79% 0.53% 2.78% 2.24%	2,440.04 - 2,440.04 - - - 3,656.77 2,035.46 286.79	0.24% 0.22% 0.71% 0.36%	484.16 6.46 216.68 259.62 - 1.40 - 14,277.35 2.30 5,578.42 3.49 144.67 7,750.57	0.00% 0.02% 0.03% 0.00% 0.86% 0.00% 1.93% 0.00% 3.04% 2.26%
Pollutants tracking and monitoring Environmental laboratory services Transportation, storage, mail services Unspecified at family level Mail and cargo transport Passenger transport Material packing and handling Storage Transport services Transportation repair or maintenanc Management and admin services Unspecified at family level Management advisory services Human resources services Legal services Real estate services Marketing and distribution	7713 7714 7810 7811 7812 7813 7814 7818 8010 8011 8012 8013 8014	146.72 9.48 2,407,901.97 191,754.85 1,009,705.06 793,817.82 43,117.39 77,174.62 257,489.12 34,843.11 1,667,639.19 283,397.63 288,617.84 78,902.03 4,756.29 342,778.23 102,998.51	44,291.93 8,283.30 27,665.47 524.35 285.89 6,306.08 1,226.84 14,592.57 2,273.07 417.41 132.01 7,664.88	1.84% 0.82% 3.49% 1.22% 0.37% 2.45% 3.52% 0.88% 0.79% 0.53% 2.78% 2.24%	2,440.04 - 2,440.04 - - - 3,656.77 2,035.46 286.79	0.24% 0.22% 0.71% 0.36%	484.16 6.46 216.68 259.62 - 1.40 - 14,277.35 2.30 5,578.42 3.49 144.67 7,750.57	0.00% 0.02% 0.03% 0.00% 0.86% 0.00% 1.93% 0.00% 3.04% 2.26%
Pollutants tracking and monitoring Environmental laboratory services Transportation, storage, mail services Unspecified at family level Mail and cargo transport Passenger transport Material packing and handling Storage Transport services Transport services Transportation repair or maintenanc Management and admin services Unspecified at family level Management advisory services Human resources services Legal services Real estate services Marketing and distribution Trade policy and services Business administration services	7713 7714 7810 7811 7812 7813 7814 7818 8010 8011 8012 8013 8014 8015 8016	146.72 9.48 2,407,901.97 191,754.85 1,009,705.06 793,817.82 43,117.39 77,174.62 257,489.12 34.843.11 1,667,639.19 283,397.63 288,617.84 78,902.03 4,756.29 342,778.23 102,998.51 7,022.87 551,348.80	44,291.93 8,283.30 27,665.47 524.35 285.89 6,306.08 1,226.84 14,592.57 2,273.07 417.41 132.01 7,664.88 2,426.36 1,133.51	1.84% 0.82% 3.49% 1.22% 0.37% 2.45% 3.52% 0.88% 0.79% 0.53% 2.78% 2.24% 2.36%	2,440.04 2,440.04 	0.24% 0.22% 0.71% 0.36% 0.35%	484.16 6.46 216.68 259.62 1.40 	0.00% 0.02% 0.03% 0.00% 0.86% 0.00% 1.93% 0.00% 3.04% 2.26% 0.47%
Pollutants tracking and monitoring Environmental laboratory services Transportation, storage, mail services Unspecified at family level Mail and cargo transport Passenger transport Material packing and handling Storage Transport services Transport services Transportation repair or maintenanc Management and admin services Unspecified at family level Management advisory services Human resources services Legal services Real estate services Marketing and distribution Trade policy and services Business administration services Public relations and professional c	7713 7714 7810 7811 7812 7813 7814 7818 8010 8011 8012 8013 8014 8015	146.72 9.48 2,407,901.97 191,754.85 1,009,705.06 793,817.82 43,117.39 77,174.62 257,489.12 34.843.11 1,667,639.19 283,397.63 288,617.84 78,902.03 4,756.29 342,778.23 102,998.51 7,022.87 551,348.80 7,816.99	44,291.93 8,283.30 27,665.47 524.35 285.89 6,306.08 1,226.84 14,592.57 2,273.07 417.41 132.01 7,664.88 2,426.36 1,133.51 545.33	1.84% 0.82% 3.49% 1.22% 0.37% 2.45% 3.52% 0.88% 0.79% 0.53% 2.78% 2.24% 2.36% 0.21% 6.98%	2,440.04 - 2,440.04 - - - 3,656.77 2,035.46 286.79 1,213.94	0.24% 0.22% 0.71% 0.36% 0.35% 0.02%	14.277.35 2.30 5.578.42 3.49 144.67 7,750.57 487.40 171.50 139.00	0.00% 0.02% 0.03% 0.00% 0.00% 0.00% 1.93% 0.00% 3.04% 2.26% 0.47% 0.03% 1.78%
Pollutants tracking and monitoring Environmental laboratory services Transportation, storage, mail services Unspecified at family level Mail and cargo transport Passenger transport Material packing and handling Storage Transport services Transportation repair or maintenanc Management and admin services Unspecified at family level Management advisory services Human resources services Legal services Real estate services Marketing and distribution Trade policy and services Business administration services Public relations and professional c Engineering and research services	7713 7714 7810 7811 7812 7813 7814 7818 8010 8011 8012 8013 8014 8015 8016	146.72 9.48 2,407,901.97 191,754.85 1,009,705.06 793,817.82 43,117.39 77,174.62 257,489.12 34,843.11 1,667,639.19 283,397.63 288,617.84 78,902.03 4,756.29 342,778.23 102,998.51 7,022.87 551,348.80 7,816.99 998,102.93	44,291.93 8,283.30 27,665.47 524.35 285.89 6,306.08 1,226.84 14,592.57 2,273.07 417.41 132.01 7,664.88 2,426.36 1,133.51	1.84% 0.82% 3.49% 1.22% 0.37% 2.45% 3.52% 0.88% 0.79% 0.53% 2.78% 2.24% 2.36%	2,440.04 2,440.04 	0.24% 0.22% 0.71% 0.36% 0.35%	14,277.35 2.30 5,578.42 3.49 144.67 7,750.57 487.40 171.50 139.00 9,389.00	0.00% 0.02% 0.03% 0.00% 0.86% 0.00% 1.93% 0.00% 3.04% 2.26% 0.47% 0.03% 1.78% 0.94%
Pollutants tracking and monitoring Environmental laboratory services Transportation, storage, mail services Unspecified at family level Mail and cargo transport Passenger transport Material packing and handling Storage Transport services Transportation repair or maintenanc Management and admin services Unspecified at family level Management advisory services Human resources services Legal services Real estate services Marketing and distribution Trade policy and services Business administration services Public relations and professional c Engineering and research services Unspecified at family level	7713 7714 7810 7811 7812 7813 7814 7818 8010 8011 8012 8013 8014 8015 8016 8017	146.72 9.48 2,407,901.97 191,754.85 1,009,705.06 793,817.82 43,117.39 77,174.62 257,489.12 34,843.11 1,667,639.19 283,397.63 288,617.84 78,902.03 4,756.29 342,778.23 102,998.51 7,022.87 551,348.80 7,816.99 998,102.93 111,735.76	44,291.93 8,283.30 27,665.47 524.35 285.89 6,306.08 1,226.84 14,592.57 2,273.07 417.41 132.01 7,664.88 2,426.36 1,133.51 545.33 15,037.74	1.84% 0.82% 3.49% 1.22% 0.37% 2.45% 3.52% 0.88% 0.79% 0.53% 2.78% 2.24% 2.36% 0.21% 6.98% 1.51%	2,440.04 2,440.04 2,440.04 3,656.77 2,035.46 286.79 1,213.94 120.57 31,919.04	0.24% 0.22% 0.71% 0.36% 0.35% 0.02% 3.20%	14,277.35 2.30 5,578.42 3.49 144.67 7,750.57 487.40 	0.00% 0.02% 0.03% 0.00% 0.86% 0.00% 1.93% 0.00% 3.04% 2.26% 0.47% 0.03% 1.78% 0.94% 0.25%
Pollutants tracking and monitoring Environmental laboratory services Transportation, storage, mail services Unspecified at family level Mail and cargo transport Passenger transport Material packing and handling Storage Transport services Transportation repair or maintenanc Management and admin services Unspecified at family level Management advisory services Human resources services Legal services Real estate services Marketing and distribution Trade policy and services Business administration services Public relations and professional c Engineering and research services Unspecified at family level Professional engineering services	7713 7714 7810 7811 7812 7813 7814 7818 8010 8011 8012 8013 8014 8015 8016 8017	146.72 9.48 2,407,901,97 191,754.85 1,009,705.06 793,817.82 43,117.39 77,174.62 257,489.12 34,843.11 1,667,639.19 283,397.63 288,617.84 78,902.03 4,756.29 342,778.23 102,998.51 7,022.87 551,348.80 7,816.99 998,102.93 111,735.76 345,892.45	44,291.93 8,283.30 27,665.47 524.35 285.89 6,306.08 1,226.84 14,592.57 2,273.07 417.41 132.01 7,664.88 2,426.36 1,133.51 545.33 15,037.74	1.84% 0.82% 3.49% 1.22% 0.37% 2.45% 3.52% 0.88% 0.79% 0.53% 2.78% 2.24% 2.36% 0.21% 6.98% 1.51%	2,440.04 2,440.04 	0.24% 0.22% 0.71% 0.36% 0.35% 0.02% 3.20% 3.33%	484.16 6.46 216.68 259.62 - 1.40 - 14,277.35 2.30 5,578.42 3.49 144.67 7,750.57 487.40 - 171.50 139.00 9,389.00 275.19 0.96	0.00% 0.02% 0.03% 0.00% 0.86% 0.00% 1.93% 0.00% 3.04% 2.26% 0.47% 0.03% 1.78% 0.94% 0.25% 0.00%
Pollutants tracking and monitoring Environmental laboratory services Transportation, storage, mail services Unspecified at family level Mail and cargo transport Passenger transport Material packing and handling Storage Transport services Transportation repair or maintenanc Management and admin services Unspecified at family level Management advisory services Human resources services Legal services Real estate services Marketing and distribution Trade policy and services Business administration services Public relations and professional c Engineering and research services Unspecified at family level	7713 7714 7810 7811 7812 7813 7814 7818 8010 8011 8012 8013 8014 8015 8016 8017	146.72 9.48 2,407,901.97 191,754.85 1,009,705.06 793,817.82 43,117.39 77,174.62 257,489.12 34,843.11 1,667,639.19 283,397.63 288,617.84 78,902.03 4,756.29 342,778.23 102,998.51 7,022.87 551,348.80 7,816.99 998,102.93 111,735.76	44,291.93 8,283.30 27,665.47 524.35 285.89 6,306.08 1,226.84 14,592.57 2,273.07 417.41 132.01 7,664.88 2,426.36 1,133.51 545.33 15,037.74	1.84% 0.82% 3.49% 1.22% 0.37% 2.45% 3.52% 0.88% 0.79% 0.53% 2.78% 2.24% 2.36% 0.21% 6.98% 1.51%	2,440.04 2,440.04 2,440.04 3,656.77 2,035.46 286.79 1,213.94 120.57 31,919.04	0.24% 0.22% 0.71% 0.36% 0.35% 0.02% 3.20%	14,277.35 2.30 5,578.42 3.49 144.67 7,750.57 487.40 	0.00% 0.02% 0.03% 0.00% 0.86% 0.00% 1.93% 0.00% 3.04% 2.26% 0.47% 0.03% 1.78% 0.94% 0.25%
Pollutants tracking and monitoring Environmental laboratory services Transportation, storage, mail services Unspecified at family level Mail and cargo transport Passenger transport Material packing and handling Storage Transport services Transportation repair or maintenanc Management and admin services Unspecified at family level Management advisory services Human resources services Legal services Real estate services Marketing and distribution Trade policy and services Business administration services Public relations and professional c Engineering and research services Unspecified at family level Professional engineering services	7713 7714 7810 7811 7812 7813 7814 7818 8010 8011 8012 8013 8014 8015 8016 8017	146.72 9.48 2,407,901,97 191,754.85 1,009,705.06 793,817.82 43,117.39 77,174.62 257,489.12 34,843.11 1,667,639.19 283,397.63 288,617.84 78,902.03 4,756.29 342,778.23 102,998.51 7,022.87 551,348.80 7,816.99 998,102.93 111,735.76 345,892.45	44,291.93 8,283.30 27,665.47 524.35 285.89 6,306.08 1,226.84 14,592.57 2,273.07 417.41 132.01 7,664.88 2,426.36 1,133.51 545.33 15,037.74	1.84% 0.82% 3.49% 1.22% 0.37% 2.45% 3.52% 0.88% 0.79% 0.53% 2.78% 2.24% 2.36% 0.21% 6.98% 1.51%	2,440.04 2,440.04 	0.24% 0.22% 0.71% 0.36% 0.35% 0.02% 3.20% 3.33%	484.16 6.46 216.68 259.62 - 1.40 - 14,277.35 2.30 5,578.42 3.49 144.67 7,750.57 487.40 - 171.50 139.00 9,389.00 275.19 0.96	0.00% 0.02% 0.03% 0.00% 0.86% 0.00% 1.93% 0.00% 3.04% 2.26% 0.47% 0.03% 1.78% 0.94% 0.25% 0.00%
Pollutants tracking and monitoring Environmental laboratory services Transportation, storage, mail services Unspecified at family level Mail and cargo transport Passenger transport Material packing and handling Storage Transport services Transport services Transportation repair or maintenanc Management and admin services Unspecified at family level Management advisory services Human resources services Legal services Real estate services Real estate services Marketing and distribution Trade policy and services Business administration services Public relations and professional c Engineering and research services Unspecified at family level Professional engineering services Computer services Economics	7713 7714 7810 7811 7812 7813 7814 7818 8010 8011 8012 8013 8014 8015 8016 8017	146.72 9.48 2,407,901.97 191,754.85 1,009,705.06 793,817.82 43,117.39 77,174.62 257,489.12 34,843.11 1,667,639.19 283,397.63 288,617.84 78,902.03 4,756.29 342,778.23 102,998.51 7,022.87 551,348.80 7,816.99 998,102.93 111,735.76 345,892.45 339,763.39 3,306.51	44,291.93 8,283.30 27,665.47 524.35 285.89 6,306.08 1,226.84 14,592.57 2,273.07 417.41 132.01 7,664.88 2,426.36 1,133.51 545.33 15,037.74 229.95 10,186.86 16.82	1.84% 0.82% 3.49% 1.22% 0.37% 2.45% 3.52% 0.88% 0.79% 0.53% 2.78% 2.24% 2.36% 0.21% 6.98% 1.51% 0.07% 3.00% 0.51%	2,440.04 2,440.04 2,440.04 3,656.77 2,035.46 286.79 1,213.94 120.57 31,919.04 11,534.63 13,197.78	0.24% 0.22% 0.71% 0.36% 0.35% 0.02% 3.20% 3.33% 3.88%	1484.16 6.46 216.68 259.62 1.40 14,277.35 2.30 5,578.42 3.49 144.67 7,750.57 487.40 171.50 139.00 9,389.00 275.19 0.96 8,533.06	0.00% 0.02% 0.03% 0.00% 0.86% 0.00% 1.93% 0.00% 3.04% 2.26% 0.47% 0.03% 1.78% 0.94% 0.25% 0.00%
Pollutants tracking and monitoring Environmental laboratory services Transportation, storage, mail services Unspecified at family level Mail and cargo transport Passenger transport Material packing and handling Storage Transport services Transport services Transport services Unspecified at family level Management and admin services Unspecified at family level Management advisory services Human resources services Legal services Real estate services Marketing and distribution Trade policy and services Business administration services Public relations and professional c Engineering and research services Unspecified at family level Professional engineering services Computer services Economics Statistics	7713 7714 7810 7811 7812 7813 7814 7818 8010 8011 8012 8013 8014 8015 8016 8017	146.72 9.48 2,407,901.97 191,754.85 1,009,705.06 793,817.82 43,117.39 77,174.62 257,489.12 34.843.11 1,667,639.19 283,397.63 288,617.84 78,902.03 4,756.29 342,778.23 102,998.51 7,022.87 551,348.80 7,816.99 998,102.93 111,735.76 345,892.45 339,763.39 3,306.51 14,000.08	44,291.93 8,283.30 27,665.47 524.35 285.89 6,306.08 1,226.84 14,592.57 2,273.07 417.41 132.01 7,664.88 2,426.36 1,133.51 545.33 15,037.74 229.95 10,186.86 16.82 123.24	1.84% 0.82% 3.49% 1.22% 0.37% 2.45% 3.52% 0.88% 0.79% 0.53% 2.78% 2.24% 2.36% 0.21% 6.98% 1.51% 0.07% 3.00% 0.51% 0.88%	2,440.04 2,440.04 - 3,656.77 2,035.46 286.79 1,213.94 - 120.57 31,919.04 11,534.63 13,197.78 991.59	0.24% 0.22% 0.71% 0.36% 0.35% 0.02% 3.20% 3.33% 3.88% 7.08%	14,277.35 2.30 5,578.42 3.49 144.67 7,750.57 487.40 171.50 139.00 9,389.00 275.19 0.96 8,533.06	0.00% 0.02% 0.03% 0.00% 0.86% 0.00% 1.93% 0.00% 3.04% 2.26% 0.47% 0.03% 1.78% 0.94% 0.25% 0.00%
Pollutants tracking and monitoring Environmental laboratory services Transportation, storage, mail services Unspecified at family level Mail and cargo transport Passenger transport Material packing and handling Storage Transport services Transportation repair or maintenanc Management and admin services Unspecified at family level Management advisory services Human resources services Legal services Real estate services Marketing and distribution Trade policy and services Business administration services Public relations and professional c Engineering and research services Unspecified at family level Professional engineering services Computer services Economics Statistics Manufacturing technologies	7713 7714 7810 7811 7812 7813 7814 7818 8010 8011 8012 8013 8014 8015 8016 8017	146.72 9.48 2,407,901.97 191,754.85 1,009,705.06 793,817.82 43,117.39 77,174.62 257,489.12 34,843.11 1,667,639.19 283,397.63 288,617.84 78,902.03 4,756.29 342,778.23 102,998.51 7,022.87 551,348.80 7,816.99 998,102.93 111,735.76 345,892.45 339,763.39 3,306.51 14,000.08 31,705.06	44,291.93 8,283.30 27,665.47 524.35 285.89 6,306.08 1,226.84 14,592.57 2,273.07 417.41 132.01 7,664.88 2,426.36 1,133.51 545.33 15,037.74 229.95 10,186.86 16.82 123.24 1,647.09	1.84% 0.82% 3.49% 1.22% 0.37% 2.45% 3.52% 0.88% 0.79% 2.78% 2.24% 2.36% 0.21% 6.98% 1.51% 0.07% 3.00% 0.51% 0.88% 5.20%	2,440.04 2,440.04 - 2,440.04 - 3,656.77 2,035.46 286.79 1,213.94 - 120.57 31,919.04 11,534.63 13,197.78 991.59 4,287.94	0.24% 0.22% 0.71% 0.36% 0.35% 0.02% 3.20% 3.33% 3.88% 7.08% 13.52%	1484.16 6.46 216.68 259.62 1.40 14,277.35 2.30 5,578.42 3.49 144.67 7,750.57 487.40 171.50 139.00 9,389.00 275.19 0.96 8,533.06	0.00% 0.02% 0.03% 0.00% 0.86% 0.00% 1.93% 0.00% 3.04% 2.26% 0.47% 0.03% 1.78% 0.94% 0.25% 0.00%
Pollutants tracking and monitoring Environmental laboratory services Transportation, storage, mail services Unspecified at family level Mail and cargo transport Passenger transport Material packing and handling Storage Transport services Transportation repair or maintenanc Management and admin services Unspecified at family level Management advisory services Human resources services Legal services Real estate services Marketing and distribution Trade policy and services Business administration services Public relations and professional c Engineering and research services Unspecified at family level Professional engineering services Computer services Economics Statistics Manufacturing technologies Earth science services	7713 7714 7810 7811 7812 7813 7814 7818 8010 8011 8012 8013 8014 8015 8016 8017	146.72 9.48 2,407,901,97 191,754.85 1,009,705.06 793,817.82 43,117.39 77,174.62 257,489.12 34,843.11 1,667,639.19 283,397.63 288,617.84 78,902.03 4,756.29 342,778.23 102,998.51 7,022.87 551,348.80 7,816.99 998,102.93 111,735.76 345,892.45 339,763.39 3,306.51 14,000.08 31,705.06 3,630.24	44,291.93 8,283.30 27,665.47 524.35 285.89 6,306.08 1,226.84 14,592.57 2,273.07 417.41 132.01 7,664.88 2,426.36 1,133.51 545.33 15,037.74 229.95 10,186.86 16.82 123.24 1,647.09 28.92	1.84% 0.82% 3.49% 1.22% 0.37% 2.45% 3.52% 0.88% 0.79% 0.53% 2.78% 2.24% 2.36% 0.21% 6.98% 1.51% 0.07% 3.00% 0.51% 0.88% 5.20% 0.80%	2,440.04 2,440.04 2,440.04 3,656.77 2,035.46 286.79 1,213.94 120.57 31,919.04 11,534.63 13,197.78 991.59 4,287.94 1,011.81	0.24% 0.22% 0.71% 0.36% 0.35% 0.02% 3.20% 3.33% 3.88% 7.08% 13.52% 27.87%	484.16 6.46 216.68 259.62 - 1.40 - 14,277.35 2.30 5,578.42 3.49 144.67 7,750.57 487.40 - 171.50 139.00 9,389.00 275.19 0.96 8,533.06	0.00% 0.02% 0.03% 0.00% 0.86% 0.00% 1.93% 0.00% 3.04% 2.26% 0.47% 0.03% 1.78% 0.94% 0.25% 0.00% 2.51%
Pollutants tracking and monitoring Environmental laboratory services Transportation, storage, mail services Unspecified at family level Mail and cargo transport Passenger transport Material packing and handling Storage Transport services Transport services Transportation repair or maintenanc Management and admin services Unspecified at family level Management advisory services Human resources services Legal services Real estate services Marketing and distribution Trade policy and services Business administration services Public relations and professional c Engineering and research services Unspecified at family level Professional engineering services Computer services Economics Statistics Manufacturing technologies Earth science services Information Technology Service Deli	7713 7714 7810 7811 7812 7813 7814 7818 8010 8011 8012 8013 8014 8015 8016 8017 8110 8111 8112 8113 8114 8115 8116	146.72 9.48 2,407,901.97 191,754.85 1,009,705.06 793,817.82 43,117.39 77,174.62 257,489.12 34,843.11 1,667,639.19 283,397.63 288,617.84 78,902.03 4,756.29 342,778.23 342,778.23 102,998.51 7,022.87 551,348.80 7,816.99 998,102.93 111,735.76 345,892.45 339,763.39 3,306.51 14,000.08 31,705.06 3,630.24 145,143.14	44,291.93 8,283.30 27,665.47 524.35 285.89 6,306.08 1,226.84 14,592.57 2,273.07 417.41 132.01 7,664.88 2,426.36 1,133.51 545.33 15,037.74 229.95 10,186.86 16.82 123.24 1,647.09 28.92 114.39	1.84% 0.82% 3.49% 1.22% 0.37% 2.45% 3.52% 0.88% 0.79% 0.53% 2.24% 2.36% 0.21% 6.98% 1.51% 0.07% 3.00% 0.51% 0.88% 5.20% 0.88% 0.88%	2,440.04 2,440.04 - 2,440.04 - 3,656.77 2,035.46 286.79 1,213.94 - 120.57 31,919.04 11,534.63 13,197.78 991.59 4,287.94	0.24% 0.22% 0.71% 0.36% 0.35% 0.02% 3.20% 3.33% 3.88% 7.08% 13.52%	14,277.35 2.30 5,578.42 3.49 144.67 7,750.57 487.40 171.50 139.00 9,389.00 275.19 0.96 8,533.06	0.00% 0.02% 0.03% 0.00% 0.86% 0.00% 1.93% 0.00% 3.04% 2.26% 0.47% 0.03% 1.78% 0.94% 0.25% 0.00%
Pollutants tracking and monitoring Environmental laboratory services Transportation, storage, mail services Unspecified at family level Mail and cargo transport Passenger transport Material packing and handling Storage Transport services Transportation repair or maintenanc Management and admin services Unspecified at family level Management advisory services Human resources services Legal services Real estate services Marketing and distribution Trade policy and services Business administration services Public relations and professional c Engineering and research services Unspecified at family level Professional engineering services Computer services Economics Statistics Manufacturing technologies Earth science services	7713 7714 7810 7811 7812 7813 7814 7818 8010 8011 8012 8013 8014 8015 8016 8017	146.72 9.48 2,407,901.97 191,754.85 1,009,705.06 793,817.82 43,117.39 77,174.62 257,489.12 34.843.11 1,667,639.19 283,397.63 288,617.84 78,902.03 4,756.29 342,778.23 102,998.51 7,022.87 551,348.80 7,816.99 998,102.93 111,735.76 345,892.45 339,763.39 3,306.51 14,000.08 31,705.06 3,630.24 145,143.14 2,926.31	44,291.93 8,283.30 27,665.47 524.35 285.89 6,306.08 1,226.84 14,592.57 2,273.07 417.41 132.01 7,664.88 2,426.36 1,133.51 545.33 15,037.74 229.95 10,186.86 16.82 123.24 1,647.09 28.92 114.39 2,690.47	1.84% 0.82% 3.49% 1.22% 0.37% 2.45% 3.52% 0.88% 0.79% 0.53% 2.24% 2.36% 0.21% 6.98% 1.51% 0.07% 3.00% 0.51% 0.88% 5.20% 0.88% 5.20%	2,440.04 2,440.04 2,440.04 3,656.77 2,035.46 286.79 - 1,213.94 - 120.57 31,919.04 11,534.63 13,197.78 991.59 4,287.94 1,011.81 895.29	0.24% 0.22% 0.71% 0.36% 0.35% 0.02% 3.20% 3.88% 7.08% 13.52% 27.87% 0.62%	484.16 6.46 216.68 259.62 - 1.40 - 14,277.35 2.30 5,578.42 3.49 144.67 7,750.57 487.40 - 171.50 139.00 9,389.00 275.19 0.96 8,533.06 - - -	0.00% 0.02% 0.03% 0.00% 0.00% 0.00% 1.93% 0.00% 3.04% 2.26% 0.47% 0.03% 1.78% 0.94% 0.25% 0.00% 2.51%
Pollutants tracking and monitoring Environmental laboratory services Transportation, storage, mail services Unspecified at family level Mail and cargo transport Passenger transport Material packing and handling Storage Transport services Transport services Transportation repair or maintenanc Management and admin services Unspecified at family level Management advisory services Human resources services Legal services Real estate services Marketing and distribution Trade policy and services Business administration services Public relations and professional c Engineering and research services Unspecified at family level Professional engineering services Computer services Economics Statistics Manufacturing technologies Earth science services Information Technology Service Deli	7713 7714 7810 7811 7812 7813 7814 7818 8010 8011 8012 8013 8014 8015 8016 8017 8110 8111 8112 8113 8114 8115 8116	146.72 9.48 2,407,901.97 191,754.85 1,009,705.06 793,817.82 43,117.39 77,174.62 257,489.12 34,843.11 1,667,639.19 283,397.63 288,617.84 78,902.03 4,756.29 342,778.23 342,778.23 102,998.51 7,022.87 551,348.80 7,816.99 998,102.93 111,735.76 345,892.45 339,763.39 3,306.51 14,000.08 31,705.06 3,630.24 145,143.14	44,291.93 8,283.30 27,665.47 524.35 285.89 6,306.08 1,226.84 14,592.57 2,273.07 417.41 132.01 7,664.88 2,426.36 1,133.51 545.33 15,037.74 229.95 10,186.86 16.82 123.24 1,647.09 28.92 114.39	1.84% 0.82% 3.49% 1.22% 0.37% 2.45% 3.52% 0.88% 0.79% 0.53% 2.24% 2.36% 0.21% 6.98% 1.51% 0.07% 3.00% 0.51% 0.88% 5.20% 0.88% 0.88%	2,440.04	0.24% 0.22% 0.71% 0.36% 0.35% 0.02% 3.20% 3.33% 3.88% 7.08% 13.52% 27.87%	484.16 6.46 216.68 259.62 - 1.40 - 14,277.35 2.30 5,578.42 3.49 144.67 7,750.57 487.40 - 171.50 139.00 9,389.00 275.19 0.96 8,533.06	0.00% 0.02% 0.03% 0.00% 0.86% 0.00% 1.93% 0.00% 3.04% 2.26% 0.47% 0.03% 1.78% 0.94% 0.25% 0.00% 2.51%
Pollutants tracking and monitoring Environmental laboratory services Transportation, storage, mail services Unspecified at family level Mail and cargo transport Passenger transport Material packing and handling Storage Transport services Transport services Transportation repair or maintenanc Management and admin services Unspecified at family level Management advisory services Human resources services Legal services Real estate services Marketing and distribution Trade policy and services Business administration services Public relations and professional c Engineering and research services Unspecified at family level Professional engineering services Computer services Economics Statistics Manufacturing technologies Earth science services Information Technology Service Deli Biological science services Editorial, design, graphic services	7713 7714 7810 7811 7812 7813 7814 7818 8010 8011 8012 8013 8014 8015 8016 8017 8110 8111 8112 8113 8114 8115 8116	146.72 9.48 2,407,901.97 191,754.85 1,009,705.06 793,817.82 43,117.39 77,174.62 257,489.12 34,843.11 1,667,639.19 283,397.63 288,617.84 78,902.03 4,756.29 342,778.23 102,998.51 7,022.87 551,348.80 7,816.99 998,102.93 111,735.76 345,892.45 339,763.39 3,306.51 14,000.08 31,705.06 3,630.24 145,143.14 2,926.31 232,418.49	44,291.93 8,283.30 27,665.47 524.35 285.89 6,306.08 1,226.84 14,592.57 2,273.07 417.41 132.01 7,664.88 2,426.36 1,133.51 545.33 15,037.74 229.95 10,186.86 16.82 123.24 1,647.09 28.92 114.39 2,690.47	1.84% 0.82% 3.49% 1.22% 0.37% 2.45% 3.52% 0.88% 0.79% 0.53% 2.24% 2.36% 0.21% 6.98% 1.51% 0.07% 3.00% 0.51% 0.88% 5.20% 0.88% 5.20%	2,440.04 2,440.04 2,440.04 3,656.77 2,035.46 286.79 - 1,213.94 - 120.57 31,919.04 11,534.63 13,197.78 991.59 4,287.94 1,011.81 895.29	0.24% 0.22% 0.71% 0.36% 0.35% 0.02% 3.20% 3.88% 7.08% 13.52% 27.87% 0.62%	484.16 6.46 216.68 259.62 - 1.40 - 14,277.35 2.30 5,578.42 3.49 144.67 7,750.57 487.40 - 171.50 139.00 9,389.00 275.19 0.96 8,533.06 - - -	0.00% 0.02% 0.03% 0.00% 0.00% 0.00% 1.93% 0.00% 3.04% 2.26% 0.47% 0.03% 1.78% 0.94% 0.25% 0.00% 2.51%
Pollutants tracking and monitoring Environmental laboratory services Transportation, storage, mail services Unspecified at family level Mail and cargo transport Passenger transport Material packing and handling Storage Transport services Transportation repair or maintenanc Management and admin services Unspecified at family level Management advisory services Human resources services Legal services Real estate services Marketing and distribution Trade policy and services Business administration services Public relations and professional c Engineering and research services Computer services Economics Statistics Manufacturing technologies Earth science services Information Technology Service Deli Biological science services Editorial, design, graphic services Unspecified at family level	7713 7714 7810 7811 7812 7813 7814 7818 8010 8011 8012 8013 8014 8015 8016 8017 8110 8111 8112 8113 8114 8115 8116 8117	146.72 9.48 2,407,901.97 191,754.85 1,009,705.06 793,817.82 43,117.39 77,174.62 257,489.12 34,843.11 1,667,639.19 283,397.63 288,617.84 78,902.03 4,756.29 342,778.23 102,998.51 7,022.87 551,348.80 7,816.99 998,102.93 111,735.76 345,892.45 339,763.39 3,306.51 14,000.08 31,705.06 3,630.24 145,143.14 2,926.31 232,418.49 42,685.66	44,291.93 8,283.30 27,665.47 524.35 285.89 6,306.08 1,226.84 14,592.57 2,273.07 417.41 132.01 7,664.88 2,426.36 1,133.51 545.33 15,037.74 229.95 10,186.86 16.82 123.24 1,647.09 28.92 114.39 2,690.47 5,618.51	1.84% 0.82% 3.49% 1.22% 0.37% 2.45% 3.52% 0.88% 0.79% 0.53% 2.78% 2.24% 2.36% 0.21% 6.98% 1.51% 0.07% 3.00% 0.51% 0.88% 5.20% 0.80% 0.80% 0.80% 0.98% 91.94% 2.42%	2,440.04 2,440.04 2,440.04 3,656.77 2,035.46 286.79 - 1,213.94 - 120.57 31,919.04 11,534.63 13,197.78 991.59 4,287.94 1,011.81 895.29	0.24% 0.22% 0.71% 0.36% 0.35% 0.02% 3.20% 3.88% 7.08% 13.52% 27.87% 0.62%	14.277.35 2.30 5,578.42 3.49 144.67 7,750.57 487.40 171.50 139.00 275.19 0.96 8,533.06	0.00% 0.02% 0.03% 0.00% 0.00% 0.00% 1.93% 0.00% 3.04% 2.26% 0.47% 0.03% 1.78% 0.094% 0.25% 0.00% 2.51%
Pollutants tracking and monitoring Environmental laboratory services Transportation, storage, mail services Unspecified at family level Mail and cargo transport Passenger transport Material packing and handling Storage Transport services Transportation repair or maintenanc Management and admin services Unspecified at family level Management advisory services Human resources services Legal services Real estate services Marketing and distribution Trade policy and services Business administration services Public relations and professional c Engineering and research services Computer services Economics Statistics Manufacturing technologies Earth science services Information Technology Service Deli Biological science services Editorial, design, graphic services Unspecified at family level Advertising	7713 7714 7810 7811 7812 7813 7814 7818 8010 8011 8012 8013 8014 8015 8016 8017 8111 8112 8113 8114 8115 8116 8117	146.72 9.48 2,407,901,97 191,754.85 1,009,705.06 793,817.82 43,117.39 77,174.62 257,489.12 34,843.11 1,667,639.19 283,397.63 288,617.84 78,902.03 4,756.29 342,778.23 102,998.51 7,022.87 551,348.80 7,816.99 998,102.93 111,735.76 345,892.45 339,763.39 3,306.51 14,000.08 31,705.06 3,630.24 145,143.14 2,926.31 232,418.49 42,685.66 8,931.13	44,291.93 8,283.30 27,665.47 524.35 285.89 6,306.08 1,226.84 14,592.57 2,273.07 417.41 132.01 7,664.88 2,426.36 1,133.51 545.33 15,037.74 229.95 10,186.86 16.82 123.24 1,647.09 28.92 114.39 2,690.47 5,618.51	1.84% 0.82% 3.49% 1.22% 0.37% 2.45% 3.52% 0.88% 0.79% 0.53% 2.78% 2.24% 2.36% 0.21% 6.98% 1.51% 0.07% 3.00% 0.51% 0.88% 5.20% 0.80% 0.80% 0.80% 0.80% 0.80% 0.80% 0.94% 5.20%	2,440.04 2,440.04 2,440.04 3,656.77 2,035.46 286.79 1,213.94 120.57 31,919.04 11,534.63 13,197.78 991.59 4,287.94 1,011.81 895.29 658.48	0.24% 0.22% 0.71% 0.36% 0.35% 0.02% 3.20% 3.33% 3.88% 7.08% 13.52% 27.87% 0.62% 0.28%	14.277.35 2.30 5,578.42 3.49 144.67 7,750.57 487.40 275.19 0.96 8,533.06 579.78 1,102.84 2.64 132.83	0.00% 0.02% 0.03% 0.00% 0.86% 0.00% 1.93% 0.00% 2.26% 0.47% 0.03% 1.78% 0.94% 0.25% 0.00% 2.51%
Pollutants tracking and monitoring Environmental laboratory services Transportation, storage, mail services Unspecified at family level Mail and cargo transport Passenger transport Material packing and handling Storage Transport services Transportation repair or maintenanc Management and admin services Unspecified at family level Management advisory services Human resources services Legal services Real estate services Marketing and distribution Trade policy and services Business administration services Public relations and professional c Engineering and research services Unspecified at family level Professional engineering services Computer services Economics Statistics Manufacturing technologies Earth science services Information Technology Service Deli Biological science services Unspecified at family level Advertising Writing and translations	7713 7714 7810 7811 7812 7813 7814 7818 8010 8011 8012 8013 8014 8015 8016 8017 8111 8112 8113 8114 8115 8116 8117	146.72 9.48 2,407,901,97 191,754.85 1,009,705.06 793,817.82 43,117.39 77,174.62 257,489.12 34,843.11 1,667,639.19 283,397.63 288,617.84 78,902.03 4,756.29 342,778.23 102,998.51 7,022.87 551,348.80 7,816.99 998,102.93 111,735.76 345,892.45 339,763.39 3,306.51 14,000.08 31,705.06 3,630.24 145,143.14 2,926.31 232,418.49 42,685.66 8,931.13 98,833.24	44,291.93 8,283.30 27,665.47 524.35 285.89 6,306.08 1,226.84 14,592.57 2,273.07 417.41 132.01 7,664.88 2,426.36 1,133.51 545.33 15,037.74 229.95 10,186.86 16.82 123.24 1,647.09 28.92 114.39 2,690.47 5,618.51 446.36 1,307.68	1.84% 0.82% 3.49% 1.22% 0.37% 2.45% 3.52% 0.88% 0.79% 0.53% 2.24% 2.36% 0.21% 6.98% 1.51% 0.07% 3.00% 0.51% 0.88% 5.20% 0.88% 5.20% 0.88% 5.20% 0.88% 5.20% 0.88% 5.20% 0.88% 5.20% 0.80% 0.80% 1.32%	2,440.04	0.24% 0.22% 0.71% 0.36% 0.35% 0.02% 3.20% 3.33% 3.88% 7.08% 13.52% 27.87% 0.62% 0.28%	484.16 6.46 216.68 259.62 - 1.40 - 14,277.35 2.30 5,578.42 3.49 144.67 7,750.57 487.40 - 171.50 139.00 275.19 0.96 8,533.06 - - - - - 1,102.84 2.64 132.83 513.08	0.00% 0.02% 0.03% 0.00% 0.86% 0.00% 1.93% 0.00% 3.04% 2.26% 0.47% 0.03% 1.78% 0.25% 0.00% 2.51%
Pollutants tracking and monitoring Environmental laboratory services Transportation, storage, mail services Unspecified at family level Mail and cargo transport Passenger transport Material packing and handling Storage Transport services Transportation repair or maintenanc Management and admin services Unspecified at family level Management advisory services Human resources services Legal services Real estate services Marketing and distribution Trade policy and services Business administration services Public relations and professional c Engineering and research services Unspecified at family level Professional engineering services Computer services Economics Statistics Manufacturing technologies Earth science services Information Technology Service Deli Biological science services Unspecified at family level Advertising Writing and translations Reproduction services	7713 7714 7810 7811 7812 7813 7814 7818 8010 8011 8012 8013 8014 8015 8016 8017 8111 8112 8113 8114 8115 8116 8117	146.72 9.48 2,407,901.97 191,754.85 1,009,705.06 793,817.82 43,117.39 77,174.62 257,489.12 34,843.11 1,667,639.19 283,397.63 288,617.84 78,902.03 4,756.29 342,778.23 102,998.51 7,022.87 551,348.80 7,816.99 998,102.93 111,735.76 345,892.45 339,763.39 3,306.51 14,000.08 31,705.06 3,630.24 145,143.14 2,926.31 232,418.49 42,685.66 8,931.13 98,833.24 61,317.45	44,291.93 8,283.30 27,665.47 524.35 285.89 6,306.08 1,226.84 14,592.57 2,273.07 417.41 132.01 7,664.88 2,426.36 1,133.51 545.33 15,037.74 229.95 10,186.86 16.82 123.24 1,647.09 28.92 114.39 2,690.47 5,618.51 446.36 1,307.68 2,715.38	1.84% 0.82% 3.49% 1.22% 0.37% 2.45% 3.52% 0.88% 0.79% 0.53% 2.24% 2.36% 0.21% 6.98% 1.51% 0.07% 3.00% 0.51% 0.88% 5.20% 0.88%	2,440.04 2,440.04 2,440.04 3,656.77 2,035.46 286.79 1,213.94 120.57 31,919.04 11,534.63 13,197.78 991.59 4,287.94 1,011.81 895.29 658.48 22.02 72.31	0.24% 0.22% 0.71% 0.36% 0.35% 0.02% 3.20% 3.38% 7.08% 13.52% 27.87% 0.62% 0.28% 0.02% 0.12%	484.16 6.46 216.68 259.62 - 1.40 - 14,277.35 2.30 5,578.42 3.49 144.67 7,750.57 487.40 - 171.50 139.00 275.19 0.96 8,533.06 - - - - - 1,102.84 2.64 132.83 513.08 368.50	0.00% 0.02% 0.03% 0.00% 0.00% 0.00% 1.93% 0.00% 3.04% 2.26% 0.47% 0.03% 1.78% 0.94% 0.25% 0.00% 2.51% 0.40% 0.40% 0.47% 0.60%
Pollutants tracking and monitoring Environmental laboratory services Transportation, storage, mail services Unspecified at family level Mail and cargo transport Passenger transport Material packing and handling Storage Transport services Transportation repair or maintenanc Management and admin services Unspecified at family level Management advisory services Human resources services Legal services Real estate services Marketing and distribution Trade policy and services Business administration services Public relations and professional c Engineering and research services Unspecified at family level Professional engineering services Computer services Economics Statistics Manufacturing technologies Earth science services Information Technology Service Deli Biological science services Unspecified at family level Advertising Writing and translations Reproduction services Photographic services	7713 7714 7810 7811 7812 7813 7814 7818 8010 8011 8012 8013 8014 8015 8016 8017 8111 8112 8113 8114 8115 8116 8117	146.72 9.48 2,407,901.97 191,754.85 1,009,705.06 793,817.82 43,117.39 77,174.62 257,489.12 34,843.11 1,667,639.19 283,397.63 288,617.84 78,902.03 4,756.29 342,778.23 102,998.51 7,022.87 551,348.80 7,816.99 998,102.93 111,735.76 345,892.45 339,763.39 3,306.51 14,000.08 31,705.06 3,630.24 145,143.14 2,926.31 232,418.49 42,685.66 8,931.13 98,833.24 61,317.45 6,088.30	44,291.93 8,283.30 27,665.47 524.35 285.89 6,306.08 1,226.84 14,592.57 2,273.07 417.41 132.01 7,664.88 2,426.36 1,133.51 545.33 15,037.74 229.95 10,186.86 16.82 123.24 1,647.09 28.92 114.39 2,690.47 5,618.51 446.36 1,307.68 2,715.38 946.69	1.84% 0.82% 3.49% 1.22% 0.37% 2.45% 3.52% 0.88% 0.79% 0.53% 2.78% 2.24% 2.36% 0.21% 6.98% 1.51% 0.07% 3.00% 0.51% 0.88% 5.20% 0.80% 0.80% 0.80% 0.80% 0.80% 1.32% 4.43% 1.55%	2,440.04	0.24% 0.22% 0.71% 0.36% 0.35% 0.02% 3.20% 3.33% 3.88% 7.08% 13.52% 27.87% 0.62% 0.28%	484.16 6.46 216.68 259.62 - 1.40 - 14,277.35 2.30 5,578.42 3.49 144.67 7,750.57 487.40 - 171.50 139.00 9,389.00 275.19 0.96 8,533.06 1,102.84 2.64 132.83 513.08 368.50 84.85	0.00% 0.02% 0.03% 0.00% 0.00% 1.93% 0.00% 3.04% 2.26% 0.47% 0.03% 1.78% 0.25% 0.00% 2.51% 0.40% 0.47% 0.14% 0.14% 0.149% 0.52% 0.60% 1.39%
Pollutants tracking and monitoring Environmental laboratory services Transportation, storage, mail services Unspecified at family level Mail and cargo transport Passenger transport Material packing and handling Storage Transport services Transportation repair or maintenanc Management and admin services Unspecified at family level Management advisory services Human resources services Legal services Real estate services Marketing and distribution Trade policy and services Business administration services Public relations and professional c Engineering and research services Unspecified at family level Professional engineering services Computer services Economics Statistics Manufacturing technologies Earth science services Information Technology Service Deli Biological science services Unspecified at family level Advertising Writing and translations Reproduction services	7713 7714 7810 7811 7812 7813 7814 7818 8010 8011 8012 8013 8014 8015 8016 8017 8111 8112 8113 8114 8115 8116 8117	146.72 9.48 2,407,901.97 191,754.85 1,009,705.06 793,817.82 43,117.39 77,174.62 257,489.12 34,843.11 1,667,639.19 283,397.63 288,617.84 78,902.03 4,756.29 342,778.23 102,998.51 7,022.87 551,348.80 7,816.99 998,102.93 111,735.76 345,892.45 339,763.39 3,306.51 14,000.08 31,705.06 3,630.24 145,143.14 2,926.31 232,418.49 42,685.66 8,931.13 98,833.24 61,317.45	44,291.93 8,283.30 27,665.47 524.35 285.89 6,306.08 1,226.84 14,592.57 2,273.07 417.41 132.01 7,664.88 2,426.36 1,133.51 545.33 15,037.74 229.95 10,186.86 16.82 123.24 1,647.09 28.92 114.39 2,690.47 5,618.51 446.36 1,307.68 2,715.38	1.84% 0.82% 3.49% 1.22% 0.37% 2.45% 3.52% 0.88% 0.79% 0.53% 2.24% 2.36% 0.21% 6.98% 1.51% 0.07% 3.00% 0.51% 0.88% 5.20% 0.88%	2,440.04 2,440.04 2,440.04 3,656.77 2,035.46 286.79 1,213.94 120.57 31,919.04 11,534.63 13,197.78 991.59 4,287.94 1,011.81 895.29 658.48 22.02 72.31	0.24% 0.22% 0.71% 0.36% 0.35% 0.02% 3.20% 3.38% 7.08% 13.52% 27.87% 0.62% 0.28% 0.02% 0.12%	484.16 6.46 216.68 259.62 - 1.40 - 14,277.35 2.30 5,578.42 3.49 144.67 7,750.57 487.40 - 171.50 139.00 275.19 0.96 8,533.06 - - - - - 1,102.84 2.64 132.83 513.08 368.50	0.00% 0.02% 0.03% 0.00% 0.00% 0.00% 1.93% 0.00% 3.04% 2.26% 0.47% 0.03% 1.78% 0.94% 0.25% 0.00% 2.51% 0.40% 0.40% 0.47% 0.60%
Pollutants tracking and monitoring Environmental laboratory services Transportation, storage, mail services Unspecified at family level Mail and cargo transport Passenger transport Material packing and handling Storage Transport services Transportation repair or maintenanc Management and admin services Unspecified at family level Management advisory services Human resources services Legal services Real estate services Marketing and distribution Trade policy and services Business administration services Public relations and professional c Engineering and research services Unspecified at family level Professional engineering services Computer services Economics Statistics Manufacturing technologies Earth science services Information Technology Service Deli Biological science services Unspecified at family level Advertising Writing and translations Reproduction services Photographic services	7713 7714 7810 7811 7812 7813 7814 7818 8010 8011 8012 8013 8014 8015 8016 8017 8111 8112 8113 8114 8115 8116 8117	146.72 9.48 2,407,901.97 191,754.85 1,009,705.06 793,817.82 43,117.39 77,174.62 257,489.12 34,843.11 1,667,639.19 283,397.63 288,617.84 78,902.03 4,756.29 342,778.23 102,998.51 7,022.87 551,348.80 7,816.99 998,102.93 111,735.76 345,892.45 339,763.39 3,306.51 14,000.08 31,705.06 3,630.24 145,143.14 2,926.31 232,418.49 42,685.66 8,931.13 98,833.24 61,317.45 6,088.30 14,008.37	44,291.93 8,283.30 27,665.47 524.35 285.89 6,306.08 1,226.84 14,592.57 2,273.07 417.41 132.01 7,664.88 2,426.36 1,133.51 545.33 15,037.74 229.95 10,186.86 16.82 123.24 1,647.09 28.92 114.39 2,690.47 5,618.51 446.36 1,307.68 2,715.38 946.69 189.62	1.84% 0.82% 3.49% 1.22% 0.37% 2.45% 3.52% 0.88% 0.79% 0.53% 2.78% 2.24% 2.36% 0.21% 6.98% 1.51% 0.07% 3.00% 0.51% 0.08% 0.51% 0.88% 5.20% 0.80% 0.80% 1.32% 4.43% 1.555% 1.35%	2,440.04 2,440.04 2,440.04 3,656.77 2,035.46 286.79 1,213.94 120.57 31,919.04 11,534.63 13,197.78 991.59 4,287.94 1,011.81 895.29 658.48 22.02 72.31 564.15	0.24% 0.22% 0.71% 0.36% 0.35% 0.02% 3.20% 3.38% 7.08% 13.52% 27.87% 0.62% 0.28% 0.02% 0.12%	484.16 6.46 216.68 259.62 - 1.40 - 14,277.35 2.30 5,578.42 3.49 144.67 7,750.57 487.40 - 171.50 139.00 9,389.00 275.19 0.96 8,533.06 1,102.84 2.64 132.83 513.08 368.50 84.85	0.00% 0.02% 0.03% 0.00% 0.00% 1.93% 0.00% 3.04% 2.26% 0.47% 0.03% 1.78% 0.25% 0.00% 2.51% 0.40% 0.47% 0.14% 0.14% 0.149% 0.52% 0.60% 1.39%
Pollutants tracking and monitoring Environmental laboratory services Transportation, storage, mail services Unspecified at family level Mail and cargo transport Passenger transport Material packing and handling Storage Transport services Transportation repair or maintenanc Management and admin services Unspecified at family level Management advisory services Human resources services Legal services Real estate services Marketing and distribution Trade policy and services Business administration services Public relations and professional c Engineering and research services Computer services Economics Statistics Manufacturing technologies Earth science services Information Technology Service Deli Biological science services Unspecified at family level Advertising Writing and translations Reproduction services Photographic services Photographic services Graphic design Professional artists and performers	7713 7714 7810 7811 7812 7813 7814 7818 8010 8011 8012 8013 8014 8015 8016 8017 8110 8111 8112 8113 8114 8115 8116 8117	146.72 9.48 2,407,901,97 191,754.85 1,009,705.06 793,817.82 43,117.39 77,174.62 257,489.12 34,843.11 1,667,639.19 283,397.63 288,617.84 78,902.03 4,756.29 342,778.23 102,998.51 7,022.87 551,348.80 7,816.99 998,102.93 111,735.76 345,892.45 339,763.39 3,306.51 14,000.08 31,705.06 3,630.24 145,143.14 2,926.31 232,418.49 42,685.66 8,931.13 98,833.24 61,317.45 6,088.30 14,008.37 554.35	44,291.93 8,283.30 27,665.47 524.35 285.89 6,306.08 1,226.84 14,592.57 2,273.07 417.41 132.01 7,664.88 2,426.36	1.84% 0.82% 3.49% 1.22% 0.37% 2.45% 3.52% 0.88% 0.79% 0.53% 2.78% 2.24% 2.36% 0.21% 6.98% 1.51% 0.07% 3.00% 0.51% 0.88% 5.20% 0.80% 0.80% 0.80% 1.94% 2.42%	2,440.04 2,440.04 2,440.04 3,656.77 2,035.46 286.79 1,213.94 120.57 31,919.04 11,534.63 13,197.78 991.59 4,287.94 1,011.81 895.29	0.24% 0.22% 0.71% 0.36% 0.35% 0.02% 3.20% 3.33% 3.88% 7.08% 13.52% 27.87% 0.62% 0.28% 0.02% 0.12% 9.27%	14.277.35 2.30 5,578.42 3.49 144.67 7,750.57 487.40 275.19 0.96 8,533.06 579.78 1,102.84 2.64 132.83 513.08 368.50 84.85 0.94	0.00% 0.02% 0.03% 0.00% 0.00% 0.86% 0.00% 1.93% 0.00% 2.26% 0.47% 0.03% 1.78% 0.94% 0.25% 0.00% 2.51% 0.40% 0.40% 0.47% 0.11% 1.49% 0.52% 0.60% 1.39% 0.01%
Pollutants tracking and monitoring Environmental laboratory services Transportation, storage, mail services Unspecified at family level Mail and cargo transport Passenger transport Material packing and handling Storage Transport services Transportation repair or maintenanc Management and admin services Unspecified at family level Management advisory services Human resources services Legal services Real estate services Marketing and distribution Trade policy and services Business administration services Public relations and professional c Engineering and research services Unspecified at family level Professional engineering services Computer services Economics Statistics Manufacturing technologies Earth science services Information Technology Service Deli Biological science services Unspecified at family level Advertising Writing and translations Reproduction services Photographic services Graphic design Professional artists and performers Public sector related services	7713 7714 7810 7811 7812 7813 7814 7818 8010 8011 8012 8013 8014 8015 8016 8017 8110 8111 8112 8113 8114 8115 8116 8117	146.72 9.48 2,407,901,97 191,754.85 1,009,705.06 793,817.82 43,117.39 77,174.62 257,489.12 34,843.11 1,667,639.19 283,397.63 288,617.84 78,902.03 4,756.29 342,778.23 102,998.51 7,022.87 551,348.80 7,816.99 998,102.93 111,735.76 345,892.45 339,763.39 3,306.51 14,000.08 31,705.06 3,630.24 145,143.14 2,926.31 232,418.49 42,685.66 8,931.13 98,833.24 61,317.45 6,088.30 14,008.37 554.35	44,291.93 8,283.30 27,665.47 524.35 285.89 6,306.08 1,226.84 14,592.57 2,273.07 417.41 132.01 7,664.88 2,426.36 1,133.51 545.33 15,037.74 229.95 10,186.86 16.82 123.24 1,647.09 28.92 114.39 2,690.47 5,618.51 446.36 1,307.68 2,715.38 946.69 189.62 12.78 5,092.22	1.84% 0.82% 3.49% 1.22% 0.37% 2.45% 3.52% 0.88% 0.79% 0.53% 2.78% 2.24% 2.36% 0.21% 6.98% 1.51% 0.07% 3.00% 0.51% 0.08% 0.51% 0.88% 5.20% 0.80% 0.80% 1.32% 4.43% 1.555% 1.35%	2,440.04 2,440.04 2,440.04 3,656.77 2,035.46 286.79 1,213.94 120.57 31,919.04 11,534.63 13,197.78 991.59 4,287.94 1,011.81 895.29 658.48 22.02 72.31 564.15	0.24% 0.22% 0.71% 0.36% 0.35% 0.02% 3.20% 3.38% 7.08% 13.52% 27.87% 0.62% 0.28% 0.02% 0.12%	484.16 6.46 216.68 259.62 - 1.40 - 14,277.35 2.30 5,578.42 3.49 144.67 7,750.57 487.40 - 171.50 139.00 9,389.00 275.19 0.96 8,533.06 - - - - - - - - - - - - - - - - - - -	0.00% 0.02% 0.03% 0.00% 0.00% 1.93% 0.00% 3.04% 2.26% 0.47% 0.03% 1.78% 0.25% 0.00% 2.51% 0.40% 0.47% 0.14% 0.14% 0.149% 0.52% 0.60% 1.39%
Pollutants tracking and monitoring Environmental laboratory services Transportation, storage, mail services Unspecified at family level Mail and cargo transport Passenger transport Material packing and handling Storage Transport services Transportation repair or maintenanc Management and admin services Unspecified at family level Management advisory services Human resources services Legal services Real estate services Marketing and distribution Trade policy and services Business administration services Public relations and professional c Engineering and research services Computer services Economics Statistics Manufacturing technologies Earth science services Information Technology Service Deli Biological science services Unspecified at family level Advertising Writing and translations Reproduction services Photographic services Graphic design Professional artists and performers Public sector related services Unspecified at family level	7713 7714 7810 7811 7812 7813 7814 7818 8010 8011 8012 8013 8014 8015 8016 8017 8110 8111 8112 8113 8114 8115 8116 8117	146.72 9.48 2,407,901.97 191,754.85 1,009,705.06 793,817.82 43,117.39 77,174.62 257,489.12 34,843.11 1,667,639.19 283,397.63 288,617.84 78,902.03 4,756.29 342,778.23 102,998.51 7,022.87 551,348.80 7,816.99 998,102.93 111,735.76 345,892.45 339,763.39 3,306.51 14,000.08 31,705.06 3,630.24 145,143.14 2,926.31 232,418.49 42,685.66 8,931.13 98,833.24 61,317.45 6,088.30 14,008.37 554.35 177,630.70 90.06	44,291.93 8,283.30 27,665.47 524.35 285.89 6,306.08 1,226.84 14,592.57 2,273.07 417.41 132.01 7,664.88 2,426.36 1,133.51 545.33 15,037.74 229.95 10,186.86 16.82 123.24 1,647.09 28.92 114.39 2,690.47 5,618.51 446.36 1,307.68 2,715.38 946.69 189.62 12.78 5,092.22	1.84% 0.82% 3.49% 1.22% 0.37% 2.45% 3.52% 0.88% 0.79% 0.53% 2.24% 2.36% 0.21% 6.98% 1.51% 0.07% 3.00% 0.51% 0.88% 5.20% 0.88% 5.20% 0.88% 5.20% 0.88% 5.20% 0.80% 0.88% 5.20% 0.80% 0.80% 0.80% 0.80% 0.80% 0.80% 0.80% 0.80% 0.80% 0.80% 0.81% 0.80% 0.80% 0.80% 0.80% 0.81% 0.80%	2,440.04 2,440.04 2,440.04 3,656.77 2,035.46 286.79 1,213.94 120.57 31,919.04 11,534.63 13,197.78 991.59 4,287.94 1,011.81 895.29 658.48 22.02 72.31 564.15	0.24% 0.22% 0.71% 0.36% 0.35% 0.02% 3.20% 3.33% 3.88% 7.08% 13.52% 27.87% 0.62% 0.28% 0.02% 0.12% 9.27%	484.16 6.46 216.68 259.62 1.40 14,277.35 2.30 5,578.42 3.49 144.67 7,750.57 487.40 171.50 139.00 275.19 0.96 8,533.06 579.78 1,102.84 2.64 132.83 513.08 368.50 84.85 0.94 657.81	0.00% 0.02% 0.03% 0.00% 0.00% 0.00% 0.00% 1.93% 0.00% 3.04% 2.26% 0.47% 0.03% 1.78% 0.94% 0.25% 0.00% 2.51% 0.40% 0.40% 0.47% 0.149% 0.01% 1.49% 0.52% 0.60% 1.39% 0.01%
Pollutants tracking and monitoring Environmental laboratory services Transportation, storage, mail services Unspecified at family level Mail and cargo transport Passenger transport Material packing and handling Storage Transport services Transportation repair or maintenanc Management and admin services Unspecified at family level Management advisory services Human resources services Legal services Real estate services Marketing and distribution Trade policy and services Business administration services Public relations and professional c Engineering and research services Unspecified at family level Professional engineering services Computer services Economics Statistics Manufacturing technologies Earth science services Information Technology Service Deli Biological science services Unspecified at family level Advertising Writing and translations Reproduction services Photographic services Graphic design Professional artists and performers Public sector related services	7713 7714 7810 7811 7812 7813 7814 7818 8010 8011 8012 8013 8014 8015 8016 8017 8110 8111 8112 8113 8114 8115 8116 8117	146.72 9.48 2,407,901,97 191,754.85 1,009,705.06 793,817.82 43,117.39 77,174.62 257,489.12 34,843.11 1,667,639.19 283,397.63 288,617.84 78,902.03 4,756.29 342,778.23 102,998.51 7,022.87 551,348.80 7,816.99 998,102.93 111,735.76 345,892.45 339,763.39 3,306.51 14,000.08 31,705.06 3,630.24 145,143.14 2,926.31 232,418.49 42,685.66 8,931.13 98,833.24 61,317.45 6,088.30 14,008.37 554.35	44,291.93 8,283.30 27,665.47 524.35 285.89 6,306.08 1,226.84 14,592.57 2,273.07 417.41 132.01 7,664.88 2,426.36 1,133.51 545.33 15,037.74 229.95 10,186.86 16.82 123.24 1,647.09 28.92 114.39 2,690.47 5,618.51 446.36 1,307.68 2,715.38 946.69 189.62 12.78 5,092.22	1.84% 0.82% 3.49% 1.22% 0.37% 2.45% 3.52% 0.88% 0.79% 0.53% 2.78% 2.24% 2.36% 0.21% 6.98% 1.51% 0.07% 3.00% 0.51% 0.88% 5.20% 0.80% 0.80% 0.80% 1.94% 2.42%	2,440.04 2,440.04 2,440.04 3,656.77 2,035.46 286.79 1,213.94 120.57 31,919.04 11,534.63 13,197.78 991.59 4,287.94 1,011.81 895.29 658.48 22.02 72.31 564.15	0.24% 0.22% 0.71% 0.36% 0.35% 0.02% 3.20% 3.33% 3.88% 7.08% 13.52% 27.87% 0.62% 0.28% 0.02% 0.12% 9.27%	484.16 6.46 216.68 259.62 - 1.40 - 14,277.35 2.30 5,578.42 3.49 144.67 7,750.57 487.40 - 171.50 139.00 9,389.00 275.19 0.96 8,533.06 - - - - - - - - - - - - - - - - - - -	0.00% 0.02% 0.03% 0.00% 0.00% 0.86% 0.00% 1.93% 0.00% 2.26% 0.47% 0.03% 1.78% 0.94% 0.25% 0.00% 2.51% 0.40% 0.40% 0.47% 0.11% 1.49% 0.52% 0.60% 1.39% 0.01%



Telecommunications media services Information services Financial and insurance services Unspecified at family level Development finance Accounting and bookkeeping services Banking and investment Insurance and retirement services Credit agencies Healthcare services Unspecified at family level	8410 8411 8412 8413 8414	73,284.41 16,207.33 202,415.66 23,909.39 49,108.25 38,404.14 28,171.04 62,498.52 324.32	2,694.85 - 9,368.42 - - - 8,194.18	3.68% 4.63%	151.73 - 995.88 - -	0.21%	67.53 - 4,147.40 2.64	0.09% 2.05% 0.01%
Financial and insurance services Unspecified at family level Development finance Accounting and bookkeeping services Banking and investment Insurance and retirement services Credit agencies Healthcare services Unspecified at family level	8410 8411 8412 8413	202,415.66 23,909.39 49,108.25 38,404.14 28,171.04 62,498.52	9,368.42 - - - 8,194.18	4.63%		0.49%	4,147.40	
Unspecified at family level Development finance Accounting and bookkeeping services Banking and investment Insurance and retirement services Credit agencies Healthcare services Unspecified at family level	8411 8412 8413	23,909.39 49,108.25 38,404.14 28,171.04 62,498.52	- - - 8,194.18	4.63%		0.49%		
Development finance Accounting and bookkeeping services Banking and investment Insurance and retirement services Credit agencies Healthcare services Unspecified at family level	8411 8412 8413	49,108.25 38,404.14 28,171.04 62,498.52	,		-		2.64	0.01%
Accounting and bookkeeping services Banking and investment Insurance and retirement services Credit agencies Healthcare services Unspecified at family level	8411 8412 8413	38,404.14 28,171.04 62,498.52	,		-			
Banking and investment Insurance and retirement services Credit agencies Healthcare services Unspecified at family level	8412 8413	28,171.04 62,498.52	,				-	0.400/
Insurance and retirement services Credit agencies Healthcare services Unspecified at family level	8413	62,498.52	,	00 000/	-		165.41	0.43%
Credit agencies Healthcare services Unspecified at family level			4 474 05	29.09%	995.88	4.500/	3,201.54	11.36%
Healthcare services Unspecified at family level	0414		1,174.25	1.88%	995.88	1.59%	760.92 16.88	1.22% 5.20%
Unspecified at family level		478,362.89	223.77	0.05%	-		14.70	0.00%
		1,409,84	202.26	14.35%			14.70	0.00 /8
Comprehensive health services	8510	444,150.32	-	11.0070	-		14.70	0.00%
Disease prevention and control	8511	5,290.95	_		_		-	0.0070
Medical practice	8512	23,467.81	-		-		-	
Medical science research and experi	8513	879.88	-		-		-	
Food and nutrition services	8515	2,766.24	21.51	0.78%	-		-	
Medical Surgical Equipment Maintena	8516	305.39	-		-		-	
Death and dying support services	8517	81.59	-		-		-	
Diagnoses of infectious and parasit	8521	10.44	-		-		-	
Diagnoses of diseases of the muscul	8537	0.43	-		-		-	
Education and training services		174,733.74	6,711.64	3.84%	1,107.86	0.63%	1,039.87	0.60%
Unspecified at family level		9,345.89	3,112.89	33.31%	-		302.05	3.23%
Vocational training	8610	104,235.73	3,598.75	3.45%	-		672.72	0.65%
Alternative educational systems	8611	3,275.93	-		-		-	
Educational institutions	8612	1,090.71	-		-	0.500/	-	0.000/
Specialized educational services	8613	43,760.81	-		1,107.86	2.53%	12.46	0.03%
Educational facilities	8614	13,024.67	14,481.80	5.44%	7 602 42	2.079/	52.64 2.095.59	0.40% 0.79%
Travel, food and lodging Unspecified at family level		265,967.52 39,073.70	14,401.00	5.44%	7,623.13	2.87%	65.53	0.79%
Restaurants and catering	9010	37,893.50	2,617.47	6.91%	_		895.34	2.36%
Hotels and lodging and meeting faci	9011	132,490.21	10,649.31	8.04%	29.49	0.02%	1,097.13	0.83%
Travel facilitation	9012	55,095.82	1,215.02	2.21%	7,593.64	13.78%	27.21	0.05%
Performing arts	9013	5.25	-	2.2.7	- ,000.0	.0070	-	0.0070
Commercial sports	9014	55.43	-		-		-	
Entertainment services	9015	1,353.61	-		-		10.39	0.77%
Personal and domestic services		2,032.94	0.23	0.01%				
Unspecified at family level		0.99	-		-		-	
Personal appearance	9110	31.71	0.23	0.72%	-		-	
Domestic and personal assistance	9111	2,000.24	-		-		-	
Public order and security services		513,287.39	3,970.25	0.77%	-		1,053.47	0.21%
Unspecified at family level		25,035.97	-		-		-	
Public order and safety	9210	9,079.72	-		-		-	
Military services and national defe	9211	122,869.14	-	4 4 4 0 /	-		-	0.000/
Security and personal safety	9212	356,302.56	3,970.25	1.11%	- 04 040 00	0.440/	1,053.47	0.30%
Politics and civic affairs services		240,768.64	766.27	0.32%	21,940.22	9.11%	8,032.16 74.14	3.34% 4.48%
Unspecified at family level Political systems and institutions	9310	1,655.45 553.03	-		-		74.14	4.40 70
Socio political conditions	9310	1,119.00	-		_		_	
International relations	9312	55,400.89			21,940.22	39.60%		
Humanitarian aid and relief	9313	89,365.08	-		-	55.50 /6	20.00	0.02%
Community and social services	9314	47,051.16	714.93	1.52%	-		6,499.40	13.81%
Public administration and finance s	9315	42,121.94	51.34	0.12%	-		1,438.24	3.41%
Taxation	9316	919.60	-		-		0.38	0.04%
Trade policy and regulation	9317	2,582.49	-		-		-	
Organizations and clubs		17,936.73	2.69	0.01%	-		-	
Unspecified at family level		78.50	-		-		-	
Work related organizations	9410	7,641.59	-		-		-	
Civic organizations and association	9413	10,216.64	2.69	0.03%	-		-	
Land, building and structures		179,993.16	625.92	0.35%	_		27.51	0.02%
Land parcels	9510	348.53	-		-		-	
Permanent buildings and structures	9512	28,768.88	-		-		27.51	0.10%
Portable buildings and structures	9513	19,516.05	132.76	0.68%	-		-	
Prefabricated buildings and structu	9514	131,359.69	493.16	0.38%	-			



Spend at family level (Thousand USD)	Family	Total	ILO	%	IMO	%	IOM	%
Live plant and animal material		98,196.63	41.68	0.04%			567.95	0.58%
Unspecified at family level		921.95	-		-		-	
Live animals	1010	10,284.51	-		-		567.95	5.52%
Animal feed	1012	7,221.51	-		-		-	
Animal containment and habitats Seeds and bulbs and seedlings and c	1013 1015	825.96 43,867.21	- 41.68	0.10%	-		-	
Floriculture and silviculture produ	1016	1,690.95	41.00	0.1070	-		-	
Fertilizers and plant nutrients and	1017	9,598.25	-		_		_	
Pest control products	1019	23,772.78	-		-		-	
Live plants of high species or vari	1021	6.80	-		-		-	
Fresh cut floral bouquets	1034	6.70	-		-		-	
Mineral and textile materials		11,753.55	3.01	0.03%	-		-	
Unspecified at family level	4440	118.66	-		-		-	
Minerals and ores and metals Earth and stone	1110 1111	135.91 7.158.98	-		-		-	
Non edible plant and forestry produ	1112	3,813.19	3.01	0.08%	_		-	
Non edible animal products	1113	42.63	-	0.0070	-		-	
Fibers and threads and yarns	1115	216.13	-		-		-	
Fabrics and leather materials	1116	227.92	-		-		-	
Alloys	1117	40.12	-		-		_	
Chemicals		6,121.91	-		-		-	
Unspecified at family level		1,224.27	-		-		-	
Explosive materials	1213	410.88	-		-		-	
Elements and gases Additives	1214 1216	1,437.33	-		-		-	
Colorants	1217	2,494.95 15.81	-		-		-	
Waxes and oils	1217	362.50						
Solvents	1219	3.90	-		-		-	
Compounds and mixtures	1235	172.05	-		-		-	
Pharmaceutical drug precursors	1236	0.23	-		-		-	
Resin, rubber, elastomeric material		377.45	0.40	0.11%	-		-	
Unspecified at family level		2.42	-		-		-	
Rubber and elastomers	1310	0.65	0.40	61.66%	-		-	
Resins and rosins and other resin d	1311	374.38	-	4.570/	-		283,89	0.000/
Paper materials and products Paper materials	1410	12,187.56 348.52	556.53	4.57%	<u> </u>		283.89	2.33%
Paper products	1411	10,950.17	556.53	5.08%			283.89	2.59%
Industrial use papers	1412	888.87	-	0.0070	-		-	2.0070
Fuels and lubricants etc.		589,861.70	6.58	0.00%	_		2,255.36	0.38%
Unspecified at family level		9,551.15	-		-		-	
Fuels	1510	576,465.59	6.58	0.00%	-		2,255.36	0.39%
Gaseous fuels and additives	1511	573.90	-		-		-	
Lubricants and oils and greases and	1512	3,271.06	-		-		-	
Mining and well drilling equipment	0040	4,659.57	-		-		-	
Mining and quarrying machinery and	2010 2011	2,245.34	-		-		-	
Well drilling and operation equipme Oil and gas drilling and exploratio	2011	1,076.66 1,284.00	-		-		-	
Oil and gas operating and productio	2012	53.57	_		-		_	
Farming, fishing equipment	2011	39,964.17	-		-		-	
Agricultural and forestry and lands	2110	33,917.90	-		-		-	
Fishing and aquaculture equipment	2111	6,046.27	-		-		-	
Building and construction machinery		8,643.38	-		-		-	
Unspecified at family level		2,895.63	-		-		-	
Heavy construction machinery and eq	2210	5,747.75	-	0.000/	-		-	00 500/
Industrial manufacturing machinery		13,384.46	4.65	0.03%	•		2,751.80	20.56%
Unspecified at family level Raw materials processing machinery	2310	159.70 2,339.02	-		-		-	
Textile and fabric machinery and ac	2312	1,343.84	-		_		_	
Lapidary machinery and equipment	2313	51.89	-		_		-	
Leatherworking repairing machinery	2314	1,743.36	-		-		-	
Industrial process machinery and eq	2315	903.03	-		-		-	
Foundry machines and equipment and	2316	27.39	-		-		-	
Industrial food and beverage equipm	2318	1,529.63	-		-		-	
Mixers and their parts and accessor	2319	100.08	-		-		-	
Mass transfer equipment	2320	418.07	-		-		-	
Electronic manufacturing machinery Sawmilling and lumber processing ma	2321 2323	4.31 56.40	-		-		-	
Metal cutting machinery and accesso	2323	952.08	-		-		-	
Metal forming machinery and accesso	2325	1,049.87	-		_		936.26	89.18%
Welding and soldering and brazing m	2327	440.76	1.01	0.23%	-		-	0011070
Metal treatment machinery	2328	47.86	-		-		-	
Industrial machine tools	2329	2,111.36	3.64	0.17%	-		1,815.54	85.99%
Wire machinery and equipment	2330	105.82	-					
Material handling machinery		73,549.32	8.90	0.01%	-		5,831.77	7.93%
Unspecified at family level	2440	9,779.97	174	0.040/	-		20.50	0.200/
Material handling machinery and equ	2410 2411	12,764.47 33 147 96	1.74 2.55	0.01% 0.01%	-		38.56 645.42	0.30%
Containers and storage Packaging materials	2411	33,147.96 4,835.04	2.55 4.51	0.01%	-		645.42	1.95%
Industrial refrigeration	2412	6,823.96	0.10	0.09%	-		-	
Packing supplies	2413	6.197.92	-	3.0070	-		5,147.78	83.06%
Motor vehicles and parts		373,728.80	583.71	0.16%	24.93	0.01%	15,801.86	4.23%
Unspecified at family level		44,507.11	-		-		-	
Motor vehicles	2510	283,816.91	582.44	0.21%	24.93	0.01%	14,267.00	5.03%
Marine transport	2511	4,873.18	-		-		1,534.86	31.50%
Railway and tramway machinery and e	2512	339.40	-		-		-	



Auroraft	Spend at family level (Thousand USD)	Family	Total	ILO	%	IMO	%	IOM	%
Nom motorized cycles Transportation components and syste 2516 34,671.66 1.27 0.00% - Transportation components and syste 2517 134,671.66 1.27 0.00% - Transportation components and syste 2518 1,366.60 1.27 0.00% - Transportation systems components 2519 124,006.93 1.28 1.28 1.28 1.28 1.28 1.28 1.28 1.28				-		-		-	
Transportation components and syste	Spacecraft	2515	0.79	-		-		-	
Vehicle bodies and frailers			0.00.00			-		-	
Transportation services equipment 2519 3,47	Transportation components and syste		34,571.66	1.27	0.00%	-		-	
Aerospace systems and components and 2520 9,47 - - - - -				-		-		-	
Description machinery 12,006.93 4.28 0.00% 9.12.9						-		-	
Unspecified at family level 2810 24,389 32		2520				-		-	
Power sources 2610						-			0.67%
Batteries and generators and kinet				3.59	100.00%	-			
Electrical wire and cable and harne						-			
Power generation	0				0.00%	-		812.19	1.45%
Atomic and nuclear energy machinery 113,174.55 0,77 0,00% 2,014.24						-		-	
Tools and general machinery 113,317.45 0.77 0.00% 2.014.24	0					-		-	
Unspecified at family level		2614			0.000/	-		-	4 ==0/
Hard tools					0.00%	-		2,014.24	1.77%
Hydraulic machinery and equipment 2712 733.79 - - - - - - - -		0744	. ,		0.000/	-		- 0.014.04	0.240/
Prisumatic machinery and equipment					0.00%	-		2,014.24	9.34%
Automotive specialty fools 2714 486.40								-	
Structural components						-		-	
Unspecified at family level S6,660.48 -		27 14	400.40		0.009/	-		60 404 02	30.62%
Structural components and basic sha					0.00 /6				65.42%
Concrete and cement and plaster 3011 8,280.84 - - - - Roads and landscape 3012 6,096.48 - - - - Structural building products 3013 16,267.37 - - 116.18 Insulation 3014 434.72 - - - Exterior finishing materials 3015 7,808.69 Interior finishing materials 3016 1,966.43 - - Doors and windows and glass 3017 1,104.29 1,47 0,13% - - Pulmbing fixtures 3018 832.45 - - Pulmbing fixtures 3018 832.45 - - Portable Structure Building Compone 3019 2,027.18 - - Portable Structure Building Compone 3024 4,274.46 - 3,192.05 Structural materials 3026 53,684.99 - 3,99.41 Manufacturing components 15,437.19 1,33 0.01% 7,213.31 Unspecified at family level 0.22 - - Forgings 3113 1,21 - - - Forgings 3113 1,21 - - - Forgings and bushings and wire a 3115 3,880.70 - 56.79 Hardware 3116 8,295.96 - - - Fackings glands boots and covers 3118 0,18 - - Fackings glands boots and covers 3118 0,18 - - Fackings glands boots and covers 3118 0,18 - - Falmicuration of the primers and finishes 3121 859.19 1,33 0.16% - - Fundustrial optics 3124 8,50 - - Fundustrial optics 3124 3,336 - - Fundustrial optics 3124 3,336 - - Fundustrial optics 3124 3,336 - - Fundustrial optics 3124 3,336 - - Fundustrial optics 3124 3,336 - - Fundustrial optics 3124 3,336 - - Fundustrial optics and casings 3129 2,77 3,70 - Fundustrial optics 3124 3,336 -	Structural components and basic sha	3010						50,095.59	03.42 /0
Roads and landscape 3012 6,096.48 - - - - - - - - -						_		_	
Structural building products 3013 16,267,37 - 116.18 Insulation 3014 434,72 - - -			-,					<u> </u>	
Insulation						_		116 18	0.71%
Exterior finishing materials 3016 7,808.69 - -	6.					-			0.7 170
Interior finishing materials 3016 1,966.43 -						-			
Doors and windows and glass 3017 1,104.29 1,47 0,13%						-		-	
Plumbing fixtures					0.13%	-		-	
Construction and maintenance suppor					0.1070	-		-	
Portable Structure Building Compone 3024 4,274.46 - 3,192.05 3399.41				_		_		-	
Structural materials 3026 53,654,99 - 399,41				-		_		3 192 05	74.68%
Manufacturing components				-		-			0.74%
Unspecified at family level				1.33	0.01%	-			46.73%
Forgings						-			
Hardware	•	3113		-		-		-	
Hairdware Searings and bushings and wheels an 3116 8,295.96 - - - - - - - - -		3115		-		-		56.79	1.43%
Bearings and bushings and wheels an 3117 40,54 - - - - -	•	3116		-		-		7,156.51	86.27%
Grinding and polishing and smothin 3119 9.40 - - - - - - - - -	Bearings and bushings and wheels an	3117		-		-		· -	
Grinding and polishing and smothin 3119 9.40 - - - - - - - - -		3118		-		-		-	
Paints and primers and finishes		3119	9.40	-		-		-	
Industrial optics	Adhesives and sealants	3120	227.81	-		-		-	
Pneumatic and hydraulic and electri 3125 1,910.80 - - - - - - - - -	Paints and primers and finishes	3121	859.19	1.33	0.16%	-		-	
Housings and cabinets and casings 3126 3128 0.89	Industrial optics	3124	8.50	-		-		-	
Stampings and sheet components 3128 0.89 -		3125	1,910.80	-		-		-	
Fabricated sheet assemblies 3134 7.53 -	Housings and cabinets and casings	3126	41.07	-		-		-	
Magnets and magnetic materials 3138 2.47 -	Stampings and sheet components	3128	0.89	-		-		-	
Machinings 3139 0.37 - - - - - -				-		-		-	
Gaskets 3140 17.00 - - - - - -				-		-		-	
Seals	•			-		-		-	
Electronic components 3,513.61 -				-		-		-	
Printed circuits and integrated cir 3210 535.03 - <td></td> <td>3141</td> <td></td> <td>-</td> <td></td> <td>-</td> <td></td> <td>-</td> <td></td>		3141		-		-		-	
Discrete semiconductor devices 3211 1.33 - - - - - - - - -								-	
Passive discrete components 3212 272.25 - - - - - - - - -	· · · · · · · · · · · · · · · · · · ·							-	
Electronic hardware and component p Automation control devices and comp 3215 193.66 -						-		-	
Automation control devices and comp 3215 193.66						-		-	
Color						-		-	
Unspecified at family level Lamps and lightbulbs and lamp compo Lighting Fixtures and Accessories 3911 7,173.61 - Electrical equipment and components 3912 31,751.63 2.56 0.01% - 2,565.24 Electrical wire management devices 3913 783.15 Distribution equipment Unspecified at family level Unspecified at family level Heating and ventilation and air cir Heating and ventilation and air cir Fluid and gas distribution 4014 691.87 - Industrial pumps and compressors 4015 12,788.47 1.52 0.01% - 948.50 Industrial filtering and purificati 4016 3,607.07 - Pipe piping and pipe fittings 4017 4,517.07 - Tubes tubing and tube fittings 4018 57.05 - Laboratory and testing equipment 113,017.80 0.32 0.00%		3215			0.040/	-		0.754.00	0.700/
Lamps and lightbulbs and lamp compo 3910 33,510.72 2.39 0.01% - 186.09 Lighting Fixtures and Accessories 3911 7,173.61 -					0.01%			2,751.33	3.76%
Lighting Fixtures and Accessories 3911 7,173.61 -		2040			0.040/			400.00	0.500/
Electrical equipment and components 3912 31,751.63 2.56 0.01% - 2,565.24					0.01%	-		186.09	0.56%
Electrical wire management devices 3913 783.15 -					0.010/	-		2 565 24	0.000/
Distribution equipment 35,297.91 8.53 0.02% - 2,408.24 Unspecified at family level 0.31 0.31 100.00% - - Heating and ventilation and air cir 4010 13,636.07 6.70 0.05% - 1,459.74 Fluid and gas distribution 4014 691.87 - - - - Industrial pumps and compressors 4015 12,788.47 1.52 0.01% - 948.50 Industrial filtering and purificati 4016 3,607.07 - - - - Pipe piping and pipe fittings 4017 4,517.07 - - - - Tubes tubing and tube fittings 4018 57.05 - - - - Laboratory and testing equipment 113,017.80 0.32 0.00% - 453.54				2.56	0.01%	-		2,303.24	8.08%
Unspecified at family level 0.31 0.31 100.00%		3913		9.52	0.029/			2.409.24	6.82%
Heating and ventilation and air cir 4010 13,636.07 6.70 0.05% - 1,459.74 Fluid and gas distribution 4014 691.87 - - - - Industrial pumps and compressors 4015 12,788.47 1.52 0.01% - 948.50 Industrial filtering and purificati 4016 3,607.07 - - - - Pipe piping and pipe fittings 4017 4,517.07 - - - - Tubes tubing and tube fittings 4018 57.05 - - - - Laboratory and testing equipment 113,017.80 0.32 0.00% - 453.54								2,408.24	0.02%
Fluid and gas distribution 4014 691.87 - - - - 948.50 Industrial pumps and compressors 4015 12,788.47 1.52 0.01% - 948.50 Industrial filtering and purificati 4016 3,607.07 - - - - - Pipe piping and pipe fittings 4017 4,517.07 - <td< td=""><td></td><td>4010</td><td></td><td></td><td></td><td></td><td></td><td>1 /50 7/</td><td>10.70%</td></td<>		4010						1 /50 7/	10.70%
Industrial pumps and compressors 4015 12,788.47 1.52 0.01% - 948.50 Industrial filtering and purificati 4016 3,607.07 - - - - Pipe piping and pipe fittings 4017 4,517.07 - - - - Tubes tubing and tube fittings 4018 57.05 - - - - Laboratory and testing equipment 113,017.80 0.32 0.00% - 453.54					0.0576	-		1,403.14	10.7070
Industrial filtering and purificati 4016 3,607.07 - - - - Pipe piping and pipe fittings 4017 4,517.07 - - - - Tubes tubing and tube fittings 4018 57.05 - - - - Laboratory and testing equipment 113,017.80 0.32 0.00% - 453.54					0.01%	-		0/18 50	7.42%
Pipe piping and pipe fittings 4017 4,517.07 - - - - Tubes tubing and tube fittings 4018 57.05 - - - - Laboratory and testing equipment 113,017.80 0.32 0.00% - 453.54				1.02	0.0170	-		∂ 4 0.00	1.4∠70
Tubes tubing and tube fittings 4018 57.05 - - - - - 453.54 Laboratory and testing equipment 113,017.80 0.32 0.00% - 453.54			· ·	-		-		-	
Laboratory and testing equipment 113,017.80 0.32 0.00% - 453.54						-		-	
					0.00%			453.54	0.40%
	Unspecified at family level		20,107.68		0.0070	-		100.04	J. 10 /0
Laboratory and scientific equipment 4110 42,425.30		4110						-	
Measuring and observing and testing 4111 36,091.52 0.32 0.00% -					0.00%				
Laboratory supplies and fixtures 4112 14.393.29 - 453.54			· ·	-	0.0070				3.15%
Medical equipment 615,732.11 1.13 0.00% 9.37 0.00% 18,631.21		<u> </u>		1.13	0.00%	9.37	0.00%		3.03%
Unspecified at family level 4.2e 271,504.75 1.13 0.00%		4.2e							
Veterinary equipment and supplies 4212 3,752.45						-			
Medical apparel and textiles 4213 1,115.55				-		-		-	
Patient care and treatment products 4214 49,625.49 20.49		4214		-		-		20.49	0.04%
Dental equipment and supplies 4215 774.57				-		-			
Dialysis equipment and supplies 4216 0.94			0.94	-		-		-	

Chand at family lavel (They and UCD)	Family	Total	ILO	%	IMO	%	IOM	%
Spend at family level (Thousand USD)	Family		ILU	70	IIVIO	70		
Mobile medical services products		76,320.91	-		-		514.22	0.67%
Patient exam and monitoring product	4218	18,495.91	-		-		5.50	0.03%
Medical facility products	4219	18,566.44	_		9.37	0.05%	4,593.62	24.74%
	4220	•	_		0.01	0.0070	4,000.02	24.1470
Medical diagnostic imaging and nucl		3,439.35	-		-		-	
Independent living aids for the phy	4221	13,529.71	-		-		13,497.38	99.76%
Intravenous and arterial administra	4222	189.31	-		-		-	
Clinical nutrition	4223	151,073.34	_		_		_	
Orthopedic and prosthetic and sport	4224	211.85	-		-		-	
Physical and occupational therapy a	4225	5.04	-		-		-	
Postmortem and mortuary equipment a	4226	38.21	_		_		_	
Respiratory and anesthesia and resu	4227							
		3,081.43	-		-		-	
Medical cleaning and sterilization	4228	1,474.50	-		-		-	
Surgical products	4229	1,086.03	-		-		-	
Medical training and education supp	4230	1,023.61						
			-		-		-	
Wound care products	4231	422.73	-		-		-	
IT and communications equipment		458,930.92	1,646.10	0.36%	642.67	0.14%	18,915.65	4.12%
Unspecified at family level		51,903.44	32.84	0.06%			1,620.51	3.12%
	1010						1,020.01	0.1270
Communications Devices and Accessor	4319	21,128.09	18.44	0.09%	-		-	
Components for information technolo	4320	24,208.98	24.30	0.10%	-		-	
Computer Equipment and Accessories	4321	196,122.15	1,237.54	0.63%	199.38	0.10%	13,921.64	7.10%
	4322				100.00	0.1070		3.22%
Data Voice or Multimedia Network Eq		101,422.09	28.01	0.03%	-		3,263.44	
Software	4323	64,146.16	304.97	0.48%	443.29	0.69%	110.05	0.17%
Office equipment		157,379.21	72.38	0.05%	283.67	0.18%	4,848.01	3.08%
Unspecified at family level		28,656.02	. 1.00	5.5570		J.1070	629.40	2.20%
	4440		-	0.0001	440.	0.4=0/		
Office machines and their supplies	4410	84,148.09	64.68	0.08%	142.55	0.17%	2,236.72	2.66%
Office and desk accessories	4411	10,702.82	0.33	0.00%	-		-	
Office supplies	4412	33,872.28	7.37	0.02%	141.12	0.42%	1,981.89	5.85%
	77 14						1,301.08	J.00%
Printing, photo and AV equipment		16,408.01	110.44	0.67%	920.09	5.61%	-	
Unspecified at family level		24.27	-		-		-	
Printing and publishing equipment	4510	2,613.63	84.33	3.23%	7.51	0.29%	_	
Audio and visual presentation and c	4511	9,382.16	19.47	0.21%	912.58	9.73%	-	
Photographic or filming or video eq	4512	4,024.22	6.64	0.16%	-		-	
Photographic and recording media	4513	345.78	_		-		-	
Photographic filmmaking supplies	4514	17.95						
	4314							4 =00/
Security and safety equipment		71,568.55	76.72	0.11%	-		1,095.38	1.53%
Unspecified at family level		75.75	75.75	100.00%	-		-	
Light weapons and ammunition	4610	8,744.01	_		_		_	
		•			_		_	
Rockets and subsystems	4613	13.39	-		-		-	
Law enforcement	4615	12,429.07	-		-		-	
Public safety and control	4616	452.17	_		_		_	
				0.040/				
Security surveillance and detection	4617	17,552.48	0.97	0.01%	-		-	
Personal safety and protection	4618	8,350.64	-		-		-	
Fire protection	4619	3,024.14	_		_		_	
		•						
Defense and law enforcement and sec	4620	12,513.71	-		-		-	
Workplace safety equipment and supp	4621	1,290.22	-		-		1,095.38	84.90%
Military weapon and ammunition disa	4622	7,122.98	_		_			
	IULL	28.313.84					4.400.00	2.000/
Cleaning equipment			•		-		1,126.32	3.98%
Unspecified at family level		48.12	-		-		-	
Water and wastewater treatment supp	4710	22,569.12	_		-		-	
Industrial laundry and dry cleaning	4711	388.45						
			-		-			4.000/
Janitorial equipment	4712	1,748.88	-		-		23.12	1.32%
Cleaning and janitorial supplies	4713	3,559.26	-		-		1,103.19	31.00%
Services industry equipment		13,840.49	6.74	0.05%	38.53	0.28%	2,849.16	20.59%
	1010							
Institutional food services equipme	4810	13,562.49	6.74	0.05%	38.53	0.28%	2,849.16	21.01%
Vending machines	4811	39.96	-		-		-	
Funeral equipment and materials	4813	238.04	-		_		-	
Sports and recreational equipment		170,462.56	_		_		6,235.57	3.66%
								3.66%
Unspecified at family level		3.94	-		-		-	
Collectibles and awards	4910	2,029.89	-		-		-	
Camping and outdoor equipment and a	4912	164,067.13	-		-		6,235.57	3.80%
Fishing and hunting equipment	4913	17.06	_				5,255.01	0.0070
							-	
Winter sports equipment	4915	36.13	-		-		-	
Field and court sports equipment	4916	488.29	-		-		-	
Gymnastics and boxing equipment	4917	107.18	_		_		_	
Target and table games and equipmen	4918	97.95	-		-		-	
Fitness equipment	4920	998.67	-		-		-	
Other sports	4921	77.95	_		-		_	
	4922		_		_		_	
Sports equipment and accessories		2,528.10						
Recreation and playground and swimm	4924	10.28	-		-		-	
Food and beverage products		1,891,217.08			495.31	0.03%	565.35	0.03%
Unspecified at family level		1,361,183.19	_				-	
	5010				460.54	26.040/	-	
Nuts and seeds	5010	1,268.24	-		468.54	36.94%	-	
Meat and poultry products	5011	974.84	-		-		-	
	5012	8,543.14	-		-		-	
Seafood	5013						_	
Seafood		13,197.83	-		-		-	
Dairy products and eggs			-		-		-	
Dairy products and eggs Edible oils and fats	5015	8,598.83						
Dairy products and eggs Edible oils and fats	5015		_		_		_	
Dairy products and eggs Edible oils and fats Chocolate and sugars and sweeteners	5015 5016	3,663.88					-	
Dairy products and eggs Edible oils and fats Chocolate and sugars and sweeteners Seasonings and preservatives	5015 5016 5017	3,663.88 35.79	-		-		-	
Dairy products and eggs Edible oils and fats Chocolate and sugars and sweeteners	5015 5016	3,663.88					-	
Dairy products and eggs Edible oils and fats Chocolate and sugars and sweeteners Seasonings and preservatives Bread and bakery products	5015 5016 5017 5018	3,663.88 35.79 4,099.17					-	
Dairy products and eggs Edible oils and fats Chocolate and sugars and sweeteners Seasonings and preservatives Bread and bakery products Prepared and preserved foods	5015 5016 5017 5018 5019	3,663.88 35.79 4,099.17 443,400.63	- - -		- - -	0.000/	- - -	10 500/
Dairy products and eggs Edible oils and fats Chocolate and sugars and sweeteners Seasonings and preservatives Bread and bakery products Prepared and preserved foods Beverages	5015 5016 5017 5018 5019 5020	3,663.88 35.79 4,099.17 443,400.63 3,050.57	- - - -			0.88%	-	18.53%
Dairy products and eggs Edible oils and fats Chocolate and sugars and sweeteners Seasonings and preservatives Bread and bakery products Prepared and preserved foods	5015 5016 5017 5018 5019	3,663.88 35.79 4,099.17 443,400.63	- - -		- - -	0.88%	- - -	18.53%
Dairy products and eggs Edible oils and fats Chocolate and sugars and sweeteners Seasonings and preservatives Bread and bakery products Prepared and preserved foods Beverages Tobacco and smoking products and su	5015 5016 5017 5018 5019 5020 5021	3,663.88 35.79 4,099.17 443,400.63 3,050.57 12.23	- - - -		- - -	0.88%	- - -	18.53%
Dairy products and eggs Edible oils and fats Chocolate and sugars and sweeteners Seasonings and preservatives Bread and bakery products Prepared and preserved foods Beverages Tobacco and smoking products and su Cereal and pulse products	5015 5016 5017 5018 5019 5020 5021 5022	3,663.88 35.79 4,099.17 443,400.63 3,050.57 12.23 32,506.24	- - - -		- - -	0.88%	- - -	18.53%
Dairy products and eggs Edible oils and fats Chocolate and sugars and sweeteners Seasonings and preservatives Bread and bakery products Prepared and preserved foods Beverages Tobacco and smoking products and su	5015 5016 5017 5018 5019 5020 5021	3,663.88 35.79 4,099.17 443,400.63 3,050.57 12.23	- - - -		- - -	0.88%	- - -	18.53
Dairy products and eggs Edible oils and fats Chocolate and sugars and sweeteners Seasonings and preservatives Bread and bakery products Prepared and preserved foods Beverages Tobacco and smoking products and su Cereal and pulse products	5015 5016 5017 5018 5019 5020 5021 5022	3,663.88 35.79 4,099.17 443,400.63 3,050.57 12.23 32,506.24	- - - -		- - -	0.88%	- - -	18.53 ⁰

0 1 (5 11 1 1/7) 11100)				0/	1110	0/	1011	0/
Spend at family level (Thousand USD)	Family	Total	ILO	%	IMO	%	IOM	%
Dried organic fruit	5033	0.18	-		-		-	
Canned or jarred fruit	5036	19.45	-		-		-	
Canned or jarred organic fruit	5037	39.56	_		_		_	
Fresh fruit purees	5038	1.30	_		_		_	
Fresh vegetables	5040	2,953.94						
			-		-		-	
Organic fresh vegetables	5041	11.37	-		-		-	
Dried vegetables	5042	6,372.55	-		-		-	
Canned or jarred vegetables	5046	361.90	-		-		-	
Canned or jarred organic vegetables	5047	32.26	-		_		-	
Nutritional supplements	5050	709.64	_		_		_	
Pharmaceuticals, contraceptives, vaccine		2,832,451.84	_				4,227.98	0.15%
	5				-			
Unspecified at family level	E440	1,897,084.90	-		-		3,204.77	0.17%
Amebicides and trichomonacides and	5110	140,208.70	-		-		-	
Antiarrythmics and antianginals and	5112	1,039.55	-		-		-	
Hematolic drugs	5113	3,415.26	-		-		-	
Central nervous system drugs	5114	1,749.82	-		-		-	
Autonomic nervous system drugs	5115	53.78	_					
Drugs affecting the respiratory tra	5116	567.83	-		-			
Drugs affecting the gastrointestina	5117	834.77	-		-		-	
Hormones and hormone antagonists	5118	37,925.13	-		-		-	
Agents affecting water and electrol	5119	2,999.54	-		-		-	
Immunomodulating drugs	5120	612,146.00	_		_		1,023.20	0.17%
Drugs affecting the ears, eye, nose	5124	865.68	_		_			
Adrenergic blocking agents	5126	184.24						
			-		<u> </u>		_	
Anaesthetic drugs and related adjun	5127	174.47	-		-		-	
Antibacterials	5128	5,557.04	-		-		-	
Antidepressants	5129	4.31	-		-		-	
Antifungal drugs	5130	464.47	-		-		-	
Antihistamines or H1 blockers	5131	541.96	_		-		_	
Antihyperlipidemic and hypocholeste	5132	490.69	_		_		_	
			-		-		_	
Antipsychotics	5133	0.02	-		-		-	
Antiviral drugs	5134	40,084.26	-		-		-	
Estrogens and progestins and intern	5135	76,909.36	-		-		-	
Controlled substance analgesics	5137	12.41	-		-		-	
Nonsteroidal anti inflammatory drug	5138	663.65	_		-		_	
Sympathomimetic or adrenergic drugs	5139	337.58	_		_		_	
Tranquilizers and antimanic and ant	5140							
		1.68	-		-		-	
Corticosteroids	5142	173.99	-		-		-	
Antihypertensive drugs	5143	7,604.33	-		-		-	
Radiopharmaceuticals and contrast m	5144	222.95	-		-		-	
Anthelmintics	5145	99.66	-		-		_	
Antiseptics	5147	33.82	_		_		_	
Domestic appliances and electronics	0111	130,116.42	54.16	0.04%	-		12,914.70	9.93%
			54.10	0.04 /0	-			
Unspecified at family level		2,940.64			-		2,940.64	100.00%
Floor coverings	5210	2,031.24	14.20	0.70%	-		-	
Bedclothes and table and kitchen li	5212	79,574.41	-		-		7,140.38	8.97%
Window treatments	5213	654.97	-		-		_	
Domestic appliances	5214	2,785.40	0.18	0.01%	_		1,738.65	62.42%
• • • • • • • • • • • • • • • • • • • •				0.0170				
Domestic kitchenware and kitchen su	5215	29,054.57	-	0.000/	-		53.76	0.19%
Consumer electronics	5216	13,075.19	39.78	0.30%	-		1,041.27	7.96%
Apparel, luggage and personal care		133,303.03	0.75	0.00%			9,351.11	7.01%
Unspecified at family level		51,445.52	-		-		-	
Clothing	5310	29,783.56	0.75	0.00%	-		2,831.66	9.51%
Footwear	5311	2,443.26	-	0.0070			2,001.00	0.0170
			-		-			
Luggage and handbags and packs and	5312	177.36	-		-			
Personal care products	5313	49,448.19	-		-		6,519.45	13.18%
Sewing supplies and accessories	5314	5.13	-		-		-	
Timepieces, jewelry and gemstones		76.27						
Unspecified at family level		60.64	_		_		_	
Timepieces	5411	15.63	_					
	3411		268.00	0.000/	400.00	0.400/	E 440 E4	E 000/
Published products		90,526.99		0.30%	169.33	0.19%	5,142.51	5.68%
Unspecified at family level		54,802.70	-		-		-	
Printed media	5510	28,968.94	267.32	0.92%	169.33	0.58%	5,135.35	17.73%
Electronic reference material	5511	1,033.91	-		-		7.15	0.69%
Signage and accessories	5512	5,721.44	0.68	0.01%	-			
Furniture		92,147.19	788.23	0.86%	8.55	0.01%	11,319.62	12.28%
					0.55	0.01/6	11,319.02	12.20 /0
Unspecified at family level	5010	361.55	0.24	0.07%		0.0404	44.046.55	44.000
Accommodation furniture	5610	75,811.31	784.60	1.03%	8.55	0.01%	11,319.62	14.93%
Commercial and industrial furniture	5611	13,962.64	-		-		-	
Classroom and instructional and ins	5612	1,967.79	3.38	0.17%	-		-	
Classicotti and instructional and ins	5613	25.18	-		-		-	
			-		-		_	
Merchandising furniture and accesso			-		250.00	0.26%	1,768.09	1.84%
Merchandising furniture and accesso Decorative adornments	5614	18.73					455119	1.64%
Merchandising furniture and accesso Decorative adornments Musical instruments and arts and crafts		96,291.68				0.20/0		
Merchandising furniture and accesso Decorative adornments Musical instruments and arts and crafts Unspecified at family level	5614	96,291.68 83,224.02	-		-		-	
Merchandising furniture and accesso Decorative adornments Musical instruments and arts and crafts Unspecified at family level Developmental and professional teac	5614 6010	96,291.68				2.61%		18.48%
Merchandising furniture and accesso Decorative adornments Musical instruments and arts and crafts Unspecified at family level	5614	96,291.68 83,224.02	-		-		-	18.48%
Merchandising furniture and accesso Decorative adornments Musical instruments and arts and crafts Unspecified at family level Developmental and professional teac	5614 6010	96,291.68 83,224.02 9,569.22 162.64	-		-		-	18.48%
Merchandising furniture and accesso Decorative adornments Musical instruments and arts and crafts Unspecified at family level Developmental and professional teac Arts and crafts equipment and acces Musical Instruments and parts and a	6010 6012 6013	96,291.68 83,224.02 9,569.22 162.64 3,243.52	-		-		-	18.48%
Merchandising furniture and accesso Decorative adornments Musical instruments and arts and crafts Unspecified at family level Developmental and professional teac Arts and crafts equipment and acces Musical Instruments and parts and a Toys and games	5614 6010 6012	96,291.68 83,224.02 9,569.22 162.64 3,243.52 92.28	- - - - -		- 250.00 - - -		-	18.48%
Merchandising furniture and accesso Decorative adornments Musical instruments and arts and crafts Unspecified at family level Developmental and professional teac Arts and crafts equipment and acces Musical Instruments and parts and a Toys and games Financial instruments products	6010 6012 6013 6014	96,291.68 83,224.02 9,569.22 162.64 3,243.52 92.28 2,766.30			- 250.00 - - - -		1,768.09 - - - -	18.48%
Merchandising furniture and accesso Decorative adornments Musical instruments and arts and crafts Unspecified at family level Developmental and professional teac Arts and crafts equipment and acces Musical Instruments and parts and a Toys and games Financial instruments products Bank offered products	6010 6012 6013 6014 6410	96,291.68 83,224.02 9,569.22 162.64 3,243.52 92,28 2,766.30 0.58	- - - - -		- 250.00 - - -		-	18.48%
Merchandising furniture and accesso Decorative adornments Musical instruments and arts and crafts Unspecified at family level Developmental and professional teac Arts and crafts equipment and acces Musical Instruments and parts and a Toys and games Financial instruments products Bank offered products Securities	6010 6012 6013 6014 6410 6411	96,291.68 83,224.02 9,569.22 162.64 3,243.52 92.28 2,766.30 0.58 8.47			- 250.00 - - - -		1,768.09 - - - -	18.48%
Merchandising furniture and accesso Decorative adornments Musical instruments and arts and crafts Unspecified at family level Developmental and professional teac Arts and crafts equipment and acces Musical Instruments and parts and a Toys and games Financial instruments products Bank offered products	6010 6012 6013 6014 6410	96,291.68 83,224.02 9,569.22 162.64 3,243.52 92,28 2,766.30 0.58			- 250.00 - - - -		1,768.09 - - - -	18.48%
Merchandising furniture and accesso Decorative adornments Musical instruments and arts and crafts Unspecified at family level Developmental and professional teac Arts and crafts equipment and acces Musical Instruments and parts and a Toys and games Financial instruments products Bank offered products Securities	6010 6012 6013 6014 6410 6411	96,291.68 83,224.02 9,569.22 162.64 3,243.52 92.28 2,766.30 0.58 8.47	- - - - - -		- 250.00 - - - -		1,768.09 - - - - - - - -	18.48%



Spend at family level (Thousand USD)	Family	Total	ILO	%	IMO	%	IOM	%
	I allilly				IIVIO	/0		
Farming, fishing, forestry services		31,759.11	4.31	0.01%	-		21.41	0.07%
Unspecified at family level		79.22	-		-		-	
Fisheries and aquaculture	7010	1,197.66	-		-		-	
Horticulture	7011	5,472.71	4.31	0.08%	-		-	
Livestock services	7012	2,149.07	_		-		_	
Land and soil preparation and manag	7013	651.31	_		_		21.41	3.29%
Crop production and management and	7013						21.71	3.2370
		3,374.14	-		-		-	
Forestry	7015	1,409.60	-		-		-	
Wildlife and flora	7016	583.75	-		-		-	
Water resources development and ove	7017	16,841.64	-		-		-	
Mining, oil and gas services		2,392.55						
Mining services	7110	206.14	-	*	_		_	:
Oil and gas exploration services	7111	79.38						
			-		-		-	
Well drilling and construction serv	7112	2,092.11	-		-		-	
Oil and gas data management and pro	7115	13.40	-		-		-	
Oil and gas well project management	7116	1.53	_		-		-	
Building and maintenance services		1,185,471.98	6,968.12	0.59%	1,922.21	0.16%	91,509.91	7.72%
Unspecified at family level		296,089.54	-,,,,,,,,,,,,,,,,,,,,,,,,,,,,,,,,,,,,,,	0.0070	-	00,0	997.10	0.34%
	7240		6 006 66	2 110/	1 600 27	0.400/		
Building and facility maintenance a	7210	328,446.83	6,926.66	2.11%	1,608.37	0.49%	89,345.37	27.20%
Residential building construction s	7211	22,039.85	-		-		-	
Nonresidential building constructio	7212	313,677.06	-		25.72	0.01%	809.32	0.26%
Heavy construction services	7214	91,776.21	-		-		-	
Specialized trade construction and	7215	133,442.50	41.45	0.03%	288.12	0.22%	358.13	0.27%
Industrial manufacturing services	12.0	53,123.60	-	0.0070	-	0.2270	000.10	0.21 70
							<u> </u>	
Unspecified at family level		65.42	-		-		-	
Plastic and chemical industries	7310	43.26	-		-		-	
Wood and paper industries	7311	35.53	-		-		-	
Food and beverage industries	7313	859.50	-		-		-	
Fibers and textiles and fabric indu	7314	133.88	_		_		_	
Manufacturing support services	7315							
		27,308.35	-		-		-	
Machinery and transport equipment m	7316	19.03	-		-		-	
Manufacture of electrical goods and	7317	4.39	-		-		-	
Machining and processing services	7318	24,654.23	-		-		-	
Industrial cleaning services		96,211.86	1,231.19	1.28%	655.38	0.68%	577.90	0.60%
Unspecified at family level		10.21	-		-		-	
Decontamination services	7610	1,382.77					48.85	3.53%
			4 004 40	4.500/	- 0.40.74	0.000/		
Cleaning and janitorial services	7611	80,843.89	1,231.19	1.52%	643.71	0.80%	529.05	0.65%
Refuse disposal and treatment	7612	12,821.47	-		11.67	0.09%	-	
Toxic and hazardous waste cleanup	7613	1,153.52	-		-		-	
Environmental services		65,151.27			_		-	
Unspecified at family level		77.23			_		_	
	7710	43,840.28						
Environmental management			-		-		-	
	7711	19,273.27	-		_		_	
Environmental protection								
Pollution tracking and monitoring a	7712	1,804.28	-		-		-	
Pollution tracking and monitoring a	7712	1,804.28	-		-		-	
Pollution tracking and monitoring a Pollutants tracking and monitoring	7712 7713	1,804.28 146.72			-		- -	
Pollution tracking and monitoring a Pollutants tracking and monitoring Environmental laboratory services	7712	1,804.28 146.72 9.48	-	1 919/	- -	0.03%	25 455 20	1 469/
Pollution tracking and monitoring a Pollutants tracking and monitoring Environmental laboratory services Transportation, storage, mail services	7712 7713	1,804.28 146.72 9.48 2,407,901.97	43,466.57	1.81%	692.12	0.03%	35,155.20	1.46%
Pollution tracking and monitoring a Pollutants tracking and monitoring Environmental laboratory services Transportation, storage, mail services Unspecified at family level	7712 7713 7714	1,804.28 146.72 9.48 2,407,901.97 191,754.85	43,466.57		692.12 -		24,715.46	12.89%
Pollution tracking and monitoring a Pollutants tracking and monitoring Environmental laboratory services Transportation, storage, mail services Unspecified at family level Mail and cargo transport	7712 7713 7714 7810	1,804.28 146.72 9.48 2,407,901.97 191,754.85 1,009,705.06	- 43,466.57 - 819.27	0.08%	692.12 519.13	0.05%	24,715.46 249.96	12.89% 0.02%
Pollution tracking and monitoring a Pollutants tracking and monitoring Environmental laboratory services Transportation, storage, mail services Unspecified at family level	7712 7713 7714	1,804.28 146.72 9.48 2,407,901.97 191,754.85	43,466.57		692.12 -		24,715.46	12.89%
Pollution tracking and monitoring a Pollutants tracking and monitoring Environmental laboratory services Transportation, storage, mail services Unspecified at family level Mail and cargo transport	7712 7713 7714 7810	1,804.28 146.72 9.48 2,407,901.97 191,754.85 1,009,705.06	- 43,466.57 - 819.27	0.08%	692.12 519.13	0.05%	24,715.46 249.96	12.89% 0.02%
Pollution tracking and monitoring a Pollutants tracking and monitoring Environmental laboratory services Transportation, storage, mail services Unspecified at family level Mail and cargo transport Passenger transport Material packing and handling	7712 7713 7714 7810 7811 7812	1,804.28 146.72 9.48 2,407,901.97 191,754.85 1,009,705.06 793,817.82 43,117.39	43,466.57 - 819.27 41,133.12	0.08%	- 692.12 - 519.13 55.09	0.05% 0.01%	24,715.46 249.96 6,703.94	12.89% 0.02%
Pollution tracking and monitoring a Pollutants tracking and monitoring Environmental laboratory services Transportation, storage, mail services Unspecified at family level Mail and cargo transport Passenger transport Material packing and handling Storage	7712 7713 7714 7810 7811 7812 7813	1,804.28 146.72 9.48 2,407,901.97 191,754.85 1,009,705.06 793,817.82 43,117.39 77,174.62	43,466.57 - 819.27 41,133.12	0.08% 5.18%	- 692.12 - 519.13 55.09 - 65.60	0.05% 0.01% 0.08%	24,715.46 249.96 6,703.94 -	12.89% 0.02%
Pollution tracking and monitoring a Pollutants tracking and monitoring Environmental laboratory services Transportation, storage, mail services Unspecified at family level Mail and cargo transport Passenger transport Material packing and handling Storage Transport services	7712 7713 7714 7810 7811 7812 7813 7814	1,804.28 146.72 9.48 2,407,901.97 191,754.85 1,009,705.06 793,817.82 43,117.39 77,174.62 257,489.12	43,466.57 - 819.27 41,133.12 - 1,497.06	0.08% 5.18% 0.58%	692.12 - 519.13 55.09 - 65.60 42.38	0.05% 0.01% 0.08% 0.02%	24,715.46 249.96 6,703.94 - -	12.89% 0.02% 0.84%
Pollution tracking and monitoring a Pollutants tracking and monitoring Environmental laboratory services Transportation, storage, mail services Unspecified at family level Mail and cargo transport Passenger transport Material packing and handling Storage Transport services Transport services Transportation repair or maintenanc	7712 7713 7714 7810 7811 7812 7813	1,804.28 146.72 9.48 2,407,901.97 191,754.85 1,009,705.06 793,817.82 43,117.39 77,174.62 257,489.12 34,843.11	43,466.57 819.27 41,133.12 - 1,497.06 17.12	0.08% 5.18% 0.58% 0.05%	692.12 - 519.13 55.09 - 65.60 42.38 9.92	0.05% 0.01% 0.08% 0.02% 0.03%	24,715.46 249.96 6,703.94 - - - 3,485.85	12.89% 0.02% 0.84%
Pollution tracking and monitoring a Pollutants tracking and monitoring Environmental laboratory services Transportation, storage, mail services Unspecified at family level Mail and cargo transport Passenger transport Material packing and handling Storage Transport services Transportation repair or maintenanc Management and admin services	7712 7713 7714 7810 7811 7812 7813 7814	1,804.28 146.72 9.48 2,407,901.97 191,754.85 1,009,705.06 793,817.82 43,117.39 77,174.62 257,489.12 34,843.11 1,667,639.19	43,466.57 - 819.27 41,133.12 - 1,497.06 17.12 69,951.63	0.08% 5.18% 0.58% 0.05% 4.19%	692.12 - 519.13 55.09 - 65.60 42.38	0.05% 0.01% 0.08% 0.02%	24,715.46 249.96 6,703.94 - - 3,485.85 133,477.53	12.89% 0.02% 0.84% 10.00% 8.00%
Pollution tracking and monitoring a Pollutants tracking and monitoring Environmental laboratory services Transportation, storage, mail services Unspecified at family level Mail and cargo transport Passenger transport Material packing and handling Storage Transport services Transport services Transportation repair or maintenanc	7712 7713 7714 7810 7811 7812 7813 7814	1,804.28 146.72 9.48 2,407,901.97 191,754.85 1,009,705.06 793,817.82 43,117.39 77,174.62 257,489.12 34,843.11	43,466.57 819.27 41,133.12 - 1,497.06 17.12	0.08% 5.18% 0.58% 0.05%	692.12 - 519.13 55.09 - 65.60 42.38 9.92	0.05% 0.01% 0.08% 0.02% 0.03%	24,715.46 249.96 6,703.94 - - - 3,485.85	12.89% 0.02% 0.84%
Pollution tracking and monitoring a Pollutants tracking and monitoring Environmental laboratory services Transportation, storage, mail services Unspecified at family level Mail and cargo transport Passenger transport Material packing and handling Storage Transport services Transportation repair or maintenanc Management and admin services Unspecified at family level	7712 7713 7714 7810 7811 7812 7813 7814	1,804.28 146.72 9.48 2,407,901.97 191,754.85 1,009,705.06 793,817.82 43,117.39 77,174.62 257,489.12 34,843.11 1,667,639.19 283,397.63	43,466.57 - 819.27 41,133.12 - 1,497.06 17.12 69,951.63	0.08% 5.18% 0.58% 0.05% 4.19% 1.72%	692.12 - 519.13 55.09 - 65.60 42.38 9.92	0.05% 0.01% 0.08% 0.02% 0.03%	24,715.46 249.96 6,703.94 - - 3,485.85 133,477.53 55,989.92	12.89% 0.02% 0.84% 10.00% 8.00% 19.76%
Pollution tracking and monitoring a Pollutants tracking and monitoring Environmental laboratory services Transportation, storage, mail services Unspecified at family level Mail and cargo transport Passenger transport Material packing and handling Storage Transport services Transportation repair or maintenanc Management and admin services Unspecified at family level Management advisory services	7712 7713 7714 7810 7811 7812 7813 7814 7818	1,804.28 146.72 9.48 2,407,901.97 191,754.85 1,009,705.06 793,817.82 43,117.39 77,174.62 257,489.12 34,843.11 1,667,639.19 283,397.63 288,617.84	43,466.57 819.27 41,133.12 - 1,497.06 17.12 69,951.63 4,864.49 54,907.14	0.08% 5.18% 0.58% 0.05% 4.19% 1.72% 19.02%	692.12 519.13 55.09 65.60 42.38 9.92 2,878.60 658.71	0.05% 0.01% 0.08% 0.02% 0.03% 0.17%	24,715.46 249.96 6,703.94 - - - 3,485.85 133,477.53 55,989.92 52,401.67	12.89% 0.02% 0.84% 10.00% 8.00%
Pollution tracking and monitoring a Pollutants tracking and monitoring Environmental laboratory services Transportation, storage, mail services Unspecified at family level Mail and cargo transport Passenger transport Material packing and handling Storage Transport services Transport services Transportation repair or maintenanc Management and admin services Unspecified at family level Management advisory services Human resources services	7712 7713 7714 7810 7811 7812 7813 7814 7818	1,804.28 146.72 9.48 2,407,901.97 191,754.85 1,009,705.06 793,817.82 43,117.39 77,174.62 257,489.12 34,843.11 1,667,639.19 283,397.63 288,617.84 78,902.03	43,466.57 819.27 41,133.12 1,497.06 17.12 69,951.63 4,864.49 54,907.14 462.92	0.08% 5.18% 0.58% 0.05% 4.19% 1.72% 19.02% 0.59%	692.12 519.13 55.09 65.60 42.38 9.92 2,878.60	0.05% 0.01% 0.08% 0.02% 0.03% 0.17%	24,715.46 249.96 6,703.94 - - 3,485.85 133,477.53 55,989.92 52,401.67	12.89% 0.02% 0.84% 10.00% 8.00% 19.76% 18.16%
Pollution tracking and monitoring a Pollutants tracking and monitoring Environmental laboratory services Transportation, storage, mail services Unspecified at family level Mail and cargo transport Passenger transport Material packing and handling Storage Transport services Transport services Transportation repair or maintenanc Management and admin services Unspecified at family level Management advisory services Human resources services Legal services	7712 7713 7714 7810 7811 7812 7813 7814 7818	1,804.28 146.72 9.48 2,407,901.97 191,754.85 1,009,705.06 793,817.82 43,117.39 77,174.62 257,489.12 34,843.11 1,667,639.19 283,397.63 288,617.84 78,902.03 4,756.29	43,466.57 819.27 41,133.12 - 1,497.06 17.12 69,951.63 4,864.49 54,907.14 462.92 45.64	0.08% 5.18% 0.58% 0.05% 4.19% 1.72% 19.02% 0.59% 0.96%	692.12 519.13 55.09 65.60 42.38 9.92 2,878.60 	0.05% 0.01% 0.08% 0.02% 0.03% 0.17% 0.23% 0.74%	24,715.46 249.96 6,703.94 - 3,485.85 133,477.53 55,989.92 52,401.67	12.89% 0.02% 0.84% 10.00% 8.00% 19.76% 18.16% 3.09%
Pollution tracking and monitoring a Pollutants tracking and monitoring Environmental laboratory services Transportation, storage, mail services Unspecified at family level Mail and cargo transport Passenger transport Material packing and handling Storage Transport services Transport services Transportation repair or maintenanc Management and admin services Unspecified at family level Management advisory services Human resources services Legal services Real estate services	7712 7713 7714 7810 7811 7812 7813 7814 7818 8010 8011 8012 8013	1,804.28 146.72 9.48 2,407,901.97 191,754.85 1,009,705.06 793,817.82 43,117.39 77,174.62 257,489.12 34,843.11 1,667,639.19 283,397.63 288,617.84 78,902.03 4,756.29 342,778.23	43,466.57 819.27 41,133.12 1,497.06 17.12 69,951.63 4,864.49 54,907.14 462.92	0.08% 5.18% 0.58% 0.05% 4.19% 1.72% 19.02% 0.59%	692.12 519.13 55.09 65.60 42.38 9.92 2,878.60 658.71 586.12 1,600.74	0.05% 0.01% 0.08% 0.02% 0.03% 0.17% 0.23% 0.74%	24,715.46 249.96 6,703.94 - - 3,485.85 133,477.53 55,989.92 52,401.67	12.89% 0.02% 0.84% 10.00% 8.00% 19.76% 18.16%
Pollution tracking and monitoring a Pollutants tracking and monitoring Environmental laboratory services Transportation, storage, mail services Unspecified at family level Mail and cargo transport Passenger transport Material packing and handling Storage Transport services Transport services Transportation repair or maintenanc Management and admin services Unspecified at family level Management advisory services Human resources services Legal services Real estate services Marketing and distribution	7712 7713 7714 7810 7811 7812 7813 7814 7818 8010 8011 8012 8013 8014	1,804.28 146.72 9.48 2,407,901.97 191,754.85 1,009,705.06 793,817.82 43,117.39 77,174.62 257,489.12 34,843.11 1,667,639.19 283,397.63 288,617.84 78,902.03 4,756.29 342,778.23 102,998.51	43,466.57 819.27 41,133.12 	0.08% 5.18% 0.58% 0.05% 4.19% 1.72% 19.02% 0.59% 0.96%	692.12 519.13 55.09 65.60 42.38 9.92 2,878.60 	0.05% 0.01% 0.08% 0.02% 0.03% 0.17% 0.23% 0.74%	24,715.46 249.96 6,703.94 - 3,485.85 133,477.53 55,989.92 52,401.67	12.89% 0.02% 0.84% 10.00% 8.00% 19.76% 18.16% 3.09%
Pollution tracking and monitoring a Pollutants tracking and monitoring Environmental laboratory services Transportation, storage, mail services Unspecified at family level Mail and cargo transport Passenger transport Material packing and handling Storage Transport services Transport services Transportation repair or maintenanc Management and admin services Unspecified at family level Management advisory services Human resources services Legal services Real estate services	7712 7713 7714 7810 7811 7812 7813 7814 7818 8010 8011 8012 8013	1,804.28 146.72 9.48 2,407,901.97 191,754.85 1,009,705.06 793,817.82 43,117.39 77,174.62 257,489.12 34,843.11 1,667,639.19 283,397.63 288,617.84 78,902.03 4,756.29 342,778.23	43,466.57 819.27 41,133.12 	0.08% 5.18% 0.58% 0.05% 4.19% 1.72% 19.02% 0.59% 0.96% 2.52%	692.12 519.13 55.09 65.60 42.38 9.92 2,878.60 658.71 586.12 1,600.74	0.05% 0.01% 0.08% 0.02% 0.03% 0.17% 0.23% 0.74%	24,715.46 249.96 6,703.94 - 3,485.85 133,477.53 55,989.92 52,401.67	12.89% 0.02% 0.84% 10.00% 8.00% 19.76% 18.16% 3.09% 7.18%
Pollution tracking and monitoring a Pollutants tracking and monitoring Environmental laboratory services Transportation, storage, mail services Unspecified at family level Mail and cargo transport Passenger transport Material packing and handling Storage Transport services Transport services Transportation repair or maintenanc Management and admin services Unspecified at family level Management advisory services Human resources services Legal services Real estate services Marketing and distribution	7712 7713 7714 7810 7811 7812 7813 7814 7818 8010 8011 8012 8013 8014	1,804.28 146.72 9.48 2,407,901.97 191,754.85 1,009,705.06 793,817.82 43,117.39 77,174.62 257,489.12 34,843.11 1,667,639.19 283,397.63 288,617.84 78,902.03 4,756.29 342,778.23 102,998.51	43,466.57 819.27 41,133.12 	0.08% 5.18% 0.58% 0.05% 4.19% 1.72% 19.02% 0.59% 0.96% 2.52%	692.12 519.13 55.09 65.60 42.38 9.92 2,878.60 658.71 586.12 1,600.74	0.05% 0.01% 0.08% 0.02% 0.03% 0.17% 0.23% 0.74%	24,715.46 249.96 6,703.94 - - 3.485.85 133,477.53 55,989.92 52,401.67 - 146.99 24,598.15	12.89% 0.02% 0.84% 10.00% 8.00% 19.76% 18.16% 3.09%
Pollution tracking and monitoring a Pollutants tracking and monitoring Environmental laboratory services Transportation, storage, mail services Unspecified at family level Mail and cargo transport Passenger transport Material packing and handling Storage Transport services Transportation repair or maintenanc Management and admin services Unspecified at family level Management advisory services Human resources services Legal services Real estate services Marketing and distribution Trade policy and services Business administration services	7712 7713 7714 7810 7811 7812 7813 7814 7818 8010 8011 8012 8013 8014 8015 8016	1,804.28 146.72 9.48 2,407,901.97 191,754.85 1,009,705.06 793,817.82 43,117.39 77,174.62 257,489.12 34,843.11 1,667,639.19 283,397.63 288,617.84 78,902.03 4,756.29 342,778.23 102,998.51 7,022.87 551,348.80	43,466.57 819.27 41,133.12 	0.08% 5.18% 0.58% 0.05% 4.19% 1.72% 19.02% 0.59% 0.96%	692.12 519.13 55.09 65.60 42.38 9.92 2,878.60 658.71 586.12 1,600.74	0.05% 0.01% 0.08% 0.02% 0.03% 0.17% 0.23% 0.74%	24,715.46 249.96 6,703.94 - - 3,485.85 133,477.53 55,989.92 52,401.67 - 146.99 24,598.15	12.89% 0.02% 0.84% 10.00% 8.00% 19.76% 18.16% 3.09% 7.18%
Pollution tracking and monitoring a Pollutants tracking and monitoring Environmental laboratory services Transportation, storage, mail services Unspecified at family level Mail and cargo transport Passenger transport Material packing and handling Storage Transport services Transport services Transportation repair or maintenanc Management and admin services Unspecified at family level Management advisory services Human resources services Legal services Real estate services Marketing and distribution Trade policy and services Business administration services Public relations and professional c	7712 7713 7714 7810 7811 7812 7813 7814 7818 8010 8011 8012 8013 8014 8015	1,804.28 146.72 9.48 2,407,901.97 191,754.85 1,009,705.06 793,817.82 43,117.39 77,174.62 257,489.12 34,843.11 1,667,639.19 283,397.63 288,617.84 78,902.03 4,756.29 342,778.23 102,998.51 7,022.87 551,348.80 7,816.99	43,466.57 819.27 41,133.12 	0.08% 5.18% 0.58% 0.05% 4.19% 17.2% 19.02% 0.59% 0.96% 2.52%	692.12 519.13 55.09 65.60 42.38 9.92 2,878.60 658.71 586.12 - 1,600.74 33.03	0.05% 0.01% 0.08% 0.02% 0.03% 0.17% 0.23% 0.74% 0.47% 0.03%	24,715.46 249.96 6,703.94 - 3,485.85 133,477.53 55,989.92 52,401.67 - 146.99 24,598.15 - 340.81	12.89% 0.02% 0.84% 10.00% 8.00% 19.76% 18.16% 3.09% 7.18%
Pollution tracking and monitoring a Pollutants tracking and monitoring Environmental laboratory services Transportation, storage, mail services Unspecified at family level Mail and cargo transport Passenger transport Material packing and handling Storage Transport services Transport services Transportation repair or maintenanc Management and admin services Unspecified at family level Management advisory services Human resources services Legal services Real estate services Marketing and distribution Trade policy and services Business administration services Public relations and professional c Engineering and research services	7712 7713 7714 7810 7811 7812 7813 7814 7818 8010 8011 8012 8013 8014 8015 8016	1,804.28 146.72 9.48 2,407,901.97 191,754.85 1,009,705.06 793,817.82 43,117.39 77,174.62 257,489.12 34,843.11 1,667,639.19 283,397.63 288,617.84 78,902.03 4,756.29 342,778.23 102,998.51 7,022.87 551,348.80 7,816.99 998,102.93	43,466.57 819.27 41,133.12 	0.08% 5.18% 0.58% 0.05% 4.19% 1.72% 19.02% 0.59% 0.96% 2.52%	692.12 519.13 55.09 65.60 42.38 9.92 2,878.60 658.71 586.12 1,600.74	0.05% 0.01% 0.08% 0.02% 0.03% 0.17% 0.23% 0.74%	24,715.46 249.96 6,703.94 - 3.485.85 133,477.53 55,989.92 52,401.67 - 146.99 24,598.15 - 340.81	12.89% 0.02% 0.84% 10.00% 8.00% 19.76% 18.16% 3.09% 7.18%
Pollution tracking and monitoring a Pollutants tracking and monitoring Environmental laboratory services Transportation, storage, mail services Unspecified at family level Mail and cargo transport Passenger transport Material packing and handling Storage Transport services Transport services Transportation repair or maintenanc Management and admin services Unspecified at family level Management advisory services Human resources services Legal services Real estate services Marketing and distribution Trade policy and services Business administration services Public relations and professional c Engineering and research services Unspecified at family level	7712 7713 7714 7810 7811 7812 7813 7814 7818 8010 8011 8012 8013 8014 8015 8016 8017	1,804.28 146.72 9.48 2,407,901.97 191,754.85 1,009,705.06 793,817.82 43,117.39 77,174.62 257,489.12 34,843.11 1,667,639.19 283,397.63 288,617.84 78,902.03 4,756.29 342,778.23 102,998.51 7,022.87 551,348.80 7,816.99 998,102.93 111,735.76	43,466.57 819.27 41,133.12 	0.08% 5.18% 0.58% 0.05% 4.19% 17.2% 19.02% 0.59% 0.96% 2.52%	692.12 519.13 55.09 65.60 42.38 9.92 2,878.60 658.71 586.12 - 1,600.74 33.03	0.05% 0.01% 0.08% 0.02% 0.03% 0.17% 0.23% 0.74% 0.47% 0.03%	24,715.46 249.96 6,703.94 - 3,485.85 133,477.53 55,989.92 52,401.67 - 146.99 24,598.15 - 340.81	12.89% 0.02% 0.84% 10.00% 8.00% 19.76% 18.16% 3.09% 7.18%
Pollution tracking and monitoring a Pollutants tracking and monitoring Environmental laboratory services Transportation, storage, mail services Unspecified at family level Mail and cargo transport Passenger transport Material packing and handling Storage Transport services Transport services Transportation repair or maintenanc Management and admin services Unspecified at family level Management advisory services Human resources services Legal services Real estate services Marketing and distribution Trade policy and services Business administration services Public relations and professional c Engineering and research services Unspecified at family level Professional engineering services	7712 7713 7714 7810 7811 7812 7813 7814 7818 8010 8011 8012 8013 8014 8015 8016 8017	1,804.28 146.72 9.48 2,407,901.97 191,754.85 1,009,705.06 793,817.82 43,117.39 77,174.62 257,489.12 34,843.11 1,667,639.19 283,397.63 288,617.84 78,902.03 4,756.29 342,778.23 102,998.51 7,022.87 551,348.80 7,816.99 998,102.93 111,735.76 345,892.45	43,466.57 819.27 41,133.12 1,497.06 17.12 69,951.63 4,864.49 54,907.14 462.92 45.64 8,629.33 	0.08% 5.18% 0.58% 0.05% 4.19% 1.72% 19.02% 0.59% 0.96% 2.52% 0.19%	692.12 519.13 55.09 65.60 42.38 9.92 2,878.60 658.71 586.12 1,600.74 33.03	0.05% 0.01% 0.08% 0.02% 0.03% 0.17% 0.23% 0.74% 0.47% 0.03%	24,715.46 249.96 6,703.94 - 3.485.85 133,477.53 55,989.92 52,401.67 - 146.99 24,598.15 - 340.81 - 9,542.64	12.89% 0.02% 0.84% 10.00% 8.00% 19.76% 18.16% 3.09% 7.18% 0.06%
Pollution tracking and monitoring a Pollutants tracking and monitoring Environmental laboratory services Transportation, storage, mail services Unspecified at family level Mail and cargo transport Passenger transport Material packing and handling Storage Transport services Transport services Transportation repair or maintenanc Management and admin services Unspecified at family level Management advisory services Human resources services Legal services Real estate services Marketing and distribution Trade policy and services Business administration services Public relations and professional c Engineering and research services Unspecified at family level	7712 7713 7714 7810 7811 7812 7813 7814 7818 8010 8011 8012 8013 8014 8015 8016 8017	1,804.28 146.72 9.48 2,407,901.97 191,754.85 1,009,705.06 793,817.82 43,117.39 77,174.62 257,489.12 34,843.11 1,667,639.19 283,397.63 288,617.84 78,902.03 4,756.29 342,778.23 102,998.51 7,022.87 551,348.80 7,816.99 998,102.93 111,735.76	43,466.57 819.27 41,133.12 	0.08% 5.18% 0.58% 0.05% 4.19% 17.2% 19.02% 0.59% 0.96% 2.52%	692.12 519.13 55.09 65.60 42.38 9.92 2,878.60 658.71 586.12 - 1,600.74 33.03	0.05% 0.01% 0.08% 0.02% 0.03% 0.17% 0.23% 0.74% 0.47% 0.03%	24,715.46 249.96 6,703.94 - 3,485.85 133,477.53 55,989.92 52,401.67 - 146.99 24,598.15 - 340.81	12.89% 0.02% 0.84% 10.00% 8.00% 19.76% 18.16% 3.09% 7.18%
Pollution tracking and monitoring a Pollutants tracking and monitoring Environmental laboratory services Transportation, storage, mail services Unspecified at family level Mail and cargo transport Passenger transport Material packing and handling Storage Transport services Transportation repair or maintenanc Management and admin services Unspecified at family level Management advisory services Human resources services Legal services Real estate services Marketing and distribution Trade policy and services Business administration services Public relations and professional c Engineering and research services Unspecified at family level Professional engineering services Computer services	7712 7713 7714 7810 7811 7812 7813 7814 7818 8010 8011 8012 8013 8014 8015 8016 8017	1,804.28 146.72 9.48 2,407,901.97 191,754.85 1,009,705.06 793,817.82 43,117.39 77,174.62 257,489.12 34,843.11 1,667,639.19 283,397.63 288,617.84 78,902.03 4,756.29 342,778.23 102,998.51 7,022.87 551,348.80 7,816.99 998,102.93 111,735.76 345,892.45 339,763.39	43,466.57 819.27 41,133.12 1,497.06 17.12 69,951.63 4,864.49 54,907.14 462.92 45.64 8,629.33 	0.08% 5.18% 0.58% 0.05% 4.19% 1.72% 19.02% 0.59% 0.96% 2.52% 0.19%	692.12 519.13 55.09 65.60 42.38 9.92 2,878.60 658.71 586.12 1,600.74 33.03	0.05% 0.01% 0.08% 0.02% 0.03% 0.17% 0.23% 0.74% 0.47% 0.03%	24,715.46 249.96 6,703.94 - 3.485.85 133,477.53 55,989.92 52,401.67 - 146.99 24,598.15 - 340.81 - 9,542.64	12.89% 0.02% 0.84% 10.00% 8.00% 19.76% 18.16% 3.09% 7.18% 0.06%
Pollution tracking and monitoring a Pollutants tracking and monitoring Environmental laboratory services Transportation, storage, mail services Unspecified at family level Mail and cargo transport Passenger transport Material packing and handling Storage Transport services Transportation repair or maintenanc Management and admin services Unspecified at family level Management advisory services Human resources services Legal services Real estate services Marketing and distribution Trade policy and services Business administration services Public relations and professional c Engineering and research services Unspecified at family level Professional engineering services Computer services Economics	7712 7713 7714 7810 7811 7812 7813 7814 7818 8010 8011 8012 8013 8014 8015 8016 8017	1,804.28 146.72 9.48 2,407,901.97 191,754.85 1,009,705.06 793,817.82 43,117.39 77,174.62 257,489.12 34,843.11 1,667,639.19 283,397.63 288,617.84 78,902.03 4,756.29 342,778.23 102,998.51 7,022.87 551,348.80 7,816.99 998,102.93 111,735.76 345,892.45 339,763.39 3,306.51	43,466.57 819.27 41,133.12 1,497.06 17.12 69,951.63 4,864.49 54,907.14 462.92 45.64 8,629.33 	0.08% 5.18% 0.58% 0.05% 4.19% 1.72% 19.02% 0.59% 0.96% 2.52% 0.19%	692.12 519.13 55.09 65.60 42.38 9.92 2,878.60 658.71 586.12 1,600.74 33.03	0.05% 0.01% 0.08% 0.02% 0.03% 0.17% 0.23% 0.74% 0.47% 0.03%	24,715.46 249.96 6,703.94 - - 3,485.85 133,477.53 55,989.92 52,401.67 - 146.99 24,598.15 - 340.81 - - 6,390.15	12.89% 0.02% 0.84% 10.00% 8.00% 19.76% 18.16% 3.09% 7.18% 0.06%
Pollution tracking and monitoring a Pollutants tracking and monitoring Environmental laboratory services Transportation, storage, mail services Unspecified at family level Mail and cargo transport Passenger transport Material packing and handling Storage Transport services Transport services Transportation repair or maintenanc Management and admin services Unspecified at family level Management advisory services Human resources services Legal services Real estate services Marketing and distribution Trade policy and services Business administration services Public relations and professional c Engineering and research services Unspecified at family level Professional engineering services Computer services Economics Statistics	7712 7713 7714 7810 7811 7812 7813 7814 7818 8010 8011 8012 8013 8014 8015 8016 8017	1,804.28 146.72 9.48 2,407,901.97 191,754.85 1,009,705.06 793,817.82 43,117.39 77,174.62 257,489.12 34,843.11 1,667,639.19 283,397.63 288,617.84 78,902.03 4,756.29 342,778.23 102,998.51 7,022.87 551,348.80 7,816.99 998,102.93 111,735.76 345,892.45 339,763.39 3,306.51 14,000.08	43,466.57 819.27 41,133.12 1,497.06 17.12 69,951.63 4,864.49 54,907.14 462.92 45.64 8,629.33 1,042.11 3,708.39 3,702.39	0.08% 5.18% 0.58% 0.05% 4.19% 17.2% 19.02% 0.59% 0.96% 2.52% 0.19% 0.37%	692.12 519.13 55.09 65.60 42.38 9.92 2,878.60 658.71 586.12 	0.05% 0.01% 0.08% 0.02% 0.03% 0.17% 0.23% 0.74% 0.47% 0.03%	24,715.46 249.96 6,703.94 - 3,485.85 133,477.53 55,989.92 52,401.67 - 146.99 24,598.15 - 340.81 - 6,390.15	12.89% 0.02% 0.84% 10.00% 8.00% 19.76% 18.16% 3.09% 7.18% 0.06%
Pollution tracking and monitoring a Pollutants tracking and monitoring Environmental laboratory services Transportation, storage, mail services Unspecified at family level Mail and cargo transport Passenger transport Material packing and handling Storage Transport services Transport services Transportation repair or maintenanc Management and admin services Unspecified at family level Management advisory services Human resources services Legal services Real estate services Marketing and distribution Trade policy and services Business administration services Public relations and professional c Engineering and research services Unspecified at family level Professional engineering services Computer services Economics Statistics Manufacturing technologies	7712 7713 7714 7810 7811 7812 7813 7814 7818 8010 8011 8012 8013 8014 8015 8016 8017	1,804.28 146.72 9.48 2,407,901.97 191,754.85 1,009,705.06 793,817.82 43,117.39 77,174.62 257,489.12 34,843.11 1,667,639.19 283,397.63 288,617.84 78,902.03 4,756.29 342,778.23 102,998.51 7,022.87 551,348.80 7,816.99 998,102.93 111,735.76 345,892.45 339,763.39 3,306.51 14,000.08 31,705.06	43,466.57 819.27 41,133.12 1,497.06 17.12 69,951.63 4,864.49 54,907.14 462.92 45.64 8,629.33 1,042.11 3,708.39	0.08% 5.18% 0.58% 0.05% 4.19% 1.72% 19.02% 0.59% 0.96% 2.52% 0.19%	692.12 519.13 55.09 65.60 42.38 9.92 2,878.60 658.71 586.12 	0.05% 0.01% 0.08% 0.02% 0.03% 0.17% 0.23% 0.74% 0.47% 0.03%	24,715.46 249.96 6,703.94 - - 3,485.85 133,477.53 55,989.92 52,401.67 - 146.99 24,598.15 - 340.81 - - 6,390.15	12.89% 0.02% 0.84% 10.00% 8.00% 19.76% 18.16% 3.09% 7.18% 0.06%
Pollution tracking and monitoring a Pollutants tracking and monitoring Environmental laboratory services Transportation, storage, mail services Unspecified at family level Mail and cargo transport Passenger transport Material packing and handling Storage Transport services Transport services Transportation repair or maintenanc Management and admin services Unspecified at family level Management advisory services Human resources services Legal services Real estate services Marketing and distribution Trade policy and services Business administration services Public relations and professional c Engineering and research services Unspecified at family level Professional engineering services Computer services Economics Statistics Manufacturing technologies Earth science services	7712 7713 7714 7810 7811 7812 7813 7814 7818 8010 8011 8012 8013 8014 8015 8016 8017 8110 8111 8112 8113 8114 8115	1,804.28 146.72 9.48 2,407,901.97 191,754.85 1,009,705.06 793,817.82 43,117.39 77,174.62 257,489.12 34,843.11 1,667,639.19 283,397.63 288,617.84 78,902.03 4,756.29 342,778.23 102,998.51 7,022.87 551,348.80 7,816.99 998,102.93 111,735.76 345,892.45 339,763.39 3,306.51 14,000.08 31,705.06 3,630.24	43,466.57 819.27 41,133.12 1,497.06 17.12 69,951.63 4,864.49 54,907.14 462.92 45.64 8,629.33 1,042.11 3,708.39 3,702.39	0.08% 5.18% 0.58% 0.05% 4.19% 17.2% 19.02% 0.59% 0.96% 2.52% 0.19% 0.37%	692.12 519.13 55.09 65.60 42.38 9.92 2,878.60 658.71 586.12 1,600.74 33.03 	0.05% 0.01% 0.08% 0.02% 0.03% 0.17% 0.23% 0.74% 0.03% 0.23%	24,715.46 249.96 6,703.94 - 3.485.85 133,477.53 55,989.92 52,401.67 - 146.99 24,598.15 - 340.81 - 6,390.15 - -	12.89% 0.02% 0.84% 10.00% 8.00% 19.76% 18.16% 3.09% 7.18% 0.06% 1.88%
Pollution tracking and monitoring a Pollutants tracking and monitoring Environmental laboratory services Transportation, storage, mail services Unspecified at family level Mail and cargo transport Passenger transport Material packing and handling Storage Transport services Transportation repair or maintenanc Management and admin services Unspecified at family level Management advisory services Human resources services Legal services Real estate services Marketing and distribution Trade policy and services Business administration services Public relations and professional c Engineering and research services Unspecified at family level Professional engineering services Computer services Economics Statistics Manufacturing technologies Earth science services Information Technology Service Deli	7712 7713 7714 7810 7811 7812 7813 7814 7818 8010 8011 8012 8013 8014 8015 8016 8017	1,804.28 146.72 9.48 2,407,901.97 191,754.85 1,009,705.06 793,817.82 43,117.39 77,174.62 257,489.12 34,843.11 1,667,639.19 283,397.63 288,617.84 78,902.03 4,756.29 342,778.23 102,998.51 7,022.87 551,348.80 7,816.99 998,102.93 111,735.76 345,892.45 339,763.39 3,306.51 14,000.08 31,705.06 3,630.24 145,143.14	43,466.57 819.27 41,133.12 1,497.06 17.12 69,951.63 4,864.49 54,907.14 462.92 45.64 8,629.33 1,042.11 3,708.39 3,702.39	0.08% 5.18% 0.58% 0.05% 4.19% 17.2% 19.02% 0.59% 0.96% 2.52% 0.19% 0.37%	692.12 519.13 55.09 65.60 42.38 9.92 2,878.60 658.71 586.12 	0.05% 0.01% 0.08% 0.02% 0.03% 0.17% 0.23% 0.74% 0.47% 0.03%	24,715.46 249.96 6,703.94 - 3,485.85 133,477.53 55,989.92 52,401.67 - 146.99 24,598.15 - 340.81 - 6,390.15	12.89% 0.02% 0.84% 10.00% 8.00% 19.76% 18.16% 3.09% 7.18% 0.06%
Pollution tracking and monitoring a Pollutants tracking and monitoring Environmental laboratory services Transportation, storage, mail services Unspecified at family level Mail and cargo transport Passenger transport Material packing and handling Storage Transport services Transport services Transportation repair or maintenanc Management and admin services Unspecified at family level Management advisory services Human resources services Legal services Real estate services Marketing and distribution Trade policy and services Business administration services Public relations and professional c Engineering and research services Unspecified at family level Professional engineering services Computer services Economics Statistics Manufacturing technologies Earth science services	7712 7713 7714 7810 7811 7812 7813 7814 7818 8010 8011 8012 8013 8014 8015 8016 8017 8110 8111 8112 8113 8114 8115	1,804.28 146.72 9.48 2,407,901.97 191,754.85 1,009,705.06 793,817.82 43,117.39 77,174.62 257,489.12 34,843.11 1,667,639.19 283,397.63 288,617.84 78,902.03 4,756.29 342,778.23 102,998.51 7,022.87 551,348.80 7,816.99 998,102.93 111,735.76 345,892.45 339,763.39 3,306.51 14,000.08 31,705.06 3,630.24	43,466.57 819.27 41,133.12 1,497.06 17.12 69,951.63 4,864.49 54,907.14 462.92 45.64 8,629.33 1,042.11 3,708.39 6.00	0.08% 5.18% 0.58% 0.05% 4.19% 19.02% 0.59% 0.96% 2.52% 0.19% 0.37% 1.09%	692.12 519.13 55.09 65.60 42.38 9.92 2,878.60 658.71 586.12 1,600.74 33.03 2,307.31 1,927.43 379.88	0.05% 0.01% 0.08% 0.02% 0.03% 0.17% 0.23% 0.47% 0.03% 0.57%	24,715.46 249.96 6,703.94 	12.89% 0.02% 0.84% 10.00% 8.00% 19.76% 18.16% 3.09% 7.18% 0.06% 1.88%
Pollution tracking and monitoring a Pollutants tracking and monitoring Environmental laboratory services Transportation, storage, mail services Unspecified at family level Mail and cargo transport Passenger transport Material packing and handling Storage Transport services Transportation repair or maintenanc Management and admin services Unspecified at family level Management advisory services Human resources services Legal services Real estate services Marketing and distribution Trade policy and services Business administration services Public relations and professional c Engineering and research services Unspecified at family level Professional engineering services Computer services Economics Statistics Manufacturing technologies Earth science services Information Technology Service Deli	7712 7713 7714 7810 7811 7812 7813 7814 7818 8010 8011 8012 8013 8014 8015 8016 8017	1,804.28 146.72 9.48 2,407,901.97 191,754.85 1,009,705.06 793,817.82 43,117.39 77,174.62 257,489.12 34,843.11 1,667,639.19 283,397.63 288,617.84 78,902.03 4,756.29 342,778.23 102,998.51 7,022.87 551,348.80 7,816.99 998,102.93 111,735.76 345,892.45 339,763.39 3,306.51 14,000.08 31,705.06 3,630.24 145,143.14	43,466.57 819.27 41,133.12 1,497.06 17.12 69,951.63 4,864.49 54,907.14 462.92 45.64 8,629.33 1,042.11 3,708.39 3,702.39	0.08% 5.18% 0.58% 0.05% 4.19% 19.02% 0.59% 0.96% 2.52% 0.19% 0.37% 1.09%	692.12 519.13 55.09 65.60 42.38 9.92 2,878.60 658.71 586.12 	0.05% 0.01% 0.08% 0.02% 0.03% 0.17% 0.23% 0.47% 0.03% 0.57%	24,715.46 249.96 6,703.94 - 3.485.85 133,477.53 55,989.92 52,401.67 - 146.99 24,598.15 - 340.81 9,542.64 - 6,390.15 - 3,152.49	12.89% 0.02% 0.84% 10.00% 8.00% 19.76% 18.16% 3.09% 7.18% 0.06% 1.88%
Pollution tracking and monitoring a Pollutants tracking and monitoring Environmental laboratory services Transportation, storage, mail services Unspecified at family level Mail and cargo transport Passenger transport Material packing and handling Storage Transport services Transport services Transportation repair or maintenanc Management and admin services Unspecified at family level Management advisory services Human resources services Legal services Real estate services Marketing and distribution Trade policy and services Business administration services Public relations and professional c Engineering and research services Unspecified at family level Professional engineering services Computer services Economics Statistics Manufacturing technologies Earth science services Information Technology Service Deli Biological science services Editorial, design, graphic services	7712 7713 7714 7810 7811 7812 7813 7814 7818 8010 8011 8012 8013 8014 8015 8016 8017	1,804.28 146.72 9.48 2,407,901.97 191,754.85 1,009,705.06 793,817.82 43,117.39 77,174.62 257,489.12 34,843.11 1,667,639.19 283,397.63 288,617.84 78,902.03 4,756.29 342,778.23 102,998.51 7,022.87 551,348.80 7,816.99 998,102.93 111,735.76 345,892.45 339,763.39 3,306.51 14,000.08 31,705.06 3,630.24 145,143.14 2,926.31 232,418.49	43,466.57 819.27 41,133.12 1,497.06 17.12 69,951.63 4,864.49 54,907.14 462.92 45.64 8,629.33 1,042.11 3,708.39 6.00	0.08% 5.18% 0.58% 0.05% 4.19% 17.2% 19.02% 0.59% 0.96% 2.52% 0.19% 0.37%	692.12 519.13 55.09 65.60 42.38 9.92 2,878.60 658.71 586.12 1,600.74 33.03 2,307.31 1,927.43 379.88	0.05% 0.01% 0.08% 0.02% 0.03% 0.17% 0.23% 0.74% 0.03% 0.23%	24,715.46 249.96 6,703.94 	12.89% 0.02% 0.84% 10.00% 8.00% 19.76% 18.16% 3.09% 7.18% 0.06% 1.88%
Pollution tracking and monitoring a Pollutants tracking and monitoring Environmental laboratory services Transportation, storage, mail services Unspecified at family level Mail and cargo transport Passenger transport Material packing and handling Storage Transport services Transport services Transportation repair or maintenanc Management and admin services Unspecified at family level Management advisory services Human resources services Legal services Real estate services Marketing and distribution Trade policy and services Business administration services Public relations and professional c Engineering and research services Computer services Economics Statistics Manufacturing technologies Earth science services Information Technology Service Deli Biological science services Editorial, design, graphic services Unspecified at family level	7712 7713 7714 7810 7811 7812 7813 7814 7818 8010 8011 8012 8013 8014 8015 8016 8017 8110 8111 8112 8113 8114 8115 8116 8117	1,804.28 146.72 9.48 2,407,901.97 191,754.85 1,009,705.06 793,817.82 43,117.39 77,174.62 257,489.12 34,843.11 1,667,639.19 283,397.63 288,617.84 78,902.03 4,756.29 342,778.23 102,998.51 7,022.87 551,348.80 7,816.99 998,102.93 111,735.76 345,892.45 339,763.39 3,306.51 14,000.08 31,705.06 3,630.24 145,143.14 2,926.31 232,418.49 42,685.66	43,466.57 819.27 41,133.12 1,497.06 17.12 69,951.63 4,864.49 54,907.14 462.92 45.64 8,629.33 1,042.11 3,708.39 6.00	0.08% 5.18% 0.58% 0.05% 4.19% 19.02% 0.59% 0.96% 2.52% 0.19% 0.37% 1.09%	692.12 519.13 55.09 65.60 42.38 9.92 2,878.60 658.71 586.12 1,600.74 33.03 - 1,927.43 - 1,927.43 - 1,927.43	0.05% 0.01% 0.08% 0.02% 0.03% 0.17% 0.23% 0.74% 0.03% 0.23% 0.57%	24,715.46 249.96 6,703.94 	12.89% 0.02% 0.84% 10.00% 8.00% 19.76% 18.16% 3.09% 7.18% 0.06% 1.88%
Pollution tracking and monitoring a Pollutants tracking and monitoring Environmental laboratory services Transportation, storage, mail services Unspecified at family level Mail and cargo transport Passenger transport Material packing and handling Storage Transport services Transport services Transportation repair or maintenanc Management and admin services Unspecified at family level Management advisory services Human resources services Legal services Real estate services Marketing and distribution Trade policy and services Business administration services Public relations and professional c Engineering and research services Computer services Economics Statistics Manufacturing technologies Earth science services Information Technology Service Deli Biological science services Editorial, design, graphic services Unspecified at family level Advertising	7712 7713 7714 7810 7811 7812 7813 7814 7818 8010 8011 8012 8013 8014 8015 8016 8017 8110 8111 8112 8113 8114 8115 8116 8117	1,804.28 146.72 9.48 2,407,901.97 191,754.85 1,009,705.06 793,817.82 43,117.39 77,174.62 257,489.12 34,843.11 1,667,639.19 283,397.63 288,617.84 78,902.03 4,756.29 342,778.23 102,998.51 7,022.87 551,348.80 7,816.99 998,102.93 111,735.76 345,892.45 339,763.39 3,306.51 14,000.08 31,705.06 3,630.24 145,143.14 2,926.31 232,418.49 42,685.66 8,931.13	43,466.57 819.27 41,133.12 1,497.06 17.12 69,951.63 4,864.49 54,907.14 462.92 45.64 8,629.33 - 1,042.11 3,708.39 - 6.00 - 4,680.49	0.08% 5.18% 0.58% 0.05% 4.19% 17.72% 19.02% 0.59% 0.96% 2.52% 0.19% 0.37% 1.09% 0.02%	692.12 519.13 55.09 65.60 42.38 9.92 2,878.60 658.71 586.12 1,600.74 33.03 - 2,307.31 - 1,927.43 - 379.88 1,792.17 - 42.38	0.05% 0.01% 0.08% 0.02% 0.03% 0.17% 0.23% 0.74% 0.03% 0.57% 0.57%	24,715.46 249.96 6,703.94 - 3.485.85 133,477.53 55,989.92 52,401.67 - 146.99 24,598.15 - 340.81 - 6,390.15 - 3,152.49 - 4,460.70	12.89% 0.02% 0.84% 10.00% 8.00% 19.76% 18.16% 3.09% 7.18% 0.06% 1.88%
Pollution tracking and monitoring a Pollutants tracking and monitoring Environmental laboratory services Transportation, storage, mail services Unspecified at family level Mail and cargo transport Passenger transport Material packing and handling Storage Transport services Transport services Transportation repair or maintenanc Management and admin services Unspecified at family level Management advisory services Human resources services Legal services Real estate services Marketing and distribution Trade policy and services Business administration services Public relations and professional c Engineering and research services Computer services Economics Statistics Manufacturing technologies Earth science services Information Technology Service Deli Biological science services Unspecified at family level Advertising Writing and translations	7712 7713 7714 7810 7811 7812 7813 7814 7818 8010 8011 8012 8013 8014 8015 8016 8017 8111 8112 8113 8114 8115 8116 8117	1,804.28 146.72 9.48 2,407,901.97 191,754.85 1,009,705.06 793,817.82 43,117.39 77,174.62 257,489.12 34,843.11 1,667,639.19 283,397.63 288,617.84 70,902.03 4,756.29 342,778.23 102,998.51 7,022.87 551,348.80 7,816.99 998,102.93 111,735.76 345,892.45 339,763.39 3,306.51 14,000.08 31,705.06 3,630.24 145,143.14 2,926.31 232,418.49 42,685.66 8,931.13 98,833.24	43,466.57 819.27 41,133.12 1,497.06 17.12 69,951.63 4,864.49 54,907.14 462.92 45.64 8,629.33 1,042.11 3,708.39 6.00 4,680.49 2,087.88	0.08% 5.18% 0.58% 0.05% 4.19% 1.72% 19.02% 0.59% 0.96% 2.52% 0.19% 0.37% 1.09% 0.02%	692.12 519.13 55.09 65.60 42.38 9.92 2,878.60 658.71 586.12 1,600.74 33.03 2,307.31 1,927.43 379.88 1,792.17 42.38 13.50	0.05% 0.01% 0.08% 0.02% 0.03% 0.17% 0.23% 0.74% 0.03% 0.57% 0.57%	24,715.46 249.96 6,703.94 - 3.485.85 133,477.53 55,989.92 52,401.67 - 146.99 24,598.15 - 340.81 9,542.64 - 6,390.15 - 3,152.49 - 4,460.70 - 1,009.09	12.89% 0.02% 0.84% 10.00% 8.00% 19.76% 18.16% 3.09% 7.18% 0.06% 1.88% 2.17% 1.92%
Pollution tracking and monitoring a Pollutants tracking and monitoring Environmental laboratory services Transportation, storage, mail services Unspecified at family level Mail and cargo transport Passenger transport Material packing and handling Storage Transport services Transportation repair or maintenanc Management and admin services Unspecified at family level Management advisory services Human resources services Legal services Real estate services Marketing and distribution Trade policy and services Business administration services Public relations and professional c Engineering and research services Unspecified at family level Professional engineering services Computer services Economics Statistics Manufacturing technologies Earth science services Information Technology Service Deli Biological science services Editorial, design, graphic services Unspecified at family level Advertising Writing and translations Reproduction services	7712 7713 7714 7810 7811 7812 7813 7814 7818 8010 8011 8012 8013 8014 8015 8016 8017 8110 8111 8112 8113 8114 8115 8116 8117	1,804.28 146.72 9.48 2,407,901.97 191,754.85 1,009,705.06 793,817.82 43,117.39 77,174.62 257,489.12 34,843.11 1,667,639.19 283,397.63 288,617.84 78,902.03 4,756.29 342,778.23 102,998.51 7,022.87 551,348.80 7,816.99 998,102.93 111,735.76 345,892.45 339,763.39 3,306.51 14,000.08 31,705.06 3,630.24 145,143.14 2,926.31 232,418.49 42,685.66 8,931.13 98,833.24 61,317.45	43,466.57 819.27 41,133.12 1,497.06 17.12 69,951.63 4,864.49 54,907.14 462.92 45.64 8,629.33 1,042.11 3,708.39 6.00 4,680.49 2,087.88 2,212.10	0.08% 5.18% 0.58% 0.05% 4.19% 1.72% 19.02% 0.59% 0.96% 2.52% 0.19% 0.37% 1.09% 0.02%	692.12 519.13 55.09 65.60 42.38 9.92 2,878.60 658.71 586.12 1,600.74 33.03 - 2,307.31 - 1,927.43 - 379.88 1,792.17 - 42.38	0.05% 0.01% 0.08% 0.02% 0.03% 0.17% 0.23% 0.74% 0.03% 0.57% 0.57%	24,715.46 249.96 6,703.94 - 3.485.85 133,477.53 55,989.92 52,401.67 - 146.99 24,598.15 - 340.81 - 6,390.15 - 3,152.49 - 4,460.70	12.89% 0.02% 0.84% 10.00% 8.00% 19.76% 18.16% 3.09% 7.18% 0.06% 1.88%
Pollution tracking and monitoring a Pollutants tracking and monitoring Environmental laboratory services Transportation, storage, mail services Unspecified at family level Mail and cargo transport Passenger transport Material packing and handling Storage Transport services Transport services Transportation repair or maintenanc Management and admin services Unspecified at family level Management advisory services Human resources services Legal services Real estate services Marketing and distribution Trade policy and services Business administration services Public relations and professional c Engineering and research services Computer services Economics Statistics Manufacturing technologies Earth science services Information Technology Service Deli Biological science services Unspecified at family level Advertising Writing and translations	7712 7713 7714 7810 7811 7812 7813 7814 7818 8010 8011 8012 8013 8014 8015 8016 8017 8111 8112 8113 8114 8115 8116 8117	1,804.28 146.72 9.48 2,407,901.97 191,754.85 1,009,705.06 793,817.82 43,117.39 77,174.62 257,489.12 34,843.11 1,667,639.19 283,397.63 288,617.84 70,902.03 4,756.29 342,778.23 102,998.51 7,022.87 551,348.80 7,816.99 998,102.93 111,735.76 345,892.45 339,763.39 3,306.51 14,000.08 31,705.06 3,630.24 145,143.14 2,926.31 232,418.49 42,685.66 8,931.13 98,833.24	43,466.57 819.27 41,133.12 1,497.06 17.12 69,951.63 4,864.49 54,907.14 462.92 45.64 8,629.33 1,042.11 3,708.39 6.00 4,680.49 2,087.88	0.08% 5.18% 0.58% 0.05% 4.19% 1.72% 19.02% 0.59% 0.96% 2.52% 0.19% 0.37% 1.09% 0.02%	692.12 519.13 55.09 65.60 42.38 9.92 2,878.60 658.71 586.12 1,600.74 33.03 2,307.31 1,927.43 379.88 1,792.17 42.38 13.50	0.05% 0.01% 0.08% 0.02% 0.03% 0.17% 0.23% 0.74% 0.03% 0.57% 0.57%	24,715.46 249.96 6,703.94 - 3.485.85 133,477.53 55,989.92 52,401.67 - 146.99 24,598.15 - 340.81 9,542.64 - 6,390.15 - 3,152.49 - 4,460.70 - 1,009.09	12.89% 0.02% 0.84% 10.00% 8.00% 19.76% 18.16% 3.09% 7.18% 0.06% 1.88% 2.17% 1.92%
Pollution tracking and monitoring a Pollutants tracking and monitoring Environmental laboratory services Transportation, storage, mail services Unspecified at family level Mail and cargo transport Passenger transport Material packing and handling Storage Transport services Transportation repair or maintenanc Management and admin services Unspecified at family level Management advisory services Human resources services Legal services Real estate services Marketing and distribution Trade policy and services Business administration services Public relations and professional c Engineering and research services Unspecified at family level Professional engineering services Computer services Economics Statistics Manufacturing technologies Earth science services Information Technology Service Deli Biological science services Editorial, design, graphic services Unspecified at family level Advertising Writing and translations Reproduction services	7712 7713 7714 7810 7811 7812 7813 7814 7818 8010 8011 8012 8013 8014 8015 8016 8017 8110 8111 8112 8113 8114 8115 8116 8117	1,804.28 146.72 9.48 2,407,901.97 191,754.85 1,009,705.06 793,817.82 43,117.39 77,174.62 257,489.12 34,843.11 1,667,639.19 283,397.63 288,617.84 78,902.03 4,756.29 342,778.23 102,998.51 7,022.87 551,348.80 7,816.99 998,102.93 111,735.76 345,892.45 339,763.39 3,306.51 14,000.08 31,705.06 3,630.24 145,143.14 2,926.31 232,418.49 42,685.66 8,931.13 98,833.24 61,317.45	43,466.57 819.27 41,133.12 1,497.06 17.12 69,951.63 4,864.49 54,907.14 462.92 45.64 8,629.33 1,042.11 3,708.39 6.00 4,680.49 2,087.88 2,212.10	0.08% 5.18% 0.58% 0.05% 4.19% 1.72% 19.02% 0.59% 0.96% 2.52% 0.19% 0.37% 1.09% 0.02%	692.12 519.13 55.09 65.60 42.38 9.92 2,878.60 658.71 586.12 1,600.74 33.03 2,307.31 1,927.43 379.88 1,792.17 42.38 13.50 1,736.29	0.05% 0.01% 0.08% 0.02% 0.03% 0.17% 0.23% 0.74% 0.03% 0.57% 0.57%	24,715.46 249.96 6,703.94 - 3,485.85 133,477.53 55,989.92 52,401.67 - 146.99 24,598.15 - 340.81 - 6,390.15 - 3,152.49 4,460.70 - 1,009.09 3,451.61	12.89% 0.02% 0.84% 10.00% 8.00% 19.76% 18.16% 3.09% 7.18% 0.06% 1.88% 2.17% 1.92%
Pollution tracking and monitoring a Pollutants tracking and monitoring Environmental laboratory services Transportation, storage, mail services Unspecified at family level Mail and cargo transport Passenger transport Material packing and handling Storage Transport services Transport services Transportation repair or maintenanc Management and admin services Unspecified at family level Management advisory services Human resources services Legal services Real estate services Marketing and distribution Trade policy and services Business administration services Public relations and professional c Engineering and research services Computer services Economics Statistics Manufacturing technologies Earth science services Information Technology Service Deli Biological science services Unspecified at family level Advertising Writing and translations Reproduction services Photographic services Graphic design	7712 7713 7714 7810 7811 7812 7813 7814 7818 8010 8011 8012 8013 8014 8015 8016 8017 8111 8112 8113 8114 8115 8117 8110 8111 8112 8113 8114 8115 8117	1,804.28 146.72 9.48 2,407,901.97 191,754.85 1,009,705.06 793,817.82 43,117.39 77,174.62 257,489.12 34,843.11 1,667,639.19 283,397.63 288,617.84 78,902.03 4,756.29 342,778.23 102,998.51 7,022.87 551,348.80 7,816.99 998,102.93 111,735.76 345,892.45 339,763.39 3,306.51 14,000.08 31,705.06 3,630.24 145,143.14 2,926.31 232,418.49 42,685.66 8,931.13 99,833.24 61,317.45 6,088.30 14,008.37	43,466.57 819.27 41,133.12 1,497.06 17.12 69,951.63 4,864.49 54,907.14 462.92 45.64 8,629.33 1,042.11 3,708.39 6.00 4,680.49 2,087.88 2,212.10 39.99	0.08% 5.18% 0.58% 0.05% 4.19% 17.2% 19.02% 0.59% 0.96% 2.52% 0.19% 0.37% 1.09% 0.02% 2.01% 2.11% 3.61% 0.66%	692.12 519.13 55.09 65.60 42.38 9.92 2,878.60 658.71 586.12	0.05% 0.01% 0.08% 0.02% 0.03% 0.17% 0.23% 0.74% 0.03% 0.57% 0.57%	24,715.46 249.96 6,703.94 3.485.85 133,477.53 55,989.92 52,401.67 146.99 24,598.15 340.81 9,542.64 - 6,390.15 - 3,152.49 4,460.70 - 1,009.09 3,451.61	12.89% 0.02% 0.84% 10.00% 8.00% 19.76% 18.16% 3.09% 7.18% 0.06% 1.88% 2.17% 1.92%
Pollution tracking and monitoring a Pollutants tracking and monitoring Environmental laboratory services Transportation, storage, mail services Unspecified at family level Mail and cargo transport Passenger transport Material packing and handling Storage Transport services Transport services Transportation repair or maintenanc Management and admin services Unspecified at family level Management advisory services Human resources services Legal services Real estate services Marketing and distribution Trade policy and services Business administration services Public relations and professional c Engineering and research services Computer services Economics Statistics Manufacturing technologies Earth science services Information Technology Service Deli Biological science services Editorial, design, graphic services Unspecified at family level Advertising Writing and translations Reproduction services Photographic services Graphic design Professional artists and performers	7712 7713 7714 7810 7811 7812 7813 7814 7818 8010 8011 8012 8013 8014 8015 8016 8017 8110 8111 8112 8113 8114 8115 8116 8117	1,804.28 146.72 9.48 2,407,901.97 191,754.85 1,009,705.06 793,817.82 43,117.39 77,174.62 257,489.12 34,843.11 1,667,639.19 283,397.63 288,617.84 78,902.03 4,756.29 342,778.23 102,998.51 7,022.87 551,348.80 7,816.99 998,102.93 111,735.76 345,892.45 339,763.39 3,306.51 14,000.08 31,705.06 3,630.24 145,143.14 2,926.31 232,418.49 42,685.66 8,931.13 98,833.24 61,317.45 6,088.30 14,008.37 554.35	43,466.57 819.27 41,133.12 1,497.06 17.12 69,951.63 4,864.49 54,907.14 462.92 45.64 8,629.33 1,042.11 3,708.39 6.00 4,680.49 2,087.88 2,212.10 39.99 340.51	0.08% 5.18% 0.58% 0.05% 4.19% 1.72% 19.02% 0.59% 0.96% 2.52% 0.19% 0.02% 2.01% 2.01% 2.11% 3.61% 0.66% 2.43%	692.12 519.13 55.09 65.60 42.38 9.92 2,878.60 658.71 586.12 1,600.74 33.03 1,927.43 - 1,927.43 - 42.38 13.50 1,736.29	0.05% 0.01% 0.08% 0.02% 0.03% 0.17% 0.23% 0.74% 0.03% 0.23% 0.57% 0.26% 0.77%	24,715.46 249.96 6,703.94 - 3,485.85 133,477.53 55,989.92 52,401.67 - 146.99 24,598.15 - 340.81 - 6,390.15 - 3,152.49 4,460.70 - 1,009.09 3,451.61	12.89% 0.02% 0.84% 10.00% 8.00% 19.76% 18.16% 3.09% 7.18% 0.06% 1.88% 1.88% 1.92% 1.02% 5.63%
Pollution tracking and monitoring a Pollutants tracking and monitoring Environmental laboratory services Transportation, storage, mail services Unspecified at family level Mail and cargo transport Passenger transport Material packing and handling Storage Transport services Transport services Transportation repair or maintenanc Management and admin services Unspecified at family level Management advisory services Human resources services Legal services Real estate services Marketing and distribution Trade policy and services Business administration services Public relations and professional c Engineering and research services Computer services Economics Statistics Manufacturing technologies Earth science services Information Technology Service Deli Biological science services Unspecified at family level Advertising Writing and translations Reproduction services Photographic services Graphic design Professional artists and performers Public sector related services	7712 7713 7714 7810 7811 7812 7813 7814 7818 8010 8011 8012 8013 8014 8015 8016 8017 8111 8112 8113 8114 8115 8117 8110 8111 8112 8113 8114 8115 8117	1,804.28 146.72 9.48 2,407,901.97 191,754.85 1,009,705.06 793,817.82 43,117.39 77,174.62 257,489.12 34,843.11 1,667,639.19 283,397.63 288,617.84 78,902.03 4,756.29 342,778.23 102,998.51 7,022.87 551,348.80 7,816.99 998,102.93 111,735.76 345,892.45 339,763.39 3,306.51 14,000.08 31,705.06 3,630.24 145,143.14 2,926.31 232,418.49 42,685.66 8,931.13 98,833.24 61,317.45 6,088.30 14,008.37 554.35 177,630.70	43,466.57 819.27 41,133.12 1,497.06 17.12 69,951.63 4,864.49 54,907.14 462.92 45.64 8,629.33 1,042.11 3,708.39 6.00 4,680.49 2,087.88 2,212.10 39.99 340.51 3,646.85	0.08% 5.18% 0.58% 0.05% 4.19% 17.2% 19.02% 0.59% 0.96% 2.52% 0.19% 0.37% 1.09% 0.02% 2.01% 2.11% 3.61% 0.66%	692.12 519.13 55.09 65.60 42.38 9.92 2,878.60 658.71 586.12	0.05% 0.01% 0.08% 0.02% 0.03% 0.17% 0.23% 0.74% 0.03% 0.57% 0.57%	24,715.46 249.96 6,703.94 - 3.485.85 133,477.53 55,989.92 52,401.67 - 146.99 24,598.15 - 340.81 - 6,390.15 - 3,152.49 4,460.70 - 1,009.09 3,451.61 - 1,092.85	12.89% 0.02% 0.84% 10.00% 8.00% 19.76% 18.16% 3.09% 7.18% 0.06% 1.88% 2.17% 1.92%
Pollution tracking and monitoring a Pollutants tracking and monitoring Environmental laboratory services Transportation, storage, mail services Unspecified at family level Mail and cargo transport Passenger transport Material packing and handling Storage Transport services Transport services Transportation repair or maintenanc Management and admin services Unspecified at family level Management advisory services Human resources services Legal services Real estate services Marketing and distribution Trade policy and services Business administration services Public relations and professional c Engineering and research services Computer services Economics Statistics Manufacturing technologies Earth science services Information Technology Service Deli Biological science services Unspecified at family level Advertising Writing and translations Reproduction services Photographic services Graphic design Professional artists and performers Public sector related services Unspecified at family level	7712 7713 7714 7810 7811 7812 7813 7814 7818 8010 8011 8012 8013 8014 8015 8016 8017 8110 8111 8112 8113 8114 8115 8116 8117 8210 8211 8212 8213 8214 8215	1,804.28 146.72 9.48 2,407,901.97 191,754.85 1,009,705.06 793,817.82 43,117.39 77,174.62 257,489.12 34,843.11 1,667,639.19 283,397.63 288,617.84 78,902.03 4,756.29 342,778.23 102,998.51 7,022.87 551,348.80 7,816.99 998,102.93 111,735.76 345,892.45 339,763.39 3,306.51 14,000.08 31,705.06 3,630.24 145,143.14 2,926.31 232,418.49 42,685.66 8,931.13 99,833.24 61,317.45 6,088.30 14,008.37 554.35	43,466.57 819.27 41,133.12 1,497.06 17.12 69,951.63 4,864.49 54,907.14 462.92 45.64 8,629.33 1,042.11 3,708.39	0.08% 5.18% 0.58% 0.05% 4.19% 1.72% 19.02% 0.59% 0.96% 2.52% 0.19% 0.37% 1.09% 2.01% 2.01% 2.01%	692.12 519.13 55.09 65.60 42.38 9.92 2,878.60 658.71 586.12 1,600.74 33.03 - 1,927.43 - 1,927.43 - 1,927.43 - 1,792.17 42.38 13.50 1,736.29 - 779.90	0.05% 0.01% 0.08% 0.02% 0.03% 0.17% 0.23% 0.74% 0.03% 0.57% 0.26% 0.77% 0.26% 0.47% 0.01% 2.83%	24,715.46 249.96 6,703.94 - 3,485.85 133,477.53 55,989.92 52,401.67 - 146.99 24,598.15 - 340.81 - 6,390.15 - 3,152.49 - 1,009.09 3,451.61 - 1,092.85	12.89% 0.02% 0.84% 10.00% 8.00% 19.76% 18.16% 3.09% 7.18% 0.06% 1.88% 2.17% 1.92% 5.63%
Pollution tracking and monitoring a Pollutants tracking and monitoring Environmental laboratory services Transportation, storage, mail services Unspecified at family level Mail and cargo transport Passenger transport Material packing and handling Storage Transport services Transport services Transportation repair or maintenanc Management and admin services Unspecified at family level Management advisory services Human resources services Legal services Real estate services Marketing and distribution Trade policy and services Business administration services Public relations and professional c Engineering and research services Computer services Economics Statistics Manufacturing technologies Earth science services Information Technology Service Deli Biological science services Unspecified at family level Advertising Writing and translations Reproduction services Photographic services Graphic design Professional artists and performers Public sector related services	7712 7713 7714 7810 7811 7812 7813 7814 7818 8010 8011 8012 8013 8014 8015 8016 8017 8111 8112 8113 8114 8115 8117 8110 8111 8112 8113 8114 8115 8117	1,804.28 146.72 9.48 2,407,901.97 191,754.85 1,009,705.06 793,817.82 43,117.39 77,174.62 257,489.12 34,843.11 1,667,639.19 283,397.63 288,617.84 78,902.03 4,756.29 342,778.23 102,998.51 7,022.87 551,348.80 7,816.99 998,102.93 111,735.76 345,892.45 339,763.39 3,306.51 14,000.08 31,705.06 3,630.24 145,143.14 2,926.31 232,418.49 42,685.66 8,931.13 98,833.24 61,317.45 6,088.30 14,008.37 554.35 177,630.70	43,466.57 819.27 41,133.12 1,497.06 17.12 69,951.63 4,864.49 54,907.14 462.92 45.64 8,629.33 1,042.11 3,708.39 6.00 4,680.49 2,087.88 2,212.10 39.99 340.51 3,646.85	0.08% 5.18% 0.58% 0.05% 4.19% 1.72% 19.02% 0.59% 0.96% 2.52% 0.19% 0.02% 2.01% 2.01% 2.11% 3.61% 0.66% 2.43%	692.12 519.13 55.09 65.60 42.38 9.92 2,878.60 658.71 586.12 1,600.74 33.03 1,927.43 - 1,927.43 - 42.38 13.50 1,736.29	0.05% 0.01% 0.08% 0.02% 0.03% 0.17% 0.23% 0.74% 0.03% 0.23% 0.57% 0.26% 0.77%	24,715.46 249.96 6,703.94 - 3.485.85 133,477.53 55,989.92 52,401.67 - 146.99 24,598.15 - 340.81 - 6,390.15 - 3,152.49 4,460.70 - 1,009.09 3,451.61 - 1,092.85	12.89% 0.02% 0.84% 10.00% 8.00% 19.76% 18.16% 3.09% 7.18% 0.06% 1.88% 1.88% 1.88%



Family	Total	ILO	%	IMO	%	IOM	%
				- 11110	70	- IOM	/0
				_		-	
				131 65	0.07%	14 101 42	6.97%
				-	0.01 /	- 1,101112	0.0170
8410		-		-		12.020.60	24.48%
		673.63	1.75%	_			1.00%
				_		-	
		948.06	1.52%	131.65	0.21%	1.695.41	2.71%
		-		-		-	
		-		20.55	0.00%	2.639.73	0.55%
		-		-		272.61	19.34%
8510		-		-		295.76	0.07%
		-		-		-	
		-		17.94	0.08%	2.060.92	8.78%
		_		-		_,,,,,,,	
		-		-		_	
		_		2 61	0.85%	_	
		_			0.0070	_	
		_		-		10 44	100.00%
		_		_		-	100.007
0001		14 312 09	8 19%	227 12	0.13%	3 345 83	1.91%
		14,012.00	0.1570	-	0.1070	0,040.00	1.01/
8610		13 12/1 28	12 50%	218 50	n 21%	171 57	0.16%
		13,124.20	12.5570	210.00	0.2170		15.20%
		-				431.30	13.20 /
		1 197 90	2 71%	-		2 676 36	6.12%
		1,107.00	2.7 170	9 53	0.07%	2,070.30	0.1270
0014		460.24	0.069/			6 227 90	2.34%
		100.21	0.06 /6	104.30	0.06 /6	0,227.00	2.34/0
0010		160.21	0.42%	-		-	
		100.21	0.42 /0		0.120/	6 200 04	4.69%
		-		104.30	0.1270		0.04%
				-			0.04 70
		-		-		-	
		-		-			
9015		4.00	0.000/			_	
			0.00%			-	
0110		-		-		-	
		1.60	0.000/	-		-	
9111				700.24	0.450/	0.420.72	4.700/
		2,905.91	0.57%	/88.34	0.15%	9,139.73	1.78%
0040		-		-		44.47	0.450/
		-		-		41.17	0.45%
		0.005.04	0.000/	700.04	0.000/	- 000 50	0.550/
9212							2.55%
		-,	2.18%		0.08%	· · · · · · · · · · · · · · · · · · ·	0.53%
		-		-		-	
		-		-		-	
		-		-		-	
		-		-			0.50%
		-	0.4007	-			0.06%
	•			-		956.30	2.03%
			10.11%	-		-	
		-		188.94	20.55%	-	
9317							
	17,936.73	47.11	0.26%	-		7,376.80	41.13%
	78.50	-		-		-	
9410	7,641.59	-		-		-	
9413	10,216.64	47.11	0.46%	-		7,376.80	72.20%
	179,993.16	-		-		-	
	348.53	-		-		-	
9510	340.33						
9510 9512	28,768.88	-		-		-	
9512 9513		-		- -			
9512	28,768.88			- - -		-	
	8311 8312 8410 8411 8412 8413 8414 8510 8511 8512 8513 8515 8516 8517 8521 8537 8610 8611 8612 8613 8614 9010 9011 9012 9013 9014 9015 9110 9111 9212 9310 9311 9312 9313 9314 9315 9316 9317	8311 73,284.41 8312 16,207.33 202,415.66 23,909.39 8410 49,108.25 8411 38,404.14 8412 28,171.04 8413 62,498.52 8414 324.32 478,362.89 1,409.84 8510 444,150.32 8511 5,290.95 8512 23,467.81 8513 879.88 8515 2,766.24 8516 305.39 8517 81.59 8521 10.44 8537 0,43 174,733.74 9,345.89 8610 104,235.73 8611 3,275.93 8612 1,090.71 8613 43,760.81 8614 13,024.67 265,967.52 39,073.70 9010 37,893.50 9011 132,490.21 9012 55,095.82 9013 5.25 9014 55.43	8311 73,284.41 2,638.63 8312 16,207.33 233.96 202,415.66 2,096.11 23,909.39 168.96 8410 49,108.25 - 8411 38,404.14 673.63 8412 28,171.04 305.46 8413 62,498.52 948.06 8414 324.32 - 478,362.89 - - 1,409.84 - - 8510 444,150.32 - 8511 5,290.95 - 8512 23,467.81 - 8513 879.88 - 8515 2,766.24 - 8516 305.39 - 8517 81.59 - 8521 10.44 - 8537 0.43 - 8610 104,235.73 13,124.28 8611 3,275.93 - 8612 1,090.71 - 8613 43,760.81 1,187.80	8311 73,284.41 2,638.63 3,60% 8312 16,207.33 233.96 1,44% 202,415.66 2,096.11 1,04% 23,993.39 168.96 0.71% 8410 49,108.25 - 8411 38,404.14 673.63 1,75% 8412 28,171.04 305.46 1,08% 8413 62,498.52 948.06 1.52% 8414 324,32 - 478,362.89 - - 1,409.84 - - 8510 444,150.32 - 8511 5,290.95 - 8512 23,467.81 - 8515 2,766.24 - 8516 305.39 - 8517 81.59 - 8521 10.44 - 8537 0.43 - 174,733,74 14,312.09 8.19% 8610 104,235.73 13,124.28 12.59% 8611	8311 73,284,41 2,638,63 3,60% - 8312 16,207,33 233,96 1,44% - 202,415,66 20,906,11 1,04% 131,65 23,909,39 168,96 0,71% - 8410 49,108,25 - - 8411 38,404,14 673,63 1,75% - 8412 28,171,04 305,46 1,08% - 8414 324,32 - - - 478,362,89 - 20,55 - - 8414 324,32 - - - 444,150,32 - - - - 8510 444,150,32 - - - - 8513 879,88 - - - - 8515 2,766,24 - - - - - - - - - - - - - - - - -	8311 73.284.41 2.638.63 3.60% 202,415.66 2.096.11 1.04% 131.65 0.07% 23,909.39 168.96 0.71%	8311



Spend at family level (Thousand USD)	Family	Total	ITC	%	ITU	%	OPCW	%
Live plant and animal material	I allilly	98,196.63	93.27	0.09%		/0	-	/0
Unspecified at family level		921.95	93.27	10.12%	_		-	
Live animals	1010	10,284.51	-	1011270	-		-	
Animal feed	1012	7,221.51	-		-		-	
Animal containment and habitats	1013	825.96	-		_		-	
Seeds and bulbs and seedlings and c	1015	43.867.21	-		-		-	
Floriculture and silviculture produ	1016	1,690.95	-		-		-	
Fertilizers and plant nutrients and	1017	9,598.25	-		-		-	
Pest control products	1019	23,772.78	-		-		-	
Live plants of high species or vari	1021	6.80	-		_		-	
Fresh cut floral bouquets	1034	6.70	_		_		_	
Mineral and textile materials		11.753.55	-		_			
Unspecified at family level		118.66	-		_		-	
Minerals and ores and metals	1110	135.91	-		_		_	
Earth and stone	1111	7,158.98	_		_		_	
Non edible plant and forestry produ	1112	3,813.19	-		_		_	
Non edible animal products	1113	42.63	-		_		_	
Fibers and threads and yarns	1115	216.13	_		_		_	
Fabrics and leather materials	1116	227.92	-		_		_	
Alloys	1117	40.12	_		_		_	
Chemicals	1117	6,121.91	-		_		16.54	0.27%
Unspecified at family level		1,224.27	_		_		-	0.21 /0
Explosive materials	1213	410.88	_		_		-	
Elements and gases	1214	1,437.33	_		_		16.54	1.15%
Additives	1216	2,494.95					-	1.1070
Colorants	1217	15.81	_		_		_	
Waxes and oils	1218	362.50	-		<u>-</u>		-	
Solvents	1219	3.90	-		-		-	
	1235		-		-		-	
Compounds and mixtures		172.05	-		-		-	
Pharmaceutical drug precursors	1236	0.23	-		-		-	
Resin, rubber, elastomeric material		377.45	-		•		•	
Unspecified at family level	1010	2.42	-		-		-	
Rubber and elastomers	1310	0.65	-		-		-	
Resins and rosins and other resin d	1311	374.38	- 0.50	0.000/	400.70	0.000/	04.04	0.400/
Paper materials and products	1110	12,187.56	9.52	0.08%	100.72	0.83%	21.34	0.18%
Paper materials	1410	348.52	-	0.000/	-	0.000/	21.34	6.12%
Paper products	1411	10,950.17	3.60	0.03%	100.72	0.92%	-	
Industrial use papers	1412	888.87	5.92	0.67%	-		-	0.000/
Fuels and lubricants etc.		589,861.70	4.21	0.00%	-		27.21	0.00%
Unspecified at family level		9,551.15	-		-		-	
Fuels	1510	576,465.59	4.21	0.00%	-		21.88	0.00%
Gaseous fuels and additives	1511	573.90	-		-		5.34	0.93%
Lubricants and oils and greases and	1512	3,271.06	-		-		-	
Mining and well drilling equipment		4,659.57	-		-		-	
Mining and quarrying machinery and	2010	2,245.34	-		-		-	
Well drilling and operation equipme	2011	1,076.66	-		-		-	
Oil and gas drilling and exploratio	2012	1,284.00	-		-		-	
Oil and gas operating and productio	2014	53.57	-		-		-	
Farming, fishing equipment		39,964.17	148.83	0.37%	-		-	
Agricultural and forestry and lands	2110	33,917.90	148.83	0.44%	-		-	
Fishing and aquaculture equipment	2111	6,046.27	-		-		-	
Building and construction machinery		8,643.38	-		-		-	
Unspecified at family level		2,895.63	-		-		-	
Heavy construction machinery and eq	2210	5,747.75	-		_		-	
Industrial manufacturing machinery		13,384.46						ľ
Unspecified at family level		159.70	-	,	-		-	
Raw materials processing machinery	2310	2,339.02	-		-		-	
Textile and fabric machinery and ac	2312	1,343.84	-		-		-	
Lapidary machinery and equipment	2313	51.89	-		-		-	
Leatherworking repairing machinery	2314	1,743.36	-		-		-	
Industrial process machinery and eq	2315	903.03	-		-		-	
Foundry machines and equipment and	2316	27.39	-		-		-	
Industrial food and beverage equipm	2318	1,529.63	-		-		-	
Mixers and their parts and accessor	2319	100.08	-		-		-	
Mass transfer equipment	2320	418.07	-		-		-	
Electronic manufacturing machinery	2321	4.31	-		-		-	
Sawmilling and lumber processing ma	2323	56.40	-		-		_	
Metal cutting machinery and accesso	2324	952.08	-		-		-	
Metal forming machinery and accesso	2325	1,049.87	-		_			
Welding and soldering and brazing m	2327	440.76	_		-		-	
Metal treatment machinery	2328	47.86	_		_		_	
Industrial machine tools	2329	2,111.36	-		-		-	
Wire machinery and equipment	2330	105.82	-		-		-	
Material handling machinery		73,549.32	8.10	0.01%	8.09	0.01%	26.68	0.04%
Unspecified at family level		9,779.97	5.10	0.01/0	0.09	0.01/0	-	0.0-170
Material handling machinery and equ	2410	12,764.47	_		-		-	
Containers and storage	2411	33,147.96			-		26.68	0.08%
Packaging materials	2411	4,835.04	8.10	0.17%	8.09	0.17%	20.00	0.0070
Industrial refrigeration	2412	6,823.96	5.10	J. 17 /U	-	5.17/0	-	
Packing supplies	2413	6.197.92	-		-		-	
Motor vehicles and parts	47 IT	373,728.80			82.63	0.02%	91.99	0.02%
Unspecified at family level		44,507.11			02.03	0.02 /0	91.99	0.02 /6
Motor vehicles	2510	283,816.91	-		82.63	0.03%	91.99	0.03%
Marine transport	2510	4,873.18	-		02.03	0.0370	91.99	0.0370
Railway and tramway machinery and e	2512	339.40	-		-		-	
Tallway and Halliway machillery and e	2012	339.40	-		-		<u>-</u>	



Spend at family level (Thousand USD)	Family	Total	ITC	%	ITU	%	OPCW	%
Aircraft	2513	250.72	-		-		-	
Spacecraft	2515	0.79	-		-		-	
Non motorized cycles	2516	946.23	-		-		-	
Transportation components and syste	2517	34,571.66	-		-		-	
Vehicle bodies and trailers	2518	1,366.60	-		-		-	
Transportation services equipment	2519	3,046.73	-		-		-	
Aerospace systems and components an	2520	9.47	-		-		-	
Power generation machinery		121,006.93	-		-		32.15	0.03%
Unspecified at family level		3.59	-		-		-	
Power sources	2610	24,359.32	-		-		-	0.000/
Batteries and generators and kineti	2611	55,828.49	-		-		32.15	0.06%
Electrical wire and cable and harne	2612	9,549.62	-		-		-	
Power generation	2613	29,652.26	-		-		-	
Atomic and nuclear energy machinery	2614	1,613.66	-		-		-	
Tools and general machinery		113,917.45	-		-		-	
Unspecified at family level Hand tools	2711	91,029.25	-		-		-	
	2711	21,568.71	-		-		-	
Hydraulic machinery and equipment	2712	733.79 99.29			-		-	
Pneumatic machinery and equipment		486.40	-		-		-	
Automotive specialty tools Structures, construction components	2714	197,255.78	15.20	0.01%	144.54	0.07%	7.47	0.00%
Unspecified at family level		86,660.48	15.20	0.0176	144.54	0.07 /0	- 1.41	0.00 /6
Structural components and basic sha	3010	7,847.39			-		-	
Concrete and cement and plaster	3011	8,280.84	-		_		_	
Roads and landscape	3012	6,096.48	<u>-</u>		_		_	
Structural building products	3013	16,267.37	_		_		-	
Insulation	3014	434.72	-		_		_	
Exterior finishing materials	3015	7,808.69	15.20	0.19%	-		-	
Interior finishing materials	3016	1,966.43	-	3.1370	105.94	5.39%	7.47	0.38%
Doors and windows and glass	3017	1,104.29	-		-	3.0070	-	3.0070
Plumbing fixtures	3018	832.45	-		-		-	
Construction and maintenance suppor	3019	2,027.18	-		38.60	1.90%	-	
Portable Structure Building Compone	3024	4,274.46	-		-		-	
Structural materials	3026	53.654.99	-		-		-	
Manufacturing components		15,437.19						
Unspecified at family level		0.22	-		-		-	
Forgings	3113	1.21	-		-		-	
Rope and chain and cable and wire a	3115	3,980.70	-		-		-	
Hardware	3116	8,295.96	-		-		-	
Bearings and bushings and wheels an	3117	40.54	-		-		-	
Packings glands boots and covers	3118	0.18	-		-		-	
Grinding and polishing and smoothin	3119	9.40	-		-		-	
Adhesives and sealants	3120	227.81	-		-		-	
Paints and primers and finishes	3121	859.19	-		-		-	
Industrial optics	3124	8.50	-		-		-	
Pneumatic and hydraulic and electri	3125	1,910.80	-		-		-	
Housings and cabinets and casings	3126	41.07	-		-		-	
Stampings and sheet components	3128	0.89	-		-		-	
Fabricated sheet assemblies	3134	7.53	-		-		-	
Magnets and magnetic materials	3138	2.47	-		-		-	
Machinings	3139	0.37	-		-		-	
Gaskets	3140	17.00	-		-		-	
Seals	3141	33.36	-		-			
Electronic components	0040	3,513.61	-		-		-	
Printed circuits and integrated cir	3210	535.03	-		-		-	
Discrete semiconductor devices	3211	1.33	-		-		-	
Passive discrete components	3212	272.25	-		-		-	
Electronic hardware and component p	3213	2,511.34	-		-		-	
Automation control devices and comp	3215	193,66 73,220.68					42.53	0.06%
Electrical systems components Unspecified at family level			•				42.53	0.06%
Lamps and lightbulbs and lamp compo	3910	1.58	-		-			
Lighting Fixtures and Accessories	3910	33,510.72 7,173.61	-		-		-	
Electrical equipment and components	3912	31,751.63	-		-		_	
Electrical wire management devices	3913	783.15			-		42.53	5.43%
Distribution equipment	3913	35,297.91	_		-		6.66	0.02%
Unspecified at family level		0.31				_	-	0.02 /6
Heating and ventilation and air cir	4010	13,636.07	-		-		-	
Fluid and gas distribution	4014	691.87	-		-		-	
Industrial pumps and compressors	4015	12,788.47	-		-		-	
Industrial filtering and purificati	4016	3,607.07	-		-		6.66	0.18%
Pipe piping and pipe fittings	4017	4,517.07	-		-		-	3.1070
Tubes tubing and tube fittings	4018	57.05	_		-		_	
Laboratory and testing equipment		113,017.80	471.35	0.42%			665.23	0.59%
Unspecified at family level		20,107.68		7.12/0	-		-	
Laboratory and scientific equipment	4110	42,425.30	-		-		451.61	1.06%
	4111	36,091.52	-		_		21.34	0.06%
Measuring and observing and testing		,	471.35	3.27%	-		192.28	1.34%
		14,393.29	47 1.33					
Measuring and observing and testing Laboratory supplies and fixtures Medical equipment	4112	14.393.29 615,732.11	471.33				86.45	0.01%
Laboratory supplies and fixtures		14.393.29 615,732.11 271,504.75	- -		-		86.45	0.01%
Laboratory supplies and fixtures Medical equipment	4112	615,732.11	-					0.01%
Laboratory supplies and fixtures Medical equipment Unspecified at family level	4112 4.2e	615,732.11 271,504.75	-		•			0.01%
Laboratory supplies and fixtures Medical equipment Unspecified at family level Veterinary equipment and supplies	4112 4.2e 4212	615,732.11 271,504.75 3,752.45	-		-			0.01%
Laboratory supplies and fixtures Medical equipment Unspecified at family level Veterinary equipment and supplies Medical apparel and textiles	4.2e 4.212 4213	615,732.11 271,504.75 3,752.45 1,115.55	-		-			0.01%

				0/		0/	0.000	01
Spend at family level (Thousand USD)	Family	Total	ITC	%	ITU	%	OPCW	%
Mobile medical services products		76,320.91	-		-		74.71	0.10%
Patient exam and monitoring product	4218	18,495.91	_		_		_	
Medical facility products	4219	18,566.44					11.74	0.06%
			-		-		11.74	0.00%
Medical diagnostic imaging and nucl	4220	3,439.35	-		-		-	
Independent living aids for the phy	4221	13,529.71	-		-		-	
Intravenous and arterial administra	4222	189.31	_		-		-	
Clinical nutrition	4223	151,073.34	_		_		_	
Orthopedic and prosthetic and sport	4224	211.85	-		-		-	
Physical and occupational therapy a	4225	5.04	-		-		-	
Postmortem and mortuary equipment a	4226	38.21	_		-		-	
Respiratory and anesthesia and resu	4227	3,081.43					_	
			_		-		_	
Medical cleaning and sterilization	4228	1,474.50	-		-		-	
Surgical products	4229	1,086.03	-		-		-	
Medical training and education supp	4230	1,023.61	-		_		_	
Wound care products	4231	422.73						
	4201		000.04	0.000/	0.405.07	0.540/	0.000.40	0.500/
IT and communications equipment		458,930.92	383.31	0.08%	2,485.37	0.54%	2,639.18	0.58%
Unspecified at family level		51,903.44	-		-		-	
Communications Devices and Accessor	4319	21,128.09	_		_		_	
	4320				560.75	2.32%		
Components for information technolo		24,208.98				2.3270		
Computer Equipment and Accessories	4321	196,122.15	60.53	0.03%	-		15.48	0.01%
Data Voice or Multimedia Network Eq	4322	101,422.09	-		-		-	
Software	4323	64,146.16	322.79	0.50%	1,924.62	3.00%	2,623.70	4.09%
	4020							
Office equipment		157,379.21	32.59	0.02%	133.04	0.08%	50.69	0.03%
Unspecified at family level		28,656.02	-		-		-	
Office machines and their supplies	4410	84,148.09	5.85	0.01%	_		50.69	0.06%
Office and desk accessories	4411	10,702.82	2.00					3.20,0
				0.000/	400.04	0.000/	-	
Office supplies	4412	33,872.28	26.75	0.08%	133.04	0.39%		
Printing, photo and AV equipment		16,408.01	7.12	0.04%			33.52	0.20%
Unspecified at family level		24.27	-		_		-	
	4540				-			
Printing and publishing equipment	4510	2,613.63	-	_	-		-	
Audio and visual presentation and c	4511	9,382.16	7.12	0.08%	-		33.52	0.36%
Photographic or filming or video eq	4512	4,024.22	-		_		_	
Photographic and recording media	4513	345.78	_				_	
3 1					-		-	
Photographic filmmaking supplies	4514	17.95	-		-		-	
Security and safety equipment		71,568.55	10.86	0.02%			171.94	0.24%
Unspecified at family level		75.75	_		_			
	4040							
Light weapons and ammunition	4610	8,744.01	-		-		-	
Rockets and subsystems	4613	13.39	-		-		-	
Law enforcement	4615	12,429.07	_		_		_	
Public safety and control	4616	452.17						
			40.00	0.000/	-		457.05	0.000/
Security surveillance and detection	4617	17,552.48	10.86	0.06%	-		157.85	0.90%
Personal safety and protection	4618	8,350.64	-		-		14.09	0.17%
Fire protection	4619	3,024.14	_		_		_	
	4620							
Defense and law enforcement and sec		12,513.71	-		-		-	
Workplace safety equipment and supp	4621	1,290.22	-		-		-	
Military weapon and ammunition disa	4622	7,122.98	-		_		_	
Cleaning equipment		28,313.84	-				16.01	0.06%
							10.01	0.0070
Unspecified at family level		48.12	-		-		-	
Water and wastewater treatment supp	4710	22,569.12	-		-		16.01	0.07%
Industrial laundry and dry cleaning	4711	388.45	_		-		-	
Janitorial equipment	4712	1,748.88					_	
			-		-		-	
Cleaning and janitorial supplies	4713	3,559.26	-		-		-	
Services industry equipment		13,840.49						
Institutional food services equipme	4810	13,562.49	_		_		_	
Vending machines	4811	39.96	-		-		-	
Funeral equipment and materials	4813	238.04	-				<u> </u>	
Sports and recreational equipment		170,462.56			24.46	0.01%	12.81	0.01%
Unspecified at family level		3.94	-		-		-	
	4040		-		24.40	1.040/		0.600/
Collectibles and awards	4910	2,029.89			24.46	1.21%	12.81	0.63%
Camping and outdoor equipment and a	4912	164,067.13	-		-		-	
Fishing and hunting equipment	4913	17.06	-		-		-	
Winter sports equipment	4915	36.13	-		_		_	
Field and court sports equipment			-		-		<u>-</u>	
	4916	488.29			-		-	
Gymnastics and boxing equipment	4917	107.18	-		-		-	
Target and table games and equipmen	4918	97.95	-		-		-	
Fitness equipment	4920	998.67	-		_		_	
			•		-		-	
Other sports	4921	77.95	-		-		-	
Sports equipment and accessories	4922	2,528.10	-		-		-	
	4924	10.28	-		_		-	
Recreation and playground and swimm				0.000/			11.68	0.00%
			20.24	0.00%			1,00	0.00 /0
Food and beverage products		1,891,217.08	20.24	0.00%	-			
Food and beverage products Unspecified at family level		1,891,217.08 1,361,183.19	-	0.00%	-		-	
Food and beverage products Unspecified at family level Nuts and seeds	5010	1,891,217.08 1,361,183.19 1,268.24		0.00%	· •		- -	
Food and beverage products Unspecified at family level Nuts and seeds		1,891,217.08 1,361,183.19	-	0.00%	-		-	
Food and beverage products Unspecified at family level Nuts and seeds Meat and poultry products	5010 5011	1,891,217.08 1,361,183.19 1,268.24 974.84	-	0.00%	- - -		- - -	
Food and beverage products Unspecified at family level Nuts and seeds Meat and poultry products Seafood	5010 5011 5012	1,891,217.08 1,361,183.19 1,268.24 974.84 8,543.14	- - -	0.00%	- - -		-	
Food and beverage products Unspecified at family level Nuts and seeds Meat and poultry products Seafood Dairy products and eggs	5010 5011 5012 5013	1,891,217.08 1,361,183.19 1,268.24 974.84 8,543.14 13,197.83	- - -	0.00%	- - -		- - -	
Food and beverage products Unspecified at family level Nuts and seeds Meat and poultry products Seafood	5010 5011 5012	1,891,217.08 1,361,183.19 1,268.24 974.84 8,543.14	- - -	0.00%	- - -		- - -	
Food and beverage products Unspecified at family level Nuts and seeds Meat and poultry products Seafood Dairy products and eggs Edible oils and fats	5010 5011 5012 5013 5015	1,891,217.08 1,361,183.19 1,268.24 974.84 8,543.14 13,197.83 8,598.83	- - -	0.00%	- - -		- - -	
Food and beverage products Unspecified at family level Nuts and seeds Meat and poultry products Seafood Dairy products and eggs Edible oils and fats Chocolate and sugars and sweeteners	5010 5011 5012 5013 5015 5016	1,891,217.08 1,361,183.19 1,268.24 974.84 8,543.14 13,197.83 8,598.83 3,663.88	- - - - - -	0.00%	- - - - - -		- - -	
Food and beverage products Unspecified at family level Nuts and seeds Meat and poultry products Seafood Dairy products and eggs Edible oils and fats Chocolate and sugars and sweeteners Seasonings and preservatives	5010 5011 5012 5013 5015 5016 5017	1,891,217.08 1,361,183.19 1,268.24 974.84 8,543.14 13,197.83 8,598.83 3,663.88 35.79	- - -	0.00%	- - -		- - -	
Food and beverage products Unspecified at family level Nuts and seeds Meat and poultry products Seafood Dairy products and eggs Edible oils and fats Chocolate and sugars and sweeteners Seasonings and preservatives Bread and bakery products	5010 5011 5012 5013 5015 5016 5017 5018	1,891,217.08 1,361,183.19 1,268.24 974.84 8,543.14 13,197.83 8,598.83 3,663.88 35.79 4,099.17	- - - - - -	0.00%	- - - - - -		- - -	
Food and beverage products Unspecified at family level Nuts and seeds Meat and poultry products Seafood Dairy products and eggs Edible oils and fats Chocolate and sugars and sweeteners Seasonings and preservatives	5010 5011 5012 5013 5015 5016 5017	1,891,217.08 1,361,183.19 1,268.24 974.84 8,543.14 13,197.83 8,598.83 3,663.88 35.79	- - - - - -	0.00%	- - - - - -		- - -	
Food and beverage products Unspecified at family level Nuts and seeds Meat and poultry products Seafood Dairy products and eggs Edible oils and fats Chocolate and sugars and sweeteners Seasonings and preservatives Bread and bakery products Prepared and preserved foods	5010 5011 5012 5013 5015 5016 5017 5018 5019	1,891,217.08 1,361,183.19 1,268.24 974.84 8,543.14 13,197.83 8,598.83 3,663.88 35.79 4,099.17 443,400.63	- - - - - - - -		- - - - - - -		- - - - - - - - -	0.38%
Food and beverage products Unspecified at family level Nuts and seeds Meat and poultry products Seafood Dairy products and eggs Edible oils and fats Chocolate and sugars and sweeteners Seasonings and preservatives Bread and bakery products Prepared and preserved foods Beverages	5010 5011 5012 5013 5015 5016 5017 5018 5019 5020	1,891,217.08 1,361,183.19 1,268.24 974.84 8,543.14 13,197.83 8,598.83 3,663.88 35.79 4,099.17 443,400.63 3,050.57	- - - - - - - - 20.24	0.66%	- - - - - - - - - -		- - -	0.38%
Food and beverage products Unspecified at family level Nuts and seeds Meat and poultry products Seafood Dairy products and eggs Edible oils and fats Chocolate and sugars and sweeteners Seasonings and preservatives Bread and bakery products Prepared and preserved foods Beverages Tobacco and smoking products and su	5010 5011 5012 5013 5015 5016 5017 5018 5019 5020 5021	1,891,217.08 1,361,183.19 1,268.24 974.84 8,543.14 13,197.83 8,598.83 3,663.88 35.79 4,099.17 443,400.63 3,050.57 12.23	- - - - - - - 20.24		- - - - - - - -		- - - - - - - - -	0.38%
Food and beverage products Unspecified at family level Nuts and seeds Meat and poultry products Seafood Dairy products and eggs Edible oils and fats Chocolate and sugars and sweeteners Seasonings and preservatives Bread and bakery products Prepared and preserved foods Beverages Tobacco and smoking products and su Cereal and pulse products	5010 5011 5012 5013 5015 5016 5017 5018 5019 5020 5021 5022	1,891,217.08 1,361,183.19 1,268.24 974.84 8,543.14 13,197.83 8,598.83 3,663.88 35.79 4,099.17 443,400.63 3,050.57 12.23	20.24		- - - - - - - - - -		- - - - - - - - -	0.38%
Food and beverage products Unspecified at family level Nuts and seeds Meat and poultry products Seafood Dairy products and eggs Edible oils and fats Chocolate and sugars and sweeteners Seasonings and preservatives Bread and bakery products Prepared and preserved foods Beverages Tobacco and smoking products and su	5010 5011 5012 5013 5015 5016 5017 5018 5019 5020 5021	1,891,217.08 1,361,183.19 1,268.24 974.84 8,543.14 13,197.83 8,598.83 3,663.88 35.79 4,099.17 443,400.63 3,050.57 12.23	- - - - - - - 20.24		- - - - - - - - - -		- - - - - - - - -	0.38%

			170	0/	1=11	0/	0.004/	0/
Spend at family level (Thousand USD)	Family	Total	ITC	%	ITU	%	OPCW	%
Dried organic fruit	5033	0.18	-		-		-	
Canned or jarred fruit	5036	19.45	-		-		-	
Canned or jarred organic fruit	5037	39.56	-		-		-	
Fresh fruit purees	5038	1.30	-		-		-	
Fresh vegetables	5040	2,953.94	-		-		-	
Organic fresh vegetables	5041	11.37	-		-		-	
Dried vegetables	5042	6,372.55	_		-		_	
Canned or jarred vegetables	5046	361.90	_		_		_	
Canned or jarred organic vegetables	5047	32.26	_					
Nutritional supplements	5050	709.64						
					-		40.07	0.000/
Pharmaceuticals, contraceptives, vaccines		2,832,451.84	-		-		13.87	0.00%
Unspecified at family level		1,897,084.90	-		-		-	
Amebicides and trichomonacides and	5110	140,208.70	-		-		-	
Antiarrythmics and antianginals and	5112	1,039.55	-		-		-	
Hematolic drugs	5113	3,415.26	-		-		-	
Central nervous system drugs	5114	1,749.82	-		-		-	
Autonomic nervous system drugs	5115	53.78	-		-		-	
Drugs affecting the respiratory tra	5116	567.83	-		-		-	
Drugs affecting the gastrointestina	5117	834.77	-		-		-	
Hormones and hormone antagonists	5118	37,925.13	-		-		-	
Agents affecting water and electrol	5119	2,999.54	_		_		_	
Immunomodulating drugs	5120	612,146.00	-		-		_	
Drugs affecting the ears, eye, nose	5124	865.68	-		-		-	
	5126		_		_		-	
Adrenergic blocking agents		184.24	-		-		-	
Anaesthetic drugs and related adjun	5127	174.47	-		-		-	
Antibacterials	5128	5,557.04	-		-		-	
Antidepressants	5129	4.31	-		-		-	
Antifungal drugs	5130	464.47	-		-		-	
Antihistamines or H1 blockers	5131	541.96	-		-		-	
Antihyperlipidemic and hypocholeste	5132	490.69	-		-		-	
Antipsychotics	5133	0.02	-		-		-	
Antiviral drugs	5134	40,084.26	-		-		-	
Estrogens and progestins and intern	5135	76,909.36	-		-		-	
Controlled substance analgesics	5137	12.41	-		-		-	
Nonsteroidal anti inflammatory drug	5138	663.65	-		-		-	
Sympathomimetic or adrenergic drugs	5139	337.58	-		-		-	
Tranquilizers and antimanic and ant	5140	1.68	-		-		-	
Corticosteroids	5142	173.99	-		-		-	
Antihypertensive drugs	5143	7,604.33	-		-		-	
Radiopharmaceuticals and contrast m	5144	222.95	-		-		13.87	6.22%
Anthelmintics	5145	99.66	-		-		-	
Antiseptics	5147	33.82	-		_		-	
Domestic appliances and electronics		130,116.42					3.20	0.00%
Unspecified at family level		2,940.64	-		-		-	
Floor coverings	5210	2,031.24	-		-		3.20	0.16%
Bedclothes and table and kitchen li	5212	79,574.41	-		-		-	
Window treatments	5213	654.97	_		-		_	
Domestic appliances	5214	2,785.40	_		_		_	
Domestic kitchenware and kitchen su	5215	29,054.57	_		_		_	
Consumer electronics	5216	13,075.19	_		_		_	
Apparel, luggage and personal care	0210	133,303.03			5.06	0.00%	10.79	0.01%
Unspecified at family level		51,445.52			3.00	0.00 /0	10.73	0.0170
Clothing	5310	29,783.56	-		5.06	0.02%	4.39	0.01%
			-		5.00	0.0276	4.39	0.01%
Footwear	5311	2,443.26	-		-		-	
Luggage and handbags and packs and	5312	177.36	-		-		-	0.040/
Personal care products	5313	49,448.19	-		-		6.40	0.01%
Sewing supplies and accessories	5314	5.13			-		-	
Timepieces, jewelry and gemstones		76.27	-		-		-	
Unspecified at family level		60.64	-		-		-	
Timepieces	5411	15.63	-		-		-	
Published products		90,526.99	34.12	0.04%	110.72	0.12%	44.63	0.05%
Unspecified at family level		54,802.70	-		-		-	
Printed media	5510	28,968.94	-		110.72	0.38%	44.63	0.15%
Electronic reference material	5511	1,033.91	34.12	3.30%	-		-	
Signage and accessories	5512	5,721.44	-		-		-	
Furniture		92,147.19	31.21	0.03%	81.69	0.09%	21.34	0.02%
Unspecified at family level		361.55	21.04	5.82%	-		-	
Accommodation furniture	5610	75,811.31	-		81.69	0.11%	-	
Commercial and industrial furniture	5611	13,962.64	10.17	0.07%	-		21.34	0.15%
Classroom and instructional and ins	5612	1,967.79	-		-		-	
Merchandising furniture and accesso	5613	25.18	-		-		-	
Decorative adornments	5614	18.73	-		-		-	
Musical instruments and arts and crafts		96,291.68	-		-		-	
Unspecified at family level		83,224.02	-		-		-	
Developmental and professional teac	6010	9,569.22	-		-		-	
Arts and crafts equipment and acces	6012	162.64	-		-		-	
Musical Instruments and parts and a	6013	3,243.52	_					
Toys and games	6014	92.28	-		-		-	
Financial instruments products		2,766.30			-			
Bank offered products	6410	0.58	-		-		-	
Securities	6411	8.47	_		_		_	
Insurable interest contracts	6412	104.85	-		-		-	
General agreements and contracts	6413	2,652.40	-		_		_	
The state of the s		_,,,,,,,,,,,,,,,,,,,,,,,,,,,,,,,,,,,,,,						



Spend at family level (Thousand USD)	Family	Total	ITC	%	ITU	%	OPCW	%
Farming, fishing, forestry services	1 uning	31,759.11	110	/0	- 110	/0	-	70
Unspecified at family level		79.22	_		_		_	
Fisheries and aquaculture	7010	1,197.66	_		_			
Horticulture	7011	5,472.71	_		_		_	
Livestock services	7011	2,149.07	-				-	
Land and soil preparation and manag	7012	651.31	_		_		_	
Crop production and management and	7014	3,374.14	_		_		_	
Forestry	7015	1,409.60	_		_		_	
Wildlife and flora	7016	583.75	<u>-</u>					
Water resources development and ove	7017	16,841.64	_		_		_	
Mining, oil and gas services	7017	2,392.55	-					
Mining services	7110	206.14						
Oil and gas exploration services	7111	79.38	-					
Well drilling and construction serv	7112	2,092.11	_		_		_	
Oil and gas data management and pro	7115	13.40	-		_		_	
Oil and gas well project management	7116	1.53	_		_		_	
Building and maintenance services	7110	1,185,471.98	401.03	0.03%	1,253.98	0.11%	499,22	0.04%
Unspecified at family level		296,089.54	366.88	0.12%	1,200.00	0.11/0		0.0470
Building and facility maintenance a	7210	328,446.83	-	0.1270	1,013.62	0.31%	441.75	0.13%
Residential building construction s	7211	22,039.85	_		1,010.02	0.0170	-	0.1070
Nonresidential building constructio	7212	313,677.06	_		_		_	
Heavy construction services	7214	91,776.21	_		_		_	
Specialized trade construction and	7215	133,442.50	34.15	0.03%	240.36	0.18%	57.47	0.04%
Industrial manufacturing services	7210	53,123.60	19.17	0.04%	-	0.1070	145.07	0.27%
Unspecified at family level		65.42	-	0.0-170			1-10.01	0.21 /0
Plastic and chemical industries	7310	43.26	_		_		_	
Wood and paper industries	7311	35.53	-		-		-	
Food and beverage industries	7313	859.50	-		-		-	
Fibers and textiles and fabric indu	7314	133.88	-		-		_	
Manufacturing support services	7315	27,308.35	19.17	0.07%	-		145.07	0.53%
Machinery and transport equipment m	7316	19.03	-	2.0. 70	_		-	3.5570
Manufacture of electrical goods and	7317	4.39	-		-		-	
Machining and processing services	7318	24,654.23	_		_		_	
Industrial cleaning services		96,211.86	315.08	0.33%	879.83	0.91%	256.67	0.27%
Unspecified at family level		10.21	-	0.007.0		0.0.70		0.2.70
Decontamination services	7610	1,382.77	-		-		-	
Cleaning and janitorial services	7611	80,843.89	291.44	0.36%	879.83	1.09%	248.67	0.31%
Refuse disposal and treatment	7612	12,821.47	23.64	0.18%	-		8.00	0.06%
Toxic and hazardous waste cleanup	7613	1,153.52	-		-		-	
Environmental services		65,151.27					37.35	0.06%
Unspecified at family level		77.23	-		-		-	
Environmental management	7710	43,840.28	-		-		-	
Environmental protection	7711	19,273.27	-		-		-	
Pollution tracking and monitoring a	7712	1,804.28	-		-		-	
Pollutants tracking and monitoring	7713	146.72	-		-		37.35	25.46%
Pollutants tracking and monitoring Environmental laboratory services	7713 7714	146.72 9.48	-		-		-	25.46%
			98.42	0.00%	996.74	0.04%	37.35 - 30,974.37	25.46% 1.29%
Environmental laboratory services Transportation, storage, mail services Unspecified at family level	7714	9.48 2,407,901.97 191,754.85	98.42 -		-		30,974.37	1.29%
Environmental laboratory services Transportation, storage, mail services Unspecified at family level Mail and cargo transport	7714 7810	9.48 2,407,901.97 191,754.85 1,009,705.06	98.42 - 6.73	0.00%	- 345.64	0.03%	30,974.37 - 265.79	1.29% 0.03%
Environmental laboratory services Transportation, storage, mail services Unspecified at family level Mail and cargo transport Passenger transport	7714 7810 7811	9.48 2,407,901.97 191,754.85 1,009,705.06 793,817.82	98.42 - 6.73 91.69		-		30,974.37	1.29%
Environmental laboratory services Transportation, storage, mail services Unspecified at family level Mail and cargo transport Passenger transport Material packing and handling	7714 7810 7811 7812	9.48 2,407,901.97 191,754.85 1,009,705.06 793,817.82 43,117.39	98.42 - 6.73	0.00%	- 345.64	0.03%	30,974.37 - 265.79	1.29% 0.03%
Environmental laboratory services Transportation, storage, mail services Unspecified at family level Mail and cargo transport Passenger transport Material packing and handling Storage	7714 7810 7811 7812 7813	9.48 2,407,901.97 191,754.85 1,009,705.06 793,817.82 43,117.39 77,174.62	98.42 - 6.73 91.69	0.00%	- 345.64	0.03%	30,974.37 - 265.79 30,563.71 -	1.29% 0.03% 3.85%
Environmental laboratory services Transportation, storage, mail services Unspecified at family level Mail and cargo transport Passenger transport Material packing and handling Storage Transport services	7714 7810 7811 7812 7813 7814	9.48 2,407,901.97 191,754.85 1,009,705.06 793,817.82 43,117.39 77,174.62 257,489.12	98.42 - 6.73 91.69	0.00%	345.64 643.98 - - -	0.03% 0.08%	30,974.37 - 265.79 30,563.71 - - 141.14	1.29% 0.03% 3.85% 0.05%
Environmental laboratory services Transportation, storage, mail services Unspecified at family level Mail and cargo transport Passenger transport Material packing and handling Storage Transport services Transportation repair or maintenanc	7714 7810 7811 7812 7813	9.48 2,407,901.97 191,754.85 1,009,705.06 793,817.82 43,117.39 77,174.62 257,489.12 34,843.11	98.42 - 6.73 91.69 - -	0.00% 0.01%	- 345.64 643.98 - - - - 7.12	0.03% 0.08% 0.02%	30,974.37 - 265.79 30,563.71 - 141.14 3.74	1.29% 0.03% 3.85% 0.05% 0.01%
Environmental laboratory services Transportation, storage, mail services Unspecified at family level Mail and cargo transport Passenger transport Material packing and handling Storage Transport services Transportation repair or maintenanc Management and admin services	7714 7810 7811 7812 7813 7814	9.48 2,407,901.97 191,754.85 1,009,705.06 793,817.82 43,117.39 77,174.62 257,489.12 34,843.11 1,667,639.19	98.42 - 6.73 91.69	0.00%	345.64 643.98 - - -	0.03% 0.08%	30,974.37 - 265.79 30,563.71 - - 141.14	1.29% 0.03% 3.85% 0.05%
Environmental laboratory services Transportation, storage, mail services Unspecified at family level Mail and cargo transport Passenger transport Material packing and handling Storage Transport services Transportation repair or maintenanc Management and admin services Unspecified at family level	7714 7810 7811 7812 7813 7814 7818	9.48 2,407,901.97 191,754.85 1,009,705.06 793,817.82 43,117.39 77,174.62 257,489.12 34,843.11 1,667,639.19 283,397.63	98.42 	0.00% 0.01% 0.14%	345.64 643.98 - - - 7.12 1,594.59	0.03% 0.08% 0.02% 0.10%	30,974.37 265.79 30,563.71 - 141.14 3.74 3,884.97	1.29% 0.03% 3.85% 0.05% 0.01% 0.23%
Environmental laboratory services Transportation, storage, mail services Unspecified at family level Mail and cargo transport Passenger transport Material packing and handling Storage Transport services Transportation repair or maintenanc Management and admin services Unspecified at family level Management advisory services	7714 7810 7811 7812 7813 7814 7818	9.48 2,407,901.97 191,754.85 1,009,705.06 793,817.82 43,117.39 77,174.62 257,489.12 34,843.11 1,667,639.19 283,397.63 288,617.84	98.42 - 6.73 91.69 - - - 2,380.79 - 321.13	0.00% 0.01% 0.14% 0.11%	- 345.64 643.98 - - - - 7.12	0.03% 0.08% 0.02%	30,974.37 265.79 30,563.71 - 141.14 3.74 3,884.97 - 268.30	1.29% 0.03% 3.85% 0.05% 0.01% 0.23% 0.09%
Environmental laboratory services Transportation, storage, mail services Unspecified at family level Mail and cargo transport Passenger transport Material packing and handling Storage Transport services Transportation repair or maintenanc Management and admin services Unspecified at family level Management advisory services Human resources services	7714 7810 7811 7812 7813 7814 7818 8010 8011	9.48 2,407,901.97 191,754.85 1,009,705.06 793,817.82 43,117.39 77,174.62 257,489.12 34,843.11 1,667,639.19 283,397.63 288,617.84 78,902.03	98.42 	0.00% 0.01% 0.14%	345.64 643.98 - - 7.12 1,594.59 464.29	0.03% 0.08% 0.02% 0.10%	30,974.37 265.79 30,563.71 - 141.14 3.74 3,884.97 268.30 40.02	1.29% 0.03% 3.85% 0.05% 0.01% 0.23% 0.09% 0.05%
Environmental laboratory services Transportation, storage, mail services Unspecified at family level Mail and cargo transport Passenger transport Material packing and handling Storage Transport services Transportation repair or maintenanc Management and admin services Unspecified at family level Management advisory services Human resources services Legal services	7714 7810 7811 7812 7813 7814 7818 8010 8011 8012	9.48 2,407,901.97 191,754.85 1,009,705.06 793,817.82 43,117.39 77,174.62 257,489.12 34,843.11 1,667,639.19 283,397.63 288,617.84 78,902.03 4,756.29	98.42 - 6.73 91.69 - - - 2,380.79 - 321.13 102.55	0.00% 0.01% 0.14% 0.11% 0.13%	345.64 643.98 - - - 7.12 1,594.59 - 464.29	0.03% 0.08% 0.02% 0.10% 0.16%	30,974.37 265.79 30,563.71 - 141.14 3.74 3,884.97 - 268.30 40.02 98.80	1.29% 0.03% 3.85% 0.05% 0.01% 0.23% 0.09% 0.05% 2.08%
Environmental laboratory services Transportation, storage, mail services Unspecified at family level Mail and cargo transport Passenger transport Material packing and handling Storage Transport services Transportation repair or maintenanc Management and admin services Unspecified at family level Management advisory services Human resources services Legal services Real estate services	7714 7810 7811 7812 7813 7814 7818 8010 8011 8012 8013	9.48 2,407,901.97 191,754.85 1,009,705.06 793,817.82 43,117.39 77,174.62 257,489.12 34,843.11 1,667,639.19 283,397.63 288,617.84 78,902.03 4,756.29 342,778.23	98.42 6.73 91.69 2,380.79 321.13 102.55 - 1,354.90	0.00% 0.01% 0.14% 0.11% 0.13% 0.40%	345.64 643.98 - - 7.12 1,594.59 - 464.29 - 109.77	0.03% 0.08% 0.02% 0.10% 0.16%	30,974.37 265.79 30,563.71 - 141.14 3.74 3,884.97 - 268.30 40.02 98.80 3,215.47	1.29% 0.03% 3.85% 0.05% 0.01% 0.23% 0.09% 0.05%
Environmental laboratory services Transportation, storage, mail services Unspecified at family level Mail and cargo transport Passenger transport Material packing and handling Storage Transport services Transportation repair or maintenanc Management and admin services Unspecified at family level Management advisory services Human resources services Legal services Real estate services Marketing and distribution	7714 7810 7811 7812 7813 7814 7818 8010 8011 8012 8013 8014	9.48 2,407,901.97 191,754.85 1,009,705.06 793,817.82 43,117.39 77,174.62 257,489.12 34,843.11 1,667,639.19 283,397.63 288,617.84 78,902.03 4,756.29 342,778.23 102,998.51	98.42 - 6.73 91.69 - - - 2,380.79 - 321.13 102.55	0.00% 0.01% 0.14% 0.11% 0.13%	345.64 643.98 - - - 7.12 1,594.59 - 464.29	0.03% 0.08% 0.02% 0.10% 0.16%	30,974.37 265.79 30,563.71 - 141.14 3.74 3,884.97 - 268.30 40.02 98.80 3,215.47	1.29% 0.03% 3.85% 0.05% 0.01% 0.23% 0.09% 0.05% 2.08%
Environmental laboratory services Transportation, storage, mail services Unspecified at family level Mail and cargo transport Passenger transport Material packing and handling Storage Transport services Transport services Transportation repair or maintenanc Management and admin services Unspecified at family level Management advisory services Human resources services Legal services Real estate services Marketing and distribution Trade policy and services	7714 7810 7811 7812 7813 7814 7818 8010 8011 8012 8013 8014 8015	9.48 2,407,901.97 191,754.85 1,009,705.06 793,817.82 43,117.39 77,174.62 257,489.12 34,843.11 1,667,639.19 283,397.63 288,617.84 78,902.03 4,756.29 342,778.23 102,998.51 7,022.87	98.42 - 6.73 91.69 	0.00% 0.01% 0.14% 0.11% 0.13% 0.40% 0.16%	345.64 643.98 - - 7.12 1,594.59 - 464.29 - 109.77 170.55	0.03% 0.08% 0.02% 0.10% 0.16% 0.03% 0.17%	30,974.37 265.79 30,563.71 - 141.14 3.74 3,884.97 268.30 40.02 98.80 3,215.47	1.29% 0.03% 3.85% 0.05% 0.01% 0.23% 0.05% 2.08% 0.94%
Environmental laboratory services Transportation, storage, mail services Unspecified at family level Mail and cargo transport Passenger transport Material packing and handling Storage Transport services Transportation repair or maintenanc Management and admin services Unspecified at family level Management advisory services Human resources services Legal services Real estate services Marketing and distribution Trade policy and services Business administration services	7714 7810 7811 7812 7813 7814 7818 8010 8011 8012 8013 8014 8015 8016	9.48 2,407,901.97 191,754.85 1,009,705.06 793,817.82 43,117.39 77,174.62 257,489.12 34,843.11 1,667,639.19 283,397.63 288,617.84 78,902.03 4,756.29 342,778.23 102,998.51 7,022.87 551,348.80	98.42 6.73 91.69 2,380.79 321.13 102.55 - 1,354.90	0.00% 0.01% 0.14% 0.11% 0.13% 0.40%	345.64 643.98 - - 7.12 1,594.59 - 464.29 - 109.77 170.55 - 849.98	0.03% 0.08% 0.02% 0.10% 0.16%	30,974.37 265.79 30,563.71 	1.29% 0.03% 3.85% 0.05% 0.01% 0.23% 0.09% 0.05% 2.08% 0.94%
Environmental laboratory services Transportation, storage, mail services Unspecified at family level Mail and cargo transport Passenger transport Material packing and handling Storage Transport services Transportation repair or maintenanc Management and admin services Unspecified at family level Management advisory services Human resources services Legal services Real estate services Marketing and distribution Trade policy and services Business administration services Public relations and professional c	7714 7810 7811 7812 7813 7814 7818 8010 8011 8012 8013 8014 8015	9.48 2,407,901.97 191,754.85 1,009,705.06 793,817.82 43,117.39 77,174.62 257,489.12 34,843.11 1,667,639.19 283,397.63 288,617.84 78,902.03 4,756.29 342,778.23 102,998.51 7,022.87 551,348.80 7,816.99	98.42 6.73 91.69 - - 2,380.79 321.13 102.55 - 1,354.90 163.16 - 439.04	0.00% 0.01% 0.14% 0.11% 0.13% 0.40% 0.16% 0.08%	345.64 643.98 - - - 7.12 1,594.59 - 464.29 - - 109.77 170.55 - 849.98	0.03% 0.08% 0.02% 0.10% 0.16% 0.03% 0.17% 0.15%	30,974.37 265.79 30,563.71 	1.29% 0.03% 3.85% 0.05% 0.01% 0.23% 0.09% 0.05% 2.08% 0.94% 0.04% 0.53%
Environmental laboratory services Transportation, storage, mail services Unspecified at family level Mail and cargo transport Passenger transport Material packing and handling Storage Transport services Transportation repair or maintenanc Management and admin services Unspecified at family level Management advisory services Human resources services Legal services Real estate services Marketing and distribution Trade policy and services Business administration services Public relations and professional c Engineering and research services	7714 7810 7811 7812 7813 7814 7818 8010 8011 8012 8013 8014 8015 8016	9.48 2,407,901.97 191,754.85 1,009,705.06 793,817.82 43,117.39 77,174.62 257,489.12 34.843.11 1,667,639.19 283,397.63 288,617.84 78,902.03 4,756.29 342,778.23 102,998.51 7,022.87 551,348.80 7,816.99 998,102.93	98.42 - 6.73 91.69 	0.00% 0.01% 0.14% 0.11% 0.13% 0.40% 0.16%	345.64 643.98 - - 7.12 1,594.59 - 464.29 - 109.77 170.55 - 849.98	0.03% 0.08% 0.02% 0.10% 0.16% 0.03% 0.17%	30,974.37 265.79 30,563.71 	1.29% 0.03% 3.85% 0.05% 0.01% 0.23% 0.09% 0.05% 2.08% 0.94%
Environmental laboratory services Transportation, storage, mail services Unspecified at family level Mail and cargo transport Passenger transport Material packing and handling Storage Transport services Transport services Unspecified at family level Management and admin services Unspecified at family level Management advisory services Human resources services Legal services Real estate services Marketing and distribution Trade policy and services Business administration services Public relations and professional c Engineering and research services Unspecified at family level	7714 7810 7811 7812 7813 7814 7818 8010 8011 8012 8013 8014 8015 8016 8017	9.48 2,407,901.97 191,754.85 1,009,705.06 793,817.82 43,117.39 77,174.62 257,489.12 34,843.11 1,667,639.19 283,397.63 288,617.84 78,902.03 4,756.29 342,778.23 102,998.51 7,022.87 551,348.80 7,816.99 998,102.93 111,735.76	98.42	0.00% 0.01% 0.14% 0.11% 0.13% 0.40% 0.16% 0.08%	345.64 643.98 - - - 7.12 1,594.59 - 464.29 - - 109.77 170.55 - 849.98	0.03% 0.08% 0.02% 0.10% 0.16% 0.03% 0.17% 0.15%	30,974.37 265.79 30,563.71 - 141.14 3.74 3,884.97 268.30 40.02 98.80 3,215.47 - 220.76 41.62 391.77	1.29% 0.03% 3.85% 0.05% 0.01% 0.23% 0.09% 0.05% 2.08% 0.94% 0.04% 0.53% 0.04%
Environmental laboratory services Transportation, storage, mail services Unspecified at family level Mail and cargo transport Passenger transport Material packing and handling Storage Transport services Transport services Transportation repair or maintenanc Management and admin services Unspecified at family level Management advisory services Human resources services Legal services Real estate services Marketing and distribution Trade policy and services Business administration services Public relations and professional c Engineering and research services Unspecified at family level Professional engineering services	7714 7810 7811 7812 7813 7814 7818 8010 8011 8012 8013 8014 8015 8016 8017	9.48 2,407,901.97 191,754.85 1,009,705.06 793,817.82 43,117.39 77,174.62 257,489.12 34,843.11 1,667,639.19 283,397.63 288,617.84 78,902.03 4,756.29 342,778.23 102,998.51 7,022.87 551,348.80 7,816.99 998,102.93 111,735.76 345,892.45	98.42 - 6.73 91.69 	0.00% 0.01% 0.14% 0.11% 0.13% 0.40% 0.16% 0.08% 0.10%	345.64 643.98 - - 7.12 1,594.59 - 464.29 - 109.77 170.55 - 849.98 - 2,723.15	0.03% 0.08% 0.02% 0.10% 0.16% 0.03% 0.17% 0.15%	30,974.37 265.79 30,563.71 - 141.14 3.74 3,884.97 268.30 40.02 98.80 3,215.47 - 220.76 41.62 391.77 7.82	1.29% 0.03% 3.85% 0.05% 0.01% 0.23% 0.05% 2.08% 0.94% 0.53% 0.04% 0.04%
Environmental laboratory services Transportation, storage, mail services Unspecified at family level Mail and cargo transport Passenger transport Material packing and handling Storage Transport services Transport services Transportation repair or maintenanc Management and admin services Unspecified at family level Management advisory services Human resources services Legal services Real estate services Marketing and distribution Trade policy and services Business administration services Public relations and professional c Engineering and research services Unspecified at family level Professional engineering services Computer services	7714 7810 7811 7812 7813 7814 7818 8010 8011 8012 8013 8014 8015 8016 8017	9.48 2,407,901.97 191,754.85 1,009,705.06 793,817.82 43,117.39 77,174.62 257,489.12 34,843.11 1,667,639.19 283,397.63 288,617.84 78,902.03 4,756.29 342,778.23 102,998.51 7,022.87 551,348.80 7,816.99 998,102.93 111,735.76 345,892.45 339,763.39	98.42	0.00% 0.01% 0.14% 0.11% 0.13% 0.40% 0.16% 0.08%	345.64 643.98 - - - 7.12 1,594.59 - 464.29 - - 109.77 170.55 - 849.98	0.03% 0.08% 0.02% 0.10% 0.16% 0.03% 0.17% 0.15%	30,974.37 265.79 30,563.71 - 141.14 3.74 3,884.97 268.30 40.02 98.80 3,215.47 - 220.76 41.62 391.77	1.29% 0.03% 3.85% 0.05% 0.01% 0.23% 0.09% 0.05% 2.08% 0.94% 0.04% 0.53% 0.04%
Environmental laboratory services Transportation, storage, mail services Unspecified at family level Mail and cargo transport Passenger transport Material packing and handling Storage Transport services Transportation repair or maintenanc Management and admin services Unspecified at family level Management advisory services Human resources services Legal services Real estate services Real estate services Marketing and distribution Trade policy and services Business administration services Public relations and professional c Engineering and research services Unspecified at family level Professional engineering services Computer services Economics	7714 7810 7811 7812 7813 7814 7818 8010 8011 8012 8013 8014 8015 8016 8017	9.48 2,407,901.97 191,754.85 1,009,705.06 793,817.82 43,117.39 77,174.62 257,489.12 34,843.11 1,667,639.19 283,397.63 288,617.84 78,902.03 4,756.29 342,778.23 102,998.51 7,022.87 551,348.80 7,816.99 998,102.93 111,735.76 345,892.45 339,763.39 3,306.51	98.42 6.73 91.69 - 2,380.79 321.13 102.55 1,354.90 163.16 - 439.04 1,027.98 - 25.25 786.51	0.00% 0.01% 0.14% 0.11% 0.13% 0.40% 0.16% 0.08% 0.10% 0.01% 0.23%	345.64 643.98 - - 7.12 1,594.59 - 464.29 - 109.77 170.55 - 849.98 - 2,723.15	0.03% 0.08% 0.02% 0.10% 0.16% 0.03% 0.17% 0.15%	30,974.37 265.79 30,563.71 - 141.14 3.74 3,884.97 268.30 40.02 98.80 3,215.47 - 220.76 41.62 391.77 7.82 355.66	1.29% 0.03% 3.85% 0.05% 0.01% 0.23% 0.05% 2.08% 0.94% 0.53% 0.04% 0.04%
Environmental laboratory services Transportation, storage, mail services Unspecified at family level Mail and cargo transport Passenger transport Material packing and handling Storage Transport services Transportation repair or maintenanc Management and admin services Unspecified at family level Management advisory services Human resources services Legal services Real estate services Marketing and distribution Trade policy and services Business administration services Public relations and professional c Engineering and research services Unspecified at family level Professional engineering services Computer services Economics Statistics	7714 7810 7811 7812 7813 7814 7818 8010 8011 8012 8013 8014 8015 8016 8017	9.48 2,407,901.97 191,754.85 1,009,705.06 793,817.82 43,117.39 77,174.62 257,489.12 34,843.11 1,667,639.19 283,397.63 288,617.84 78,902.03 4,756.29 342,778.23 102,998.51 7,022.87 551,348.80 7,816.99 998,102.93 111,735.76 345,892.45 339,763.39 3,306.51 14,000.08	98.42 - 6.73 91.69 	0.00% 0.01% 0.14% 0.11% 0.13% 0.40% 0.16% 0.08% 0.10%	345.64 643.98 - - 7.12 1,594.59 464.29 - 109.77 170.55 849.98 2,723.15	0.03% 0.08% 0.02% 0.10% 0.16% 0.03% 0.17% 0.15%	30,974.37 265.79 30,563.71 	1.29% 0.03% 3.85% 0.05% 0.01% 0.23% 0.05% 2.08% 0.94% 0.53% 0.04% 0.04%
Environmental laboratory services Transportation, storage, mail services Unspecified at family level Mail and cargo transport Passenger transport Material packing and handling Storage Transport services Transportation repair or maintenanc Management and admin services Unspecified at family level Management advisory services Human resources services Legal services Real estate services Real estate services Marketing and distribution Trade policy and services Business administration services Public relations and professional c Engineering and research services Unspecified at family level Professional engineering services Computer services Economics	7714 7810 7811 7812 7813 7814 7818 8010 8011 8012 8013 8014 8015 8016 8017	9.48 2,407,901.97 191,754.85 1,009,705.06 793,817.82 43,117.39 77,174.62 257,489.12 34,843.11 1,667,639.19 283,397.63 288,617.84 78,902.03 4,756.29 342,778.23 102,998.51 7,022.87 551,348.80 7,816.99 998,102.93 111,735.76 345,892.45 339,763.39 3,306.51 14,000.08 31,705.06	98.42 - 6.73 91.69 2,380.79 321.13 102.55 - 1,354.90 163.16 - 439.04 - 1,027.98 - 25.25 786.51 - 68.05	0.00% 0.01% 0.14% 0.11% 0.13% 0.40% 0.16% 0.08% 0.10% 0.01% 0.23%	345.64 643.98 - - 7.12 1,594.59 - 464.29 - - 109.77 170.55 - 849.98 - 2,723.15	0.03% 0.08% 0.02% 0.10% 0.16% 0.03% 0.17% 0.15%	30,974.37 265.79 30,563.71 	1.29% 0.03% 3.85% 0.05% 0.01% 0.23% 0.05% 2.08% 0.94% 0.53% 0.04% 0.04%
Environmental laboratory services Transportation, storage, mail services Unspecified at family level Mail and cargo transport Passenger transport Material packing and handling Storage Transport services Transport services Transportation repair or maintenanc Management and admin services Unspecified at family level Management advisory services Human resources services Legal services Real estate services Marketing and distribution Trade policy and services Business administration services Public relations and professional c Engineering and research services Unspecified at family level Professional engineering services Computer services Economics Statistics Manufacturing technologies Earth science services	7714 7810 7811 7812 7813 7814 7818 8010 8011 8012 8013 8014 8015 8016 8017	9.48 2,407,901.97 191,754.85 1,009,705.06 793,817.82 43,117.39 77,174.62 257,489.12 34,843.11 1,667,639.19 283,397.63 288,617.84 78,902.03 4,756.29 342,778.23 102,998.51 7,022.87 551,348.80 7,816.99 998,102.93 111,735.76 345,892.45 339,763.39 3,306.51 14,000.08 31,705.06 3,630.24	98.42 - 6.73 91.69 2,380.79 - 321.13 102.55 - 1,354.90 163.16 - 439.04 - 1,027.98 - 25.25 786.51 - 68.05	0.00% 0.01% 0.14% 0.11% 0.13% 0.40% 0.16% 0.08% 0.10% 0.23% 0.49%	345.64 643.98 - - 7.12 1,594.59 - 464.29 - - 109.77 170.55 - 849.98 - 2,723.15	0.03% 0.08% 0.02% 0.10% 0.16% 0.03% 0.17% 0.15%	30,974.37 265.79 30,563.71 	1.29% 0.03% 3.85% 0.05% 0.01% 0.23% 0.05% 2.08% 0.94% 0.53% 0.04% 0.04%
Environmental laboratory services Transportation, storage, mail services Unspecified at family level Mail and cargo transport Passenger transport Material packing and handling Storage Transport services Transportation repair or maintenanc Management and admin services Unspecified at family level Management advisory services Human resources services Legal services Real estate services Marketing and distribution Trade policy and services Business administration services Public relations and professional c Engineering and research services Unspecified at family level Professional engineering services Computer services Economics Statistics Manufacturing technologies	7714 7810 7811 7812 7813 7814 7818 8010 8011 8012 8013 8014 8015 8016 8017 8110 8111 8112 8113 8114 8115	9.48 2,407,901.97 191,754.85 1,009,705.06 793,817.82 43,117.39 77,174.62 257,489.12 34,843.11 1,667,639.19 283,397.63 288,617.84 78,902.03 4,756.29 342,778.23 102,998.51 7,022.87 551,348.80 7,816.99 998,102.93 111,735.76 345,892.45 339,763.39 3,306.51 14,000.08 31,705.06	98.42 6.73 91.69 - 2,380.79 321.13 102.55 1,354.90 163.16 439.04 - 1,027.98 25.25 786.51 - 68.05	0.00% 0.01% 0.14% 0.11% 0.13% 0.40% 0.16% 0.08% 0.10% 0.01% 0.23%	345.64 643.98 - - 7.12 1,594.59 464.29 - 109.77 170.55 - 849.98 2,723.15 - 2,351.54	0.03% 0.08% 0.02% 0.10% 0.16% 0.03% 0.17% 0.15% 0.27%	30,974.37 265.79 30,563.71 - 141.14 3.74 3,884.97 268.30 40.02 98.80 3,215.47 - 220.76 41.62 391.77 7.82 355.66	1.29% 0.03% 3.85% 0.05% 0.01% 0.23% 0.05% 2.08% 0.94% 0.53% 0.04% 0.00% 0.10%
Environmental laboratory services Transportation, storage, mail services Unspecified at family level Mail and cargo transport Passenger transport Material packing and handling Storage Transport services Transport services Transportation repair or maintenanc Management and admin services Unspecified at family level Management advisory services Human resources services Legal services Real estate services Marketing and distribution Trade policy and services Business administration services Public relations and professional c Engineering and research services Unspecified at family level Professional engineering services Computer services Economics Statistics Manufacturing technologies Earth science services Information Technology Service Deli	7714 7810 7811 7812 7813 7814 7818 8010 8011 8012 8013 8014 8015 8016 8017 8110 8111 8112 8113 8114 8115 8116	9.48 2,407,901.97 191,754.85 1,009,705.06 793,817.82 43,117.39 77,174.62 257,489.12 34,843.11 1,667,639.19 283,397.63 288,617.84 78,902.03 4,756.29 342,778.23 102,998.51 7,022.87 551,348.80 7,816.99 998,102.93 111,735.76 345,892.45 339,763.39 3,306.51 14,000.08 31,705.06 3,630.24 145,143.14	98.42 - 6.73 91.69 2,380.79 - 321.13 102.55 - 1,354.90 163.16 - 439.04 - 25.25 786.51 - 68.05 - 1,48.17	0.00% 0.01% 0.14% 0.11% 0.13% 0.40% 0.16% 0.08% 0.10% 0.23% 0.49%	345.64 643.98 - - 7.12 1,594.59 - 464.29 - 109.77 170.55 - 849.98 - 2,723.15 - 2,351.54 - - 371.61	0.03% 0.08% 0.02% 0.10% 0.16% 0.03% 0.17% 0.15% 0.27%	30,974.37 265.79 30,563.71 - 141.14 3.74 3.884.97 268.30 40.02 98.80 3,215.47 - 220.76 41.62 391.77 7.82 355.66 28.28	1.29% 0.03% 3.85% 0.05% 0.01% 0.23% 0.05% 2.08% 0.94% 0.53% 0.04% 0.00% 0.10%
Environmental laboratory services Transportation, storage, mail services Unspecified at family level Mail and cargo transport Passenger transport Material packing and handling Storage Transport services Transport services Transportation repair or maintenanc Management and admin services Unspecified at family level Management advisory services Human resources services Legal services Real estate services Marketing and distribution Trade policy and services Business administration services Public relations and professional c Engineering and research services Unspecified at family level Professional engineering services Computer services Economics Statistics Manufacturing technologies Earth science services Information Technology Service Deli Biological science services	7714 7810 7811 7812 7813 7814 7818 8010 8011 8012 8013 8014 8015 8016 8017 8110 8111 8112 8113 8114 8115 8116	9.48 2,407,901.97 191,754.85 1,009,705.06 793,817.82 43,117.39 77,174.62 257,489.12 34,843.11 1,667,639.19 283,397.63 288,617.84 78,902.03 4,756.29 342,778.23 102,998.51 7,022.87 551,348.80 7,816.99 998,102.93 111,735.76 345,892.45 339,763.39 3,306.51 14,000.08 31,705.06 3,630.24 145,143.14 2,926.31	98.42 - 6.73 91.69 2,380.79 321.13 102.55 - 1,354.90 163.16 - 439.04 - 1,027.98 - 25.25 786.51 - 68.05 - 148.17	0.00% 0.01% 0.14% 0.11% 0.13% 0.40% 0.16% 0.08% 0.10% 0.23% 0.49%	345.64 643.98 - - 7.12 1,594.59 - 464.29 - 109.77 170.55 849.98 - 2,723.15 - 2,351.54 - - 371.61	0.03% 0.08% 0.10% 0.10% 0.16% 0.27% 0.27%	30,974.37 265.79 30,563.71 - 141.14 3.74 3,884.97 268.30 40.02 98.80 3,215.47 - 220.76 41.62 391.77 - 7.82 355.66 - - - - - - - - - - - - -	1.29% 0.03% 3.85% 0.05% 0.01% 0.23% 0.09% 0.05% 2.08% 0.94% 0.53% 0.04% 0.10% 0.10%
Environmental laboratory services Transportation, storage, mail services Unspecified at family level Mail and cargo transport Passenger transport Material packing and handling Storage Transport services Transportation repair or maintenanc Management and admin services Unspecified at family level Management advisory services Human resources services Legal services Real estate services Marketing and distribution Trade policy and services Business administration services Public relations and professional c Engineering and research services Unspecified at family level Professional engineering services Computer services Economics Statistics Manufacturing technologies Earth science services Information Technology Service Deli Biological science services Editorial, design, graphic services	7714 7810 7811 7812 7813 7814 7818 8010 8011 8012 8013 8014 8015 8016 8017 8110 8111 8112 8113 8114 8115 8116	9.48 2,407,901.97 191,754.85 1,009,705.06 793,817.82 43,117.39 77,174.62 257,489.12 34,843.11 1,667,639.19 283,397.63 288,617.84 78,902.03 4,756.29 342,778.23 102,998.51 7,022.87 551,348.80 7,816.99 998,102.93 111,735.76 345,892.45 339,763.39 3,306.51 14,000.08 31,705.06 3,630.24 145,143.14 2,926.31	98.42 - 6.73 91.69 2,380.79 321.13 102.55 - 1,354.90 163.16 - 439.04 - 1,027.98 - 25.25 786.51 - 68.05 - 148.17	0.00% 0.01% 0.14% 0.11% 0.13% 0.40% 0.16% 0.08% 0.10% 0.23% 0.49%	345.64 643.98 - - 7.12 1,594.59 - 464.29 - 109.77 170.55 849.98 - 2,723.15 - 2,351.54 - - 371.61	0.03% 0.08% 0.10% 0.10% 0.16% 0.27% 0.27%	30,974.37 265.79 30,563.71 - 141.14 3.74 3,884.97 268.30 40.02 98.80 3,215.47 - 220.76 41.62 391.77 - 7.82 355.66 - - - 28.28 - - - - - - - - - - - - -	1.29% 0.03% 3.85% 0.05% 0.01% 0.23% 0.09% 0.05% 2.08% 0.94% 0.53% 0.04% 0.10% 0.10%
Environmental laboratory services Transportation, storage, mail services Unspecified at family level Mail and cargo transport Passenger transport Material packing and handling Storage Transport services Transportation repair or maintenanc Management and admin services Unspecified at family level Management advisory services Human resources services Legal services Real estate services Marketing and distribution Trade policy and services Business administration services Public relations and professional c Engineering and research services Unspecified at family level Professional engineering services Computer services Economics Statistics Manufacturing technologies Earth science services Information Technology Service Deli Biological science services Editorial, design, graphic services Unspecified at family level	7810 7811 7812 7813 7814 7818 8010 8011 8012 8013 8014 8015 8016 8017 8110 8111 8112 8113 8114 8115 8116 8117	9.48 2,407,901.97 191,754.85 1,009,705.06 793,817.82 43,117.39 77,174.62 257,489.12 34,843.11 1,667,639.19 283,397.63 288,617.84 78,902.03 4,756.29 342,778.23 102,998.51 7,022.87 551,348.80 7,816.99 998,102.93 111,735.76 345,892.45 339,763.39 3,306.51 14,000.08 31,705.06 3,630.24 145,143.14 2,926.31 232,418.49 42,685.66	98.42 - 6.73 91.69 2,380.79 321.13 102.55 - 1,354.90 163.16 - 439.04 - 1,027.98 - 25.25 786.51 - 68.05 - 148.17	0.00% 0.01% 0.14% 0.11% 0.13% 0.40% 0.16% 0.08% 0.10% 0.23% 0.49%	345.64 643.98 - - 7.12 1,594.59 464.29 - 109.77 170.55 849.98 - 2,723.15 - 2,351.54 - 371.61	0.03% 0.08% 0.02% 0.10% 0.16% 0.03% 0.17% 0.15% 0.27% 0.69%	30,974.37 265.79 30,563.71 	1.29% 0.03% 3.85% 0.05% 0.01% 0.23% 0.05% 2.08% 0.94% 0.53% 0.04% 0.00% 0.10% 0.02%
Environmental laboratory services Transportation, storage, mail services Unspecified at family level Mail and cargo transport Passenger transport Material packing and handling Storage Transport services Transport services Transportation repair or maintenanc Management and admin services Unspecified at family level Management advisory services Human resources services Legal services Real estate services Marketing and distribution Trade policy and services Business administration services Public relations and professional c Engineering and research services Unspecified at family level Professional engineering services Computer services Economics Statistics Manufacturing technologies Earth science services Information Technology Service Deli Biological science services Editorial, design, graphic services Unspecified at family level Advertising	7714 7810 7811 7812 7813 7814 7818 8010 8011 8012 8013 8014 8015 8016 8017 8110 8111 8112 8113 8114 8115 8116 8117	9.48 2,407,901.97 191,754.85 1,009,705.06 793,817.82 43,117.39 77,174.62 257,489.12 34,843.11 1,667,639.19 283,397.63 288,617.84 78,902.03 4,756.29 342,778.23 102,998.51 7,022.87 551,348.80 7,816.99 998,102.93 111,735.76 345,892.45 339,763.39 3,306.51 14,000.08 31,705.06 3,630.24 145,143.14 2,926.31 232,418.49 42,685.66 8,931.13	98.42 - 6.73 91.69 2,380.79 - 321.13 102.55 - 1,354.90 163.16 - 439.04 - 25.25 786.51 - 68.05 - 148.17 - 178.53	0.00% 0.01% 0.14% 0.11% 0.13% 0.40% 0.16% 0.08% 0.01% 0.23% 0.49% 0.10%	345.64 643.98 - - 7.12 1,594.59 464.29 - 109.77 170.55 849.98 - 2,723.15 - 2,351.54 - 371.61	0.03% 0.08% 0.02% 0.10% 0.16% 0.03% 0.17% 0.15% 0.27% 0.69%	30,974.37 265.79 30,563.71 	1.29% 0.03% 3.85% 0.05% 0.01% 0.23% 0.09% 0.05% 2.08% 0.94% 0.53% 0.04% 0.10% 0.10%
Environmental laboratory services Transportation, storage, mail services Unspecified at family level Mail and cargo transport Passenger transport Material packing and handling Storage Transport services Transport services Transportation repair or maintenanc Management and admin services Unspecified at family level Management advisory services Human resources services Legal services Real estate services Marketing and distribution Trade policy and services Business administration services Public relations and professional c Engineering and research services Unspecified at family level Professional engineering services Computer services Economics Statistics Manufacturing technologies Earth science services Information Technology Service Deli Biological science services Unspecified at family level Advertising Writing and translations	7714 7810 7811 7812 7813 7814 7818 8010 8011 8012 8013 8014 8015 8016 8017 8110 8111 8112 8113 8114 8115 8116 8117	9.48 2,407,901.97 191,754.85 1,009,705.06 793,817.82 43,117.39 77,174.62 257,489.12 34,843.11 1,667,639.19 283,397.63 288,617.84 78,902.03 4,756.29 342,778.23 102,998.51 7,022.87 551,348.80 7,816.99 998,102.93 111,735.76 345,892.45 339,763.39 3,306.51 14,000.08 31,705.06 3,630.24 145,143.14 2,926.31 232,418.49 42,685.66 8,931.13 98,833.24	98.42 - 6.73 91.69 2,380.79 - 321.13 102.55 - 1,354.90 163.16 - 439.04 - 25.25 786.51 - 68.05 - 148.17 - 178.53	0.00% 0.01% 0.14% 0.11% 0.13% 0.40% 0.16% 0.08% 0.01% 0.23% 0.49% 0.10%	345.64 643.98 - - 7.12 1,594.59 464.29 - 109.77 170.55 - 849.98 2,723.15 - 2,351.54 - - 371.61	0.03% 0.08% 0.02% 0.10% 0.16% 0.17% 0.15% 0.27% 0.69% 0.26% 0.06%	30,974.37 265.79 30,563.71	1.29% 0.03% 3.85% 0.05% 0.01% 0.23% 0.09% 0.05% 2.08% 0.94% 0.53% 0.04% 0.10% 0.00% 0.10%
Environmental laboratory services Transportation, storage, mail services Unspecified at family level Mail and cargo transport Passenger transport Material packing and handling Storage Transport services Transport services Transportation repair or maintenanc Management and admin services Unspecified at family level Management advisory services Human resources services Legal services Real estate services Marketing and distribution Trade policy and services Business administration services Public relations and professional c Engineering and research services Unspecified at family level Professional engineering services Computer services Economics Statistics Manufacturing technologies Earth science services Information Technology Service Deli Biological science services Editorial, design, graphic services Unspecified at family level Advertising Writing and translations Reproduction services	7714 7810 7811 7812 7813 7814 7818 8010 8011 8012 8013 8014 8015 8016 8017 8110 8111 8112 8113 8114 8115 8116 8117	9.48 2,407,901.97 191,754.85 1,009,705.06 793,817.82 43,117.39 77,174.62 257,489.12 34,843.11 1,667,639.19 283,397.63 288,617.84 78,902.03 4,756.29 342,778.23 102,998.51 7,022.87 551,348.80 7,816.99 998,102.93 111,735.76 345,892.45 339,763.39 3,306.51 14,000.08 31,705.06 3,630.24 145,143.14 2,926.31 232,418.49 42,685.66 8,931.13 98,833.24 61,317.45	98.42 - 6.73 91.69 2,380.79 321.13 102.55 - 1,354.90 163.16 - 439.04 - 1,027.98 - 25.25 786.51 - 68.05 - 148.17 - 178.53 - 146.26	0.00% 0.01% 0.14% 0.11% 0.13% 0.40% 0.16% 0.08% 0.10% 0.23% 0.49% 0.10%	345.64 643.98 - - 7.12 1,594.59 464.29 - - 109.77 170.55 849.98 2,723.15 - - 2,351.54 - - 371.61 142.86 - 31.51	0.03% 0.08% 0.02% 0.10% 0.16% 0.17% 0.15% 0.27% 0.69% 0.26% 0.06%	30,974.37 265.79 30,563.71 141.14 3.74 3,884.97 268.30 40.02 98.80 3,215.47 220.76 41.62 391.77 7.82 355.66 28.28 9.82	1.29% 0.03% 3.85% 0.05% 0.01% 0.23% 0.05% 2.08% 0.94% 0.53% 0.04% 0.10% 0.02% 0.02%
Environmental laboratory services Transportation, storage, mail services Unspecified at family level Mail and cargo transport Passenger transport Material packing and handling Storage Transport services Transport services Transport services Unspecified at family level Management and admin services Unspecified at family level Management advisory services Human resources services Legal services Real estate services Marketing and distribution Trade policy and services Business administration services Public relations and professional c Engineering and research services Unspecified at family level Professional engineering services Computer services Economics Statistics Manufacturing technologies Earth science services Information Technology Service Deli Biological science services Editorial, design, graphic services Unspecified at family level Advertising Writing and translations Reproduction services Photographic services	7714 7810 7811 7812 7813 7814 7818 8010 8011 8012 8013 8014 8015 8016 8017 8110 8111 8112 8113 8114 8115 8116 8117	9.48 2,407,901.97 191,754.85 1,009,705.06 793,817.82 43,117.39 77,174.62 257,489.12 34,843.11 1,667,639.19 283,397.63 288,617.84 78,902.03 4,756.29 342,778.23 102,998.51 7,022.87 551,348.80 7,816.99 998,102.93 111,735.76 345,892.45 339,763.39 3,306.51 14,000.08 31,705.06 3,630.24 145,143.14 2,926.31 232,418.49 42,685.66 8,931.13 98,833.24 61,317.45 6,088.30	98.42 - 6.73 91.69 2,380.79 321.13 102.55 - 1,354.90 163.16 - 439.04 - 1,027.98 - 25.25 786.51 - 68.05 - 148.17 - 178.53 - 146.26 - 0.85	0.00% 0.01% 0.14% 0.11% 0.13% 0.40% 0.16% 0.08% 0.10% 0.01% 0.23% 0.49% 0.10% 0.08%	345.64 643.98 	0.03% 0.08% 0.10% 0.16% 0.17% 0.15% 0.27% 0.69% 0.26% 0.06% 0.35%	30,974.37 265.79 30,563.71 141.14 3.74 3,884.97 268.30 40.02 98.80 3,215.47 220.76 41.62 391.77 7.82 355.66 28.28 9.82 9.82	1.29% 0.03% 3.85% 0.05% 0.01% 0.23% 0.09% 0.05% 2.08% 0.94% 0.53% 0.04% 0.10% 0.00% 0.10%
Environmental laboratory services Transportation, storage, mail services Unspecified at family level Mail and cargo transport Passenger transport Material packing and handling Storage Transport services Transportation repair or maintenanc Management and admin services Unspecified at family level Management advisory services Human resources services Legal services Real estate services Marketing and distribution Trade policy and services Business administration services Public relations and professional c Engineering and research services Unspecified at family level Professional engineering services Computer services Economics Statistics Manufacturing technologies Earth science services Information Technology Service Deli Biological science services Unspecified at family level Advertising Writing and translations Reproduction services Photographic services Graphic design	7714 7810 7811 7812 7813 7814 7818 8010 8011 8012 8013 8014 8015 8016 8017 8110 8111 8112 8113 8114 8115 8116 8117	9.48 2,407,901.97 191,754.85 1,009,705.06 793,817.82 43,117.39 77,174.62 257,489.12 34,843.11 1,667,639.19 283,397.63 288,617.84 78,902.03 4,756.29 342,778.23 102,998.51 7,022.87 551,348.80 7,816.99 998,102.93 111,735.76 345,892.45 339,763.39 3,306.51 14,000.08 31,705.06 3,630.24 145,143.14 2,926.31 232,418.49 42,685.66 8,931.13 98,833.24 61,317.45 6,088.30 14,008.37	98.42 - 6.73 91.69 2,380.79 321.13 102.55 - 1,354.90 163.16 - 439.04 - 1,027.98 - 25.25 786.51 - 68.05 - 148.17 - 178.53 - 146.26 - 0.85	0.00% 0.01% 0.14% 0.11% 0.13% 0.40% 0.16% 0.08% 0.10% 0.23% 0.49% 0.10% 0.08%	345.64 643.98 - - 7.12 1,594.59 464.29 - 109.77 170.55 849.98 - 2,723.15 - 2,351.54 - 371.61 - 142.86 - 31.51	0.03% 0.08% 0.02% 0.10% 0.16% 0.17% 0.15% 0.27% 0.69% 0.26% 0.06%	30,974.37 265.79 30,563.71 141.14 3.74 3,884.97 268.30 40.02 98.80 3,215.47 220.76 41.62 391.77 7.82 355.66 28.28 555.51 9.82	1.29% 0.03% 3.85% 0.05% 0.01% 0.23% 0.05% 2.08% 0.94% 0.53% 0.04% 0.10% 0.02% 0.02%
Environmental laboratory services Transportation, storage, mail services Unspecified at family level Mail and cargo transport Passenger transport Material packing and handling Storage Transport services Transport services Transportation repair or maintenanc Management and admin services Unspecified at family level Management advisory services Human resources services Legal services Real estate services Marketing and distribution Trade policy and services Business administration services Public relations and professional c Engineering and research services Unspecified at family level Professional engineering services Computer services Economics Statistics Manufacturing technologies Earth science services Information Technology Service Deli Biological science services Unspecified at family level Advertising Writing and translations Reproduction services Photographic services Graphic design Professional artists and performers Public sector related services Unspecified at family level	7714 7810 7811 7812 7813 7814 7818 8010 8011 8012 8013 8014 8015 8016 8017 8110 8111 8112 8113 8114 8115 8116 8117 8210 8211 8212 8213 8214 8215	9.48 2,407,901.97 191,754.85 1,009,705.06 793,817.82 43,117.39 77,174.62 257,489.12 34,843.11 1,667,639.19 283,397.63 288,617.84 78,902.03 4,756.29 342,778.23 102,998.51 7,022.87 551,348.80 7,816.99 998,102.93 111,735.76 345,892.45 339,763.39 3,306.51 14,000.08 31,705.06 3,630.24 145,143.14 2,926.31 232,418.49 42,685.66 8,931.13 98,833.24 61,317.45 6,088.30 14,008.37 554.35 177,630.70 90.06	98.42 - 6.73 91.69 2,380.79 321.13 102.55 - 1,354.90 163.16 - 439.04 - 1,027.98 - 25.25 786.51 - 68.05 - 148.17 - 178.53 - 146.26 - 0.85 31.42 - 554.02	0.00% 0.01% 0.14% 0.11% 0.13% 0.40% 0.16% 0.08% 0.10% 0.23% 0.49% 0.10% 0.08%	345.64 643.98 - - 7.12 1,594.59 464.29 - 109.77 170.55 849.98 2,723.15 - 2,351.54 - 371.61 142.86 31.51 - 111.35	0.03% 0.08% 0.10% 0.10% 0.16% 0.17% 0.15% 0.27% 0.69% 0.26% 0.35% 0.18%	30,974.37 265.79 30,563.71 141.14 3.74 3,884.97 268.30 40.02 98.80 3,215.47 220.76 41.62 391.77 7.82 355.66 28.28 9.82 45.69 524.36	1.29% 0.03% 3.85% 0.05% 0.01% 0.23% 0.09% 0.05% 2.08% 0.94% 0.04% 0.53% 0.04% 0.10% 0.00% 0.10% 0.02% 0.02% 0.02%
Environmental laboratory services Transportation, storage, mail services Unspecified at family level Mail and cargo transport Passenger transport Material packing and handling Storage Transport services Transport services Transportation repair or maintenanc Management and admin services Unspecified at family level Management advisory services Human resources services Legal services Real estate services Marketing and distribution Trade policy and services Business administration services Public relations and professional c Engineering and research services Unspecified at family level Professional engineering services Computer services Economics Statistics Manufacturing technologies Earth science services Information Technology Service Deli Biological science services Unspecified at family level Advertising Writing and translations Reproduction services Photographic services Graphic design Professional artists and performers Public sector related services	7714 7810 7811 7812 7813 7814 7818 8010 8011 8012 8013 8014 8015 8016 8017 8110 8111 8112 8113 8114 8115 8116 8117	9.48 2,407,901.97 191,754.85 1,009,705.06 793,817.82 43,117.39 77,174.62 257,489.12 34,843.11 1,667,639.19 283,397.63 288,617.84 78,902.03 4,756.29 342,778.23 102,998.51 7,022.87 551,348.80 7,816.99 998,102.93 111,735.76 345,892.45 339,763.39 3,306.51 14,000.08 31,705.06 3,630.24 145,143.14 2,926.31 232,418.49 42,685.66 8,931.13 98,833.24 61,317.45 6,088.30 14,008.37 554.35 177,630.70	98.42 - 6.73 91.69 2,380.79 - 321.13 102.55 - 1,354.90 163.16 - 439.04 - 1,027.98 - 25.25 786.51 - 68.05 - 148.17 - 178.53 - 146.26 - 0.85 31.42 - 554.02	0.00% 0.01% 0.14% 0.11% 0.13% 0.40% 0.16% 0.08% 0.10% 0.01% 0.23% 0.49% 0.10% 0.08%	345.64 643.98 	0.03% 0.08% 0.10% 0.16% 0.17% 0.15% 0.27% 0.69% 0.26% 0.06% 0.35%	30,974.37 265.79 30,563.71 - 141.14 3.74 3.884.97 268.30 40.02 98.80 3,215.47 - 220.76 41.62 391.77 7.82 355.66 - 28.28 - 55.51 - 9.82 - 45.69 524.36	1.29% 0.03% 3.85% 0.05% 0.01% 0.23% 0.05% 0.05% 2.08% 0.94% 0.53% 0.04% 0.10% 0.02% 0.02%

Spend at family level (Thousand USD)	Family	Total	ITC	%	ITU	%	OPCW	%
Telecommunications media services	8311	73,284.41	169.37	0.23%		,,	321.56	0.44%
Information services	8312	16,207.33	193.77	1.20%	_		-	0.1170
Financial and insurance services		202,415.66	143.78	0.07%	21,287.38	10.52%	1,515.67	0.75%
Unspecified at family level		23,909.39	-	0.01.11			-	
Development finance	8410	49,108.25	-		-		-	
Accounting and bookkeeping services	8411	38,404.14	120.46	0.31%	-		-	
Banking and investment	8412	28,171.04	-		76.75	0.27%	-	
Insurance and retirement services	8413	62,498.52	23.31	0.04%	21,210.63	33.94%	1,515.67	2.43%
Credit agencies	8414	324.32	-				-	
Healthcare services		478,362.89	-		_		55.39	0.01%
Unspecified at family level		1,409.84	-		-		-	
Comprehensive health services	8510	444,150.32	-		-		-	
Disease prevention and control	8511	5,290.95	-		-		-	
Medical practice	8512	23,467.81	-		-		55.39	0.24%
Medical science research and experi	8513	879.88	-		-		-	
Food and nutrition services	8515	2,766.24	_		-		-	
Medical Surgical Equipment Maintena	8516	305.39	-		-		-	
Death and dying support services	8517	81.59	_		-		-	
Diagnoses of infectious and parasit	8521	10.44	_		_		_	
Diagnoses of diseases of the muscul	8537	0.43	_		-		-	
Education and training services	000.	174,733.74	1,132.50	0.65%	706,45	0.40%	115.59	0.07%
Unspecified at family level		9,345.89	-		-	0.1070	-	
Vocational training	8610	104,235.73	1,132.50	1.09%	_		115.59	0.11%
Alternative educational systems	8611	3,275.93	-	1.0070	299.01	9.13%	-	011170
Educational institutions	8612	1,090.71	_		-	0.1070	-	
Specialized educational services	8613	43,760.81	_		407.43	0.93%	_	
Educational facilities	8614	13,024.67	_		-	0.5070	_	
Travel, food and lodging	0014	265,967.52	1.731.88	0.65%	2,005.29	0.75%	4,206.12	1.58%
Unspecified at family level		39,073.70	-	0.0070		0.7070	-1,200.12	1.00 /0
Restaurants and catering	9010	37,893.50	81.46	0.21%	398.73	1.05%	59.77	0.16%
Hotels and lodging and meeting faci	9011	132,490.21	1.650.42	1.25%	1,606.56	1.21%	-	0.1070
Travel facilitation	9012	55,095.82	1,000.42	1.2070	-	1.2170	4,146.35	7.53%
Performing arts	9013	5.25	-		_		1,110.00	1.0070
Commercial sports	9014	55.43	_		_		_	
Entertainment services	9015	1,353.61	_					
Personal and domestic services	3013	2,032.94	-		8.86	0.44%		
Unspecified at family level		0.99			0.00	0.77/0		
Personal appearance	9110	31.71	_		_		-	
Domestic and personal assistance	9111	2,000.24			8.86	0.44%		
Public order and security services	3111	513,287.39	36.26	0.01%	-	0.4470	232.36	0.05%
Unspecified at family level		25,035.97	- 50.20	0.0170				0.00/0
Public order and safety	9210	9,079.72	-		_		-	
Military services and national defe	9211	122,869.14	_				138.74	0.11%
Security and personal safety	9212	356,302.56	36.26	0.01%	_		93.62	0.03%
Politics and civic affairs services	3212	240,768.64	-	0.0170			112.80	0.05%
Unspecified at family level		1,655.45					-	0.05/0
Political systems and institutions	9310	553.03	_					
Socio political conditions	9311	1,119.00	-		-		-	
International relations	9312	55,400.89					_	
Humanitarian aid and relief	9313	89,365.08	-				-	
Community and social services	9314	47.051.16			-		<u>-</u>	
Public administration and finance s	9314	42,121.94	-		-		112.80	0.27%
Taxation	9316	919.60	-		-		112.00	0.21/0
Trade policy and regulation	9317	2,582.49	-		-		-	
Organizations and clubs	3017	17,936.73						
Unspecified at family level		78.50			- :		•	
Work related organizations	9410	7,641.59	-		-		-	
Civic organizations and association	9413	7,641.59 10,216.64	-		-		-	
Land, building and structures	9413	179.993.16						
Land parcels	9510	348.53	•				•	
Permanent buildings and structures	9510		-		-		-	
		28,768.88	-		-		-	
Portable buildings and structures	9513	19,516.05	-		-		-	
Prefabricated buildings and structu	9514	131,359.69						



Spend at family level (Thousand USD)	Family	Total	PAHO	%	UN-ICTY/MICT	%	UN WOMEN	%
Live plant and animal material		98,196.63	20,771.55	21.15%	-			
Unspecified at family level	1010	921.95	-		-		-	
Live animals Animal feed	1010 1012	10,284.51 7,221.51	-		-		-	
Animal reed Animal containment and habitats	1012	825.96	-		-		-	
Seeds and bulbs and seedlings and c	1015	43,867.21	-		-		-	
Floriculture and silviculture produ	1016	1,690.95	-		-		-	
Fertilizers and plant nutrients and	1017	9,598.25	- 20 771 FF	07 200/	-		-	
Pest control products Live plants of high species or vari	1019 1021	23,772.78 6.80	20,771.55	87.38%	-		-	
Fresh cut floral bouquets	1034	6.70	-		-		-	
Mineral and textile materials		11,753.55	0.15	0.00%	-		-	
Unspecified at family level		118.66	-		-		-	
Minerals and ores and metals Earth and stone	1110 1111	135.91	-		-		-	
Non edible plant and forestry produ	1112	7,158.98 3,813.19	-		-		-	
Non edible animal products	1113	42.63	-		-		-	
Fibers and threads and yarns	1115	216.13	0.15	0.07%	-		-	
Fabrics and leather materials	1116	227.92	-		-		-	
Alloys Chemicals	1117	40.12 6,121.91	2,460.98	40.20%	<u>-</u>		-	
Unspecified at family level		1,224.27	2,460.96	40.20%	<u>-</u>		-	
Explosive materials	1213	410.88	-		-		-	
Elements and gases	1214	1,437.33	-		-		-	
Additives	1216	2,494.95	2,460.98	98.64%	-		-	
Colorants Waxes and oils	1217 1218	15.81 362.50	-		-		-	
Solvents	1210	362.50	-		-		-	
Compounds and mixtures	1235	172.05	-		-		-	
Pharmaceutical drug precursors	1236	0.23	-		-		-	
Resin, rubber, elastomeric material		377.45	-		-			
Unspecified at family level	1310	2.42	-		-		-	
Rubber and elastomers Resins and rosins and other resin d	1310	0.65 374.38	-		-		-	
Paper materials and products	1011	12,187.56	182.18	1.49%	33.69	0.28%	-	
Paper materials	1410	348.52	-		-		-	
Paper products	1411	10,950.17	182.18	1.66%	33.69	0.31%	-	
Industrial use papers	1412	888.87	400.57	0.000/		0.040/	-	0.040/
Fuels and lubricants etc. Unspecified at family level		589,861.70 9,551.15	183.57	0.03%	240.93	0.04%	220.53	0.04%
Fuels	1510	576,465.59	183.57	0.03%	240.93	0.04%	220.53	0.04%
Gaseous fuels and additives	1511	573.90	-		-		-	
Lubricants and oils and greases and	1512	3,271.06	-		-		-	
Mining and well drilling equipment	0040	4,659.57	4.44	0.10%	-		-	
Mining and quarrying machinery and Well drilling and operation equipme	2010 2011	2,245.34 1,076.66	-		-		-	
Oil and gas drilling and exploratio	2012	1,284.00	4.44	0.35%	-		-	
Oil and gas operating and productio	2014	53.57	-		-		-	
Farming, fishing equipment		39,964.17	-		-		-	
Agricultural and forestry and lands	2110	33,917.90	-		-		-	
Fishing and aquaculture equipment Building and construction machinery	2111	6,046.27 8,643.38	0.62	0.01%	_			
Unspecified at family level		2,895.63	-	0.01/0	-		-	
Heavy construction machinery and eq	2210	5,747.75	0.62	0.01%			-	
Industrial manufacturing machinery		13,384.46	-		1.05	0.01%	0.89	0.01%
Unspecified at family level	0040	159.70	-		-		-	
Raw materials processing machinery Textile and fabric machinery and ac	2310 2312	2,339.02 1,343.84	-		-		0.84	0.06%
Lapidary machinery and equipment	2313	51.89	-		-		-	0.0070
Leatherworking repairing machinery	2314	1,743.36	-		-		-	
Industrial process machinery and eq	2315	903.03	-		-		0.05	0.01%
Foundry machines and equipment and	2316	27.39	-		-		-	
Industrial food and beverage equipm Mixers and their parts and accessor	2318 2319	1,529.63 100.08	-		-		-	
Mass transfer equipment	2320	418.07	-		-		-	
Electronic manufacturing machinery	2321	4.31	-		-		-	
Sawmilling and lumber processing ma	2323	56.40	-		-		-	
Metal cutting machinery and accesso	2324	952.08	-		1.05	0.11%	-	
Metal forming machinery and accesso	2325	1,049.87	-		-		-	
Welding and soldering and brazing m Metal treatment machinery	2327 2328	440.76 47.86	-		-		-	
Industrial machine tools	2329	2,111.36	-		-		-	
Wire machinery and equipment	2330	105.82	-		-		-	
Material handling machinery		73,549.32	1,325.15	1.80%	-		61.96	0.08%
Unspecified at family level	2/10	9,779.97	-		-		-	
Material handling machinery and equ Containers and storage	2410 2411	12,764.47 33,147.96	302.94	0.91%	-		- 59.07	0.18%
Packaging materials	2411	4,835.04	69.57	1.44%	-		-	0.1070
Industrial refrigeration	2413	6,823.96	950.20	13.92%	-		2.90	0.04%
Packing supplies	2414	6.197.92	2.43	0.04%				
Motor vehicles and parts		373,728.80	2,174.18	0.58%	69.79	0.02%	1,616.96	0.43%
Unspecified at family level Motor vehicles	2510	44,507.11 283,816.91	- 2,151.72	0.76%	- 69.79	0.02%	- 1,542.98	0.54%
Marine transport	2511	4,873.18	11.22	0.23%	-	0.02 /0	-	0.0470
Railway and tramway machinery and e	2512	339.40	-		-		-	



Spend at family level (Thousand USD)	Family	Total	PAHO	%	UN-ICTY/MICT	%	UN WOMEN	%
Aircraft	2513	250.72	-		-		-	
Spacecraft Non motorized cycles	2515 2516	0.79 946.23	-		-		- 32.89	3.48%
Transportation components and syste	2517	34,571.66	11.23	0.03%	-		41.09	0.12%
Vehicle bodies and trailers	2518	1,366.60	-		-		-	
Transportation services equipment	2519	3,046.73	-		-		-	
Aerospace systems and components an	2520	9.47 121,006.93	162.79	0.13%	41.28	0.03%	127.88	0.11%
Power generation machinery Unspecified at family level		3.59	162.79	0.13%	41.28	0.03%	127.88	0.11%
Power sources	2610	24,359.32	30.08	0.12%	-		-	
Batteries and generators and kineti	2611	55,828.49	107.35	0.19%	19.55	0.04%	127.88	0.23%
Electrical wire and cable and harne	2612	9,549.62	25.37	0.27%	21.73	0.23%	-	
Power generation Atomic and nuclear energy machinery	2613 2614	29,652.26 1,613.66	-		-		-	
Tools and general machinery	2014	113,917.45	-		-			
Unspecified at family level		91,029.25	-		-		-	
Hand tools	2711	21,568.71	-		-		-	
Hydraulic machinery and equipment Pneumatic machinery and equipment	2712 2713	733.79 99.29	-		-		-	
Automotive specialty tools	2713	486.40	-		-		-	
Structures, construction components		197,255.78	20.57	0.01%	29.69	0.02%	279.27	0.14%
Unspecified at family level		86,660.48	-		-		-	
Structural components and basic sha	3010	7,847.39	-		-		-	
Concrete and cement and plaster Roads and landscape	3011 3012	8,280.84 6,096.48	-		-		-	
Structural building products	3013	16,267.37	-		-		279.27	1.72%
Insulation	3014	434.72	-		-		-	
Exterior finishing materials	3015	7,808.69	-		-	4.000/	-	
Interior finishing materials Doors and windows and glass	3016 3017	1,966.43 1,104.29	-		19.71	1.00%	-	
Plumbing fixtures	3018	832.45	-		9.98	1.20%	-	
Construction and maintenance suppor	3019	2,027.18	20.57	1.01%	-	112011	-	
Portable Structure Building Compone	3024	4,274.46	-		-		-	
Structural materials	3026	53.654.99	17.51	0.11%	0.77	0.01%	-	
Manufacturing components Unspecified at family level		15,437.19 0.22	17.51	0.11%	U.77 -	0.01%	 -	
Forgings	3113	1.21	-		-		-	
Rope and chain and cable and wire a	3115	3,980.70	-		-		-	
Hardware	3116	8,295.96	10.01	0.12%	0.77	0.01%	-	
Bearings and bushings and wheels an Packings glands boots and covers	3117 3118	40.54 0.18	-		-		-	
Grinding and polishing and smoothin	3119	9.40	_		-		-	
Adhesives and sealants	3120	227.81	6.12	2.69%	-		-	
Paints and primers and finishes	3121	859.19	1.38	0.16%	-		-	
Industrial optics Pneumatic and hydraulic and electri	3124 3125	8.50 1,910.80	-		-		-	
Housings and cabinets and casings	3126	41.07	-		-		-	
Stampings and sheet components	3128	0.89	-		-		-	
Fabricated sheet assemblies	3134	7.53	-		-		-	
Magnets and magnetic materials	3138 3139	2.47	-		-		-	
Machinings Gaskets	3140	0.37 17.00	-		-		<u>-</u>	
Seals	3141	33.36	-		-		-	
Electronic components		3,513.61	-		14.77	0.42%	-	
Printed circuits and integrated cir	3210	535.03	-		-		-	
Discrete semiconductor devices Passive discrete components	3211 3212	1.33 272.25	-		-		-	
Electronic hardware and component p	3213	2,511.34	-		14.77	0.59%	-	
Automation control devices and comp	3215	193.66	-		-		-	
Electrical systems components		73,220.68	213.71	0.29%	71.82	0.10%	53.65	0.07%
Unspecified at family level Lamps and lightbulbs and lamp compo	3910	1.58 33,510.72	69.86	0.21%	1.58 3.60	100.00%	-	
Lighting Fixtures and Accessories	3911	7,173.61	2.78	0.21%	3.00	0.0176	-	
Electrical equipment and components	3912	31,751.63	141.08	0.44%	66.64	0.21%	53.65	0.17%
Electrical wire management devices	3913	783.15	-				-	
Distribution equipment Unspecified at family level		35,297.91 0.31	47.68	0.14%	42.14	0.12%	96.06	0.27%
Heating and ventilation and air cir	4010	13,636.07	18.23	0.13%	42.14	0.31%	96.06	0.70%
Fluid and gas distribution	4014	691.87	-	0.1070	-	0.0170	-	0.1070
Industrial pumps and compressors	4015	12,788.47	-		-		-	
Industrial filtering and purificati	4016	3,607.07	29.44	0.82%	-		-	
Pipe piping and pipe fittings Tubes tubing and tube fittings	4017 4018	4,517.07 57.05	-		-		-	
Laboratory and testing equipment	7010	113,017.80	1,780.71	1.58%	53.48	0.05%	-	
Unspecified at family level		20,107.68	-		-		-	
Laboratory and scientific equipment	4110	42,425.30	953.41	2.25%	-	0.4401	-	
Measuring and observing and testing Laboratory supplies and fixtures	4111 4112	36,091.52 14.393.29	173.58 653.72	0.48% 4.54%	51.32 2.17	0.14% 0.02%	-	
Medical equipment	7114	615,732.11	5,560.25	0.90%	23.52	0.02%	45.15	0.01%
						0.00%	45.15	0.02%
Unspecified at family level	4.2e	271,504.75	-		6.60	0.0070	43.13	
Veterinary equipment and supplies	4212	3,752.45	2.44	0.07%	-	0.0070	-	
Veterinary equipment and supplies Medical apparel and textiles	4212 4213	3,752.45 1,115.55	1.94	0.17%	-	0.0070		
Veterinary equipment and supplies	4212	3,752.45			-	0.007	-	



Spend at family level (Thousand USD)	Family	Total	PAHO	%	LIN ICTY/MICT	0/	UN WOMEN	0/
	Family				UN-ICTY/MICT	%	UN WOMEN	%
Mobile medical services products	4040	76,320.91	619.86	0.81%	10.29	0.01%	-	
Patient exam and monitoring product	4218	18,495.91	-	0.450/	-	0.000/	-	
Medical facility products	4219	18,566.44	82.75	0.45%	5.57	0.03%	-	
Medical diagnostic imaging and nucl	4220	3,439.35	294.31	8.56%	-		-	
Independent living aids for the phy	4221	13,529.71			-		-	
Intravenous and arterial administra	4222	189.31	15.36	8.12%	-		-	
Clinical nutrition	4223	151,073.34	-		-		-	
Orthopedic and prosthetic and sport	4224	211.85	-		-		-	
Physical and occupational therapy a	4225	5.04	-		-		-	
Postmortem and mortuary equipment a	4226	38.21	-		-		-	
Respiratory and anesthesia and resu	4227	3,081.43	0.03	0.00%	-		-	
Medical cleaning and sterilization	4228	1,474.50	1.87	0.13%	-		-	
Surgical products	4229	1,086.03	90.00	8.29%	-		_	
Medical training and education supp	4230	1,023.61	23.97	2.34%	-		-	
Wound care products	4231	422.73	10.61	2.51%	1.06	0.25%	_	
IT and communications equipment	1201	458,930.92	2,135.20	0.47%	281.67	0.06%	2,295.50	0.50%
Unspecified at family level		51,903.44	2,133.20	U11 /0	201.07	0.00/0	2,233.30	0.50 /6
	4319			0.09%	20.22	0.10%	183.49	0.87%
Communications Devices and Accessor		21,128.09	19.65				103.49	0.67%
Components for information technolo	4320	24,208.98	9.13	0.04%	65.02	0.27%	-	0.050/
Computer Equipment and Accessories	4321	196,122.15	1,977.97	1.01%	123.45	0.06%	1,662.94	0.85%
Data Voice or Multimedia Network Eq	4322	101,422.09	9.55	0.01%	55.21	0.05%	213.40	0.21%
Software	4323	64,146.16	118.89	0.19%	17.76	0.03%	235.66	0.37%
Office equipment		157,379.21	1,990.47	1.26%	118.95	0.08%	10,821.38	6.88%
Unspecified at family level		28,656.02	-		-		-	
Office machines and their supplies	4410	84,148.09	715.04	0.85%	83.94	0.10%	799.42	0.95%
Office and desk accessories	4411	10,702.82	87.31	0.82%	-		10,021.97	93.64%
Office supplies	4412	33,872.28	1,188.13	3.51%	35.01	0.10%	-	
Printing, photo and AV equipment		16,408.01	79.67	0.49%	158.37	0.97%	110.01	0.67%
Unspecified at family level		24.27	-		-		-	
Printing and publishing equipment	4510	2,613.63	28.09	1.07%	-		_	
Audio and visual presentation and c	4511	9,382.16	42.58	0.45%	22.01	0.23%	58.68	0.63%
Photographic or filming or video eq	4512	4,024.22	9.00	0.43%	136.37	3.39%	51.33	1.28%
Photographic and recording media	4513	345.78	-	0.22 /0	-	0.0070	-	1.2070
			-		-		-	
Photographic filmmaking supplies	4514	17.95		4.450/		0.040/		0.450/
Security and safety equipment		71,568.55	823.10	1.15%	220.99	0.31%	323.79	0.45%
Unspecified at family level		75.75	-		-	0.000/	-	
Light weapons and ammunition	4610	8,744.01	-		29.23	0.33%	-	
Rockets and subsystems	4613	13.39	-		-		-	
Law enforcement	4615	12,429.07	789.04	6.35%	3.41	0.03%	235.27	1.89%
Public safety and control	4616	452.17	-		-		20.86	4.61%
Security surveillance and detection	4617	17,552.48	13.54	0.08%	112.40	0.64%	63.98	0.36%
Personal safety and protection	4618	8,350.64	15.73	0.19%	62.30	0.75%	-	
Fire protection	4619	3,024.14	1.07	0.04%	8.79	0.29%	3.69	0.12%
Defense and law enforcement and sec	4620	12,513.71	3.72	0.03%	4.86	0.04%	-	
Workplace safety equipment and supp	4621	1,290.22	_		_		-	
Military weapon and ammunition disa	4622	7,122.98	-		-		-	
Cleaning equipment	TOLL	28,313.84	155.28	0.55%	7.59	0.03%	29.28	0.10%
Unspecified at family level		48.12	133.20	0.55/6		0.00/0	23.20	0.1070
Water and wastewater treatment supp	4710	22,569.12	70.63	0.31%	-		-	
			70.03	0.3170	-		-	
Industrial laundry and dry cleaning	4711	388.45	-	0.000/	7.50	0.400/	-	0.000/
Janitorial equipment	4712	1,748.88	3.53	0.20%	7.59	0.43%	0.06	0.00%
Cleaning and janitorial supplies	4713	3,559.26	81.12	2.28%	_		29.22	0.82%
Services industry equipment		13,840.49	-		•		-	
Institutional food services equipme	4810	13,562.49	-		-		-	
Vending machines	4811	39.96	-		-		-	
Funeral equipment and materials	4813	238.04	-		-		-	
Sports and recreational equipment		170,462.56	109.46	0.06%	-		589.18	0.35%
Unspecified at family level		3.94	-		-		-	
Collectibles and awards	4910	2,029.89	78.81	3.88%	-		589.18	29.03%
Camping and outdoor equipment and a	4912	164,067.13	30.65	0.02%	-		-	
Fishing and hunting equipment	4913	17.06	-		-		-	
Winter sports equipment	4915	36.13	-		-		-	
Field and court sports equipment	4916	488.29	_		_		-	
Gymnastics and boxing equipment	4917	107.18	_		_		_	
Target and table games and equipmen	4918	97.95			_		-	
Fitness equipment	4920	998.67	-		-			
	4920	77.95			-		-	
Other sports			-		-		-	
Sports equipment and accessories	4922	2,528.10	-		-		-	
Recreation and playground and swimm	4924	10.28	-10-00	0.000/	-100-00	0.0406		
Food and beverage products		1,891,217.08	12.23	0.00%	120.06	0.01%	-	
Unspecified at family level	F040	1,361,183.19	-		-		-	
Nuts and seeds	5010	1,268.24	-		-		-	
Meat and poultry products	5011	974.84	-		-		-	
Seafood	5012	8,543.14	-		-		-	
Dairy products and eggs	5013	13,197.83	-		-		-	
Edible oils and fats	5015	8,598.83	-		-		-	
EUIDIE OIIS AITU TAIS	5016	3,663.88	-		-		-	
Chocolate and sugars and sweeteners			-		-		-	
	5017	35.79						
Chocolate and sugars and sweeteners	5017 5018		_		-			
Chocolate and sugars and sweeteners Seasonings and preservatives Bread and bakery products	5018	4,099.17	-			0.03%	-	
Chocolate and sugars and sweeteners Seasonings and preservatives Bread and bakery products Prepared and preserved foods	5018 5019	4,099.17 443,400.63	-		120.06	0.03%	-	
Chocolate and sugars and sweeteners Seasonings and preservatives Bread and bakery products Prepared and preserved foods Beverages	5018 5019 5020	4,099.17 443,400.63 3,050.57	-	100 00%	120.06 -	0.03%	- - -	
Chocolate and sugars and sweeteners Seasonings and preservatives Bread and bakery products Prepared and preserved foods Beverages Tobacco and smoking products and su	5018 5019 5020 5021	4,099.17 443,400.63 3,050.57 12.23	- - 12.23	100.00%	120.06	0.03%	-	
Chocolate and sugars and sweeteners Seasonings and preservatives Bread and bakery products Prepared and preserved foods Beverages Tobacco and smoking products and su Cereal and pulse products	5018 5019 5020 5021 5022	4,099.17 443,400.63 3,050.57 12.23 32,506.24	- - 12.23 -	100.00%	120.06 - - -	0.03%	- - - -	
Chocolate and sugars and sweeteners Seasonings and preservatives Bread and bakery products Prepared and preserved foods Beverages Tobacco and smoking products and su	5018 5019 5020 5021	4,099.17 443,400.63 3,050.57 12.23	- - 12.23	100.00%	120.06 -	0.03%	-	

Spend at family level (Thousand USD)	Family	Total	PAHO	%	UN-ICTY/MICT	%	UN WOMEN	%
Spend at family level (Thousand USD) Dried organic fruit	Family 5033	0.18	PAHO	/0	UN-ICT T/WICT	/0	UN WOMEN	/0
Canned or jarred fruit	5036	19.45	-		-		-	
Canned or jarred fruit	5037	39.56			_		_	
Fresh fruit purees	5038	1.30	_		-		_	
Fresh vegetables	5040	2,953.94			_			
Organic fresh vegetables	5041	11.37	_		_		_	
Dried vegetables	5042	6,372.55	_		_		_	
Canned or jarred vegetables	5046	361.90	_		_		<u>-</u>	
Canned or jarred organic vegetables	5047	32.26	_		_		_	
Nutritional supplements	5050	709.64	_		_		_	
Pharmaceuticals, contraceptives, vaccine		2,832,451.84	630.323.00	22.25%			50.93	0.00%
Unspecified at family level		1,897,084.90	-	LL.LO /0				0.0070
Amebicides and trichomonacides and	5110	140,208.70	4,742.21	3.38%	_		-	
Antiarrythmics and antianginals and	5112	1,039.55	1,7 12.21	0.0070	_		_	
Hematolic drugs	5113	3,415.26	3.89	0.11%	_		_	
Central nervous system drugs	5114	1,749.82	274.56	15.69%			_	
Autonomic nervous system drugs	5115	53.78	274.00	13.0370			_	
Drugs affecting the respiratory tra	5116	567.83	18.06	3.18%	_		_	
Drugs affecting the respiratory tra	5117	834.77	16.30	1.95%			-	
Hormones and hormone antagonists	5118	37,925.13	21.89	0.06%			50.93	0.13%
Agents affecting water and electrol	5119	2,999.54	1,896.23	63.22%			50.95	0.1370
Immunomodulating drugs	5120	612,146.00	579,353.21	94.64%			-	
Drugs affecting the ears, eye, nose	5124	865.68	26.27	3.03%			-	
Adrenergic blocking agents	5124	184.24	20.21	3.0370	-		-	
Anaesthetic drugs and related adjun	5120	174.47	1.73	0.99%	-		-	
Antibacterials	5127			67.32%			-	
Antidepressants	5128	5,557.04	3,741.25	01.32%	-		-	
Antidepressants Antifungal drugs	5129	4.31	- 142.14	30.60%	-		-	
Antihistamines or H1 blockers	5130	464.47 541.96	6.74	1.24%			-	
	5132		- 0.74	1.24 70	-		-	
Antihyperlipidemic and hypocholeste		490.69	-		-		-	
Antipsychotics	5133 5134	0.02	40,049.56	99.91%	-		-	
Antiviral drugs		40,084.26					-	
Estrogens and progestins and intern	5135	76,909.36	6.91	0.01%			-	
Controlled substance analgesics	5137	12.41	0.42	3.40%			-	
Nonsteroidal anti inflammatory drug	5138	663.65	0.65	0.10%			-	
Sympathomimetic or adrenergic drugs	5139	337.58	2.47	0.73%	-		-	
Tranquilizers and antimanic and ant	5140	1.68	-	0.200/	-		-	
Corticosteroids	5142	173.99	0.52	0.30%			-	
Antihypertensive drugs	5143	7,604.33	17.99	0.24%	-		-	
Radiopharmaceuticals and contrast m	5144	222.95	-		-		-	
Anthelmintics	5145	99.66	-		-		-	
Antiseptics	5147	33.82	444.00	0.440/	27.40	0.000/	442.07	0.000/
Domestic appliances and electronics		130,116.42	144.08	0.11%	37.19	0.03%	113.27	0.09%
Unspecified at family level	F040	2,940.64	-		-		-	
Floor coverings	5210	2,031.24	-		-		-	
Bedclothes and table and kitchen li	5212	79,574.41	-		-		-	
Window treatments	5213	654.97	-	0.740/	-		-	
Domestic appliances	5214	2,785.40	20.66	0.74%	-		-	
Domestic kitchenware and kitchen su	5215	29,054.57	-	0.040/	07.40	0.000/	440.07	0.070/
Consumer electronics	5216	13,075.19	123.42	0.94%		0.28%		0.87%
Apparel, luggage and personal care		133,303.03	76.70	0.06%	9.34	0.01%	•	
Unspecified at family level	5040	51,445.52	-	0.000/	-	0.000/	-	
Clothing	5310	29,783.56	76.70	0.26%	9.34	0.03%	-	
Footwear	5311	2,443.26	-		-		-	
Luggage and handbags and packs and	5312	177.36	-		-		-	
Personal care products	5313	49,448.19	-		-		-	
Sewing supplies and accessories	5314	5.13	-		-		-	
Timepieces, jewelry and gemstones		76.27	-		-		•	
Unspecified at family level	F444	60.64	-		-		-	
Timepieces	5411	15.63	2.040.00	0.550	400.00	0.4004	- -	0.500
Published products		90,526.99	2,312.28	2.55%	120.23	0.13%		0.56%
Unspecified at family level	5F10	54,802.70	2 200 70	7.040/	-	0.000/	- 502.02	1 740/
Printed media	5510	28,968.94	2,299.76	7.94%		0.02%		1.74%
Electronic reference material	5511	1,033.91	10.96	1.06%		11.04%	-	
Signage and accessories	5512	5,721.44	1.56	0.03%		0.0404	0.40_40	4.000/
Furniture		92,147.19	216.97	0.24%	285.44	0.31%	942.43	1.02%
Unspecified at family level	EC40	361.55	400.40	0.0004	-		000.40	4 470/
Accommodation furniture	5610 5611	75,811.31	169.18	0.22%		0.040/	890.42	1.17%
Commercial and industrial furniture	5611	13,962.64	9.32	0.07%		2.04%	52.02	0.37%
Classroom and instructional and ins	5612	1,967.79	37.93	1.93%	-		-	
Merchandising furniture and accesso	5613	25.18	- 0.54	0.000/	-		-	
Decorative adornments	5614	18.73	0.54	2.89%			-	
Musical instruments and arts and crafts		96,291.68	1,466.20	1.52%			-	
Unspecified at family level	6040	83,224.02	1 400 00	15.000/	-		-	
Developmental and professional teac	6010	9,569.22	1,466.20	15.32%	-		-	
Arts and crafts equipment and acces	6012	162.64	-		-		-	
Musical Instruments and parts and a	6013	3,243.52	-		-		-	
Toys and games	6014	92.28	2.704.00	00.000	-			
Financial instruments products	6410	2,766.30	2,761.60	99.83%			-	
Danis offensal mandres to		0.58	0.58	100.00%	-		-	
Bank offered products				400 000				
Securities	6411	8.47	8.47	100.00%			-	
Securities Insurable interest contracts	6411 6412	8.47 104.85	8.47 100.15	95.51%	-		-	
Securities	6411	8.47	8.47		-		-	



Spend at family level (Thousand USD)	Family	Total	PAHO	%	UN-ICTY/MICT	%	UN WOMEN	%
Farming, fishing, forestry services	r airing	31,759.11	6.17	0.02%	4.12	0.01%	ON WOMEN	/0
Unspecified at family level		79.22	-	0.0270	4.12	5.20%	-	
Fisheries and aquaculture	7010	1,197.66	-		-	0.2011	-	
Horticulture	7011	5,472.71	6.17	0.11%	-		-	
Livestock services	7012	2,149.07	-		-		-	
Land and soil preparation and manag	7013	651.31	-		-		-	
Crop production and management and	7014	3,374.14	-		-		-	
Forestry	7015	1,409.60	-		-		-	
Wildlife and flora	7016	583.75	-		-		-	
Water resources development and ove	7017	16,841.64	-	44.000/	-		-	
Mining, oil and gas services	7440	2,392.55	277.56	11.60%	-		-	
Mining services	7110	206.14	-		-		-	
Oil and gas exploration services	7111 7112	79.38	- 077.50	40.070/	-		-	
Well drilling and construction serv Oil and gas data management and pro	7112	2,092.11	277.56	13.27%	-		-	
Oil and gas well project management	7116	13.40 1.53	-		-		-	
Building and maintenance services	7110	1,185,471.98	6,605.72	0.56%	904.26	0.08%	913.11	0.08%
Unspecified at family level		296,089.54	0,003.72	0.50 /6	425.36	0.14%	913.11	0.00/8
Building and facility maintenance a	7210	328,446.83	4,874.86	1.48%	288.49	0.09%	873.07	0.27%
Residential building construction s	7211	22,039.85	-		-	0.0070	-	0.2. 70
Nonresidential building constructio	7212	313,677.06	1,006.97	0.32%	13.77	0.00%	14.50	0.00%
Heavy construction services	7214	91,776.21	0.02	0.00%	-		-	
Specialized trade construction and	7215	133,442.50	723.87	0.54%	176.64	0.13%	25.55	0.02%
Industrial manufacturing services		53,123.60	16.05	0.03%	58.76	0.11%	219.07	0.41%
Unspecified at family level		65.42	-		-		65.42	100.00%
Plastic and chemical industries	7310	43.26	11.89	27.49%	-		-	
Wood and paper industries	7311	35.53	-		-		-	
Food and beverage industries	7313	859.50	0.15	0.02%	-		-	
Fibers and textiles and fabric indu	7314	133.88	4.01	3.00%	-		-	
Manufacturing support services	7315	27,308.35	-		58.76	0.22%	153.65	0.56%
Machinery and transport equipment m	7316	19.03	-		-		-	
Manufacture of electrical goods and	7317	4.39	-		-		-	
Machining and processing services	7318	24,654.23	400.00	0. = 40/	-	0. = 40/	-	
Industrial cleaning services		96,211.86	489.36	0.51%	707.89	0.74%	-	
Unspecified at family level	7610	10.21	2 20	0.240/	-		-	
Decontamination services	7610 7611	1,382.77	3.38 485.98	0.24% 0.60%	- 707.89	0.88%	-	
Cleaning and janitorial services Refuse disposal and treatment	7612	80,843.89 12,821.47	400.90	0.00%	707.09	0.00%	-	
Toxic and hazardous waste cleanup	7612	1,153.52	-		-		-	
Environmental services	7013	65,151.27	_					
Unspecified at family level		77.23						
Environmental management	7710	43,840.28	_		-		-	
Environmental protection	7711	19,273.27	-		-		-	
Pollution tracking and monitoring a	7712	1,804.28	-		-		-	
Pollutants tracking and monitoring	7713	146.72	-		_		-	
Environmental laboratory services	7714	9.48	-		-		-	
Transportation, storage, mail services		2,407,901.97	25,342.89	1.05%	300.34	0.01%	17,102.93	0.71%
Unspecified at family level		191,754.85	-		-		· -	
Mail and cargo transport	7810	1,009,705.06	233.92	0.02%	84.75	0.01%	711.04	0.07%
Passenger transport	7811	793,817.82	921.10	0.12%	18.43	0.00%	16,004.89	2.02%
Material packing and handling	7812	43,117.39	23,131.70	53.65%	-		-	
Storage	7813	77,174.62	483.03	0.63%	-		-	
Transport services	7814	257,489.12	349.65	0.14%	57.54	0.02%	149.10	0.06%
Transportation repair or maintenanc	7818	34,843.11	223.49	0.64%	139.62	0.40%	237.90	0.68%
Management and admin services		1,667,639.19	18,377.17	1.10%	4,064.36	0.24%	59,668.40	3.58%
Unspecified at family level	0040	283,397.63	-	4.000/	-	0.400/	-	F F00/
Management advisory services	8010	288,617.84	12,418.82	4.30%	283.52	0.10%	15,944.66	5.52%
Human resources services	8011	78,902.03	293.07	0.37%	19.17	0.02%	33,799.40	42.84%
Legal services Real estate services	8012 8013	4,756.29 342,778.23	123.92 4,077.03	2.61% 1.19%	3,532.78	1.03%	82.27 9,338.64	1.73% 2.72%
Marketing and distribution	8014	102,998.51	251.30	0.24%	3,332.76	1.03%	9,336.04	2.1270
Trade policy and services	8015	7,022.87	17.55	0.24%	-		-	
Business administration services	8016	551,348.80	666.92	0.23%	228.89	0.04%	503.43	0.09%
Public relations and professional c	8017	7,816.99	528.55	6.76%	-	0.0170	-	0.0070
Engineering and research services		998,102.93	11,953.99	1.20%	1,735.89	0.17%	3,697.91	0.37%
Unspecified at family level		111,735.76	-		-		-	
Professional engineering services	8110	345,892.45	33.51	0.01%	14.90	0.00%	-	
Computer services	8111	339,763.39	11,374.99	3.35%	1,570.39	0.46%	3,025.91	0.89%
Economics	8112	3,306.51	-		-		-	
Statistics	8113	14,000.08	-		-		-	
Manufacturing technologies	8114	31,705.06	202.83	0.64%	-		-	
Earth science services	8115	3,630.24	-		-		-	
Information Technology Service Deli	8116	145,143.14	342.66	0.24%	150.61	0.10%	671.99	0.46%
Biological science services	8117	2,926.31		10.050	-	0.440		0.100/-
Editorial, design, graphic services		232,418.49	24,762.35	10.65%	324.12	0.14%	7,384.97	3.18%
Unspecified at family level	0040	42,685.66	470.70	4.000/	-		-	0.000/
Advertising	8210	8,931.13	172.70	1.93%	220.02	0.220/	804.10	9.00%
Writing and translations Reproduction services	8211	98,833.24	22,195.99 2,110.41	22.46% 3.44%	320.83 3.28	0.32% 0.01%	1,110.77 4,085.94	1.12% 6.66%
Lebionnellou 261 AICE2	8212	61 217 45		0.4470	3.20	0.0170	4,000.94	0.0070
Photographic services	8212 8213	61,317.45 6.088.30			_		· -	
Photographic services Graphic design	8213	6,088.30	46.07	0.76%	-		-	0 88%
Graphic design	8213 8214	6,088.30 14,008.37			- - -		1,384.18	9.88%
Graphic design Professional artists and performers	8213	6,088.30 14,008.37 554.35	46.07 237.17 -	0.76% 1.69%	- - -	0.58%	- 1,384.18 -	
Graphic design Professional artists and performers Public sector related services	8213 8214	6,088.30 14,008.37	46.07	0.76%	1,033.13 -	0.58%	-	9.88%
Graphic design Professional artists and performers	8213 8214	6,088.30 14,008.37 554.35 177,630.70	46.07 237.17 -	0.76% 1.69%	- - -	0.58%	- 1,384.18 -	



Spend at family level (Thousand USD)	Family	Total	PAHO	%	UN-ICTY/MICT	%	UN WOMEN	%
Telecommunications media services	8311	73,284.41	423.62	0.58%	300.54	0.41%	1,383.08	1.89%
Information services	8312	16,207.33	153.44	0.95%	59.95	0.37%	-	110070
Financial and insurance services		202,415.66	2,330.30	1.15%	154.35	0.08%	1,969.89	0.97%
Unspecified at family level		23,909.39	-	11.1070	-	0.0070	-	0.0170
Development finance	8410	49,108.25	2.01	0.00%	_		-	
Accounting and bookkeeping services	8411	38,404.14	200.69	0.52%	-		854.28	2.22%
Banking and investment	8412	28,171.04	8.31	0.03%	-		822.67	2.92%
Insurance and retirement services	8413	62,498.52	1,828.73	2.93%	154.35	0.25%	292.94	0.47%
Credit agencies	8414	324.32	290.56	89.59%	-			
Healthcare services		478,362.89	5,963.18	1.25%	59.92	0.01%		
Unspecified at family level		1,409.84	-		-		-	
Comprehensive health services	8510	444,150.32	1,458.64	0.33%	-		-	
Disease prevention and control	8511	5,290.95	3,164.64	59.81%	_		-	
Medical practice	8512	23,467.81	546.39	2.33%	59.05	0.25%	-	
Medical science research and experi	8513	879.88	469.22	53.33%	-	0.2070	_	
Food and nutrition services	8515	2,766.24	319.97	11.57%	-		-	
Medical Surgical Equipment Maintena	8516	305.39	4.31	1.41%	0.86	0.28%	_	
Death and dying support services	8517	81.59	-		-	0.2070	-	
Diagnoses of infectious and parasit	8521	10.44	-		_		_	
Diagnoses of diseases of the muscul	8537	0.43	_		_		_	
Education and training services	0001	174,733.74	1,552.52	0.89%	100.62	0.06%	1,993.00	1.14%
Unspecified at family level		9,345.89	- 1,002.02	0.00 /0	- 100.02	0.0070	-	11.1-170
Vocational training	8610	104,235.73	_		55.09	0.05%	-	
Alternative educational systems	8611	3,275.93	205.44	6.27%	45.53	1.39%	_	
Educational institutions	8612	1,090.71	203.44	0.21 /0		1.0070	_	
Specialized educational services	8613	43,760.81	1,281.38	2.93%	_		1,993.00	4.55%
Educational facilities	8614	13,024.67	65.70	0.50%	-		1,333.00	4.0070
Travel, food and lodging	0014	265,967.52	11,612.45	4.37%	107.69	0.04%	10.791.59	4.06%
Unspecified at family level		39,073.70	11,012.40	T.31 /0	107.03	0.0-7/0	10,731.33	7.00/0
Restaurants and catering	9010	37,893.50	1,727.46	4.56%	27.48	0.07%	1,474.77	3.89%
Hotels and lodging and meeting faci	9011	132,490.21	9,275.64	7.00%	80.21	0.06%	9,089.49	6.86%
Travel facilitation	9012	55,095.82	549.31	1.00%	-	0.0070	227.33	0.41%
Performing arts	9013	5.25	-	1.0070	_		221.00	0.7170
Commercial sports	9014	55.43	_		_		-	
Entertainment services	9015	1,353.61	60.04	4.44%	-		-	
Personal and domestic services	9013	2,032.94	-	4.44 /0	28.51	1.40%	-	
Unspecified at family level		0.99	-		20.51	1.40 /		
Personal appearance	9110	31.71	-		-		-	
Domestic and personal assistance	9111	2,000.24			28.51	1.43%		
Public order and security services	9111	513,287.39	711.33	0.14%	1,807.28	0.35%	1,045.49	0.20%
Unspecified at family level		25,035.97	/11.33 -	0.14%	1,007.20	0.35%	1,045.49	0.20%
Public order and safety	9210	9,079.72	0.33	0.00%	1,726.12	19.01%	-	
Military services and national defe	9211	122,869.14	0.55	0.0070	1,720.12	19.0170	-	
Security and personal safety	9211	356,302.56	- 711.01	0.20%	- 81.16	0.02%	1,045.49	0.29%
	9212		771.04	0.20%				0.29%
Politics and civic affairs services Unspecified at family level		240,768.64 1,655.45	771.04	0.32%	69.92 69.92	0.03% 4.22%	676.45	0.20%
	9310		151.20	27.34%	09.92	4.2270	-	
Political systems and institutions		553.03		27.34%			-	
Socio political conditions	9311	1,119.00	- 27.04	0.070/	-		-	
International relations	9312	55,400.89	37.84	0.07%	-		-	
Humanitarian aid and relief	9313	89,365.08	246.46	0.28%	-		-	
Community and social services	9314	47,051.16	149.85	0.32%	-		-	0.0004
Public administration and finance s	9315	42,121.94	-	F 700/	-		36.55	0.09%
Taxation	9316	919.60	52.70	5.73%	-		626.57	68.13%
Trade policy and regulation	9317	2,582.49	132.99	5.15%	-		13.33	0.52%
Organizations and clubs		17,936.73	2.24	0.01%	-		-	
Unspecified at family level	0.446	78.50	-		-		-	
Work related organizations	9410	7,641.59	-	0.000	-		-	
Civic organizations and association	9413	10,216.64	2.24	0.02%	-		-	
Land, building and structures		179,993.16	54.09	0.03%	-		-	
Land parcels	9510	348.53	-	0.000:	-		-	
Permanent buildings and structures	9512	28,768.88	9.73	0.03%	-		-	
Portable buildings and structures	9513	19,516.05	44.36	0.23%	-		-	
Prefabricated buildings and structu	9514	131,359.69	-		-		-	



Spend at family level (Thousand USD)	Family	Total	UNAIDS	%	UNAKRT	%	UNDP	%
Live plant and animal material		98,196.63	-		-		4,094.13	4.17%
Unspecified at family level Live animals	1010	921.95 10,284.51	-		-		1,638.96	15.94%
Animal feed	1010	7,221.51	-		-		131.04	1.81%
Animal containment and habitats	1013	825.96	-		-		192.87	23.35%
Seeds and bulbs and seedlings and c	1015	43,867.21	-		-		816.28	1.86%
Floriculture and silviculture produ Fertilizers and plant nutrients and	1016 1017	1,690.95 9,598.25	-		-		340.16 396.75	20.12% 4.13%
Pest control products	1019	23,772.78	-		-		578.07	2.43%
Live plants of high species or vari	1021	6.80	-		-		-	
Fresh cut floral bouquets	1034	6.70	-		-		925.40	7.029/
Mineral and textile materials Unspecified at family level		11,753.55 118.66	-		- :		825.10	7.02%
Minerals and ores and metals	1110	135.91	-		-		124.90	91.90%
Earth and stone	1111	7,158.98	-		-		477.82	6.67%
Non edible plant and forestry produ	1112	3,813.19	-		-		17.14	0.45%
Non edible animal products Fibers and threads and yarns	1113 1115	42.63 216.13	-		-		- 205.24	94.96%
Fabrics and leather materials	1116	227.92	-		-		-	34.5070
Alloys	1117	40.12	-		-		-	
Chemicals		6,121.91	-		•		751.03	12.27%
Unspecified at family level Explosive materials	1213	1,224.27 410.88	-		-		-	
Elements and gases	1214	1,437.33	_		<u>-</u>		751.03	52.25%
Additives	1216	2,494.95	-		-		-	
Colorants	1217	15.81	-		-		-	
Waxes and oils Solvents	1218 1219	362.50 3.90	-		-		-	
Compounds and mixtures	1235	172.05	-		-		-	
Pharmaceutical drug precursors	1236	0.23	-		-		-	
Resin, rubber, elastomeric material		377.45	-		-		-	
Unspecified at family level Rubber and elastomers	1310	2.42 0.65	-		-		-	
Rubber and elastomers Resins and rosins and other resin d	1311	374.38	-		-		- -	
Paper materials and products		12,187.56	-		-		2,342.27	19.22%
Paper materials	1410	348.52	-		-		-	
Paper products	1411	10,950.17	-		-		2,342.27	21.39%
Industrial use papers Fuels and lubricants etc.	1412	888.87 589,861.70	<u> </u>		50.00	0.01%	8,018.97	1.36%
Unspecified at family level		9,551.15	-		-	0.0170	-	1.00/0
Fuels	1510	576,465.59	-		50.00	0.01%	8,018.97	1.39%
Gaseous fuels and additives	1511	573.90	-		-		-	
Lubricants and oils and greases and Mining and well drilling equipment	1512	3,271.06 4,659.57	<u>. </u>				1,233.26	26.47%
Mining and quarrying machinery and	2010	2,245.34	-		-		355.49	15.83%
Well drilling and operation equipme	2011	1,076.66	-		-		877.77	81.53%
Oil and gas drilling and exploratio	2012	1,284.00	-		-		-	
Oil and gas operating and productio Farming, fishing equipment	2014	53.57 39,964.17	-				20.420.99	51.10%
Agricultural and forestry and lands	2110	33,917.90	-		-		19,558.20	57.66%
Fishing and aquaculture equipment	2111	6,046.27	-		-		862.79	14.27%
Building and construction machinery		8,643.38	-		-		829.35	9.60%
Unspecified at family level Heavy construction machinery and eq	2210	2,895.63 5,747.75	-		-		- 829.35	14.43%
Industrial manufacturing machinery	2210	13,384.46	-		-		3,610.89	26.98%
Unspecified at family level		159.70	-		-		-	
Raw materials processing machinery	2310	2,339.02	-		-		1,658.07	70.89%
Textile and fabric machinery and ac Lapidary machinery and equipment	2312 2313	1,343.84 51.89	-		-		329.98 46.98	24.56% 90.53%
Leatherworking repairing machinery	2314	1,743.36	-		-		3.52	0.20%
Industrial process machinery and eq	2315	903.03	-		-		274.57	30.41%
Foundry machines and equipment and	2316	27.39	-		-		16.37	59.78%
Industrial food and beverage equipm Mixers and their parts and accessor	2318 2319	1,529.63 100.08	-		-		474.07 96.08	30.99% 96.00%
Mass transfer equipment	2320	418.07	-		<u>-</u>		115.83	27.71%
Electronic manufacturing machinery	2321	4.31	-		-		-	
Sawmilling and lumber processing ma	2323	56.40	-		-		44.29	78.52%
Metal cutting machinery and accesso	2324 2325	952.08	-		-		24.32	2.55% 2.75%
Metal forming machinery and accesso Welding and soldering and brazing m	2325	1,049.87 440.76	-		-		28.85 98.24	2.75%
Metal treatment machinery	2328	47.86	-		-		21.46	44.84%
Industrial machine tools	2329	2,111.36	-		-		273.64	12.96%
Wire machinery and equipment	2330	105.82	-				104.62	98.86%
Material handling machinery Unspecified at family level		73,549.32 9,779.97	-		-		3,906.98	5.31%
Material handling machinery and equ	2410	12,764.47	-		-		429.04	3.36%
Containers and storage	2411	33,147.96	-		-		2,851.21	8.60%
Packaging materials	2412	4,835.04	-		-		191.52	3.96%
Industrial refrigeration Packing supplies	2413 2414	6,823.96 6.197.92	-		-		413.79 21.42	6.06% 0.35%
Motor vehicles and parts	£ 1 1 7	373,728.80	107.01	0.03%	43.34	0.01%	54,030.03	14.46%
Unspecified at family level		44,507.11	-		-		-	
Motor vehicles	2510	283,816.91	107.01	0.04%	-		50,907.71	17.94%
Marine transport Railway and tramway machinery and e	2511 2512	4,873.18 339.40	-		-		598.01 281.93	12.27% 83.07%
Nanway and daniway machinery and e	2012	JJJ.40	-		-		201.30	00.07 /0



Spend at family level (Thousand USD)	Family	Total	UNAIDS	%	UNAKRT	%	UNDP	%
Aircraft	2513	250.72	UNAIDS	/0	UNANKI	/0	UNDP	/0
Spacecraft	2515	0.79	-		-		-	
Non motorized cycles	2516	946.23	-		-		210.44	22.24%
Transportation components and syste	2517	34,571.66	-		43.34	0.13%	1,265.41	3.66%
Vehicle bodies and trailers	2518	1,366.60	-		-		256.06	18.74%
Transportation services equipment	2519	3,046.73	-		-		510.47	16.75%
Aerospace systems and components an	2520	9.47	-		-		-	
Power generation machinery		121,006.93	-		17.38	0.01%	23,971.56	19.81%
Unspecified at family level		3.59	-		-		-	
Power sources	2610	24,359.32	-		-	0.000/	10,108.86	41.50%
Batteries and generators and kineti	2611	55,828.49	-		17.38	0.03%	13,705.10	24.55%
Electrical wire and cable and harne	2612	9,549.62	-		-		457.04	0.500/
Power generation Atomic and nuclear energy machinery	2613 2614	29,652.26	-		-		157.61	0.53%
Tools and general machinery	2014	1,613.66 113,917.45	<u>-</u>		-		3,420.72	3.00%
Unspecified at family level		91,029.25					3,420.72	3.00 /0
Hand tools	2711	21,568.71	_		-		2,415.80	11.20%
Hydraulic machinery and equipment	2712	733.79	_		_		523.66	71.36%
Pneumatic machinery and equipment	2713	99.29	-		-		75.31	75.84%
Automotive specialty tools	2714	486.40	-		-		405.96	83.46%
Structures, construction components		197,255.78	32.46	0.02%			5,006.54	2.54%
Unspecified at family level		86,660.48	32.46	0.04%	-		-	
Structural components and basic sha	3010	7,847.39	-		-		-	
Concrete and cement and plaster	3011	8,280.84	-		-		-	
Roads and landscape	3012	6,096.48	-		-		-	
Structural building products	3013	16,267.37	-		-		3,839.16	23.60%
Insulation	3014	434.72	-		-		-	0.440/
Exterior finishing materials	3015	7,808.69	-		-		476.96	6.11%
Interior finishing materials Doors and windows and glass	3016 3017	1,966.43	-		-		206.19 321.09	10.49% 29.08%
Plumbing fixtures	3017	1,104.29 832.45	-		-		163.15	19.60%
Construction and maintenance suppor	3019	2,027.18	-				103.13	19.00%
Portable Structure Building Compone	3024	4,274.46			<u>-</u>		_	
Structural materials	3026	53.654.99	-		_		_	
Manufacturing components	0020	15,437.19	-		-			
Unspecified at family level		0.22	-		-		-	
Forgings	3113	1.21	-		-		-	
Rope and chain and cable and wire a	3115	3,980.70	-		-		-	
Hardware	3116	8,295.96	-		-		-	
Bearings and bushings and wheels an	3117	40.54	-		-		-	
Packings glands boots and covers	3118	0.18	-		-		-	
Grinding and polishing and smoothin	3119	9.40	-		-		-	
Adhesives and sealants	3120	227.81	-		-		-	
Paints and primers and finishes	3121	859.19	-		-		-	
Industrial optics	3124	8.50	-		-		-	
Pneumatic and hydraulic and electri Housings and cabinets and casings	3125	1,910.80 41.07	-		-		-	
Stampings and sheet components	3126 3128	0.89	-		-		-	
Fabricated sheet assemblies	3134	7.53					_	
Magnets and magnetic materials	3138	2.47	-		_		_	
Machinings	3139	0.37	-		-		-	
Gaskets	3140	17.00	-		-		-	
Seals	3141	33.36	-		-		-	
Electronic components		3,513.61			4.00	0.11%	2,447.86	69.67%
Printed circuits and integrated cir	3210	535.03	-		-		-	
Discrete semiconductor devices	3211	1.33	-		-		-	
Passive discrete components	3212	272.25	-		-		-	
Electronic hardware and component p	3213	2,511.34	-		4.00	0.16%	2,447.86	97.47%
Automation control devices and comp	3215	193.66	- 44.40	0.000/	-	0.000/	-	4.5.500/
Electrical systems components Unspecified at family level		73,220.68	41.18	0.06%	20.19	0.03%	11,558.85	15.79%
Lamps and lightbulbs and lamp compo	3910	1.58 33,510.72	-		-		107.38	0.32%
Lighting Fixtures and Accessories	3911	7,173.61	-		13.39	0.19%	920.57	12.83%
Electrical equipment and components	3912	31,751.63	41.18	0.13%	6.79	0.19%	10.207.48	32.15%
Electrical wire management devices	3913	783.15	-	0.1070	-	0.0270	323.42	41.30%
Distribution equipment	00.0	35,297.91	-		_		6,835.75	19.37%
Unspecified at family level		0.31	-		-		-	
Heating and ventilation and air cir	4010	13,636.07	-		-		2,569.54	18.84%
Fluid and gas distribution	4014	691.87	-		-		-	
Industrial pumps and compressors	4015	12,788.47	-		-		2,112.62	16.52%
Industrial filtering and purificati	4016	3,607.07	-		-		2,153.59	59.70%
Pipe piping and pipe fittings	4017	4,517.07	-		-		-	
Tubes tubing and tube fittings	4018	57.05						
Laboratory and testing equipment		113,017.80	-		-		11,567.91	10.24%
Unspecified at family level	4110	20,107.68	-		-		- 11 556 70	27 240/
Laboratory and scientific equipment	4110	42,425.30	-		-		11,556.78	27.24%
Measuring and observing and testing Laboratory supplies and fixtures	4111 4112	36,091.52 14.393.29	-		-		11.13	0.03%
Medical equipment	7:14	615,732.11	28.13	0.00%	3.79	0.00%	60,794.58	9.87%
			20.13	0.00 /6		0.00 /6	· · · · · · · · · · · · · · · · · · ·	3.01 /6
Unspecified at family level	4 2e		_		_		-	
Unspecified at family level Veterinary equipment and supplies	4.2e 4212	271,504.75	-		-		-	
Unspecified at family level Veterinary equipment and supplies Medical apparel and textiles	4.2e 4212 4213				- - -			1.04%
Veterinary equipment and supplies	4212	271,504.75 3,752.45	- - - -		-		-	1.04% 56.04%
Veterinary equipment and supplies Medical apparel and textiles	4212 4213	271,504.75 3,752.45 1,115.55	- -		-		- 11.57	



Spend at family level (Thousand USD)	Family	Total	UNAIDS	%	UNAKRT	%	UNDP	%
Mobile medical services products	1 anniy	76.320.91	UNAIDS	/0	3.79	0.00%	27.113.30	35.53%
	4040	-,	-		3.19	0.00%	,	
Patient exam and monitoring product	4218	18,495.91	-		-		0.25	0.00%
Medical facility products	4219	18,566.44	-		-		5,822.09	31.36%
Medical diagnostic imaging and nucl	4220	3,439.35	28.13	0.82%	-		10.58	0.31%
Independent living aids for the phy	4221	13,529.71	-		-		-	
Intravenous and arterial administra	4222	189.31	-		-		-	
Clinical nutrition	4223	151,073.34	-		-		24.73	0.02%
Orthopedic and prosthetic and sport	4224	211.85	-		-		-	
Physical and occupational therapy a	4225	5.04	_		_		_	
Postmortem and mortuary equipment a	4226	38.21	_		_		_	
Respiratory and anesthesia and resu	4227		-		-		-	
		3,081.43	-		-		-	
Medical cleaning and sterilization	4228	1,474.50	-		-		-	
Surgical products	4229	1,086.03	-		-		-	
Medical training and education supp	4230	1,023.61	-		-		-	
Wound care products	4231	422.73	-		-		-	
IT and communications equipment		458,930.92	382.79	0.08%	201.47	0.04%	88,595.82	19.30%
Unspecified at family level		51,903.44	200.99	0.39%	-		-	
Communications Devices and Accessor	4319	21,128.09	19.86	0.09%	_		3,214.10	15.21%
Components for information technolo	4320	24,208.98	-	0.0070	26.63	0.11%	399.34	1.65%
	4321	•	-		71.08		70,089.94	35.74%
Computer Equipment and Accessories		196,122.15		0.000/		0.04%		
Data Voice or Multimedia Network Eq	4322	101,422.09	28.97	0.03%	57.58	0.06%	11,556.88	11.39%
Software	4323	64,146.16	132.98	0.21%	46.19	0.07%	3,335.56	5.20%
Office equipment		157,379.21	184.05	0.12%	69.28	0.04%	3,334.16	2.12%
Unspecified at family level		28,656.02	-		6.56	0.02%	-	
Office machines and their supplies	4410	84,148.09	-		32.99	0.04%	3,076.16	3.66%
Office and desk accessories	4411	10,702.82	-		-		55.26	0.52%
Office supplies	4412	33,872.28	184.05	0.54%	29.73	0.09%	202.74	0.60%
Printing, photo and AV equipment	11.12	16,408.01	15.29	0.09%	60.82	0.37%	6,316.08	38.49%
Unspecified at family level		24.27	15.29	63.00%	00.02	0.57 /6	0,310.00	30.49 /6
	4540		15.29	63.00%	-	0.040/	4.045.04	00.000/
Printing and publishing equipment	4510	2,613.63	-		24.60	0.94%	1,645.94	62.98%
Audio and visual presentation and c	4511	9,382.16	-		36.22	0.39%	2,814.07	29.99%
Photographic or filming or video eq	4512	4,024.22	-		-		1,618.96	40.23%
Photographic and recording media	4513	345.78	-		-		234.75	67.89%
Photographic filmmaking supplies	4514	17.95	-		-		2.36	13.16%
Security and safety equipment		71,568.55			27.96	0.04%	5,863.83	8.19%
Unspecified at family level		75.75	-		-		-	311373
Light weapons and ammunition	4610	8,744.01	_		7.30	0.08%	_	
Rockets and subsystems	4613	13.39	-		-	0.0070		
			-		-		0.404.54	40.070/
Law enforcement	4615	12,429.07	-		-		2,481.51	19.97%
Public safety and control	4616	452.17	-		-		19.90	4.40%
Security surveillance and detection	4617	17,552.48	-		17.54	0.10%	2,853.04	16.25%
Personal safety and protection	4618	8,350.64	-		0.99	0.01%	460.10	5.51%
Fire protection	4619	3,024.14	-		2.13	0.07%	49.28	1.63%
Defense and law enforcement and sec	4620	12,513.71	-		-		-	
Workplace safety equipment and supp	4621	1,290.22	_		_		_	
Military weapon and ammunition disa	4622	7,122.98	_		_		_	
	4022	28,313.84	_				737.29	2.60%
Cleaning equipment			•		•			2.60%
Unspecified at family level	.=	48.12	-		-		-	
Water and wastewater treatment supp	4710	22,569.12	-		-		554.13	2.46%
Industrial laundry and dry cleaning	4711	388.45	-		-		11.45	2.95%
Janitorial equipment	4712	1,748.88	-		-		62.47	3.57%
Cleaning and janitorial supplies	4713	3,559.26	_		_		109.24	3.07%
Services industry equipment		13,840.49					691.48	5.00%
Institutional food services equipme	4810	13,562.49	_		-		691.48	5.10%
Vending machines	4811	39.96	_		_		-	0.1070
Funeral equipment and materials	4813	238.04	_		_		_	
	4013						33,534,65	40.070/
Sports and recreational equipment		170,462.56	-		-		33,534.65	19.67%
Unspecified at family level		3.94	-		-		-	=
Collectibles and awards	4910	2,029.89	-		-		868.69	42.79%
Camping and outdoor equipment and a	4912	164,067.13	-		-		31,979.02	19.49%
Fishing and hunting equipment	4913	17.06	-		-		17.06	100.00%
Winter sports equipment	4915	36.13	-		-		36.13	100.00%
Field and court sports equipment	4916	488.29	-		-		198.69	40.69%
Gymnastics and boxing equipment	4917	107.18	-		-		87.62	81.75%
Target and table games and equipmen	4918	97.95	_		-		5.90	6.03%
Fitness equipment	4920	998.67	-		-			2.0070
	4920	77.95	-		-		74.52	95.61%
Other sports								
Sports equipment and accessories	4922	2,528.10	-		-		261.94	10.36%
Recreation and playground and swimm	4924	10.28	-		-		5.08	49.40%
Food and beverage products		1,891,217.08	-		-		17,699.04	0.94%
Unspecified at family level		1,361,183.19	-		-		-	
Nuts and seeds	5010	1,268.24	-		-		209.39	16.51%
Meat and poultry products	5011	974.84	-		-		55.19	5.66%
Seafood	5012	8,543.14	-		-		1.86	0.02%
Dairy products and eggs	5013	13,197.83	-		_		210.93	1.60%
Edible oils and fats	5015	8,598.83	_		-		4.94	0.06%
Chocolate and sugars and sweeteners	5016	3,663.88	<u> </u>		<u>-</u>		48.83	1.33%
Seasonings and preservatives	5016		-		-		1.60	4.47%
		35.79	-		-			
Bread and bakery products	5018	4,099.17	-		-		101.82	2.48%
Prepared and preserved foods	5019	443,400.63	-		-		16,994.32	3.83%
Beverages	5020	3,050.57	-		-		12.21	0.40%
Tobacco and smoking products and su	5021	12.23	-		-		-	
Cereal and pulse products	5022	32,506.24	-		-		13.22	0.04%
Fresh fruits	5030	163.88	-		-		34.26	20.90%
Dried fruit	5032	16.46	_		-		9.00	54.66%

Dried organic fluid	Spend at family level (Thousand USD)	Family	Total	UNAIDS	%	UNAKRT	%	UNDP	%
Camend of jarned fruit				-	/0	Ora a a c c			100.00%
Fresh full junees		5036	19.45	-		-		-	
Fresh vegelables				-		-		-	
Organic fresh vegetables				-		-		1.30	100.00%
Dinder vogetables				-		-		-	
Cammod or jarned vegelables 5049 391.90				-		-		-	
Camnot of jarrot organic vegetables 5050 709.64				-		-		-	
Numbrood supplements 5550 799 64				-		<u>-</u>		-	
Pharmaceuticelle, contraceptives, valcelines				_		_		_	
Unspecified at family level				_		_		156.067.77	5.51%
Antarythmics and antianginals and Hematolic drugs 5113 3,415.26		_		-		-		-	0.0.70
Hematicic drugs		5110		-		-		115,025.75	82.04%
Central nervous system drugs 5114 1,749.82	Antiarrythmics and antianginals and	5112	1,039.55	-		-		-	
Autonomic nervous system drugs 5116 53.78				-		-		-	
Drugs affecting the respiratory tra 5116			1,749.82	-		-		-	
Drugs affecting the gastrointestina 5117 39.25.13 - 30.241.16 79.74	, ,			-		-		-	
Hormones and hormone antaponists 5118 3,79,25,13 30,241,16 79,74				-		-		-	
Agents affecting water and electrol 5119 62,999.54 -				-		-		20 244 46	70 740/
Immunomodulating drugs				-		-		30,241.10	19.14%
Drugs affecting the ears, eye, nose				<u>-</u>		_		10 800 86	1.76%
Adriency is blocking agents of 126 Anaesthetic drugs and related adjun 5127 Anaesthetic drugs and related adjun 5127 Antibacterials 5128 Antitiorges and selected adjun 5129 Antitiorges and selected 5139 Antitiorged drugs Antitiorges and selected 5139 Antitiorged drugs Antitiorged drugs Antitiorged or 1319 Antitiorged or 1319 Antitiorged drugs Antitiorged drugs 5130 Alek4.45 Antitiorged drugs 5131 Alek4.45 Antitiorged drugs 5132 Antitiorges and antitior 5132 Antitiorges first 40,084.26 Estrogens and propestins and intern 5135 Telephone 5137 Antitiorges first 40,084.26 Estrogens and propestins and intern 5135 Telephone 5137 Antitiorges first 40,084.26 Estrogens and propestins and intern 5135 Telephone 5137 Telephone 5137 Telephone 5138 Transpillaters and antitior 5139 Sympathonium et or archeropt drugs 5143 Transpillaters and antitionate and antition 5144 Transpillaters and antitionate and antition 5144 Transpillaters and antitionate and antition 5144 Transpillaters and antitionate 5144 Transpillaters				-		_		-	1.7070
Anaesthetic drugs and related adjun				-		_		_	
Antidepressants 5129 4.31				-		-		-	
Antihispandings OHT blockers 5131 543-96 Antihispandings OHT blockers 5132 490.69 Antihyporlipidemic and hypocholeste 5132 490.69 Antihyporlipidemic and hypocholeste 5133 0.02 Antihyral drugs 5134 40,084.26	Antibacterials	5128	5,557.04	-		-		-	
Anthisfamines or H1 blockers 5132 490,69			4.31	-		-		-	
Anthyperlipidemic and hypocholeste 5132 490,69				-		-		-	
Antivaria drugs Estorgens and progestins and interest 5134 40,084.26				-		-		-	
Antiviral drugs	7			-		-		-	
Estrogens and progestins and interm 5135 76,090.36 - - - - -				-		-		-	
Controlled substance analgesics 5137 12,41				-		-		-	
Nonsteroidal anti inflammatory drug 5138 663.65			•	-		-		-	
Sympathonimistic or adrenergic drugs 5139 337.58 - - - - - - - - -						<u> </u>		-	
Tranquilizers and antimanic antimani				_		-		-	
Corticosteroids				-		_		-	
Radiopharmaceuticals and contrast m				-		-		-	
Antisellois 5145 99.66	Antihypertensive drugs	5143	7,604.33	-		-		-	
Antispelics 130,116,42 - - - - - - - - -	Radiopharmaceuticals and contrast m	5144	222.95	-		-		-	
Domestic appliances and electronics			99.66	-		-		-	
Unspecified at family level 2,940.64 -		5147		-		-		-	
Floor coverings						-		2,565.71	1.97%
Bedclothes and table and kitchen		5040		-		-		-	0.500/
Window treatments				-		-			
Domestic appliances				-		-			
Domestic kitchenware and kitchen su 5215 29,054.57 -				_		-			1.83%
Apparel Lingage and personal care 133,033.03 1.56 0.00% 14.06 0.01% 2.313.01 1.74				_		_			0.02%
Apparel, lugage and personal care				-		-			17.26%
Clothing				1.56	0.00%	14.06	0.01%		1.74%
Footwear			51,445.52	-		-		-	
Luggage and handbags and packs and 5312 177.36 - 24.63 13.85				-		14.06	0.05%		6.95%
Personal care products 5313 49,448.19 1.56 0.00% - 36.82 0.07 Sewing supplies and accessories 5314 5.13						-			7.38%
Sewing supplies and accessories 5314 5,13						-			13.89%
Timepieces jewelry and gemstones 76.27 - - 0.13 0.17	•				0.00%	-		36.82	0.07%
Unspecified at family level Timepieces 5411 15.63 - - -		5314				-		0.42	0.470/
Timepieces									U.17%
Published products		5411							0.82%
Unspecified at family level		0411			0.45%	_			4.19%
Printed media 5510 28,968.94 406.66 1.40% - 3,591.89 12.40 Electronic reference material 5511 1,033.91 - - 0.30 0.03 Signage and accessories 5512 5,721.44 - - 202.51 3.55 Furniture 92,147.19 12.72 0.01% 11.09 0.01% 25,917.53 28.13 Unspecified at family level 361.55 - <					0070	-			
Signage and accessories 5512 5,721.44 -		5510	28,968.94	406.66	1.40%	-		3,591.89	12.40%
Securities	Electronic reference material	5511	1,033.91	-		-		0.30	0.03%
Unspecified at family level		5512	5,721.44	-					3.54%
Accommodation furniture 5610 75,811.31 12.72 0.02% - 25,263.75 33.32 Commercial and industrial furniture 5611 13,962.64 - 11.09 0.08% 653.78 4.68 Classroom and instructional and ins 5612 1,967.79				12.72	0.01%		0.01%	25,917.53	28.13%
Commercial and industrial furniture 5611 13,962.64 - 11.09 0.08% 653.78 4.68 Classroom and instructional and ins 5612 1,967.79 - <td< td=""><td></td><td></td><td></td><td>- -</td><td></td><td></td><td></td><td></td><td></td></td<>				- -					
Classroom and instructional and ins					0.02%		0.000/		33.32%
Merchandising furniture and accesso 5613 25.18 -			•			11.09	0.08%	053.78	4.08%
Decorative adomments 5614 18.73 -						<u>-</u>		-	
Musical instruments and arts and crafts 96,291.68 - - 3,179.81 3.30 Unspecified at family level 83,224.02 - - - - Developmental and professional teac 6010 9,569.22 - - - Arts and crafts equipment and acces 6012 162.64 - - - - Musical Instruments and parts and a 6013 3,243.52 - - 3,179.81 98.04 Toys and games 6014 92.28 - - - - Financial instruments products 2,766.30 - - - - Bank offered products 6410 0.58 - - - - Securities 6411 8.47 - - - - Insurable interest contracts 6412 104.85 - - - -						-		-	
Unspecified at family level 83,224.02		3317							3.30%
Developmental and professional teac									0.0070
Arts and crafts equipment and acces		6010						-	
Toys and games 6014 92,28 - - - Financial instruments products 2,766.30 - - - Bank offered products 6410 0.58 - - - Securities 6411 8.47 - - - Insurable interest contracts 6412 104.85 - - -				-		-		-	
Financial instruments products 2,766.30 - - - Bank offered products 6410 0.58 - - - Securities 6411 8.47 - - - Insurable interest contracts 6412 104.85 - - -	Musical Instruments and parts and a	6013		-		-		3,179.81	98.04%
Bank offered products 6410 0.58 - - - Securities 6411 8.47 - - - Insurable interest contracts 6412 104.85 - - -		6014		_					
Securities 6411 8.47 - - - Insurable interest contracts 6412 104.85 - - - -								-	
Insurable interest contracts 6412 104.85				-		-		-	
				-		-		-	
General agreements and contracts 0413 2,002.40						-		-	
	General agreements and contracts	0413	∠,03∠.40						



0	Familia	Total	LINIAIDO	0/	LINAKOT	0/	LINDD	0/
Spend at family level (Thousand USD)	Family	Total	UNAIDS	%	UNAKRT	%	UNDP	%
Farming, fishing, forestry services		31,759.11	-		-		8,357.79	26.32%
Unspecified at family level		79.22	-		-		-	10 1001
Fisheries and aquaculture	7010	1,197.66	-		-		217.55	18.16%
Horticulture	7011	5,472.71	-		-		1,159.34	21.18%
Livestock services	7012	2,149.07	-		-		768.70	35.77%
Land and soil preparation and manag	7013	651.31	-		-		471.18	72.34%
Crop production and management and	7014	3,374.14	-		-		713.74	21.15%
Forestry	7015	1,409.60	-		-		444.60	31.54%
Wildlife and flora	7016	583.75	-		-		86.44	14.81%
Water resources development and ove	7017	16,841.64	-		-		4,496.24	26.70%
Mining, oil and gas services		2,392.55						ľ
Mining services	7110	206.14	-		-		-	
Oil and gas exploration services	7111	79.38	-		-		-	
Well drilling and construction serv	7112	2,092.11	_		-		-	
Oil and gas data management and pro	7115	13.40	_		_		_	
Oil and gas well project management	7116	1.53	_		_		_	
Building and maintenance services	7110	1,185,471.98	4,041.22	0.34%	20.07	0.00%	65,122.04	5.49%
		296,089.54	4,041.22	0.34 /0	20.07	0.00 /	05,122.04	5.49 /0
Unspecified at family level	7040		4.044.00	4.000/	- 1.70	0.000/	44 470 40	40 540/
Building and facility maintenance a	7210	328,446.83	4,041.22	1.23%	1.70	0.00%	44,473.46	13.54%
Residential building construction s	7211	22,039.85	-		-		1,933.73	8.77%
Nonresidential building constructio	7212	313,677.06	-		-		15,327.06	4.89%
Heavy construction services	7214	91,776.21	-		-		1,812.70	1.98%
Specialized trade construction and	7215	133,442.50	-		18.37	0.01%	1,575.10	1.18%
Industrial manufacturing services		53,123.60	-		6.42	0.01%	10,412.90	19.60%
Unspecified at family level		65.42	-		-		-	
Plastic and chemical industries	7310	43.26	-		-		-	
Wood and paper industries	7311	35.53	-		-		-	
Food and beverage industries	7313	859.50	-		-		-	
Fibers and textiles and fabric indu	7314	133.88	_		_		_	
Manufacturing support services	7315	27,308.35	-		6.42	0.02%	10,412.90	38.13%
Machinery and transport equipment m	7316	19.03	_		-	0.0270	-	00.1070
Manufacture of electrical goods and	7317	4.39	-		-		_	
Machining and processing services	7318	24,654.23	<u> </u>				-	
	7310						420.94	0.439/
Industrial cleaning services		96,211.86	•		•		129.84	0.13%
Unspecified at family level	7040	10.21	-		-		400.04	0.000/
Decontamination services	7610	1,382.77	-		-		129.84	9.39%
Cleaning and janitorial services	7611	80,843.89	-		-		-	
Refuse disposal and treatment	7612	12,821.47	-		-		-	
Toxic and hazardous waste cleanup	7613	1,153.52	-		-		-	
Environmental services		65,151.27	-		-		18,000.21	27.63%
Unspecified at family level		77.23	-		-		-	
Environmental management	7710	43,840.28	-		-		15,335.07	34.98%
Environmental protection	7711	19,273.27	_		-		1,125.70	5.84%
Pollution tracking and monitoring a	7712	1,804.28	-		-		1,445.91	80.14%
Pollutants tracking and monitoring	7713	146.72	_		_		93.52	63.74%
Environmental laboratory services	7714	9.48	_		-		-	00.7 170
Transportation, storage, mail services	7717	2,407,901.97	217.34	0.01%	44.42	0.00%	93,226.24	3.87%
Unspecified at family level		191,754.85	105.53	0.06%	77.72	0.00 /0	33,220.24	3.07 /0
Mail and cargo transport	7810	1,009,705.06	100.00	0.0070	5.87	0.00%	23,352.61	2.31%
			-		5.67	0.00%		
Passenger transport	7811	793,817.82	-		-		42,248.34	5.32%
Material packing and handling	7812	43,117.39	-		-		306.21	0.71%
Storage	7813	77,174.62	-	2 2 4 2 4	-	2 2221	76.80	0.10%
Transport services	7814	257,489.12	22.31	0.01%	2.55	0.00%	24,090.09	9.36%
Transportation repair or maintenanc	7818	34,843.11	89.50	0.26%	36.00	0.10%	3,152.18	9.05%
Management and admin services		1,667,639.19	4,187.03	0.25%	25.53	0.00%	415,580.51	24.92%
Unspecified at family level		283,397.63	-		-		-	
Management advisory services	8010	288,617.84	4,017.92	1.39%	-		5,462.62	1.89%
Human resources services	8011	78,902.03	169.11	0.21%	-		11,470.34	14.54%
Legal services	8012	4,756.29	_		-		218.12	4.59%
Real estate services	8013	342,778.23	-		22.37	0.01%	72,179.64	21.06%
Marketing and distribution	8014	102,998.51	-		_		9,773.13	9.49%
Trade policy and services	8015	7,022.87	-		-		-	
Business administration services	8016	551,348.80	-		3.16	0.00%	316,476.67	57.40%
Public relations and professional c	8017	7,816.99	-		-	2.0070	-	2370
Engineering and research services	0017	998,102.93	1,124.02	0.11%	268.35	0.03%	247,788.24	24.83%
Unspecified at family level		111,735.76	1,124.02	0.11/0	200.55	0.05 /0	2-17,700.24	£4.00 /0
	8110		-		- 5.79	0.00%	102 410 70	55 620/
Professional engineering services		345,892.45	1 101 00	0.000/			192,419.79	55.63%
Computer services	8111	339,763.39	1,124.02	0.33%	259.57	0.08%	33,236.06	9.78%
Economics	8112	3,306.51	-		-		2,932.59	88.69%
Statistics	8113	14,000.08	-		-		8,691.75	62.08%
Manufacturing technologies	8114	31,705.06	-		-		6,335.79	19.98%
Earth science services	8115	3,630.24	-		-		1,256.78	34.62%
Information Technology Service Deli	8116	145,143.14	-		3.00	0.00%	2,915.48	2.01%
Biological science services	8117	2,926.31	-		-		-	
Editorial, design, graphic services		232,418.49	963.23	0.41%	775.17	0.33%	26,414.63	11.37%
Unspecified at family level		42,685.66	-		-		-	
Advertising	8210	8,931.13	-		-		3,583.00	40.12%
Writing and translations	8211	98,833.24	690.12	0.70%	775.17	0.78%	2,924.12	2.96%
Reproduction services	8212	61,317.45	62.17	0.10%	-	5.0	14,418.76	23.51%
Photographic services	8213	6,088.30	-	3.1370	-		194.35	3.19%
Graphic design	8214	14,008.37	210.95	1.51%	-		4,970.90	35.49%
Professional artists and performers	821 4 8215	•	210.90	1.0170	-		323.50	58.36%
	UZ 1J	554.35 177 630 70	226.20	0.439/	69.33	0.04%		
Public sector related services		177,630.70	236.30	0.13%		0.04%	33,202.57	18.69%
Unspecified at family level	0040	90.06	-		-	0.000/	-	10.0007
Utilities	8310	88,048.90	-		3.75	0.00%	17,594.77	19.98%



Spend at family level (Thousand USD)	Family	Total	UNAIDS	%	UNAKRT	%	UNDP	%
Telecommunications media services	8311	73,284,41	233.62	0.32%	65.58	0.09%	5,301.96	7.23%
Information services	8312	16,207.33	2.68	0.02%	-	0.0970	10,305.84	63.59%
Financial and insurance services	0312				2.08	0.000/		
		202,415.66	376.93	0.19%	2.08	0.00%	16,915.20	8.36%
Unspecified at family level	0440	23,909.39	-		-		4 044 00	0.000/
Development finance	8410	49,108.25	-	0.000/	-		1,611.82	3.28%
Accounting and bookkeeping services	8411	38,404.14	338.87	0.88%	-		6,056.24	15.77%
Banking and investment	8412	28,171.04			-		2,630.58	9.34%
Insurance and retirement services	8413	62,498.52	38.05	0.06%	2.08	0.00%	6,616.57	10.59%
Credit agencies	8414	324.32	-		-		-	
Healthcare services		478,362.89	200.28	0.04%	-		7,396.58	1.55%
Unspecified at family level		1,409.84	-		-		-	
Comprehensive health services	8510	444,150.32	169.19	0.04%	-		4,019.23	0.90%
Disease prevention and control	8511	5,290.95	-		-		885.87	16.74%
Medical practice	8512	23,467.81	-		-		2.409.89	10.27%
Medical science research and experi	8513	879.88	31.09	3.53%	-		-	
Food and nutrition services	8515	2,766.24	-		-		-	
Medical Surgical Equipment Maintena	8516	305.39	_		_		_	
Death and dying support services	8517	81.59	_		-		81.59	100.00%
Diagnoses of infectious and parasit	8521	10.44	-		_		-	100.0070
Diagnoses of diseases of the muscul	8537	0.43	-		-		-	
	0337	174,733.74	-		3.75	0.00%	52,750.49	30.19%
Education and training services						0.00%		30.19%
Unspecified at family level	0010	9,345.89	-		-	0.000/	-	40.000/
Vocational training	8610	104,235.73	-		3.75	0.00%	51,793.83	49.69%
Alternative educational systems	8611	3,275.93	-		-		186.40	5.69%
Educational institutions	8612	1,090.71	-		-		624.25	57.23%
Specialized educational services	8613	43,760.81	-		-		-	
Educational facilities	8614	13,024.67	-		-		146.01	1.12%
Travel, food and lodging		265,967.52	1,390.91	0.52%	15.89	0.01%	66,350.06	24.95%
Unspecified at family level		39,073.70	-		-		-	
Restaurants and catering	9010	37,893.50	-		-		3,894.16	10.28%
Hotels and lodging and meeting faci	9011	132,490.21	1,375.75	1.04%	15.89	0.01%	35,446.42	26.75%
Travel facilitation	9012	55,095.82	15.16	0.03%	-	0.0170	27,009.48	49.02%
Performing arts	9013	5.25	-	0.0070	_		27,000.10	10.0270
Commercial sports	9014	55.43	-		-		_	
			<u>-</u>		-		-	
Entertainment services	9015	1,353.61			-			
Personal and domestic services		2,032.94	-		-		-	
Unspecified at family level		0.99	-		-		-	
Personal appearance	9110	31.71	-		-		-	
Domestic and personal assistance	9111	2,000.24	-		-		-	
Public order and security services		513,287.39	-		98.00	0.02%	13,230.36	2.58%
Unspecified at family level		25,035.97	-		-		-	
Public order and safety	9210	9,079.72	-		98.00	1.08%	310.79	3.42%
Military services and national defe	9211	122,869.14	-		-		-	
Security and personal safety	9212	356,302.56	-		-		12,919.58	3.63%
Politics and civic affairs services		240,768.64	20,073.31	8.34%			43,814.81	18.20%
Unspecified at family level		1,655.45	-		_		_	
Political systems and institutions	9310	553.03	_		_		250.98	45.38%
Socio political conditions	9311	1,119.00	_		-		1,119.00	100.00%
International relations	9312	55,400.89					34.64	0.06%
Humanitarian aid and relief	9313	89,365.08	20,069.39	22.46%	-		13,039.88	14.59%
	9314		20,009.59	22.4070	-			44.07%
Community and social services Public administration and finance s		47,051.16	-	0.040/	-		20,736.96	
	9315	42,121.94	3.92	0.01%	-		6,409.27	15.22%
Taxation	9316	919.60	-		-		14.03	1.53%
Trade policy and regulation	9317	2,582.49	-		-		2,210.05	85.58%
Organizations and clubs		17,936.73	-		-		2,495.78	13.91%
Unspecified at family level		78.50	-		-		-	
Work related organizations	9410	7,641.59	-		-		-	
Civic organizations and association	9413	10,216.64	-		-		2,495.78	24.43%
Land, building and structures		179,993.16						
Land parcels	9510	348.53	-		-		-	
Permanent buildings and structures	9512	28,768.88	-		-		-	
Portable buildings and structures	9513	19,516.05	_		_		-	
Prefabricated buildings and structu	9514	131,359.69	_		-		-	



Spend at family level (Thousand USD)	Family	Total	UNECA	%	UNESCO	%	UNFCCC	%
Live plant and animal material	I allilly	98,196.63	41.02	0.04%	12.43	0.01%		/0
Unspecified at family level		921.95	41.02	4.45%	-	0.0170	-	
Live animals	1010	10,284.51	-		-		-	
Animal feed	1012	7,221.51	-		4.17	0.06%	-	
Animal containment and habitats	1013	825.96	-		-		-	
Seeds and bulbs and seedlings and c	1015	43,867.21	-		0.36	0.00%	-	
Floriculture and silviculture produ	1016	1,690.95	-		-		-	
Fertilizers and plant nutrients and	1017	9,598.25	-		0.04	0.00%	-	
Pest control products	1019	23,772.78	-		1.16	0.00%	-	
Live plants of high species or vari Fresh cut floral bouquets	1021 1034	6.80 6.70	-		6.70	100.00%	-	
Mineral and textile materials	1034	11.753.55	10.71	0.09%	49.89	0.42%		
Unspecified at family level		118.66	10.71	0.0370	-13.03	0.42 /0		
Minerals and ores and metals	1110	135.91	_		1.20	0.88%	-	
Earth and stone	1111	7.158.98	-		22.34	0.31%	-	
Non edible plant and forestry produ	1112	3,813.19	10.71	0.28%	23.38	0.61%	-	
Non edible animal products	1113	42.63	-		-		-	
Fibers and threads and yarns	1115	216.13	-		-		-	
Fabrics and leather materials	1116	227.92	-		2.97	1.30%	-	
Alloys	1117	40.12	-		-		-	
Chemicals		6,121.91	-		5.88	0.10%	-	
Unspecified at family level	4040	1,224.27	-		-		-	
Explosive materials	1213	410.88	-		-		-	
Elements and gases	1214	1,437.33	-		- 0.03	0.00%	-	
Additives Colorants	1216 1217	2,494.95 15.81	-		0.03	0.00%	-	
Waxes and oils	1217	362.50	-		-		-	
Solvents	1219	3.90	-		-		-	
Compounds and mixtures	1235	172.05			5.67	3.30%	_	
Pharmaceutical drug precursors	1236	0.23	-		0.18	75.70%	-	
Resin, rubber, elastomeric material		377.45	-		4.35	1.15%	-	
Unspecified at family level		2.42	-		-		-	
Rubber and elastomers	1310	0.65	-		-		-	
Resins and rosins and other resin d	1311	374.38	-		4.35	1.16%	-	
Paper materials and products		12,187.56	169.31	1.39%	395.54	3.25%	34.49	0.28%
Paper materials	1410	348.52	-	0.000/	-		-	0.0404
Paper products	1411	10,950.17	9.32	0.09%	391.78	3.58%	33.50	0.31%
Industrial use papers	1412	888.87	159.99	18.00%	3.75	0.42%	0.99	0.11%
Fuels and lubricants etc. Unspecified at family level		589,861.70 9,551.15	23.61	0.00%	355.04	0.06%	0.57	0.00%
Fuels	1510	576,465.59	23.61	0.00%	352.70	0.06%	-	
Gaseous fuels and additives	1511	573.90	25.01	0.0070	-	0.0070	0.57	0.10%
Lubricants and oils and greases and	1512	3,271.06	-		2.34	0.07%	-	0.1070
Mining and well drilling equipment	.0.2	4,659.57	-		3.04	0.07%	-	
Mining and quarrying machinery and	2010	2,245.34	-		0.96	0.04%	-	
Well drilling and operation equipme	2011	1,076.66	-		-		-	
Oil and gas drilling and exploratio	2012	1,284.00	-		2.08	0.16%	-	
Oil and gas operating and productio	2014	53.57	-		-		-	
Farming, fishing equipment		39,964.17	-		24.67	0.06%	•	
Agricultural and forestry and lands	2110	33,917.90	-		24.67	0.07%	-	
Fishing and aquaculture equipment	2111	6,046.27	-		- 0.04	0.01%	-	
Building and construction machinery		8,643.38	-		0.91	0.01%		
Unspecified at family level Heavy construction machinery and eq	2210	2,895.63 5,747.75	-		0.91	0.02%	-	
Industrial manufacturing machinery	2210	13,384.46	-		182.62	1.36%		
Unspecified at family level		159.70			102.02	1.30 /0		
Raw materials processing machinery	2310	2,339.02	-		36.05	1.54%	-	
Textile and fabric machinery and ac	2312	1,343.84	-		51.65	3.84%	-	
Lapidary machinery and equipment	2313	51.89	-		-		-	
Leatherworking repairing machinery	2314	1,743.36	-		-		-	
Industrial process machinery and eq	2315	903.03	-		50.38	5.58%	-	
Foundry machines and equipment and	2316	27.39	-		-		-	
Industrial food and beverage equipm	2318	1,529.63	-		6.39	0.42%	-	
Mixers and their parts and accessor	2319	100.08	-		-		-	
Mass transfer equipment	2320	418.07	-		-		-	
Electronic manufacturing machinery	2321	4.31	-		-	0.000/	-	
Sawmilling and lumber processing ma	2323	56.40	-		1.17	2.08%	-	
Metal cutting machinery and accesso Metal forming machinery and accesso	2324 2325	952.08 1,049.87	-		30.94	3.25%	-	
Welding and soldering and brazing m	2325	440.76	-		6.04	1.37%	-	
Metal treatment machinery	2328	47.86	-		-	1.07 /0		
Industrial machine tools	2329	2,111.36	-		-		-	
Wire machinery and equipment	2330	105.82			_			
Material handling machinery		73,549.32	14.65	0.02%	117.15	0.16%		
Unspecified at family level		9,779.97	-		-		-	
Material handling machinery and equ	2410	12,764.47	-		23.19	0.18%	-	
Containers and storage	2411	33,147.96	-		65.49	0.20%	-	
Packaging materials	2412	4,835.04	-		1.23	0.03%	-	
Industrial refrigeration	2413	6,823.96	14.65	0.21%	27.24	0.40%	-	
Packing supplies	2414	6.197.92	424 FF	0.049/	207.02	0.400/	-	
Motor vehicles and parts		373,728.80	131.55	0.04%	387.82	0.10%	-	
Unspecified at family level Motor vehicles	2510	44,507.11 283,816.91	- 53.57	0.02%	- 337.71	0.12%	-	
Marine transport	2510	4,873.18	-	U.UZ /0	-	J. 12 /0	-	
Railway and tramway machinery and e	2512	339.40					_	
		220170						



Spend at family level (Thousand USD)	Family	Total	UNECA	%	UNESCO	%	UNFCCC	%
Aircraft	2513	250.72	-		-		-	
Spacecraft	2515	0.79	-		-		-	
Non motorized cycles	2516	946.23	- 77.00	0.000/	-	0.440/	-	
Transportation components and syste Vehicle bodies and trailers	2517 2518	34,571.66 1,366.60	77.99	0.23%	50.11	0.14%	-	
Transportation services equipment	2519	3,046.73	-		-		-	
Aerospace systems and components an	2520	9.47	-		-		-	
Power generation machinery		121,006.93	23.66	0.02%	286.68	0.24%	0.05	0.00%
Unspecified at family level	0040	3.59	-		-	0.050/	-	
Power sources Batteries and generators and kineti	2610 2611	24,359.32 55,828.49	23.66	0.04%	12.50 209.90	0.05% 0.38%	0.05	0.00%
Electrical wire and cable and harne	2612	9,549.62	23.00	0.0470	7.02	0.36%	0.05	0.00%
Power generation	2613	29,652.26	-		57.25	0.19%	-	
Atomic and nuclear energy machinery	2614	1,613.66	-		-		-	
Tools and general machinery		113,917.45	-		133.23	0.12%	-	
Unspecified at family level		91,029.25	-		-		-	
Hand tools	2711	21,568.71	-		133.05	0.62%	-	
Hydraulic machinery and equipment Pneumatic machinery and equipment	2712 2713	733.79 99.29	-		-		-	
Automotive specialty tools	2714	486.40	-		0.18	0.04%	-	
Structures, construction components	2711	197,255.78	7.40	0.00%	192.51	0.10%	0.48	0.00%
Unspecified at family level		86,660.48	-		-		-	
Structural components and basic sha	3010	7,847.39	-		2.75	0.04%	-	
Concrete and cement and plaster	3011	8,280.84	-		0.88	0.01%	-	
Roads and landscape	3012	6,096.48	-		4.53	0.07%	-	0.000/
Structural building products Insulation	3013 3014	16,267.37 434.72	-		68.76	0.42%	0.48	0.00%
Exterior finishing materials	3014	7,808.69	-		-		-	
Interior finishing materials	3016	1,966.43	7.40	0.38%	90.38	4.60%	-	
Doors and windows and glass	3017	1,104.29	-		16.83	1.52%	-	
Plumbing fixtures	3018	832.45	-		1.41	0.17%	-	
Construction and maintenance suppor	3019	2,027.18	-		0.82	0.04%	-	
Portable Structure Building Compone Structural materials	3024 3026	4,274.46	-		0.26 5.90	0.01% 0.01%	-	
Manufacturing components	3026	53.654.99 15,437.19	0.37	0.00%	23.10	0.01%	-	
Unspecified at family level		0.22	-	0.0070	-	0.1070	_	
Forgings	3113	1.21	-		-		-	
Rope and chain and cable and wire a	3115	3,980.70	-		4.08	0.10%	-	
Hardware	3116	8,295.96	0.37	0.00%	0.07	0.00%	-	
Bearings and bushings and wheels an	3117	40.54	-		-		-	
Packings glands boots and covers Grinding and polishing and smoothin	3118 3119	0.18 9.40	-		0.68	7.26%	-	
Adhesives and sealants	3120	227.81	-		4.18	1.83%	-	
Paints and primers and finishes	3121	859.19	-		2.52	0.29%	-	
Industrial optics	3124	8.50	-		2.67	31.37%	-	
Pneumatic and hydraulic and electri	3125	1,910.80	-		-		-	
Housings and cabinets and casings	3126	41.07	-		0.39	0.96%	-	
Stampings and sheet components	3128	0.89	-		- 7.50	100.000/	-	
Fabricated sheet assemblies Magnets and magnetic materials	3134 3138	7.53 2.47	-		7.53 0.98	100.00% 39.64%	<u>-</u>	
Machinings	3139	0.37	-		-	JJ.U+70	-	
Gaskets	3140	17.00	-		-		-	
Seals	3141	33.36	-		-		-	
Electronic components		3,513.61	6.18	0.18%	134.67	3.83%		
Printed circuits and integrated cir	3210	535.03	6.18	1.16%	14.75	2.76%	-	
Discrete semiconductor devices Passive discrete components	3211 3212	1.33 272.25	-		- 119.92	44.05%	-	
Electronic hardware and component p	3213	2,511.34	-		119.92	44.05%	-	
Automation control devices and comp	3215	193.66	-		_		-	
Electrical systems components		73,220.68	177.88	0.24%	490.80	0.67%	-	
Unspecified at family level		1.58	-		-		-	
Lamps and lightbulbs and lamp compo	3910	33,510.72	-		29.74	0.09%	-	
Lighting Fixtures and Accessories	3911	7,173.61	-	0.500/	3.19	0.04%	-	
Electrical equipment and components Electrical wire management devices	3912 3913	31,751.63 783.15	177.88	0.56%	457.86	1.44%	-	
Distribution equipment	3913	35,297.91	11.66	0.03%	968.07	2.74%		
Unspecified at family level		0.31	-	0.0070	-		-	
Heating and ventilation and air cir	4010	13,636.07	-		918.43	6.74%	-	
Fluid and gas distribution	4014	691.87	11.66	1.68%	0.01	0.00%	-	
Industrial pumps and compressors	4015	12,788.47	-		43.09	0.34%	-	
Industrial filtering and purificati	4016	3,607.07	-		5.67	0.16%	-	
Pipe piping and pipe fittings Tubes tubing and tube fittings	4017 4018	4,517.07 57.05	-		0.87	0.02%	-	
Laboratory and testing equipment	7010	113,017.80	53.19	0.05%	266.68	0.24%		
Unspecified at family level		20,107.68		0.0070	-	J.E 1/0	-	
Laboratory and scientific equipment	4110	42,425.30	-		131.49	0.31%	-	
Measuring and observing and testing	4111	36,091.52	53.19	0.15%	126.95	0.35%	-	
Laboratory supplies and fixtures	4112	14.393.29	-	0.0404	8.25	0.06%		
Medical equipment Unspecified at family level	4.2e	615,732.11	65.94	0.01%	44.68	0.01%	-	
Veterinary equipment and supplies	4.2e 4212	271,504.75 3,752.45	-		0.39	0.01%	-	
Medical apparel and textiles	4212	1,115.55	-		-	0.0170	-	
Patient care and treatment products	4214	49,625.49	1.85	0.00%	21.26	0.04%	-	
Dental equipment and supplies	4215	774.57	5.21	0.67%	-		-	
Dialysis equipment and supplies	4216	0.94	-		-		-	



Consend at family level (They and HCD)	Family	Total	LINECA	0/	UNECCO	0/	LINECCC	0/
Spend at family level (Thousand USD)	Family	Total	UNECA	%	UNESCO	%	UNFCCC	%
Mobile medical services products		76,320.91	50.38	0.07%	9.46	0.01%	-	
Patient exam and monitoring product	4218	18,495.91	3.20	0.02%	-		-	
Medical facility products	4219	18,566.44	-		10.47	0.06%	-	
Medical diagnostic imaging and nucl	4220	3,439.35	5.29	0.15%	-		-	
Independent living aids for the phy	4221	13,529.71			_		_	
Intravenous and arterial administra	4222	189.31	_					
					-		-	
Clinical nutrition	4223	151,073.34			-		-	
Orthopedic and prosthetic and sport	4224	211.85	-		-		-	
Physical and occupational therapy a	4225	5.04	-		-		-	
Postmortem and mortuary equipment a	4226	38.21	-		-		-	
Respiratory and anesthesia and resu	4227	3,081.43	_		-		_	
Medical cleaning and sterilization	4228	1,474.50			0.50	0.03%	_	
			-				-	
Surgical products	4229	1,086.03	-		2.60	0.24%	-	
Medical training and education supp	4230	1,023.61	-		-		-	
Wound care products	4231	422.73	-		-		-	
IT and communications equipment		458,930.92	1,280.41	0.28%	4,939.01	1.08%	444.28	0.10%
Unspecified at family level		51,903.44	100.00	0.19%	-			
Communications Devices and Accessor	4319	21,128.09	55.99	0.27%	153.81	0.73%	0.55	0.00%
			55.55	0.27 /0				
Components for information technolo	4320	24,208.98			165.34	0.68%	9.03	0.04%
Computer Equipment and Accessories	4321	196,122.15	681.29	0.35%	2,729.51	1.39%	42.58	0.02%
Data Voice or Multimedia Network Eq	4322	101,422.09	181.37	0.18%	780.57	0.77%	40.19	0.04%
Software	4323	64,146.16	261.76	0.41%	1,109.79	1.73%	351.94	0.55%
Office equipment		157,379.21	317.87	0.20%	996.14	0.63%	8.15	0.01%
Unspecified at family level		28,656.02	-	0.2070	000.14	0.0070	-	0.0170
	1110			0.040/	400.40	0.500/		0.040/
Office machines and their supplies	4410	84,148.09	286.61	0.34%	423.42	0.50%	5.18	0.01%
Office and desk accessories	4411	10,702.82	16.59	0.15%	10.84	0.10%	1.41	0.01%
Office supplies	4412	33,872.28	14.67	0.04%	561.88	1.66%	1.56	0.00%
Printing, photo and AV equipment		16,408.01	43.95	0.27%	282.06	1.72%	0.03	0.00%
Unspecified at family level		24.27		J 70		/0	- 0.00	
Printing and publishing equipment	4510	2,613.63	43.95	1.68%	- 55.87	2.14%	-	
			43.93	1.00%				
Audio and visual presentation and c	4511	9,382.16	-		169.14	1.80%	-	
Photographic or filming or video eq	4512	4,024.22	-		57.05	1.42%	0.03	0.00%
Photographic and recording media	4513	345.78	-		-		-	
Photographic filmmaking supplies	4514	17.95	-		_		_	
Security and safety equipment		71,568.55	23.60	0.03%	474.79	0.66%	0.12	0.00%
Unspecified at family level			25.00	0.05/6		0.0070	- 0.12	0.0070
	1010	75.75	-		-		-	
Light weapons and ammunition	4610	8,744.01	-				-	
Rockets and subsystems	4613	13.39	-		13.39	100.00%	-	
Law enforcement	4615	12,429.07	-		190.20	1.53%	-	
Public safety and control	4616	452.17	_		-		_	
Security surveillance and detection	4617	17,552.48	23.60	0.13%	198.06	1.13%	0.12	0.00%
	4618		25.00	0.1570	41.23	0.49%		0.0070
Personal safety and protection		8,350.64	-				-	
Fire protection	4619	3,024.14	-		16.12	0.53%	-	
Defense and law enforcement and sec	4620	12,513.71	-		15.78	0.13%	-	
Workplace safety equipment and supp	4621	1,290.22	_		_		_	
Military weapon and ammunition disa	4622	7,122.98	-		-		-	
Cleaning equipment	IOLL	28,313.84	20.49	0.07%	53.18	0.19%		
			20.49	0.07 /6	55.10	0.19/0		
Unspecified at family level		48.12			-		-	
Water and wastewater treatment supp	4710	22,569.12	20.49	0.09%	0.29	0.00%	-	
Industrial laundry and dry cleaning	4711	388.45	-		-		-	
Janitorial equipment	4712	1,748.88	_		5.79	0.33%	-	
Cleaning and janitorial supplies	4713	3,559.26	_		47.10	1.32%	_	
Services industry equipment		13,840.49	66.44	0.48%	50.59	0.37%		
	4040						•	
Institutional food services equipme	4810	13,562.49	66.44	0.49%	50.59	0.37%	-	
Vending machines	4811	39.96	-		-		-	
Funeral equipment and materials	4813	238.04	-		-			
Sports and recreational equipment		170,462.56			57.38	0.03%		
Unspecified at family level		3.94	_		-		-	
Collectibles and awards	4910	2,029.89	-		15.84	0.78%		
Camping and outdoor equipment and a	4912	164,067.13	-		36.82	0.02%	-	
Fishing and hunting equipment	4913	17.06	-		-		-	
Winter sports equipment	4915	36.13	-		-		-	
Field and court sports equipment	4916	488.29	-		0.90	0.18%	-	
Gymnastics and boxing equipment	4917	107.18	_		3.83	3.57%	-	
Target and table games and equipmen	4918	97.95	<u>-</u>		-	5.51 70		
			-				-	
Fitness equipment	4920	998.67	-		-		-	
Other sports	4921	77.95	-		-		-	
Sports equipment and accessories	4922	2,528.10	-		-		-	
Recreation and playground and swimm	4924	10.28						
Food and beverage products		1,891,217.08	16.62	0.00%	18.61	0.00%	0.16	0.00%
Unspecified at family level		1,361,183.19	10.02	0.00 /0	10.01	0.00 /0	U. 10	J.00 /0
	5040				-			
Nuts and seeds	5010	1,268.24	-		-		-	
Meat and poultry products	5011	974.84	-		-		-	
Seafood	5012	8,543.14	-		-		-	
Dairy products and eggs	5013	13,197.83	-		-		-	
Edible oils and fats	5015	8,598.83	-		-		-	
	5016		<u>-</u>		<u>-</u>		-	
Chocolate and sugars and sweeteners		3,663.88	-		-		-	
Seasonings and preservatives	5017	35.79	-		-		-	
Bread and bakery products	5018	4,099.17	-		-		-	
Prepared and preserved foods	5019	443,400.63	16.62	0.00%	1.42	0.00%	-	
Beverages	5020	3,050.57	-		17.18	0.56%	0.16	0.01%
Tobacco and smoking products and su	5021	12.23	-			5.5570	-	2.0170
			<u>-</u>		<u>-</u>		-	
Cereal and pulse products	5022	32,506.24	-		-		-	
Fresh fruits	5030	163.88	-		-		-	
Dried fruit	5032	16.46	-		-		-	

			LINEOA	0/	LINEGGO	0/	LINEOGO	0/
Spend at family level (Thousand USD)	Family	Total	UNECA	%	UNESCO	%	UNFCCC	%
Dried organic fruit	5033	0.18	-		-		-	
Canned or jarred fruit	5036	19.45	-		-		-	
Canned or jarred organic fruit	5037	39.56	-		-		-	
Fresh fruit purees	5038	1.30	-		-		-	
Fresh vegetables	5040	2,953.94	-		-		-	
Organic fresh vegetables	5041	11.37	-		-		-	
Dried vegetables	5042	6,372.55	-		-		-	
Canned or jarred vegetables	5046	361.90	-		-		-	
Canned or jarred organic vegetables	5047	32.26	-		-		-	
Nutritional supplements	5050	709.64	-		-		-	
Pharmaceuticals, contraceptives, vaccines	s	2,832,451.84	276.57	0.01%	19.79	0.00%		ĺ
Unspecified at family level	-	1,897,084.90	-		-		_	
Amebicides and trichomonacides and	5110	140,208.70	75.06	0.05%	_		_	
Antiarrythmics and antianginals and	5112	1,039.55	31.77	3.06%	_		_	
Hematolic drugs	5113	3,415.26	82.05	2.40%	_		_	
Central nervous system drugs	5114	1,749.82	2.78	0.16%				
Autonomic nervous system drugs	5114		2.70	0.1076	-		-	
		53.78	-		-		-	
Drugs affecting the respiratory tra	5116	567.83	- 7.57	0.040/	-		-	
Drugs affecting the gastrointestina	5117	834.77	7.57	0.91%	-		-	
Hormones and hormone antagonists	5118	37,925.13	50.07	0.13%	-		-	
Agents affecting water and electrol	5119	2,999.54	-		-		-	
Immunomodulating drugs	5120	612,146.00	27.27	0.00%	19.79	0.00%	-	
Drugs affecting the ears, eye, nose	5124	865.68	-		-		-	
Adrenergic blocking agents	5126	184.24	-		-		-	
Anaesthetic drugs and related adjun	5127	174.47	-		-		-	
Antibacterials	5128	5,557.04	-		-		-	
Antidepressants	5129	4.31	-		-		-	
Antifungal drugs	5130	464.47	-		-		-	
Antihistamines or H1 blockers	5131	541.96	_		_		_	
Antihyperlipidemic and hypocholeste	5132	490.69	-		-		-	
Antipsychotics	5133	0.02	-		<u> </u>		_	
Antiviral drugs	5134		-		-		-	
		40,084.26	-		-		-	
Estrogens and progestins and intern	5135	76,909.36	-		-		-	
Controlled substance analgesics	5137	12.41	-		-		-	
Nonsteroidal anti inflammatory drug	5138	663.65	-		-		-	
Sympathomimetic or adrenergic drugs	5139	337.58	-		-		-	
Tranquilizers and antimanic and ant	5140	1.68	-		-		-	
Corticosteroids	5142	173.99	-		-		-	
Antihypertensive drugs	5143	7,604.33	-		-		-	
Radiopharmaceuticals and contrast m	5144	222.95	-		-		-	
Anthelmintics	5145	99.66	-		-		-	
Antiseptics	5147	33.82	-		-		-	
Domestic appliances and electronics		130,116.42	25.05	0.02%	1,908.00	1.47%	0.58	0.00%
Unspecified at family level		2,940.64	_		_		-	
Floor coverings	5210	2,031.24	_		0.66	0.03%	_	
Bedclothes and table and kitchen li	5212	79,574.41	_		0.04	0.00%	_	
Window treatments	5213	654.97			10.46	1.60%		
	5214	2,785.40	-		20.96	0.75%	-	
Domestic appliances		· · · · · · · · · · · · · · · · · · ·	-				-	
Domestic kitchenware and kitchen su	5215	29,054.57	-	0.400/	24.92	0.09%	-	0.000/
Consumer electronics	5216	13,075.19	25.05	0.19%	1,850.95	14.16%	0.58	0.00%
Apparel, luggage and personal care		133,303.03	2.44	0.00%	187.64	0.14%	2.59	0.00%
Unspecified at family level		51,445.52	-		-		-	
Clothing	5310	29,783.56	-		127.38	0.43%	-	
Clothing Footwear	5310 5311	29,783.56 2,443.26	-		127.38 1.35	0.43% 0.06%		
			- - -				-	1.31%
Footwear	5311	2,443.26 177.36		0.00%	1.35	0.06%	-	1.31% 0.00%
Footwear Luggage and handbags and packs and Personal care products	5311 5312 5313	2,443.26 177.36 49,448.19	-	0.00%	1.35 55.43	0.06% 31.25%	- - 2.32	
Footwear Luggage and handbags and packs and Personal care products Sewing supplies and accessories	5311 5312	2,443.26 177.36 49,448.19 5.13	- 2.44 -	0.00%	1.35 55.43 3.48 -	0.06% 31.25% 0.01%	- 2.32 0.28 -	
Footwear Luggage and handbags and packs and Personal care products Sewing supplies and accessories Timepieces, jewelry and gemstones	5311 5312 5313	2,443.26 177.36 49,448.19 5.13 76.27	- 2.44 - -	0.00%	1.35 55.43 3.48 - 2.36	0.06% 31.25%	- 2.32 0.28 - -	
Footwear Luggage and handbags and packs and Personal care products Sewing supplies and accessories Timepieces, jewelry and gemstones Unspecified at family level	5311 5312 5313 5314	2,443.26 177.36 49,448.19 5.13 76.27 60.64	- 2.44 -	0.00%	1.35 55.43 3.48 - 2.36	0.06% 31.25% 0.01% 3.09%	- 2.32 0.28 - -	
Footwear Luggage and handbags and packs and Personal care products Sewing supplies and accessories Timepieces, jewelry and gemstones Unspecified at family level Timepieces	5311 5312 5313	2,443.26 177.36 49,448.19 5.13 76.27 60.64 15.63	- 2.44 - - - -		1.35 55.43 3.48 - 2.36 - 2.36	0.06% 31.25% 0.01% 3.09%	2.32 0.28 - - -	0.00%
Footwear Luggage and handbags and packs and Personal care products Sewing supplies and accessories Timepieces, jewelry and gemstones Unspecified at family level Timepieces Published products	5311 5312 5313 5314	2,443.26 177.36 49,448.19 5.13 76.27 60.64 15.63 90,526.99	- 2.44 - - - - - 75.74	0.08%	1.35 55.43 3.48 - 2.36 - 2.36 1,211.25	0.06% 31.25% 0.01% 3.09%	2.32 0.28 - - - - 10.82	
Footwear Luggage and handbags and packs and Personal care products Sewing supplies and accessories Timepieces, jewelry and gemstones Unspecified at family level Timepieces Published products Unspecified at family level	5311 5312 5313 5314 5411	2,443.26 177.36 49,448.19 5.13 76.27 60.64 15.63 90,526.99 54,802.70	- 2.44 - - - - - 75.74 12.00	0.08% 0.02%	1.35 55.43 3.48 - 2.36 - 2.36 1,211.25	0.06% 31.25% 0.01% 3.09% 15.09% 1.34%	2.32 0.28 - - - 10.82	0.00%
Footwear Luggage and handbags and packs and Personal care products Sewing supplies and accessories Timepieces, jewelry and gemstones Unspecified at family level Timepieces Published products Unspecified at family level Printed media	5311 5312 5313 5314 5411	2,443.26 177.36 49,448.19 5.13 76.27 60.64 15.63 90,526.99 54,802.70 28,968.94	2.44 	0.08% 0.02% 0.21%	1.35 55.43 3.48 - 2.36 - 2.36 1,211.25 - 1,120.22	0.06% 31.25% 0.01% 3.09% 15.09% 1.34%	2.32 0.28 - - - 10.82 - 5.14	0.00% 0.01% 0.02%
Footwear Luggage and handbags and packs and Personal care products Sewing supplies and accessories Timepieces, jewelry and gemstones Unspecified at family level Timepieces Published products Unspecified at family level Printed media Electronic reference material	5311 5312 5313 5314 5411 5510 5511	2,443.26 177.36 49,448.19 5.13 76.27 60.64 15.63 90,526.99 54,802.70 28,968.94 1,033.91	2.44 - - - - 75.74 12.00 60.14 0.32	0.08% 0.02% 0.21% 0.03%	1.35 55.43 3.48 - 2.36 - 2.36 1,211.25 - 1,120.22 7.77	0.06% 31.25% 0.01% 3.09% 15.09% 1.34% 3.87% 0.75%	2.32 0.28 - - - 10.82 - 5.14 1.54	0.00% 0.01% 0.02% 0.15%
Footwear Luggage and handbags and packs and Personal care products Sewing supplies and accessories Timepieces, jewelry and gemstones Unspecified at family level Timepieces Published products Unspecified at family level Printed media Electronic reference material Signage and accessories	5311 5312 5313 5314 5411	2,443.26 177.36 49,448.19 5.13 76.27 60.64 15.63 90,526.99 54,802.70 28,968.94 1,033.91 5,721.44	2.44 	0.08% 0.02% 0.21% 0.03% 0.06%	1.35 55.43 3.48 - 2.36 - 2.36 1,211.25 - 1,120.22 7.77 83.26	0.06% 31.25% 0.01% 3.09% 15.09% 1.34% 3.87% 0.75% 1.46%	2.32 0.28 - - - - 10.82 - 5.14 1.54 4.15	0.00% 0.01% 0.02% 0.15% 0.07%
Footwear Luggage and handbags and packs and Personal care products Sewing supplies and accessories Timepieces, jewelry and gemstones Unspecified at family level Timepieces Published products Unspecified at family level Printed media Electronic reference material Signage and accessories Furniture	5311 5312 5313 5314 5411 5510 5511	2,443.26 177.36 49,448.19 5.13 76.27 60.64 15.63 90,526.99 54,802.70 28,968.94 1,033.91 5,721.44 92,147.19	2.44 	0.08% 0.02% 0.21% 0.03%	1.35 55.43 3.48 - 2.36 - 2.36 1,211.25 - 1,120.22 7.77	0.06% 31.25% 0.01% 3.09% 15.09% 1.34% 3.87% 0.75%	2.32 0.28 - - - - 10.82 - 5.14 1.54 4.15 7.08	0.00% 0.01% 0.02% 0.15% 0.07% 0.01%
Footwear Luggage and handbags and packs and Personal care products Sewing supplies and accessories Timepieces, jewelry and gemstones Unspecified at family level Timepieces Published products Unspecified at family level Printed media Electronic reference material Signage and accessories Funiture Unspecified at family level	5311 5312 5313 5314 5411 5510 5511 5512	2,443.26 177.36 49,448.19 5.13 76.27 60.64 15.63 90,526.99 54,802.70 28,968.94 1,033.91 5.721.44 92,147.19 361.55	75.74 12.00 60.14 0.32 3.28 136.43	0.08% 0.02% 0.21% 0.03% 0.06%	1.35 55.43 3.48 - 2.36 - 2.36 1,211.25 - 1,120.22 7.77 83.26 2,106.56	0.06% 31.25% 0.01% 3.09% 15.09% 1.34% 0.75% 1.46% 2.29%	2.32 0.28 - - - 10.82 - 5.14 1.54 4.15 7.08 5.07	0.00% 0.01% 0.02% 0.15% 0.07% 0.01% 1.40%
Footwear Luggage and handbags and packs and Personal care products Sewing supplies and accessories Timepieces, jewelry and gemstones Unspecified at family level Timepieces Published products Unspecified at family level Printed media Electronic reference material Signage and accessories Furniture Unspecified at family level Accommodation furniture	5311 5312 5313 5314 5411 5510 5511 5512	2,443.26 177.36 49,448.19 5.13 76.27 60.64 15.63 90,526.99 54,802.70 28,968.94 1,033.91 5,721.44 92,147.19 361.55 75,811.31	75.74 12.00 60.14 0.32 3.28 136.43	0.08% 0.02% 0.21% 0.03% 0.06% 0.15%	1.35 55.43 3.48 - 2.36 1,211.25 - 1,120.22 7.77 83.26 2,106.56 - 537.44	0.06% 31.25% 0.01% 3.09% 15.09% 1.34% 3.87% 0.75% 1.46% 2.29% 0.71%	2.32 0.28 - - - - 10.82 - 5.14 1.54 4.15 7.08	0.00% 0.01% 0.02% 0.15% 0.07% 0.01%
Footwear Luggage and handbags and packs and Personal care products Sewing supplies and accessories Timepieces, jewelry and gemstones Unspecified at family level Timepieces Published products Unspecified at family level Printed media Electronic reference material Signage and accessories Funiture Unspecified at family level	5311 5312 5313 5314 5411 5510 5511 5512	2,443.26 177.36 49,448.19 5.13 76.27 60.64 15.63 90,526.99 54,802.70 28,968.94 1,033.91 5.721.44 92,147.19 361.55	75.74 12.00 60.14 0.32 3.28 136.43	0.08% 0.02% 0.21% 0.03% 0.06%	1.35 55.43 3.48 - 2.36 - 2.36 1,211.25 - 1,120.22 7.77 83.26 2,106.56	0.06% 31.25% 0.01% 3.09% 15.09% 1.34% 0.75% 1.46% 2.29%	2.32 0.28 - - - 10.82 - 5.14 1.54 4.15 7.08 5.07	0.00% 0.01% 0.02% 0.15% 0.07% 0.01% 1.40%
Footwear Luggage and handbags and packs and Personal care products Sewing supplies and accessories Timepieces, jewelry and gemstones Unspecified at family level Timepieces Published products Unspecified at family level Printed media Electronic reference material Signage and accessories Furniture Unspecified at family level Accommodation furniture	5311 5312 5313 5314 5411 5510 5511 5512	2,443.26 177.36 49,448.19 5.13 76.27 60.64 15.63 90,526.99 54,802.70 28,968.94 1,033.91 5,721.44 92,147.19 361.55 75,811.31	75.74 12.00 60.14 0.32 3.28 136.43	0.08% 0.02% 0.21% 0.03% 0.06% 0.15%	1.35 55.43 3.48 - 2.36 1,211.25 - 1,120.22 7.77 83.26 2,106.56 - 537.44	0.06% 31.25% 0.01% 3.09% 15.09% 1.34% 3.87% 0.75% 1.46% 2.29% 0.71%	2.32 0.28 - - - 10.82 - 5.14 1.54 4.15 7.08 5.07 2.01	0.00% 0.01% 0.02% 0.15% 0.07% 0.01% 1.40%
Footwear Luggage and handbags and packs and Personal care products Sewing supplies and accessories Timepieces, jewelry and gemstones Unspecified at family level Timepieces Published products Unspecified at family level Printed media Electronic reference material Signage and accessories Furniture Unspecified at family level Accommodation furniture Commercial and industrial furniture	5311 5312 5313 5314 5411 5510 5511 5512 5610 5611	2,443.26 177.36 49,448.19 5.13 76.27 60.64 15.63 90,526.99 54,802.70 28,968.94 1,033.91 5,721.44 92,147.19 361.55 75,811.31	2.44 	0.08% 0.02% 0.21% 0.03% 0.06% 0.15%	1.35 55.43 3.48 - 2.36 1,211.25 - 1,120.22 7.77 83.26 2,106.56 - 537.44 1,215.40	0.06% 31.25% 0.01% 3.09% 15.09% 1.34% 0.75% 1.46% 2.29% 0.71% 8.70%	2.32 0.28 - - - - 10.82 - 5.14 1.54 4.15 7.08 5.07 2.01	0.00% 0.01% 0.02% 0.15% 0.07% 0.01% 1.40%
Footwear Luggage and handbags and packs and Personal care products Sewing supplies and accessories Timepieces, jewelry and gemstones Unspecified at family level Timepieces Published products Unspecified at family level Printed media Electronic reference material Signage and accessories Furniture Unspecified at family level Accommodation furniture Commercial and industrial furniture Classroom and instructional and ins	5311 5312 5313 5314 5411 5510 5511 5512 5610 5611 5612	2,443.26 177.36 49,448.19 5.13 76.27 60.64 15.63 90,526.99 54,802.70 28,968.94 1,033.91 5,721.44 92,147.19 361.55 75,811.31 13,962.64 1,967.79	75.74 12.00 60.14 0.32 3.28 136.43	0.08% 0.02% 0.21% 0.03% 0.06% 0.15%	1.35 55.43 3.48 2.36 2.36 1,211.25 1,120.22 7.77 83.26 2,106.56 537.44 1,215.40 341.45	0.06% 31.25% 0.01% 3.09% 15.09% 1.34% 0.75% 1.46% 2.29% 0.71% 8.70%	2.32 0.28 - - - - 10.82 - 5.14 1.54 4.15 7.08 5.07 2.01	0.00% 0.01% 0.02% 0.15% 0.07% 0.01% 1.40%
Footwear Luggage and handbags and packs and Personal care products Sewing supplies and accessories Timepieces, jewelry and gemstones Unspecified at family level Timepieces Published products Unspecified at family level Printed media Electronic reference material Signage and accessories Furniture Unspecified at family level Accommodation furniture Commercial and industrial furniture Classroom and instructional and ins Merchandising furniture and accesso Decorative adornments	5311 5312 5313 5314 5411 5510 5511 5512 5610 5611 5612 5613	2,443.26 177.36 49,448.19 5.13 76.27 60.64 15.63 90,526.99 54,802.70 28,968.94 1,033.91 5,721.44 92,147.19 361.55 75,811.31 13,962.64 1,967.79 25.18 18.73	2.44 	0.08% 0.02% 0.21% 0.03% 0.06% 0.15%	1.35 55.43 3.48 - 2.36 - 2.36 1,211.25 - 1,120.22 7.77 83.26 2,106.56 - 537.44 1,215.40 341.45 - 12.27	0.06% 31.25% 0.01% 3.09% 15.09% 1.34% 0.75% 1.46% 2.29% 0.71% 8.70% 17.35% 65.52%	2.32 0.28 - - - - 10.82 - 5.14 1.54 4.15 7.08 5.07 2.01	0.00% 0.01% 0.02% 0.15% 0.07% 0.01% 1.40% 0.00%
Footwear Luggage and handbags and packs and Personal care products Sewing supplies and accessories Timepieces, jewelry and gemstones Unspecified at family level Timepieces Published products Unspecified at family level Printed media Electronic reference material Signage and accessories Furniture Unspecified at family level Accommodation furniture Commercial and industrial furniture Classroom and instructional and ins Merchandising furniture and accesso Decorative adornments Musical instruments and arts and crafts	5311 5312 5313 5314 5411 5510 5511 5512 5610 5611 5612 5613	2,443.26 177.36 49,448.19 5.13 76.27 60.64 15.63 90,526.99 54,802.70 28,968.94 1,033.91 5.721.44 92,147.19 361.55 75,811.31 13,962.64 1,967.79 25.18 18.73	75.74 12.00 60.14 0.32 3.28 136.43	0.08% 0.02% 0.21% 0.03% 0.06% 0.15%	1.35 55.43 3.48 - 2.36 1,211.25 - 1,120.22 7.77 83.26 2,106.56 - 537.44 1,215.40 341.45 - 12.27 401.72	0.06% 31.25% 0.01% 3.09% 15.09% 1.34% 3.87% 0.75% 1.46% 2.29% 0.71% 8.70% 17.35%	2.32 0.28 - - - - - 10.82 - 5.14 1.54 4.15 7.08 5.07 2.01	0.00% 0.01% 0.02% 0.15% 0.07% 0.01% 1.40% 0.00%
Footwear Luggage and handbags and packs and Personal care products Sewing supplies and accessories Timepieces, jewelry and gemstones Unspecified at family level Timepieces Published products Unspecified at family level Printed media Electronic reference material Signage and accessories Furniture Unspecified at family level Accommodation furniture Commercial and industrial furniture Classroom and instructional and ins Merchandising furniture and accesso Decorative adornments Musical instruments and arts and crafts Unspecified at family level	5311 5312 5313 5314 5411 5510 5511 5512 5610 5611 5612 5613 5614	2,443.26 177.36 49,448.19 5.13 76.27 60.64 15.63 90,526.99 54,802.70 28,968.94 1,033.91 5.721.44 92,147.19 361.55 75,811.31 13,962.64 1,967.79 25.18 18.73 96,291.68 83,224.02	75.74 12.00 60.14 0.32 3.28 136.43	0.08% 0.02% 0.21% 0.03% 0.06% 0.15%	1.35 55.43 3.48 - 2.36 1,211.25 - 1,120.22 7.77 83.26 2,106.56 - 537.44 1,215.40 341.45 - 12.27 401.72	0.06% 31.25% 0.01% 3.09% 15.09% 1.34% 0.75% 1.46% 2.29% 0.71% 8.70% 17.35% 65.52% 0.42%	2.32 0.28 - - - - 10.82 - 5.14 1.54 4.15 7.08 5.07 2.01 - - -	0.00% 0.01% 0.02% 0.15% 0.07% 0.01% 1.40% 0.00%
Footwear Luggage and handbags and packs and Personal care products Sewing supplies and accessories Timepieces, jewelry and gemstones Unspecified at family level Timepieces Published products Unspecified at family level Printed media Electronic reference material Signage and accessories Furniture Unspecified at family level Accommodation furniture Commercial and industrial furniture Classroom and instructional and ins Merchandising furniture and accesso Decorative adornments Musical instruments and arts and crafts Unspecified at family level Developmental and professional teac	5311 5312 5313 5314 5411 5510 5511 5512 5610 5611 5612 5613 5614	2,443.26 177.36 49,448.19 5.13 76.27 60.64 15.63 90,526.99 54,802.70 28,968.94 1,033.91 5.721.44 92,147.19 361.55 75,811.31 13,962.64 1,967.79 25.18 18.73 96,291.68 83,224.02 9,569.22	75.74 12.00 60.14 0.32 3.28 136.43	0.08% 0.02% 0.21% 0.03% 0.06% 0.15%	1.35 55.43 3.48 2.36 2.36 1,211.25 1,120.22 7.77 83.26 2,106.56 537.44 1,215.40 341.45 12.27 401.72	0.06% 31.25% 0.01% 3.09% 15.09% 1.34% 0.75% 1.46% 2.29% 0.71% 8.70% 17.35% 65.52% 0.42%	2.32 0.28 	0.00% 0.01% 0.02% 0.15% 0.07% 0.01% 1.40% 0.00%
Footwear Luggage and handbags and packs and Personal care products Sewing supplies and accessories Timepieces, jewelry and gemstones Unspecified at family level Timepieces Published products Unspecified at family level Printed media Electronic reference material Signage and accessories Furniture Unspecified at family level Accommodation furniture Commercial and industrial furniture Classroom and instructional and ins Merchandising furniture and accesso Decorative adornments Musical instruments and arts and crafts Unspecified at family level Developmental and professional teac Arts and crafts equipment and acces	5311 5312 5313 5314 5411 5510 5511 5512 5610 5611 5612 5613 5614	2,443.26 177.36 49,448.19 5.13 76.27 60.64 15.63 90,526.99 54,802.70 28,968.94 1,033.91 5,721.44 92,147.19 361.55 75,811.31 13,962.64 1,967.79 25.18 18.73 96,291.68 83,224.02 9,569.22 162.64	75.74 12.00 60.14 0.32 3.28 136.43	0.08% 0.02% 0.21% 0.03% 0.06% 0.15%	1.35 55.43 3.48 - 2.36 1,211.25 - 1,120.22 7.77 83.26 2,106.56 - 537.44 1,215.40 341.45 - 12.27 401.72	0.06% 31.25% 0.01% 3.09% 15.09% 1.34% 0.75% 1.46% 2.29% 0.71% 8.70% 17.35% 65.52% 0.42%	2.32 0.28 - - - - 10.82 - 5.14 1.54 4.15 7.08 5.07 2.01 - - -	0.00% 0.01% 0.02% 0.15% 0.07% 0.01% 1.40% 0.00%
Footwear Luggage and handbags and packs and Personal care products Sewing supplies and accessories Timepieces, jewelry and gemstones Unspecified at family level Timepieces Published products Unspecified at family level Printed media Electronic reference material Signage and accessories Furniture Unspecified at family level Accommodation furniture Commercial and industrial furniture Classroom and instructional and ins Merchandising furniture and accesso Decorative adornments Musical instruments and arts and crafts Unspecified at family level Developmental and professional teac Arts and crafts equipment and acces Musical Instruments and parts and a	5311 5312 5313 5314 5411 5510 5511 5512 5610 5611 5612 5613 5614 6010 6012 6013	2,443.26 177.36 49,448.19 5.13 76.27 60.64 15.63 90,526.99 54,802.70 28,968.94 1,033.91 5,721.44 92,147.19 361.55 75,811.31 13,962.64 1,967.79 25.18 18.73 96,291.68 83,224.02 9,569.22 162.64 3,243.52	2.44	0.08% 0.02% 0.21% 0.03% 0.06% 0.15%	1.35 55.43 3.48 - 2.36 - 2.36 1,211.25 - 1,120.22 7.77 83.26 2,106.56 - 537.44 1,215.40 341.45 - 12.27 401.72 - 355.33 45.72	0.06% 31.25% 0.01% 3.09% 15.09% 1.34% 3.87% 0.75% 1.46% 2.29% 0.71% 8.70% 17.35% 65.52% 0.42% 3.71% 28.11%	2.32 0.28 	0.00% 0.01% 0.02% 0.15% 0.07% 0.01% 1.40% 0.00%
Footwear Luggage and handbags and packs and Personal care products Sewing supplies and accessories Timepieces, jewelry and gemstones Unspecified at family level Timepieces Published products Unspecified at family level Printed media Electronic reference material Signage and accessories Furniture Unspecified at family level Accommodation furniture Commercial and industrial furniture Classroom and instructional and ins Merchandising furniture and accesso Decorative adornments Musical instruments and arts and crafts Unspecified at family level Developmental and professional teac Arts and crafts equipment and acces Musical Instruments and parts and a Toys and games	5311 5312 5313 5314 5411 5510 5511 5512 5610 5611 5612 5613 5614	2,443.26 177.36 49,448.19 5.13 76.27 60.64 15.63 90,526.99 54,802.70 28,968.94 1,033.91 5,721.44 92,147.19 361.55 75,811.31 13,962.64 1,967.79 25.18 18.73 96,291.68 83,224.02 9,569.22 162.64 3,243.52 92.28	2.44	0.08% 0.02% 0.21% 0.03% 0.06% 0.15%	1.35 55.43 3.48 - 2.36 - 2.36 1,211.25 - 1,120.22 7.77 83.26 2,106.56 - 537.44 1,215.40 341.45 - 12.27 401.72 - 355.33 45.72 - 0.67	0.06% 31.25% 0.01% 3.09% 15.09% 1.34% 0.75% 1.46% 2.29% 0.71% 8.70% 17.35% 65.52% 0.42%	2.32 0.28 - - - - 10.82 - 5.14 1.54 4.15 7.08 5.07 2.01 - - - - - - - - - - - - - - - - - - -	0.00% 0.01% 0.02% 0.15% 0.07% 0.01% 1.40% 0.00%
Footwear Luggage and handbags and packs and Personal care products Sewing supplies and accessories Timepieces, jewelry and gemstones Unspecified at family level Timepieces Published products Unspecified at family level Printed media Electronic reference material Signage and accessories Furniture Unspecified at family level Accommodation furniture Commercial and industrial furniture Classroom and instructional and ins Merchandising furniture and accesso Decorative adornments Musical instruments and arts and crafts Unspecified at family level Developmental and professional teac Arts and crafts equipment and acces Musical Instruments and parts and a Toys and games Financial instruments products	5311 5312 5313 5314 5411 5510 5511 5512 5610 5611 5612 5613 5614 6010 6012 6013 6014	2,443.26 177.36 49,448.19 5.13 76.27 60.64 15.63 90,526.99 54,802.70 28,968.94 1,033.91 5,721.44 92,147.19 361.55 75,811.31 13,962.64 1,967.79 25.18 18.73 96,291.68 83,224.02 9,569.22 162.64 3,243.52 92.28 2,766.30	75.74 12.00 60.14 0.32 3.28 136.43	0.08% 0.02% 0.21% 0.03% 0.06% 0.15%	1.35 55.43 3.48 - 2.36 1,211.25 - 1,120.22 7.77 83.26 2,106.56 - 537.44 1,215.40 341.45 - 12.27 401.72 - 355.33 45.72 - 0.67	0.06% 31.25% 0.01% 3.09% 15.09% 1.34% 3.87% 0.75% 1.46% 2.29% 0.71% 8.70% 17.35% 65.52% 0.42% 3.71% 28.11%	2.32 0.28 - - - - 10.82 - 5.14 1.54 4.15 7.08 5.07 2.01 - - - - - -	0.00% 0.01% 0.02% 0.15% 0.07% 0.01% 1.40% 0.00%
Footwear Luggage and handbags and packs and Personal care products Sewing supplies and accessories Timepieces, jewelry and gemstones Unspecified at family level Timepieces Unspecified at family level Printed media Electronic reference material Signage and accessories Furniture Unspecified at family level Accommodation furniture Commercial and industrial furniture Classroom and instructional and ins Merchandising furniture and accesso Decorative adornments Musical instruments and arts and crafts Unspecified at family level Developmental and professional teac Arts and crafts equipment and acces Musical Instruments and parts and a Toys and games Financial instruments products Bank offered products	5311 5312 5313 5314 5411 5510 5511 5512 5610 5611 5612 5613 5614 6010 6012 6013 6014	2,443.26 177.36 49,448.19 5.13 76.27 60.64 15.63 90,526.99 54,802.70 28,968.94 1,033.91 5,721.44 92,147.19 361.55 75,811.31 13,962.64 1,967.79 25.18 18.73 96,291.68 83,224.02 9,569.22 162.64 3,243.52 92.28 2,766.30 0.58	2.44	0.08% 0.02% 0.21% 0.03% 0.06% 0.15%	1.35 55.43 3.48 - 2.36 - 2.36 1,211.25 - 1,120.22 7.77 83.26 2,106.56 - 537.44 1,215.40 341.45 - 12.27 401.72 - 355.33 45.72 - 0.67	0.06% 31.25% 0.01% 3.09% 15.09% 1.34% 3.87% 0.75% 1.46% 2.29% 0.71% 8.70% 17.35% 65.52% 0.42% 3.71% 28.11%	2.32 0.28 - - - - 10.82 - 5.14 1.54 4.15 7.08 5.07 2.01 - - - - - - - - - - - - - - - - - - -	0.00% 0.01% 0.02% 0.15% 0.07% 0.01% 1.40% 0.00%
Footwear Luggage and handbags and packs and Personal care products Sewing supplies and accessories Timepieces, jewelry and gemstones Unspecified at family level Timepieces Published products Unspecified at family level Printed media Electronic reference material Signage and accessories Furniture Unspecified at family level Accommodation furniture Commercial and industrial furniture Classroom and instructional and ins Merchandising furniture and accesso Decorative adornments Musical instruments and arts and crafts Unspecified at family level Developmental and professional teac Arts and crafts equipment and acces Musical Instruments and parts and a Toys and games Financial instruments products Bank offered products Securities	5311 5312 5313 5314 5411 5510 5511 5512 5610 5611 5612 5613 5614 6010 6012 6013 6014 6410 6411	2,443.26 177.36 49,448.19 5.13 76.27 60.64 15.63 90,526.99 54,802.70 28,968.94 1,033.91 5,721.44 92,147.19 361.55 75,811.31 13,962.64 1,967.79 25.18 18.73 96,291.68 83,224.02 9,569.22 162.64 3,243.52 92.28 2,766.30 0.58 8.47	75.74 12.00 60.14 0.32 3.28 136.43	0.08% 0.02% 0.21% 0.03% 0.06% 0.15%	1.35 55.43 3.48 - 2.36 1,211.25 - 1,120.22 7.77 83.26 2,106.56 - 537.44 1,215.40 341.45 - 12.27 401.72 - 355.33 45.72 - 0.67	0.06% 31.25% 0.01% 3.09% 15.09% 1.34% 3.87% 0.75% 1.46% 2.29% 0.71% 8.70% 17.35% 65.52% 0.42% 3.71% 28.11%	2.32 0.28 - - - - 10.82 - 5.14 1.54 4.15 7.08 5.07 2.01 - - - - - -	0.00% 0.01% 0.02% 0.15% 0.07% 0.01% 1.40% 0.00%
Footwear Luggage and handbags and packs and Personal care products Sewing supplies and accessories Timepieces, jewelry and gemstones Unspecified at family level Timepieces Unspecified at family level Printed media Electronic reference material Signage and accessories Furniture Unspecified at family level Accommodation furniture Commercial and industrial furniture Classroom and instructional and ins Merchandising furniture and accesso Decorative adornments Musical instruments and arts and crafts Unspecified at family level Developmental and professional teac Arts and crafts equipment and acces Musical Instruments and parts and a Toys and games Financial instruments products Bank offered products	5311 5312 5313 5314 5411 5510 5511 5512 5610 5611 5612 5613 5614 6010 6012 6013 6014	2,443.26 177.36 49,448.19 5.13 76.27 60.64 15.63 90,526.99 54,802.70 28,968.94 1,033.91 5,721.44 92,147.19 361.55 75,811.31 13,962.64 1,967.79 25.18 18.73 96,291.68 83,224.02 9,569.22 162.64 3,243.52 92.28 2,766.30 0.58	75.74 12.00 60.14 0.32 3.28 136.43	0.08% 0.02% 0.21% 0.03% 0.06% 0.15%	1.35 55.43 3.48 - 2.36 1,211.25 - 1,120.22 7.77 83.26 2,106.56 - 537.44 1,215.40 341.45 - 12.27 401.72 - 355.33 45.72 - 0.67	0.06% 31.25% 0.01% 3.09% 15.09% 1.34% 3.87% 0.75% 1.46% 2.29% 0.71% 8.70% 17.35% 65.52% 0.42% 3.71% 28.11%	2.32 0.28 - - - - 10.82 - 5.14 1.54 4.15 7.08 5.07 2.01 - - - - - -	0.00% 0.01% 0.02% 0.15% 0.07% 0.01% 1.40% 0.00%
Footwear Luggage and handbags and packs and Personal care products Sewing supplies and accessories Timepieces, jewelry and gemstones Unspecified at family level Timepieces Published products Unspecified at family level Printed media Electronic reference material Signage and accessories Furniture Unspecified at family level Accommodation furniture Commercial and industrial furniture Classroom and instructional and ins Merchandising furniture and accesso Decorative adornments Musical instruments and arts and crafts Unspecified at family level Developmental and professional teac Arts and crafts equipment and acces Musical Instruments and parts and a Toys and games Financial instruments products Bank offered products Securities	5311 5312 5313 5314 5411 5510 5511 5512 5610 5611 5612 5613 5614 6010 6012 6013 6014 6410 6411	2,443.26 177.36 49,448.19 5.13 76.27 60.64 15.63 90,526.99 54,802.70 28,968.94 1,033.91 5,721.44 92,147.19 361.55 75,811.31 13,962.64 1,967.79 25.18 18.73 96,291.68 83,224.02 9,569.22 162.64 3,243.52 92.28 2,766.30 0.58 8.47	2.44	0.08% 0.02% 0.21% 0.03% 0.06% 0.15%	1.35 55.43 3.48 - 2.36 1,211.25 - 1,120.22 7.77 83.26 2,106.56 - 537.44 1,215.40 341.45 - 12.27 401.72 - 355.33 45.72 - 0.67	0.06% 31.25% 0.01% 3.09% 15.09% 1.34% 3.87% 0.75% 1.46% 2.29% 0.71% 8.70% 17.35% 65.52% 0.42% 3.71% 28.11%	2.32 0.28 	0.00% 0.01% 0.02% 0.15% 0.07% 0.01% 1.40% 0.00%



2016 Annual Statistical Report on United Nations Procurement

Spend at family level (Thousand USD) Farming, fishing, forestry services	Family	Total 31,759.11	UNECA	%	UNESCO 742.49	% 2.34%	UNFCCC	%
Unspecified at family level		79.22	-		-		-	
Fisheries and aquaculture	7010	1,197.66	-		60.97	5.09%	-	
Horticulture	7011	5,472.71	-		136.87	2.50%	-	
Livestock services Land and soil preparation and manag	7012 7013	2,149.07 651.31	-		1.02	0.16%	-	
Crop production and management and	7013	3,374.14	<u>-</u>		1.02	0.1076		
Forestry	7015	1,409.60	_		1.72	0.12%	-	
Wildlife and flora	7016	583.75	-		80.81	13.84%	-	
Water resources development and ove	7017	16,841.64	-		461.12	2.74%	-	
Mining, oil and gas services		2,392.55			285.51	11.93%		
Mining services	7110	206.14	-		206.14	100.00%	-	
Oil and gas exploration services	7111	79.38	-		79.38	100.00%	-	
Well drilling and construction serv	7112	2,092.11	-		-		-	
Oil and gas data management and pro	7115	13.40	-		-		-	
Oil and gas well project management	7116	1.53	4 000 54	0.040/	0.500.70	0.040/	40.00	0.000/
Building and maintenance services Unspecified at family level		1,185,471.98 296,089.54	4,020.51 553.04	0.34% 0.19%	9,568.70	0.81%	16.32	0.00%
Building and facility maintenance a	7210	328,446.83	629.72	0.19%	4,059.25	1.24%	0.11	0.00%
Residential building construction s	7211	22,039.85	-	0.1070	-,000.20	1.2470	-	0.0070
Nonresidential building constructio	7212	313,677.06	988.57	0.32%	2,572.44	0.82%	-	
Heavy construction services	7214	91,776.21	-		27.79	0.03%	-	
Specialized trade construction and	7215	133,442.50	1,849.19	1.39%	2,909.23	2.18%	16.21	0.01%
Industrial manufacturing services		53,123.60	56.50	0.11%	284.23	0.54%	48.95	0.09%
Unspecified at family level		65.42	-		-		-	
Plastic and chemical industries	7310	43.26	-		-		-	
Wood and paper industries	7311	35.53	-		27.29	76.81%	-	
Food and beverage industries	7313	859.50	-		-	50.040/	-	
Fibers and textiles and fabric indu	7314	133.88	-	0.040/	69.67	52.04%	-	0.400/
Manufacturing support services Machinery and transport equipment m	7315 7316	27,308.35	56.50	0.21%	178.62 4.27	0.65% 22.43%	48.95	0.18%
Manufacture of electrical goods and	7316	19.03 4.39	-		4.21	22.43%	- -	
Machining and processing services	7318	24,654.23	-		4.38	0.02%	-	
Industrial cleaning services	7010	96,211.86	251.05	0.26%	3,489.40	3.63%	0.21	0.00%
Unspecified at family level		10.21	-	0.2070	-	0.0070	-	0.0070
Decontamination services	7610	1,382.77	-		174.73	12.64%	-	
Cleaning and janitorial services	7611	80,843.89	251.05	0.31%	3,266.52	4.04%	0.21	0.00%
Refuse disposal and treatment	7612	12,821.47	-		48.16	0.38%	-	
Toxic and hazardous waste cleanup	7613	1,153.52	-		-		-	
Environmental services		65,151.27	-		764.30	1.17%	-	
Unspecified at family level	7740	77.23	-		744.00	4.000/	-	
Environmental management	7710 7711	43,840.28	-		714.66	1.63%	-	
Environmental protection	7711	19,273.27 1,804.28	-		40.16	0.21%	-	
Pollutants tracking and monitoring a					_		_	
Pollutants tracking and monitoring	7713	146.72	-		- 9 48	100 00%	-	
Pollutants tracking and monitoring Environmental laboratory services		146.72 9.48	-	0.02%	9.48 10.193.60	100.00% 0.42%	216.67	0.01%
Pollutants tracking and monitoring	7713	146.72	-	0.02%	9.48 10,193.60	100.00% 0.42%	216.67	0.01%
Pollutants tracking and monitoring Environmental laboratory services Transportation, storage, mail services	7713	146.72 9.48 2,407,901.97	416.59	0.02%		0.42% 0.19%		0.01%
Pollutants tracking and monitoring Environmental laboratory services Transportation, storage, mail services Unspecified at family level Mail and cargo transport Passenger transport	7713 7714 7810 7811	146.72 9.48 2,407,901.97 191,754.85	416.59 - 92.03 28.14		10,193.60 - 1,947.25 7,755.73	0.42% 0.19% 0.98%	- 32.98 182.50	
Pollutants tracking and monitoring Environmental laboratory services Transportation, storage, mail services Unspecified at family level Mail and cargo transport Passenger transport Material packing and handling	7713 7714 7810 7811 7812	146.72 9.48 2,407,901.97 191,754.85 1,009,705.06 793,817.82 43,117.39	416.59 - 92.03	0.01%	10,193.60 - 1,947.25 7,755.73 93.62	0.42% 0.19% 0.98% 0.22%	- 32.98	0.00%
Pollutants tracking and monitoring Environmental laboratory services Transportation, storage, mail services Unspecified at family level Mail and cargo transport Passenger transport Material packing and handling Storage	7713 7714 7810 7811 7812 7813	146.72 9.48 2,407,901.97 191,754.85 1,009,705.06 793,817.82 43,117.39 77,174.62	- 416.59 - 92.03 28.14 -	0.01% 0.00%	10,193.60 - 1,947.25 7,755.73 93.62 84.97	0.42% 0.19% 0.98% 0.22% 0.11%	32.98 182.50 - -	0.00% 0.02%
Pollutants tracking and monitoring Environmental laboratory services Transportation, storage, mail services Unspecified at family level Mail and cargo transport Passenger transport Material packing and handling Storage Transport services	7713 7714 7810 7811 7812 7813 7814	146.72 9.48 2,407,901.97 191,754.85 1,009,705.06 793,817.82 43,117.39 77,174.62 257,489.12	416.59 - 92.03 28.14 - 225.97	0.01% 0.00% 0.09%	10,193.60 - 1,947.25 7,755.73 93.62 84.97 124.44	0.42% 0.19% 0.98% 0.22% 0.11% 0.05%	32.98 182.50 - - 0.90	0.00% 0.02% 0.00%
Pollutants tracking and monitoring Environmental laboratory services Transportation, storage, mail services Unspecified at family level Mail and cargo transport Passenger transport Material packing and handling Storage Transport services Transportation repair or maintenanc	7713 7714 7810 7811 7812 7813	146.72 9.48 2,407,901.97 191,754.85 1,009,705.06 793,817.82 43,117.39 77,174.62 257,489.12 34,843.11	416.59 92.03 28.14 - 225.97 70.45	0.01% 0.00% 0.09% 0.20%	10,193.60 - 1,947.25 7,755.73 93.62 84.97 124.44 187.59	0.42% 0.19% 0.98% 0.22% 0.11% 0.05% 0.54%	32.98 182.50 - - 0.90 0.29	0.00% 0.02% 0.00% 0.00%
Pollutants tracking and monitoring Environmental laboratory services Transportation, storage, mail services Unspecified at family level Mail and cargo transport Passenger transport Material packing and handling Storage Transport services Transportation repair or maintenanc Management and admin services	7713 7714 7810 7811 7812 7813 7814	146.72 9.48 2,407,901.97 191,754.85 1,009,705.06 793,817.82 43,117.39 77,174.62 257,489.12 34,843.11 1,667,639.19	92.03 28.14 - 225.97 70.45 266.51	0.01% 0.00% 0.09% 0.20% 0.02%	10,193.60 - 1,947.25 7,755.73 93.62 84.97 124.44	0.42% 0.19% 0.98% 0.22% 0.11% 0.05%	32.98 182.50 - - 0.90 0.29 1,869.40	0.00% 0.02% 0.00% 0.00% 0.11%
Pollutants tracking and monitoring Environmental laboratory services Transportation, storage, mail services Unspecified at family level Mail and cargo transport Passenger transport Material packing and handling Storage Transport services Transportation repair or maintenanc Management and admin services Unspecified at family level	7713 7714 7810 7811 7812 7813 7814 7818	146.72 9.48 2,407,901.97 191,754.85 1,009,705.06 793,817.82 43,117.39 77,174.62 257,489.12 34,843.11 1,667,639.19 283,397.63	416.59 92.03 28.14 - 225.97 70.45 266.51 4.59	0.01% 0.00% 0.09% 0.20% 0.02% 0.00%	10,193.60 1,947.25 7,755.73 93.62 84.97 124.44 187.59 12,042.87	0.42% 0.19% 0.98% 0.22% 0.11% 0.05% 0.54% 0.72%	32.98 182.50 - 0.90 0.29 1,869.40 1.59	0.00% 0.02% 0.00% 0.00% 0.11% 0.00%
Pollutants tracking and monitoring Environmental laboratory services Transportation, storage, mail services Unspecified at family level Mail and cargo transport Passenger transport Material packing and handling Storage Transport services Transportation repair or maintenanc Management and admin services Unspecified at family level Management advisory services	7713 7714 7810 7811 7812 7813 7814 7818	146.72 9.48 2,407,901.97 191,754.85 1,009,705.06 793,817.82 43,117.39 77,174.62 257,489.12 34.843.11 1,667,639.19 283,397.63 288,617.84	416.59 92.03 28.14 	0.01% 0.00% 0.09% 0.20% 0.02% 0.00% 0.01%	10,193.60 	0.42% 0.19% 0.98% 0.22% 0.11% 0.05% 0.54% 0.72%	32.98 182.50 - 0.90 0.29 1,869.40 1.59 291.94	0.00% 0.02% 0.00% 0.00% 0.11% 0.00% 0.10%
Pollutants tracking and monitoring Environmental laboratory services Transportation, storage, mail services Unspecified at family level Mail and cargo transport Passenger transport Material packing and handling Storage Transport services Transport services Transportation repair or maintenanc Management and admin services Unspecified at family level Management advisory services Human resources services	7713 7714 7810 7811 7812 7813 7814 7818	146.72 9.48 2,407,901.97 191,754.85 1,009,705.06 793,817.82 43,117.39 77,174.62 257,489.12 34,843.11 1,667,639.19 283,397.63 288,617.84 78,902.03	416.59 92.03 28.14 - 225.97 70.45 266.51 4.59	0.01% 0.00% 0.09% 0.20% 0.02% 0.00%	10,193.60 1,947.25 7,755.73 93.62 84.97 124.44 187.59 12,042.87	0.42% 0.19% 0.98% 0.22% 0.11% 0.05% 0.54% 0.72%	32.98 182.50 - 0.90 0.29 1,869.40 1.59	0.00% 0.02% 0.00% 0.00% 0.11% 0.00%
Pollutants tracking and monitoring Environmental laboratory services Transportation, storage, mail services Unspecified at family level Mail and cargo transport Passenger transport Material packing and handling Storage Transport services Transportation repair or maintenanc Management and admin services Unspecified at family level Management advisory services	7713 7714 7810 7811 7812 7813 7814 7818	146.72 9.48 2,407,901.97 191,754.85 1,009,705.06 793,817.82 43,117.39 77,174.62 257,489.12 34.843.11 1,667,639.19 283,397.63 288,617.84	416.59 92.03 28.14 	0.01% 0.00% 0.09% 0.20% 0.02% 0.00% 0.01%	10,193.60 1,947.25 7,755.73 93.62 84.97 124.44 187.59 12,042.87 2,430.01 81.94	0.42% 0.19% 0.98% 0.22% 0.11% 0.05% 0.54% 0.72% 0.84% 0.10%	32.98 182.50 - 0.90 0.29 1,869.40 1.59 291.94 95.10	0.00% 0.02% 0.00% 0.00% 0.11% 0.00% 0.10%
Pollutants tracking and monitoring Environmental laboratory services Transportation, storage, mail services Unspecified at family level Mail and cargo transport Passenger transport Material packing and handling Storage Transport services Transportation repair or maintenanc Management and admin services Unspecified at family level Management advisory services Human resources services Legal services	7713 7714 7810 7811 7812 7813 7814 7818 8010 8011 8012	146.72 9.48 2,407,901.97 191,754.85 1,009,705.06 793,817.82 43,117.39 77,174.62 257,489.12 34,843.11 1,667,639.19 283,397.63 288,617.84 78,902.03 4,756.29	416.59 92.03 28.14 - 225.97 70.45 266.51 4.59 37.18 104.93	0.01% 0.00% 0.09% 0.20% 0.02% 0.00% 0.01% 0.13%	10,193.60 1,947.25 7,755.73 93.62 84.97 124.44 187.59 12,042.87 2,430.01 81.94 78.70	0.42% 0.19% 0.98% 0.22% 0.11% 0.05% 0.54% 0.72% 0.84% 0.10% 1.65%	32.98 182.50 - 0.90 0.29 1,869.40 1.59 291.94 95.10	0.00% 0.02% 0.00% 0.00% 0.11% 0.00% 0.10% 0.12%
Pollutants tracking and monitoring Environmental laboratory services Transportation, storage, mail services Unspecified at family level Mail and cargo transport Passenger transport Material packing and handling Storage Transport services Transport services Unspecified at family level Management and admin services Unspecified at family level Management advisory services Human resources services Legal services Real estate services Marketing and distribution Trade policy and services	7713 7714 7810 7811 7812 7813 7814 7818 8010 8011 8011 8012 8013 8014 8015	146.72 9.48 2,407,901.97 191,754.85 1,009,705.06 793,817.82 43,117.39 77,174.62 257,489.12 34,843.11 1,667,639.19 283,397.63 288,617.84 78,902.03 4,756.29 342,778.23 102,998.51 7,022.87	225.97 70.45 266.51 4.59 37.18 104.93	0.01% 0.00% 0.09% 0.20% 0.02% 0.00% 0.01% 0.13%	10,193.60 1,947.25 7,755.73 93.62 84.97 124.44 187.59 12,042.87 2,430.01 81.94 78.70 3,154.83 3,544.12	0.42% 0.19% 0.98% 0.22% 0.11% 0.05% 0.54% 0.72% 0.84% 0.10% 1.65% 0.92% 3.44%	32.98 182.50 - 0.90 0.29 1,869.40 1.59 291.94 95.10 - 2.30 0.02	0.00% 0.02% 0.00% 0.00% 0.11% 0.00% 0.12% 0.00% 0.00%
Pollutants tracking and monitoring Environmental laboratory services Transportation, storage, mail services Unspecified at family level Mail and cargo transport Passenger transport Material packing and handling Storage Transport services Transport services Transportation repair or maintenanc Management and admin services Unspecified at family level Management advisory services Human resources services Legal services Real estate services Marketing and distribution Trade policy and services Business administration services	7713 7714 7810 7811 7812 7813 7814 7818 8010 8011 8012 8013 8014 8015 8016	146.72 9.48 2,407,901.97 191,754.85 1,009,705.06 793,817.82 43,117.39 77,174.62 257,489.12 34.843.11 1,667,639.19 283,397.63 288,617.84 78,902.03 4,756.29 342,778.23 102,998.51 7,022.87 551,348.80	416.59 92.03 28.14 - 225.97 70.45 266.51 4.59 37.18 104.93	0.01% 0.00% 0.09% 0.20% 0.02% 0.00% 0.01% 0.13%	10,193.60 1,947.25 7,755.73 93.62 84.97 124.44 187.59 12,042.87 2,430.01 81.94 78.70 3,154.83 3,544.12	0.42% 0.19% 0.98% 0.22% 0.11% 0.05% 0.54% 0.72% 0.84% 0.10% 1.65% 0.92% 3.44%	32.98 182.50 - 0.90 0.29 1,869.40 1.59 291.94 95.10 - 2.30	0.00% 0.02% 0.00% 0.00% 0.11% 0.00% 0.10% 0.12%
Pollutants tracking and monitoring Environmental laboratory services Transportation, storage, mail services Unspecified at family level Mail and cargo transport Passenger transport Material packing and handling Storage Transport services Transport services Transportation repair or maintenanc Management and admin services Unspecified at family level Management advisory services Human resources services Legal services Real estate services Marketing and distribution Trade policy and services Business administration services Public relations and professional c	7713 7714 7810 7811 7812 7813 7814 7818 8010 8011 8011 8012 8013 8014 8015	146.72 9.48 2,407,901.97 191,754.85 1,009,705.06 793,817.82 43,117.39 77,174.62 257,489.12 34,843.11 1,667,639.19 283,397.63 288,617.84 78,902.03 4,756.29 342,778.23 102,998.51 7,022.87 551,348.80 7.816.99	225.97 70.45 266.51 4.59 37.18 104.93 	0.01% 0.00% 0.09% 0.20% 0.02% 0.01% 0.13% 0.00%	10,193.60 1,947.25 7,755.73 93.62 84.97 124.44 187.59 12,042.87 2,430.01 81.94 78.70 3,154.83 3,544.12 1,376.06 1,377.21	0.42% 0.19% 0.98% 0.22% 0.11% 0.05% 0.54% 0.72% 0.84% 0.10% 1.65% 0.92% 3.44% 0.25% 17.62%	32.98 182.50 - 0.90 0.29 1,869.40 1.59 291.94 95.10 - 2.30 0.02 1,478.47	0.00% 0.02% 0.00% 0.00% 0.11% 0.00% 0.12% 0.00% 0.00% 0.27%
Pollutants tracking and monitoring Environmental laboratory services Transportation, storage, mail services Unspecified at family level Mail and cargo transport Passenger transport Material packing and handling Storage Transport services Transportation repair or maintenanc Management and admin services Unspecified at family level Management advisory services Human resources services Legal services Real estate services Marketing and distribution Trade policy and services Business administration services Public relations and professional c Engineering and research services	7713 7714 7810 7811 7812 7813 7814 7818 8010 8011 8012 8013 8014 8015 8016	146.72 9.48 2,407,901.97 191,754.85 1,009,705.06 793,817.82 43,117.39 77,174.62 257,489.12 34,843.11 1,667,639.19 283,397.63 288,617.84 78,902.03 4,756.29 342,778.23 102,998.51 7,022.87 551,348.80 7,816.99 998,102.93	225.97 70.45 266.51 4.59 37.18 104.93	0.01% 0.00% 0.09% 0.20% 0.02% 0.00% 0.01% 0.13%	10,193.60 1,947.25 7,755.73 93.62 84.97 124.44 187.59 12,042.87 2,430.01 81.94 78.70 3,154.83 3,544.12	0.42% 0.19% 0.98% 0.22% 0.11% 0.05% 0.54% 0.72% 0.84% 0.10% 1.65% 0.92% 3.44%	32.98 182.50 - 0.90 0.29 1,869.40 1.59 291.94 95.10 - 2.30 0.02	0.00% 0.02% 0.00% 0.00% 0.11% 0.00% 0.12% 0.00% 0.00%
Pollutants tracking and monitoring Environmental laboratory services Transportation, storage, mail services Unspecified at family level Mail and cargo transport Passenger transport Material packing and handling Storage Transport services Transportation repair or maintenanc Management and admin services Unspecified at family level Management advisory services Human resources services Legal services Real estate services Marketing and distribution Trade policy and services Business administration services Public relations and professional c Engineering and research services Unspecified at family level	7713 7714 7810 7811 7812 7813 7814 7818 8010 8011 8012 8013 8014 8015 8016 8017	146.72 9.48 2,407,901.97 191,754.85 1,009,705.06 793,817.82 43,117.39 77,174.62 257,489.12 34,843.11 1,667,639.19 283,397.63 288,617.84 78,902.03 4,756.29 342,778.23 102,998.51 7,022.87 551,348.80 7,816.99 998,102.93 111,735.76	416.59 92.03 28.14 - 225.97 70.45 266.51 4.59 37.18 104.93 - 10.42 - 109.40 3,845.15	0.01% 0.00% 0.09% 0.20% 0.02% 0.01% 0.13% 0.00% 0.02% 0.02%	10,193.60 1,947.25 7,755.73 93.62 84.97 124.44 187.59 12,042.87 2,430.01 81.94 78.70 3,154.83 3,544.12 1,376.06 1,377.21 8,596.54	0.42% 0.19% 0.98% 0.22% 0.11% 0.05% 0.54% 0.72% 0.84% 0.10% 1.65% 0.92% 3.44% 17.62% 0.86%	32.98 182.50 - 0.90 0.29 1,869.40 1.59 291.94 95.10 - 2.30 0.02 - 1,478.47	0.00% 0.02% 0.00% 0.00% 0.11% 0.00% 0.12% 0.00% 0.00% 0.27%
Pollutants tracking and monitoring Environmental laboratory services Transportation, storage, mail services Unspecified at family level Mail and cargo transport Passenger transport Material packing and handling Storage Transport services Transportation repair or maintenanc Management and admin services Unspecified at family level Management advisory services Human resources services Legal services Real estate services Marketing and distribution Trade policy and services Business administration services Public relations and professional c Engineering and research services Unspecified at family level Professional engineering services	7713 7714 7810 7811 7812 7813 7814 7818 8010 8011 8012 8013 8014 8015 8016 8017	146.72 9.48 2,407,901.97 191,754.85 1,009,705.06 793,817.82 43,117.39 77,174.62 257,489.12 34,843.11 1,667,639.19 283,397.63 288,617.84 78,902.03 4,756.29 342,778.23 102,998.51 7,022.87 551,348.80 7,816.99 998,102.93 111,735.76 345,892.45	416.59 92.03 28.14 	0.01% 0.00% 0.09% 0.20% 0.02% 0.01% 0.13% 0.00% 0.02% 0.02%	10,193.60 1,947.25 7,755.73 93.62 84.97 124.44 187.59 12,042.87	0.42% 0.19% 0.98% 0.22% 0.11% 0.05% 0.54% 0.72% 0.84% 0.10% 1.65% 0.92% 3.44% 17.62% 0.86% 0.63%	32.98 182.50 - 0.90 0.29 1,869.40 1.59 291.94 95.10 - 2.30 0.02 - 1,478.47 - 3,005.41	0.00% 0.02% 0.00% 0.00% 0.11% 0.00% 0.12% 0.00% 0.00% 0.27%
Pollutants tracking and monitoring Environmental laboratory services Transportation, storage, mail services Unspecified at family level Mail and cargo transport Passenger transport Material packing and handling Storage Transport services Transport services Transportation repair or maintenanc Management and admin services Unspecified at family level Management advisory services Human resources services Legal services Real estate services Marketing and distribution Trade policy and services Business administration services Public relations and professional c Engineering and research services Unspecified at family level Professional engineering services Computer services	7713 7714 7810 7811 7812 7813 7814 7818 8010 8011 8012 8013 8014 8015 8016 8017	146.72 9.48 2,407,901.97 191,754.85 1,009,705.06 793,817.82 43,117.39 77,174.62 257,489.12 34,4843.11 1,667,639.19 283,397.63 288,617.84 78,902.03 4,756.29 342,778.23 102,998.51 7,022.87 551,348.80 7,816.99 998,102.93 111,735.76 345,892.45 339,763.39	416.59 92.03 28.14 - 225.97 70.45 266.51 4.59 37.18 104.93 - 10.42 - 109.40 3,845.15	0.01% 0.00% 0.09% 0.20% 0.02% 0.01% 0.13% 0.00% 0.02% 0.02%	10,193.60 1,947.25 7,755.73 93.62 84.97 124.44 187.59 12,042.87 2,430.01 81.94 78.70 3,154.83 3,544.12 1,376.06 1,377.21 8,596.54 2,178.66 5,470.82	0.42% 0.19% 0.98% 0.22% 0.11% 0.05% 0.54% 0.72% 0.84% 0.10% 1.65% 0.92% 3.44% 0.25% 17.62% 0.86% 0.63% 1.61%	32.98 182.50 - 0.90 0.29 1,869.40 1.59 291.94 95.10 - 2.30 0.02 - 1,478.47	0.00% 0.02% 0.00% 0.00% 0.11% 0.00% 0.12% 0.00% 0.00% 0.27%
Pollutants tracking and monitoring Environmental laboratory services Transportation, storage, mail services Unspecified at family level Mail and cargo transport Passenger transport Material packing and handling Storage Transport services Transport services Transportation repair or maintenanc Management and admin services Unspecified at family level Management advisory services Human resources services Legal services Real estate services Marketing and distribution Trade policy and services Business administration services Public relations and professional c Engineering and research services Unspecified at family level Professional engineering services Computer services Economics	7713 7714 7810 7811 7812 7813 7814 7818 8010 8011 8012 8013 8014 8015 8016 8017	146.72 9.48 2,407,901.97 191,754.85 1,009,705.06 793,817.82 43,117.39 77,174.62 257,489.12 34,843.11 1,667,639.19 283,397.63 288,617.84 78,902.03 4,756.29 342,778.23 102,998.51 7,022.87 551,348.80 7,816.99 998,102.93 111,735.76 345,892.45 339,763.39 3,306.51	416.59 92.03 28.14	0.01% 0.00% 0.09% 0.20% 0.02% 0.01% 0.01% 0.13% 0.00% 0.39% 0.84% 0.23%	10,193.60 1,947.25 7,755.73 93.62 84.97 124.44 187.59 12,042.87 2,430.01 81.94 78.70 3,154.83 3,544.12 1,376.06 1,377.21 8,596.54 2,178.66 5,470.82 6.50	0.42% 0.19% 0.98% 0.22% 0.11% 0.05% 0.54% 0.72% 0.84% 0.10% 1.65% 0.92% 3.44% 0.25% 17.62% 0.86% 0.63% 1.61% 0.20%	32.98 182.50 - 0.90 0.29 1,869.40 1.59 291.94 95.10 - 2.30 0.02 - 1,478.47 - 2,572.77	0.00% 0.02% 0.00% 0.00% 0.11% 0.00% 0.12% 0.00% 0.00% 0.27% 0.30%
Pollutants tracking and monitoring Environmental laboratory services Transportation, storage, mail services Unspecified at family level Mail and cargo transport Passenger transport Material packing and handling Storage Transport services Transport services Transportation repair or maintenanc Management and admin services Unspecified at family level Management advisory services Human resources services Legal services Real estate services Marketing and distribution Trade policy and services Business administration services Public relations and professional c Engineering and research services Unspecified at family level Professional engineering services Computer services	7713 7714 7810 7811 7812 7813 7814 7818 8010 8011 8012 8013 8014 8015 8016 8017	146.72 9.48 2,407,901.97 191,754.85 1,009,705.06 793,817.82 43,117.39 77,174.62 257,489.12 34,4843.11 1,667,639.19 283,397.63 288,617.84 78,902.03 4,756.29 342,778.23 102,998.51 7,022.87 551,348.80 7,816.99 998,102.93 111,735.76 345,892.45 339,763.39	416.59 92.03 28.14 	0.01% 0.00% 0.09% 0.20% 0.02% 0.01% 0.13% 0.00% 0.02% 0.02%	10,193.60 1,947.25 7,755.73 93.62 84.97 124.44 187.59 12,042.87 2,430.01 81.94 78.70 3,154.83 3,544.12 1,376.06 1,377.21 8,596.54 2,178.66 5,470.82	0.42% 0.19% 0.98% 0.22% 0.11% 0.05% 0.54% 0.72% 0.84% 0.10% 1.65% 0.92% 3.44% 0.25% 17.62% 0.86% 0.63% 1.61%	32.98 182.50 - 0.90 0.29 1,869.40 1.59 291.94 95.10 - 2.30 0.02 - 1,478.47 - 3,005.41	0.00% 0.02% 0.00% 0.00% 0.11% 0.00% 0.12% 0.00% 0.00% 0.27%
Pollutants tracking and monitoring Environmental laboratory services Transportation, storage, mail services Unspecified at family level Mail and cargo transport Passenger transport Material packing and handling Storage Transport services Transport services Transport services Unspecified at family level Management and admin services Unspecified at family level Management advisory services Human resources services Legal services Real estate services Marketing and distribution Trade policy and services Business administration services Public relations and professional c Engineering and research services Unspecified at family level Professional engineering services Computer services Economics Statistics	7713 7714 7810 7811 7812 7813 7814 7818 8010 8011 8012 8013 8014 8015 8016 8017	146.72 9.48 2,407,901.97 191,754.85 1,009,705.06 793,817.82 43,117.39 77,174.62 257,489.12 34.843.11 1,667,639.19 283,397.63 288,617.84 78,902.03 4,756.29 342,778.23 102,998.51 7,022.87 551,348.80 7,816.99 998,102.93 111,735.76 345,892.45 339,763.39 3,306.51 14,000.08	416.59 92.03 28.14	0.01% 0.00% 0.09% 0.20% 0.02% 0.01% 0.01% 0.13% 0.00% 0.39% 0.84% 0.23%	10,193.60 1,947.25 7,755.73 93.62 84.97 124.44 187.59 12,042.87 2,430.01 81.94 78.70 3,154.83 3,544.12 1,376.06 1,377.21 8,596.54 2,178.66 5,470.82 6.50 104.67	0.42% 0.19% 0.98% 0.22% 0.11% 0.05% 0.54% 0.72% 0.84% 0.10% 1.65% 0.92% 3.44% 0.25% 17.62% 0.86% 0.63% 1.61% 0.20% 0.75%	32.98 182.50 - 0.90 0.29 1,869.40 1.59 291.94 95.10 - 2.30 0.02 - 1,478.47 - 2,572.77	0.00% 0.02% 0.00% 0.00% 0.11% 0.00% 0.12% 0.00% 0.00% 0.27% 0.30%
Pollutants tracking and monitoring Environmental laboratory services Transportation, storage, mail services Unspecified at family level Mail and cargo transport Passenger transport Material packing and handling Storage Transport services Transportation repair or maintenanc Management and admin services Unspecified at family level Management advisory services Human resources services Legal services Real estate services Marketing and distribution Trade policy and services Business administration services Public relations and professional c Engineering and research services Unspecified at family level Professional engineering services Computer services Economics Statistics Manufacturing technologies Earth science services Information Technology Service Deli	7713 7714 7810 7811 7812 7813 7814 7818 8010 8011 8012 8013 8014 8015 8016 8017 8110 8111 8112 8113 8114 8115 8116	146.72 9.48 2,407,901.97 191,754.85 1,009,705.06 793,817.82 43,117.39 77,174.62 257,489.12 34,843.11 1,667,639.19 283,397.63 288,617.84 78,902.03 4,756.29 342,778.23 102,998.51 7,022.87 551,348.80 7,816.99 998,102.93 111,735.76 345,892.45 339,763.39 3,306.51 14,000.08 31,705.06	416.59 92.03 28.14	0.01% 0.00% 0.09% 0.20% 0.02% 0.01% 0.01% 0.13% 0.00% 0.39% 0.84% 0.23%	10,193.60 1,947.25 7,755.73 93.62 84.97 124.44 187.59 12,042.87 2,430.01 81.94 78.70 3,154.83 3,544.12 1,376.06 1,377.21 8,596.54 2,178.66 5,470.82 6.50 104.67 48.80 405.09 185.61	0.42% 0.19% 0.98% 0.22% 0.11% 0.05% 0.54% 0.72% 0.84% 0.10% 1.65% 0.92% 3.44% 0.25% 17.62% 0.86% 0.63% 1.61% 0.20% 0.75% 0.15% 11.16% 0.13%	32.98 182.50 - 0.90 0.29 1,869.40 1.59 291.94 95.10 - 2.30 0.02 - 1,478.47 - 3,005.41 - 2,572.77 - 2.93	0.00% 0.02% 0.00% 0.00% 0.11% 0.00% 0.12% 0.00% 0.27% 0.30% 0.76% 0.02%
Pollutants tracking and monitoring Environmental laboratory services Transportation, storage, mail services Unspecified at family level Mail and cargo transport Passenger transport Material packing and handling Storage Transport services Transport services Transportation repair or maintenanc Management and admin services Unspecified at family level Management advisory services Human resources services Legal services Real estate services Marketing and distribution Trade policy and services Business administration services Public relations and professional c Engineering and research services Unspecified at family level Professional engineering services Computer services Economics Statistics Manufacturing technologies Earth science services Information Technology Service Deli Biological science services	7713 7714 7810 7811 7812 7813 7814 7818 8010 8011 8012 8013 8014 8015 8016 8017	146.72 9.48 2,407,901.97 191,754.85 1,009,705.06 793,817.82 43,117.39 77,174.62 257,489.12 34.843.11 1,667,639.19 283,397.63 288,617.84 78,902.03 4,756.29 342,778.23 102,998.51 7,022.87 551,348.80 7,816.99 998,102.93 111,735.76 345,892.45 339,763.39 3,306.51 14,000.08 31,705.06 3,630.24 145,143.14 2,926.31	416.59 92.03 28.14 - 225.97 70.45 266.51 4.59 37.18 104.93 - 10.42 - 109.40 3,845.15 - 2,894.73 794.56 - 105.00 - 50.87	0.01% 0.00% 0.09% 0.20% 0.02% 0.01% 0.01% 0.01% 0.02% 0.39% 0.84% 0.23% 0.75%	10,193.60 1,947.25 7,755.73 93.62 84.97 124.44 187.59 12,042.87 2,430.01 81.94 78.70 3,154.83 3,544.12	0.42% 0.19% 0.98% 0.22% 0.11% 0.05% 0.54% 0.72% 0.84% 0.10% 1.65% 0.92% 3.44% 0.25% 17.62% 0.86% 0.63% 1.61% 0.20% 0.75% 0.15% 0.15% 11.16% 0.13% 6.71%	32.98 182.50 - 0.90 0.29 1,869.40 1.59 291.94 95.10 - 2.30 0.02 - 1,478.47 - 2,572.77 - 2.93 - 0.36 429.34	0.00% 0.02% 0.00% 0.00% 0.11% 0.00% 0.12% 0.00% 0.27% 0.30% 0.76% 0.02% 0.01% 0.30%
Pollutants tracking and monitoring Environmental laboratory services Transportation, storage, mail services Unspecified at family level Mail and cargo transport Passenger transport Material packing and handling Storage Transport services Transport services Transportation repair or maintenanc Management and admin services Unspecified at family level Management advisory services Human resources services Legal services Real estate services Marketing and distribution Trade policy and services Business administration services Public relations and professional c Engineering and research services Unspecified at family level Professional engineering services Computer services Economics Statistics Manufacturing technologies Earth science services Information Technology Service Deli Biological science services	7713 7714 7810 7811 7812 7813 7814 7818 8010 8011 8012 8013 8014 8015 8016 8017 8110 8111 8112 8113 8114 8115 8116	146.72 9.48 2,407,901.97 191,754.85 1,009,705.06 793,817.82 43,117.39 77,174.62 257,489.12 34,843.11 1,667,639.19 283,397.63 288,617.84 78,902.03 4,756.29 342,778.23 102,998.51 7,022.87 551,348.80 7,816.99 998,102.93 111,735.76 345,892.45 339,763.39 3,306.51 14,000.08 31,705.06 3,630.24 145,143.14 2,926.31 232,418.49	416.59 92.03 28.14 225.97 70.45 266.51 4.59 37.18 104.93 10.42 109.40 3,845.15 2,894.73 794.56 105.00 50.87	0.01% 0.00% 0.09% 0.20% 0.02% 0.01% 0.13% 0.00% 0.39% 0.84% 0.23% 0.75%	10,193.60 1,947.25 7,755.73 93.62 84.97 124.44 187.59 12,042.87 2,430.01 81.94 78.70 3,154.83 3,544.12 1,376.06 1,377.21 8,596.54 2,178.66 5,470.82 6.50 104.67 48.80 405.09 185.61	0.42% 0.19% 0.98% 0.22% 0.11% 0.05% 0.54% 0.72% 0.84% 0.10% 1.65% 0.92% 3.44% 0.25% 17.62% 0.86% 0.63% 1.61% 0.20% 0.75% 0.15% 11.16% 0.13%	32.98 182.50 - 0.90 0.29 1,869.40 1.59 291.94 95.10 - 2.30 0.02 - 1,478.47 - 2,572.77 - 2.93 - 0.36 429.34	0.00% 0.02% 0.00% 0.00% 0.11% 0.00% 0.12% 0.00% 0.27% 0.30% 0.76% 0.02%
Pollutants tracking and monitoring Environmental laboratory services Transportation, storage, mail services Unspecified at family level Mail and cargo transport Passenger transport Material packing and handling Storage Transport services Transportation repair or maintenanc Management and admin services Unspecified at family level Management advisory services Human resources services Legal services Real estate services Marketing and distribution Trade policy and services Business administration services Public relations and professional c Engineering and research services Computer services Economics Statistics Manufacturing technologies Earth science services Information Technology Service Deli Biological science services Editorial, design, graphic services Unspecified at family level	7713 7714 7810 7811 7812 7813 7814 7818 8010 8011 8012 8013 8014 8015 8016 8017 8110 8111 8112 8113 8114 8115 8116 8117	146.72 9.48 2,407,901,97 191,754.85 1,009,705.06 793,817.82 43,117.39 77,174.62 257,489.12 34,843.11 1,667,639.19 283,397.63 288,617.84 78,902.03 4,756.29 342,778.23 102,998.51 7,022.87 551,348.80 7,816.99 998,102.93 111,735.76 345,892.45 339,763.39 3,306.51 14,000.08 31,705.06 3,630.24 145,143.14 2,926.31 232,418.49 42,685.66	416.59 92.03 28.14	0.01% 0.00% 0.09% 0.20% 0.02% 0.01% 0.13% 0.00% 0.02% 0.39% 0.23% 0.75%	10,193.60 1,947.25 7,755.73 93.62 84.97 124.44 187.59 12,042.87 2,430.01 81.94 78.70 3,154.83 3,544.12 1,376.06 1,377.21 8,596.54 2,178.66 5,470.82 6.50 104.67 48.80 405.09 185.61 196.39 7,900.32	0.42% 0.19% 0.98% 0.22% 0.11% 0.05% 0.54% 0.72% 0.84% 0.10% 1.65% 0.92% 3.44% 0.25% 17.62% 0.86% 0.63% 1.61% 0.20% 0.75% 0.15% 11.16% 0.13% 6.71% 3.40%	32.98 182.50 - 0.90 0.29 1,869.40 1.59 291.94 95.10 - 2.30 0.02 - 1,478.47 - 2,572.77 - 2.93 0.36 429.34	0.00% 0.02% 0.00% 0.00% 0.11% 0.00% 0.12% 0.00% 0.27% 0.30% 0.76% 0.02% 0.01% 0.30%
Pollutants tracking and monitoring Environmental laboratory services Transportation, storage, mail services Unspecified at family level Mail and cargo transport Passenger transport Material packing and handling Storage Transport services Transportation repair or maintenanc Management and admin services Unspecified at family level Management advisory services Human resources services Legal services Real estate services Marketing and distribution Trade policy and services Business administration services Public relations and professional c Engineering and research services Unspecified at family level Professional engineering services Computer services Economics Statistics Manufacturing technologies Earth science services Information Technology Service Deli Biological science services Editorial, design, graphic services Unspecified at family level Advertising	7713 7714 7810 7811 7812 7813 7814 7818 8010 8011 8012 8013 8014 8015 8016 8017 8110 8111 8112 8113 8114 8115 8116 8117	146.72 9.48 2,407,901,97 191,754.85 1,009,705.06 793,817.82 43,117.39 77,174.62 257,489.12 34,843.11 1,667,639.19 283,397.63 288,617.84 78,902.03 4,756.29 342,778.23 102,998.51 7,022.87 551,348.80 7,816.99 988,102.93 111,735.76 345,892.45 339,763.39 3,306.51 14,000.08 31,705.06 3,630.24 145,143.14 2,926.31 232,418.49 42,685.66 8,931.13	416.59 92.03 28.14	0.01% 0.00% 0.09% 0.20% 0.02% 0.01% 0.13% 0.00% 0.39% 0.84% 0.23% 0.75% 0.04%	10,193.60 1,947.25 7,755.73 93.62 84.97 124.44 187.59 12,042.87 2,430.01 81.94 78.70 3,154.83 3,544.12 1,376.06 1,377.21 8,596.54 2,178.66 5,470.82 6.50 104.67 48.80 405.09 185.61 196.39 7,900.32	0.42% 0.19% 0.98% 0.22% 0.11% 0.05% 0.54% 0.72% 0.84% 0.10% 1.65% 0.92% 3.44% 0.25% 17.62% 0.86% 0.63% 1.61% 0.20% 0.75% 0.15% 11.16% 0.13% 6.71% 3.40%	32.98 182.50 - 0.90 0.29 1,869.40 1.59 291.94 95.10 - 2.30 0.02 - 1,478.47 - 2,572.77 - 2.93 - 0.36 429.34 - 255.51	0.00% 0.00% 0.00% 0.11% 0.00% 0.12% 0.00% 0.12% 0.00% 0.27% 0.30% 0.76% 0.02% 0.01% 0.30% 0.11% 0.24%
Pollutants tracking and monitoring Environmental laboratory services Transportation, storage, mail services Unspecified at family level Mail and cargo transport Passenger transport Material packing and handling Storage Transport services Transportation repair or maintenanc Management and admin services Unspecified at family level Management advisory services Human resources services Legal services Real estate services Marketing and distribution Trade policy and services Business administration services Public relations and professional c Engineering and research services Unspecified at family level Professional engineering services Computer services Economics Statistics Manufacturing technologies Earth science services Information Technology Service Deli Biological science services Unspecified at family level Advertising Writing and translations	7713 7714 7810 7811 7812 7813 7814 7818 8010 8011 8012 8013 8014 8015 8016 8017 8111 8112 8113 8114 8115 8116 8117	146.72 9.48 2,407,901.97 191,754.85 1,009,705.06 793,817.82 43,117.39 77,174.62 257,489.12 34,843.11 1,667,639.19 283,397.63 288,617.84 78,902.03 4,756.29 342,778.23 102,998.51 7,022.87 551,348.80 7.816.99 998,102.93 111,735.76 345,892.45 339,763.39 3,306.51 14,000.08 31,705.06 3,630.24 145,143.14 2,926.31 232,418.49 42,685.66 8,931.13 98,833.24	416.59 92.03 28.14	0.01% 0.00% 0.09% 0.20% 0.02% 0.01% 0.13% 0.00% 0.02% 0.39% 0.23% 0.75%	10,193.60 1,947.25 7,755.73 93.62 84.97 124.44 187.59 12,042.87 2,430.01 81.94 78.70 3,154.83 3,544.12 1,376.06 1,377.21 8,596.54 2,178.66 5,470.82 6.50 104.67 48.80 405.09 185.61 196.39 7,900.32 60.58 1,297.21	0.42% 0.19% 0.98% 0.22% 0.11% 0.05% 0.54% 0.72% 0.84% 0.10% 1.65% 0.92% 3.44% 0.25% 17.62% 0.86% 0.63% 1.61% 0.20% 0.75% 0.15% 11.16% 0.13% 6.71% 3.40%	32.98 182.50 - 0.90 0.29 1,869.40 1.59 291.94 95.10 - 2.30 0.02 - 1,478.47 - 2,572.77 - 2.93 - 0.36 429.34 - 255.51 - 21.56 48.30	0.00% 0.02% 0.00% 0.00% 0.11% 0.00% 0.12% 0.00% 0.27% 0.30% 0.76% 0.02% 0.01% 0.30% 0.11%
Pollutants tracking and monitoring Environmental laboratory services Transportation, storage, mail services Unspecified at family level Mail and cargo transport Passenger transport Material packing and handling Storage Transport services Transportation repair or maintenanc Management and admin services Unspecified at family level Management advisory services Human resources services Legal services Real estate services Marketing and distribution Trade policy and services Business administration services Public relations and professional c Engineering and research services Unspecified at family level Professional engineering services Computer services Economics Statistics Manufacturing technologies Earth science services Information Technology Service Deli Biological science services Unspecified at family level Advertising Writing and translations Reproduction services	7713 7714 7810 7811 7812 7813 7814 7818 8010 8011 8012 8013 8014 8015 8016 8017 8111 8112 8113 8114 8115 8116 8117	146.72 9.48 2,407,901.97 191,754.85 1,009,705.06 793,817.82 43,117.39 77,174.62 257,489.12 34,843.11 1,667,639.19 283,397.63 288,617.84 78,902.03 4,756.29 342,778.23 342,778.23 3102,998.51 7,022.87 551,348.80 7,816.99 998,102.93 111,735.76 345,892.45 339,763.39 3,306.51 14,000.08 31,705.06 3,630.24 145,143.14 2,926.31 232,418.49 42,685.68 8,931.13 98,833.24 61,317.45	416.59 92.03 28.14 225.97 70.45 266.51 4.59 37.18 104.93 10.42 109.40 3,845.15 2,894.73 794.56 105.00 50.87 363.99 119.54 129.76	0.01% 0.00% 0.09% 0.20% 0.02% 0.01% 0.01% 0.13% 0.00% 0.39% 0.84% 0.23% 0.75% 0.04% 0.16% 1.34% 0.13%	10,193.60 1,947.25 7,755.73 93.62 84.97 124.44 187.59 12,042.87 2,430.01 81.94 78.70 3,154.83 3,544.12	0.42% 0.19% 0.98% 0.22% 0.11% 0.05% 0.54% 0.72% 0.84% 0.10% 1.65% 0.92% 3.44% 0.25% 17.62% 0.86% 0.63% 1.61% 0.20% 0.75% 0.15% 0.15% 11.16% 0.13% 6.71% 3.40%	32.98 182.50 	0.00% 0.02% 0.00% 0.00% 0.11% 0.00% 0.10% 0.10% 0.00% 0.27% 0.30% 0.76% 0.02% 0.01% 0.30% 0.11% 0.24% 0.05%
Pollutants tracking and monitoring Environmental laboratory services Transportation, storage, mail services Unspecified at family level Mail and cargo transport Passenger transport Material packing and handling Storage Transport services Transport services Transportation repair or maintenanc Management and admin services Unspecified at family level Management advisory services Human resources services Legal services Real estate services Marketing and distribution Trade policy and services Business administration services Public relations and professional c Engineering and research services Unspecified at family level Professional engineering services Computer services Economics Statistics Manufacturing technologies Earth science services Information Technology Service Deli Biological science services Unspecified at family level Advertising Writing and translations Reproduction services Photographic services	7713 7714 7810 7811 7812 7813 7814 7818 8010 8011 8012 8013 8014 8015 8016 8017 8111 8112 8113 8114 8115 8116 8117	146.72 9.48 2,407,901.97 191,754.85 1,009,705.06 793,817.82 43,117.39 77,174.62 257,489.12 34.843.11 1,667,639.19 283,397.63 288,617.84 78,902.03 4,756.29 342,778.23 102,998.51 7,022.87 551,348.80 7,816.99 998,102.93 111,735.76 345,892.45 339,763.39 3,306.51 14,000.08 31,705.06 3,630.24 145,143.14 2,926.31 232,418.49 42,685.66 8,931.13 98,833.24 61,317.45 6,088.30	416.59 92.03 28.14 225.97 70.45 266.51 4.59 37.18 104.93 10.42 109.40 3,845.15 2,894.73 794.56 105.00 50.87 363.99 119.54 129.76 57.37	0.01% 0.00% 0.09% 0.20% 0.02% 0.01% 0.01% 0.13% 0.00% 0.39% 0.84% 0.23% 0.75% 0.04% 0.16% 1.34% 0.13% 0.94%	10,193.60 1,947.25 7,755.73 93.62 84.97 124.44 187.59 12,042.87 2,430.01 81.94 78.70 3,154.83 3,544.12 1,376.06 1,377.21 8,596.54 2,178.66 5,470.82 6.50 104.67 48.80 405.09 185.61 196.39 7,900.32 60.58 1,297.21 5,112.83 1,180.76	0.42% 0.19% 0.98% 0.22% 0.11% 0.05% 0.54% 0.72% 0.84% 0.10% 1.65% 0.92% 3.44% 0.25% 17.62% 0.86% 0.63% 1.61% 0.20% 0.75% 0.15% 0.15% 0.13% 6.71% 3.40%	32.98 182.50 	0.00% 0.02% 0.00% 0.00% 0.11% 0.00% 0.12% 0.00% 0.27% 0.30% 0.76% 0.02% 0.02% 0.30% 0.11% 0.24% 0.05% 0.15%
Pollutants tracking and monitoring Environmental laboratory services Transportation, storage, mail services Unspecified at family level Mail and cargo transport Passenger transport Material packing and handling Storage Transport services Transportation repair or maintenanc Management and admin services Unspecified at family level Management advisory services Human resources services Legal services Real estate services Marketing and distribution Trade policy and services Business administration services Public relations and professional c Engineering and research services Computer services Economics Statistics Manufacturing technologies Earth science services Information Technology Service Deli Biological science services Unspecified at family level Advertising Writing and translations Reproduction services Photographic services Graphic design	7713 7714 7810 7811 7812 7813 7814 7818 8010 8011 8012 8013 8014 8015 8016 8017 8110 8111 8112 8113 8114 8115 8116 8117	146.72 9.48 2,407,901,97 191,754.85 1,009,705.06 793,817.82 43,117.39 77,174.62 257,489.12 34,843.11 1,667,639.19 283,397.63 288,617.84 78,902.03 4,756.29 342,778.23 102,998.51 7,022.87 551,348.80 7,816.99 998,102.93 111,735.76 345,892.45 339,763.39 3,306.51 14,000.08 31,705.06 3,630.24 145,143.14 2,926.31 232,418.49 42,685.66 8,931.13 98,833.24 61,317.45 6,088.30 14,008.37	416.59 92.03 28.14 225.97 70.45 266.51 4.59 37.18 104.93 10.42 109.40 3,845.15 2,894.73 794.56 105.00 50.87 363.99 119.54 129.76	0.01% 0.00% 0.09% 0.20% 0.02% 0.01% 0.01% 0.13% 0.00% 0.39% 0.84% 0.23% 0.75% 0.04% 0.16% 1.34% 0.13%	10,193.60 1,947.25 7,755.73 93.62 84.97 124.44 187.59 12,042.87 2,430.01 81.94 78.70 3,154.83 3,544.12 1,376.06 1,377.21 8,596.54 2,178.66 5,470.82 6.50 104.67 48.80 405.09 185.61 196.39 7,900.32 60.58 1,297.21 5,112.83 1,180.76 173.33	0.42% 0.19% 0.98% 0.22% 0.11% 0.05% 0.54% 0.72% 0.84% 0.10% 1.65% 0.92% 3.44% 0.25% 17.62% 0.86% 1.61% 0.20% 0.75% 0.15% 11.16% 0.13% 6.71% 3.40% 0.68% 1.31% 8.34% 19.39% 1.24%	32.98 182.50 	0.00% 0.02% 0.00% 0.00% 0.11% 0.00% 0.10% 0.10% 0.00% 0.27% 0.30% 0.76% 0.02% 0.01% 0.30% 0.11% 0.24% 0.05%
Pollutants tracking and monitoring Environmental laboratory services Transportation, storage, mail services Unspecified at family level Mail and cargo transport Passenger transport Material packing and handling Storage Transport services Transport services Transportation repair or maintenanc Management and admin services Unspecified at family level Management advisory services Human resources services Legal services Real estate services Marketing and distribution Trade policy and services Business administration services Public relations and professional c Engineering and research services Unspecified at family level Professional engineering services Computer services Economics Statistics Manufacturing technologies Earth science services Information Technology Service Deli Biological science services Unspecified at family level Advertising Writing and translations Reproduction services Photographic services	7713 7714 7810 7811 7812 7813 7814 7818 8010 8011 8012 8013 8014 8015 8016 8017 8111 8112 8113 8114 8115 8116 8117	146.72 9.48 2,407,901.97 191,754.85 1,009,705.06 793,817.82 43,117.39 77,174.62 257,489.12 34.843.11 1,667,639.19 283,397.63 288,617.84 78,902.03 4,756.29 342,778.23 102,998.51 7,022.87 551,348.80 7,816.99 998,102.93 111,735.76 345,892.45 339,763.39 3,306.51 14,000.08 31,705.06 3,630.24 145,143.14 2,926.31 232,418.49 42,685.66 8,931.13 98,833.24 61,317.45 6,088.30	416.59 92.03 28.14 225.97 70.45 266.51 4.59 37.18 104.93 10.42 109.40 3,845.15 2,894.73 794.56 105.00 50.87 363.99 119.54 129.76 57.37	0.01% 0.00% 0.09% 0.20% 0.02% 0.01% 0.13% 0.00% 0.02% 0.02% 0.04% 0.44% 0.16% 0.13% 0.94% 0.41%	10,193.60 1,947.25 7,755.73 93.62 84.97 124.44 187.59 12,042.87 2,430.01 81.94 78.70 3,154.83 3,544.12 1,376.06 1,377.21 8,596.54 2,178.66 5,470.82 6.50 104.67 48.80 405.09 185.61 196.39 7,900.32 60.58 1,297.21 5,112.83 1,180.76 173.33 75.60	0.42% 0.19% 0.98% 0.22% 0.11% 0.05% 0.54% 0.72% 0.84% 0.10% 1.65% 0.92% 3.44% 0.25% 17.62% 0.86% 0.63% 1.61% 0.20% 0.75% 0.15% 0.15% 0.13% 6.71% 3.40%	32.98 182.50 	0.00% 0.02% 0.00% 0.00% 0.11% 0.00% 0.12% 0.00% 0.27% 0.30% 0.76% 0.02% 0.02% 0.30% 0.11% 0.24% 0.05% 0.15%
Pollutants tracking and monitoring Environmental laboratory services Transportation, storage, mail services Unspecified at family level Mail and cargo transport Passenger transport Material packing and handling Storage Transport services Transportation repair or maintenanc Management and admin services Unspecified at family level Management advisory services Human resources services Legal services Real estate services Marketing and distribution Trade policy and services Business administration services Public relations and professional c Engineering and research services Computer services Economics Statistics Manufacturing technologies Earth science services Information Technology Service Deli Biological science services Editorial, design, graphic services Unspecified at family level Advertising Writing and translations Reproduction services Photographic services Graphic design Professional artists and performers	7713 7714 7810 7811 7812 7813 7814 7818 8010 8011 8012 8013 8014 8015 8016 8017 8110 8111 8112 8113 8114 8115 8116 8117	146.72 9.48 2,407,901,97 191,754.85 1,009,705.06 793,817.82 43,117.39 77,174.62 257,489.12 34,843.11 1,667,639.19 283,397.63 288,617.84 78,902.03 4,756.29 342,778.23 102,998.51 7,022.87 551,348.80 7.816.99 998,102.93 111,735.76 345,892.45 339,763.39 3,306.51 14,000.08 31,705.06 3,630.24 145,143.14 2,926.31 232,418.49 42,685.66 8,931.13 98,833.24 61,317.45 6,088.30 14,008.37 554.35	10.42 109.40 3,845.15 2,894.73 794.56 105.00 50.87 363.99 119.54 129.76 57.37 57.32	0.01% 0.00% 0.09% 0.20% 0.02% 0.01% 0.01% 0.13% 0.00% 0.39% 0.84% 0.23% 0.75% 0.04% 0.16% 1.34% 0.13% 0.94%	10,193.60 1,947.25 7,755.73 93.62 84.97 124.44 187.59 12,042.87 2,430.01 81.94 78.70 3,154.83 3,544.12 1,376.06 1,377.21 8,596.54 2,178.66 5,470.82 6.50 104.67 48.80 405.09 185.61 196.39 7,900.32 60.58 1,297.21 5,112.83 1,180.76 173.33	0.42% 0.19% 0.98% 0.22% 0.11% 0.05% 0.54% 0.72% 0.84% 0.10% 1.65% 0.92% 3.44% 0.25% 17.62% 0.86% 0.63% 1.61% 0.20% 0.75% 0.15% 1.116% 0.13% 6.71% 3.40% 0.68% 1.31% 8.34% 1.939% 1.24% 13.64%	32.98 182.50 	0.00% 0.00% 0.00% 0.00% 0.11% 0.00% 0.12% 0.00% 0.27% 0.30% 0.76% 0.02% 0.01% 0.30% 0.11% 0.24% 0.05% 0.15% 1.26%
Pollutants tracking and monitoring Environmental laboratory services Transportation, storage, mail services Unspecified at family level Mail and cargo transport Passenger transport Material packing and handling Storage Transport services Transportation repair or maintenanc Management and admin services Unspecified at family level Management advisory services Human resources services Legal services Real estate services Marketing and distribution Trade policy and services Business administration services Public relations and professional c Engineering and research services Computer services Economics Statistics Manufacturing technologies Earth science services Information Technology Service Deli Biological science services Unspecified at family level Advertising Writing and translations Reproduction services Photographic services Graphic design Professional artists and performers Public sector related services	7713 7714 7810 7811 7812 7813 7814 7818 8010 8011 8012 8013 8014 8015 8016 8017 8110 8111 8112 8113 8114 8115 8116 8117	146.72 9.48 2,407,901,97 191,754.85 1,009,705.06 793,817.82 43,117.39 77,174.62 257,489.12 34,843.11 1,667,639.19 283,397.63 288,617.84 78,902.03 4,756.29 342,778.23 102,998.51 7,022.87 551,348.80 7.816.99 998,102.93 111,735.76 345,892.45 339,763.39 3,306.51 14,000.08 31,705.06 3,630.24 145,143.14 2,926.31 232,418.49 42,685.66 8,931.13 98,833.24 61,317.45 6,088.30 14,008.37 554.35	10.42 109.40 3,845.15 2,894.73 794.56 105.00 50.87 363.99 119.54 129.76 57.37 57.32	0.01% 0.00% 0.09% 0.20% 0.02% 0.01% 0.13% 0.00% 0.02% 0.02% 0.04% 0.44% 0.16% 0.13% 0.94% 0.41%	10,193.60 1,947.25 7,755.73 93.62 84.97 124.44 187.59 12,042.87 2,430.01 81.94 78.70 3,154.83 3,544.12 1,376.06 1,377.21 8,596.54 2,178.66 5,470.82 6.50 104.67 48.80 405.09 185.61 196.39 7,900.32 60.58 1,297.21 5,112.83 1,180.76 173.33 75.60	0.42% 0.19% 0.98% 0.22% 0.11% 0.05% 0.54% 0.72% 0.84% 0.10% 1.65% 0.92% 3.44% 0.25% 17.62% 0.86% 0.63% 1.61% 0.20% 0.75% 0.15% 1.116% 0.13% 6.71% 3.40% 0.68% 1.31% 8.34% 1.939% 1.24% 13.64%	32.98 182.50 - 0.90 0.29 1,869.40 1.59 291.94 95.10 - 2.30 0.02 - 1,478.47 - 2,572.77 - 2.93 - 0.36 429.34 - 255.51 - 21.56 48.30 - 8.99 176.66 - 361.10	0.00% 0.00% 0.00% 0.00% 0.11% 0.00% 0.12% 0.00% 0.27% 0.30% 0.76% 0.02% 0.01% 0.30% 0.11% 0.24% 0.05% 0.15% 1.26%



Spend at family level (Thousand USD)	Family	Total	UNECA	%	UNESCO	%	UNFCCC	%
Telecommunications media services	8311	73,284.41	364.13	0.50%	2,231.74	3.05%	308.28	0.42%
Information services	8312	16,207.33	147.55	0.91%	270.55	1.67%	31.47	0.19%
Financial and insurance services		202,415.66	24.69	0.01%	2,374.83	1.17%	170.40	0.08%
Unspecified at family level		23,909.39	-		-		-	
Development finance	8410	49,108.25	-		6.23	0.01%	-	
Accounting and bookkeeping services	8411	38,404.14	10.70	0.03%	538.21	1.40%	-	
Banking and investment	8412	28,171.04	-		50.14	0.18%	3.37	0.01%
Insurance and retirement services	8413	62,498.52	13.99	0.02%	1,780.25	2.85%	167.02	0.27%
Credit agencies	8414	324.32		0.0404	-	2 222/	-	0.0404
Healthcare services		478,362.89	25.08	0.01%	1,588.59	0.33%	55.04	0.01%
Unspecified at family level	0540	1,409.84	-		-	0.000/	12.17	0.86%
Comprehensive health services	8510	444,150.32	-		114.92 1.086.15	0.03%	-	
Disease prevention and control Medical practice	8511 8512	5,290.95	25.08	0.11%	7.95	20.53% 0.03%	42.87	0.18%
Medical science research and experi	8513	23,467.81 879.88	25.06	0.1170	379.57	43.14%	42.07	0.1070
Food and nutrition services	8515	2,766.24	-		319.31	43.1470	-	
Medical Surgical Equipment Maintena	8516	305.39					<u>-</u>	
Death and dying support services	8517	81.59	_		_		_	
Diagnoses of infectious and parasit	8521	10.44	_		_		_	
Diagnoses of diseases of the muscul	8537	0.43	_		_		_	
Education and training services	000.	174,733.74	-		22,497.55	12.88%	249.75	0.14%
Unspecified at family level		9,345.89	-		-		52.38	0.56%
Vocational training	8610	104,235.73	-		7,105.05	6.82%	167.84	0.16%
Alternative educational systems	8611	3,275.93	-		476.88	14.56%	29.53	0.90%
Educational institutions	8612	1,090.71	-		392.21	35.96%	-	
Specialized educational services	8613	43,760.81	-		2,499.84	5.71%	-	
Educational facilities	8614	13,024.67	-		12,023.56	92.31%	-	
Travel, food and lodging		265,967.52	221.93	0.08%	5,825.05	2.19%	587.54	0.22%
Unspecified at family level		39,073.70	-		-		27.72	0.07%
Restaurants and catering	9010	37,893.50	72.92	0.19%	2,103.48	5.55%	157.43	0.42%
Hotels and lodging and meeting faci	9011	132,490.21	149.01	0.11%	3,301.47	2.49%	342.68	0.26%
Travel facilitation	9012	55,095.82	-		211.51	0.38%	59.72	0.11%
Performing arts	9013	5.25	-		5.25	100.00%	-	
Commercial sports	9014	55.43	-		55.43	100.00%	-	
Entertainment services	9015	1,353.61		0.000/	147.90	10.93%	-	
Personal and domestic services		2,032.94	5.99	0.29%	15.83	0.78%	-	
Unspecified at family level	0440	0.99	-		1.00	0.440/	-	
Personal appearance	9110	31.71	-	0.200/	1.00	3.14%	-	
Domestic and personal assistance	9111	2,000.24	5.99 142.95	0.30%	14.84	0.74%	25.28	0.00%
Public order and security services Unspecified at family level		513,287.39 25,035.97	142.95	0.03%	2,663.89	0.52%	25.20	0.00%
Public order and safety	9210	9,079.72	-		-		25.19	0.28%
Military services and national defe	9211	122,869.14					20.10	0.2070
Security and personal safety	9212	356,302.56	142.95	0.04%	2,663.89	0.75%	0.09	0.00%
Politics and civic affairs services	02 12	240,768.64	-	0.0470	9,751.60	4.05%	-	0.0070
Unspecified at family level		1,655.45	_		-	11.0070	_	
Political systems and institutions	9310	553.03	_		68.75	12.43%	_	
Socio political conditions	9311	1,119.00	_		-	12.1070	_	
International relations	9312	55,400.89	-		91.27	0.16%	-	
Humanitarian aid and relief	9313	89,365.08	-		457.76	0.51%	-	
Community and social services	9314	47,051.16	-		9,034.61	19.20%	-	
Public administration and finance s	9315	42,121.94	-		92.40	0.22%	-	
Taxation	9316	919.60	-		6.82	0.74%	-	
Trade policy and regulation	9317	2,582.49	-		_		-	
Organizations and clubs		17,936.73	-		14.97	0.08%	-	
Unspecified at family level		78.50	-		-		-	
Work related organizations	9410	7,641.59	-		10.07	0.13%	-	
Civic organizations and association	9413	10,216.64	-		4.90	0.05%	-	
Land, building and structures		179,993.16	-		172.57	0.10%	-	
Land parcels	9510	348.53	-		-		-	
Dawes are and buildings and admirations	9512	28,768.88	-		125.44	0.44%	-	
Permanent buildings and structures								
Portable buildings and structures Prefabricated buildings and structu	9513 9514	19,516.05 131,359.69	-		- 47.13	0.04%	-	



Spend at family level (Thousand USD)	Family	Total	UNFPA	%	UNHCR	%	UNICEF	%
Live plant and animal material	I CITILITY	98,196.63	UNITA	/0	47.82	0.05%	ONICL	
			•		47.02	0.05%	•	
Unspecified at family level		921.95	-		-	2 4 2 2 4	-	
Live animals	1010	10,284.51	-		16.24	0.16%	-	
Animal feed	1012	7,221.51	-		31.58	0.44%	-	
Animal containment and habitats	1013	825.96	-		-		-	
Seeds and bulbs and seedlings and c	1015	43,867.21	-		-		-	
Floriculture and silviculture produ	1016	1,690.95	_		_		_	
Fertilizers and plant nutrients and	1017	9,598.25			_		_	
			-		-			
Pest control products	1019	23,772.78	-		-		-	
Live plants of high species or vari	1021	6.80	-		-		-	
Fresh cut floral bouquets	1034	6.70	-		-		-	
Mineral and textile materials		11,753.55						
Unspecified at family level		118.66	_					
Minerals and ores and metals	1110	135.91						
Earth and stone	1111							
		7,158.98	-		-		-	
Non edible plant and forestry produ	1112	3,813.19	-		-		-	
Non edible animal products	1113	42.63	-		-		-	
Fibers and threads and yarns	1115	216.13	-		-		-	
Fabrics and leather materials	1116	227.92	_		-		_	
Allovs	1117	40.12						
	1117				202.04	E 040/		
Chemicals		6,121.91	-		362.04	5.91%	-	
Unspecified at family level		1,224.27	-		-		-	
Explosive materials	1213	410.88	-		-		-	
Elements and gases	1214	1,437.33	-		-		-	
Additives	1216	2,494.95	_		_			
Colorants	1217	15.81						
			-		200.04	00.070/	-	
Waxes and oils	1218	362.50	-		362.04	99.87%	-	
Solvents	1219	3.90	-		-		-	
Compounds and mixtures	1235	172.05	-		-		-	
Pharmaceutical drug precursors	1236	0.23	-		-		-	
Resin, rubber, elastomeric material		377.45	-					_
Unspecified at family level		2.42						
	4040		-		-		-	
Rubber and elastomers	1310	0.65	-		-		-	
Resins and rosins and other resin d	1311	374.38	-		-			
Paper materials and products		12,187.56						
Paper materials	1410	348.52	-		-		-	
Paper products	1411	10,950.17	_		_		_	
Industrial use papers	1412	888.87						
	1412		-		40.000.00	0.050/	==40.40	4.040/
Fuels and lubricants etc.		589,861.70	-		40,972.33	6.95%	7,740.12	1.31%
Unspecified at family level		9,551.15	-		-		7,740.12	81.04%
Fuels	1510	576,465.59	-		40,967.04	7.11%	-	
Gaseous fuels and additives	1511	573.90	-		_		-	
Lubricants and oils and greases and	1512	3,271.06	_		5.30	0.16%	-	
Mining and well drilling equipment	1012	4,659.57	-		-	0.1070	_	
	0040							
Mining and quarrying machinery and	2010	2,245.34	-		-		-	
Well drilling and operation equipme	2011	1,076.66	-		-		-	
Oil and gas drilling and exploratio	2012	1,284.00	-		-		-	
Oil and gas operating and productio	2014	53.57	-		-		-	
Farming, fishing equipment		39,964.17			_		_	
Agricultural and forestry and lands	2110	33,917.90	-		-		-	
Fishing and aquaculture equipment	2111	6,046.27	-		-		-	
Building and construction machinery		8,643.38	-		-		•	
Unspecified at family level		2,895.63	-		-		-	
Heavy construction machinery and eq	2210	5,747.75	-		-		_	
Industrial manufacturing machinery		13,384.46	_		2,294.18	17.14%		
Unspecified at family level		159.70			2,237.10	17.17/0	_	
	0040		-		-		-	
Raw materials processing machinery	2310	2,339.02	-		-		-	
Textile and fabric machinery and ac	2312	1,343.84	-		536.58	39.93%	-	
Lapidary machinery and equipment	2313	51.89	-		-		-	
Leatherworking repairing machinery	2314	1,743.36	-		1,739.84	99.80%	-	
Industrial process machinery and eq	2315	903.03	_		,		_	
Foundry machines and equipment and	2316	27.39						
			-		-		-	
Industrial food and beverage equipm	2318	1,529.63	-		-		-	
Mixers and their parts and accessor	2319	100.08	-		-		-	
Mass transfer equipment	2320	418.07	-		-		-	
Electronic manufacturing machinery	2321	4.31	-		-		-	
Sawmilling and lumber processing ma	2323	56.40	-				_	
Metal cutting machinery and accesso	2324	952.08	_		17.76	1.86%		
			-		17.70	1.00%		
Metal forming machinery and accesso	2325	1,049.87	-		-		-	
	0007				_		_	
Welding and soldering and brazing m	2327	440.76	-					
Welding and soldering and brazing m Metal treatment machinery	2327 2328	440.76 47.86	-		-		-	
			- - -		- -		-	
Metal treatment machinery Industrial machine tools	2328 2329	47.86 2,111.36	=		-		-	
Metal treatment machinery Industrial machine tools Wire machinery and equipment	2328	47.86 2,111.36 105.82	- - -		- - -	12 44%	-	
Metal treatment machinery Industrial machine tools Wire machinery and equipment Material handling machinery	2328 2329	47.86 2,111.36 105.82 73,549.32			9,146.00	12.44%	-	
Metal treatment machinery Industrial machine tools Wire machinery and equipment Material handling machinery Unspecified at family level	2328 2329 2330	47.86 2,111.36 105.82 73,549.32 9,779.97	-		9,146.00		-	
Metal treatment machinery Industrial machine tools Wire machinery and equipment Material handling machinery Unspecified at family level Material handling machinery and equ	2328 2329 2330 2410	47.86 2,111.36 105.82 73,549.32 9,779.97 12,764.47			9,146.00 - 414.98	3.25%		
Metal treatment machinery Industrial machine tools Wire machinery and equipment Material handling machinery Unspecified at family level	2328 2329 2330	47.86 2,111.36 105.82 73,549.32 9,779.97	-		9,146.00		-	
Metal treatment machinery Industrial machine tools Wire machinery and equipment Material handling machinery Unspecified at family level Material handling machinery and equ Containers and storage	2328 2329 2330 2410	47.86 2,111.36 105.82 73,549.32 9,779.97 12,764.47 33,147.96	-		9,146.00 - 414.98	3.25%		
Metal treatment machinery Industrial machine tools Wire machinery and equipment Material handling machinery Unspecified at family level Material handling machinery and equ Containers and storage Packaging materials	2328 2329 2330 2410 2411 2412	47.86 2,111.36 105.82 73,549.32 9,779.97 12,764.47 33,147.96 4,835.04	-		9,146.00 - 414.98 8,713.31	3.25% 26.29%		
Metal treatment machinery Industrial machine tools Wire machinery and equipment Material handling machinery Unspecified at family level Material handling machinery and equ Containers and storage Packaging materials Industrial refrigeration	2328 2329 2330 2410 2411 2412 2413	47.86 2,111.36 105.82 73,549.32 9,779.97 12,764.47 33,147.96 4,835.04 6,823.96	-		9,146.00 - 414.98	3.25%		
Metal treatment machinery Industrial machine tools Wire machinery and equipment Material handling machinery Unspecified at family level Material handling machinery and equ Containers and storage Packaging materials Industrial refrigeration Packing supplies	2328 2329 2330 2410 2411 2412	47.86 2,111.36 105.82 73,549.32 9,779.97 12,764.47 33,147.96 4,835.04 6,823.96 6.197.92	- - - - - - - - -	1,000	9,146.00 - 414.98 8,713.31 - 17.70	3.25% 26.29% 0.26%	- - -	// 0.00
Metal treatment machinery Industrial machine tools Wire machinery and equipment Material handling machinery Unspecified at family level Material handling machinery and equ Containers and storage Packaging materials Industrial refrigeration Packing supplies Motor vehicles and parts	2328 2329 2330 2410 2411 2412 2413	47.86 2,111.36 105.82 73,549.32 9,779.97 12,764.47 33,147.96 4,835.04 6,823.96 6.197.92 373,728.80	-	1.89%	9,146.00 - 414.98 8,713.31	3.25% 26.29%	- - - 44,507.11	
Metal treatment machinery Industrial machine tools Wire machinery and equipment Material handling machinery Unspecified at family level Material handling machinery and equ Containers and storage Packaging materials Industrial refrigeration Packing supplies Motor vehicles and parts Unspecified at family level	2328 2329 2330 2410 2411 2412 2413 2414	47.86 2,111.36 105.82 73,549.32 9,779.97 12,764.47 33,147.96 4,835.04 6,823.96 6.197.92	- - - - - - - - 7,078.81		9,146.00 414.98 8,713.31 17.70 40,877.30	3.25% 26.29% 0.26% 10.94%	- - -	
Metal treatment machinery Industrial machine tools Wire machinery and equipment Material handling machinery Unspecified at family level Material handling machinery and equ Containers and storage Packaging materials Industrial refrigeration Packing supplies Motor vehicles and parts	2328 2329 2330 2410 2411 2412 2413	47.86 2,111.36 105.82 73,549.32 9,779.97 12,764.47 33,147.96 4,835.04 6,823.96 6.197.92 373,728.80	- - - - - - - - -	1.89%	9,146.00 - 414.98 8,713.31 - 17.70	3.25% 26.29% 0.26%	- - - 44,507.11	
Metal treatment machinery Industrial machine tools Wire machinery and equipment Material handling machinery Unspecified at family level Material handling machinery and equ Containers and storage Packaging materials Industrial refrigeration Packing supplies Motor vehicles and parts Unspecified at family level	2328 2329 2330 2410 2411 2412 2413 2414	47.86 2,111.36 105.82 73,549.32 9,779.97 12,764.47 33,147.96 4,835.04 6,823.96 6,197.92 373,728.80 44,507.11	- - - - - - - - 7,078.81		9,146.00 414.98 8,713.31 17.70 40,877.30	3.25% 26.29% 0.26% 10.94%	- - - 44,507.11	11.91% 100.00%



Spend at family level (Thousand USD)	Family	Total	UNFPA	%	UNHCR	%	UNICEF	%
Aircraft	2513	250.72	-		-		-	
Spacecraft	2515	0.79	-		-		-	
Non motorized cycles Transportation components and syste	2516 2517	946.23 34,571.66	- 756.46	2.19%	16.27 6,046.40	1.72% 17.49%	-	
Vehicle bodies and trailers	2517	1,366.60	750.40	2.1970	0,040.40	17.4970	-	
Transportation services equipment	2519	3,046.73	-		-		-	
Aerospace systems and components an	2520	9.47			-		-	
Power generation machinery		121,006.93 3,59	1,234.15	1.02%	13,156.53	10.87%	-	
Unspecified at family level Power sources	2610	24,359.32	-		278.50	1.14%	-	
Batteries and generators and kineti	2611	55,828.49	452.21	0.81%	11,446.28	20.50%	-	
Electrical wire and cable and harne	2612	9,549.62	781.94	8.19%	1,431.75	14.99%	-	
Power generation	2613	29,652.26	-		-		-	
Atomic and nuclear energy machinery Tools and general machinery	2614	1,613.66 113,917,45			2,899.90	2.55%	91,029.25	79.91%
Unspecified at family level		91,029.25			2,099.90	2.55 /0	91,029.25	100.00%
Hand tools	2711	21,568.71	-		2,899.90	13.44%	-	
Hydraulic machinery and equipment	2712	733.79	-		-		-	
Pneumatic machinery and equipment Automotive specialty tools	2713 2714	99.29 486.40	-		-		-	
Structures, construction components	27 14	197,255.78	<u> </u>		69,385.38	35.18%	26,622.26	13.50%
Unspecified at family level		86,660.48	-		-	00.1070	26,622.26	30.72%
Structural components and basic sha	3010	7,847.39	-		2,259.03	28.79%	· -	
Concrete and cement and plaster	3011	8,280.84	-		3,939.45	47.57%	-	
Roads and landscape Structural building products	3012 3013	6,096.48 16,267.37	-		10 126 76	62.31%	-	
Insulation	3014	434.72	-		10,136.76 156.87	36.08%	-	
Exterior finishing materials	3015	7,808.69	-		3,714.78	47.57%	-	
Interior finishing materials	3016	1,966.43	-		6.07	0.31%	-	
Doors and windows and glass	3017	1,104.29	-		205.03	18.57%	-	
Plumbing fixtures Construction and maintenance suppor	3018 3019	832.45 2,027.18	-		18.03 194.58	2.17% 9.60%	-	
Portable Structure Building Compone	3024	4,274.46	-		194.50	9.0070	-	
Structural materials	3026	53.654.99	-		48,754.78	90.87%	-	
Manufacturing components		15,437.19	-		887.07	5.75%	-	
Unspecified at family level	2442	0.22	-		-		-	
Forgings Rope and chain and cable and wire a	3113 3115	1.21 3,980.70	-		860.07	21.61%	-	
Hardware	3116	8,295.96	-		-	21.0170	-	
Bearings and bushings and wheels an	3117	40.54	-		-		-	
Packings glands boots and covers	3118	0.18	-		-		-	
Grinding and polishing and smoothin Adhesives and sealants	3119 3120	9.40 227.81	-		27.00	11.85%	-	
Paints and primers and finishes	3121	859.19	-		-	11.0570	-	
Industrial optics	3124	8.50	-		-		-	
Pneumatic and hydraulic and electri	3125	1,910.80	-		-		-	
Housings and cabinets and casings	3126	41.07	-		-		-	
Stampings and sheet components Fabricated sheet assemblies	3128 3134	0.89 7.53	-		-		-	
Magnets and magnetic materials	3138	2.47	-		-		-	
Machinings	3139	0.37	-		-		-	
Gaskets	3140	17.00	-		-		-	
Seals Electronic components	3141	33.36 3.513.61	-		411.56	11.71%		
Printed circuits and integrated cir	3210	535.03	-		411.56	76.92%	-	
Discrete semiconductor devices	3211	1.33	-		-		-	
Passive discrete components	3212	272.25	-		-		-	
Electronic hardware and component p Automation control devices and comp	3213	2,511.34	-		-		-	
Electrical systems components	3215	193.66 73,220.68	1,531.45	2.09%	30,359.33	41.46%	-	
Unspecified at family level		1.58	-	2.00 /0	-	41.40/0	-	
Lamps and lightbulbs and lamp compo	3910	33,510.72	-		30,327.58	90.50%	-	
Lighting Fixtures and Accessories	3911	7,173.61			7.97	0.11%	-	
Electrical equipment and components Electrical wire management devices	3912	31,751.63	1,531.45	4.82%	23.77	0.07%	-	
Distribution equipment	3913	783.15 35,297.91	103.09	0.29%	2.851.22	8.08%		
Unspecified at family level		0.31	-	0.2070	-	0.0070	-	
Heating and ventilation and air cir	4010	13,636.07	103.09	0.76%	1,846.30	13.54%	-	
Fluid and gas distribution	4014	691.87	-		-	0.000/	-	
Industrial pumps and compressors Industrial filtering and purificati	4015 4016	12,788.47 3,607.07	-		381.37	2.98%	-	
Pipe piping and pipe fittings	4017	4,517.07	-		623.55	13.80%	-	
Tubes tubing and tube fittings	4018	57.05	-		-			
Laboratory and testing equipment		113,017.80	94.24	0.08%	234.32	0.21%	20,107.68	17.79%
Unspecified at family level	4110	20,107.68	-		-	0.400/	20,107.68	100.00%
Laboratory and scientific equipment Measuring and observing and testing	4110 4111	42,425.30 36,091.52	- 94.24	0.26%	52.97 181.35	0.12% 0.50%	-	
Laboratory supplies and fixtures	4111	14.393.29		0.2070	- 101.33	0.0070		
Medical equipment		615,732.11	29,033.01	4.72%	236.42	0.04%	370,329.53	60.14%
Unspecified at family level	4.2e	271,504.75	-		-		219,282.28	80.77%
Veterinary equipment and supplies					-		_	
Medical annarel and textiles	4212	3,752.45	144.40	12 0/10/	7 26	0.650/		
Medical apparel and textiles Patient care and treatment products	4213	1,115.55	144.40 547.41	12.94% 1.10%	7.26	0.65%	-	
Medical apparel and textiles Patient care and treatment products Dental equipment and supplies		•	144.40 547.41 -	12.94% 1.10%		0.65%	- - -	



2016 Annual Statistical Report on United Nations Procurement

Spend at family level (Thousand USD)	Family	Total	UNFPA	%	UNHCR	%	UNICEF	%
Mobile medical services products		76,320.91	16,354.49	21.43%	229.16	0.30%	-	
Patient exam and monitoring product	4218	18,495.91	1,388.00	7.50%	_		_	
	4219		7,383.79					
Medical facility products		18,566.44	7,383.79	39.77%	-		-	
Medical diagnostic imaging and nucl	4220	3,439.35	-		-		-	
Independent living aids for the phy	4221	13,529.71	_		_		_	
Intravenous and arterial administra	4222	189.31	153.87	81.28%				
				01.2070	-		454.047.05	00.000/
Clinical nutrition	4223	151,073.34	-		-		151,047.25	99.98%
Orthopedic and prosthetic and sport	4224	211.85	-		_		_	
Physical and occupational therapy a	4225	5.04	_					
			_		_		_	
Postmortem and mortuary equipment a	4226	38.21	-		-		-	
Respiratory and anesthesia and resu	4227	3,081.43	1,621.60	52.62%	-		-	
Medical cleaning and sterilization	4228	1,474.50	391.62	26.56%	_		_	
	4229							
Surgical products		1,086.03	698.03	64.27%	-		-	
Medical training and education supp	4230	1,023.61	349.80	34.17%	-		-	
Wound care products	4231	422.73	_		_		_	
IT and communications equipment	·	458,930.92	6,131.90	1.34%	29,331.36	6.39%	49,941.72	10.88%
			0,151.90	1.34 /0	29,331.30	0.39 /0		
Unspecified at family level		51,903.44	-		-		49,941.72	96.22%
Communications Devices and Accessor	4319	21,128.09	508.04	2.40%	2,936.25	13.90%	_	
Components for information technolo	4320	24,208.98	134.98	0.56%	2,938.03	12.14%	_	
							_	
Computer Equipment and Accessories	4321	196,122.15	4,718.47	2.41%	16,084.73	8.20%	-	
Data Voice or Multimedia Network Eq	4322	101,422.09	136.13	0.13%	7,372.35	7.27%	-	
Software	4323	64,146.16	634.28	0.99%	· _		_	
	4020				7 724 07	4.040/	07.004.70	47 700/
Office equipment		157,379.21	4,027.43	2.56%	7,734.97	4.91%	27,861.73	17.70%
Unspecified at family level		28,656.02	_		-		27,861.73	97.23%
Office machines and their supplies	4410	84,148.09	603.52	0.72%	7,734.97	9.19%	-	
Office and desk accessories	4411		000.0E	J 270	. ,. 0 1.01	3		
		10,702.82	0.400.04	40 4 101	-		-	
Office supplies	4412	33,872.28	3,423.91	10.11%	-		-	
Printing, photo and AV equipment		16,408.01	375.17	2.29%	984.58	6.00%		
Unspecified at family level		24.27						
	4540		-		-		-	
Printing and publishing equipment	4510	2,613.63	-		-		-	
Audio and visual presentation and c	4511	9,382.16	375.17	4.00%	790.39	8.42%	-	
Photographic or filming or video eq	4512	4,024.22	-		194.19	4.83%	-	
Photographic and recording media			_		-	1.0070	_	
3 1	4513	345.78			-		-	
Photographic filmmaking supplies	4514	17.95	-		-		-	
Security and safety equipment		71,568.55			3,895.35	5.44%		
Unspecified at family level		75.75	_		-	0,0		
	1010		-		-		-	
Light weapons and ammunition	4610	8,744.01	-		-		-	
Rockets and subsystems	4613	13.39	_		-		-	
Law enforcement	4615	12,429.07	_					
			-		040.40	40.470/	-	
Public safety and control	4616	452.17	-		210.12	46.47%	-	
Security surveillance and detection	4617	17,552.48	-		2,592.42	14.77%	-	
Personal safety and protection	4618	8,350.64	_		873.58	10.46%	_	
Fire protection	4619	3,024.14	-		219.23	7.25%	-	
Defense and law enforcement and sec	4620	12,513.71	-		-		-	
Workplace safety equipment and supp	4621	1,290.22	_		_		_	
Military weapon and ammunition disa	4622	7,122.98	-		-		-	
Cleaning equipment		28,313.84			1,507.17	5.32%		
Unspecified at family level		48.12	_		_		_	
Water and wastewater treatment supp	4710	22,569.12	_		595.12	2.64%		
• •			-				-	
Industrial laundry and dry cleaning	4711	388.45	-		364.93	93.95%	-	
Janitorial equipment	4712	1,748.88	-		547.12	31.28%	-	
Cleaning and ianitorial supplies	4713	3,559.26	_		_		_	
	47 10				101.01	0.000/	_	
Services industry equipment		13,840.49	-		124.84	0.90%	-	
Institutional food services equipme	4810	13,562.49	-		124.84	0.92%	-	
Vending machines	4811	39.96	_				_	
Funeral equipment and materials	4813	238.04	-		-		<u> </u>	
Sports and recreational equipment		170,462.56	-		102,788.39	60.30%	-	
Unspecified at family level	·	3.94	-		-		-	· · · · · · · · · · · · · · · · · · ·
Collectibles and awards	4910	2,029.89	_		_		_	
		•				64.000/	-	
Camping and outdoor equipment and a	4912	164,067.13	-		100,612.77	61.32%	-	
Fishing and hunting equipment	4913	17.06	-		-		-	
Winter sports equipment	4915	36.13	-		-		-	
Field and court sports equipment	4916	488.29						
			-		-		-	
Gymnastics and boxing equipment	4917	107.18	-		-		-	
Target and table games and equipmen	4918	97.95	-		-		-	
Fitness equipment	4920	998.67	-		_		-	
			<u>-</u>		-		-	
Other sports	4921	77.95	-			00.0	-	
Sports equipment and accessories	4922	2,528.10	-		2,175.62	86.06%	-	
Recreation and playground and swimm	4924	10.28	-		-		-	
Food and beverage products		1,891,217.08	_		9,676.49	0.51%		
					3,010.49	0.5176		
Unspecified at family level	EC.15	1,361,183.19	-		-		-	
Nuts and seeds	5010	1,268.24	-		-		-	
Meat and poultry products	5011	974.84			24.44	2.51%		
Seafood	5012		-		1,731.00	20.26%	-	
		8,543.14			1,731.00	20.2070	-	
Dairy products and eggs	5013	13,197.83	-		-		-	
Edible oils and fats	5015	8,598.83	-		110.75	1.29%	-	
Chocolate and sugars and sweeteners	5016	3,663.88			63.25	1.73%		
		•	-				-	
Seasonings and preservatives	5017	35.79	-		14.67	40.98%	-	
Bread and bakery products	5018	4,099.17	-		3,761.01	91.75%	-	
Prepared and preserved foods	5019	443,400.63	-		3,347.66	0.75%	-	
·								
Beverages	5020	3,050.57			92.29	3.03%	-	
Tobacco and smoking products and su	5021	12.23	-		-		-	
Cereal and pulse products								
	5022	32.506.24	-		509.87	1.57%	-	
Fresh fruits	5022 5030	32,506.24 163.88	-		509.87	1.57%	-	
VICIENTALIO DUISE DIDUUGIS	5022	32 506 24			500 07	1 6 / 0/.		



Spend at family level (Thousand USD) Dried organic fruit Canned or jarred fruit Canned or jarred organic fruit Fresh fruit purees Fresh vegetables Organic fresh vegetables Dried vegetables Canned or jarred vegetables Canned or jarred organic vegetables Nutritional supplements Pharmaceuticals, contraceptives, vaccines Unspecified at family level	Family 5033 5036 5037 5038 5040 5041 5042 5046	Total 0.18 19.45 39.56 1.30 2,953.94 11.37	UNFPA	%	UNHCR - - -	%	UNICEF	%
Canned or jarred fruit Canned or jarred organic fruit Fresh fruit purees Fresh vegetables Organic fresh vegetables Dried vegetables Canned or jarred vegetables Canned or jarred organic vegetables Nutritional supplements Pharmaceuticals, contraceptives, vaccines	5036 5037 5038 5040 5041 5042	19.45 39.56 1.30 2,953.94	- - -		- - -		- - -	
Canned or jarred organic fruit Fresh fruit purees Fresh vegetables Organic fresh vegetables Dried vegetables Canned or jarred vegetables Canned or jarred vegetables Nutritional supplements Pharmaceuticals, contraceptives, vaccines	5037 5038 5040 5041 5042	39.56 1.30 2,953.94	- - -		- - -		-	
Fresh fruit purees Fresh vegetables Organic fresh vegetables Dried vegetables Canned or jarred vegetables Canned or jarred organic vegetables Nutritional supplements Pharmaceuticals, contraceptives, vaccines	5038 5040 5041 5042	1.30 2,953.94	-		-		-	
Fresh vegetables Organic fresh vegetables Dried vegetables Canned or jarred vegetables Canned or jarred organic vegetables Nutritional supplements Pharmaceuticals, contraceptives, vaccines	5040 5041 5042	2,953.94	-		-			
Organic fresh vegetables Dried vegetables Canned or jarred vegetables Canned or jarred organic vegetables Nutritional supplements Pharmaceuticals, contraceptives, vaccines	5041 5042		_				-	
Dried vegetables Canned or jarred vegetables Canned or jarred organic vegetables Nutritional supplements Pharmaceuticals, contraceptives, vaccines	5042	11 37			21.56	0.73%	-	
Canned or jarred vegetables Canned or jarred organic vegetables Nutritional supplements Pharmaceuticals, contraceptives, vaccines			-		-		-	
Canned or jarred organic vegetables Nutritional supplements Pharmaceuticals, contraceptives, vaccines	5046	6,372.55	-		-		-	
Canned or jarred organic vegetables Nutritional supplements Pharmaceuticals, contraceptives, vaccines	JUTU	361.90	-		-		-	
Nutritional supplements Pharmaceuticals, contraceptives, vaccines	5047	32.26	_		_		_	
Pharmaceuticals, contraceptives, vaccines	5050	709.64	-		_		-	
	0000	2,832,451.84	88,167.09	3.11%	15,417.34	0.54%	1,803,239.82	63.66%
		1,897,084.90	-	3.1170		0.3-70	1,803,239.82	95.05%
Amebicides and trichomonacides and	5110	140,208.70	883.34	0.63%	15,188.30	10.83%	1,000,209.02	93.0370
		,			15,100.50	10.65%	-	
Antiarrythmics and antianginals and	5112	1,039.55	645.34	62.08%	-		-	
Hematolic drugs	5113	3,415.26	-		-		-	
Central nervous system drugs	5114	1,749.82	-		-		-	
Autonomic nervous system drugs	5115	53.78			-		-	
Drugs affecting the respiratory tra	5116	567.83	0.42	0.07%	-		-	
Drugs affecting the gastrointestina	5117	834.77	-		-		-	
Hormones and hormone antagonists	5118	37,925.13	3,087.83	8.14%	-		-	
Agents affecting water and electrol	5119	2,999.54	138.86	4.63%	-		-	
Immunomodulating drugs	5120	612,146.00	-		229.05	0.04%	-	
Drugs affecting the ears, eye, nose	5124	865.68	-		-		-	
Adrenergic blocking agents	5126	184.24	-		-		-	
Anaesthetic drugs and related adjun	5127	174.47	69.56	39.87%	-		-	
Antibacterials	5128	5,557.04	378.94	6.82%	_		-	
Antidepressants	5129	4.31	-	3.02 /0	-		_	
Antifungal drugs	5130	464.47	7.59	1.63%	-			
Antihistamines or H1 blockers	5131	541.96	7.59	1.00/0	-		<u>-</u>	
					-		-	
Antihyperlipidemic and hypocholeste	5132	490.69	-		-		-	
Antipsychotics	5133	0.02	-	0.000/	-		-	
Antiviral drugs	5134	40,084.26	34.60	0.09%	-		-	
Estrogens and progestins and intern	5135	76,909.36	76,838.44	99.91%	-		-	
Controlled substance analgesics	5137	12.41	8.40	67.67%	-		-	
Nonsteroidal anti inflammatory drug	5138	663.65	-		-		-	
Sympathomimetic or adrenergic drugs	5139	337.58	-		-		-	
Tranquilizers and antimanic and ant	5140	1.68	-		-		-	
Corticosteroids	5142	173.99	-		-		-	
Antihypertensive drugs	5143	7,604.33	6,043.42	79.47%	-		-	
Radiopharmaceuticals and contrast m	5144	222.95	_		-		-	
Anthelmintics	5145	99.66	_		_		_	
Antiseptics	5147	33.82	30.36	89.76%	_		_	
Domestic appliances and electronics	<u> </u>	130,116.42	-	0011 070	100,989.81	77.61%	_	ŀ
Unspecified at family level		2,940.64			100,000.01	77.0170	_	
Floor coverings	5210	2.031.24	-		1,927.50	94.89%	-	
3		,	-				-	
Bedclothes and table and kitchen li	5212	79,574.41	-		70,645.85	88.78%	-	
Window treatments	5213	654.97	-		4.68	0.71%	-	
Domestic appliances	5214	2,785.40	-		230.88	8.29%	-	
Domestic kitchenware and kitchen su	5215	29,054.57	-		28,180.90	96.99%	-	
Consumer electronics	5216	13,075.19	-		-		-	
Apparel, luggage and personal care		133,303.03	15,812.70	11.86%	47,435.80	35.58%	51,445.52	38.59%
Unspecified at family level		51,445.52	-		-		51,445.52	100.00%
Clothing	5310	29,783.56	-		19,711.13	66.18%	-	
Footwear	5311	2,443.26	-		2,015.16	82.48%	-	
Luggage and handbags and packs and	5312	177.36	-		15.63	8.81%	-	
Personal care products	5313	49,448.19	15,812.70	31.98%	25,691.44	51.96%	-	
Sewing supplies and accessories	5314	5.13	-	01.0070	2.44	47.47%	_	
Timepieces, jewelry and gemstones	0014	76.27	_		10.53	13.80%	_	
Unspecified at family level		60.64			- 10.55	13.00 /0		
Timepieces	5411	15.63	-		10.53	67.33%	-	
	UTII	90.526.99	781.50	0.86%		5.66%	54,471.37	60.17%
Published products Unspecified at family level			/81.50 -	0.00%	5,120.82	5.00%		
Unspecified at family level	EE10	54,802.70		0.700/	1 005 05	6.050/	54,471.37	99.40%
Printed media	5510	28,968.94	781.50	2.70%	1,925.25	6.65%	-	
Electronic reference material	5511	1,033.91	-			FF 0501	-	
Signage and accessories	5512	5,721.44			3,195.57	55.85%		
Furniture		92,147.19	1,251.86	1.36%	21,570.97	23.41%	-	
Unspecified at family level		361.55	-		-		-	
Accommodation furniture	5610	75,811.31	1,251.86	1.65%	21,388.00	28.21%	-	
Commercial and industrial furniture	5611	13,962.64	-		-		-	
Classroom and instructional and ins	5612	1,967.79	-		182.97	9.30%	-	
Merchandising furniture and accesso	5613	25.18	-		-		-	
Decorative adornments	5614	18.73	-		-		-	
Musical instruments and arts and crafts		96,291.68	_		1,917.86	1.99%	83,183.49	86.39%
Unspecified at family level		83,224.02	-		-		83,183.49	99.95%
Developmental and professional teac	6010	9,569.22			1,888.95	19.74%	-	23.0070
Arts and crafts equipment and acces	6012	162.64	-		21.41	13.17%	-	
	6013		-			13.1770	-	
Musical Instruments and parts and a		3,243.52	-		- 7.50	0.400/	-	
Toys and games	6014	92.28			7.50	8.13%	<u> </u>	
Financial instruments products	0440	2,766.30	-		•		-	
Bank offered products	6410	0.58	-		-		-	
Securities	6411	8.47	-		-		-	
Insurable interest contracts	6412	104.85	-		-		-	
General agreements and contracts	6413	2,652.40			-		-	



Spend at family level (Thousand USD)	Family	Total	UNFPA	%	UNHCR	%	UNICEF	%
Farming, fishing, forestry services	r dilliny	31,759.11	J. 1. 7.	,,,	om on	/0		/0
Unspecified at family level		79.22	_		_		_	
Fisheries and aquaculture	7010	1,197.66						
Horticulture	7011	5,472.71	_		_		_	
Livestock services	7012	2,149.07	_		_		_	
Land and soil preparation and manag	7013	651.31	-		-		_	
Crop production and management and	7014	3,374.14	_		-		_	
Forestry	7015	1,409.60	-		-		_	
Wildlife and flora	7016	583.75	_		_		_	
Water resources development and ove	7017	16,841.64	-		-		-	
Mining, oil and gas services		2,392.55			_			
Mining services	7110	206.14	-		-		-	
Oil and gas exploration services	7111	79.38	-		-		-	
Well drilling and construction serv	7112	2,092.11	-		-		-	
Oil and gas data management and pro	7115	13.40	-		-		-	
Oil and gas well project management	7116	1.53	-		-		-	
Building and maintenance services		1,185,471.98	16,697.44	1.41%	60,569.09	5.11%	240,611.13	20.30%
Unspecified at family level		296,089.54	-		-		240,611.13	81.26%
Building and facility maintenance a	7210	328,446.83	1,245.19	0.38%	60,569.09	18.44%	-	
Residential building construction s	7211	22,039.85	-		-		-	
Nonresidential building constructio	7212	313,677.06	120.70	0.04%	-		-	
Heavy construction services	7214	91,776.21	15,331.55	16.71%	-		-	
Specialized trade construction and	7215	133,442.50	-	0.000/	-		-	
Industrial manufacturing services		53,123.60	4,924.62	9.27%	-		-	
Unspecified at family level Plastic and chemical industries	7310	65.42	-		-		-	
Wood and paper industries	7310	43.26 35.53	-		-		-	
Food and beverage industries	7311	859.50	-		-		-	
Fibers and textiles and fabric indu	7314	133.88					-	
Manufacturing support services	7314	27,308.35	4,924.62	18.03%	-		-	
Machinery and transport equipment m	7316	19.03	7,027.02	10.0070	_		_	
Manufacture of electrical goods and	7317	4.39	-		_		_	
Machining and processing services	7318	24,654.23	-		-		_	
Industrial cleaning services		96,211.86	1,054.78	1.10%	-			
Unspecified at family level		10.21	-		-		-	
Decontamination services	7610	1,382.77	-		-		-	
Cleaning and janitorial services	7611	80,843.89	1,054.78	1.30%	-		-	
Refuse disposal and treatment	7612	12,821.47	-		-		-	
Toxic and hazardous waste cleanup	7613	1,153.52	-		-		-	
Environmental services		65,151.27	-		-		-	
Unspecified at family level		77.23	-		-		-	
Environmental management	7710	43,840.28	-		-		-	
Environmental protection	7711	19,273.27	-		-		-	
Pollution tracking and monitoring a	7712	1,804.28	-		-		-	
Pollutants tracking and monitoring	7713	146.72	-		-		-	
Pollutants tracking and monitoring Environmental laboratory services		146.72 9.48	- -	4.440/		2.04%	400 007 40	C 020/
Pollutants tracking and monitoring Environmental laboratory services Transportation, storage, mail services	7713	146.72 9.48 2,407,901.97	27,387.91	1.14%	92,397.96	3.84%	166,867.40	6.93%
Pollutants tracking and monitoring Environmental laboratory services Transportation, storage, mail services Unspecified at family level	7713 7714	146.72 9.48 2,407,901.97 191,754.85	27,387.91		-		166,867.40 166,867.40	6.93% 87.02%
Pollutants tracking and monitoring Environmental laboratory services Transportation, storage, mail services Unspecified at family level Mail and cargo transport	7713 7714 7810	146.72 9.48 2,407,901.97 191,754.85 1,009,705.06	27,387.91 - 185.48	0.02%	- 12,465.22	1.23%	166,867.40 -	
Pollutants tracking and monitoring Environmental laboratory services Transportation, storage, mail services Unspecified at family level Mail and cargo transport Passenger transport	7713 7714 7810 7811	146.72 9.48 2,407,901.97 191,754.85 1,009,705.06 793,817.82	27,387.91 - 185.48 9,028.83	0.02% 1.14%	-			
Pollutants tracking and monitoring Environmental laboratory services Transportation, storage, mail services Unspecified at family level Mail and cargo transport Passenger transport Material packing and handling	7713 7714 7810 7811 7812	146.72 9.48 2,407,901.97 191,754.85 1,009,705.06 793,817.82 43,117.39	27,387.91 - 185.48 9,028.83 44.29	0.02% 1.14% 0.10%	12,465.22 9,789.02	1.23% 1.23%	166,867.40 -	
Pollutants tracking and monitoring Environmental laboratory services Transportation, storage, mail services Unspecified at family level Mail and cargo transport Passenger transport Material packing and handling Storage	7713 7714 7810 7811 7812 7813	146.72 9.48 2,407,901.97 191,754.85 1,009,705.06 793,817.82 43,117.39 77,174.62	27,387.91 - 185.48 9,028.83 44.29 952.31	0.02% 1.14% 0.10% 1.23%	12,465.22 9,789.02 - 15,065.90	1.23% 1.23% 19.52%	166,867.40 -	
Pollutants tracking and monitoring Environmental laboratory services Transportation, storage, mail services Unspecified at family level Mail and cargo transport Passenger transport Material packing and handling Storage Transport services	7713 7714 7810 7811 7812 7813 7814	146.72 9.48 2,407,901.97 191,754.85 1,009,705.06 793,817.82 43,117.39 77,174.62 257,489.12	27,387.91 - 185.48 9,028.83 44.29 952.31 15,590.16	0.02% 1.14% 0.10% 1.23% 6.05%	12,465.22 9,789.02	1.23% 1.23%	166,867.40 -	
Pollutants tracking and monitoring Environmental laboratory services Transportation, storage, mail services Unspecified at family level Mail and cargo transport Passenger transport Material packing and handling Storage	7713 7714 7810 7811 7812 7813	146.72 9.48 2,407,901.97 191,754.85 1,009,705.06 793,817.82 43,117.39 77,174.62 257,489.12 34,843.11	27,387.91 - 185.48 9,028.83 44.29 952.31 15,590.16 1,586.84	0.02% 1.14% 0.10% 1.23% 6.05% 4.55%	12,465.22 9,789.02 - 15,065.90 55,077.82	1.23% 1.23% 19.52% 21.39%	166,867.40 - - - - - -	87.02%
Pollutants tracking and monitoring Environmental laboratory services Transportation, storage, mail services Unspecified at family level Mail and cargo transport Passenger transport Material packing and handling Storage Transport services Transportation repair or maintenanc	7713 7714 7810 7811 7812 7813 7814	146.72 9.48 2,407,901.97 191,754.85 1,009,705.06 793,817.82 43,117.39 77,174.62 257,489.12	27,387.91 - 185.48 9,028.83 44.29 952.31 15,590.16	0.02% 1.14% 0.10% 1.23% 6.05%	12,465.22 9,789.02 - 15,065.90	1.23% 1.23% 19.52%	166,867.40 -	
Pollutants tracking and monitoring Environmental laboratory services Transportation, storage, mail services Unspecified at family level Mail and cargo transport Passenger transport Material packing and handling Storage Transport services Transportation repair or maintenanc Management and admin services	7713 7714 7810 7811 7812 7813 7814	146.72 9.48 2,407,901.97 191,754.85 1,009,705.06 793,817.82 43,117.39 77,174.62 257,489.12 34,843.11 1,667,639.19	27,387.91 - 185.48 9,028.83 44.29 952.31 15,590.16 1,586.84	0.02% 1.14% 0.10% 1.23% 6.05% 4.55%	12,465.22 9,789.02 - 15,065.90 55,077.82	1.23% 1.23% 19.52% 21.39%	166,867.40 - - - - - - 220,507.58	87.02% 13.22%
Pollutants tracking and monitoring Environmental laboratory services Transportation, storage, mail services Unspecified at family level Mail and cargo transport Passenger transport Material packing and handling Storage Transport services Transportation repair or maintenanc Management and admin services Unspecified at family level	7713 7714 7810 7811 7812 7813 7814 7818	146.72 9.48 2,407,901.97 191,754.85 1,009,705.06 793,817.82 43,117.39 77,174.62 257,489.12 34,843.11 1,667,639.19 283,397.63	27,387.91 185.48 9,028.83 44.29 952.31 15,590.16 1,586.84 28,634.05	0.02% 1.14% 0.10% 1.23% 6.05% 4.55% 1.72%	12,465.22 9,789.02 - 15,065.90 55,077.82	1.23% 1.23% 19.52% 21.39%	166,867.40 - - - - - 220,507.58 220,507.58	87.02% 13.22%
Pollutants tracking and monitoring Environmental laboratory services Transportation, storage, mail services Unspecified at family level Mail and cargo transport Passenger transport Material packing and handling Storage Transport services Transportation repair or maintenanc Management and admin services Unspecified at family level Management advisory services	7713 7714 7810 7811 7812 7813 7814 7818 8010 8011 8012	146.72 9.48 2,407,901.97 191,754.85 1,009,705.06 793,817.82 43,117.39 77,174.62 257,489.12 34,843.11 1,667,639.19 283,397.63 288,617.84 78,902.03 4,756.29	27,387.91 	0.02% 1.14% 0.10% 1.23% 6.05% 4.55% 1.72% 5.84%	12,465.22 9,789.02 - 15,065.90 55,077.82 - 274,370.11	1.23% 1.23% 19.52% 21.39%	166,867.40 - - - - 220,507.58 220,507.58	87.02% 13.22%
Pollutants tracking and monitoring Environmental laboratory services Transportation, storage, mail services Unspecified at family level Mail and cargo transport Passenger transport Material packing and handling Storage Transport services Transportation repair or maintenanc Management and admin services Unspecified at family level Management advisory services Human resources services Legal services Real estate services	7713 7714 7810 7811 7812 7813 7814 7818 8010 8011 8012 8013	146.72 9.48 2,407,901.97 191,754.85 1,009,705.06 793,817.82 43,117.39 77,174.62 257,489.12 34,843.11 1,667,639.19 283,397.63 288,617.84 78,902.03 4,756.29 342,778.23	27,387.91 185.48 9,028.83 44.29 952.31 15,590.16 1,586.84 28,634.05 16,844.70	0.02% 1.14% 0.10% 1.23% 6.05% 4.55% 1.72%	12,465.22 9,789.02 15,065.90 55,077.82 - 274,370.11	1.23% 1.23% 19.52% 21.39%	166,867.40 - - - - - - 220,507.58 220,507.58 - - -	87.02% 13.22%
Pollutants tracking and monitoring Environmental laboratory services Transportation, storage, mail services Unspecified at family level Mail and cargo transport Passenger transport Material packing and handling Storage Transport services Transportation repair or maintenanc Management and admin services Unspecified at family level Management advisory services Human resources services Legal services Real estate services Marketing and distribution	7713 7714 7810 7811 7812 7813 7814 7818 8010 8011 8012 8013 8014	146.72 9.48 2,407,901.97 191,754.85 1,009,705.06 793,817.82 43,117.39 77,174.62 257,489.12 34,843.11 1,667,639.19 283,397.63 288,617.84 78,902.03 4,756.29 342,778.23 102,998.51	27,387.91 	0.02% 1.14% 0.10% 1.23% 6.05% 4.55% 1.72% 5.84%	12,465.22 9,789.02 - 15,065.90 55,077.82 - 274,370.11	1.23% 1.23% 19.52% 21.39%	166,867.40 - - - - - - 220,507.58 220,507.58	87.02% 13.22%
Pollutants tracking and monitoring Environmental laboratory services Transportation, storage, mail services Unspecified at family level Mail and cargo transport Passenger transport Material packing and handling Storage Transport services Transportation repair or maintenanc Management and admin services Unspecified at family level Management advisory services Human resources services Legal services Real estate services Marketing and distribution Trade policy and services	7713 7714 7810 7811 7812 7813 7814 7818 8010 8011 8012 8013 8014 8015	146.72 9.48 2,407,901.97 191,754.85 1,009,705.06 793,817.82 43,117.39 77,174.62 257,489.12 34,843.11 1,667,639.19 283,397.63 288,617.84 78,902.03 4,756.29 342,778.23 102,998.51 7,022.87	27,387.91 185.48 9,028.83 44.29 952.31 15,590.16 1,586.84 28,634.05 16,844.70 5.26 295.54	0.02% 1.14% 0.10% 1.23% 6.05% 4.55% 1.72% 5.84% 0.11% 0.09%	12,465.22 9,789.02 - 15,065.90 55,077.82 - 274,370.11 - - - 77,832.39	1.23% 1.23% 19.52% 21.39% 16.45%	166,867.40 - - - - - - - - - - - - -	87.02% 13.22%
Pollutants tracking and monitoring Environmental laboratory services Transportation, storage, mail services Unspecified at family level Mail and cargo transport Passenger transport Material packing and handling Storage Transport services Transportation repair or maintenanc Management and admin services Unspecified at family level Management advisory services Human resources services Legal services Real estate services Marketing and distribution Trade policy and services Business administration services	7713 7714 7810 7811 7812 7813 7814 7818 8010 8011 8012 8013 8014 8015 8016	146.72 9.48 2,407,901.97 191,754.85 1,009,705.06 793,817.82 43,117.39 77,174.62 257,489.12 34.843.11 1,667,639.19 283,397.63 288,617.84 78,902.03 4,756.29 342,778.23 102,998.51 7,022.87 551,348.80	27,387.91 	0.02% 1.14% 0.10% 1.23% 6.05% 4.55% 1.72% 5.84% 0.11% 0.09%	12,465.22 9,789.02 - 15,065.90 55,077.82 - 274,370.11 - - - 77,832.39 196,537.72	1.23% 1.23% 19.52% 21.39%	166,867.40 - - - - - - - - - - - - -	87.02% 13.22%
Pollutants tracking and monitoring Environmental laboratory services Transportation, storage, mail services Unspecified at family level Mail and cargo transport Passenger transport Material packing and handling Storage Transport services Transport services Transportation repair or maintenanc Management and admin services Unspecified at family level Management advisory services Human resources services Legal services Real estate services Marketing and distribution Trade policy and services Business administration services Public relations and professional c	7713 7714 7810 7811 7812 7813 7814 7818 8010 8011 8012 8013 8014 8015	146.72 9.48 2,407,901.97 191,754.85 1,009,705.06 793,817.82 43,117.39 77,174.62 257,489.12 34.843.11 1,667,639.19 283,397.63 288,617.84 78,902.03 4,756.29 342,778.23 102,998.51 7,022.87 551,348.80 7,816.99	27,387.91 185.48 9,028.83 44.29 952.31 15,590.16 1,586.84 28,634.05 16,844.70 5.26 295.54 - 9,157.33 2,331.22	0.02% 1.14% 0.10% 1.23% 6.05% 4.55% 1.72% 5.84% 0.11% 0.09%	12,465.22 9,789.02 15,065.90 55,077.82 274,370.11 - - - - - - - - - - - - - - - - - -	1.23% 1.23% 19.52% 21.39% 16.45%	166,867.40 - - - - - - - - - - - - -	13.22% 77.81%
Pollutants tracking and monitoring Environmental laboratory services Transportation, storage, mail services Unspecified at family level Mail and cargo transport Passenger transport Material packing and handling Storage Transport services Transportation repair or maintenanc Management and admin services Unspecified at family level Management advisory services Human resources services Legal services Real estate services Marketing and distribution Trade policy and services Business administration services Public relations and professional c Engineering and research services	7713 7714 7810 7811 7812 7813 7814 7818 8010 8011 8012 8013 8014 8015 8016	146.72 9.48 2,407,901.97 191,754.85 1,009,705.06 793,817.82 43,117.39 77,174.62 257,489.12 34,843.11 1,667,639.19 283,397.63 288,617.84 78,902.03 4,756.29 342,778.23 102,998.51 7,022.87 551,348.80 7,816.99 998,102.93	27,387.91 	0.02% 1.14% 0.10% 1.23% 6.05% 4.55% 1.72% 5.84% 0.11% 0.09%	12,465.22 9,789.02 - 15,065.90 55,077.82 - 274,370.11 - - - 77,832.39 196,537.72	1.23% 1.23% 19.52% 21.39% 16.45%	166,867.40 - - - - - - - - - - - - -	13.22% 77.81%
Pollutants tracking and monitoring Environmental laboratory services Transportation, storage, mail services Unspecified at family level Mail and cargo transport Passenger transport Material packing and handling Storage Transport services Transportation repair or maintenanc Management and admin services Unspecified at family level Management advisory services Human resources services Legal services Real estate services Marketing and distribution Trade policy and services Business administration services Public relations and professional c Engineering and research services Unspecified at family level	7713 7714 7810 7811 7812 7813 7814 7818 8010 8011 8012 8013 8014 8015 8016 8017	146.72 9.48 2,407,901.97 191,754.85 1,009,705.06 793,817.82 43,117.39 77,174.62 257,489.12 34,843.11 1,667,639.19 283,397.63 288,617.84 78,902.03 4,756.29 342,778.23 102,998.51 7,022.87 551,348.80 7,816.99 998,102.93 111,735.76	27,387.91 185.48 9,028.83 44.29 952.31 15,590.16 1,586.84 28,634.05 16,844.70 5.26 295.54 - 9,157.33 2,331.22	0.02% 1.14% 0.10% 1.23% 6.05% 4.55% 1.72% 5.84% 0.11% 0.09%	12,465.22 9,789.02 15,065.90 55,077.82 274,370.11 - - - 77,832.39 196,537.72 56,023.11	1.23% 1.23% 19.52% 21.39% 16.45% 75.57% 35.65%	166,867.40	13.22% 77.81%
Pollutants tracking and monitoring Environmental laboratory services Transportation, storage, mail services Unspecified at family level Mail and cargo transport Passenger transport Material packing and handling Storage Transport services Transportation repair or maintenanc Management and admin services Unspecified at family level Management advisory services Human resources services Legal services Real estate services Marketing and distribution Trade policy and services Business administration services Public relations and professional c Engineering and research services Unspecified at family level Professional engineering services	7713 7714 7810 7811 7812 7813 7814 7818 8010 8011 8012 8013 8014 8015 8016 8017	146.72 9.48 2,407,901.97 191,754.85 1,009,705.06 793,817.82 43,117.39 77,174.62 257,489.12 34,843.11 1,667,639.19 283,397.63 288,617.84 78,902.03 4,756.29 342,778.23 102,998.51 7,022.87 551,348.80 7,816.99 998,102.93 111,735.76 345,892.45	27,387.91 185.48 9,028.83 44.29 952.31 15,590.16 1,586.84 28,634.05 16,844.70 5.26 295.54 - 9,157.33 2,331.22 2,505.48	0.02% 1.14% 0.10% 1.23% 6.05% 4.55% 1.72% 5.84% 0.11% 0.09% 1.66% 29.82% 0.25%	12,465.22 9,789.02 15,065.90 55,077.82 274,370.11 - - - - - - - - - - - - - - - - - -	1.23% 1.23% 19.52% 21.39% 16.45% 75.57% 35.65% 5.61%	166,867.40	13.22% 77.81%
Pollutants tracking and monitoring Environmental laboratory services Transportation, storage, mail services Unspecified at family level Mail and cargo transport Passenger transport Material packing and handling Storage Transport services Transport services Transportation repair or maintenanc Management and admin services Unspecified at family level Management advisory services Human resources services Legal services Real estate services Marketing and distribution Trade policy and services Business administration services Public relations and professional c Engineering and research services Unspecified at family level Professional engineering services Computer services	7713 7714 7810 7811 7812 7813 7814 7818 8010 8011 8012 8013 8014 8015 8016 8017	146.72 9.48 2,407,901.97 191,754.85 1,009,705.06 793,817.82 43,117.39 77,174.62 257,489.12 34,843.11 1,667,639.19 283,397.63 288,617.84 78,902.03 4,756.29 342,778.23 102,998.51 7,022.87 551,348.80 7,816.99 998,102.93 111,735.76 345,892.45 339,763.39	27,387.91 185.48 9,028.83 44.29 952.31 15,590.16 1,586.84 28,634.05 16,844.70 5.26 295.54 - 9,157.33 2,331.22	0.02% 1.14% 0.10% 1.23% 6.05% 4.55% 1.72% 5.84% 0.11% 0.09%	12,465.22 9,789.02 15,065.90 55,077.82 274,370.11 - - - 77,832.39 196,537.72 56,023.11	1.23% 1.23% 19.52% 21.39% 16.45% 75.57% 35.65%	166,867.40	13.22% 77.81%
Pollutants tracking and monitoring Environmental laboratory services Transportation, storage, mail services Unspecified at family level Mail and cargo transport Passenger transport Material packing and handling Storage Transport services Transportation repair or maintenanc Management and admin services Unspecified at family level Management advisory services Human resources services Legal services Real estate services Real estate services Business administration services Public relations and professional c Engineering and research services Unspecified at family level Computer services Computer services Economics	7713 7714 7810 7811 7812 7813 7814 7818 8010 8011 8012 8013 8014 8015 8016 8017	146.72 9.48 2,407,901.97 191,754.85 1,009,705.06 793,817.82 43,117.39 77,174.62 257,489.12 34,843.11 1,667,639.19 283,397.63 288,617.84 78,902.03 4,756.29 342,778.23 102,998.51 7,022.87 551,348.80 7,816.99 998,102.93 111,735.76 345,892.45 339,763.39 3,306.51	27,387.91 185.48 9,028.83 44.29 952.31 15,590.16 1,586.84 28,634.05 16,844.70 5.26 295.54 - 9,157.33 2,331.22 2,505.48	0.02% 1.14% 0.10% 1.23% 6.05% 4.55% 1.72% 5.84% 0.11% 0.09% 1.66% 29.82% 0.25%	12,465.22 9,789.02 15,065.90 55,077.82 274,370.11 - - - - - - - - - - - - - - - - - -	1.23% 1.23% 19.52% 21.39% 16.45% 75.57% 35.65% 5.61%	166,867.40	13.22% 77.81%
Pollutants tracking and monitoring Environmental laboratory services Transportation, storage, mail services Unspecified at family level Mail and cargo transport Passenger transport Material packing and handling Storage Transport services Transport services Transportation repair or maintenanc Management and admin services Unspecified at family level Management advisory services Human resources services Legal services Real estate services Marketing and distribution Trade policy and services Business administration services Public relations and professional c Engineering and research services Unspecified at family level Professional engineering services Computer services Economics Statistics	7713 7714 7810 7811 7812 7813 7814 7818 8010 8011 8012 8013 8014 8015 8016 8017	146.72 9.48 2,407,901.97 191,754.85 1,009,705.06 793,817.82 43,117.39 77,174.62 257,489.12 34.843.11 1,667,639.19 283,397.63 288,617.84 78,902.03 4,756.29 342,778.23 102,998.51 7,022.87 551,348.80 7,816.99 998,102.93 111,735.76 345,892.45 339,763.39 3,306.51 14,000.08	27,387.91 185.48 9,028.83 44.29 952.31 15,590.16 1,586.84 28,634.05 16,844.70 5.26 295.54 9,157.33 2,331.22 2,505.48 1,891.27	0.02% 1.14% 0.10% 1.23% 6.05% 4.55% 1.72% 5.84% 0.11% 0.09% 1.66% 29.82% 0.25%	12,465.22 9,789.02 15,065.90 55,077.82 274,370.11 - - - - - - - - - - - - - - - - - -	1.23% 1.23% 19.52% 21.39% 16.45% 75.57% 35.65% 5.61%	166,867.40	13.22% 77.81%
Pollutants tracking and monitoring Environmental laboratory services Transportation, storage, mail services Unspecified at family level Mail and cargo transport Passenger transport Material packing and handling Storage Transport services Transportation repair or maintenanc Management and admin services Unspecified at family level Management advisory services Human resources services Legal services Real estate services Real estate services Business administration services Public relations and professional c Engineering and research services Unspecified at family level Computer services Computer services Economics	7713 7714 7810 7811 7812 7813 7814 7818 8010 8011 8012 8013 8014 8015 8016 8017	146.72 9.48 2,407,901.97 191,754.85 1,009,705.06 793,817.82 43,117.39 77,174.62 257,489.12 34,843.11 1,667,639.19 283,397.63 288,617.84 78,902.03 4,756.29 342,778.23 102,998.51 7,022.87 551,348.80 7,816.99 998,102.93 111,735.76 345,892.45 339,763.39 3,306.51	27,387.91 185.48 9,028.83 44.29 952.31 15,590.16 1,586.84 28,634.05 16,844.70 5.26 295.54 - 9,157.33 2,331.22 2,505.48 - 1,891.27	0.02% 1.14% 0.10% 1.23% 6.05% 4.55% 1.72% 5.84% 0.11% 0.09% 1.66% 29.82% 0.25%	12,465.22 9,789.02 15,065.90 55,077.82 274,370.11 - - - - - - - - - - - - - - - - - -	1.23% 1.23% 19.52% 21.39% 16.45% 75.57% 35.65% 5.61% 0.65% 10.44%	166,867.40	13.22% 77.81%
Pollutants tracking and monitoring Environmental laboratory services Transportation, storage, mail services Unspecified at family level Mail and cargo transport Passenger transport Material packing and handling Storage Transport services Transportation repair or maintenanc Management and admin services Unspecified at family level Management advisory services Human resources services Legal services Real estate services Marketing and distribution Trade policy and services Business administration services Public relations and professional c Engineering and research services Unspecified at family level Professional engineering services Computer services Economics Statistics Manufacturing technologies	7713 7714 7810 7811 7812 7813 7814 7818 8010 8011 8012 8013 8014 8015 8016 8017	146.72 9.48 2,407,901.97 191,754.85 1,009,705.06 793,817.82 43,117.39 77,174.62 257,489.12 34,843.11 1,667,639.19 283,397.63 288,617.84 78,902.03 4,756.29 342,778.23 102,998.51 7,022.87 551,348.80 7,816.99 998,102.93 111,735.76 345,892.45 339,763.39 3,306.51 14,000.08 31,705.06	27,387.91 185.48 9,028.83 44.29 952.31 15,590.16 1,586.84 28,634.05 16,844.70 5.26 295.54 - 9,157.33 2,331.22 2,505.48 - 1,891.27	0.02% 1.14% 0.10% 1.23% 6.05% 4.55% 1.72% 5.84% 0.11% 0.09% 1.66% 29.82% 0.25%	12,465.22 9,789.02 15,065.90 55,077.82 274,370.11 - - - - - - - - - - - - - - - - - -	1.23% 1.23% 19.52% 21.39% 16.45% 75.57% 35.65% 5.61% 0.65% 10.44%	166,867.40	13.22% 77.81%
Pollutants tracking and monitoring Environmental laboratory services Transportation, storage, mail services Unspecified at family level Mail and cargo transport Passenger transport Material packing and handling Storage Transport services Transportation repair or maintenanc Management and admin services Unspecified at family level Management advisory services Human resources services Legal services Real estate services Marketing and distribution Trade policy and services Business administration services Public relations and professional c Engineering and research services Unspecified at family level Professional engineering services Computer services Economics Statistics Manufacturing technologies Earth science services	7713 7714 7810 7811 7812 7813 7814 7818 8010 8011 8012 8013 8014 8015 8016 8017	146.72 9.48 2,407,901.97 191,754.85 1,009,705.06 793,817.82 43,117.39 77,174.62 257,489.12 34,843.11 1,667,639.19 283,397.63 288,617.84 78,902.03 4,756.29 342,778.23 102,998.51 7,022.87 551,348.80 7,816.99 998,102.93 111,735.76 345,892.45 339,763.39 3,306.51 14,000.08 31,705.06 3,630.24	27,387.91	0.02% 1.14% 0.10% 1.23% 6.05% 4.55% 1.72% 5.84% 0.11% 0.09% 1.66% 29.82% 0.25% 0.56%	12,465.22 9,789.02 15,065.90 55,077.82 274,370.11 - - - 77,832.39 196,537.72 56,023.11 - 2,260.90 35,464.44 - 508.81	1.23% 1.23% 19.52% 21.39% 16.45% 75.57% 35.65% 5.61% 0.65% 10.44%	166,867.40	13.22% 77.81% 11.17% 99.75%
Pollutants tracking and monitoring Environmental laboratory services Transportation, storage, mail services Unspecified at family level Mail and cargo transport Passenger transport Material packing and handling Storage Transport services Transport services Transportation repair or maintenanc Management and admin services Unspecified at family level Management advisory services Human resources services Legal services Real estate services Real estate services Marketing and distribution Trade policy and services Business administration services Public relations and professional c Engineering and research services Unspecified at family level Professional engineering services Computer services Economics Statistics Manufacturing technologies Earth science services Information Technology Service Deli Biological science services	7713 7714 7810 7811 7812 7813 7814 7818 8010 8011 8012 8013 8014 8015 8016 8017 8110 8111 8112 8113 8114 8115 8116	146.72 9.48 2,407,901.97 191,754.85 1,009,705.06 793,817.82 43,117.39 77,174.62 257,489.12 34,843.11 1,667,639.19 283,397.63 288,617.84 78,902.03 4,756.29 342,778.23 342,778.23 102,998.51 7,022.87 551,348.80 7,816.99 998,102.93 111,735.76 345,892.45 339,763.39 3,306.51 14,000.08 31,705.06 3,630.24 145,143.14	27,387.91 185.48 9,028.83 44.29 952.31 15,590.16 1,586.84 28,634.05 16,844.70 5.26 295.54 - 9,157.33 2,331.22 2,505.48 - 1,891.27	0.02% 1.14% 0.10% 1.23% 6.05% 4.55% 1.72% 5.84% 0.11% 0.09% 1.66% 29.82% 0.25%	12,465.22 9,789.02 15,065.90 55,077.82 274,370.11 - - - - - - - - - - - - - - - - - -	1.23% 1.23% 19.52% 21.39% 16.45% 75.57% 35.65% 5.61% 0.65% 10.44%	166,867.40	13.22% 77.81% 11.17% 99.75%
Pollutants tracking and monitoring Environmental laboratory services Transportation, storage, mail services Unspecified at family level Mail and cargo transport Passenger transport Material packing and handling Storage Transport services Transportation repair or maintenanc Management and admin services Unspecified at family level Management advisory services Human resources services Legal services Real estate services Marketing and distribution Trade policy and services Business administration services Public relations and professional c Engineering and research services Computer services Economics Statistics Manufacturing technologies Earth science services Information Technology Service Deli Biological science services Editorial, design, graphic services Unspecified at family level	7713 7714 7810 7811 7812 7813 7814 7818 8010 8011 8012 8013 8014 8015 8016 8017 8110 8111 8112 8113 8114 8115 8116 8117	146.72 9.48 2,407,901.97 191,754.85 1,009,705.06 793,817.82 43,117.39 77,174.62 257,489.12 34.843.11 1,667,639.19 283,397.63 288,617.84 78,902.03 4,756.29 342,778.23 102,998.51 7,022.87 551,348.80 7,816.99 998,102.93 111,735.76 345,892.45 339,763.39 3,306.51 14,000.08 31,705.06 3,630.24 145,143.14 2,926.31	27,387.91	0.02% 1.14% 0.10% 1.23% 6.05% 4.55% 1.72% 5.84% 0.11% 0.09% 1.66% 29.82% 0.25% 0.56%	12,465.22 9,789.02 15,065.90 55,077.82 274,370.11 	1.23% 1.23% 1.23% 19.52% 21.39% 16.45% 75.57% 35.65% 5.61% 0.65% 10.44% 1.60%	166,867.40	13.22% 77.81% 11.17% 99.75%
Pollutants tracking and monitoring Environmental laboratory services Transportation, storage, mail services Unspecified at family level Mail and cargo transport Passenger transport Material packing and handling Storage Transport services Transportation repair or maintenanc Management and admin services Unspecified at family level Management advisory services Human resources services Legal services Real estate services Marketing and distribution Trade policy and services Business administration services Public relations and professional c Engineering and research services Computer services Economics Statistics Manufacturing technologies Earth science services Information Technology Service Deli Biological science services Editorial, design, graphic services Unspecified at family level Advertising	7713 7714 7810 7811 7812 7813 7814 7818 8010 8011 8012 8013 8014 8015 8016 8017 8111 8112 8113 8114 8115 8116 8117	146.72 9.48 2,407,901,97 191,754.85 1,009,705.06 793,817.82 43,117.39 77,174.62 257,489.12 34,843.11 1,667,639.19 283,397.63 288,617.84 78,902.03 4,756.29 342,778.23 102,998.51 7,022.87 551,348.80 7,816.99 998,102.93 111,735.76 345,892.45 339,763.39 3,306.51 14,000.08 31,705.06 3,630.24 145,143.14 2,926.31 232,418.49 42,685.66 8,931.13	27,387.91 185.48 9,028.83 44.29 952.31 15,590.16 1,586.84 28,634.05 16,844.70 5.26 295.54 - 9,157.33 2,331.22 2,505.48 - 1,891.27 - 614.21 - 10,629.73	0.02% 1.14% 0.10% 1.23% 6.05% 4.55% 1.72% 5.84% 0.11% 0.09% 1.66% 29.82% 0.25% 0.56%	12,465.22 9,789.02 15,065.90 55,077.82 274,370.11 77,832.39 196,537.72 56,023.11 2,260.90 35,464.44 508.81 17,788.97	1.23% 1.23% 19.52% 21.39% 16.45% 75.57% 35.65% 5.61% 0.65% 1.60% 12.26% 3.08%	166,867.40	13.22% 77.81% 11.17% 99.75%
Pollutants tracking and monitoring Environmental laboratory services Transportation, storage, mail services Unspecified at family level Mail and cargo transport Passenger transport Material packing and handling Storage Transport services Transportation repair or maintenanc Management and admin services Unspecified at family level Management advisory services Human resources services Legal services Real estate services Marketing and distribution Trade policy and services Business administration services Public relations and professional c Engineering and research services Unspecified at family level Professional engineering services Computer services Economics Statistics Manufacturing technologies Earth science services Information Technology Service Deli Biological science services Unspecified at family level Advertising Writing and translations	7713 7714 7810 7811 7812 7813 7814 7818 8010 8011 8012 8013 8014 8015 8016 8017 8111 8112 8113 8114 8115 8116 8117	146.72 9.48 2,407,901.97 191,754.85 1,009,705.06 793,817.82 43,117.39 77,174.62 257,489.12 34,843.11 1,667,639.19 283,397.63 288,617.84 78,902.03 4,756.29 342,778.23 102,998.51 7,022.87 551,348.80 7.816.99 998,102.93 111,735.76 345,892.45 339,763.39 3,306.51 14,000.08 31,705.06 3,630.24 145,143.14 2,926.31 232,418.49 42,685.66 8,931.13 98,833.24	27,387.91 185.48 9,028.83 44.29 952.31 15,590.16 1,586.84 28,634.05 16,844.70 5.26 295.54 9,157.33 2.331.22 2,505.48 1,891.27 614.21 10,629.73 786.28	0.02% 1.14% 0.10% 1.23% 6.05% 4.55% 1.72% 5.84% 0.11% 0.09% 1.66% 29.82% 0.25% 0.56% 1.94%	12,465.22 9,789.02 15,065.90 55,077.82 274,370.11 77,832.39 196,537.72 56,023.11 2,260.90 35,464.44 508.81 17,788.97 7,159.91	1.23% 1.23% 19.52% 21.39% 16.45% 75.57% 35.65% 5.61% 0.65% 10.44% 1.60% 12.26% 3.08%	166,867.40	13.22% 77.81% 11.17% 99.75%
Pollutants tracking and monitoring Environmental laboratory services Transportation, storage, mail services Unspecified at family level Mail and cargo transport Passenger transport Material packing and handling Storage Transport services Transportation repair or maintenanc Management and admin services Unspecified at family level Management advisory services Human resources services Legal services Real estate services Marketing and distribution Trade policy and services Business administration services Public relations and professional c Engineering and research services Unspecified at family level Professional engineering services Computer services Economics Statistics Manufacturing technologies Earth science services Information Technology Service Deli Biological science services Unspecified at family level Advertising Writing and translations Reproduction services	7713 7714 7810 7811 7812 7813 7814 7818 8010 8011 8012 8013 8014 8015 8016 8017 8111 8112 8113 8114 8115 8116 8117	146.72 9.48 2,407,901.97 191,754.85 1,009,705.06 793,817.82 43,117.39 77,174.62 257,489.12 34,843.11 1,667,639.19 283,397.63 288,617.84 78,902.03 4,756.29 342,778.23 342,778.23 102,998.51 7,022.87 551,348.80 7,816.99 998,102.93 111,735.76 345,892.45 339,763.39 3,306.51 14,000.08 31,705.06 3,630.24 145,143.14 2,926.31 232,418.49 42,685.16 8,931.13 98,833.24 61,317.45	27,387.91 185.48 9,028.83 44.29 952.31 15,590.16 1,586.84 28,634.05 16,844.70 5.26 295.54 9,157.33 2,331.22 2,505.48 1,891.27 614.21 10,629.73 786.28 9,843.46	0.02% 1.14% 0.10% 1.23% 6.05% 4.55% 1.72% 5.84% 0.11% 0.09% 1.66% 29.82% 0.25% 0.56%	12,465.22 9,789.02 15,065.90 55,077.82 274,370.11 77,832.39 196,537.72 56,023.11 2,260.90 35,464.44 508.81 17,788.97	1.23% 1.23% 19.52% 21.39% 16.45% 75.57% 35.65% 5.61% 0.65% 1.60% 12.26% 3.08%	166,867.40	13.22% 77.81% 11.17% 99.75%
Pollutants tracking and monitoring Environmental laboratory services Transportation, storage, mail services Unspecified at family level Mail and cargo transport Passenger transport Material packing and handling Storage Transport services Transport services Transportation repair or maintenanc Management and admin services Unspecified at family level Management advisory services Human resources services Legal services Real estate services Marketing and distribution Trade policy and services Business administration services Public relations and professional c Engineering and research services Unspecified at family level Professional engineering services Computer services Economics Statistics Manufacturing technologies Earth science services Information Technology Service Deli Biological science services Unspecified at family level Advertising Writing and translations Reproduction services Photographic services	7713 7714 7810 7811 7812 7813 7814 7818 8010 8011 8012 8013 8014 8015 8016 8017 8111 8112 8113 8114 8115 8116 8117	146.72 9.48 2,407,901.97 191,754.85 1,009,705.06 793,817.82 43,117.39 77,174.62 257,489.12 34.843.11 1,667,639.19 283,397.63 288,617.84 78,902.03 4,756.29 342,778.23 102,998.51 7,022.87 551,348.80 7,816.99 998,102.93 111,735.76 345,892.45 339,763.39 3,306.51 14,000.08 31,705.06 3,630.24 145,143.14 2,926.31 232,418.49 42,685.66 8,931.13 98,833.24 61,317.45 6,088.30	27,387.91 185.48 9,028.83 44.29 952.31 15,590.16 1,586.84 28,634.05 16,844.70 5.26 295.54 9,157.33 2,331.22 2,505.48 1,891.27 614.21 10,629.73 786.28 9,843.46	0.02% 1.14% 0.10% 1.23% 6.05% 4.55% 1.72% 5.84% 0.11% 0.09% 1.66% 29.82% 0.25% 0.56% 1.94%	12,465.22 9,789.02 15,065.90 55,077.82 274,370.11 	1.23% 1.23% 1.23% 19.52% 21.39% 16.45% 75.57% 35.65% 5.61% 0.65% 10.44% 1.60% 12.26% 3.08%	166,867.40	13.22% 77.81% 11.17% 99.75%
Pollutants tracking and monitoring Environmental laboratory services Transportation, storage, mail services Unspecified at family level Mail and cargo transport Passenger transport Material packing and handling Storage Transport services Transportation repair or maintenanc Management and admin services Unspecified at family level Management advisory services Human resources services Legal services Real estate services Marketing and distribution Trade policy and services Business administration services Public relations and professional c Engineering and research services Computer services Economics Statistics Manufacturing technologies Earth science services Information Technology Service Deli Biological science services Unspecified at family level Advertising Writing and translations Reproduction services Photographic services Graphic design	7713 7714 7810 7811 7812 7813 7814 7818 8010 8011 8012 8013 8014 8015 8016 8017 8110 8111 8112 8113 8114 8115 8116 8117	146.72 9.48 2,407,901,97 191,754.85 1,009,705.06 793,817.82 43,117.39 77,174.62 257,489.12 34,843.11 1,667,639.19 283,397.63 288,617.84 78,902.03 4,756.29 342,778.23 102,998.51 7,022.87 551,348.80 7,816.99 998,102.93 111,735.76 345,892.45 339,763.39 3,306.51 14,000.08 31,705.06 3,630.24 145,143.14 2,926.31 232,418.49 42,685.66 8,931.13 98,833.24 61,317.45 6,088.30 14,008.37	27,387.91 185.48 9,028.83 44.29 952.31 15,590.16 1,586.84 28,634.05 16,844.70 5.26 295.54 9,157.33 2,331.22 2,505.48 1,891.27 614.21 10,629.73 786.28 9,843.46	0.02% 1.14% 0.10% 1.23% 6.05% 4.55% 1.72% 5.84% 0.11% 0.09% 1.66% 29.82% 0.25% 0.56% 1.94%	12,465.22 9,789.02 15,065.90 55,077.82 274,370.11 77,832.39 196,537.72 56,023.11 2,260.90 35,464.44 508.81 17,788.97 7,159.91	1.23% 1.23% 19.52% 21.39% 16.45% 75.57% 35.65% 5.61% 0.65% 10.44% 1.60% 12.26% 3.08%	166,867.40	13.22% 77.81% 11.17% 99.75%
Pollutants tracking and monitoring Environmental laboratory services Transportation, storage, mail services Unspecified at family level Mail and cargo transport Passenger transport Material packing and handling Storage Transport services Transportation repair or maintenanc Management and admin services Unspecified at family level Management advisory services Human resources services Legal services Real estate services Marketing and distribution Trade policy and services Business administration services Public relations and professional c Engineering and research services Computer services Economics Statistics Manufacturing technologies Earth science services Information Technology Service Deli Biological science services Unspecified at family level Advertising Writing and translations Reproduction services Photographic services Photographic services Graphic design Professional artists and performers	7713 7714 7810 7811 7812 7813 7814 7818 8010 8011 8012 8013 8014 8015 8016 8017 8111 8112 8113 8114 8115 8116 8117	146.72 9.48 2,407,901,97 191,754.85 1,009,705.06 793,817.82 43,117.39 77,174.62 257,489.12 34,843.11 1,667,639.19 283,397.63 288,617.84 78,902.03 4,756.29 342,778.23 102,998.51 7,022.87 551,348.80 7,816.99 988,102.93 111,735.76 345,892.45 339,763.39 3,306.51 14,000.08 31,705.06 3,630.24 145,143.14 2,926.31 232,418.49 42,685.66 8,931.13 98,833.24 61,317.45 6,088.30 14,008.37 554.35	27,387.91 185.48 9,028.83 44.29 952.31 15,590.16 1,586.84 28,634.05 16,844.70 5.26 295.54 - 9,157.33 2,331.22 2,505.48 - 1,891.27 - 614.21 - 10,629.73 - 786.28 9,843.46	0.02% 1.14% 0.10% 1.23% 6.05% 4.55% 1.72% 5.84% 0.11% 0.09% 1.66% 29.82% 0.25% 0.56% 1.94% 4.57%	12,465.22 9,789.02 15,065.90 55,077.82 274,370.11 77,832.39 196,537.72 56,023.11 2,260.90 35,464.44 508.81 17,788.97 7,159.91 2,701.25 666.98 3,791.69	1.23% 1.23% 1.23% 21.39% 21.39% 16.45% 75.57% 35.65% 5.61% 0.65% 10.44% 1.60% 12.26% 3.08% 2.73% 1.09%	166,867.40	13.22% 77.81% 11.17% 99.75%
Pollutants tracking and monitoring Environmental laboratory services Transportation, storage, mail services Unspecified at family level Mail and cargo transport Passenger transport Material packing and handling Storage Transport services Transportation repair or maintenanc Management and admin services Unspecified at family level Management advisory services Human resources services Legal services Real estate services Marketing and distribution Trade policy and services Business administration services Public relations and professional c Engineering and research services Computer services Economics Statistics Manufacturing technologies Earth science services Information Technology Service Deli Biological science services Unspecified at family level Advertising Writing and translations Reproduction services Public services Graphic design Professional artists and performers Public sector related services	7713 7714 7810 7811 7812 7813 7814 7818 8010 8011 8012 8013 8014 8015 8016 8017 8110 8111 8112 8113 8114 8115 8116 8117	146.72 9.48 2,407,901.97 191,754.85 1,009,705.06 793,817.82 43,117.39 77,174.62 257,489.12 34,843.11 1,667,639.19 283,397.63 288,617.84 78,902.03 4,756.29 342,778.23 102,998.51 7,022.87 551,348.80 7.816.99 998,102.93 111,735.76 345,892.45 339,763.39 3,306.51 14,000.08 31,705.06 3,630.24 145,143.14 2,926.31 232,418.49 42,685.66 8,931.13 98,833.24 61,317.45 6,088.30 14,008.37 554.35	27,387.91 185.48 9,028.83 44.29 952.31 15,590.16 1,586.84 28,634.05 16,844.70 5.26 295.54 9,157.33 2,331.22 2,505.48 1,891.27 614.21 10,629.73 786.28 9,843.46	0.02% 1.14% 0.10% 1.23% 6.05% 4.55% 1.72% 5.84% 0.11% 0.09% 1.66% 29.82% 0.25% 0.56% 1.94%	12,465.22 9,789.02 15,065.90 55,077.82 274,370.11 	1.23% 1.23% 1.23% 19.52% 21.39% 16.45% 75.57% 35.65% 5.61% 0.65% 10.44% 1.60% 12.26% 3.08%	166,867.40	13.22% 77.81% 11.17% 99.75%
Pollutants tracking and monitoring Environmental laboratory services Transportation, storage, mail services Unspecified at family level Mail and cargo transport Passenger transport Material packing and handling Storage Transport services Transportation repair or maintenanc Management and admin services Unspecified at family level Management advisory services Human resources services Legal services Real estate services Marketing and distribution Trade policy and services Business administration services Public relations and professional c Engineering and research services Computer services Economics Statistics Manufacturing technologies Earth science services Information Technology Service Deli Biological science services Unspecified at family level Advertising Writing and translations Reproduction services Photographic services Photographic services Graphic design Professional artists and performers	7713 7714 7810 7811 7812 7813 7814 7818 8010 8011 8012 8013 8014 8015 8016 8017 8110 8111 8112 8113 8114 8115 8116 8117	146.72 9.48 2,407,901,97 191,754.85 1,009,705.06 793,817.82 43,117.39 77,174.62 257,489.12 34,843.11 1,667,639.19 283,397.63 288,617.84 78,902.03 4,756.29 342,778.23 102,998.51 7,022.87 551,348.80 7,816.99 988,102.93 111,735.76 345,892.45 339,763.39 3,306.51 14,000.08 31,705.06 3,630.24 145,143.14 2,926.31 232,418.49 42,685.66 8,931.13 98,833.24 61,317.45 6,088.30 14,008.37 554.35	27,387.91 185.48 9,028.83 44.29 952.31 15,590.16 1,586.84 28,634.05 16,844.70 5.26 295.54 - 9,157.33 2,331.22 2,505.48 - 1,891.27 - 614.21 - 10,629.73 - 786.28 9,843.46	0.02% 1.14% 0.10% 1.23% 6.05% 4.55% 1.72% 5.84% 0.11% 0.09% 1.66% 29.82% 0.25% 0.56% 1.94% 4.57%	12,465.22 9,789.02 15,065.90 55,077.82 274,370.11 77,832.39 196,537.72 56,023.11 2,260.90 35,464.44 508.81 17,788.97 7,159.91 2,701.25 666.98 3,791.69	1.23% 1.23% 1.23% 21.39% 21.39% 16.45% 75.57% 35.65% 5.61% 0.65% 10.44% 1.60% 12.26% 3.08% 2.73% 1.09%	166,867.40	13.22% 77.81% 11.17% 99.75%



Spend at family level (Thousand USD)	Family	Total	UNFPA	%	UNHCR	%	UNICEF	%
Telecommunications media services	8311	73,284.41	2,940.93	4.01%	-		-	
Information services	8312	16,207.33	-		-		-	
Financial and insurance services		202,415.66	3,428.12	1.69%	36,609.75	18.09%	12,868.86	6.36%
Unspecified at family level		23,909.39	-		-		12,868.86	53.82%
Development finance	8410	49,108.25	-		31,802.02	64.76%	-	
Accounting and bookkeeping services	8411	38,404.14	3,129.41	8.15%	-		-	
Banking and investment	8412	28,171.04	-		-		-	
Insurance and retirement services	8413	62,498.52	298.71	0.48%	4,807.73	7.69%	-	
Credit agencies	8414	324.32	-		´ -		-	
Healthcare services		478,362.89			37,640.50	7.87%		ľ
Unspecified at family level		1,409.84	-		-		-	
Comprehensive health services	8510	444,150.32	-		37,640.50	8.47%	-	
Disease prevention and control	8511	5,290.95	-		´ -		-	
Medical practice	8512	23,467.81	-		-		-	
Medical science research and experi	8513	879.88	-		-		-	
Food and nutrition services	8515	2,766.24	-		-		-	
Medical Surgical Equipment Maintena	8516	305.39	-		-		-	
Death and dying support services	8517	81.59	-		-		-	
Diagnoses of infectious and parasit	8521	10.44	-		-		-	
Diagnoses of diseases of the muscul	8537	0.43	-		-		-	
Education and training services		174,733.74	11,329.78	6.48%	5,918.17	3.39%		
Unspecified at family level		9,345.89	<u> </u>		<u> </u>	•	-	
Vocational training	8610	104,235.73	1,045.73	1.00%	-		-	
Alternative educational systems	8611	3,275.93	-		-		-	
Educational institutions	8612	1,090.71	-		-		-	
Specialized educational services	8613	43,760.81	10,284.04	23.50%	5,918.17	13.52%	-	
Educational facilities	8614	13,024.67	-		-		-	
Travel, food and lodging		265,967.52	2,939.91	1.11%	1,724.58	0.65%	34,898.22	13.12%
Unspecified at family level		39,073.70	-,		-		34,898.22	89.31%
Restaurants and catering	9010	37,893.50	2,939.91	7.76%	-		-	
Hotels and lodging and meeting faci	9011	132,490.21	_		_		_	
Travel facilitation	9012	55,095.82	-		1,724.58	3.13%	-	
Performing arts	9013	5.25	-				-	
Commercial sports	9014	55.43	-		-		-	
Entertainment services	9015	1,353.61	-		-		-	
Personal and domestic services		2,032.94						
Unspecified at family level		0.99	-		-		-	
Personal appearance	9110	31.71	-		-		-	
Domestic and personal assistance	9111	2,000.24	-		-		-	
Public order and security services		513,287.39	1,889.42	0.37%	34,102.29	6.64%	24,816.63	4.83%
Unspecified at family level		25,035.97	-		-		24,816.63	99.12%
Public order and safety	9210	9,079.72	-		-		-	
Military services and national defe	9211	122,869.14	-		-		-	
Security and personal safety	9212	356,302.56	1,889.42	0.53%	34,102.29	9.57%	-	
Politics and civic affairs services		240,768.64	250.68	0.10%				
Unspecified at family level		1,655.45	-		-		-	
Political systems and institutions	9310	553.03	-		-		-	
Socio political conditions	9311	1,119.00	-		-		-	
International relations	9312	55,400.89	_		-		-	
Humanitarian aid and relief	9313	89,365.08	-		-		-	
Community and social services	9314	47,051.16	250.68	0.53%	-		-	
Public administration and finance s	9315	42,121.94	-		-		-	
Taxation	9316	919.60	-		-		-	
Trade policy and regulation	9317	2,582.49	-		-		-	
Organizations and clubs		17,936.73	7,631.52	42.55%	-			
Unspecified at family level		78.50	-		-		-	
Work related organizations	9410	7,641.59	7,631.52	99.87%	-		-	
Civic organizations and association	9413	10,216.64	-		-		-	
Land, building and structures		179,993.16	-		-			
Land parcels	9510	348.53	_		-		-	
Permanent buildings and structures	9512	28,768.88	_		-		_	
Portable buildings and structures	9513	19,516.05	-		-		-	
Prefabricated buildings and structu	9514	131,359.69	_		_		_	



Spend at family level (Thousand USD)	Family	Total	UNIDO	%	UNOG	%	UNON	%
Live plant and animal material	I allilly	98,196.63	16.06	0.02%	28.00	0.03%	UNUN	/0
Unspecified at family level		921.95	-	0.02 /0	28.00	3.04%		
Live animals	1010	10,284.51	2.31	0.02%	-	0.0470	_	
Animal feed	1012	7,221.51	-	0.0270	_		_	
Animal containment and habitats	1013	825.96	6.47	0.78%	-		-	
Seeds and bulbs and seedlings and c	1015	43,867.21	7.28	0.02%	_		-	
Floriculture and silviculture produ	1016	1,690.95	-	0.0270	-		-	
Fertilizers and plant nutrients and	1017	9,598.25	-		-		-	
Pest control products	1019	23,772.78	-		-		-	
Live plants of high species or vari	1021	6.80	-		-		_	
Fresh cut floral bouquets	1034	6.70	_		_		-	
Mineral and textile materials	1001	11,753.55	16.78	0.14%	9.13	0.08%	0.14	0.00%
Unspecified at family level		118.66	10.10	0.1-170	-	0.0070		0.0070
Minerals and ores and metals	1110	135.91	_		_		_	
Earth and stone	1111	7,158.98	_		_		0.14	0.00%
Non edible plant and forestry produ	1112	3,813.19	_		5.62	0.15%	-	0.0070
Non edible animal products	1113	42.63	0.46	1.08%	-	0.1370	<u>-</u>	
Fibers and threads and yarns	1115	216.13	-	1.0070	_		_	
Fabrics and leather materials	1116	227.92	16.32	7.16%	3.51	1.54%		
Alloys	1117	40.12	10.52	7.1070	-	1.54 /0	-	
Chemicals	1117	6,121.91	93.94	1.53%	1.97	0.03%		·
Unspecified at family level		1,224.27	- 33.34	1.55 /0	- 1.57	0.0370	-	
Explosive materials	1213	410.88			-			
Elements and gases	1214	1,437.33	-		1.97	0.14%	-	
Additives	1214	2,494.95	-		1.97	0.1476	-	
Colorants	1217	15.81	-		-		-	
Waxes and oils	1217	362.50	0.34	0.09%	-		-	
Solvents	1210		0.34	0.09%	-		-	
	1219	3.90	93.60	54.40%	-		-	
Compounds and mixtures		172.05		54.40%	-		-	
Pharmaceutical drug precursors	1236	0.23	- 0.05	0.070/	-		-	
Resin, rubber, elastomeric material		377.45	8.95	2.37%	-		_	
Unspecified at family level	1010	2.42	-		-		-	
Rubber and elastomers	1310	0.65	-	0.000/	-		-	
Resins and rosins and other resin d	1311	374.38	8.95	2.39%	447.40	0.400/	045.07	4 770/
Paper materials and products	4440	12,187.56	15.70	0.13%	417.13	3.42%	215.67	1.77%
Paper materials	1410	348.52	2.26	0.65%	-	0.000/	-	4 500/
Paper products	1411	10,950.17	13.44	0.12%	108.23	0.99%	173.51	1.58%
Industrial use papers	1412	888.87		2 2 4 2 4	308.90	34.75%	42.16	4.74%
Fuels and lubricants etc.		589,861.70	77.52	0.01%	124.46	0.02%	115.37	0.02%
Unspecified at family level		9,551.15	-		-		-	
Fuels	1510	576,465.59	69.08	0.01%	124.46	0.02%	115.37	0.02%
Gaseous fuels and additives	1511	573.90	-		-		-	
Lubricants and oils and greases and	1512	3,271.06	8.43	0.26%	-		-	
Mining and well drilling equipment		4,659.57	723.92	15.54%	-		-	
Mining and quarrying machinery and	2010	2,245.34	5.67	0.25%	-		-	
Well drilling and operation equipme	2011	1,076.66	-		-		-	
Oil and gas drilling and exploratio	2012	1,284.00	667.08	51.95%	-		-	
Oil and gas operating and productio	2014	53.57	51.16	95.51%	-			
Farming, fishing equipment		39,964.17	678.22	1.70%	-		-	
Agricultural and forestry and lands	2110	33,917.90	650.28	1.92%	-		-	
Fishing and aquaculture equipment	2111	6,046.27	27.93	0.46%	-		-	
Building and construction machinery		8,643.38	3,974.89	45.99%	-		-	
Unspecified at family level		2,895.63	-		-		-	
Heavy construction machinery and eq	2210	5,747.75	3,974.89	69.16%	-		-	
Industrial manufacturing machinery		13,384.46	1,907.73	14.25%	-		-	ĺ
Unspecified at family level		159.70	-		-		-	
Raw materials processing machinery	2310	2,339.02	168.56	7.21%	-		-	
Textile and fabric machinery and ac	2312	1,343.84	188.52	14.03%	-		-	
Lapidary machinery and equipment	2313	51.89	2.00	3.85%	-		-	
Leatherworking repairing machinery	2314	1,743.36	-		-		-	
Industrial process machinery and eq	2315	903.03	218.79	24.23%	-		-	
Foundry machines and equipment and	2316	27.39	-		-		-	
Industrial food and beverage equipm	2318	1,529.63	137.65	9.00%	-		-	
Mixers and their parts and accessor	2319	100.08	2.02	2.02%	-		-	
Mass transfer equipment	2320	418.07	301.07	72.02%	-		-	
Electronic manufacturing machinery	2321	4.31	3.45	80.14%	-		-	
Sawmilling and lumber processing ma	2323	56.40	7.39	13.11%	-		-	
Metal cutting machinery and accesso	2324	952.08	755.03	79.30%	-		-	
Metal forming machinery and accesso	2325	1,049.87	75.21	7.16%	-		-	
Welding and soldering and brazing m	2327	440.76	17.99	4.08%	-		-	
Metal treatment machinery	2328	47.86	26.40	55.16%	-		-	
Industrial machine tools	2329	2,111.36	3.63	0.17%	-		-	
Wire machinery and equipment	2330	105.82					-	
Material handling machinery		73,549.32	1,829.49	2.49%	31.27	0.04%	42.23	0.06%
Unspecified at family level		9,779.97	-		-		-	
Material handling machinery and equ	2410	12,764.47	1,678.69	13.15%	22.94	0.18%	-	
Containers and storage	2411	33,147.96	98.38	0.30%	8.34	0.03%	42.23	0.13%
Packaging materials	2412	4,835.04	26.64	0.55%	-		-	
Industrial refrigeration	2413	6,823.96	20.94	0.31%	-		-	
Packing supplies	2414	6.197.92	4.84	0.08%	-			
Motor vehicles and parts		373,728.80	804.46	0.22%	4,432.65	1.19%	383.81	0.10%
Unspecified at family level		44,507.11	-		-		-	
Motor vehicles	2510	283,816.91	457.08	0.16%	4,100.81	1.44%	383.81	0.14%
Marine transport	2511	4,873.18	-		-		-	
Railway and tramway machinery and e	2512	339.40	26.96	7.94%	-		_	



Arrard 2513 280.72	Spend at family level (Thousand USD)	Family	Total	UNIDO	%	UNOG	%	UNON	%
Nom motorized cycles Transportation components and syste				-		-		-	
Transportation components and syste	Spacecraft	2515	0.79	-		-		-	
Vehicle bodies and failates						-	2.224	-	
Transportation services equipment						331.84	0.96%	-	
Accessors existents and components and 25/20 9.47						-		-	
Power generation machinery 12,106,83 35,30 0.03% 81,50 0.07% 239,29				-	4.0070	-		-	
Power sources 2510 24,389.32 4,946 0,02% 35,16 0,14%				35.30	0.03%	81.50	0.07%	239.29	0.20%
Batteries and generators and kinet 2811 55,284.8 17.24 0.03% - 22.43	Unspecified at family level		3.59	-		-		-	
Electrical wire and cable and harma						35.16	0.14%		
Power generation						-	0.070/		0.04%
Alone Alon									0.56% 0.55%
Tools and general machinery				10.97	0.04 %	39.63	0.1370	103.23	0.55%
Unspecified at family level		2014		453.86	0.40%	41.36	0.04%	4.05	0.00%
Hydraulic machinery and equipment 2712 733.79 20.04 20.18% - -						-			
Priseuratic machinery and equipment 2713				342.43	1.59%	41.36	0.19%	4.05	0.02%
Structures Str						-			
Structures, construction components						-		-	
Unspecified at family level Structural components and basic sha 3010 7,847.39 5.49 0.07% - 11.11 Concrete and cement and plaster 3011 8,280.84 3.00 0.04%		2/14	486.40 197 255 79			7.03	0.00%	150.45	0.08%
Structural components and basics has				•	0.04 /6		0.00 /0		0.00/8
Concrete and cement and plaster 3011 8,280,34 3.00 0.04%		3010			0.07%				0.14%
Structural building products 3013 16.267.37						-		-	
Insulation Survival Starting Survival Starting Survival Surviva		3012	6,096.48	-		-		-	
Exterior finishing materials 3016 1,808.68 171.01 21.9%	J 1					-		-	
Interior finishing materials 3016 1,986.43 1.39 0.07% 0.08 0.00% 112.68					0.400/	-			
Doors and windows and glass 3017							0.000/		5.73%
Plumbing fixtures									2.42%
Construction and maintenance suppor 3019 2,027,18 1,459.98 72.02% - -	U			-	0.21 /0				2.72 /0
Structural materials 3026 \$3,684,99 0.41 0.00%				1,459.98	72.02%		0.2270	-	
Manufacturing components	Portable Structure Building Compone	3024	4,274.46	3.06	0.07%	-		-	
Unspecified at family level 0.22 - - - - - - - - -		3026				-			
Forgings					0.09%		0.07%		0.31%
Rope and chain and cable and wire a 3115 3,980.70 3,54 0,09%		2112				-		-	
Hardware					0.09%	- -		-	
Bearings and bushings and wheels an						9.50	0.11%		0.25%
Grinding and polishing and smoothin 3119 9.40 3.25 34.60%					0.00.1	-	•	-	0.2011
Adhesives and sealants 3120 227.81 - 1.70 0.75% - 26.92 Industrial optics 3121 859.19 2.44 0.28% - 26.92 Industrial optics 3124 8.50 - 0.33 0.02% - 1.000						-		-	
Paints and primers and finishes				3.25	34.60%			-	
Industrial optics				-	0.000/		0.75%	-	0.400/
Pneumatic and hydraulic and electri 3125 1,910.80 - 0.33 0.02% -					0.28%	-		26.92	3.13%
Housings and cabinets and casings 3126 3128 0.89 0.89 100.00% - - - -						0.33	0.02%	-	
Stampings and sheet components 3128 0.89 0.89 100.00%				-			0.0270	_	
Magnets and magnetic materials 3138 2.47 -				0.89	100.00%	-		-	
Machinings				-		-		-	
Caskets						-		-	
Seals					100.00%	-		-	
Sectionic components 3,513.61 36.99 1.05% 2.84 0.08% 13.65						-		-	
Printed circuits and integrated cir 3210 535.03 -		3141			1.05%		0.08%		0.39%
Discrete semiconductor devices 3211 1.33 -		3210			110070		0.007.0		2.55%
Electronic hardware and component p Automation control devices and comp 3215 133,66 35,41 18,28% 2,84 1,47% -	Discrete semiconductor devices			-		-		-	
Automation control devices and comp 3215 193.66 35.41 18.28% 2.84 1.47%						-		-	
Table						-	4 470/	-	
Unspecified at family level Lamps and lightbulbs and lamp compo 3910 33,510.72 163.95 0.49% 159.76 0.48% 45.41 Lighting Fixtures and Accessories 3911 7,173.61 Electrical equipment and components 3912 31,751.63 3.87 0.01% 64.93 0.20% 158.09 Electrical wire management devices 3913 783.15 - 0.44 Distribution equipment 35,297.91 425.88 1.21% 67.15 0.19% 144.15 Unspecified at family level 0.31 - Heating and ventilation and air cir Hold and gas distribution 4014 691.87 1.95 0.28% 35.91 15.90 16.46 0.12% 52.97 Fluid and gas distribution Industrial pumps and compressors 4015 12,788.47 91.97 0.72% - 15.80 Industrial filtering and purificati 4016 3,607.07 19.40 0.54% 0.49 0.01% - Pipe piping and pipe fittings 4018 57.05 - Laboratory and testing equipment Unspecified at family level 20,107.68 - Laboratory and scientific equipment 4110 42,425.30 1,466.40 3.46% - Unspecified at family level 615,732.11 - 44.53 0.01% 2.43 Unspecified at family level 4.2e 271,504.75		3215							0.28%
Lamps and lightbulbs and lamp compo Lighting Fixtures and Accessories 3911 7,173.61 561.81 7,83%				729.03	1.00 /6	224.70	0.51/6		0.20/0
Lighting Fixtures and Accessories 3911 7,173.61 561.81 7.83% -		3910		163.95	0.49%	159.76	0.48%		0.14%
Electrical wire management devices 3913 783.15 -						-			
Distribution equipment 35,297.91 425.88 1.21% 67.15 0.19% 144.15				3.87	0.01%	64.93	0.20%		0.50%
Unspecified at family level		3913		-		-			0.06%
Heating and ventilation and air cir 4010 13,636.07 312.56 2.29% 16.46 0.12% 52.97 Fluid and gas distribution 4014 691.87 1.95 0.28% 35.91 5.19% -					1.21%		0.19%		0.41%
Fluid and gas distribution 4014 691.87 1.95 0.28% 35.91 5.19% -		4040			2.200/		0.120/		0.200/
Industrial pumps and compressors 4015 12,788.47 91.97 0.72% - 15.80 Industrial filtering and purificati 4016 3,607.07 19.40 0.54% 0.49 0.01% - Pipe piping and pipe fittings 4017 4,517.07 - 14.29 0.32% 75.38 Tubes tubing and tube fittings 4018 57.05 - - Laboratory and testing equipment 113,017.80 3,273.33 2.90% 27.15 0.02% - Unspecified at family level 20,107.68 - - - Laboratory and scientific equipment 4110 42,425.30 1,466.40 3.46% - - Measuring and observing and testing 4111 36,091.52 1,766.31 4.89% 27.15 0.08% - Laboratory supplies and fixtures 4112 14,393.29 40.62 0.28% - - Medical equipment 615,732.11 - 44.53 0.01% 2.43 Unspecified at family level 4.2e 271,504.75 - -									0.39%
Industrial filtering and purificati							0.1070		0.12%
Tubes tubing and tube fittings 4018 57.05							0.01%	-	0270
Laboratory and testing equipment 113,017.80 3,273.33 2.90% 27.15 0.02% - Unspecified at family level 20,107.68 - - - - Laboratory and scientific equipment 4110 42,425.30 1,466.40 3.46% - - Measuring and observing and testing 4111 36,091.52 1,766.31 4.89% 27.15 0.08% - Laboratory supplies and fixtures 4112 14.393.29 40.62 0.28% - - - Medical equipment 615,732.11 - 44.53 0.01% 2.43 Unspecified at family level 4.2e 271,504.75 - - - -		4017	•	-		14.29	0.32%	75.38	1.67%
Unspecified at family level 20,107.68		4018						_	
Laboratory and scientific equipment 4110 42,425.30 1,466.40 3.46% - - Measuring and observing and testing 4111 36,091.52 1,766.31 4.89% 27.15 0.08% - Laboratory supplies and fixtures 4112 14.393.29 40.62 0.28% - - - Medical equipment 615,732.11 - 44.53 0.01% 2.43 Unspecified at family level 4.2e 271,504.75 - - - - -				3,273.33	2.90%	27.15	0.02%		
Measuring and observing and testing 4111 36,091.52 1,766.31 4.89% 27.15 0.08% - Laboratory supplies and fixtures 4112 14.393.29 40.62 0.28% - - - Medical equipment 615,732.11 - 44.53 0.01% 2.43 Unspecified at family level 4.2e 271,504.75 - - - -		/110		1 466 40	3 160/	-			
Laboratory supplies and fixtures 4112 14.393,29 40.62 0.28% - - Medical equipment 615,732.11 - 44.53 0.01% 2.43 Unspecified at family level 4.2e 271,504.75 - - - -							0.08%		
Medical equipment 615,732.11 - 44.53 0.01% 2.43 Unspecified at family level 4.2e 271,504.75 - - - - -			•			-	0.0070		
Unspecified at family level 4.2e 271,504.75				-	3.2370	44.53	0.01%		0.00%
Veterinary equipment and supplies 4212 3.752.45	Unspecified at family level			-					
	Veterinary equipment and supplies	4212	3,752.45	-		-		-	
Medical apparel and textiles 4213 1,115.55						-	0.6404	-	
Patient care and treatment products 4214 49,625.49 - 6.72 0.01% -							0.01%	-	
Dental equipment and supplies 4215 774.57 Dialysis equipment and supplies 4216 0.94				-		-		-	



Spend at family level (Thousand USD)	Family	Total	UNIDO	%	UNOG	%	UNON	%
Mobile medical services products	1 anning	76.320.91	ONIDO	70	19.38	0.03%	ONON	/0
	1010	-,	-				-	
Patient exam and monitoring product	4218	18,495.91	-		11.63	0.06%	-	
Medical facility products	4219	18,566.44	-		6.80	0.04%	-	
Medical diagnostic imaging and nucl	4220	3,439.35	-		-		-	
Independent living aids for the phy	4221	13,529.71	-		-		-	
Intravenous and arterial administra	4222	189.31	-		-		-	
Clinical nutrition	4223	151,073.34	-		-		-	
Orthopedic and prosthetic and sport	4224	211.85	-		-		-	
Physical and occupational therapy a	4225	5.04	_		_		_	
Postmortem and mortuary equipment a	4226	38.21						
			-		-			
Respiratory and anesthesia and resu	4227	3,081.43	-		-		-	
Medical cleaning and sterilization	4228	1,474.50	-		-		-	
Surgical products	4229	1,086.03	-		-		1.29	0.12%
Medical training and education supp	4230	1,023.61	-		-		-	
Wound care products	4231	422.73	-		-		1.14	0.27%
IT and communications equipment		458,930.92	735.14	0.16%	7,352.32	1.60%	3,029.04	0.66%
Unspecified at family level		51,903.44	-	0070	-,000_			0.0070
Communications Devices and Accessor	4319	21,128.09	18.07	0.09%	143.52	0.68%	33.40	0.16%
Components for information technolo	4320	24,208.98	8.82	0.04%	512.93	2.12%	509.97	2.11%
Computer Equipment and Accessories	4321	196,122.15	598.34	0.31%	3,033.28	1.55%	602.79	0.31%
Data Voice or Multimedia Network Eq	4322	101,422.09	18.66	0.02%	1,736.92	1.71%	1,658.64	1.64%
Software	4323	64,146.16	91.25	0.14%	1,925.67	3.00%	224.23	0.35%
Office equipment		157,379.21	100.29	0.06%	632.25	0.40%	72.96	0.05%
Unspecified at family level		28,656.02	_	-	_	•	_	
Office machines and their supplies	4410	84,148.09	72.63	0.09%	586.98	0.70%	35.48	0.04%
Office and desk accessories	4411	10,702.82	2.88	0.03%	10.07	0.09%	0.59	0.01%
		33,872.28					36.90	
Office supplies	4412		24.78	0.07%	35.19	0.10%		0.11%
Printing, photo and AV equipment		16,408.01	197.70	1.20%	626.18	3.82%	64.31	0.39%
Unspecified at family level		24.27	-		-		-	
Printing and publishing equipment	4510	2,613.63	87.67	3.35%	-		17.75	0.68%
Audio and visual presentation and c	4511	9,382.16	28.79	0.31%	610.48	6.51%	30.96	0.33%
Photographic or filming or video eq	4512	4,024.22	31.66	0.79%	15.70	0.39%	15.60	0.39%
Photographic and recording media	4513	345.78	42.95	12.42%	_		_	
Photographic filmmaking supplies	4514	17.95	6.63	36.96%	_		_	
Security and safety equipment	4014	71,568.55	193.18	0.27%	303.74	0.42%	336.81	0.47%
				0.27 /0	303.74	0.42 /		0.47 /0
Unspecified at family level	1010	75.75	-		-	0.000/	-	0.040/
Light weapons and ammunition	4610	8,744.01	-		20.38	0.23%	82.30	0.94%
Rockets and subsystems	4613	13.39	-		-		-	
Law enforcement	4615	12,429.07	-		0.79	0.01%	115.09	0.93%
Public safety and control	4616	452.17	-		-		-	
Security surveillance and detection	4617	17,552.48	_		42.08	0.24%	84.58	0.48%
Personal safety and protection	4618	8,350.64	193.18	2.31%	136.77	1.64%	54.85	0.66%
Fire protection	4619	3,024.14	100.10	2.0170	103.72	3.43%	-	0.0070
		•	-			3.43%		
Defense and law enforcement and sec	4620	12,513.71	-		-		-	
Workplace safety equipment and supp	4621	1,290.22	-		-		-	
Military weapon and ammunition disa	4622	7,122.98	-		-		-	
Cleaning equipment		28,313.84	33.57	0.12%	8.62	0.03%	159.71	0.56%
Unspecified at family level		48.12	-		-		-	
Water and wastewater treatment supp	4710	22,569.12	18.66	0.08%	2.89	0.01%	9.30	0.04%
Industrial laundry and dry cleaning	4711	388.45	0.31	0.08%		0.0170	-	0.0170
Janitorial equipment	4712	1,748.88	6.61	0.38%			150.41	8.60%
						0.400/		0.00%
Cleaning and janitorial supplies	4713	3,559.26	7.99	0.22%	5.73	0.16%	-	
Services industry equipment		13,840.49	30.41	0.22%	81.93	0.59%	-	
Institutional food services equipme	4810	13,562.49	30.25	0.22%	81.93	0.60%	-	
Vending machines	4811	39.96	0.16	0.40%	-		-	
Funeral equipment and materials	4813	238.04	-		-		-	
Sports and recreational equipment		170,462.56			8.88	0.01%	10.39	0.01%
Unspecified at family level		3.94	_		-		-	
Collectibles and awards	4910	2,029.89	_		8.88	0.44%	-	
Camping and outdoor equipment and a	4912	164,067.13	-		-	0.1170	_	
			-		-		-	
Fishing and hunting equipment	4913	17.06					-	
Winter sports equipment	4915	36.13	-		-		-	
Field and court sports equipment	4916	488.29	-		-		-	
Gymnastics and boxing equipment	4917	107.18	-		-		-	
Target and table games and equipmen	4918	97.95	-		-		-	
Fitness equipment	4920	998.67	-		-		10.39	1.04%
Other sports	4921	77.95	-		-		-	
Sports equipment and accessories	4922	2,528.10	-		_		_	
Recreation and playground and swimm	4924	10.28	-		-		-	
	7047		27.93	0.00%			45.57	0.00%
Food and beverage products		1,891,217.08	27.93	0.00%	-			0.00%
Unspecified at family level	50.15	1,361,183.19	-		-		-	
Nuts and seeds	5010	1,268.24	-		-		-	
Meat and poultry products	5011	974.84	-		-		-	
Seafood	5012	8,543.14	-		-		-	
Dairy products and eggs	5013	13,197.83	-		-		-	
Edible oils and fats	5015	8,598.83	-		-		-	
Chocolate and sugars and sweeteners	5016	3,663.88	2.25	0.06%	-		-	
Seasonings and preservatives	5017	35.79	2.20	3.0070	-			
					-		-	
Bread and bakery products	5018	4,099.17	-	0.000/	-		-	
Prepared and preserved foods	5019	443,400.63	11.26	0.00%	-		-	
Beverages	5020	3,050.57	11.26	0.37%	-		45.57	1.49%
Tobacco and smoking products and su	5021	12.23	-		-		-	
Cereal and pulse products	5022	32,506.24	-		-		-	
Fresh fruits	5030	163.88	3.16	1.93%	-		-	
Dried fruit	5032	16.46	-		-			
		.0.10						



Seriest family level (Processed USD) Pamily Fortil UNIDO V. UNION		- "		LINUDA	0/	IIIIOO	0/	IIIION	0/
Camend of jamed fluit Camend of jamed rough (1) Camend of jamed rough (1) Camend of jamed organic fluit Sold 9 38.58 9				UNIDO	%	UNOG	%	UNON	%
Camod of jarred organic field				-		-		-	
Fresh fruit juries				-		-		-	
Fresh vegetables				-		-		-	
Common C	Fresh fruit purees	5038	1.30	-		-		-	
Dried vegetables		5040	2,953.94	-		-		-	
Gamned or jarnet vegetables 5046 381-90	Organic fresh vegetables	5041		-		-		-	
Gamendo or jarred torganic vegetables	Dried vegetables	5042	6,372.55	-		-		-	
Nutritional supplements School Top-Description School Top-Description To	Canned or jarred vegetables	5046	361.90	-		-		-	
Nutritional supplements School Top-Description School Top-Description To		5047	32.26	-		-		-	
Pharmacuticals, contracoptives, vaccines				-		-		-	
Unspecified at family level 1,887,084.90		0000				108.06	0.00%	94.04	0.00%
Americal trick-normalides and 5110 140,208.70 - 0.57 0.0076						100.00	0.0070		
Antenythmics and antenginals and 5112 1,039.55		5110		-		-			
Hematicle drugs			•	-		-			0.0070
Central nervous system drugs	, ,			-		-			4.400/
Autonomic nervous system drugs Drugs affecting the resprisorly ta Strip Stri				-		-			
Drugs affecting the respiratory tax			·	-		-		2.53	0.14%
Drugs affecting the gastrointestina 5117 33,477	, ,			-		-		-	
Homones and hormone antagonists 5118 2,999.54				-		-		-	
Agents affecting water and electrol 5119 2.999.54	Drugs affecting the gastrointestina	5117	834.77	-		-		-	
Immunomodulating drugs	Hormones and hormone antagonists	5118	37,925.13	-		-		-	
Drugs affecting the ears, eye, nose	Agents affecting water and electrol	5119	2,999.54	-		-		-	
Drugs affecting the ears, eye, nose	Immunomodulating drugs	5120	612,146.00	-		108.06	0.02%	46.84	0.01%
Adriente blocking agents 5126 184.24 - - - -		5124		-		-		-	
Anaesthetic drugs and related adjun 5127 174.47				-		-		-	
Antibacterials 5129 4.31 Antidurpostants 5129 4.31 Antidurpostants 5129 4.31 Antidurpostants 5129 4.31 Antidurpostantianes or H1 blockers 5131 541.96 Antidurposting 5131 541.96 Antidurposting 5131 541.96 Antidurposting 5132 490.69 Antidurposting 5132 490.69 Antidurposting 5132 490.69 Antidurposting 5133 40.04.22	0 0			_		_		_	
Antidepressants Antidepressant	9			_		_		_	
Antihispalmines or H1 blockers 5131 541.96				-		-		-	
Anthistamines or HI blockers 5132 490.68	•			-		-		-	
Anthyperlipidemic and hypocholeste 5132 490.69				-		-		-	
Antipsycholics 5133 0.02				-		-		-	
Antivirial drugs	71 1 71			-		-		-	
Estrogens and progestins and intern 5135 76,909.36 - - - -				-		-		-	
Controlled substance analgesics 5137 12.41	Antiviral drugs	5134	40,084.26	-		-		-	
Nonsteroidal anti inflammatory drug 5138 663.65	Estrogens and progestins and intern	5135	76,909.36	-		-		-	
Sympathomimetic or adrenergic drugs 5139 337.88 - -	Controlled substance analgesics	5137	12.41	-		-		-	
Sympathomimetic or adrenergic drugs 5139 337,88 - -	Nonsteroidal anti inflammatory drug		663,65	-		-		-	
Tranquilizers and antimanic and and 5140 1.68		5139	337.58	-		-		-	
Corticosteroids				-		-		_	
Antihypertensive drugs Radiopharmaceuticals and contrast m 5144 22295				_		_		_	
Radiopharmaceuticals and contrast m									
Antiselpitics				-		-		-	
Antiseptics 130,116.42 33,82 -				-		-		-	
Domestic appliances and electronics				-		-		-	
Unspecified at family level 2,940,64		5147		-		05.00	0.000/	44.40	0.040/
Floor coverings						35.23	0.03%	11.12	0.01%
Bedclothes and table and kitchen li				-		-		-	
Window treatments				-		-		-	
Domestic appliances	Bedclothes and table and kitchen li	5212	79,574.41	-		-		-	
Domestic kitchenware and kitchen su 5215 29,054,57 35,23 0,27%	Window treatments	5213	654.97	-		-		9.88	1.51%
Consumer electronics	Domestic appliances	5214	2,785.40	-		-		-	
Consumer electronics	Domestic kitchenware and kitchen su	5215	29.054.57	-		-		1.24	0.00%
Apparel, lugage and personal care				-		35.23	0.27%	-	
Clothing				-				101.00	0.08%
Clothing						- 10-1.00	0.0070	-	0.0070
Footwear		5310				104.68	0.35%	57.66	0.10%
Luggage and handbags and packs and 5312 177.36 -				-		104.00	0.5570		
Personal care products 5313 49,448.19 - 29.14 0.06% Sewing supplies and accessories 5314 5.13				-		-			0.56%
Sewing supplies and accessories 5314 5,13				-		-			0.000/
Timepieces Sevelry and gemstones 76.27				-		-		29.14	0.06%
Unspecified at family level 5411 15.63 - - - - - -		5314				-		-	
Timepieces									
Published products				-		-		-	
Unspecified at family level 54,802.70		5411							
Printed media 5510 28,968.94 76.94 0.27% 66.88 0.23% 63.73 0.22% Electronic reference material 5511 1,033.91 39.44 3.81% 43.74 4.23% 10.81 1.05% Signage and accessories 5512 5,721.44 7.59 0.13% 75.15 1.31% 341.29 5.97% Furniture 92,147.19 361.19 0.39% 146.17 0.16% 494.75 0.54% Unspecified at family level 361.55 - - 29.90 8.27% Accommodation furniture 5610 75,811.31 332.57 0.44% 5.26 0.01% 43.87 0.06% Classroom and instructional and ins 5612 1,967.79 - </td <td>Published products</td> <td></td> <td>90,526.99</td> <td>123.97</td> <td>0.14%</td> <td>185.78</td> <td>0.21%</td> <td>415.83</td> <td>0.46%</td>	Published products		90,526.99	123.97	0.14%	185.78	0.21%	415.83	0.46%
Printed media 5510 28,968.94 76.94 0.27% 66.88 0.23% 63.73 0.22% Electronic reference material 5511 1,033.91 39.44 3.81% 43.74 4.23% 10.81 1.05% Furniture 92,147.19 361.19 0.39% 75.15 1.31% 341.29 5.97% Furniture 92,147.19 361.19 0.39% 146.17 0.16% 494.75 0.54% Unspecified at family level 361.55 - - 29.90 8.27% Accommodation furniture 5610 75,811.31 332.57 0.44% 5.26 0.01% 43.87 0.06% Commercial and industrial furniture 5611 13,962.64 18.18 0.13% 140.90 1.01% 409.33 2.93% Classroom and instructional and ins 5612 1,967.79 - - - - - - - - - - - - - - - - - - </td <td></td> <td></td> <td>54,802.70</td> <td></td> <td></td> <td></td> <td></td> <td>-</td> <td></td>			54,802.70					-	
Electronic reference material 5511 1,033.91 39.44 3.81% 43.74 4.23% 10.81 1.05% Signage and accessories 5512 5.721.44 7.59 0.13% 75.15 1.31% 341.29 5.97% Furniture 92,147.19 361.19 0.39% 146.17 0.16% 494.75 0.54% 1.05% 1.0		5510	28,968.94	76.94	0.27%	66.88	0.23%	63.73	0.22%
Signage and accessories 5512 5,721.44 7.59 0.13% 75.15 1.31% 341.29 5.97%									
Purniture 92,147.19 361.19 0.39% 146.17 0.16% 494.75 0.54%		5511	1.033.91	39.44					
Unspecified at family level	Electronic reference material							341 29	5 97%
Accommodation furniture 5610 75,811.31 332.57 0.44% 5.26 0.01% 43.87 0.06% Commercial and industrial furniture 5611 13,962.64 18.18 0.13% 140.90 1.01% 409.33 2.93% Classroom and instructional and ins 5612 1,967.79 - - - - - Merchandising furniture and accesso 5613 25.18 10.43 41.41% - 11.64 46.22% Decorative adomments 5614 18.73 - <td< td=""><td>Electronic reference material Signage and accessories</td><td></td><td>5,721.44</td><td>7.59</td><td>0.13%</td><td>75.15</td><td>1.31%</td><td></td><td></td></td<>	Electronic reference material Signage and accessories		5,721.44	7.59	0.13%	75.15	1.31%		
Commercial and industrial furniture 5611 13,962.64 18.18 0.13% 140.90 1.01% 409.33 2.93% Classroom and instructional and ins 5612 1,967.79 -	Electronic reference material Signage and accessories Furniture		5,721.44 92,147.19	7.59	0.13%	75.15	1.31%	494.75	0.54%
Classroom and instructional and ins 5612 1,967.79 -	Electronic reference material Signage and accessories Furniture Unspecified at family level	5512	5,721.44 92,147.19 361.55	7.59 361.19 -	0.13% 0.39%	75.15 146.17 -	1.31% 0.16%	494.75 29.90	0.54% 8.27%
Merchandising furniture and accesso 5613 25.18 10.43 41.41% - 11.64 46.22% Decorative adomments 5614 18.73 -	Electronic reference material Signage and accessories Furniture Unspecified at family level Accommodation furniture	5512 5610	5,721.44 92,147.19 361.55 75,811.31	7.59 361.19 - 332.57	0.13% 0.39% 0.44%	75.15 146.17 - 5.26	1.31% 0.16% 0.01%	494.75 29.90 43.87	0.54% 8.27% 0.06%
Decorative adornments 5614 18.73 -	Electronic reference material Signage and accessories Furniture Unspecified at family level Accommodation furniture Commercial and industrial furniture	5512 5610 5611	5,721.44 92,147.19 361.55 75,811.31 13,962.64	7.59 361.19 - 332.57	0.13% 0.39% 0.44%	75.15 146.17 - 5.26	1.31% 0.16% 0.01%	494.75 29.90 43.87	0.54% 8.27% 0.06%
Musical instruments and arts and crafts 96,291.68 - - 25.20 0.03% Unspecified at family level 83,224.02 - - 25.20 0.03% Developmental and professional teac 6010 9,569.22 - - - - Arts and crafts equipment and acces 6012 162.64 - - - - Musical Instruments and parts and a form and a games 6013 3,243.52 - - - - - Toys and games 6014 92.28 -	Electronic reference material Signage and accessories Furniture Unspecified at family level Accommodation furniture Commercial and industrial furniture Classroom and instructional and ins	5512 5610 5611 5612	5,721.44 92,147.19 361.55 75,811.31 13,962.64 1,967.79	7.59 361.19 - 332.57 18.18	0.13% 0.39% 0.44% 0.13%	75.15 146.17 - 5.26	1.31% 0.16% 0.01%	494.75 29.90 43.87 409.33	0.54% 8.27% 0.06% 2.93%
Unspecified at family level 83,224.02 25.20 0.03% Developmental and professional teac 6010 9,569.22	Electronic reference material Signage and accessories Furniture Unspecified at family level Accommodation furniture Commercial and industrial furniture Classroom and instructional and ins Merchandising furniture and accesso	5512 5610 5611 5612 5613	5,721.44 92,147.19 361.55 75,811.31 13,962.64 1,967.79 25.18	7.59 361.19 - 332.57 18.18 - 10.43	0.13% 0.39% 0.44% 0.13%	75.15 146.17 - 5.26 140.90 -	1.31% 0.16% 0.01%	494.75 29.90 43.87 409.33	0.54% 8.27% 0.06% 2.93%
Developmental and professional teac 6010 9,569.22 - - - - Arts and crafts equipment and acces 6012 162.64 - - - Musical Instruments and parts and a foots and games 6013 3,243.52 - - - Toys and games 6014 92.28 - - - Financial instruments products 2,766.30 - - - Bank offered products 6410 0.58 - - - Securities 6411 8.47 - - - Insurable interest contracts 6412 104.85 - - -	Electronic reference material Signage and accessories Furniture Unspecified at family level Accommodation furniture Commercial and industrial furniture Classroom and instructional and ins Merchandising furniture and accesso Decorative adornments	5512 5610 5611 5612 5613	5,721.44 92,147.19 361.55 75,811.31 13,962.64 1,967.79 25.18 18.73	7.59 361.19 - 332.57 18.18 - 10.43	0.13% 0.39% 0.44% 0.13%	75.15 146.17 - 5.26 140.90 - -	1.31% 0.16% 0.01%	494.75 29.90 43.87 409.33 - 11.64	0.54% 8.27% 0.06% 2.93% 46.22%
Arts and crafts equipment and acces 6012 162.64 - - - - Musical Instruments and parts and a foot of the provided state of the provi	Electronic reference material Signage and accessories Furniture Unspecified at family level Accommodation furniture Commercial and industrial furniture Classroom and instructional and ins Merchandising furniture and accesso Decorative adornments Musical instruments and arts and crafts	5512 5610 5611 5612 5613	5,721.44 92,147.19 361.55 75,811.31 13,962.64 1,967.79 25.18 18.73 96,291.68	7.59 361.19 - 332.57 18.18 - 10.43	0.13% 0.39% 0.44% 0.13%	75.15 146.17 - 5.26 140.90 - -	1.31% 0.16% 0.01%	494.75 29.90 43.87 409.33 - 11.64 - 25.20	0.54% 8.27% 0.06% 2.93% 46.22%
Arts and crafts equipment and acces 6012 162.64 - - - - Musical Instruments and parts and a foot of the provided state of the provi	Electronic reference material Signage and accessories Furniture Unspecified at family level Accommodation furniture Commercial and industrial furniture Classroom and instructional and ins Merchandising furniture and accesso Decorative adornments Musical instruments and arts and crafts Unspecified at family level	5610 5611 5612 5613 5614	5,721.44 92,147.19 361.55 75,811.31 13,962.64 1,967.79 25.18 18.73 96,291.68 83,224.02	7.59 361.19 - 332.57 18.18 - 10.43	0.13% 0.39% 0.44% 0.13%	75.15 146.17 - 5.26 140.90 - - -	1.31% 0.16% 0.01%	494.75 29.90 43.87 409.33 - 11.64 - 25.20	0.54% 8.27% 0.06% 2.93% 46.22%
Musical Instruments and parts and a Toys and games 6013 3,243.52 -	Electronic reference material Signage and accessories Furniture Unspecified at family level Accommodation furniture Commercial and industrial furniture Classroom and instructional and ins Merchandising furniture and accesso Decorative adornments Musical instruments and arts and crafts Unspecified at family level	5610 5611 5612 5613 5614	5,721.44 92,147.19 361.55 75,811.31 13,962.64 1,967.79 25.18 18.73 96,291.68 83,224.02	7.59 361.19 - 332.57 18.18 - 10.43	0.13% 0.39% 0.44% 0.13%	75.15 146.17 - 5.26 140.90 - - -	1.31% 0.16% 0.01%	494.75 29.90 43.87 409.33 - 11.64 - 25.20 25.20	0.54% 8.27% 0.06% 2.93% 46.22%
Toys and games 6014 92.28 - - - Financial instruments products 2,766.30 - - - Bank offered products 6410 0.58 - - - Securities 6411 8.47 - - - Insurable interest contracts 6412 104.85 - - -	Electronic reference material Signage and accessories Furniture Unspecified at family level Accommodation furniture Commercial and industrial furniture Classroom and instructional and ins Merchandising furniture and accesso Decorative adornments Musical instruments and arts and crafts Unspecified at family level Developmental and professional teac	5610 5611 5612 5613 5614	5,721.44 92,147.19 361.55 75,811.31 13,962.64 1,967.79 25.18 18.73 96,291.68 83,224.02 9,569.22	7.59 361.19 - 332.57 18.18 - 10.43	0.13% 0.39% 0.44% 0.13%	75.15 146.17 - 5.26 140.90 - - - -	1.31% 0.16% 0.01%	494.75 29.90 43.87 409.33 - 11.64 - 25.20 25.20	0.54% 8.27% 0.06% 2.93% 46.22%
Financial instruments products 2,766.30 - - - Bank offered products 6410 0.58 - - - Securities 6411 8.47 - - - Insurable interest contracts 6412 104.85 - - -	Electronic reference material Signage and accessories Furniture Unspecified at family level Accommodation furniture Commercial and industrial furniture Classroom and instructional and ins Merchandising furniture and accesso Decorative adornments Musical instruments and arts and crafts Unspecified at family level Developmental and professional teac Arts and crafts equipment and acces	5610 5611 5612 5613 5614 6010 6012	5,721.44 92,147.19 361.55 75,811.31 13,962.64 1,967.79 25.18 18.73 96,291.68 83,224.02 9,569.22 162.64	7.59 361.19 - 332.57 18.18 - 10.43	0.13% 0.39% 0.44% 0.13%	75.15 146.17 - 5.26 140.90 - - - -	1.31% 0.16% 0.01%	494.75 29.90 43.87 409.33 - 11.64 - 25.20 25.20	0.54% 8.27% 0.06% 2.93% 46.22%
Bank offered products 6410 0.58 - - - Securities 6411 8.47 - - - Insurable interest contracts 6412 104.85 - - -	Electronic reference material Signage and accessories Furniture Unspecified at family level Accommodation furniture Commercial and industrial furniture Classroom and instructional and ins Merchandising furniture and accesso Decorative adornments Musical instruments and arts and crafts Unspecified at family level Developmental and professional teac Arts and crafts equipment and acces Musical Instruments and parts and a	5610 5611 5612 5613 5614 6010 6012 6013	5,721.44 92,147.19 361.55 75,811.31 13,962.64 1,967.79 25.18 18.73 96,291.68 83,224.02 9,569.22 162.64 3,243.52	7.59 361.19 - 332.57 18.18 - 10.43	0.13% 0.39% 0.44% 0.13%	75.15 146.17 - 5.26 140.90 - - - - - -	1.31% 0.16% 0.01%	494.75 29.90 43.87 409.33 - 11.64 - 25.20 25.20	0.54% 8.27% 0.06% 2.93% 46.22%
Securities 6411 8.47 - - - Insurable interest contracts 6412 104.85 - - - -	Electronic reference material Signage and accessories Furniture Unspecified at family level Accommodation furniture Classroom and instructional and ins Merchandising furniture and accesso Decorative adornments Musical instruments and arts and crafts Unspecified at family level Developmental and professional teac Arts and crafts equipment and acces Musical Instruments and parts and a Toys and games	5610 5611 5612 5613 5614 6010 6012 6013	5,721.44 92,147.19 361.55 75,811.31 13,962.64 1,967.79 25.18 18.73 96,291.68 83,224.02 9,569.22 162.64 3,243.52 92.28	7.59 361.19 - 332.57 18.18 - 10.43 - - -	0.13% 0.39% 0.44% 0.13%	75.15 146.17 - 5.26 140.90 - - - - - - - -	1.31% 0.16% 0.01%	494.75 29.90 43.87 409.33 - 11.64 - 25.20 25.20	0.54% 8.27% 0.06% 2.93% 46.22%
Insurable interest contracts 6412 104.85	Electronic reference material Signage and accessories Furniture Unspecified at family level Accommodation furniture Classroom and instructional and ins Merchandising furniture and accesso Decorative adornments Musical instruments and arts and crafts Unspecified at family level Developmental and professional teac Arts and crafts equipment and acces Musical Instruments and parts and a Toys and games Financial instruments products	5610 5611 5612 5613 5614 6010 6012 6013 6014	5,721.44 92,147.19 361.55 75,811.31 13,962.64 1,967.79 25.18 18.73 96,291.68 83,224.02 9,569.22 162.64 3,243.52 92.28 2,766.30	7.59 361.19 - 332.57 18.18 - 10.43 - - - -	0.13% 0.39% 0.44% 0.13%	75.15 146.17 - 5.26 140.90 - - - - - - - - -	1.31% 0.16% 0.01%	494.75 29.90 43.87 409.33 - 11.64 25.20 25.20	0.54% 8.27% 0.06% 2.93% 46.22%
	Electronic reference material Signage and accessories Furniture Unspecified at family level Accommodation furniture Commercial and industrial furniture Classroom and instructional and ins Merchandising furniture and accesso Decorative adornments Musical instruments and arts and crafts Unspecified at family level Developmental and professional teac Arts and crafts equipment and acces Musical Instruments and parts and a Toys and games Financial instruments products Bank offered products	5610 5611 5612 5613 5614 6010 6012 6013 6014	5,721.44 92,147.19 361.55 75,811.31 13,962.64 1,967.79 25.18 18.73 96,291.68 83,224.02 9,569.22 162.64 3,243.52 92.28 2,766.30 0.58	7.59 361.19 - 332.57 18.18 - 10.43	0.13% 0.39% 0.44% 0.13%	75.15 146.17 - 5.26 140.90 - - - - - - - - -	1.31% 0.16% 0.01%	494.75 29.90 43.87 409.33 - 11.64 25.20 25.20	0.54% 8.27% 0.06% 2.93% 46.22%
General agreements and contracts 6413 2.652.40	Electronic reference material Signage and accessories Furniture Unspecified at family level Accommodation furniture Commercial and industrial furniture Classroom and instructional and ins Merchandising furniture and accesso Decorative adornments Musical instruments and arts and crafts Unspecified at family level Developmental and professional teac Arts and crafts equipment and acces Musical Instruments and parts and a Toys and games Financial instruments products Bank offered products Securities	5512 5610 5611 5612 5613 5614 6010 6012 6013 6014 6410 6410 6411	5,721.44 92,147.19 361.55 75,811.31 13,962.64 1,967.79 25.18 18.73 96,291.68 83,224.02 9,569.22 162.64 3,243.52 92.28 2,766.30 0.58 8.47	7.59 361.19 	0.13% 0.39% 0.44% 0.13%	75.15 146.17 - 5.26 140.90 - - - - - - - - -	1.31% 0.16% 0.01%	494.75 29.90 43.87 409.33 - 11.64 25.20 25.20	0.54% 8.27% 0.06% 2.93% 46.22%
	Electronic reference material Signage and accessories Furniture Unspecified at family level Accommodation furniture Commercial and industrial furniture Classroom and instructional and ins Merchandising furniture and accesso Decorative adornments Musical instruments and arts and crafts Unspecified at family level Developmental and professional teac Arts and crafts equipment and acces Musical Instruments and parts and a Toys and games Financial instruments products Bank offered products Securities Insurable interest contracts	5610 5611 5612 5613 5614 6010 6012 6013 6014 6410 6411 6412	5,721.44 92,147.19 361.55 75,811.31 13,962.64 1,967.79 25.18 18.73 96,291.68 83,224.02 9,569.22 162.64 3,243.52 92.28 2,766.30 0.58 8.47 104.85	7.59 361.19 - 332.57 18.18 - 10.43	0.13% 0.39% 0.44% 0.13%	75.15 146.17 - 5.26 140.90 - - - - - - - - -	1.31% 0.16% 0.01%	494.75 29.90 43.87 409.33 - 11.64 25.20 25.20	0.54% 8.27% 0.06% 2.93% 46.22%
	Electronic reference material Signage and accessories Furniture Unspecified at family level Accommodation furniture Commercial and industrial furniture Classroom and instructional and ins Merchandising furniture and accesso Decorative adornments Musical instruments and arts and crafts Unspecified at family level Developmental and professional teac Arts and crafts equipment and acces Musical Instruments and parts and a Toys and games Financial instruments products Bank offered products Securities Insurable interest contracts	5610 5611 5612 5613 5614 6010 6012 6013 6014 6410 6411 6412	5,721.44 92,147.19 361.55 75,811.31 13,962.64 1,967.79 25.18 18.73 96,291.68 83,224.02 9,569.22 162.64 3,243.52 92.28 2,766.30 0.58 8.47 104.85	7.59 361.19 - 332.57 18.18 - 10.43	0.13% 0.39% 0.44% 0.13%	75.15 146.17 - 5.26 140.90 - - - - - - - - -	1.31% 0.16% 0.01%	494.75 29.90 43.87 409.33 - 11.64 25.20 25.20	0.54% 8.27% 0.06% 2.93% 46.22%



Spend at family level (Thousand USD)	Family	Total	UNIDO	%	UNOG	%	UNON	%
Farming, fishing, forestry services	1 cirriny	31,759.11	2.359.10	7.43%	-	/0	ONON-	/0
Unspecified at family level		79.22	2,000.10	7.4370			_	
Fisheries and aquaculture	7010	1,197.66	122.80	10.25%	-		-	
Horticulture	7010		57.45	1.05%	-		-	
	7011	5,472.71	57.45 -	1.05%	-		-	
Livestock services		2,149.07		4.470/	-		-	
Land and soil preparation and manag	7013	651.31	7.64	1.17%	-		-	
Crop production and management and	7014	3,374.14	556.08	16.48%	-		-	
Forestry	7015	1,409.60	-		-		-	
Wildlife and flora	7016	583.75	10.33	1.77%	-		-	
Water resources development and ove	7017	16,841.64	1,604.81	9.53%	-		-	
Mining, oil and gas services		2,392.55	758.34	31.70%				
Mining services	7110	206.14	-		-		-	
Oil and gas exploration services	7111	79.38	-		-		-	
Well drilling and construction serv	7112	2,092.11	746.63	35.69%	-		-	
Oil and gas data management and pro	7115	13.40	11.71	87.37%	_		_	
Oil and gas well project management	7116	1.53		01.0170	_		_	
Building and maintenance services	7 1 10	1,185,471.98	6,850.99	0.58%	8,693.82	0.73%	3,718.19	0.31%
		296,089.54	0,050.55	0.56 /6	154.95	0.75%	27.90	0.01%
Unspecified at family level	7040		-	4.000/				
Building and facility maintenance a	7210	328,446.83	5,522.15	1.68%	3,371.21	1.03%	1,166.69	0.36%
Residential building construction s	7211	22,039.85	-		-		-	
Nonresidential building constructio	7212	313,677.06	682.05	0.22%	-		1,045.42	0.33%
Heavy construction services	7214	91,776.21	34.63	0.04%	62.50	0.07%	-	
Specialized trade construction and	7215	133,442.50	612.16	0.46%	5,105.16	3.83%	1,478.18	1.11%
Industrial manufacturing services		53,123.60	1,297.06	2.44%	307.04	0.58%	131.54	0.25%
Unspecified at family level		65.42	_					
Plastic and chemical industries	7310	43.26	30.91	71.45%	_		_	
Wood and paper industries	7310	35.53	8.05	22.65%	-		_	
					-		-	
Food and beverage industries	7313	859.50	768.97	89.47%		7.050/	-	
Fibers and textiles and fabric indu	7314	133.88	6.06	4.53%	9.84	7.35%	-	
Manufacturing support services	7315	27,308.35	403.75	1.48%	297.20	1.09%	131.54	0.48%
Machinery and transport equipment m	7316	19.03	-		-		-	
Manufacture of electrical goods and	7317	4.39	-		-		-	
Machining and processing services	7318	24,654.23	79.33	0.32%	-		_	
Industrial cleaning services		96,211.86	2,908.06	3.02%	4,993.48	5.19%	736.21	0.77%
Unspecified at family level		10.21	2,500.00	0.02 /0	4,000.40	0.1070	700.21	0.7770
Decontamination services	7610		934.49	67.58%	-		-	
		1,382.77			4.004.40	F 700/	700.00	0.040/
Cleaning and janitorial services	7611	80,843.89	1,973.57	2.44%	4,681.18	5.79%	733.26	0.91%
Refuse disposal and treatment	7612	12,821.47	-		312.30	2.44%	2.95	0.02%
Toxic and hazardous waste cleanup	7613	1,153.52	-		-		-	
Environmental services		65,151.27	34,651.24	53.19%				
Unspecified at family level		77.23	-		-		-	
Environmental management	7710	43,840.28	22,761.99	51.92%	-		-	
Environmental protection	7711	19,273.27	11,873.87	61.61%	_		_	
Pollution tracking and monitoring a	7712	1,804.28	-	01.0170	_		_	
	7713	146.72	15.38	10.48%	_			
Pollutants tracking and monitoring			13.30	10.40%	-		-	
Environmental laboratory services	7714	9.48		2.2201				0.070/
Transportation, storage, mail services		2,407,901.97	1,977.18	0.08%	2,199.66	0.09%	1,788.82	0.07%
Unspecified at family level		191,754.85	-		-		-	
Mail and cargo transport	7810	1,009,705.06	71.29	0.01%	1,906.89	0.19%	292.98	0.03%
Passenger transport	7811	793,817.82	233.82	0.03%	188.02	0.02%	1,439.55	0.18%
Material packing and handling	7812	43,117.39	_		-		_	
Storage	7813	77,174.62	43.40	0.06%	76.41	0.10%	_	
Transport services	7814	257,489.12	1,586.67	0.62%	-	0070	-	
Transport scrytocs Transportation repair or maintenanc	7818	34,843.11	41.99	0.12%	28.34	0.08%	56.29	0.16%
	7010							
Management and admin services		1,667,639.19	14,855.75	0.89%	11,209.93	0.67%	4,676.53	0.28%
Unspecified at family level		283,397.63					29.58	0.01%
Management advisory services	8010	288,617.84	8,904.84	3.09%	3,473.90	1.20%	679.39	0.24%
Human resources services	8011	78,902.03	38.97	0.05%	2.21	0.00%	1,471.14	1.86%
Legal services	8012	4,756.29	13.53	0.28%	874.23	18.38%	-	
Real estate services	8013	342,778.23	1,973.95	0.58%	6,683.54	1.95%	2,298.17	0.67%
Marketing and distribution	8014	102,998.51	995.92	0.97%	38.40	0.04%	11.72	0.01%
Trade policy and services	8015	7,022.87	1,095.20	15.59%	-		-	
Business administration services	8016	551,348.80	1,833.34	0.33%	137.65	0.02%	186.53	0.03%
Public relations and professional c	8017	7,816.99	•	0.0070		0.02 /0	100.00	0.0070
	0017		9 144 41	0.029/	39,532.00	3.069/	1 220 24	0.429/
Engineering and research services		998,102.93	9,144.41	0.92%	59,532.UU	3.96%	4,329.21	0.43%
Unspecified at family level	04:0	111,735.76	-	4 5 5 5 5	-	0 ===:	-	
Professional engineering services	8110	345,892.45	6,422.43	1.86%	33,714.83	9.75%	832.07	0.24%
Computer services	8111	339,763.39	1,357.26	0.40%	3,905.06	1.15%	2,621.28	0.77%
Economics	8112	3,306.51	66.10	2.00%	-		-	
Statistics	8113	14,000.08	5.44	0.04%	125.15	0.89%	140.00	1.00%
Manufacturing technologies	8114	31,705.06	1,232.94	3.89%			-	
Earth science services	8115	3,630.24	,		109.78	3.02%	-	
Information Technology Service Deli	8116	145,143.14	60.25	0.04%	1,677.17	1.16%	735.86	0.51%
	8117			0.04 70		1.1070		0.0170
Biological science services	011/	2,926.31	4 642 42	0.00%	746.67	0.249/	620.20	0.270/
Editorial, design, graphic services		232,418.49	1,612.42	0.69%	716.67	0.31%	628.28	0.27%
Unspecified at family level		42,685.66	-		-		-	
Advertising	8210	8,931.13	947.93	10.61%	34.53	0.39%	3.50	0.04%
Writing and translations	8211	98,833.24	86.49	0.09%	548.97	0.56%	354.55	0.36%
Reproduction services	8212	61,317.45	341.09	0.56%	-		-	
Photographic services	8213	6,088.30	83.98	1.38%	129.08	2.12%	259.85	4.27%
Graphic design	8214	14,008.37	60.74	0.43%	4.09	0.03%	10.38	0.07%
Professional artists and performers	8215	554.35	92.19	16.63%	-	0.0070	-	3.57 70
Public sector related services	U_ 1U	177,630.70	7,736.57	4.36%	6,411.16	3.61%	2,138.55	1.20%
Unspecified at family level				-1,00 /0		200 /0		-40/0
	0040	90.06	-		-		90.06	100.00%
Utilities	8310			8.41%		5.54%		



Consider the formal state of the consend LICD)	Familia	Total	UNIDO	0/	UNOG	0/	UNON	%
Spend at family level (Thousand USD)	Family			%		%		
Telecommunications media services	8311	73,284.41	244.71	0.33%	1,303.47	1.78%	740.78	1.01%
Information services	8312	16,207.33	88.81	0.55%	232.87	1.44%	15.24	0.09%
Financial and insurance services		202,415.66	706.95	0.35%	2,035.17	1.01%	273.51	0.14%
Unspecified at family level		23,909.39	-		30.00	0.13%	-	
Development finance	8410	49,108.25	245.75	0.50%	_		_	
Accounting and bookkeeping services	8411	38,404.14	158.30	0.41%	813.38	2.12%	_	
Banking and investment	8412		189.03	0.41%	89.59	0.32%	6.76	0.02%
		28,171.04						
Insurance and retirement services	8413	62,498.52	113.87	0.18%	1,102.19	1.76%	266.74	0.43%
Credit agencies	8414	324.32	-		-		-	
Healthcare services		478,362.89	-		-		133.85	0.03%
Unspecified at family level		1,409.84	-		-		-	
Comprehensive health services	8510	444,150.32	-		-		-	
Disease prevention and control	8511	5,290.95	_		_		-	
Medical practice	8512	23,467.81	_				133.85	0.57%
	8513						100.00	0.57 70
Medical science research and experi		879.88			-			
Food and nutrition services	8515	2,766.24	-		-		-	
Medical Surgical Equipment Maintena	8516	305.39	-		-		-	
Death and dying support services	8517	81.59	-		-		-	
Diagnoses of infectious and parasit	8521	10.44	-		-		-	
Diagnoses of diseases of the muscul	8537	0.43	_		_		_	
Education and training services	0001	174,733.74	3.344.40	1.91%	294.37	0.17%	105.45	0.06%
		9,345.89	5,544.40	1.5170	-	0.17/0	100.40	0.0070
Unspecified at family level	0040			0.400/		0.000/		0.400/
Vocational training	8610	104,235.73	2,190.83	2.10%	212.89	0.20%	105.45	0.10%
Alternative educational systems	8611	3,275.93	19.34	0.59%	34.83	1.06%	-	
Educational institutions	8612	1,090.71	74.26	6.81%	-		-	
Specialized educational services	8613	43,760.81	347.74	0.79%	46.65	0.11%	-	
Educational facilities	8614	13,024.67	712.23	5.47%	_		_	
Travel, food and lodging	0011	265,967.52	5,368.83	2.02%	2,250.51	0.85%	3,232.78	1.22%
Unspecified at family level		39,073.70	5,500.05	2.02 /0	2,200.01	0.0370	1,687.98	4.32%
	0040		240.00	0.050/	-	0.700/	521.25	
Restaurants and catering	9010	37,893.50	246.98	0.65%	265.53	0.70%		1.38%
Hotels and lodging and meeting faci	9011	132,490.21	4,930.81	3.72%	1,984.98	1.50%	1,006.98	0.76%
Travel facilitation	9012	55,095.82	191.04	0.35%	-		16.57	0.03%
Performing arts	9013	5.25	-		-		-	
Commercial sports	9014	55.43	-		-		-	
Entertainment services	9015	1,353.61	_		_		_	
Personal and domestic services	3010	2,032.94	-		50.09	2.46%	55.57	2.73%
			<u> </u>		50.09	2.40 /0		2.13/0
Unspecified at family level	0110	0.99	-		-		-	
Personal appearance	9110	31.71	-		-		-	
Domestic and personal assistance	9111	2,000.24	-		50.09	2.50%	55.57	2.78%
Public order and security services		513,287.39	177.17	0.03%	163.90	0.03%	197.68	0.04%
Unspecified at family level		25,035.97	-		-		-	
Public order and safety	9210	9,079.72	3.83	0.04%	48.12	0.53%	-	
Military services and national defe	9211	122,869.14	23.76	0.02%	10.12	0.0070		
Security and personal safety	9212	356,302.56	149.58	0.02%	115.79	0.03%	197.68	0.06%
	9212				113.79	0.03%	197.00	0.00%
Politics and civic affairs services		240,768.64	11,020.24	4.58%	-		-	
Unspecified at family level		1,655.45	-		-		-	
Political systems and institutions	9310	553.03	50.62	9.15%	-		-	
Socio political conditions	9311	1,119.00	-		-		-	
International relations	9312	55,400.89	26.67	0.05%	-		_	
Humanitarian aid and relief	9313	89,365.08	384.57	0.43%	_		_	
Community and social services	9314	47,051.16	2,744.68	5.83%			<u>-</u>	
•		•	,				-	
Public administration and finance s	9315	42,121.94	7,601.71	18.05%	-		-	
Taxation	9316	919.60	15.51	1.69%	-		-	
Trade policy and regulation	9317	2,582.49	196.48	7.61%	_			
Organizations and clubs		17,936.73						
Unspecified at family level		78.50	-		_		-	
Work related organizations	9410	7,641.59	_		_		-	
Civic organizations and association	9413	10,216.64	-		_			
	3 4 13					0.049/	20.20	0.000/
Land, building and structures	0546	179,993.16	-		20.43	0.01%	39.38	0.02%
Land parcels	9510	348.53	-		-		-	
Permanent buildings and structures	9512	28,768.88	-		-		-	
	9513	19,516.05	_		20.43	0.10%	39.38	0.20%
Portable buildings and structures	9313				_00			
Portable buildings and structures Prefabricated buildings and structu	9513	131,359.69	-		-			



September Sept	Spend at family level (Thousand USD)	Family	Total	UNOPS	%	UNOV	%	UNPD	%
Unspecified at family level 1019 10284.51									
Ammal continuent and habitats 1012 7,221-51 Ammal continuent and habitats 1016 1828-56 88.42 10.63% Floridative and silvecture produ 1016 1.869-95 1.181.32 68.86% Floridative and silvecture produ 1017 9,988.25 Floridative and silvecture produ 1017 2,727-77 28.47 0.12% Floridative and silvecture produ 1018 1.869-95 1.181.32 68.86% Floridative and silvecture produ 1019 237,727-87 28.47 0.12% Floridative and silvecture produ 1019 237,727-87 28.47 0.12% Floridative and silvecture and silvecture products 1019 237,727-87 28.47 0.12% Floridation and silvecture products 1019 237,727-87 28.47 0.12% Floridation and silvecture products 1019 1828-72 27.42 2.53% Internal and silvecture and silvecture products 1019 1828-72 27.42 2.53% Internal and silvecture and silvecture products 1019 1828-72 27.42 2.53% Internal and silvecture and silvecture products 1019 1828-72 27.42 2.53% Internal and silvecture and silvecture products 1019 1828-72 2.23% Internal products 1019 1828-72 2.23% Internal and silvecture p				-					
Ammanic containment and habibals 1013	Live animals		10,284.51	-		-		-	
Sendes and builbs and sendings and companies of the control of send serviculum product of 1015 4.885121 6.22 0.01% - 807.23 3.01% -						-		-	
Floricaturbae and silvicature product 1016						-		-	
Perticutating policy Perticutation Perti						-		-	
Peat commol products				1,101.32	09.00%	-		-	
Live plants of high species or variable 1021 6.80 1.75				28 47	0.12%	-		857 23	3 61%
Fireback College Documents 1004 6.70 117,835,85 297,44 2.53% 3.60 0.51% 118,66 10074,39 85,72% 118,66 10074,39 100,745,99 118,66 100,745,99 119,758,56 119,758,5				-	0.1270	_		-	0.0170
Unspecified at family level 118.66 1.10 138.94 14.10 3.08% 1.10 138.94 180.07 2.28% 1.00 5.237.61 85.307.65 85				-		-		-	
Minerals and cores and metals			11,753.55	297.44	2.53%	36.00	0.31%		
Earth and stone 1111				-		-		118.66	100.00%
Non edible plant and foreasty produl Non edible plant and foreasty products Fiber and intreads and yarns 1113 14263 Fiber and intreads and yarns 1115 1417 1417 1417 1417 1417 1417 1417						-			
Non edible aintmal products						-		,	
Fibers and threads and yarns					1.52%	-		3,546.56	93.01%
Fabrics and leather materials					0.240/	-		-	
Alloys						36.00	15.80%	72 10	31 63%
Description 1,224.27 1,78% 1,068 0,16% 1,237.44 21,49% 22,427 1,78% 1,08% 1,237.44 21,49% 2,2427 1,248 2,49% 1,287.44 21,49% 2,2427 1,248 2,49% 1,287.44 21,49% 2,2427 1,248 2,248						-	10.0070	-	01.0070
Expensive materials 1213						10.06	0.16%	1,297.44	21.19%
Elements and gases	Unspecified at family level		1,224.27	-		-		1,178.05	96.22%
Additives								-	
Colorants 1217					0.21%	1.06	0.07%	119.39	8.31%
Waxes and oils						-	50.000/	-	
Solvents						9.01	56.98%	-	
Compounds and mixtures						-		-	
Pharmaceutical drug precursors 1236 0.23 1.70 2.42 0.64% 1.70 1									
Resin, nubber, elastomeric material 242 - 2.42 10.00% - 1.00% - 2.42 10.00% - 1.				_		-		-	
Resins and roins and other resind 1310 311 374,38 6.41 1.71% 1.58% 2.230.87 18.30%	Resin, rubber, elastomeric material			6.41	1.70%	2.42	0.64%	-	
Resin and rosins and other resin 1311 374,38 6.41 1,71% Paper materials and products 12,187,56 486,83 3.99% 133,06 1.58% 2,230,87 18,30% Paper products 1410 348,62 Paper products 1411 10,950,17 486,83 4.45% 189,44 1,73% 2,059,13 18,80% Industrial use papers 1412 888,87 3,62 0,41% 171,74 19,32% Fuels and intrinsect 1415 888,87 Fuels and intrinsect Unspecified at family level .			2.42	-		2.42	100.00%	-	
Paper materials and products				-		-		-	
Paper materials		1311						-	
Paper products		4440		486.83	3.99%		1.58%	<u> </u>	18.30%
Industrial use papers 1412				406.02	A AEO/		4 720/		10 000/
Fuels Separation Separati				400.03	4.43%				
Unspecified at family level 1510		1412		2 510 53	0.43%				
Fuels				-	0.4070	-	0.0070		
Lubricants and oils and greases and 1512 3.271.06 - 2.184 0.67% 2.989.72 91.40% Mining and well drilling oquipment 4.569.57 2.001.14 42.95% -		1510		2,323.42	0.40%	179.32	0.03%		
Mining and quarrying machinery and 2010	Gaseous fuels and additives	1511	573.90	187.12	32.60%	1.84	0.32%	329.81	57.47%
Mining and quarrying machinery and 2010 2,245.34 1,878.84 83,689% - -		1512		-		21.84	0.67%	2,989.72	91.40%
Well drilling and operation equipme 2011 1,076.66 122.29 11.36% - - - - - - - - -						-		-	
Dil and gas drilling and exploratio 2012 1,284.00 - - - - - - - - -						-		-	
Signatur				122.29	11.36%	-		-	
Farming, fishing aquipment				-		-		-	
Agricultural and forestry and lands 2110 33,917.90 283.46 0.84% 317.93 0.94% 61.59 0.18% Fishing and aguaculture equipment 2111 5,046.27		2014		283.46	0.71%	317 93	0.80%	61 59	0.15%
Fishing and aquaculture equipment 2111 6,046,27		2110							
Lingspecified at family level 2,895.63 2,895.63 100.00% - -						-	4.4		
Heavy construction machinery and eq 2210 5,747.75 6.65 0.12% - 563.00 9.80% Industrial manufacturing machinery 13,384.46 438.32 3.27% 342.43 2.56% 171.39 1.28% 1.28			8,643.38	2,902.28	33.58%			563.00	6.51%
Industrial manufacturing machinery 13,384.46 438.32 3.27% 342.43 2.56% 171.39 1.28%						-			
Unspecified at family level		2210							
Raw materials processing machinery 2310 2,339.02 15.59 0.67% 51.33 2,19%									1.28%
Textile and fabric machinery and ac Lapidary machinery and equipment 2313 51.89		2210							
Lapidary machinery and equipment Leatherworking repairing machinery 2314 1,743.36 1,743.36 291.96 32.33%	, ,								
Leatherworking repairing machinery					0.0070		10.2070		
Industrial process machinery and eq 2315 903.03 291.96 32.33% - - - - - - - - -								-	
Foundry machines and equipment and Industrial food and beverage equipm 2318 1,529.63				291.96	32.33%	-		-	
Mixers and their parts and accessor 2319 100.08 1.98 1.98% - - - Mass transfer equipment 2320 418.07 -						-		-	
Mass transfer equipment 2320	Industrial food and beverage equipm	2318	1,529.63	-		-		-	
Electronic manufacturing machinery 2321 4.31 -					1.98%	-			
Sawmilling and lumber processing ma 2323 56.40 2.80 4.96% - - - - - - - - -	• •					-		-	
Metal cutting machinery and accesso 2324 952.08 3.16 0.33% - 28.01 2.94% Metal forming machinery and accesso 2325 1,049.87 0.48 0.05% -					4.000/	-		-	
Metal forming machinery and accesso 2325 1,049.87 0.48 0.05% -						-			2.040/
Welding and soldering and brazing m 2327 440.76 - 8.04 1.82% 143.38 32.53% Metal treatment machinery 2328 47.86 -	Metal forming machinery and accesso							20.01	2.9470
Metal treatment machinery 2328 47.86 - <				-	0.0070		1 82%	143 38	32 53%
Industrial machine tools 2329 2,111.36 14.90 0.71% - - -				-		-			02.0070
Wire machinery and equipment 2330 105.82 1.21 1.14% - - - - - - - - - - - - - - - - - 9.54% - - 9.779.97 100.00% Material handling machinery and equ 2410 12,764.47 499.41 3.91% 134.80 1.06% 702.59 5.50% Material handling machinery and equ 2410 12,764.47 499.41 3.91% 134.80 1.06% 702.59 5.50% Containers and storage 2411 33,147.96 876.47 2.64% 209.68 0.63% 9,496.30 28.65% Packaging materials 2412 4,835.04 69.30 1.43% 1.64 0.03% 400.13 8.28% Industrial refrigeration 2413 6,823.96 41.48 0.61% 18.04 0.26% 991.63 14.53% Packing supplies 2414 6.197.92 - 103.17 1.66% 357.94				14.90	0.71%	-		-	
Unspecified at family level 9,779.97 - 9,779.97 100.00% Material handling machinery and equ 2410 12,764.47 499.41 3.91% 134.80 1.06% 702.59 5.50% Containers and storage 2411 33,147.96 876.47 2.64% 209.68 0.63% 9,496.30 28.65% Packaging materials 2412 4,835.04 69.30 1.43% 1.64 0.03% 400.13 8.28% Industrial refrigeration 2413 6,823.96 41.48 0.61% 18.04 0.26% 991.63 14.53% Packing supplies 2414 6.197.92 - 103.17 1.66% 357.94 5.78% Motor vehicles and parts 373,728.80 83,363.98 22.31% 2,032.31 0.54% 45,300.48 12.12% Unspecified at family level 44,507.11	Wire machinery and equipment	2330	105.82					-	
Material handling machinery and equ 2410 12,764.47 499.41 3.91% 134.80 1.06% 702.59 5.50% Containers and storage 2411 33,147.96 876.47 2.64% 209.68 0.63% 9,496.30 28.65% Packaging materials 2412 4,835.04 69.30 1.43% 1.64 0.03% 400.13 8.28% Industrial refrigeration 2413 6,823.96 41.48 0.61% 18.04 0.26% 991.63 14.53% Packing supplies 2414 6,197.92 - 103.17 1.66% 357.94 5.78% Motor vehicles and parts 373,728.80 83,363.98 22.31% 2,032.31 0.54% 45,300.48 12.12% Unspecified at family level 44,507.11 - - - - - Motor vehicles 2510 283,816.91 81,421.67 28.69% 1,248.17 0.44% 25,121.10 8.85% Marine transport 2511 4,873.18 1,336.91 27.43% 717.46 14.72% -				1,486.66	2.02%		0.64%		
Containers and storage 2411 33,147.96 876.47 2.64% 209.68 0.63% 9,496.30 28.65% Packaging materials 2412 4,835.04 69.30 1.43% 1.64 0.03% 400.13 8.28% Industrial refrigeration 2413 6,823.96 41.48 0.61% 18.04 0.26% 991.63 14.53% Packing supplies 2414 6,197.92 - 103.17 1.66% 357.94 5.78% Motor vehicles and parts 373,728.80 83,363.98 22.31% 2,032.31 0.54% 45,300.48 12.12% Unspecified at family level 44,507.11 - - - - Motor vehicles 2510 283,816.91 81,421.67 28.69% 1,248.17 0.44% 25,121.10 8.85% Marine transport 2511 4,873.18 1,336.91 27.43% 717.46 14.72% -		2440		400.44	0.040/		4.000/		
Packaging materials 2412 4,835.04 (69.30 1.43%) 1.64 0.03% (1.64 0.03%) 400.13 8.28% (40.13 8.28%) Industrial refrigeration 2413 (6,823.96 8.23.96) 41.48 0.61% (1.64 0.26%) 991.63 14.53% (1.53%) Packing supplies 2414 (6,197.92 - 103.17 1.66%) 103.17 1.66% 357.94 5.78% Motor vehicles and parts 373,728.80 83,363.98 22.31% (2.33) 0.54% 45,300.48 12.12% Unspecified at family level 44,507.11									
Industrial refrigeration 2413 6,823.96 41.48 0.61% 18.04 0.26% 991.63 14.53% Packing supplies 2414 6.197.92 103.17 1.66% 357.94 5.78% Motor vehicles and parts 373,728.80 83,363.98 22.31% 2,032.31 0.54% 45,300.48 12.12% Unspecified at family level 44,507.11 -									
Packing supplies 2414 6,197.92 - 103.17 1.66% 357.94 5.78% Motor vehicles and parts 373,728.80 83,363.98 22.31% 2,032.31 0.54% 45,300.48 12.12% Unspecified at family level 44,507.11 -									
Motor vehicles and parts 373,728.80 83,363.98 22.31% 2,032.31 0.54% 45,300.48 12.12% Unspecified at family level 44,507.11 -				- 1.40	0.0170				
Unspecified at family level 44,507.11 -				83,363.98	22.31%				
Motor vehicles 2510 283,816.91 81,421.67 28.69% 1,248.17 0.44% 25,121.10 8.85% Marine transport 2511 4,873.18 1,336.91 27.43% 717.46 14.72%			· · · · · · · · · · · · · · · · · · ·	-		-		-	
			283,816.91					25,121.10	8.85%
Railway and tramway machinery and e 2512 339.40				1,336.91	27.43%	717.46	14.72%	-	
	Kallway and tramway machinery and e	2512	339.40	-		-		=	



According 2515 260.72 4.33 1.73% - 20.84 0.9315	County of females level (Theorem d. UCD)	Family	Total	LINORS	0/	HNOV	0/	LINDD	0/
Spectoral 2515	Spend at family level (Thousand USD)	Family	Total	UNOPS	% 1.73%	UNOV	%	UNPD 226.44	% 00.31%
Non-montoraed cycles					1.7070	-		-	30.5170
Vehicle boldes and fraillers				411.33	43.47%	-		80.95	8.56%
Transportation services equipment 219 3,44-73 13.54 0.44% 0.33 0.01% 2.221.79 76.219 76.219 77.219 76.219 76.219 76.219 76.219 76.219 77.219 76.219 76.219 76.219 76.219 77.219 76.219 7	Transportation components and syste	2517	34,571.66	158.57	0.46%	66.35	0.19%	16,610.77	48.05%
According systems and components an 2520 9.47									68.74%
Power generation machinery					0.44%	0.33	0.01%	2,321.79	76.21%
Unspecified at family level 3.58 1.084 12,709.00 52,165		2520			44 609/	F44.42	0.459/	F4 207 92	44 070/
Power sources					14.60%		0.45%	54,297.83	44.87%
Batteries and generators and kneet Electrical view and cable and harne 2612 9,4546,2 1,70 0,025 239,252,2 16,042,10 35,064 4,19 0,019 18,557,37 28,582,2 16,042,10 35,069 4,19 0,019 18,557,37 28,582,2 16,042,10 35,069 4,19 0,019 18,557,37 28,57,48 28,57,48 28,58 28	,	2610			0.42%		1.08%	12 709 60	52 18%
Electrical wire and cable and harne 2812									29.13%
Power generation 2613 29,652,26 10,642,10 35,89% 4.19 0.01% 15,567.37 62,629 1,681.69 1,	•								70.77%
Tools and general machinery 113,917.45 24,96 0.22% 166.85 0.15% 2,537.69 2.22% 14and tools 14a									62.62%
Unspecified at family level	Atomic and nuclear energy machinery	2614		-		-	<u> </u>	-	
Hand tools			113,917.45	249.66	0.22%	166.85	0.15%	2,537.89	2.23%
hydratide machinery and equipment 2712 733.76 112.03 15.27% - 30.42 4.156						-			
Princumate machinery and equipment Authorn/low specialty looks 2713 (4) 498.49 (5) 5.00 (1) 0.00% 20157/85 0.27% Structures, construction components to the properties of the						166.85	0.77%	,	
Automotive specially loops					15.27%	-			
Structural components 197.253-78 68.696.49					10.00%	-		3.44	3.40%
Inspecified at family level 98,680.48 -		27 14					0.08%	20 157 96	10 22%
Structural components and basic sha				•	3.30 /0		0.0070		
Concrete and cement and plaster		3010	,		0.25%		0.96%		59.96%
Souds and landscape						-	0.0070		43.22%
Insulation						-			37.03%
Extend finishing materials 3015 7,808.69 57.52 0.74% 5.04 0.06% 2.23% 107.75 51.769	Structural building products	3013	16,267.37	577.73	3.55%	5.62	0.03%	609.57	3.75%
Interior finishing materials				-		-			17.88%
Doors and windows and glass 3017									37.61%
Plumbing fatures									51.76%
Construction and maintenance suppor 3019 2,027.18 -									
Portable Structure Building Compone 3024 4,274,46 33.49 0.78% 1,045.61 24.46% Structural materials 3026 5,864,99 1,044.65 1.59%					39.66%		1.14%		
Structural materials 3026 \$3,654,99 1.044.65 1.95% 1.11% 6.485.55 41.889					n 700/	-			
Manufacturing components	0 1					-		1,045.01	24.40%
Unspecified at family level 0.22		3020				171 13	1 11%	6 465 55	41 88%
Forgings					0.0070	-	1.11/0	· · · · · · · · · · · · · · · · · · ·	41.00/0
Hardware 3116 8,295.96		3113				-		-	
Bearings and bushings and wheels an 3117 40.54 - - - - - - - - -	Rope and chain and cable and wire a	3115	3,980.70	-		143.44	3.60%	2,771.48	69.62%
Packings glands boots and covers 3118 0.18 0.18 0.17 0.04 0.39 0.04 0.39 0.04 0.39 0.04 0.39 0.04 0.39 0.04 0.39 0.04 0.39 0.04 0.39 0.04 0.39 0.04 0.39 0.04 0.39 0.05	Hardware	3116	8,295.96	-		-		929.33	11.20%
Grinding and polishing and smoothin 3119 9.40 - 0.039 Adhesives and sealants 3120 227.81 0.45 0.20% 0.73 0.32% 112.72 432.89 Paints and primers and finishes 3121 889.19 6.87 0.80% 16.56 1.93% 689.81 80.29% Industrial optics 3124 8.50 - 1.910.80	Bearings and bushings and wheels an	3117	40.54	-		-		-	
Adhesives and sealants 3120 227.81 0.45 0.20% 0.73 0.32% 112.27 49.289 Paints and primers and finishes 3121 859.19 6.87 0.80% 16.56 1.93% 689.81 80.299 Industrial optics 3124 8.50				-		-			
Paints and primers and finishes 3121 889.19 6.87 0.80% 16.56 1.93% 689.81 80.29% Industrial optics 3124 8.50				-		-			0.39%
Industrial optics									
Pneumatic and hydraulic and electri				6.87	0.80%	16.56	1.93%	689.81	80.29%
Housings and cabinets and casings 3126 41.07 - 40.68 99.04%				-		-		1 002 45	00 56%
Stampings and sheet components 3128 0.89 - - - - - - - - -				-		-			
Fabricated sheet assemblies				_		-		40.00	33.04 /0
Machinings				-		-		-	
Machinings				-		-		-	
Seals				-		-		-	
Printed circuits and integrated cir 3210 535.03 - 40.00 7.489				-		-		-	
Printed circuits and integrated cir 3210 535.03 - - 40.00 7.489		3141		-		10.40	31.18%		58.45%
Discrete semiconductor devices 3211				-					10.25%
Passive discrete components 3212 272.25 -									7.48%
Electronic hardware and component p									E4 040/
Automation control devices and comp 3215 193.66									
Electrical systems components									
Unspecified at family level		3213			3 83%		0.15%		
Lamps and lightbulbs and lamp compo Lighting Fixtures and Accessories 3911 7,173.61 59.35 0.83% 0.22 0.00% 5,444.86 75.90% Electrical equipment and components 3912 31,751.63 988.86 3.11% 106.40 0.34% 12,162.56 38.31* Electrical wire management devices 3913 783.15 116.21 14.84% - 299.25 38.21* Distribution equipment Unspecified at family level Laboratory and scientific equipment Unspecified at family level Laboratory and scientific equipment Unspecified at family level Laboratory supplies and fixtures Unspecified at family level Laboratory supplies and fixtures Laboratory supplies and fixtures Laboratory supplies and fixtures Laboratory equipment Laptara					0.0070		0.1070	-	
Lighting Fixtures and Accessories 3911 7,173.61 59.35 0.83% 0.22 0.00% 5,444.86 75.90%		3910		1,637.01	4.89%		0.01%	697.30	2.08%
Electrical wire management devices 3913 783.15 116.21 14.84% - 299.25 38.21%									75.90%
Distribution equipment 35,297.91 558.07 1.58% 102.88 0.29% 14,029.09 39.747	Electrical equipment and components	3912	31,751.63	988.86	3.11%	106.40	0.34%	12,162.56	38.31%
Unspecified at family level Heating and ventilation and air cir Houstrial gard ventilation and air cir Heating and ventilation and air cir Heating and ventilation and air cir Heating and gas distribution Heating and gas distribution Heating and gas distribution Heating and compressors Heating and compressors Heating and purificati Heating and betring equipment Heating and betring and testing Hering Heating and betring and testing Heating and betring Heating and Heatin	Electrical wire management devices	3913	783.15	116.21	14.84%	-		299.25	38.21%
Heating and ventilation and air cir 4010 13,636.07 524.66 3.85% 41.12 0.30% 3,297.75 24.18% Fluid and gas distribution 4014 691.87 -					1.58%		0.29%	14,029.09	39.74%
Fluid and gas distribution 4014 691.87 616.84 89.16% Industrial pumps and compressors 4015 12,788.47 25.31 0.20% 7.21 0.06% 5,772.76 45.14% Industrial filtering and purificati 4016 3,607.07 8.10 0.22% 22.46 0.62% 1,243.86 34.48% Pipe piping and pipe fittings 4017 4,517.07 3,097.87 68.58% Tubes tubing and tube fittings 4018 57.05 - 32.09 56.25% - Laboratory and testing equipment 4018 57.05 - 32.09 56.25% - Laboratory and testing equipment 4110 42,425.30 8,516.81 7.54% 492.86 0.44% 3,867.55 3.42% Unspecified at family level 20,107.68								-	
Industrial pumps and compressors 4015 12,788.47 25.31 0.20% 7.21 0.06% 5,772.76 45.14% Industrial filtering and purificati 4016 3,607.07 8.10 0.22% 22.46 0.62% 1,243.86 34.48% Pipe piping and pipe fittings 4017 4,517.07 -				524.66	3.85%	41.12	0.30%		24.18%
Industrial filtering and purificati				-	0.000/	7.04	0.000/		
Pipe piping and pipe fittings									
Tubes tubing and tube fittings 4018 57.05 - 32.09 56.25% - Laboratory and testing equipment 113,017.80 8,516.81 7.54% 492.86 0.44% 3,867.55 3.42% Unspecified at family level 20,107.68				Ø. IU	U.ZZ%	22.40	0.02%		
Laboratory and testing equipment 113,017.80 8,516.81 7.54% 492.86 0.44% 3,867.55 3.42% Unspecified at family level 20,107.68 - <td< td=""><td></td><td></td><td></td><td>-</td><td></td><td>32 NO</td><td>56 25%</td><td>5,081.01</td><td>00.00%</td></td<>				-		32 NO	56 25%	5,081.01	00.00%
Unspecified at family level 20,107.68		1010		8.516.81	7.54%			3.867.55	3.42%
Laboratory and scientific equipment 4110 42,425.30 3,075.81 7.25% 5.53 0.01% - Measuring and observing and testing Laboratory supplies and fixtures 4111 36,091.52 5,440.99 15.08% 462.39 1.28% 3,867.55 10.72% Laboratory supplies and fixtures 4112 14.393.29 - 24.94 0.17% - Medical equipment 615,732.11 56,405.20 9.16% 189.88 0.03% 4,557.78 0.74% Unspecified at family level 4.2e 271,504.75 50,983.11 18.78% - 27.67 0.01% Veterinary equipment and supplies 4212 3,752.45 3.06 0.08% - - - Medical apparel and textiles 4213 1,115.55 144.11 12.92% - 700.72 62.81% Patient care and treatment products 4214 49,625.49 215.10 0.43% - 347.91 0.70% Dental equipment and supplies 4215 774.57 - 0.90 0.12% 11.22 1.45%				,,,,,,,,,,,,,,,,,,,,,,,,,,,,,,,,,,,,,,,	1.0-170		J / 0	- ,,,,,,,,,,,,,,,,,,,,,,,,,,,,,,,,,,,,,	J. 12 /0
Measuring and observing and testing Laboratory supplies and fixtures 4111 36,091.52 5,440.99 15.08% 462.39 1.28% 3,867.55 10.72% 24.94 0.17% - Medical equipment 615,732.11 56,405.20 9.16% 189.88 0.03% 4,557.78 0.74% 0.17% - Unspecified at family level 4.2e 271,504.75 50,983.11 18.78% - 27.67 0.01% 0.01% - Veterinary equipment and supplies 4212 3,752.45 3.06 0.08% - -		4110		3,075.81	7.25%	5.53	0.01%	-	
Medical equipment 615,732.11 56,405.20 9.16% 189.88 0.03% 4,557.78 0.74% Unspecified at family level 4.2e 271,504.75 50,983.11 18.78% - 27.67 0.01% Veterinary equipment and supplies 4212 3,752.45 3.06 0.08% - - - - Medical apparel and textiles 4213 1,115.55 144.11 12.92% - 700.72 62.81% Patient care and treatment products 4214 49,625.49 215.10 0.43% - 347.91 0.70% Dental equipment and supplies 4215 774.57 - 0.90 0.12% 11.22 1.45%	Measuring and observing and testing							3,867.55	10.72%
Unspecified at family level 4.2e 271,504.75 50,983.11 18.78% - 27.67 0.01% Veterinary equipment and supplies 4212 3,752.45 3.06 0.08% - - - Medical apparel and textiles 4213 1,115.55 144.11 12.92% - 700.72 62.81% Patient care and treatment products 4214 49,625.49 215.10 0.43% - 347.91 0.70% Dental equipment and supplies 4215 774.57 - 0.90 0.12% 11.22 1.45%		4112						_	
Veterinary equipment and supplies 4212 3,752.45 3.06 0.08% - - - Medical apparel and textiles 4213 1,115.55 144.11 12.92% - 700.72 62.81% Patient care and treatment products 4214 49,625.49 215.10 0.43% - 347.91 0.70% Dental equipment and supplies 4215 774.57 - 0.90 0.12% 11.22 1.45%							0.03%		0.74%
Medical apparel and textiles 4213 1,115.55 144.11 12.92% - 700.72 62.81% Patient care and treatment products 4214 49,625.49 215.10 0.43% - 347.91 0.70% Dental equipment and supplies 4215 774.57 - 0.90 0.12% 11.22 1.45%									0.01%
Patient care and treatment products 4214 49,625.49 215.10 0.43% - 347.91 0.70% Dental equipment and supplies 4215 774.57 - 0.90 0.12% 11.22 1.45%									00.0401
Dental equipment and supplies 4215 774.57 - 0.90 0.12% 11.22 1.45%									
	•				0.43%		0.120/		
Dialysis equipment and supplies 4216 0.94	Dialysis equipment and supplies	4216	0.94	-			U. 1270		1.45%



Spand at family level /They and USD)	Eomily	Total	LINORS	%	UNOV	0/	UNPD	%
Spend at family level (Thousand USD)	Family	Total	UNOPS			%		
Mobile medical services products	4040	76,320.91	4,094.12	5.36%	6.00	0.01%	783.61	1.03%
Patient exam and monitoring product	4218	18,495.91	0.47	0.00%	97.83	0.53%	447.41	2.42%
Medical facility products	4219	18,566.44	292.23	1.57%	72.60	0.39%	103.43	0.56%
Medical diagnostic imaging and nucl	4220	3,439.35	266.24	7.74%	-		344.12	10.01%
Independent living aids for the phy	4221	13,529.71	-		-		-	
Intravenous and arterial administra	4222	189.31	-		-		11.64	6.15%
Clinical nutrition	4223	151,073.34	1.01	0.00%	-		-	
Orthopedic and prosthetic and sport	4224	211.85	-		-		18.75	8.85%
Physical and occupational therapy a	4225	5.04	_		-		_	
Postmortem and mortuary equipment a	4226	38.21	_		_		37.97	99.39%
Respiratory and anesthesia and resu	4227	3,081.43	-		-		726.98	23.59%
				04.440/	-			
Medical cleaning and sterilization	4228	1,474.50	311.26	21.11%	-	4.400/	91.13	6.18%
Surgical products	4229	1,086.03	21.55	1.98%	12.55	1.16%	232.96	21.45%
Medical training and education supp	4230	1,023.61	72.94	7.13%	-		393.38	38.43%
Wound care products	4231	422.73	-		-		278.88	65.97%
IT and communications equipment		458,930.92	15,104.23	3.29%	7,954.59	1.73%	125,888.80	27.43%
Unspecified at family level		51,903.44	10,101.20	0.2070	- 1,00-1.00	11.070	120,000.00	_11.1070
	4319	•	417.81	1.98%	56.55	0.27%	5,885.14	27.85%
Communications Devices and Accessor		21,128.09						
Components for information technolo	4320	24,208.98	288.55	1.19%	164.62	0.68%	7,754.04	32.03%
Computer Equipment and Accessories	4321	196,122.15	11,016.64	5.62%	4,156.04	2.12%	21,831.38	11.13%
Data Voice or Multimedia Network Eq	4322	101,422.09	1,531.85	1.51%	2,875.27	2.83%	63,089.72	62.21%
Software	4323	64,146.16	1,849.38	2.88%	702.11	1.09%	27,328.52	42.60%
Office equipment		157,379.21	1,517.42	0.96%	367.92	0.23%	54,057.18	34.35%
Unspecified at family level		28,656.02	-,		3.81	0.01%		
Office machines and their supplies	4410	84,148.09	1,177.99	1.40%	209.92	0.01%	52,926.28	62.90%
Office and desk accessories	4411	10,702.82	32.27	0.30%	69.89	0.65%	213.37	1.99%
Office supplies	4412	33,872.28	307.17	0.91%	84.30	0.25%	917.53	2.71%
Printing, photo and AV equipment		16,408.01	1,120.81	6.83%	113.07	0.69%	2,826.73	17.23%
Unspecified at family level		24.27	-		-		-	
Printing and publishing equipment	4510	2,613.63	273.91	10.48%	-		7.43	0.28%
Audio and visual presentation and c	4511	9,382.16	298.50	3.18%	82.90	0.88%	1,892.90	20.18%
Photographic or filming or video eq	4512	•	548.40	13.63%	30.17	0.75%	876.43	21.78%
		4,024.22		13.0370		0.7370		
Photographic and recording media	4513	345.78	-		-		49.97	14.45%
Photographic filmmaking supplies	4514	17.95	-		-		-	
Security and safety equipment		71,568.55	17,361.19	24.26%	1,382.95	1.93%	28,568.57	39.92%
Unspecified at family level		75.75	-		-		-	
Light weapons and ammunition	4610	8,744.01	-		-		1,313.93	15.03%
Rockets and subsystems	4613	13.39	_		_		-	
Law enforcement	4615	12,429.07	4,820.08	38.78%	796.58	6.41%	2,320.02	18.67%
			4,020.00	30.7070	190.56	0.4170		
Public safety and control	4616	452.17	-	00 0 10/	-		92.66	20.49%
Security surveillance and detection	4617	17,552.48	4,921.76	28.04%	464.96	2.65%	5,515.70	31.42%
Personal safety and protection	4618	8,350.64	447.05	5.35%	100.53	1.20%	4,652.12	55.71%
Fire protection	4619	3,024.14	49.32	1.63%	20.88	0.69%	2,191.54	72.47%
Defense and law enforcement and sec	4620	12,513.71	-		-		12,482.59	99.75%
Workplace safety equipment and supp	4621	1,290.22	_		_			0011070
	4622	•	7,122.98	100.00%	-			
Military weapon and ammunition disa	4022	7,122.98				0.400/	00 500 04	00.400/
Cleaning equipment		28,313.84	214.51	0.76%	34.51	0.12%	23,538.01	83.13%
Unspecified at family level		48.12	-		-		-	
Water and wastewater treatment supp	4710	22,569.12	43.07	0.19%	-		21,020.79	93.14%
Industrial laundry and dry cleaning	4711	388.45	-		-		-	
Janitorial equipment	4712	1,748.88	24.64	1.41%	17.30	0.99%	717.90	41.05%
Cleaning and ianitorial supplies	4713	3,559.26	146.80	4.12%	17.21	0.48%	1,799.32	50.55%
Services industry equipment	47 10	13,840.49	109.77	0.79%	674.30	4.87%	1,918.53	13.86%
	1010							
Institutional food services equipme	4810	13,562.49	109.77	0.81%	674.30	4.97%	1,680.49	12.39%
Vending machines	4811	39.96	-		-		-	
Funeral equipment and materials	4813	238.04	-		-		238.04	100.00%
Sports and recreational equipment		170,462.56	18,674.43	10.96%	7.42	0.00%	3,842.23	2.25%
Unspecified at family level		3.94	3.94	100.00%	-		-	
Collectibles and awards	4910	2,029.89	26.64	1.31%	7.42	0.37%	321.00	15.81%
Camping and outdoor equipment and a	4912	164,067.13	18,629.16	11.35%	-		2,378.80	1.45%
Fishing and hunting equipment	4913	17.06	-	. 1.0070			2,570.00	1.4070
Winter sports equipment	4915	36.13	-		-		-	0.4.7=04
Field and court sports equipment	4916	488.29	-		-		120.94	24.77%
Gymnastics and boxing equipment	4917	107.18	-		-		-	
Target and table games and equipmen	4918	97.95	-		-		38.65	39.46%
Fitness equipment	4920	998.67	-		-		982.84	98.42%
Other sports	4921	77.95	0.65	0.83%	-		-	
Sports equipment and accessories	4922	2,528.10	13.30	0.53%	_		_	
Recreation and playground and swimm	4924	10.28	0.75	7.26%	-		-	
	4324				24.07	0.000/	422.000.50	22.22%
Food and beverage products		1,891,217.08	761.76	0.04%	21.97	0.00%	422,093.52	22.32%
Unspecified at family level		1,361,183.19	32.52	0.00%	-		-	
Nuts and seeds	5010	1,268.24	34.46	2.72%	-		-	
Meat and poultry products	5011	974.84	151.40	15.53%	-		-	
Seafood	5012	8,543.14	-		-		-	
Dairy products and eggs	5013	13,197.83	_		-		-	
Edible oils and fats	5015	•	20.34	0.24%	-		-	
		8,598.83			-		- 0.40	0.470/
Chocolate and sugars and sweeteners	5016	3,663.88	43.04	1.17%	-		6.16	0.17%
Seasonings and preservatives	5017	35.79	4.50	12.58%	-		-	
Bread and bakery products	5018	4,099.17	3.28	0.08%	-		-	
Prepared and preserved foods	5019	443,400.63	-		21.36	0.00%	420,805.74	94.90%
Beverages	5020	3,050.57	49.19	1.61%	0.61	0.02%	1,281.62	42.01%
Tobacco and smoking products and su	5021	12.23	5.10		-		-,	
Cereal and pulse products	5021	32,506.24	257.52	0.79%	-			
				0.79%			-	
Fresh fruits	5030	163.88			-		-	
Dried fruit	5032	16.46	7.46	45.34%	-		-	



Spend at family level (Thousand USD) Dried organic fruit Canned or jarred fruit	Family				LINION			
		Total	UNOPS	%	UNOV	%	UNPD	%
Canned or jarred fruit	5033	0.18	-		-		-	
Carried or jarred truit	5036	19.45	19.45	100.00%	-		-	
Canned or jarred organic fruit	5037	39.56	39.56	100.00%	-		-	
Fresh fruit purees	5038	1.30	-		-		-	
Fresh vegetables	5040	2,953.94	3.06	0.10%	_			
Organic fresh vegetables	5041	11.37	11.37	100.00%	-			
					-		-	
Dried vegetables	5042	6,372.55	13.08	0.21%	-		-	
Canned or jarred vegetables	5046	361.90	39.26	10.85%	-		-	
Canned or jarred organic vegetables	5047	32.26	32.26	100.00%	-		-	
Nutritional supplements	5050	709.64	-		-		-	
Pharmaceuticals, contraceptives, vaccine		2,832,451.84	69,317.52	2.45%	33.90	0.00%	5,203.75	0.18%
Unspecified at family level	53	1,897,084.90	68,983.77	3.64%	- 33.30	0.00 /0	3,203.73	0.1070
	E440					0.000/	4 700 54	4.000/
Amebicides and trichomonacides and	5110	140,208.70	75.00	0.05%	1.42	0.00%	1,706.54	1.22%
Antiarrythmics and antianginals and	5112	1,039.55	-		-		9.21	0.89%
Hematolic drugs	5113	3,415.26	-		-		1,245.97	36.48%
Central nervous system drugs	5114	1,749.82	-		20.75	1.19%	346.30	19.79%
Autonomic nervous system drugs	5115	53.78	_			11.070	-	1011070
							07.00	47.000/
Drugs affecting the respiratory tra	5116	567.83	-			0.040/	97.06	17.09%
Drugs affecting the gastrointestina	5117	834.77	-		7.01	0.84%	38.86	4.66%
Hormones and hormone antagonists	5118	37,925.13	34.88	0.09%	-		3.57	0.01%
Agents affecting water and electrol	5119	2,999.54	37.20	1.24%	4.72	0.16%	48.67	1.62%
Immunomodulating drugs	5120	612,146.00	-		-		1,462.93	0.24%
Drugs affecting the ears, eye, nose	5124	865.68	-		-		244.64	28.26%
0 , , , ,			-		-		244.04	20.2070
Adrenergic blocking agents	5126	184.24	-		-		-	
Anaesthetic drugs and related adjun	5127	174.47	100.51	57.61%	-		-	
Antibacterials	5128	5,557.04	18.05	0.32%	-		-	
Antidepressants	5129	4.31	-		_		_	
Antifungal drugs	5130	464.47	-		-		_	
			-		-		-	
Antihistamines or H1 blockers	5131	541.96	-		-		-	
Antihyperlipidemic and hypocholeste	5132	490.69	-		-		-	
Antipsychotics	5133	0.02	-		-		-	
Antiviral drugs	5134	40,084.26	0.10	0.00%	-		_	
Estrogens and progestins and intern	5135	76,909.36	64.01	0.08%	_			
	5137		04.01	0.0070	_		=	
Controlled substance analgesics		12.41	-	0.000/	-		-	
Nonsteroidal anti inflammatory drug	5138	663.65	0.54	0.08%	-		-	
Sympathomimetic or adrenergic drugs	5139	337.58	-		-		-	
Tranquilizers and antimanic and ant	5140	1.68	_		_		_	
Corticosteroids	5142	173.99	-		_		_	
	5143	7,604.33						
Antihypertensive drugs			-		-		-	
Radiopharmaceuticals and contrast m	5144	222.95	-		-		-	
Anthelmintics	5145	99.66	-		-		-	
A 4: 4:	5147	33.82	3.46	10.24%	_		-	
Antiseptics								
					147.96	0.11%	5.050.12	3.88%
Domestic appliances and electronics		130,116.42	944.10	0.73%	147.96	0.11%	5,050.12	3.88%
Domestic appliances and electronics Unspecified at family level	F240	130,116.42 2,940.64	944.10	0.73%	-		-	
Domestic appliances and electronics Unspecified at family level Floor coverings	5210	130,116.42 2,940.64 2,031.24	944.10 - 8.31	0.73% 0.41%		0.11% 0.04%	60.69	2.99%
Domestic appliances and electronics Unspecified at family level Floor coverings Bedclothes and table and kitchen li	5212	130,116.42 2,940.64	944.10 - 8.31 13.02	0.73% 0.41% 0.02%	-		60.69 909.72	2.99% 1.14%
Domestic appliances and electronics Unspecified at family level Floor coverings		130,116.42 2,940.64 2,031.24	944.10 - 8.31	0.73% 0.41%	-		60.69	2.99%
Domestic appliances and electronics Unspecified at family level Floor coverings Bedclothes and table and kitchen li Window treatments	5212 5213	130,116.42 2,940.64 2,031.24 79,574.41 654.97	944.10 - 8.31 13.02 201.43	0.73% 0.41% 0.02% 30.75%	- 0.77 - -	0.04%	60.69 909.72 256.16	2.99% 1.14% 39.11%
Domestic appliances and electronics Unspecified at family level Floor coverings Bedclothes and table and kitchen li Window treatments Domestic appliances	5212 5213 5214	130,116.42 2,940.64 2,031.24 79,574.41 654.97 2,785.40	944.10 - 8.31 13.02 201.43 202.03	0.73% 0.41% 0.02%	-		60.69 909.72 256.16 307.82	2.99% 1.14% 39.11% 11.05%
Domestic appliances and electronics Unspecified at family level Floor coverings Bedclothes and table and kitchen li Window treatments Domestic appliances Domestic kitchenware and kitchen su	5212 5213 5214 5215	130,116.42 2,940.64 2,031.24 79,574.41 654.97 2,785.40 29,054.57	944.10 - 8.31 13.02 201.43 202.03	0.73% 0.41% 0.02% 30.75% 7.25%	- 0.77 - - 13.92	0.04%	60.69 909.72 256.16 307.82 24.28	2.99% 1.14% 39.11% 11.05% 0.08%
Domestic appliances and electronics Unspecified at family level Floor coverings Bedclothes and table and kitchen li Window treatments Domestic appliances Domestic kitchenware and kitchen su Consumer electronics	5212 5213 5214	130,116.42 2,940.64 2,031.24 79,574.41 654.97 2,785.40 29,054.57 13,075.19	944.10 - 8.31 13.02 201.43 202.03 - 519.31	0.73% 0.41% 0.02% 30.75% 7.25% 3.97%	- 0.77 - - 13.92 - 133.28	0.04% 0.50% 1.02%	60.69 909.72 256.16 307.82 24.28 3.491.47	2.99% 1.14% 39.11% 11.05% 0.08% 26.70%
Domestic appliances and electronics Unspecified at family level Floor coverings Bedclothes and table and kitchen li Window treatments Domestic appliances Domestic kitchenware and kitchen su Consumer electronics Apparel, luggage and personal care	5212 5213 5214 5215	130,116.42 2,940.64 2,031.24 79,574.41 654.97 2,785.40 29,054.57 13,075.19 133,303.03	944.10 8.31 13.02 201.43 202.03 - 519.31 1,240.83	0.73% 0.41% 0.02% 30.75% 7.25%	- 0.77 - - 13.92	0.04%	60.69 909.72 256.16 307.82 24.28 3,491.47 2,621.30	2.99% 1.14% 39.11% 11.05% 0.08%
Domestic appliances and electronics Unspecified at family level Floor coverings Bedclothes and table and kitchen li Window treatments Domestic appliances Domestic kitchenware and kitchen su Consumer electronics	5212 5213 5214 5215	130,116.42 2,940.64 2,031.24 79,574.41 654.97 2,785.40 29,054.57 13,075.19	944.10 - 8.31 13.02 201.43 202.03 - 519.31	0.73% 0.41% 0.02% 30.75% 7.25% 3.97%	- 0.77 - - 13.92 - 133.28	0.04% 0.50% 1.02%	60.69 909.72 256.16 307.82 24.28 3.491.47 2,621.30	2.99% 1.14% 39.11% 11.05% 0.08% 26.70%
Domestic appliances and electronics Unspecified at family level Floor coverings Bedclothes and table and kitchen li Window treatments Domestic appliances Domestic kitchenware and kitchen su Consumer electronics Apparel, luggage and personal care	5212 5213 5214 5215	130,116.42 2,940.64 2,031.24 79,574.41 654.97 2,785.40 29,054.57 13,075.19 133,303.03	944.10 8.31 13.02 201.43 202.03 - 519.31 1,240.83	0.73% 0.41% 0.02% 30.75% 7.25% 3.97%	- 0.77 - - 13.92 - 133.28 129.77	0.04% 0.50% 1.02%	60.69 909.72 256.16 307.82 24.28 3,491.47 2,621.30	2.99% 1.14% 39.11% 11.05% 0.08% 26.70%
Domestic appliances and electronics Unspecified at family level Floor coverings Bedclothes and table and kitchen li Window treatments Domestic appliances Domestic kitchenware and kitchen su Consumer electronics Apparel, luggage and personal care Unspecified at family level Clothing	5212 5213 5214 5215 5216	130,116.42 2,940.64 2,031.24 79,574.41 654.97 2,785.40 29,054.57 13,075.19 133,303.03 51,445.52 29,783.56	8.31 13.02 201.43 202.03 519.31 1,240.83	0.73% 0.41% 0.02% 30.75% 7.25% 3.97% 0.93%	0.77 - 13.92 133.28 129.77	0.04% 0.50% 1.02% 0.10%	60.69 909.72 256.16 307.82 24.28 3.491.47 2,621.30 - 2,130.82	2.99% 1.14% 39.11% 11.05% 0.08% 26.70% 1.97%
Domestic appliances and electronics Unspecified at family level Floor coverings Bedclothes and table and kitchen li Window treatments Domestic appliances Domestic kitchenware and kitchen su Consumer electronics Apparel, luggage and personal care Unspecified at family level Clothing Footwear	5212 5213 5214 5215 5216 5310 5311	130,116.42 2,940.64 2,031.24 79,574.41 654.97 2,785.40 29,054.57 13,075.19 133,303.03 51,445.52 29,783.56 2,443.26	944.10 8.31 13.02 201.43 202.03 519.31 1,240.83 1,000.50 1.31	0.73% 0.41% 0.02% 30.75% 7.25% 3.97% 0.93% 3.36% 0.05%	13.92 133.28 129.77 29.64	0.04% 0.50% 1.02% 0.10% 0.10%	60.69 909.72 256.16 307.82 24.28 3.491.47 2,621.30 2,130.82 60.82	2.99% 1.14% 39.11% 11.05% 0.08% 26.70% 1.97% 7.15% 2.49%
Domestic appliances and electronics Unspecified at family level Floor coverings Bedclothes and table and kitchen li Window treatments Domestic appliances Domestic kitchenware and kitchen su Consumer electronics Apparel, luggage and personal care Unspecified at family level Clothing Footwear Luggage and handbags and packs and	5212 5213 5214 5215 5216 5310 5311 5312	130,116.42 2,940.64 2,031.24 79,574.41 654.97 2,785.40 29,054.57 13,075.19 133,303.03 51,445.52 29,783.56 2,443.26 177.36	944.10 8.31 13.02 201.43 202.03 519.31 1,240.83 - 1,000.50 1.31 2.69	0.73% 0.41% 0.02% 30.75% 7.25% 3.97% 0.93% 3.36% 0.05% 1.52%	13.92 - 133.28 129.77 - 29.64 - 17.42	0.04% 0.50% 1.02% 0.10% 0.10% 9.82%	60.69 909.72 256.16 307.82 24.28 3.491.47 2,621.30 2,130.82 60.82 19.29	2.99% 1.14% 39.11% 11.05% 0.08% 26.70% 1.97% 7.15% 2.49% 10.87%
Domestic appliances and electronics Unspecified at family level Floor coverings Bedclothes and table and kitchen li Window treatments Domestic appliances Domestic kitchenware and kitchen su Consumer electronics Apparel, luggage and personal care Unspecified at family level Clothing Footwear Luggage and handbags and packs and Personal care products	5212 5213 5214 5215 5216 5310 5311 5312 5313	130,116.42 2,940.64 2,031.24 79,574.41 654.97 2,785.40 29,054.57 13,075.19 133,303.03 51,445.52 29,783.56 2,443.26 177.36 49,448.19	944.10 8.31 13.02 201.43 202.03 519.31 1,240.83 1,000.50 1.31 2.69 236.32	0.73% 0.41% 0.02% 30.75% 7.25% 3.97% 0.93% 3.36% 0.05%	13.92 - 133.28 129.77 - 29.64 - 17.42 82.70	0.04% 0.50% 1.02% 0.10% 0.10%	60.69 909.72 256.16 307.82 24.28 3.491.47 2,621.30 - 2,130.82 60.82 19.29 410.37	2.99% 1.14% 39.11% 11.05% 0.08% 26.70% 1.97% 7.15% 2.49%
Domestic appliances and electronics Unspecified at family level Floor coverings Bedclothes and table and kitchen li Window treatments Domestic appliances Domestic kitchenware and kitchen su Consumer electronics Apparel, luggage and personal care Unspecified at family level Clothing Footwear Luggage and handbags and packs and Personal care products Sewing supplies and accessories	5212 5213 5214 5215 5216 5310 5311 5312	130,116.42 2,940.64 2,031.24 79,574.41 654.97 2,785.40 29,054.57 13,075.19 133,303.03 51,445.52 29,783.56 2,443.26 177.36 49,448.19 5.13	944.10 8.31 13.02 201.43 202.03 519.31 1,240.83 - 1,000.50 1.31 2.69	0.73% 0.41% 0.02% 30.75% 7.25% 3.97% 0.93% 3.36% 0.05% 1.52%	13.92 - 133.28 129.77 - 29.64 - 17.42	0.04% 0.50% 1.02% 0.10% 0.10% 9.82%	60.69 909.72 256.16 307.82 24.28 3.491.47 2,621.30 - 2,130.82 60.82 19.29 410.37	2.99% 1.14% 39.11% 11.05% 0.08% 26.70% 1.97% 7.15% 2.49% 10.87% 0.83%
Domestic appliances and electronics Unspecified at family level Floor coverings Bedclothes and table and kitchen li Window treatments Domestic appliances Domestic kitchenware and kitchen su Consumer electronics Apparel, luggage and personal care Unspecified at family level Clothing Footwear Luggage and handbags and packs and Personal care products	5212 5213 5214 5215 5216 5310 5311 5312 5313	130,116.42 2,940.64 2,031.24 79,574.41 654.97 2,785.40 29,054.57 13,075.19 133,303.03 51,445.52 29,783.56 2,443.26 177.36 49,448.19	944.10 8.31 13.02 201.43 202.03 519.31 1,240.83 1,000.50 1.31 2.69 236.32	0.73% 0.41% 0.02% 30.75% 7.25% 3.97% 0.93% 3.36% 0.05% 1.52%	13.92 - 133.28 129.77 - 29.64 - 17.42 82.70	0.04% 0.50% 1.02% 0.10% 0.10% 9.82%	60.69 909.72 256.16 307.82 24.28 3.491.47 2,621.30 2,130.82 60.82 19.29 410.37	2.99% 1.14% 39.11% 11.05% 0.08% 26.70% 1.97% 7.15% 2.49% 0.83% 65.52%
Domestic appliances and electronics Unspecified at family level Floor coverings Bedclothes and table and kitchen li Window treatments Domestic appliances Domestic kitchenware and kitchen su Consumer electronics Apparel, luggage and personal care Unspecified at family level Clothing Footwear Luggage and handbags and packs and Personal care products Sewing supplies and accessories	5212 5213 5214 5215 5216 5310 5311 5312 5313	130,116.42 2,940.64 2,031.24 79,574.41 654.97 2,785.40 29,054.57 13,075.19 133,303.03 51,445.52 29,783.56 2,443.26 177.36 49,448.19 5.13	944.10 8.31 13.02 201.43 202.03 - 519.31 1,240.83 - 1,000.50 1.31 2.69 236.32	0.73% 0.41% 0.02% 30.75% 7.25% 3.97% 0.93% 3.36% 0.05% 1.52%	13.92 - 133.28 129.77 - 29.64 - 17.42 82.70	0.04% 0.50% 1.02% 0.10% 0.10% 9.82%	60.69 909.72 256.16 307.82 24.28 3.491.47 2,621.30 - 2,130.82 60.82 19.29 410.37	2.99% 1.14% 39.11% 11.05% 0.08% 26.70% 1.97% 7.15% 2.49% 10.87% 0.83%
Domestic appliances and electronics Unspecified at family level Floor coverings Bedclothes and table and kitchen li Window treatments Domestic appliances Domestic kitchenware and kitchen su Consumer electronics Apparel, luggage and personal care Unspecified at family level Clothing Footwear Luggage and handbags and packs and Personal care products Sewing supplies and accessories Timepieces, jewelry and gemstones Unspecified at family level	5212 5213 5214 5215 5216 5310 5311 5312 5313 5314	130,116.42 2,940.64 2,031.24 79,574.41 654.97 2,785.40 29,054.57 13,075.19 133,303.03 51,445.52 29,783.56 2,443.26 177.36 49,448.19 5.13 76.27 60.64	944.10 8.31 13.02 201.43 202.03 - 519.31 1,240.83 - 1,000.50 1.31 2.69 236.32	0.73% 0.41% 0.02% 30.75% 7.25% 3.97% 0.93% 3.36% 0.05% 1.52%	13.92 - 133.28 129.77 - 29.64 - 17.42 82.70	0.04% 0.50% 1.02% 0.10% 0.10% 9.82%	60.69 909.72 256.16 307.82 24.28 3.491.47 2,621.30 2,130.82 60.82 19.29 410.37	2.99% 1.14% 39.11% 11.05% 0.08% 26.70% 1.97% 7.15% 2.49% 10.87% 0.83%
Domestic appliances and electronics Unspecified at family level Floor coverings Bedclothes and table and kitchen li Window treatments Domestic appliances Domestic kitchenware and kitchen su Consumer electronics Apparel, luggage and personal care Unspecified at family level Clothing Footwear Luggage and handbags and packs and Personal care products Sewing supplies and accessories Timepieces, jewelry and gemstones Unspecified at family level Timepieces	5212 5213 5214 5215 5216 5310 5311 5312 5313	130,116.42 2,940.64 2,031.24 79,574.41 654.97 2,785.40 29,054.57 13,075.19 133,303.03 51,445.52 29,783.56 2,443.26 177.36 49,448.19 5.13 76.27 60.64 15.63	944.10 8.31 13.02 201.43 202.03 519.31 1,240.83 1,000.50 1.31 2.69 236.32	0.73% 0.41% 0.02% 30.75% 7.25% 3.97% 0.93% 3.36% 0.05% 1.52% 0.48%	13.92 133.28 129.77 29.64 17.42 82.70	0.04% 0.50% 1.02% 0.10% 0.10% 9.82% 0.17%	60.69 909.72 256.16 307.82 24.28 3.491.47 2,621.30 2,130.82 60.82 19.29 410.37 49.97	2.99% 1.14% 39.11% 11.05% 0.08% 26.70% 1.97% 7.15% 2.49% 10.87% 0.83% 65.52% 82.41%
Domestic appliances and electronics Unspecified at family level Floor coverings Bedclothes and table and kitchen li Window treatments Domestic appliances Domestic kitchenware and kitchen su Consumer electronics Apparel, luggage and personal care Unspecified at family level Clothing Footwear Luggage and handbags and packs and Personal care products Sewing supplies and accessories Timepieces, jewelry and gemstones Unspecified at family level Timepieces Published products	5212 5213 5214 5215 5216 5310 5311 5312 5313 5314	130,116.42 2,940.64 2,031.24 79,574.41 654.97 2,785.40 29,054.57 13,075.19 133,303.03 51,445.52 29,783.56 2,443.26 177.36 49,448.19 5.13 76.27 60.64 15.63 90,526.99	944.10 8.31 13.02 201.43 202.03 - 519.31 1,240.83 - 1,000.50 1.31 2.69 236.32	0.73% 0.41% 0.02% 30.75% 7.25% 3.97% 0.93% 3.36% 0.05% 1.52%	13.92 - 133.28 129.77 - 29.64 - 17.42 82.70 - - 719.53	0.04% 0.50% 1.02% 0.10% 0.10% 9.82% 0.17%	60.69 909.72 256.16 307.82 24.28 3.491.47 2,621.30 2,130.82 60.82 19.29 410.37	2.99% 1.14% 39.11% 11.05% 0.08% 26.70% 1.97% 7.15% 2.49% 10.87% 0.83% 65.52% 82.41%
Domestic appliances and electronics Unspecified at family level Floor coverings Bedclothes and table and kitchen li Window treatments Domestic appliances Domestic kitchenware and kitchen su Consumer electronics Apparel, luggage and personal care Unspecified at family level Clothing Footwear Luggage and handbags and packs and Personal care products Sewing supplies and accessories Timepieces, jewelry and gemstones Unspecified at family level Timepieces Published products Unspecified at family level	5212 5213 5214 5215 5216 5310 5311 5312 5313 5314	130,116.42 2,940.64 2,031.24 79,574.41 654.97 2,785.40 29,054.57 13,075.19 133,303.03 51,445.52 29,783.56 2,443.26 177.36 49,448.19 5.13 76.27 60.64 15.63 90,526.99 54,802.70	944.10 8.31 13.02 201.43 202.03 - 519.31 1,240.83 - 1,000.50 1.31 2.69 236.32 688.62	0.73% 0.41% 0.02% 30.75% 7.25% 3.97% 0.93% 3.36% 0.05% 1.52% 0.48%	13.92 - 133.28 129.77 - 29.64 - 17.42 82.70 - - - 719.53 0.65	0.04% 0.50% 1.02% 0.10% 0.10% 9.82% 0.17% 0.79% 0.00%	60.69 909.72 256.16 307.82 24.28 3.491.47 2,621.30 - 2,130.82 60.82 19.29 410.37 49.97 49.97 4,869.43	2.99% 1.14% 39.11% 11.05% 0.08% 26.70% 1.97% 7.15% 2.49% 0.83% 65.52% 82.41%
Domestic appliances and electronics Unspecified at family level Floor coverings Bedclothes and table and kitchen li Window treatments Domestic appliances Domestic kitchenware and kitchen su Consumer electronics Apparel, luggage and personal care Unspecified at family level Clothing Footwear Luggage and handbags and packs and Personal care products Sewing supplies and accessories Timepieces, jewelry and gemstones Unspecified at family level Timepieces Published products Unspecified at family level Printed media	5212 5213 5214 5215 5216 5310 5311 5312 5313 5314	130,116.42 2,940.64 2,031.24 79,574.41 654.97 2,785.40 29,054.57 13,075.19 133,303.03 51,445.52 29,783.56 2,443.26 1777.36 49,448.19 5.13 76.27 60.64 15.63 90,526.99 54,802.70 28,968.94	944.10 8.31 13.02 201.43 202.03 519.31 1,240.83 1,000.50 1.31 2.69 236.32	0.73% 0.41% 0.02% 30.75% 7.25% 3.97% 0.93% 3.36% 0.05% 1.52% 0.48%	13.92 - 133.28 129.77 - 29.64 - 17.42 82.70 	0.04% 0.50% 1.02% 0.10% 0.10% 9.82% 0.17% 0.79% 0.00% 2.29%	60.69 909.72 256.16 307.82 24.28 3.491.47 2,621.30 - 2,130.82 60.82 19.29 410.37 49.97 49.97 4,869.43	2.99% 1.14% 39.11% 11.05% 0.08% 26.70% 1.97% 7.15% 2.49% 10.87% 0.83% 65.52% 82.41% 5.38%
Domestic appliances and electronics Unspecified at family level Floor coverings Bedclothes and table and kitchen li Window treatments Domestic appliances Domestic kitchenware and kitchen su Consumer electronics Apparel, luggage and personal care Unspecified at family level Clothing Footwear Luggage and handbags and packs and Personal care products Sewing supplies and accessories Timepieces, jewelry and gemstones Unspecified at family level Timepieces Published products Unspecified at family level	5212 5213 5214 5215 5216 5310 5311 5312 5313 5314	130,116.42 2,940.64 2,031.24 79,574.41 654.97 2,785.40 29,054.57 13,075.19 133,303.03 51,445.52 29,783.56 2,443.26 1777.36 49,448.19 5.13 76.27 60.64 15.63 90,526.99 54,802.70 28,968.94	944.10 8.31 13.02 201.43 202.03 - 519.31 1,240.83 - 1,000.50 1.31 2.69 236.32 688.62	0.73% 0.41% 0.02% 30.75% 7.25% 3.97% 0.93% 3.36% 0.05% 1.52% 0.48%	13.92 - 133.28 129.77 - 29.64 - 17.42 82.70 - - - 719.53 0.65	0.04% 0.50% 1.02% 0.10% 0.10% 9.82% 0.17% 0.79% 0.00%	60.69 909.72 256.16 307.82 24.28 3.491.47 2,621.30 - 2,130.82 60.82 19.29 410.37 49.97 49.97 4,869.43	2.99% 1.14% 39.11% 11.05% 0.08% 26.70% 1.97% 7.15% 2.49% 10.87% 0.83% 65.52% 82.41% 5.38%
Domestic appliances and electronics Unspecified at family level Floor coverings Bedclothes and table and kitchen li Window treatments Domestic appliances Domestic kitchenware and kitchen su Consumer electronics Apparel, luggage and personal care Unspecified at family level Clothing Footwear Luggage and handbags and packs and Personal care products Sewing supplies and accessories Timepieces, jewelry and gemstones Unspecified at family level Timepieces Published products Unspecified at family level Printed media Electronic reference material	5212 5213 5214 5215 5216 5310 5311 5312 5313 5314 5411	130,116.42 2,940.64 2,031.24 79,574.41 654.97 2,785.40 29,054.57 13,075.19 133,303.03 51,445.52 29,783.56 2,443.26 177.36 49,448.13 76.27 60.64 15.63 90,526.99 54,802.70 28,968.94 1,033.91	944.10 8.31 13.02 201.43 202.03 519.31 1,240.83 1,000.50 1.31 2.69 236.32 688.62 594.26	0.73% 0.41% 0.02% 30.75% 7.25% 3.97% 0.93% 3.36% 0.05% 1.52% 0.48%	- 0.77 - 13.92 - 133.28 129.77 - 29.64 - 17.42 82.70 	0.04% 0.50% 1.02% 0.10% 0.10% 0.17% 0.79% 0.00% 2.29% 1.62%	60.69 909.72 256.16 307.82 24.28 3.491.47 2,621.30 - 2,130.82 60.82 19.29 410.37 - 49.97 49.97 49.97 - 3,093.04 571.10	2.99% 1.14% 39.11% 11.05% 0.08% 26.70% 1.97% 7.15% 2.49% 10.87% 0.83% 65.52% 82.41% 5.38%
Domestic appliances and electronics Unspecified at family level Floor coverings Bedclothes and table and kitchen li Window treatments Domestic appliances Domestic kitchenware and kitchen su Consumer electronics Apparel, luggage and personal care Unspecified at family level Clothing Footwear Luggage and handbags and packs and Personal care products Sewing supplies and accessories Timepieces, jewelry and gemstones Unspecified at family level Timepieces Published products Unspecified at family level Printed media Electronic reference material Signage and accessories	5212 5213 5214 5215 5216 5310 5311 5312 5313 5314	130,116.42 2,940.64 2,031.24 79,574.41 654.97 2,785.40 29,054.57 13,075.19 133,303.03 51,445.52 29,783.56 2,443.26 177.36 49,448.19 5.13 76.27 60.64 15.63 90,526.99 54,802.70 28,968.94 1,033.91 5,721.44	944.10 8.31 13.02 201.43 202.03 519.31 1,240.83 1,000.50 1.31 2.69 236.32 688.62 594.26 94.35	0.73% 0.41% 0.02% 30.75% 7.25% 3.97% 0.93% 3.36% 0.05% 1.52% 0.48% 0.76% 2.05% 1.65%	13.92 133.28 129.77 29.64 17.42 82.70 	0.04% 0.50% 1.02% 0.10% 0.10% 9.82% 0.17% 0.00% 2.29% 1.62% 0.67%	60.69 909.72 256.16 307.82 24.28 3.491.47 2,621.30 2,130.82 60.82 19.29 410.37 49.97 49.97 4,869.43 3,093.04 571.10 1,205.29	2.99% 1.14% 39.11% 11.05% 0.08% 26.70% 1.97% 7.15% 2.49% 10.87% 0.83% 65.52% 82.41% 5.38%
Domestic appliances and electronics Unspecified at family level Floor coverings Bedclothes and table and kitchen li Window treatments Domestic appliances Domestic kitchenware and kitchen su Consumer electronics Apparel, luggage and personal care Unspecified at family level Clothing Footwear Luggage and handbags and packs and Personal care products Sewing supplies and accessories Timepieces, jewelry and gemstones Unspecified at family level Timepieces Published products Unspecified at family level Printed media Electronic reference material Signage and accessories Furniture	5212 5213 5214 5215 5216 5310 5311 5312 5313 5314 5411	130,116.42 2,940.64 2,031.24 79,574.41 654.97 2,785.40 29,054.57 13,075.19 133,303.03 51,445.52 29,783.56 2,443.26 177.36 49,448.19 5.13 76.27 60.64 15.63 90,526.99 54,802.70 28,968.94 1,033.91 5,721.44 92,147.19	944.10 8.31 13.02 201.43 202.03 519.31 1,240.83 1,000.50 1.31 2.69 236.32 688.62 594.26	0.73% 0.41% 0.02% 30.75% 7.25% 3.97% 0.93% 3.36% 0.05% 1.52% 0.48%	- 0.77 - 13.92 - 133.28 129.77 - 29.64 - 17.42 82.70 	0.04% 0.50% 1.02% 0.10% 0.10% 9.82% 0.17% 0.00% 2.29% 1.62% 0.67% 2.35%	60.69 909.72 256.16 307.82 24.28 3.491.47 2,621.30 	2.99% 1.14% 39.11% 11.05% 0.08% 26.70% 1.97% 7.15% 2.49% 10.87% 0.83% 65.52% 82.41% 5.38% 10.68% 55.24% 21.07% 11.61%
Domestic appliances and electronics Unspecified at family level Floor coverings Bedclothes and table and kitchen li Window treatments Domestic appliances Domestic kitchenware and kitchen su Consumer electronics Apparel, luggage and personal care Unspecified at family level Clothing Footwear Luggage and handbags and packs and Personal care products Sewing supplies and accessories Timepieces, jewelry and gemstones Unspecified at family level Timepieces Published products Unspecified at family level Printed media Electronic reference material Signage and accessories Furniture Unspecified at family level	5212 5213 5214 5215 5216 5310 5311 5312 5313 5314 5411 5510 5511 5512	130,116.42 2,940.64 2,031.24 79,574.41 654.97 2,785.40 29,054.57 13,075.19 133,303.03 51,445.52 29,783.56 2,443.26 177.36 49,448.19 5,13 76.27 60.64 15.63 90,526.99 54,802.70 28,968.94 1,033.91 5,721.44 92,147.19 361.55	944.10 8.31 13.02 201.43 202.03 519.31 1,240.83	0.73% 0.41% 0.02% 30.75% 7.25% 3.97% 0.93% 3.36% 0.05% 1.52% 0.48% 0.76% 2.05% 1.65% 4.74%	719.53 0.65 663.62 1.65.78 277.12	0.04% 0.50% 1.02% 0.10% 0.10% 9.82% 0.17% 0.79% 0.00% 2.29% 1.62% 0.67% 2.35% 76.65%	60.69 909.72 256.16 307.82 24.28 3.491.47 2,621.30 	2.99% 1.14% 39.11% 11.05% 0.08% 26.70% 1.97% 7.15% 2.49% 10.87% 0.83% 65.52% 82.41% 5.38% 10.68% 55.24% 21.07% 11.61% 4.15%
Domestic appliances and electronics Unspecified at family level Floor coverings Bedclothes and table and kitchen li Window treatments Domestic appliances Domestic kitchenware and kitchen su Consumer electronics Apparel, luggage and personal care Unspecified at family level Clothing Footwear Luggage and handbags and packs and Personal care products Sewing supplies and accessories Timepieces, jewelry and gemstones Unspecified at family level Timepieces Published products Unspecified at family level Printed media Electronic reference material Signage and accessories Furniture Unspecified at family level Accommodation furniture	5212 5213 5214 5215 5216 5310 5311 5312 5313 5314 5411 5510 5511 5512	130,116.42 2,940.64 2,031.24 79,574.41 654.97 2,785.40 29,054.57 13,075.19 133,303.03 51,445.52 29,783.56 2,443.26 177.36 49,448.19 5.13 76.27 60.64 15.63 90,526.99 54,802.70 28,968.94 1,033.91 5,721.44 92,147.19 361.55 75,811.31	944.10 8.31 13.02 201.43 202.03 519.31 1,240.83 1,000.50 1.31 2.69 236.32 688.62 594.26 - 94.35 4,369.95 - 4,342.52	0.73% 0.41% 0.02% 30.75% 7.25% 3.97% 0.93% 3.36% 0.05% 1.52% 0.48% 0.76% 2.05% 1.65% 4.74% 5.73%	719.53 0.65 663.62 165.78 277.12	0.04% 0.50% 1.02% 0.10% 0.10% 9.82% 0.17% 0.79% 0.00% 2.29% 1.62% 0.67% 2.35% 76.65% 0.15%	60.69 909.72 256.16 307.82 24.28 3.491.47 2,621.30 2,130.82 60.82 19.29 410.37 49.97 49.97 4,869.43 3,093.04 571.10 1,205.29 10,702.33 14.99 2,159.24	2.99% 1.14% 39.11% 11.05% 0.08% 26.70% 1.97% 7.15% 2.49% 0.83% 65.52% 82.41% 5.38% 10.68% 55.24% 21.07% 11.61% 4.15% 2.85%
Domestic appliances and electronics Unspecified at family level Floor coverings Bedclothes and table and kitchen li Window treatments Domestic appliances Domestic kitchenware and kitchen su Consumer electronics Apparel, luggage and personal care Unspecified at family level Clothing Footwear Luggage and handbags and packs and Personal care products Sewing supplies and accessories Timepieces, jewelry and gemstones Unspecified at family level Timepieces Published products Unspecified at family level Printed media Electronic reference material Signage and accessories Furniture Unspecified at family level	5212 5213 5214 5215 5216 5310 5311 5312 5313 5314 5411 5510 5511 5512	130,116.42 2,940.64 2,031.24 79,574.41 654.97 2,785.40 29,054.57 13,075.19 133,303.03 51,445.52 29,783.56 2,443.26 177.36 49,448.19 5,13 76.27 60.64 15.63 90,526.99 54,802.70 28,968.94 1,033.91 5,721.44 92,147.19 361.55	944.10 8.31 13.02 201.43 202.03 519.31 1,240.83	0.73% 0.41% 0.02% 30.75% 7.25% 3.97% 0.93% 3.36% 0.05% 1.52% 0.48% 0.76% 2.05% 1.65% 4.74%	719.53 0.65 663.62 1.65.78 277.12	0.04% 0.50% 1.02% 0.10% 0.10% 9.82% 0.17% 0.79% 0.00% 2.29% 1.62% 0.67% 2.35% 76.65%	60.69 909.72 256.16 307.82 24.28 3.491.47 2,621.30 2,130.82 60.82 19.29 410.37 49.97 49.97 4,869.43 3,093.04 571.10 1,205.29 10,702.33 14.99 2,159.24	2.99% 1.14% 39.11% 11.05% 0.08% 26.70% 1.97% 7.15% 2.49% 10.87% 0.83% 65.52% 82.41% 5.38% 10.68% 55.24% 21.07% 11.61% 4.15%
Domestic appliances and electronics Unspecified at family level Floor coverings Bedclothes and table and kitchen li Window treatments Domestic appliances Domestic kitchenware and kitchen su Consumer electronics Apparel, luggage and personal care Unspecified at family level Clothing Footwear Luggage and handbags and packs and Personal care products Sewing supplies and accessories Timepieces, jewelry and gemstones Unspecified at family level Timepieces Published products Unspecified at family level Printed media Electronic reference material Signage and accessories Furniture Unspecified at family level Accommodation furniture	5212 5213 5214 5215 5216 5310 5311 5312 5313 5314 5411 5510 5511 5512	130,116.42 2,940.64 2,031.24 79,574.41 654.97 2,785.40 29,054.57 13,075.19 133,303.03 51,445.52 29,783.56 2,443.26 177.36 49,448.19 5.13 76.27 60.64 15.63 90,526.99 54,802.70 28,968.94 1,033.91 5,721.44 92,147.19 361.55 75,811.31 13,962.64	944.10 8.31 13.02 201.43 202.03 519.31 1,240.83 1,000.50 1.31 2.69 236.32 688.62 594.26 - 94.35 4,369.95 - 4,342.52	0.73% 0.41% 0.02% 30.75% 7.25% 3.97% 0.93% 3.36% 0.05% 1.52% 0.48% 0.76% 2.05% 1.65% 4.74% 5.73%	719.53 0.65 663.62 165.78 277.12	0.04% 0.50% 1.02% 0.10% 0.10% 9.82% 0.17% 0.79% 0.00% 2.29% 1.62% 0.67% 2.35% 76.65% 0.15%	60.69 909.72 256.16 307.82 24.28 3.491.47 2,621.30 	2.99% 1.14% 39.11% 11.05% 0.08% 26.70% 1.97% 7.15% 2.49% 0.83% 65.52% 82.41% 5.38% 10.68% 55.24% 21.07% 11.61% 4.15% 2.85%
Domestic appliances and electronics Unspecified at family level Floor coverings Bedclothes and table and kitchen li Window treatments Domestic appliances Domestic kitchenware and kitchen su Consumer electronics Apparel, luggage and personal care Unspecified at family level Clothing Footwear Luggage and handbags and packs and Personal care products Sewing supplies and accessories Timepieces, jewelry and gemstones Unspecified at family level Timepieces Published products Unspecified at family level Printed media Electronic reference material Signage and accessories Furniture Unspecified at family level Accommodation furniture Commercial and industrial furniture Classroom and instructional and ins	5212 5213 5214 5215 5216 5310 5311 5312 5313 5314 5411 5510 5511 5512	130,116.42 2,940.64 2,031.24 79,574.41 654.97 2,785.40 29,054.57 13,075.19 133,303.03 51,445.52 29,783.56 2,443.26 177.36 49,448.19 5.13 76.27 60.64 15.63 90,526.99 54,802.70 28,968.94 1,033.91 5,721.44 92,147.19 361.55 75,811.31 13,962.64 1,967.79	944.10 8.31 13.02 201.43 202.03 519.31 1,240.83 1,000.50 1.31 2.69 236.32 688.62 594.26 94.35 4,369.95 4,342.52 27.43	0.73% 0.41% 0.02% 30.75% 7.25% 3.97% 0.93% 3.36% 0.05% 1.52% 0.48% 0.76% 2.05% 1.65% 4.74% 5.73%	13.92 133.28 129.77 29.64 17.42 82.70 	0.04% 0.50% 1.02% 0.10% 0.10% 9.82% 0.17% 0.79% 0.00% 2.29% 1.62% 0.67% 2.35% 76.65% 0.15%	60.69 909.72 256.16 307.82 24.28 3.491.47 2,621.30 2,130.82 60.82 19.29 410.37 49.97 49.97 4,869.43 3,093.04 571.10 1,205.29 10,702.33 14.99 2,159.24 8,528.10	2.99% 1.14% 39.11% 11.05% 0.08% 26.70% 1.97% 7.15% 2.49% 0.83% 65.52% 82.41% 5.38% 10.68% 55.24% 21.07% 11.61% 4.15% 2.85%
Domestic appliances and electronics Unspecified at family level Floor coverings Bedclothes and table and kitchen li Window treatments Domestic appliances Domestic kitchenware and kitchen su Consumer electronics Apparel, luggage and personal care Unspecified at family level Clothing Footwear Luggage and handbags and packs and Personal care products Sewing supplies and accessories Timepieces, jewelry and gemstones Unspecified at family level Timepieces Published products Unspecified at family level Printed media Electronic reference material Signage and accessories Furniture Unspecified at family level Accommodation furniture Commercial and industrial furniture Classroom and instructional and ins Merchandising furniture and accesso	5212 5213 5214 5215 5216 5310 5311 5312 5313 5314 5411 5510 5511 5512	130,116.42 2,940.64 2,031.24 79,574.41 654.97 2,785.40 29,054.57 13,075.19 133,303.03 51,445.52 29,783.56 2,443.26 177.36 49,448.19 5.13 76.27 60.64 15.63 90,526.99 54,802.70 28,968.94 1,033.91 5,721.44 92,147.19 361.55 75,811.31 13,962.64 1,967.79 25.18	944.10 8.31 13.02 201.43 202.03 519.31 1,240.83 1,000.50 1.31 2.69 236.32 688.62 594.26 94.35 4,369.95 4,342.52 27.43	0.73% 0.41% 0.02% 30.75% 7.25% 3.97% 0.93% 3.36% 0.05% 1.52% 0.48% 0.76% 2.05% 1.65% 4.74% 5.73%	719.53 0.65 663.62 165.78 277.12	0.04% 0.50% 1.02% 0.10% 0.10% 9.82% 0.17% 0.79% 0.00% 2.29% 1.62% 0.67% 2.35% 76.65% 0.15%	60.69 909.72 256.16 307.82 24.28 3.491.47 2,621.30 - 2,130.82 60.82 19.29 410.37 - 49.97 49.97 4,869.43 - 3,093.04 571.10 1,205.29 10,702.33 14.99 2,159.24 8,528.10	2.99% 1.14% 39.11% 11.05% 0.08% 26.70% 1.97% 7.15% 2.49% 0.83% 65.52% 82.41% 5.38% 10.68% 55.24% 21.07% 11.61% 4.15% 2.85%
Domestic appliances and electronics Unspecified at family level Floor coverings Bedclothes and table and kitchen li Window treatments Domestic appliances Domestic kitchenware and kitchen su Consumer electronics Apparel, luggage and personal care Unspecified at family level Clothing Footwear Luggage and handbags and packs and Personal care products Sewing supplies and accessories Timepieces, jewelry and gemstones Unspecified at family level Timepieces Published products Unspecified at family level Printed media Electronic reference material Signage and accessories Furniture Unspecified at family level Accommodation furniture Commercial and industrial furniture Classroom and instructional and ins Merchandising furniture and accesso Decorative adornments	5212 5213 5214 5215 5216 5310 5311 5312 5313 5314 5411 5510 5511 5512	130,116.42 2,940.64 2,031.24 79,574.41 654.97 2,785.40 29,054.57 13,075.19 133,303.03 51,445.52 29,783.56 2,443.26 177.36 49,448.19 5.13 76.27 60.64 15.63 90,526.99 54,802.70 28,968.94 1,033.91 5,721.44 92,147.19 361.55 75,811.31 13,962.64 1,967.79 25.18 18.73	944.10 8.31 13.02 201.43 202.03 519.31 1,240.83 1,000.50 1.31 2.69 236.32 688.62 - 594.26 - 94.35 4,369.95 - 4,342.52 27.43	0.73% 0.41% 0.02% 30.75% 7.25% 3.97% 0.93% 3.36% 0.05% 1.52% 0.48% 0.76% 2.05% 1.65% 4.74% 5.73% 0.20%	719.53 0.65 663.62 11.03 1,777.63	0.04% 0.50% 1.02% 0.10% 0.10% 9.82% 0.17% 0.00% 2.29% 1.62% 0.67% 2.35% 76.65% 0.15% 12.73%	60.69 909.72 256.16 307.82 24.28 3.491.47 2,621.30 	2.99% 1.14% 39.11% 11.05% 0.08% 26.70% 1.97% 7.15% 2.49% 10.87% 0.83% 65.52% 82.41% 5.38% 10.68% 55.24% 21.07% 11.61% 4.15% 2.85% 61.08%
Domestic appliances and electronics Unspecified at family level Floor coverings Bedclothes and table and kitchen li Window treatments Domestic appliances Domestic kitchenware and kitchen su Consumer electronics Apparel, luggage and personal care Unspecified at family level Clothing Footwear Luggage and handbags and packs and Personal care products Sewing supplies and accessories Timepieces, jewelry and gemstones Unspecified at family level Timepieces Published products Unspecified at family level Printed media Electronic reference material Signage and accessories Furniture Unspecified at family level Accommodation furniture Commercial and industrial furniture Classroom and instructional and ins Merchandising furniture and accesso Decorative adornments Musical instruments and arts and crafts	5212 5213 5214 5215 5216 5310 5311 5312 5313 5314 5411 5510 5511 5512	130,116.42 2,940.64 2,031.24 79,574.41 654.97 2,785.40 29,054.57 13,075.19 133,303.03 51,445.52 29,783.56 2,443.26 177.36 49,448.19 5,13 76.27 60.64 15.63 90,526.99 54,802.70 28,968.94 1,033.91 5,721.44 92,147.19 361.55 75,811.31 13,962.64 1,967.79 25.18 18.73 96,291.68	944.10 8.31 13.02 201.43 202.03 519.31 1,240.83 1,000.50 1.31 2.69 236.32 688.62 - 594.26 - 94.35 4,369.95 - 4,342.52 27.43 2,104.74	0.73% 0.41% 0.02% 30.75% 7.25% 3.97% 0.93% 3.36% 0.05% 1.52% 0.48% 0.76% 2.05% 1.65% 4.74% 5.73%	719.53 0.65 663.62 1.103 1.777.63 	0.04% 0.50% 1.02% 0.10% 0.10% 9.82% 0.17% 0.79% 0.00% 2.29% 1.62% 0.67% 2.35% 76.65% 0.15% 12.73%	60.69 909.72 256.16 307.82 24.28 3.491.47 2,621.30 	2.99% 1.14% 39.11% 11.05% 0.08% 26.70% 1.97% 7.15% 2.49% 10.87% 0.83% 65.52% 82.41% 5.38% 10.68% 55.24% 4.15% 21.07% 11.61% 4.15% 2.85% 61.08%
Domestic appliances and electronics Unspecified at family level Floor coverings Bedclothes and table and kitchen li Window treatments Domestic appliances Domestic kitchenware and kitchen su Consumer electronics Apparel, luggage and personal care Unspecified at family level Clothing Footwear Luggage and handbags and packs and Personal care products Sewing supplies and accessories Timepieces, jewelry and gemstones Unspecified at family level Timepieces Published products Unspecified at family level Printed media Electronic reference material Signage and accessories Furniture Unspecified at family level Accommodation furniture Commercial and industrial furniture Classroom and instructional and ins Merchandising furniture and accesso Decorative adornments Musical instruments and arts and crafts Unspecified at family level	5212 5213 5214 5215 5216 5310 5311 5312 5313 5314 5411 5510 5511 5512 5610 5611 5612 5613 5614	130,116.42 2,940.64 2,031.24 79,574.41 654.97 2,785.40 29,054.57 13,075.19 133,303.03 51,445.52 29,783.56 2,443.26 177.36 49,448.13 76.27 60.64 15.63 90,526.99 54,802.70 28,968.94 1,033.91 5,721.44 92,147.19 361.55 75,811.31 13,962.64 1,967.79 25.18 18.73 96,291.68 83,224.02	944.10 8.31 13.02 201.43 202.03 519.31 1,240.83 1,000.50 1.31 2.69 236.32 688.62 594.26 94.35 4,369.95 4,342.52 27.43 2,104.74	0.73% 0.41% 0.02% 30.75% 7.25% 3.97% 0.93% 3.36% 0.05% 1.52% 0.48% 0.76% 2.05% 1.65% 4.74% 5.73% 0.20%	719.53 0.65 663.62 11.03 1,777.63	0.04% 0.50% 1.02% 0.10% 0.10% 9.82% 0.17% 0.00% 2.29% 1.62% 0.67% 2.35% 76.65% 0.15% 12.73%	60.69 909.72 256.16 307.82 24.28 3.491.47 2,621.30 	2.99% 1.14% 39.11% 11.05% 0.08% 26.70% 1.97% 7.15% 2.49% 10.87% 0.83% 65.52% 82.41% 5.38% 10.68% 55.24% 21.07% 11.61% 4.15% 2.85% 61.08%
Domestic appliances and electronics Unspecified at family level Floor coverings Bedclothes and table and kitchen li Window treatments Domestic appliances Domestic kitchenware and kitchen su Consumer electronics Apparel, luggage and personal care Unspecified at family level Clothing Footwear Luggage and handbags and packs and Personal care products Sewing supplies and accessories Timepieces, jewelry and gemstones Unspecified at family level Timepieces Published products Unspecified at family level Printed media Electronic reference material Signage and accessories Furniture Unspecified at family level Accommodation furniture Commercial and industrial furniture Classroom and instructional and ins Merchandising furniture and accesso Decorative adornments Musical instruments and arts and crafts	5212 5213 5214 5215 5216 5310 5311 5312 5313 5314 5411 5510 5511 5512	130,116.42 2,940.64 2,031.24 79,574.41 654.97 2,785.40 29,054.57 13,075.19 133,303.03 51,445.52 29,783.56 2,443.26 177.36 49,448.19 5,13 76.27 60.64 15.63 90,526.99 54,802.70 28,968.94 1,033.91 5,721.44 92,147.19 361.55 75,811.31 13,962.64 1,967.79 25.18 18.73 96,291.68	944.10 8.31 13.02 201.43 202.03 519.31 1,240.83 1,000.50 1.31 2.69 236.32 688.62 - 594.26 - 94.35 4,369.95 - 4,342.52 27.43 2,104.74	0.73% 0.41% 0.02% 30.75% 7.25% 3.97% 0.93% 3.36% 0.05% 1.52% 0.48% 0.76% 2.05% 1.65% 4.74% 5.73% 0.20%	719.53 0.65 663.62 1.103 1.777.63 	0.04% 0.50% 1.02% 0.10% 0.10% 9.82% 0.17% 0.79% 0.00% 2.29% 1.62% 0.67% 2.35% 76.65% 0.15% 12.73%	60.69 909.72 256.16 307.82 24.28 3.491.47 2,621.30 	2.99% 1.14% 39.11% 11.05% 0.08% 26.70% 1.97% 7.15% 2.49% 10.87% 0.83% 65.52% 82.41% 5.38% 10.68% 55.24% 4.15% 21.07% 11.61% 4.15% 2.85% 61.08%
Domestic appliances and electronics Unspecified at family level Floor coverings Bedclothes and table and kitchen li Window treatments Domestic appliances Domestic kitchenware and kitchen su Consumer electronics Apparel, luggage and personal care Unspecified at family level Clothing Footwear Luggage and handbags and packs and Personal care products Sewing supplies and accessories Timepieces, jewelry and gemstones Unspecified at family level Timepieces Published products Unspecified at family level Printed media Electronic reference material Signage and accessories Furniture Unspecified at family level Accommodation furniture Commercial and industrial furniture Classroom and instructional and ins Merchandising furniture and accesso Decorative adornments Musical instruments and arts and crafts Unspecified at family level Developmental and professional teac	5212 5213 5214 5215 5216 5310 5311 5312 5313 5314 5411 5510 5511 5512 5610 5611 5612 5613 5614	130,116.42 2,940.64 2,031.24 79,574.41 654.97 2,785.40 29,054.57 13,075.19 133,303.03 51,445.52 29,783.56 2,443.26 177.36 49,448.19 5.13 76.27 60.64 15.63 90,526.99 54,802.70 28,968.94 1,033.91 5,721.44 92,147.19 361.55 75,811.31 13,962.64 1,967.79 25.18 18,73 96,291.68 83,224.02 9,569.22	944.10 8.31 13.02 201.43 202.03 519.31 1,240.83 1,000.50 1.31 2.69 236.32 688.62 594.26 94.35 4,369.95 4,342.52 27.43 2,104.74	0.73% 0.41% 0.02% 30.75% 7.25% 3.97% 0.93% 3.36% 0.05% 1.52% 0.48% 0.76% 2.05% 1.65% 4.74% 5.73% 0.20%	719.53 0.65 663.62 11.03 1,777.63 1,777.63 1,681 5.13	0.04% 0.50% 1.02% 0.10% 0.10% 9.82% 0.17% 0.79% 0.00% 2.29% 1.62% 0.67% 2.35% 76.65% 0.15% 12.73%	60.69 909.72 256.16 307.82 24.28 3.491.47 2,621.30 	2.99% 1.14% 39.11% 11.05% 0.08% 26.70% 1.97% 7.15% 2.49% 10.87% 0.83% 65.52% 82.41% 5.38% 10.68% 55.24% 4.15% 21.07% 11.61% 4.15% 2.85% 61.08%
Domestic appliances and electronics Unspecified at family level Floor coverings Bedclothes and table and kitchen li Window treatments Domestic appliances Domestic kitchenware and kitchen su Consumer electronics Apparel, luggage and personal care Unspecified at family level Clothing Footwear Luggage and handbags and packs and Personal care products Sewing supplies and accessories Timepieces, jewelry and gemstones Unspecified at family level Timepieces Published products Unspecified at family level Printed media Electronic reference material Signage and accessories Furniture Unspecified at family level Accommodation furniture Commercial and industrial furniture Classroom and instructional and ins Merchandising furniture and accesso Decorative adornments Musical instruments and arts and crafts Unspecified at family level Developmental and professional teac Arts and crafts equipment and acces	5212 5213 5214 5215 5216 5310 5311 5312 5313 5314 5411 5510 5511 5512 5610 5611 5612 5613 5614	130,116.42 2,940.64 2,031.24 79,574.41 654.97 2,785.40 29,054.57 13,075.19 133,303.03 51,445.52 29,783.56 2,443.26 177.36 49,448.19 5.13 76.27 60.64 15.63 90,526.99 54,802.70 28,968.94 1,033.91 5,721.44 92,147.19 361.55 75,811.31 13,962.64 1,967.79 25.18 18.73 96,291.68 83,224.02 9,569.22 162.64	944.10 8.31 13.02 201.43 202.03 519.31 1,240.83 1,000.50 1.31 2.69 236.32 688.62 94.35 4,369.95 4,342.52 27.43 2,104.74 2,103.79	0.73% 0.41% 0.02% 30.75% 7.25% 3.97% 0.93% 3.36% 0.05% 1.52% 0.48% 0.76% 2.05% 4.74% 5.73% 0.20% 2.19% 21.98%	719.53 0.65 663.62 16.76 277.12 17.42 82.70 	0.04% 0.50% 1.02% 0.10% 0.10% 9.82% 0.17% 0.00% 2.29% 1.62% 0.67% 2.35% 76.65% 0.15% 12.73%	60.69 909.72 256.16 307.82 24.28 3.491.47 2,621.30 2,130.82 60.82 19.29 410.37 49.97 49.97 49.97 4.869.43 3.093.04 571.10 1.205.29 10,702.33 14.99 2,159.24 8,528.10	2.99% 1.14% 39.11% 11.05% 0.08% 26.70% 1.97% 7.15% 2.49% 10.87% 0.83% 65.52% 82.41% 5.38% 10.68% 55.24% 21.07% 11.61% 4.15% 2.85% 61.08%
Domestic appliances and electronics Unspecified at family level Floor coverings Bedclothes and table and kitchen li Window treatments Domestic appliances Domestic kitchenware and kitchen su Consumer electronics Apparel, luggage and personal care Unspecified at family level Clothing Footwear Luggage and handbags and packs and Personal care products Sewing supplies and accessories Timepieces, jewelry and gemstones Unspecified at family level Timepieces Unspecified at family level Printed media Electronic reference material Signage and accessories Furniture Unspecified at family level Accommodation furniture Commercial and industrial furniture Classroom and instructional and ins Merchandising furniture and accesso Decorative adornments Musical instruments and arts and crafts Unspecified at family level Developmental and professional teac Arts and crafts equipment and acces Musical Instruments and parts and a	5212 5213 5214 5215 5216 5310 5311 5312 5313 5314 5411 5510 5511 5512 5610 5611 5612 5613 5614 6010 6012 6013	130,116.42 2,940.64 2,031.24 79,574.41 654.97 2,785.40 29,054.57 13,075.19 133,303.03 51,445.52 29,783.56 2,443.26 177.36 49,448.19 5.13 76.27 60.64 15.63 90,526.99 54,802.70 28,968.94 1,033.91 5,721.44 92,147.19 361.55 75,811.31 13,962.64 1,967.79 25.18 18.73 96,291.68 83,224.02 9,569.22 162.64 3,243.52	944.10 8.31 13.02 201.43 202.03 519.31 1,240.83 1,000.50 1.31 2.69 236.32 688.62 94.35 4,369.95 4,342.52 27.43 2,104.74 2,103.79 0.95	0.73% 0.41% 0.02% 30.75% 7.25% 3.97% 0.93% 3.36% 0.05% 1.52% 0.48% 0.76% 2.05% 1.65% 4.74% 5.73% 0.20%	719.53 0.65 663.62 11.03 1,777.63 	0.04% 0.50% 1.02% 0.10% 0.10% 9.82% 0.17% 0.00% 2.29% 1.62% 0.67% 2.35% 76.65% 0.15% 12.73% 0.02% 0.01%	60.69 909.72 256.16 307.82 24.28 3.491.47 2,621.30 2,130.82 60.82 19.29 410.37 	2.99% 1.14% 39.11% 11.05% 0.08% 26.70% 1.97% 7.15% 2.49% 10.87% 0.83% 65.52% 82.41% 5.38% 10.68% 55.24% 21.07% 11.61% 4.15% 2.85% 61.08% 0.01%
Domestic appliances and electronics Unspecified at family level Floor coverings Bedclothes and table and kitchen li Window treatments Domestic appliances Domestic kitchenware and kitchen su Consumer electronics Apparel, luggage and personal care Unspecified at family level Clothing Footwear Luggage and handbags and packs and Personal care products Sewing supplies and accessories Timepieces, jewelry and gemstones Unspecified at family level Timepieces Published products Unspecified at family level Printed media Electronic reference material Signage and accessories Furniture Unspecified at family level Accommodation furniture Commercial and industrial furniture Classroom and instructional and ins Merchandising furniture and accesso Decorative adornments Musical instruments and arts and crafts Unspecified at family level Developmental and professional teac Arts and crafts equipment and acces Musical Instruments and parts and a Toys and games	5212 5213 5214 5215 5216 5310 5311 5312 5313 5314 5411 5510 5511 5512 5610 5611 5612 5613 5614	130,116.42 2,940.64 2,031.24 79,574.41 654.97 2,785.40 29,054.57 13,075.19 133,303.03 51,445.52 29,783.56 2,443.26 177.36 49,448.19 5.13 76.27 60.64 15.63 90,526.99 54,802.70 28,968.94 1,033.91 5,721.44 92,147.19 361.55 75,811.31 13,962.64 1,967.79 25.18 18.73 96,291.68 83,224.02 9,569.22 162.64 3,243.52 92.28	944.10 8.31 13.02 201.43 202.03 519.31 1,240.83 1,000.50 1.31 2.69 236.32 688.62 594.26 94.35 4,369.95 4,342.52 27.43 2,104.74 2,103.79 0.95	0.73% 0.41% 0.02% 30.75% 7.25% 3.97% 0.93% 3.36% 0.05% 1.52% 0.48% 0.76% 2.05% 4.74% 5.73% 0.20% 2.19% 21.98%	719.53 0.65 663.62 11.03 1,777.63 	0.04% 0.50% 1.02% 0.10% 0.10% 9.82% 0.17% 0.00% 2.29% 1.62% 0.67% 2.35% 76.65% 0.15% 12.73%	60.69 909.72 256.16 307.82 24.28 3.491.47 2,621.30 2,130.82 60.82 19.29 410.37 	2.99% 1.14% 39.11% 11.05% 0.08% 26.70% 1.97% 7.15% 2.49% 10.87% 0.83% 65.52% 82.41% 5.38% 10.68% 55.24% 21.07% 11.61% 4.15% 2.85% 61.08%
Domestic appliances and electronics Unspecified at family level Floor coverings Bedclothes and table and kitchen li Window treatments Domestic appliances Domestic kitchenware and kitchen su Consumer electronics Apparel, luggage and personal care Unspecified at family level Clothing Footwear Luggage and handbags and packs and Personal care products Sewing supplies and accessories Timepieces, jewelry and gemstones Unspecified at family level Timepieces Published products Unspecified at family level Printed media Electronic reference material Signage and accessories Furniture Unspecified at family level Accommodation furniture Commercial and industrial furniture Classroom and instructional and ins Merchandising furniture and accesso Decorative adornments Musical instruments and arts and crafts Unspecified at family level Developmental and professional teac Arts and crafts equipment and acces Musical Instruments and parts and a Toys and games Financial instruments products	5212 5213 5214 5215 5216 5310 5311 5312 5313 5314 5411 5510 5511 5512 5610 5611 5612 5613 5614 6010 6012 6013 6014	130,116.42 2,940.64 2,031.24 79,574.41 654.97 2,785.40 29,054.57 13,075.19 133,303.03 51,445.52 29,783.56 2,443.26 177.36 49,448.13 76.27 60.64 15.63 90,526.99 54,802.70 28,968.94 1,033.91 5,721.44 92,147.19 361.55 75,811.31 13,962.64 1,967.79 25.18 18.73 96,291.68 83,224.02 9,569.22 162.64 3,243.52 92.28 2,766.30	944.10 8.31 13.02 201.43 202.03 519.31 1,240.83 1,000.50 1.31 2.69 236.32 688.62 94.35 4,369.95 4,342.52 27.43 2,104.74 2,103.79 0.95	0.73% 0.41% 0.02% 30.75% 7.25% 3.97% 0.93% 3.36% 0.05% 1.52% 0.48% 0.76% 2.05% 4.74% 5.73% 0.20% 2.19% 21.98%	719.53 0.65 663.62 11.03 1,777.63 	0.04% 0.50% 1.02% 0.10% 0.10% 9.82% 0.17% 0.00% 2.29% 1.62% 0.67% 2.35% 76.65% 0.15% 12.73% 0.02% 0.01%	60.69 909.72 256.16 307.82 24.28 3.491.47 2,621.30 	2.99% 1.14% 39.11% 11.05% 0.08% 26.70% 1.97% 7.15% 2.49% 10.87% 0.83% 65.52% 82.41% 5.38% 10.68% 55.24% 21.07% 11.61% 4.15% 2.85% 61.08% 0.01%
Domestic appliances and electronics Unspecified at family level Floor coverings Bedclothes and table and kitchen li Window treatments Domestic appliances Domestic kitchenware and kitchen su Consumer electronics Apparel, luggage and personal care Unspecified at family level Clothing Footwear Luggage and handbags and packs and Personal care products Sewing supplies and accessories Timepieces, jewelry and gemstones Unspecified at family level Timepieces Published products Unspecified at family level Printed media Electronic reference material Signage and accessories Furniture Unspecified at family level Accommodation furniture Commercial and industrial furniture Classroom and instructional and ins Merchandising furniture and accesso Decorative adornments Musical instruments and arts and crafts Unspecified at family level Developmental and professional teac Arts and crafts equipment and acces Musical Instruments and parts and a Toys and games	5212 5213 5214 5215 5216 5310 5311 5312 5313 5314 5411 5510 5511 5512 5610 5611 5612 5613 5614 6010 6012 6013	130,116.42 2,940.64 2,031.24 79,574.41 654.97 2,785.40 29,054.57 13,075.19 133,303.03 51,445.52 29,783.56 2,443.26 177.36 49,448.19 5.13 76.27 60.64 15.63 90,526.99 54,802.70 28,968.94 1,033.91 5,721.44 92,147.19 361.55 75,811.31 13,962.64 1,967.79 25.18 18.73 96,291.68 83,224.02 9,569.22 162.64 3,243.52 92.28	944.10 8.31 13.02 201.43 202.03 519.31 1,240.83 1,000.50 1.31 2.69 236.32 688.62 594.26 94.35 4,369.95 4,342.52 27.43 2,104.74 2,103.79 0.95	0.73% 0.41% 0.02% 30.75% 7.25% 3.97% 0.93% 3.36% 0.05% 1.52% 0.48% 0.76% 2.05% 4.74% 5.73% 0.20% 2.19% 21.98%	719.53 0.65 663.62 11.03 1,777.63 	0.04% 0.50% 1.02% 0.10% 0.10% 9.82% 0.17% 0.00% 2.29% 1.62% 0.67% 2.35% 76.65% 0.15% 12.73% 0.02% 0.01%	60.69 909.72 256.16 307.82 24.28 3.491.47 2,621.30 2,130.82 60.82 19.29 410.37 	2.99% 1.14% 39.11% 11.05% 0.08% 26.70% 1.97% 7.15% 2.49% 10.87% 0.83% 65.52% 82.41% 5.38% 10.68% 55.24% 21.07% 11.61% 4.15% 2.85% 61.08% 0.01%
Domestic appliances and electronics Unspecified at family level Floor coverings Bedclothes and table and kitchen li Window treatments Domestic appliances Domestic kitchenware and kitchen su Consumer electronics Apparel, luggage and personal care Unspecified at family level Clothing Footwear Luggage and handbags and packs and Personal care products Sewing supplies and accessories Timepieces, jewelry and gemstones Unspecified at family level Timepieces Published products Unspecified at family level Printed media Electronic reference material Signage and accessories Furniture Unspecified at family level Accommodation furniture Commercial and industrial furniture Classroom and instructional and ins Merchandising furniture and accesso Decorative adomments Musical instruments and arts and crafts Unspecified at family level Developmental and professional teac Arts and crafts equipment and acces Musical Instruments and parts and a Toys and games Financial instruments products Bank offered products	5212 5213 5214 5215 5216 5310 5311 5312 5313 5314 5411 5510 5511 5512 5610 5611 5612 5613 5614 6010 6012 6013 6014 6410	130,116.42 2,940.64 2,031.24 79,574.41 654.97 2,785.40 29,054.57 13,075.19 133,303.03 51,445.52 29,783.56 2,443.26 177.36 49,448.19 5.13 76.27 60.64 15.63 90,526.99 54,802.70 28,968.94 1,033.91 5,721.44 92,147.19 361.55 75,811.31 13,962.64 1,967.79 25.18 18.73 96,291.68 83,224.02 9,569.22 162.64 3,243.52 92.28 2,766.30 0.58	944.10	0.73% 0.41% 0.02% 30.75% 7.25% 3.97% 0.93% 3.36% 0.05% 1.52% 0.48% 0.76% 2.05% 4.74% 5.73% 0.20% 2.19% 21.98%	719.53 0.65 663.62 11.03 1,777.63 	0.04% 0.50% 1.02% 0.10% 0.10% 9.82% 0.17% 0.00% 2.29% 1.62% 0.67% 2.35% 76.65% 0.15% 12.73% 0.02% 0.01%	60.69 909.72 256.16 307.82 24.28 3.491.47 2,621.30 	2.99% 1.14% 39.11% 11.05% 0.08% 26.70% 1.97% 7.15% 2.49% 10.87% 0.83% 65.52% 82.41% 5.38% 10.68% 55.24% 21.07% 11.61% 4.15% 2.85% 61.08% 0.01%
Domestic appliances and electronics Unspecified at family level Floor coverings Bedclothes and table and kitchen li Window treatments Domestic appliances Domestic kitchenware and kitchen su Consumer electronics Apparel, luggage and personal care Unspecified at family level Clothing Footwear Luggage and handbags and packs and Personal care products Sewing supplies and accessories Timepieces, jewelry and gemstones Unspecified at family level Timepieces Published products Unspecified at family level Printed media Electronic reference material Signage and accessories Furniture Unspecified at family level Accommodation furniture Commercial and industrial furniture Classroom and instructional and ins Merchandising furniture and accesso Decorative adornments Musical instruments and arts and crafts Unspecified at family level Developmental and professional teac Arts and crafts equipment and acces Musical Instruments and parts and a Toys and games Financial instruments products Bank offered products Securities	5212 5213 5214 5215 5216 5310 5311 5312 5313 5314 5411 5510 5511 5512 5610 5611 5612 5613 5614 6010 6012 6013 6014 6410 6410 6411	130,116.42 2,940.64 2,031.24 79,574.41 654.97 2,785.40 29,054.57 13,075.19 133,303.03 51,445.52 29,783.56 2,443.26 177.36 49,448.19 5.13 76.27 60.64 15.63 90,526.99 54,802.70 28,968.94 1,033.91 5,721.44 92,147.19 361.55 75,811.31 13,962.64 1,967.79 25.18 18.73 96,291.68 83,224.02 9,569.22 162.64 3,243.52 92.28 2,766.30 0.58 8.47	944.10 8.31 13.02 201.43 202.03 519.31 1,240.83 1,000.50 1.31 2.69 236.32 688.62 594.26 94.35 4,369.95 4,342.52 27.43 2,104.74 2,103.79 0.95	0.73% 0.41% 0.02% 30.75% 7.25% 3.97% 0.93% 3.36% 0.05% 1.52% 0.48% 0.76% 2.05% 4.74% 5.73% 0.20% 2.19% 21.98%	719.53 0.65 663.62 11.03 1,777.63 	0.04% 0.50% 1.02% 0.10% 0.10% 9.82% 0.17% 0.00% 2.29% 1.62% 0.67% 2.35% 76.65% 0.15% 12.73% 0.02% 0.01%	60.69 909.72 256.16 307.82 24.28 3.491.47 2,621.30 	2.99% 1.14% 39.11% 11.05% 0.08% 26.70% 1.97% 7.15% 2.49% 10.87% 0.83% 65.52% 82.41% 5.38% 10.68% 55.24% 21.07% 11.61% 4.15% 2.85% 61.08% 0.01%
Domestic appliances and electronics Unspecified at family level Floor coverings Bedclothes and table and kitchen li Window treatments Domestic appliances Domestic kitchenware and kitchen su Consumer electronics Apparel, luggage and personal care Unspecified at family level Clothing Footwear Luggage and handbags and packs and Personal care products Sewing supplies and accessories Timepieces, jewelry and gemstones Unspecified at family level Timepieces Published products Unspecified at family level Printed media Electronic reference material Signage and accessories Furniture Unspecified at family level Accommodation furniture Commercial and industrial furniture Classroom and instructional and ins Merchandising furniture and accesso Decorative adomments Musical instruments and arts and crafts Unspecified at family level Developmental and professional teac Arts and crafts equipment and acces Musical Instruments and parts and a Toys and games Financial instruments products Bank offered products	5212 5213 5214 5215 5216 5310 5311 5312 5313 5314 5411 5510 5511 5512 5610 5611 5612 5613 5614 6010 6012 6013 6014 6410	130,116.42 2,940.64 2,031.24 79,574.41 654.97 2,785.40 29,054.57 13,075.19 133,303.03 51,445.52 29,783.56 2,443.26 177.36 49,448.19 5.13 76.27 60.64 15.63 90,526.99 54,802.70 28,968.94 1,033.91 5,721.44 92,147.19 361.55 75,811.31 13,962.64 1,967.79 25.18 18.73 96,291.68 83,224.02 9,569.22 162.64 3,243.52 92.28 2,766.30 0.58	944.10 8.31 13.02 201.43 202.03 519.31 1,240.83 1,000.50 1.31 2.69 236.32 688.62 594.26 94.35 4,369.95 4,342.52 27.43 2,104.74 2,103.79 0.95	0.73% 0.41% 0.02% 30.75% 7.25% 3.97% 0.93% 3.36% 0.05% 1.52% 0.48% 0.76% 2.05% 4.74% 5.73% 0.20% 2.19% 21.98%	719.53 0.65 663.62 11.03 1,777.63 	0.04% 0.50% 1.02% 0.10% 0.10% 9.82% 0.17% 0.00% 2.29% 1.62% 0.67% 2.35% 76.65% 0.15% 12.73% 0.02% 0.01%	60.69 909.72 256.16 307.82 24.28 3.491.47 2,621.30 	2.99% 1.14% 39.11% 11.05% 0.08% 26.70% 1.97% 7.15% 2.49% 10.87% 0.83% 65.52% 82.41% 5.38% 10.68% 55.24% 21.07% 11.61% 4.15% 2.85% 61.08% 0.01%



Spend at family level (Thousand USD)	Family	Total	UNOPS	%	UNOV	%	UNPD	%
	I allilly				UNOV	/0		
Farming, fishing, forestry services		31,759.11	6,956.83	21.91%	-		70.35	0.22%
Unspecified at family level		79.22	-		-		70.35	88.81%
Fisheries and aquaculture	7010	1,197.66	-		-		-	
Horticulture	7011	5,472.71	4,024.41	73.54%	-		-	
Livestock services	7012	2,149.07	483.07	22.48%	_		_	
Land and soil preparation and manag	7013	651.31	105.35	16.17%	_		_	
					-		-	
Crop production and management and	7014	3,374.14	19.38	0.57%	-		-	
Forestry	7015	1,409.60	100.08	7.10%	-		-	
Wildlife and flora	7016	583.75	353.80	60.61%	-		-	
Water resources development and ove	7017	16,841.64	1,870.75	11.11%	_		-	
Mining, oil and gas services	7017	2,392.55	-	11.1170	_			
	7440						•	
Mining services	7110	206.14	-		-		-	
Oil and gas exploration services	7111	79.38	-		-		-	
Well drilling and construction serv	7112	2.092.11	_		_		_	
Oil and gas data management and pro	7115	13.40	_		_		_	
Oil and gas well project management	7116	1.53						
Building and maintenance services		1,185,471.98	229,265.63	19.34%	7,121.47	0.60%	252,656.56	21.31%
Unspecified at family level		296,089.54	-		1,627.50	0.55%	51,222.76	17.30%
Building and facility maintenance a	7210	328,446.83	9,050.17	2.76%	119.15	0.04%	25,585.46	7.79%
Residential building construction s	7211	22,039.85	2,404.52	10.91%		0.0.70	20,0000	111070
					0.004.00	4.050/	-	40.400/
Nonresidential building constructio	7212	313,677.06	172,433.60	54.97%	3,301.28	1.05%	59,898.34	19.10%
Heavy construction services	7214	91,776.21	42,972.53	46.82%	12.72	0.01%	26,625.45	29.01%
Specialized trade construction and	7215	133,442.50	2,404.81	1.80%	2,060.82	1.54%	89,324.56	66.94%
Industrial manufacturing services		53,123.60	262.69	0.49%	1,240.58	2.34%	4,602.69	8.66%
				0.49 /6		2.54/0		0.00 /6
Unspecified at family level		65.42	-		-		-	
Plastic and chemical industries	7310	43.26	-		-		-	
Wood and paper industries	7311	35.53	-		-		-	
Food and beverage industries	7313	859.50	-		_		-	
Fibers and textiles and fabric indu	7314	133.88			22.28	16.64%	22.01	16.44%
			050.00	0.050/				
Manufacturing support services	7315	27,308.35	258.68	0.95%	1,218.30	4.46%	4,575.64	16.76%
Machinery and transport equipment m	7316	19.03	-		-		-	
Manufacture of electrical goods and	7317	4.39	4.01	91.30%	_		_	
Machining and processing services	7318	24,654.23					5.04	0.02%
	7310		4 004 00	0.040/	504.05	0.500/		
Industrial cleaning services		96,211.86	1,934.23	2.01%	534.25	0.56%	42,372.00	44.04%
Unspecified at family level		10.21	-		-		10.21	100.00%
Decontamination services	7610	1,382.77	-		-		-	
Cleaning and janitorial services	7611	80,843.89	1,225.11	1.52%	534.25	0.66%	35,639.38	44.08%
Refuse disposal and treatment	7612		709.13	5.53%	-	0.0070	6,722.41	52.43%
		12,821.47	709.13	5.55%	-		0,722.41	32.43%
Toxic and hazardous waste cleanup	7613	1,153.52	-		-		-	
Environmental services		65,151.27	5,157.92	7.92%			106.23	0.16%
Unspecified at family level		77.23	-		-		36.23	46.91%
Environmental management	7710	43,840.28	4,917.34	11.22%	_		-	
Environmental protection	7711	19,273.27	8.82	0.05%	-			
	7712				_		70.00	3.88%
Pollution tracking and monitoring a	1112	1,804.28	231.28	12.82%	-		. 0.00	0.0070
	7713	1,604.26	0.48	0.32%	-		-	0.0070
Pollutants tracking and monitoring	7713	146.72						0.0070
Pollutants tracking and monitoring Environmental laboratory services		146.72 9.48	0.48 -	0.32%	- -	0.079/	-	
Pollutants tracking and monitoring Environmental laboratory services Transportation, storage, mail services	7713	146.72 9.48 2,407,901.97	0.48 - 43,096.86			0.07%	722,488.56	30.00%
Pollutants tracking and monitoring Environmental laboratory services Transportation, storage, mail services Unspecified at family level	7713 7714	146.72 9.48 2,407,901.97 191,754.85	0.48 - 43,096.86 -	0.32% 1.79%	1,641.54		722,488.56 60.00	30.00% 0.03%
Pollutants tracking and monitoring Environmental laboratory services Transportation, storage, mail services	7713	146.72 9.48 2,407,901.97	0.48 - 43,096.86	0.32%	- -	0.07%	722,488.56	30.00%
Pollutants tracking and monitoring Environmental laboratory services Transportation, storage, mail services Unspecified at family level Mail and cargo transport	7713 7714	146.72 9.48 2,407,901.97 191,754.85 1,009,705.06	0.48 - 43,096.86 -	0.32% 1.79% 1.10%	1,641.54		722,488.56 60.00 116,658.55	30.00% 0.03%
Pollutants tracking and monitoring Environmental laboratory services Transportation, storage, mail services Unspecified at family level Mail and cargo transport Passenger transport	7713 7714 7810 7811	146.72 9.48 2,407,901.97 191,754.85 1,009,705.06 793,817.82	0.48 - 43,096.86 - 11,140.04 20,267.91	0.32% 1.79% 1.10% 2.55%	1, 641.54 600.57	0.06%	722,488.56 60.00 116,658.55 564,545.24	30.00% 0.03% 11.55% 71.12%
Pollutants tracking and monitoring Environmental laboratory services Transportation, storage, mail services Unspecified at family level Mail and cargo transport Passenger transport Material packing and handling	7713 7714 7810 7811 7812	146.72 9.48 2,407,901.97 191,754.85 1,009,705.06 793,817.82 43,117.39	0.48 - 43,096.86 - 11,140.04 20,267.91 516.45	0.32% 1.79% 1.10% 2.55% 1.20%	1,641.54 - 600.57 649.44	0.06% 0.08%	722,488.56 60.00 116,658.55 564,545.24 737.66	30.00% 0.03% 11.55% 71.12% 1.71%
Pollutants tracking and monitoring Environmental laboratory services Transportation, storage, mail services Unspecified at family level Mail and cargo transport Passenger transport Material packing and handling Storage	7713 7714 7810 7811 7812 7813	146.72 9.48 2,407,901.97 191,754.85 1,009,705.06 793,817.82 43,117.39 77,174.62	0.48 - 43,096.86 - 11,140.04 20,267.91 516.45 530.26	0.32% 1.79% 1.10% 2.55% 1.20% 0.69%	1,641.54 - 600.57 649.44 - 37.21	0.06% 0.08% 0.05%	722,488.56 60.00 116,658.55 564,545.24 737.66 1,675.27	30.00% 0.03% 11.55% 71.12% 1.71% 2.17%
Pollutants tracking and monitoring Environmental laboratory services Transportation, storage, mail services Unspecified at family level Mail and cargo transport Passenger transport Material packing and handling Storage Transport services	7713 7714 7810 7811 7812 7813 7814	146.72 9.48 2,407,901.97 191,754.85 1,009,705.06 793,817.82 43,117.39 77,174.62 257,489.12	0.48 43,096.86 - 11,140.04 20,267.91 516.45 530.26 8,234.43	0.32% 1.79% 1.10% 2.55% 1.20% 0.69% 3.20%	1,641.54 - 600.57 649.44 - 37.21 206.85	0.06% 0.08% 0.05% 0.08%	722,488.56 60.00 116,658.55 564,545.24 737.66 1,675.27 29,161.30	30.00% 0.03% 11.55% 71.12% 1.71% 2.17% 11.33%
Pollutants tracking and monitoring Environmental laboratory services Transportation, storage, mail services Unspecified at family level Mail and cargo transport Passenger transport Material packing and handling Storage	7713 7714 7810 7811 7812 7813	146.72 9.48 2,407,901.97 191,754.85 1,009,705.06 793,817.82 43,117.39 77,174.62	0.48 - 43,096.86 - 11,140.04 20,267.91 516.45 530.26	0.32% 1.79% 1.10% 2.55% 1.20% 0.69%	1,641.54 - 600.57 649.44 - 37.21	0.06% 0.08% 0.05%	722,488.56 60.00 116,658.55 564,545.24 737.66 1,675.27	30.00% 0.03% 11.55% 71.12% 1.71% 2.17%
Pollutants tracking and monitoring Environmental laboratory services Transportation, storage, mail services Unspecified at family level Mail and cargo transport Passenger transport Material packing and handling Storage Transport services	7713 7714 7810 7811 7812 7813 7814	146.72 9.48 2,407,901.97 191,754.85 1,009,705.06 793,817.82 43,117.39 77,174.62 257,489.12	0.48 43,096.86 - 11,140.04 20,267.91 516.45 530.26 8,234.43	0.32% 1.79% 1.10% 2.55% 1.20% 0.69% 3.20%	1,641.54 - 600.57 649.44 - 37.21 206.85	0.06% 0.08% 0.05% 0.08%	722,488.56 60.00 116,658.55 564,545.24 737.66 1,675.27 29,161.30	30.00% 0.03% 11.55% 71.12% 1.71% 2.17% 11.33%
Pollutants tracking and monitoring Environmental laboratory services Transportation, storage, mail services Unspecified at family level Mail and cargo transport Passenger transport Material packing and handling Storage Transport services Transportation repair or maintenanc Management and admin services	7713 7714 7810 7811 7812 7813 7814	146.72 9.48 2,407,901.97 191,754.85 1,009,705.06 793,817.82 43,117.39 77,174.62 257,489.12 34,843.11 1,667,639.19	0.48 43,096.86 - 11,140.04 20,267.91 516.45 530.26 8,234.43 2,407.76	0.32% 1.79% 1.10% 2.55% 1.20% 0.69% 3.20% 6.91%	1,641.54 - 600.57 649.44 - 37.21 206.85 147.47 7,619.15	0.06% 0.08% 0.05% 0.08% 0.42% 0.46%	722,488.56 60.00 116,658.55 564,545.24 737.66 1,675.27 29,161.30 9,650.55 149,872.13	30.00% 0.03% 11.55% 71.12% 1.71% 2.17% 11.33% 27.70% 8.99%
Pollutants tracking and monitoring Environmental laboratory services Transportation, storage, mail services Unspecified at family level Mail and cargo transport Passenger transport Material packing and handling Storage Transport services Transportation repair or maintenanc Management and admin services Unspecified at family level	7713 7714 7810 7811 7812 7813 7814 7818	146.72 9.48 2,407,901.97 191,754.85 1,009,705.06 793,817.82 43,117.39 77,174.62 257,489.12 34,843.11 1,667,639.19 283,397.63	0.48 43,096.86 11,140.04 20,267.91 516.45 530.26 8,234.43 2,407.76 39,923.53	0.32% 1.79% 1.10% 2.55% 1.20% 0.69% 3.20% 6.91% 2.39%	1,641.54 600.57 649.44 37.21 206.85 147.47 7,619.15 223.42	0.06% 0.08% 0.05% 0.08% 0.42% 0.46% 0.08%	722,488.56 60.00 116,658.55 564,545.24 737.66 1,675.27 29,161.30 9,650.55 149,872.13 1,746.14	30.00% 0.03% 11.55% 71.12% 1.71% 2.17% 11.33% 27.70% 8.99% 0.62%
Pollutants tracking and monitoring Environmental laboratory services Transportation, storage, mail services Unspecified at family level Mail and cargo transport Passenger transport Material packing and handling Storage Transport services Transportation repair or maintenanc Management and admin services Unspecified at family level Management advisory services	7713 7714 7810 7811 7812 7813 7814 7818	146.72 9.48 2,407,901.97 191,754.85 1,009,705.06 793,817.82 43,117.39 77,174.62 257,489.12 34.843.11 1,667,639.19 283,397.63 288,617.84	0.48 43,096.86 11,140.04 20,267.91 516.45 530.26 8,234.43 2,407.76 39,923.53	0.32% 1.79% 1.10% 2.55% 1.20% 0.69% 3.20% 6.91% 2.39% 7.62%	37.21 206.85 147.47 7,619.15 223.42 1,492.51	0.06% 0.08% 0.05% 0.08% 0.42% 0.46% 0.08% 0.52%	722,488.56 60.00 116,658.55 564,545.24 737.66 1,675.27 29,161.30 9.650.55 149,872.13 1,746.14 8,676.93	30.00% 0.03% 11.55% 71.12% 1.71% 2.17% 11.33% 27.70% 8.99% 0.62% 3.01%
Pollutants tracking and monitoring Environmental laboratory services Transportation, storage, mail services Unspecified at family level Mail and cargo transport Passenger transport Material packing and handling Storage Transport services Transportation repair or maintenanc Management and admin services Unspecified at family level Management advisory services Human resources services	7713 7714 7810 7811 7812 7813 7814 7818	146.72 9.48 2,407,901.97 191,754.85 1,009,705.06 793,817.82 43,117.39 77,174.62 257,489.12 34,843.11 1,667,639.19 283,397.63 288,617.84 78,902.03	0.48 43,096.86 11,140.04 20,267.91 516.45 530.26 8,234.43 2,407.76 39,923.53 21,990.34 468.69	0.32% 1.79% 1.10% 2.55% 1.20% 0.69% 3.20% 6.91% 2.39% 7.62% 0.59%	37.21 206.85 147.47 7,619.15 223.42 1,492.51 587.09	0.06% 0.08% 0.05% 0.08% 0.42% 0.46% 0.08% 0.52% 0.74%	722,488.56 60.00 116,658.55 564,545.24 737.66 1,675.27 29,161.30 9,650.55 149,872.13 1,746.14 8,676.93 2,952.09	30.00% 0.03% 11.55% 71.12% 1.71% 2.17% 11.33% 27.70% 8.99% 0.62% 3.01% 3.74%
Pollutants tracking and monitoring Environmental laboratory services Transportation, storage, mail services Unspecified at family level Mail and cargo transport Passenger transport Material packing and handling Storage Transport services Transportation repair or maintenanc Management and admin services Unspecified at family level Management advisory services	7713 7714 7810 7811 7812 7813 7814 7818 8010 8011 8012	146.72 9.48 2,407,901.97 191,754.85 1,009,705.06 793,817.82 43,117.39 77,174.62 257,489.12 34,843.11 1,667,639.19 283,397.63 288,617.84 78,902.03 4,756.29	0.48 43,096.86 11,140.04 20,267.91 516.45 530.26 8,234.43 2,407.76 39,923.53 21,990.34 468.69 515.53	0.32% 1.79% 1.10% 2.55% 1.20% 0.69% 3.20% 6.91% 2.39% 7.62%	37.21 206.85 147.47 7,619.15 223.42 1,492.51 587.09 91.56	0.06% 0.08% 0.05% 0.08% 0.42% 0.46% 0.52% 0.74% 1.92%	722,488.56 60.00 116,658.55 564,545.24 737.66 1,675.27 29,161.30 9,650.55 149,872.13 1,746.14 8,676.93 2,952.09 1,338.89	30.00% 0.03% 11.55% 71.12% 1.71% 2.17% 11.33% 27.70% 8.99% 0.62% 3.01% 3.74% 28.15%
Pollutants tracking and monitoring Environmental laboratory services Transportation, storage, mail services Unspecified at family level Mail and cargo transport Passenger transport Material packing and handling Storage Transport services Transportation repair or maintenanc Management and admin services Unspecified at family level Management advisory services Human resources services	7713 7714 7810 7811 7812 7813 7814 7818	146.72 9.48 2,407,901.97 191,754.85 1,009,705.06 793,817.82 43,117.39 77,174.62 257,489.12 34,843.11 1,667,639.19 283,397.63 288,617.84 78,902.03	0.48 43,096.86 11,140.04 20,267.91 516.45 530.26 8,234.43 2,407.76 39,923.53 21,990.34 468.69	0.32% 1.79% 1.10% 2.55% 1.20% 0.69% 3.20% 6.91% 2.39% 7.62% 0.59%	37.21 206.85 147.47 7,619.15 223.42 1,492.51 587.09	0.06% 0.08% 0.05% 0.08% 0.42% 0.46% 0.08% 0.52% 0.74%	722,488.56 60.00 116,658.55 564,545.24 737.66 1,675.27 29,161.30 9,650.55 149,872.13 1,746.14 8,676.93 2,952.09	30.00% 0.03% 11.55% 71.12% 1.71% 2.17% 11.33% 27.70% 8.99% 0.62% 3.01% 3.74%
Pollutants tracking and monitoring Environmental laboratory services Transportation, storage, mail services Unspecified at family level Mail and cargo transport Passenger transport Material packing and handling Storage Transport services Transportation repair or maintenanc Management and admin services Unspecified at family level Management advisory services Human resources services Legal services Real estate services	7713 7714 7810 7811 7812 7813 7814 7818 8010 8011 8012 8013	146.72 9.48 2,407,901.97 191,754.85 1,009,705.06 793,817.82 43,117.39 77,174.62 257,489.12 34,843.11 1,667,639.19 283,397.63 288,617.84 78,902.03 4,756.29 342,778.23	0.48 43,096.86 - 11,140.04 20,267.91 516.45 530.26 8,234.43 2,407.76 39,923.53 - 21,990.34 468.69 515.53 12,132.22	0.32% 1.79% 1.10% 2.55% 1.20% 0.69% 3.20% 6.91% 2.39% 7.62% 0.59% 10.84% 3.54%	37.21 206.85 147.47 7,619.15 223.42 1,492.51 587.09 91.56 3,078.86	0.06% 0.08% 0.08% 0.08% 0.42% 0.46% 0.08% 0.52% 0.74% 1.92% 0.90%	722,488.56 60.00 116,658.55 564,545.24 737.66 1,675.27 29,161.30 9,650.55 149,872.13 1,746.14 8,676.93 2,952.09 1,338.89 125,544.42	30.00% 0.03% 11.55% 71.12% 1.71% 2.17% 11.33% 27.70% 8.99% 0.62% 3.01% 3.74% 28.15% 36.63%
Pollutants tracking and monitoring Environmental laboratory services Transportation, storage, mail services Unspecified at family level Mail and cargo transport Passenger transport Material packing and handling Storage Transport services Transportation repair or maintenanc Management and admin services Unspecified at family level Management advisory services Human resources services Legal services Real estate services Marketing and distribution	7713 7714 7810 7811 7812 7813 7814 7818 8010 8011 8012 8013 8014	146.72 9.48 2,407,901.97 191,754.85 1,009,705.06 793,817.82 43,117.39 77,174.62 257,489.12 34,843.11 1,667,639.19 283,397.63 288,617.84 78,902.03 4,756.29 342,778.23 102,998.51	0.48 43,096.86 11,140.04 20,267.91 516.45 530.26 8,234.43 2,407.76 39,923.53 21,990.34 468.69 515.53 12,132.22 28.29	0.32% 1.79% 1.10% 2.55% 1.20% 0.69% 3.20% 6.91% 2.39% 7.62% 0.59% 10.84% 3.54% 0.03%	37.21 206.85 147.47 7,619.15 223.42 1,492.51 587.09 91.56	0.06% 0.08% 0.05% 0.08% 0.42% 0.46% 0.52% 0.74% 1.92%	722,488.56 60.00 116,658.55 564,545.24 737.66 1,675.27 29,161.30 9,650.55 149,872.13 1,746.14 8,676.93 2,952.09 1,338.89	30.00% 0.03% 11.55% 71.12% 1.71% 2.17% 11.33% 27.70% 8.99% 0.62% 3.01% 3.74% 28.15%
Pollutants tracking and monitoring Environmental laboratory services Transportation, storage, mail services Unspecified at family level Mail and cargo transport Passenger transport Material packing and handling Storage Transport services Transport services Unspecified at family level Management and admin services Unspecified at family level Management advisory services Human resources services Legal services Real estate services Marketing and distribution Trade policy and services	7713 7714 7810 7811 7812 7813 7814 7818 8010 8011 8012 8013 8014 8015	146.72 9.48 2,407,901.97 191,754.85 1,009,705.06 793,817.82 43,117.39 77,174.62 257,489.12 34,843.11 1,667,639.19 283,397.63 288,617.84 78,902.03 4,756.29 342,778.23 102,998.51 7,022.87	0.48 43,096.86 11,140.04 20,267.91 516.45 530.26 8,234.43 2,407.76 39,923.53 21,990.34 468.69 515.53 12,132.22 28.29 37.31	0.32% 1.79% 1.10% 2.55% 1.20% 0.69% 3.20% 6.91% 2.39% 7.62% 0.59% 10.84% 3.54% 0.03% 0.53%	1,641.54 600.57 649.44 37.21 206.85 147.47 7,619.15 223.42 1,492.51 587.09 91.56 3,078.86 1,304.20	0.06% 0.08% 0.08% 0.08% 0.42% 0.46% 0.08% 0.52% 0.74% 1.92% 0.90% 1.27%	722,488.56 60.00 116,658.55 564,545.24 737.66 1,675.27 29,161.30 9.650.55 149,872.13 1,746.14 8,676.93 2,952.09 1,338.89 125,544.42 1,332.46	30.00% 0.03% 11.55% 71.12% 1.71% 2.17% 11.33% 27.70% 8.99% 0.62% 3.01% 3.74% 28.15% 36.63% 1.29%
Pollutants tracking and monitoring Environmental laboratory services Transportation, storage, mail services Unspecified at family level Mail and cargo transport Passenger transport Material packing and handling Storage Transport services Transport services Transportation repair or maintenanc Management and admin services Unspecified at family level Management advisory services Human resources services Legal services Real estate services Marketing and distribution Trade policy and services Business administration services	7713 7714 7810 7811 7812 7813 7814 7818 8010 8011 8012 8013 8014 8015 8016	146.72 9.48 2,407,901.97 191,754.85 1,009,705.06 793,817.82 43,117.39 77,174.62 257,489.12 34.843.11 1,667,639.19 283,397.63 288,617.84 78,902.03 4,756.29 342,778.23 102,998.51 7,022.87 551,348.80	0.48	0.32% 1.79% 1.10% 2.55% 1.20% 0.69% 3.20% 6.91% 7.62% 0.59% 10.84% 3.54% 0.03% 0.53% 0.58%	1,641.54 600.57 649.44 37.21 206.85 147.47 7,619.15 223.42 1,492.51 587.09 91.56 3,078.86 1,304.20	0.06% 0.08% 0.08% 0.08% 0.42% 0.46% 0.08% 0.52% 0.74% 1.92% 0.90%	722,488.56 60.00 116,658.55 564,545.24 737.66 1,675.27 29,161.30 9,650.55 149,872.13 1,746.14 8,676.93 2,952.09 1,338.89 125,544.42	30.00% 0.03% 11.55% 71.12% 1.71% 2.17% 11.33% 27.70% 8.99% 0.62% 3.01% 3.74% 28.15% 36.63%
Pollutants tracking and monitoring Environmental laboratory services Transportation, storage, mail services Unspecified at family level Mail and cargo transport Passenger transport Material packing and handling Storage Transport services Transport services Transportation repair or maintenanc Management and admin services Unspecified at family level Management advisory services Human resources services Legal services Real estate services Marketing and distribution Trade policy and services Business administration services Public relations and professional c	7713 7714 7810 7811 7812 7813 7814 7818 8010 8011 8012 8013 8014 8015	146.72 9.48 2,407,901.97 191,754.85 1,009,705.06 793,817.82 43,117.39 77,174.62 257,489.12 34.843.11 1,667,639.19 283,397.63 288,617.84 78,902.03 4,756.29 342,778.23 102,998.51 7,022.87 551,348.80 7,816.99	0.48	0.32% 1.79% 1.10% 2.55% 1.20% 0.69% 3.20% 6.91% 2.39% 7.62% 0.59% 10.84% 3.54% 0.03% 0.53% 0.58% 19.86%	37.21 206.85 147.47 7,619.15 223.42 1,492.51 587.09 91.56 3,078.86 1,304.20	0.06% 0.08% 0.05% 0.08% 0.42% 0.46% 0.52% 0.74% 1.92% 0.90% 1.27%	722,488.56 60.00 116,658.55 564,545.24 737.66 1,675.27 29,161.30 9,650.55 149,872.13 1,746.14 8,676.93 2,952.09 1,338.89 125,544.42 1,332.46 8,281.21	30.00% 0.03% 11.55% 71.12% 1.71% 2.17% 11.33% 27.70% 8.99% 0.62% 3.01% 3.74% 28.15% 36.63% 1.29%
Pollutants tracking and monitoring Environmental laboratory services Transportation, storage, mail services Unspecified at family level Mail and cargo transport Passenger transport Material packing and handling Storage Transport services Transport services Transportation repair or maintenanc Management and admin services Unspecified at family level Management advisory services Human resources services Legal services Real estate services Marketing and distribution Trade policy and services Business administration services	7713 7714 7810 7811 7812 7813 7814 7818 8010 8011 8012 8013 8014 8015 8016	146.72 9.48 2,407,901.97 191,754.85 1,009,705.06 793,817.82 43,117.39 77,174.62 257,489.12 34.843.11 1,667,639.19 283,397.63 288,617.84 78,902.03 4,756.29 342,778.23 102,998.51 7,022.87 551,348.80	0.48	0.32% 1.79% 1.10% 2.55% 1.20% 0.69% 3.20% 6.91% 7.62% 0.59% 10.84% 3.54% 0.03% 0.53% 0.58%	1,641.54 600.57 649.44 37.21 206.85 147.47 7,619.15 223.42 1,492.51 587.09 91.56 3,078.86 1,304.20	0.06% 0.08% 0.08% 0.08% 0.42% 0.46% 0.08% 0.52% 0.74% 1.92% 0.90% 1.27%	722,488.56 60.00 116,658.55 564,545.24 737.66 1,675.27 29,161.30 9.650.55 149,872.13 1,746.14 8,676.93 2,952.09 1,338.89 125,544.42 1,332.46	30.00% 0.03% 11.55% 71.12% 1.71% 2.17% 11.33% 27.70% 8.99% 0.62% 3.01% 3.74% 28.15% 36.63% 1.29%
Pollutants tracking and monitoring Environmental laboratory services Transportation, storage, mail services Unspecified at family level Mail and cargo transport Passenger transport Material packing and handling Storage Transport services Transportation repair or maintenanc Management and admin services Unspecified at family level Management advisory services Human resources services Legal services Real estate services Marketing and distribution Trade policy and services Business administration services Public relations and professional c Engineering and research services	7713 7714 7810 7811 7812 7813 7814 7818 8010 8011 8012 8013 8014 8015 8016	146.72 9.48 2,407,901.97 191,754.85 1,009,705.06 793,817.82 43,117.39 77,174.62 257,489.12 34.843.11 1,667,639.19 283,397.63 288,617.84 78,902.03 4,756.29 342,778.23 102,998.51 7,022.87 551,348.80 7,816.99	0.48	0.32% 1.79% 1.10% 2.55% 1.20% 0.69% 3.20% 6.91% 2.39% 7.62% 0.59% 10.84% 3.54% 0.03% 0.53% 0.58% 19.86%	37.21 206.85 147.47 7,619.15 223.42 1,492.51 587.09 91.56 3,078.86 1,304.20	0.06% 0.08% 0.05% 0.08% 0.42% 0.46% 0.52% 0.74% 1.92% 0.90% 1.27%	722,488.56 60.00 116,658.55 564,545.24 737.66 1,675.27 29,161.30 9,650.55 149,872.13 1,746.14 8,676.93 2,952.09 1,338.89 125,544.42 1,332.46 8,281.21	30.00% 0.03% 11.55% 71.12% 1.71% 2.17% 11.33% 27.70% 8.99% 0.62% 3.01% 3.74% 28.15% 36.63% 1.29%
Pollutants tracking and monitoring Environmental laboratory services Transportation, storage, mail services Unspecified at family level Mail and cargo transport Passenger transport Material packing and handling Storage Transport services Transportation repair or maintenanc Management and admin services Unspecified at family level Management advisory services Human resources services Legal services Real estate services Marketing and distribution Trade policy and services Business administration services Public relations and professional c Engineering and research services Unspecified at family level	7713 7714 7810 7811 7812 7813 7814 7818 8010 8011 8012 8013 8014 8015 8016 8017	146.72 9.48 2,407,901.97 191,754.85 1,009,705.06 793,817.82 43,117.39 77,174.62 257,489.12 34,843.11 1,667,639.19 283,397.63 288,617.84 78,902.03 4,756.29 342,778.23 102,998.51 7,022.87 551,348.80 7,816.99 998,102.93 111,735.76	0.48 43,096.86 11,140.04 20,267.91 516.45 530.26 8,234.43 2,407.76 39,923.53 21,990.34 468.69 515.53 12,132.22 28.29 37.31 3,198.83 1,552.31 53,608.00	1.79% 1.10% 2.55% 1.20% 0.69% 3.20% 6.91% 2.39% 7.62% 0.59% 10.84% 0.33% 0.53% 0.53% 19.86% 5.37%	1,641.54 600.57 649.44 37.21 206.85 147.47 7,619.15 223.42 1,492.51 587.09 91.56 3,078.86 1,304.20 841.52 5,718.89	0.06% 0.08% 0.08% 0.08% 0.42% 0.46% 0.52% 0.74% 1.92% 0.90% 1.27% 0.15%	722,488.56 60.00 116,658.55 564,545.24 737.66 1,675.27 29,161.30 9,650.55 149,872.13 1,746.14 8,676.93 2,952.09 1,338.89 125,544.42 1,332.46 8,281.21	30.00% 0.03% 11.55% 71.12% 1.71% 2.17% 11.33% 27.70% 8.99% 0.62% 3.01% 3.74% 28.15% 36.63% 1.29% 1.50%
Pollutants tracking and monitoring Environmental laboratory services Transportation, storage, mail services Unspecified at family level Mail and cargo transport Passenger transport Material packing and handling Storage Transport services Transportation repair or maintenanc Management and admin services Unspecified at family level Management advisory services Human resources services Legal services Real estate services Marketing and distribution Trade policy and services Business administration services Public relations and professional c Engineering and research services Unspecified at family level Professional engineering services	7713 7714 7810 7811 7812 7813 7814 7818 8010 8011 8012 8013 8014 8015 8016 8017	146.72 9.48 2,407,901.97 191,754.85 1,009,705.06 793,817.82 43,117.39 77,174.62 257,489.12 34,843.11 1,667,639.19 283,397.63 288,617.84 78,902.03 4,756.29 342,778.23 102,998.51 7,022.87 551,348.80 7,816.99 998,102.93 111,735.76 345,892.45	0.48 43,096.86 11,140.04 20,267.91 516.45 530.26 8,234.43 2,407.76 39,923.53 21,990.34 468.69 515.53 12,132.22 28.29 37.31 3,198.83 1,552.31 53,608.00	1.79% 1.10% 2.55% 1.20% 0.69% 3.20% 6.91% 2.39% 7.62% 0.59% 10.84% 3.54% 0.03% 0.53% 0.58% 19.86% 5.37%	1,641.54 600.57 649.44 37.21 206.85 147.47 7,619.15 223.42 1,492.51 587.09 91.56 3,078.86 1,304.20 841.52 5,718.89	0.06% 0.08% 0.08% 0.08% 0.42% 0.46% 0.08% 0.52% 0.74% 1.92% 0.90% 1.27% 0.15%	722,488.56 60.00 116,658.55 564,545.24 737.66 1,675.27 29,161.30 9,650.55 149,872.13 1,746.14 8,676.93 2,952.09 1,338.89 125,544.42 1,332.46 8,281.21 207,005.77	30.00% 0.03% 11.55% 71.12% 1.71% 2.17% 11.33% 27.70% 8.99% 0.62% 3.01% 3.74% 36.63% 1.29% 1.50% 20.74%
Pollutants tracking and monitoring Environmental laboratory services Transportation, storage, mail services Unspecified at family level Mail and cargo transport Passenger transport Material packing and handling Storage Transport services Transport services Transportation repair or maintenanc Management and admin services Unspecified at family level Management advisory services Human resources services Legal services Real estate services Marketing and distribution Trade policy and services Business administration services Public relations and professional c Engineering and research services Unspecified at family level Professional engineering services Computer services	7713 7714 7810 7811 7812 7813 7814 7818 8010 8011 8012 8013 8014 8015 8016 8017	146.72 9.48 2,407,901.97 191,754.85 1,009,705.06 793,817.82 43,117.39 77,174.62 257,489.12 34,843.11 1,667,639.19 283,397.63 288,617.84 78,902.03 4,756.29 342,778.23 102,998.51 7,022.87 551,348.80 7,816.99 998,102.93 111,735.76 345,892.45 339,763.39	0.48 43,096.86 11,140.04 20,267.91 516.45 530.26 8,234.43 2,407.76 39,923.53 21,990.34 468.69 515.53 12,132.22 28.29 37.31 3,198.83 1,552.31 53,608.00 40,358.41 7,406.68	0.32% 1.79% 1.10% 2.55% 1.20% 0.69% 3.20% 6.91% 2.39% 7.62% 0.59% 10.84% 3.54% 0.03% 0.53% 0.58% 19.86% 5.37% 11.67% 2.18%	1,641.54 600.57 649.44 37.21 206.85 147.47 7,619.15 223.42 1,492.51 587.09 91.56 3,078.86 1,304.20 841.52 5,718.89	0.06% 0.08% 0.08% 0.08% 0.42% 0.46% 0.52% 0.74% 1.92% 0.90% 1.27% 0.15%	722,488.56 60.00 116,658.55 564,545.24 737.66 1,675.27 29,161.30 9,650.55 149,872.13 1,746.14 8,676.93 2,952.09 1,338.89 125,544.42 1,332.46 8,281.21	30.00% 0.03% 11.55% 71.12% 1.71% 2.17% 11.33% 27.70% 8.99% 0.62% 3.01% 3.74% 28.15% 36.63% 1.29% 1.50%
Pollutants tracking and monitoring Environmental laboratory services Transportation, storage, mail services Unspecified at family level Mail and cargo transport Passenger transport Material packing and handling Storage Transport services Transport services Transportation repair or maintenanc Management and admin services Unspecified at family level Management advisory services Human resources services Legal services Real estate services Real estate services Business administration services Public relations and professional c Engineering and research services Unspecified at family level Trace policy and services Business administration services Computer services Computer services Economics	7713 7714 7810 7811 7812 7813 7814 7818 8010 8011 8012 8013 8014 8015 8016 8017	146.72 9.48 2,407,901.97 191,754.85 1,009,705.06 793,817.82 43,117.39 77,174.62 257,489.12 34.843.11 1,667,639.19 283,397.63 288,617.84 78,902.03 4,756.29 342,778.23 102,998.51 7,022.87 551,348.80 7,816.99 998,102.93 111,735.76 345,892.45 339,763.39 3,306.51	0.48 43,096.86 11,140.04 20,267.91 516.45 530.26 8,234.43 2,407.76 39,923.53 21,990.34 468.69 515.53 12,132.22 28.29 37.31 3,198.83 1,552.31 53,608.00 40,358.41 7,406.68 0.02	1.79% 1.10% 2.55% 1.20% 0.69% 3.20% 6.91% 7.62% 0.59% 10.84% 0.03% 0.53% 0.58% 19.86% 5.37% 11.67% 2.18% 0.00%	1,641.54 600.57 649.44 37.21 206.85 147.47 7,619.15 223.42 1,492.51 587.09 91.56 3,078.86 1,304.20 841.52 5,718.89 1,646.67 1,867.37	0.06% 0.08% 0.08% 0.08% 0.42% 0.46% 0.52% 0.74% 1.92% 0.90% 1.27% 0.15% 0.55%	722,488.56 60.00 116,658.55 564,545.24 737.66 1,675.27 29,161.30 9,650.55 149,872.13 1,746.14 8,676.93 2,952.09 1,338.89 125,544.42 1,332.46 8,281.21 207,005.77 6,914.90 136,240.28	30.00% 0.03% 11.55% 71.12% 1.71% 2.17% 11.33% 27.70% 8.99% 0.62% 3.01% 3.74% 28.15% 36.63% 1.29% 1.50% 20.74% 40.10%
Pollutants tracking and monitoring Environmental laboratory services Transportation, storage, mail services Unspecified at family level Mail and cargo transport Passenger transport Material packing and handling Storage Transport services Transport services Transportation repair or maintenanc Management and admin services Unspecified at family level Management advisory services Human resources services Legal services Real estate services Marketing and distribution Trade policy and services Business administration services Public relations and professional c Engineering and research services Unspecified at family level Professional engineering services Computer services	7713 7714 7810 7811 7812 7813 7814 7818 8010 8011 8012 8013 8014 8015 8016 8017	146.72 9.48 2,407,901.97 191,754.85 1,009,705.06 793,817.82 43,117.39 77,174.62 257,489.12 34,843.11 1,667,639.19 283,397.63 288,617.84 78,902.03 4,756.29 342,778.23 102,998.51 7,022.87 551,348.80 7,816.99 998,102.93 111,735.76 345,892.45 339,763.39	0.48 43,096.86 11,140.04 20,267.91 516.45 530.26 8,234.43 2,407.76 39,923.53 21,990.34 468.69 515.53 12,132.22 28.29 37.31 3,198.83 1,552.31 53,608.00 40,358.41 7,406.68	0.32% 1.79% 1.10% 2.55% 1.20% 0.69% 3.20% 6.91% 2.39% 7.62% 0.59% 10.84% 3.54% 0.03% 0.53% 0.58% 19.86% 5.37% 11.67% 2.18%	1,641.54 600.57 649.44 37.21 206.85 147.47 7,619.15 223.42 1,492.51 587.09 91.56 3,078.86 1,304.20 841.52 5,718.89	0.06% 0.08% 0.08% 0.08% 0.42% 0.46% 0.08% 0.52% 0.74% 1.92% 0.90% 1.27% 0.15%	722,488.56 60.00 116,658.55 564,545.24 737.66 1,675.27 29,161.30 9,650.55 149,872.13 1,746.14 8,676.93 2,952.09 1,338.89 125,544.42 1,332.46 8,281.21 207,005.77	30.00% 0.03% 11.55% 71.12% 1.71% 2.17% 11.33% 27.70% 8.99% 0.62% 3.01% 3.74% 36.63% 1.29% 1.50% 20.74%
Pollutants tracking and monitoring Environmental laboratory services Transportation, storage, mail services Unspecified at family level Mail and cargo transport Passenger transport Material packing and handling Storage Transport services Transport services Transportation repair or maintenanc Management and admin services Unspecified at family level Management advisory services Human resources services Legal services Real estate services Marketing and distribution Trade policy and services Business administration services Public relations and professional c Engineering and research services Unspecified at family level Professional engineering services Computer services Economics Statistics	7713 7714 7810 7811 7812 7813 7814 7818 8010 8011 8012 8013 8014 8015 8016 8017	146.72 9.48 2,407,901.97 191,754.85 1,009,705.06 793,817.82 43,117.39 77,174.62 257,489.12 34.843.11 1,667,639.19 283,397.63 288,617.84 78,902.03 4,756.29 342,778.23 102,998.51 7,022.87 551,348.80 7,816.99 998,102.93 111,735.76 345,892.45 339,763.39 3,306.51 14,000.08	0.48	0.32% 1.79% 1.10% 2.55% 1.20% 0.69% 3.20% 6.91% 2.39% 7.62% 0.59% 10.84% 3.54% 0.03% 0.53% 0.58% 19.86% 5.37% 11.67% 2.18% 0.00% 14.46%	1,641.54 600.57 649.44 37.21 206.85 147.47 7,619.15 223.42 1,492.51 587.09 91.56 3,078.86 1,304.20 841.52 5,718.89 1,646.67 1,867.37 1,460.00	0.06% 0.08% 0.08% 0.08% 0.42% 0.46% 0.52% 0.74% 1.92% 0.90% 1.27% 0.15% 0.55%	722,488.56 60.00 116,658.55 564,545.24 737.66 1,675.27 29,161.30 9,650.55 149,872.13 1,746.14 8,676.93 2,952.09 1,338.89 125,544.42 1,332.46 8,281.21 207,005.77 6,914.90 136,240.28	30.00% 0.03% 11.55% 71.12% 1.71% 2.17% 11.33% 27.70% 8.99% 0.62% 3.01% 3.74% 28.15% 36.63% 1.29% 1.50% 20.74%
Pollutants tracking and monitoring Environmental laboratory services Transportation, storage, mail services Unspecified at family level Mail and cargo transport Passenger transport Material packing and handling Storage Transport services Transportation repair or maintenanc Management and admin services Unspecified at family level Management advisory services Human resources services Legal services Real estate services Marketing and distribution Trade policy and services Business administration services Public relations and professional c Engineering and research services Unspecified at family level Professional engineering services Computer services Economics Statistics Manufacturing technologies	7713 7714 7810 7811 7812 7813 7814 7818 8010 8011 8012 8013 8014 8015 8016 8017	146.72 9.48 2,407,901.97 191,754.85 1,009,705.06 793,817.82 43,117.39 77,174.62 257,489.12 34,843.11 1,667,639.19 283,397.63 288,617.84 78,902.03 4,756.29 342,778.23 102,998.51 7,022.87 551,348.80 7,816.99 998,102.93 111,735.76 345,892.45 339,763.39 3,306.51 14,000.08 31,705.06	0.48 43,096.86 11,140.04 20,267.91 516.45 530.26 8,234.43 2,407.76 39,923.53 21,990.34 468.69 515.53 12,132.22 28.29 37.31 3,198.83 1,552.31 53,608.00 40,358.41 7,406.68 0.02 2,024.72 2,515.60	0.32% 1.79% 1.10% 2.55% 1.20% 0.69% 3.20% 6.91% 2.39% 7.62% 0.59% 10.84% 0.03% 0.53% 0.58% 19.86% 5.37% 11.67% 2.18% 0.00% 14.46% 7.93%	1,641.54 600.57 649.44 37.21 206.85 147.47 7,619.15 223.42 1,492.51 587.09 91.56 3,078.86 1,304.20 841.52 5,718.89 1,646.67 1,867.37 1,460.00 143.82	0.06% 0.08% 0.08% 0.08% 0.42% 0.46% 0.52% 0.74% 1.92% 0.90% 1.27% 0.15% 0.55% 10.43% 0.45%	722,488.56 60.00 116,658.55 564,545.24 737.66 1,675.27 29,161.30 9,650.55 149,872.13 1,746.14 8,676.93 2,952.09 1,338.89 125,544.42 1,332.46 8,281.21 207,005.77 6,914.90 136,240.28	30.00% 0.03% 11.55% 71.12% 1.71% 2.17% 11.33% 27.70% 8.99% 0.62% 3.01% 3.74% 28.15% 36.63% 1.29% 1.50% 20.74% 40.10%
Pollutants tracking and monitoring Environmental laboratory services Transportation, storage, mail services Unspecified at family level Mail and cargo transport Passenger transport Material packing and handling Storage Transport services Transportation repair or maintenanc Management and admin services Unspecified at family level Management advisory services Human resources services Legal services Real estate services Marketing and distribution Trade policy and services Business administration services Public relations and professional c Engineering and research services Unspecified at family level Professional engineering services Computer services Economics Statistics Manufacturing technologies Earth science services	7713 7714 7810 7811 7812 7813 7814 7818 8010 8011 8012 8013 8014 8015 8016 8017	146.72 9.48 2,407,901.97 191,754.85 1,009,705.06 793,817.82 43,117.39 77,174.62 257,489.12 34,843.11 1,667,639.19 283,397.63 288,617.84 78,902.03 4,756.29 342,778.23 102,998.51 7,022.87 551,348.80 7,816.99 998,102.93 111,735.76 345,892.45 339,763.39 3,306.51 14,000.08 31,705.06 3,630.24	0.48 43,096.86 11,140.04 20,267.91 516.45 530.26 8,234.43 2,407.76 39,923.53 21,990.34 468.69 515.53 12,132.22 28.29 37.31 3,198.83 1,552.31 53,608.00 40,358.41 7,406.68 0.02 2,024.72 2,515.60 346.62	1.79% 1.10% 2.55% 1.20% 0.69% 3.20% 6.91% 2.39% 7.62% 0.59% 10.84% 0.53% 0.58% 19.86% 5.37% 11.67% 2.18% 0.00% 14.46% 7.93% 9.55%	1,641.54 600.57 649.44 37.21 206.85 147.47 7,619.15 223.42 1,492.51 587.09 91.56 3,078.86 1,304.20 841.52 5,718.89 1,646.67 1,867.37 1,460.00 143.82 56.20	0.06% 0.08% 0.08% 0.08% 0.42% 0.46% 0.52% 0.74% 1.92% 0.90% 1.27% 0.15% 0.55% 0.48% 0.55%	722,488.56 60.00 116,658.55 564,545.24 737.66 1,675.27 29,161.30 9,650.55 149,872.13 1,746.14 8,676.93 2,952.09 1,338.89 125,544.42 1,332.46 8,281.21 207,005.77 6,914.90 136,240.28	30.00% 0.03% 11.55% 71.12% 1.71% 2.17% 11.33% 27.70% 8.99% 0.62% 3.01% 3.74% 36.63% 1.29% 1.50% 20.74% 2.00% 40.10% 1.13% 3.95%
Pollutants tracking and monitoring Environmental laboratory services Transportation, storage, mail services Unspecified at family level Mail and cargo transport Passenger transport Material packing and handling Storage Transport services Transportation repair or maintenanc Management and admin services Unspecified at family level Management advisory services Human resources services Legal services Real estate services Marketing and distribution Trade policy and services Business administration services Public relations and professional c Engineering and research services Unspecified at family level Professional engineering services Computer services Economics Statistics Manufacturing technologies Earth science services Information Technology Service Deli	7713 7714 7810 7811 7812 7813 7814 7818 8010 8011 8012 8013 8014 8015 8016 8017 8110 8111 8112 8113 8114 8115 8116	146.72 9.48 2,407,901.97 191,754.85 1,009,705.06 793,817.82 43,117.39 77,174.62 257,489.12 34,843.11 1,667,639.19 283,397.63 288,617.84 78,902.03 4,756.29 342,778.23 342,778.23 102,998.51 7,022.87 551,348.80 7,816.99 998,102.93 111,735.76 345,892.45 339,763.39 3,306.51 14,000.08 31,705.06 3,630.24 145,143.14	0.48 43,096.86 11,140.04 20,267.91 516.45 530.26 8,234.43 2,407.76 39,923.53 21,990.34 468.69 515.53 12,132.22 28.29 37.31 3,198.83 1,552.31 53,608.00 40,358.41 7,406.68 0.02 2,024.72 2,515.60 346.62 916.50	0.32% 1.79% 1.10% 2.55% 1.20% 0.69% 3.20% 6.91% 7.62% 0.59% 10.84% 3.54% 0.03% 0.53% 0.58% 19.86% 5.37% 11.67% 2.18% 0.00% 14.46% 7.93% 9.55% 0.63%	1,641.54 600.57 649.44 37.21 206.85 147.47 7,619.15 223.42 1,492.51 587.09 91.56 3,078.86 1,304.20 841.52 5,718.89 1,646.67 1,867.37 1,460.00 143.82	0.06% 0.08% 0.08% 0.08% 0.42% 0.46% 0.52% 0.74% 1.92% 0.90% 1.27% 0.15% 0.55% 10.43% 0.45%	722,488.56 60.00 116,658.55 564,545.24 737.66 1,675.27 29,161.30 9,650.55 149,872.13 1,746.14 8,676.93 2,952.09 1,338.89 125,544.42 1,332.46 8,281.21 207,005.77 6,914.90 136,240.28	30.00% 0.03% 11.55% 71.12% 1.71% 2.17% 11.33% 27.70% 8.99% 0.62% 3.01% 3.74% 28.15% 36.63% 1.29% 1.50% 20.74%
Pollutants tracking and monitoring Environmental laboratory services Transportation, storage, mail services Unspecified at family level Mail and cargo transport Passenger transport Material packing and handling Storage Transport services Transport services Transportation repair or maintenanc Management and admin services Unspecified at family level Management advisory services Human resources services Legal services Real estate services Marketing and distribution Trade policy and services Business administration services Public relations and professional c Engineering and research services Unspecified at family level Professional engineering services Computer services Economics Statistics Manufacturing technologies Earth science services Information Technology Service Deli Biological science services	7713 7714 7810 7811 7812 7813 7814 7818 8010 8011 8012 8013 8014 8015 8016 8017	146.72 9.48 2,407,901.97 191,754.85 1,009,705.06 793,817.82 43,117.39 77,174.62 257,489.12 34.843.11 1,667,639.19 283,397.63 288,617.84 78,902.03 4,756.29 342,778.23 102,998.51 7,022.87 551,348.80 7,816.99 998,102.93 111,735.76 345,892.45 339,763.39 3,306.51 14,000.08 31,705.06 3,630.24 145,143.14 2,926.31	0.48 43,096.86 11,140.04 20,267.91 516.45 530.26 8,234.43 2,407.76 39,923.53 21,990.34 468.69 515.53 12,132.22 28.29 37.31 3,198.83 1,552.31 53,608.00 40,358.41 7,406.68 0.02 2,024.72 2,515.60 346.62 916.50 39.45	0.32% 1.79% 1.10% 2.55% 1.20% 0.69% 3.20% 6.91% 7.62% 0.59% 10.84% 3.54% 0.03% 0.53% 0.58% 19.86% 5.37% 11.67% 2.18% 0.00% 14.46% 7.93% 9.555% 0.63% 1.35%	1,641.54 600.57 649.44 37.21 206.85 147.47 7,619.15 223.42 1,492.51 587.09 91.56 3,078.86 1,304.20 841.52 5,718.89 1,646.67 1,867.37 1,460.00 143.82 56.20 544.84	0.06% 0.08% 0.08% 0.08% 0.42% 0.46% 0.52% 0.74% 1.92% 0.90% 1.27% 0.15% 0.55% 0.48% 0.45% 0.45% 0.38%	722,488.56 60.00 116,658.55 564,545.24 737.66 1,675.27 29,161.30 9.650.55 149,872.13 1,746.14 8,676.93 2,952.09 1,338.89 125,544.42 1,332.46 8,281.21 207,005.77 6,914.90 136,240.28 157.55 1,251.47 62,441.56	30.00% 0.03% 11.55% 71.12% 1.71% 2.17% 11.33% 27.70% 8.99% 0.62% 3.01% 3.74% 28.15% 36.63% 1.29% 1.50% 20.74% 40.10% 41.13% 3.95% 43.02%
Pollutants tracking and monitoring Environmental laboratory services Transportation, storage, mail services Unspecified at family level Mail and cargo transport Passenger transport Material packing and handling Storage Transport services Transportation repair or maintenanc Management and admin services Unspecified at family level Management advisory services Human resources services Legal services Real estate services Marketing and distribution Trade policy and services Business administration services Public relations and professional c Engineering and research services Unspecified at family level Professional engineering services Computer services Economics Statistics Manufacturing technologies Earth science services Information Technology Service Deli	7713 7714 7810 7811 7812 7813 7814 7818 8010 8011 8012 8013 8014 8015 8016 8017 8110 8111 8112 8113 8114 8115 8116	146.72 9.48 2,407,901.97 191,754.85 1,009,705.06 793,817.82 43,117.39 77,174.62 257,489.12 34,843.11 1,667,639.19 283,397.63 288,617.84 78,902.03 4,756.29 342,778.23 342,778.23 102,998.51 7,022.87 551,348.80 7,816.99 998,102.93 111,735.76 345,892.45 339,763.39 3,306.51 14,000.08 31,705.06 3,630.24 145,143.14	0.48 43,096.86 11,140.04 20,267.91 516.45 530.26 8,234.43 2,407.76 39,923.53 21,990.34 468.69 515.53 12,132.22 28.29 37.31 3,198.83 1,552.31 53,608.00 40,358.41 7,406.68 0.02 2,024.72 2,515.60 346.62 916.50	0.32% 1.79% 1.10% 2.55% 1.20% 0.69% 3.20% 6.91% 7.62% 0.59% 10.84% 3.54% 0.03% 0.53% 0.58% 19.86% 5.37% 11.67% 2.18% 0.00% 14.46% 7.93% 9.55% 0.63%	1,641.54 600.57 649.44 37.21 206.85 147.47 7,619.15 223.42 1,492.51 587.09 91.56 3,078.86 1,304.20 841.52 5,718.89 1,646.67 1,867.37 1,460.00 143.82 56.20 544.84	0.06% 0.08% 0.08% 0.08% 0.42% 0.46% 0.52% 0.74% 1.92% 0.90% 1.27% 0.15% 0.55% 0.48% 0.45% 0.45% 0.38%	722,488.56 60.00 116,658.55 564,545.24 737.66 1,675.27 29,161.30 9,650.55 149,872.13 1,746.14 8,676.93 2,952.09 1,338.89 125,544.42 1,332.46 8,281.21 207,005.77 6,914.90 136,240.28 157.55 1,251.47 62,441.56	30.00% 0.03% 11.55% 71.12% 1.71% 2.17% 11.33% 27.70% 8.99% 0.62% 3.01% 3.74% 28.15% 36.63% 1.29% 1.50% 20.74% 40.10% 41.13% 3.95% 43.02%
Pollutants tracking and monitoring Environmental laboratory services Transportation, storage, mail services Unspecified at family level Mail and cargo transport Passenger transport Material packing and handling Storage Transport services Transport services Transportation repair or maintenanc Management and admin services Unspecified at family level Management advisory services Human resources services Legal services Real estate services Marketing and distribution Trade policy and services Business administration services Public relations and professional c Engineering and research services Unspecified at family level Professional engineering services Computer services Economics Statistics Manufacturing technologies Earth science services Editorial, design, graphic services	7713 7714 7810 7811 7812 7813 7814 7818 8010 8011 8012 8013 8014 8015 8016 8017 8110 8111 8112 8113 8114 8115 8116	146.72 9.48 2,407,901.97 191,754.85 1,009,705.06 793,817.82 43,117.39 77,174.62 257,489.12 34,843.11 1,667,639.19 283,397.63 288,617.84 78,902.03 4,756.29 342,778.23 102,998.51 7,022.87 551,348.80 7,816.99 998,102.93 111,735.76 345,892.45 339,763.39 3,306.51 14,000.08 31,705.06 3,630.24 145,143.14 2,926.31 232,418.49	0.48 43,096.86 11,140.04 20,267.91 516.45 530.26 8,234.43 2,407.76 39,923.53 21,990.34 468.69 515.53 12,132.22 28.29 37.31 3,198.83 1,552.31 53,608.00 40,358.41 7,406.68 0.02 2,024.72 2,515.60 346.62 916.50 39.45	0.32% 1.79% 1.10% 2.55% 1.20% 0.69% 3.20% 6.91% 7.62% 0.59% 10.84% 3.54% 0.03% 0.53% 0.58% 19.86% 5.37% 11.67% 2.18% 0.00% 14.46% 7.93% 9.555% 0.63% 1.35%	1,641.54 600.57 649.44 37.21 206.85 147.47 7,619.15 223.42 1,492.51 587.09 91.56 3,078.86 1,304.20 841.52 5,718.89 1,646.67 1,867.37 1,460.00 143.82 56.20 544.84	0.06% 0.08% 0.08% 0.08% 0.42% 0.46% 0.52% 0.74% 1.92% 0.90% 1.27% 0.15% 0.55% 0.48% 0.55%	722,488.56 60.00 116,658.55 564,545.24 737.66 1,675.27 29,161.30 9.650.55 149,872.13 1,746.14 8,676.93 2,952.09 1,338.89 125,544.42 1,332.46 8,281.21 207,005.77 6,914.90 136,240.28 157.55 1,251.47 62,441.56	30.00% 0.03% 11.55% 71.12% 1.71% 2.17% 11.33% 27.70% 8.99% 0.62% 3.01% 3.74% 36.63% 1.29% 1.50% 20.74% 2.00% 40.10% 1.13% 3.95%
Pollutants tracking and monitoring Environmental laboratory services Transportation, storage, mail services Unspecified at family level Mail and cargo transport Passenger transport Material packing and handling Storage Transport services Transportation repair or maintenanc Management and admin services Unspecified at family level Management advisory services Human resources services Legal services Real estate services Marketing and distribution Trade policy and services Business administration services Public relations and professional c Engineering and research services Computer services Economics Statistics Manufacturing technologies Earth science services Information Technology Service Deli Biological science services Editorial, design, graphic services Unspecified at family level	7713 7714 7810 7811 7812 7813 7814 7818 8010 8011 8012 8013 8014 8015 8016 8017 8110 8111 8112 8113 8114 8115 8116 8117	146.72 9.48 2,407,901.97 191,754.85 1,009,705.06 793,817.82 43,117.39 77,174.62 257,489.12 34,843.11 1,667,639.19 283,397.63 288,617.84 78,902.03 4,756.29 342,778.23 102,998.51 7,022.87 551,348.80 7,816.99 998,102.93 111,735.76 345,892.45 339,763.39 3,306.51 14,000.08 31,705.06 3,630.24 145,143.14 2,926.31 232,418.49 42,685.66	0.48 43,096.86 11,140.04 20,267.91 516.45 530.26 8,234.43 2,407.76 39,923.53 21,990.34 468.69 515.53 12,132.22 28.29 37.31 3,198.83 1,552.31 53,608.00 40,358.41 7,406.68 0.02 2,024.72 2,515.60 346.62 916.50 39.45 5,645.30	1.79% 1.10% 2.55% 1.20% 0.69% 3.20% 6.91% 2.39% 7.62% 0.59% 10.84% 0.03% 0.53% 0.58% 19.86% 5.37% 11.67% 2.18% 0.00% 14.46% 7.93% 9.55% 0.63% 1.35% 2.43%	1,641.54 600.57 649.44 37.21 206.85 147.47 7,619.15 223.42 1,492.51 587.09 91.56 3,078.86 1,304.20 841.52 5,718.89 1,646.67 1,867.37 1,460.00 143.82 56.20 544.84 2,701.69	0.06% 0.08% 0.08% 0.08% 0.42% 0.46% 0.08% 0.52% 0.74% 1.92% 0.90% 1.27% 0.15% 0.48% 0.55% 10.43% 0.45% 1.55% 0.38% 1.16%	722,488.56 60.00 116,658.55 564,545.24 737.66 1,675.27 29,161.30 9,650.55 149,872.13 1,746.14 8,676.93 2,952.09 1,338.89 125,544.42 1,332.46 8,281.21 207,005.77 6,914.90 136,240.28 157.55 1,251.47 62,441.56	30.00% 0.03% 11.55% 71.12% 1.71% 2.17% 11.33% 27.70% 8.99% 0.62% 3.01% 3.74% 28.15% 36.63% 1.29% 1.50% 20.74% 40.10% 41.13% 3.95% 43.02% 7.40%
Pollutants tracking and monitoring Environmental laboratory services Transportation, storage, mail services Unspecified at family level Mail and cargo transport Passenger transport Material packing and handling Storage Transport services Transportation repair or maintenanc Management and admin services Unspecified at family level Management advisory services Human resources services Legal services Real estate services Marketing and distribution Trade policy and services Business administration services Public relations and professional c Engineering and research services Computer services Economics Statistics Manufacturing technologies Earth science services Information Technology Service Deli Biological science services Editorial, design, graphic services Unspecified at family level Advertising	7713 7714 7810 7811 7812 7813 7814 7818 8010 8011 8012 8013 8014 8015 8016 8017 8111 8112 8113 8114 8115 8116 8117	146.72 9.48 2,407,901,97 191,754.85 1,009,705.06 793,817.82 43,117.39 77,174.62 257,489.12 34,843.11 1,667,639.19 283,397.63 288,617.84 78,902.03 4,756.29 342,778.23 102,998.51 7,022.87 551,348.80 7,816.99 998,102.93 111,735.76 345,892.45 339,763.39 3,306.31 14,000.08 31,705.06 3,630.24 145,143.14 2,926.31 232,418.49 42,685.66 8,931.13	0.48 43,096.86 11,140.04 20,267.91 516.45 530.26 8,234.43 2,407.76 39,923.53 21,990.34 468.69 515.53 12,132.22 28.29 37.31 3,198.83 1,552.31 53,608.00 40,358.41 7,406.68 0.02 2,024.72 2,515.60 346.62 916.50 39.45 5,645.30	1.79% 1.10% 2.55% 1.20% 0.69% 3.20% 6.91% 2.39% 7.62% 0.59% 10.84% 0.53% 0.53% 0.58% 19.86% 5.37% 11.67% 2.18% 0.00% 14.46% 7.93% 9.55% 0.63% 1.35% 2.43%	1,641.54 600.57 649.44 37.21 206.85 147.47 7,619.15 223.42 1,492.51 587.09 91.56 3,078.86 1,304.20 841.52 5,718.89 1,646.67 1,867.37 1,460.00 143.82 56.20 544.84 2,701.69	0.06% 0.08% 0.08% 0.08% 0.42% 0.46% 0.08% 0.52% 0.74% 1.92% 0.90% 1.27% 0.15% 0.48% 0.55% 10.43% 0.45% 1.55% 0.38% 1.16%	722,488.56 60.00 116,658.55 564,545.24 737.66 1,675.27 29,161.30 9,650.55 149,872.13 1,746.14 8,676.93 2,952.09 1,338.89 125,544.42 1,332.46 8,281.21 207,005.77 6,914.90 136,240.28 157.55 1,251.47 62,441.56 17,187.62	30.00% 0.03% 11.55% 71.12% 1.71% 2.177% 11.33% 27.70% 8.99% 0.62% 3.01% 3.74% 36.63% 1.29% 1.50% 20.74% 20.74% 40.10% 41.13% 3.95% 43.02% 7.40%
Pollutants tracking and monitoring Environmental laboratory services Transportation, storage, mail services Unspecified at family level Mail and cargo transport Passenger transport Material packing and handling Storage Transport services Transportation repair or maintenanc Management and admin services Unspecified at family level Management advisory services Human resources services Legal services Real estate services Marketing and distribution Trade policy and services Business administration services Public relations and professional c Engineering and research services Unspecified at family level Professional engineering services Computer services Economics Statistics Manufacturing technologies Earth science services Information Technology Service Deli Biological science services Unspecified at family level Advertising Writing and translations	7713 7714 7810 7811 7812 7813 7814 7818 8010 8011 8012 8013 8014 8015 8016 8017 8111 8112 8113 8114 8115 8116 8117	146.72 9.48 2,407,901.97 191,754.85 1,009,705.06 793,817.82 43,117.39 77,174.62 257,489.12 34,843.11 1,667,639.19 283,397.63 288,617.84 78,902.03 4,756.29 342,778.23 102,998.51 7,022.87 551,348.80 7.816.99 998,102.93 111,735.76 345,892.45 339,763.39 3,306.51 14,000.08 31,705.06 3,630.24 145,143.14 2,926.31 232,418.49 42,685.66 8,931.13 99,833.24	0.48 43,096.86 11,140.04 20,267.91 516.45 530.26 8,234.43 2,407.76 39,923.53 21,990.34 468.69 515.53 12,132.22 28.29 37.31 3,198.83 1,552.31 53,608.00 40,358.41 7,406.68 0.02 2,024.72 2,515.60 346.62 916.50 39.45 5,645.30 740.06 1,739.01	1.79% 1.10% 2.55% 1.20% 0.69% 3.20% 6.91% 2.39% 7.62% 0.59% 10.84% 3.54% 0.03% 0.53% 0.58% 19.86% 5.37% 11.67% 2.18% 0.00% 14.46% 7.93% 9.55% 0.63% 1.35% 2.43% 8.29% 1.76%	1,641.54 600.57 649.44 - 37.21 206.85 147.47 7,619.15 223.42 1,492.51 587.09 91.56 3,078.86 1,304.20 - 841.52 - 1,646.67 1,867.37 - 1,460.00 143.82 56.20 544.84 - 2,701.69 184.20 1,443.40	0.06% 0.08% 0.08% 0.08% 0.42% 0.46% 0.52% 0.74% 1.92% 0.90% 1.27% 0.15% 0.55% 10.43% 0.45% 1.55% 0.38%	722,488.56 60.00 116,658.55 564,545.24 737.66 1,675.27 29,161.30 9,650.55 149,872.13 1,746.14 8,676.93 2,952.09 1,338.89 125,544.42 1,332.46 8,281.21 207,005.77 6,914.90 136,240.28 157.55 1,251.47 62,441.56 17,187.62 495.71 15,914.11	30.00% 0.03% 11.55% 71.12% 1.71% 2.17% 11.33% 27.70% 8.99% 0.62% 3.01% 3.74% 36.63% 1.29% 1.50% 20.74% 20.74% 40.10% 41.13% 3.95% 43.02% 7.40% 5.55% 16.10%
Pollutants tracking and monitoring Environmental laboratory services Transportation, storage, mail services Unspecified at family level Mail and cargo transport Passenger transport Material packing and handling Storage Transport services Transportation repair or maintenanc Management and admin services Unspecified at family level Management advisory services Human resources services Legal services Real estate services Marketing and distribution Trade policy and services Business administration services Public relations and professional c Engineering and research services Computer services Economics Statistics Manufacturing technologies Earth science services Information Technology Service Deli Biological science services Editorial, design, graphic services Unspecified at family level Advertising	7713 7714 7810 7811 7812 7813 7814 7818 8010 8011 8012 8013 8014 8015 8016 8017 8111 8112 8113 8114 8115 8116 8117	146.72 9.48 2,407,901,97 191,754.85 1,009,705.06 793,817.82 43,117.39 77,174.62 257,489.12 34,843.11 1,667,639.19 283,397.63 288,617.84 78,902.03 4,756.29 342,778.23 102,998.51 7,022.87 551,348.80 7,816.99 998,102.93 111,735.76 345,892.45 339,763.39 3,306.31 14,000.08 31,705.06 3,630.24 145,143.14 2,926.31 232,418.49 42,685.66 8,931.13	0.48 43,096.86 11,140.04 20,267.91 516.45 530.26 8,234.43 2,407.76 39,923.53 21,990.34 468.69 515.53 12,132.22 28.29 37.31 3,198.83 1,552.31 53,608.00 40,358.41 7,406.68 0.02 2,024.72 2,515.60 346.62 916.50 39.45 5,645.30	1.79% 1.10% 2.55% 1.20% 0.69% 3.20% 6.91% 2.39% 7.62% 0.59% 10.84% 0.53% 0.53% 0.58% 19.86% 5.37% 11.67% 2.18% 0.00% 14.46% 7.93% 9.55% 0.63% 1.35% 2.43%	1,641.54 600.57 649.44 37.21 206.85 147.47 7,619.15 223.42 1,492.51 587.09 91.56 3,078.86 1,304.20 841.52 5,718.89 1,646.67 1,867.37 1,460.00 143.82 56.20 544.84 2,701.69	0.06% 0.08% 0.08% 0.08% 0.42% 0.46% 0.08% 0.52% 0.74% 1.92% 0.90% 1.27% 0.15% 0.48% 0.55% 10.43% 0.45% 1.55% 0.38% 1.16%	722,488.56 60.00 116,658.55 564,545.24 737.66 1,675.27 29,161.30 9,650.55 149,872.13 1,746.14 8,676.93 2,952.09 1,338.89 125,544.42 1,332.46 8,281.21 207,005.77 6,914.90 136,240.28 157.55 1,251.47 62,441.56 17,187.62	30.00% 0.03% 11.55% 71.12% 1.71% 2.177% 11.33% 27.70% 8.99% 0.62% 3.01% 3.74% 36.63% 1.29% 1.50% 20.74% 20.74% 40.10% 41.13% 3.95% 43.02% 7.40%
Pollutants tracking and monitoring Environmental laboratory services Transportation, storage, mail services Unspecified at family level Mail and cargo transport Passenger transport Material packing and handling Storage Transport services Transport services Transportation repair or maintenanc Management and admin services Unspecified at family level Management advisory services Human resources services Legal services Real estate services Marketing and distribution Trade policy and services Business administration services Public relations and professional c Engineering and research services Unspecified at family level Professional engineering services Computer services Economics Statistics Manufacturing technologies Earth science services Information Technology Service Deli Biological science services Editorial, design, graphic services Unspecified at family level Advertising Writing and translations Reproduction services	7713 7714 7810 7811 7812 7813 7814 7818 8010 8011 8012 8013 8014 8015 8016 8017 8111 8112 8113 8114 8115 8116 8117	146.72 9.48 2,407,901.97 191,754.85 1,009,705.06 793,817.82 43,117.39 77,174.62 257,489.12 34,843.11 1,667,639.19 283,397.63 288,617.84 78,902.03 4,756.29 342,778.23 342,778.23 102,998.51 7,022.87 551,348.80 7,816.99 998,102.93 111,735.76 345,892.45 339,763.39 3,306.51 14,000.08 31,705.06 3,630.24 145,143.14 2,926.31 232,418.49 42,685.16 8,931.13 98,833.24 61,317.45	0.48 43,096.86 11,140.04 20,267.91 516.45 530.26 8,234.43 2,407.76 39,923.53 21,990.34 468.69 515.53 12,132.22 28.29 37.31 3,198.83 1,552.31 53,608.00 40,358.41 7,406.68 0.02 2,024.72 2,515.60 346.62 916.50 39.45 5,645.30 740.06 1,739.01 2,496.90	1.79% 1.10% 2.55% 1.20% 0.69% 3.20% 6.91% 7.62% 0.59% 10.84% 3.54% 0.03% 0.53% 0.58% 19.86% 5.37% 11.67% 2.18% 0.00% 14.46% 7.93% 9.55% 0.63% 1.35% 2.43% 8.29% 1.76% 4.07%	1,641.54 600.57 649.44 37.21 206.85 147.47 7,619.15 223.42 1,492.51 587.09 91.56 3,078.86 1,304.20 841.52 5,718.89 1,646.67 1,867.37 1,460.00 143.82 56.20 544.84 2,701.69 184.20 1,443.40 25.58	0.06% 0.08% 0.08% 0.42% 0.46% 0.52% 0.74% 1.92% 0.90% 1.27% 0.15% 0.48% 0.55% 0.443% 0.45% 1.55% 0.38% 1.16%	722,488.56 60.00 116,658.55 564,545.24 737.66 1,675.27 29,161.30 9,650.55 149,872.13 1,746.14 8,676.93 2,952.09 1,338.89 125,544.42 1,332.46 8,281.21 207,005.77 6,914.90 136,240.28 157.55 1,251.47 62,441.56 17,187.62 495.71 15,914.11 134.63	30.00% 0.03% 11.55% 71.12% 1.71% 2.17% 11.33% 27.70% 8.99% 0.62% 3.01% 3.74% 28.15% 36.63% 1.29% 1.50% 20.74% 40.10% 41.13% 3.95% 43.02% 7.40% 5.55% 16.10% 0.22%
Pollutants tracking and monitoring Environmental laboratory services Transportation, storage, mail services Unspecified at family level Mail and cargo transport Passenger transport Material packing and handling Storage Transport services Transport services Transportation repair or maintenanc Management and admin services Unspecified at family level Management advisory services Human resources services Legal services Real estate services Marketing and distribution Trade policy and services Business administration services Public relations and professional c Engineering and research services Unspecified at family level Professional engineering services Computer services Economics Statistics Manufacturing technologies Earth science services Information Technology Service Deli Biological science services Editorial, design, graphic services Photographic services Photographic services	7713 7714 7810 7811 7812 7813 7814 7818 8010 8011 8012 8013 8014 8015 8016 8017 8111 8112 8113 8114 8115 8116 8117	146.72 9.48 2,407,901.97 191,754.85 1,009,705.06 793,817.82 43,117.39 77,174.62 257,489.12 34.843.11 1,667,639.19 283,397.63 288,617.84 78,902.03 4,756.29 342,778.23 102,998.51 7,022.87 551,348.80 7,816.99 998,102.93 111,735.76 345,892.45 339,763.39 3,306.51 14,000.08 31,705.06 3,630.24 145,143.14 2,926.31 232,418.49 42,685.66 8,931.13 98,833.24 61,317.45 6,088.30	0.48 43,096.86 11,140.04 20,267.91 516.45 530.26 8,234.43 2,407.76 39,923.53 21,990.34 468.69 515.53 12,132.22 28.29 37.31 3,198.83 1,552.31 53,608.00 40,358.41 7,406.68 0.02 2,024.72 2,515.60 346.62 916.50 39.45 5,645.30 740.06 1,739.01 2,496.90 324.00	1.79% 1.10% 2.55% 1.20% 0.69% 3.20% 6.91% 2.39% 7.62% 0.59% 10.84% 3.54% 0.03% 0.53% 0.53% 0.58% 19.86% 5.37% 11.67% 2.18% 0.00% 14.46% 7.93% 9.55% 0.63% 1.35% 2.43% 8.29% 1.76% 4.07% 5.32%	1,641.54 600.57 649.44 37.21 206.85 147.47 7,619.15 223.42 1,492.51 587.09 91.56 3,078.86 1,304.20 841.52 5,718.89 1,646.67 1,867.37 1,460.00 143.82 56.20 544.84 2,701.69 184.20 1,443.40 25.58 1,032.87	0.06% 0.08% 0.08% 0.08% 0.42% 0.46% 0.52% 0.74% 1.92% 0.90% 1.27% 0.15% 0.48% 0.55% 10.43% 0.45% 1.55% 0.38% 1.16%	722,488.56 60.00 116,658.55 564,545.24 737.66 1,675.27 29,161.30 9.650.55 149,872.13 1,746.14 8,676.93 2,952.09 1,338.89 125,544.42 1,332.46 8,281.21 207,005.77 6,914.90 136,240.28 157.55 1,251.47 62,441.56 17,187.62 495.71 15,914.11 134.63 592.19	30.00% 0.03% 11.55% 71.12% 1.71% 2.17% 11.33% 27.70% 8.99% 0.62% 3.01% 3.74% 28.15% 36.63% 1.29% 1.50% 20.74% 40.10% 41.13% 3.95% 43.02% 7.40% 5.55% 16.10% 0.22% 9.73%
Pollutants tracking and monitoring Environmental laboratory services Transportation, storage, mail services Unspecified at family level Mail and cargo transport Passenger transport Material packing and handling Storage Transport services Transportation repair or maintenanc Management and admin services Unspecified at family level Management advisory services Human resources services Legal services Real estate services Marketing and distribution Trade policy and services Business administration services Public relations and professional c Engineering and research services Computer services Economics Statistics Manufacturing technologies Earth science services Information Technology Service Deli Biological science services Unspecified at family level Advertising Writing and translations Reproduction services Photographic services Graphic design	7713 7714 7810 7811 7812 7813 7814 7818 8010 8011 8012 8013 8014 8015 8016 8017 8110 8111 8112 8113 8114 8115 8116 8117	146.72 9.48 2,407,901.97 191,754.85 1,009,705.06 793,817.82 43,117.39 77,174.62 257,489.12 34,843.11 1,667,639.19 283,397.63 288,617.84 78,902.03 4,756.29 342,778.23 102,998.51 7,022.87 551,348.80 7.816.99 998,102.93 111,735.76 345,892.45 339,763.39 3,306.51 14,000.08 31,705.06 3,630.24 145,143.14 2,926.31 232,418.49 42,685.66 8,931.13 98,833.24 61,317.45 6,088.30 14,008.37	0.48 43,096.86 11,140.04 20,267.91 516.45 530.26 8,234.43 2,407.76 39,923.53 21,990.34 468.69 515.53 12,132.22 28.29 37.31 3,198.83 1,552.31 53,608.00 40,358.41 7,406.68 0.02 2,024.72 2,515.60 346.62 916.50 39.45 5,645.30 740.06 1,739.01 2,496.90 324.00 340.74	1.79% 1.10% 2.55% 1.20% 0.69% 3.20% 6.91% 2.39% 7.62% 0.59% 10.84% 3.54% 0.03% 0.53% 0.58% 19.86% 5.37% 11.67% 2.18% 0.00% 14.46% 7.93% 9.55% 0.63% 1.35% 2.43%	1,641.54 600.57 649.44 37.21 206.85 147.47 7,619.15 223.42 1,492.51 587.09 91.56 3,078.86 1,304.20 841.52 5,718.89 1,646.67 1,867.37 1,460.00 143.82 56.20 544.84 2,701.69 184.20 1,443.40 25.58	0.06% 0.08% 0.08% 0.42% 0.46% 0.52% 0.74% 1.92% 0.90% 1.27% 0.15% 0.48% 0.55% 0.443% 0.45% 1.55% 0.38% 1.16%	722,488.56 60.00 116,658.55 564,545.24 737.66 1,675.27 29,161.30 9,650.55 149,872.13 1,746.14 8,676.93 2,952.09 1,338.89 125,544.42 1,332.46 8,281.21 207,005.77 6,914.90 136,240.28 157.55 1,251.47 62,441.56 17,187.62 495.71 15,914.11 134.63	30.00% 0.03% 11.55% 71.12% 1.71% 2.17% 11.33% 27.70% 8.99% 0.62% 3.01% 3.74% 28.15% 36.63% 1.29% 1.50% 20.74% 40.10% 41.13% 3.95% 43.02% 7.40% 5.55% 16.10% 0.22%
Pollutants tracking and monitoring Environmental laboratory services Transportation, storage, mail services Unspecified at family level Mail and cargo transport Passenger transport Material packing and handling Storage Transport services Transportation repair or maintenanc Management and admin services Unspecified at family level Management advisory services Human resources services Legal services Real estate services Marketing and distribution Trade policy and services Business administration services Public relations and professional c Engineering and research services Computer services Economics Statistics Manufacturing technologies Earth science services Information Technology Service Deli Biological science services Editorial, design, graphic services Unspecified at family level Advertising Writing and translations Reproduction services Photographic services Graphic design Professional artists and performers	7713 7714 7810 7811 7812 7813 7814 7818 8010 8011 8012 8013 8014 8015 8016 8017 8111 8112 8113 8114 8115 8116 8117	146.72 9.48 2,407,901,97 191,754.85 1,009,705.06 793,817.82 43,117.39 77,174.62 257,489.12 34,843.11 1,667,639.19 283,397.63 288,617.84 78,902.03 4,756.29 342,778.23 102,998.51 7,022.87 551,348.80 7,816.99 998,102.93 111,735.76 345,892.45 339,763.39 3,306.31 14,000.08 31,705.06 3,630.24 145,143.14 2,926.31 232,418.49 42,685.66 8,931.13 98,833.24 61,317.45 6,088.30 14,008.37 554.35	0.48 43,096.86 11,140.04 20,267.91 516.45 530.26 8,234.43 2,407.76 39,923.53 21,990.34 468.69 515.53 12,132.22 28.29 37.31 3,198.83 1,552.31 53,608.00 40,358.41 7,406.68 0.02 2,024.72 2,515.60 346.62 916.50 39.45 5,645.30 740.06 1,739.01 2,496.90 324.00 340.74 4,59	1.79% 1.10% 2.55% 1.20% 0.69% 3.20% 6.91% 2.39% 7.62% 0.59% 10.84% 0.53% 0.53% 0.53% 0.58% 11.67% 2.18% 0.00% 14.46% 7.93% 9.55% 0.63% 1.35% 2.43% 8.29% 1.76% 4.07% 5.32% 2.43% 0.83%	1,641.54 600.57 649.44 37.21 206.85 147.47 7,619.15 223.42 1,492.51 587.09 91.56 3,078.86 1,304.20 841.52 5,718.89 1,646.67 1,867.37 1,460.00 143.82 56.20 544.84 2,701.69 184.20 1,443.40 25.58 1,032.87 15.65	0.06% 0.08% 0.08% 0.08% 0.42% 0.46% 0.08% 0.52% 0.74% 1.92% 0.90% 1.27% 0.15% 0.45% 0.55% 10.43% 0.45% 1.55% 0.38% 1.16% 2.06% 1.46% 0.04% 0.04% 0.11%	722,488.56 60.00 116,658.55 564,545.24 737.66 1,675.27 29,161.30 9,650.55 149,872.13 1,746.14 8,676.93 2,952.09 1,338.89 125,544.42 1,332.46 8,281.21 207,005.77 6,914.90 136,240.28 157.55 1,251.47 62,441.56 17,187.62 495.71 15,914.11 134.63 592.19 50.98	30.00% 0.03% 11.55% 71.12% 1.71% 2.177% 11.33% 27.70% 8.99% 0.62% 3.01% 3.74% 28.15% 36.63% 1.29% 1.50% 20.74% 20.74% 40.10% 1.13% 3.95% 43.02% 7.40% 5.55% 16.10% 0.22% 9.73% 0.36%
Pollutants tracking and monitoring Environmental laboratory services Transportation, storage, mail services Unspecified at family level Mail and cargo transport Passenger transport Material packing and handling Storage Transport services Transportation repair or maintenanc Management and admin services Unspecified at family level Management advisory services Human resources services Legal services Real estate services Marketing and distribution Trade policy and services Business administration services Public relations and professional c Engineering and research services Unspecified at family level Professional engineering services Computer services Economics Statistics Manufacturing technologies Earth science services Information Technology Service Deli Biological science services Unspecified at family level Advertising Writing and translations Reproduction services Photographic services Graphic design Professional artists and performers Public sector related services	7713 7714 7810 7811 7812 7813 7814 7818 8010 8011 8012 8013 8014 8015 8016 8017 8110 8111 8112 8113 8114 8115 8116 8117	146.72 9.48 2,407,901,97 191,754.85 1,009,705.06 793,817.82 43,117.39 77,174.62 257,489.12 34,843.11 1,667,639.19 283,397.63 288,617.84 78,902.03 4,756.29 342,778.23 102,998.51 7,022.87 551,348.80 7.816.99 998,102.93 111,735.76 345,892.45 339,763.39 3,306.51 14,000.08 31,705.06 3,630.24 145,143.14 2,926.31 232,418.49 42,685.66 8,931.13 98,833.24 61,317.45 6,088.30 14,008.37 554.35	0.48 43,096.86 11,140.04 20,267.91 516.45 530.26 8,234.43 2,407.76 39,923.53 21,990.34 468.69 515.53 12,132.22 28.29 37.31 3,198.83 1,552.31 53,608.00 40,358.41 7,406.68 0.02 2,024.72 2,515.60 346.62 916.50 39.45 5,645.30 740.06 1,739.01 2,496.90 324.00 340.74	1.79% 1.10% 2.55% 1.20% 0.69% 3.20% 6.91% 2.39% 7.62% 0.59% 10.84% 3.54% 0.03% 0.53% 0.58% 19.86% 5.37% 11.67% 2.18% 0.00% 14.46% 7.93% 9.55% 0.63% 1.35% 2.43%	1,641.54 600.57 649.44 37.21 206.85 147.47 7,619.15 223.42 1,492.51 587.09 91.56 3,078.86 1,304.20 841.52 5,718.89 1,646.67 1,867.37 1,460.00 143.82 56.20 544.84 2,701.69 184.20 1,443.40 25.58 1,032.87	0.06% 0.08% 0.08% 0.08% 0.42% 0.46% 0.52% 0.74% 1.92% 0.90% 1.27% 0.15% 0.48% 0.55% 10.43% 0.45% 1.55% 0.38% 1.16%	722,488.56 60.00 116,658.55 564,545.24 737.66 1,675.27 29,161.30 9.650.55 149,872.13 1,746.14 8,676.93 2,952.09 1,338.89 125,544.42 1,332.46 8,281.21 207,005.77 6,914.90 136,240.28 157.55 1,251.47 62,441.56 17,187.62 495.71 15,914.11 134.63 592.19	30.00% 0.03% 11.55% 71.12% 1.71% 2.17% 11.33% 27.70% 8.99% 0.62% 3.01% 3.74% 28.15% 36.63% 1.29% 1.50% 20.74% 40.10% 41.13% 3.95% 43.02% 7.40% 5.55% 16.10% 0.22% 9.73%
Pollutants tracking and monitoring Environmental laboratory services Transportation, storage, mail services Unspecified at family level Mail and cargo transport Passenger transport Material packing and handling Storage Transport services Transportation repair or maintenanc Management and admin services Unspecified at family level Management advisory services Human resources services Legal services Real estate services Marketing and distribution Trade policy and services Business administration services Public relations and professional c Engineering and research services Computer services Economics Statistics Manufacturing technologies Earth science services Information Technology Service Deli Biological science services Editorial, design, graphic services Unspecified at family level Advertising Writing and translations Reproduction services Photographic services Graphic design Professional artists and performers	7713 7714 7810 7811 7812 7813 7814 7818 8010 8011 8012 8013 8014 8015 8016 8017 8110 8111 8112 8113 8114 8115 8116 8117	146.72 9.48 2,407,901,97 191,754.85 1,009,705.06 793,817.82 43,117.39 77,174.62 257,489.12 34,843.11 1,667,639.19 283,397.63 288,617.84 78,902.03 4,756.29 342,778.23 102,998.51 7,022.87 551,348.80 7,816.99 998,102.93 111,735.76 345,892.45 339,763.39 3,306.31 14,000.08 31,705.06 3,630.24 145,143.14 2,926.31 232,418.49 42,685.66 8,931.13 98,833.24 61,317.45 6,088.30 14,008.37 554.35	0.48 43,096.86 11,140.04 20,267.91 516.45 530.26 8,234.43 2,407.76 39,923.53 21,990.34 468.69 515.53 12,132.22 28.29 37.31 3,198.83 1,552.31 53,608.00 40,358.41 7,406.68 0.02 2,024.72 2,515.60 346.62 916.50 39.45 5,645.30 740.06 1,739.01 2,496.90 324.00 340.74 4,59	1.79% 1.10% 2.55% 1.20% 0.69% 3.20% 6.91% 2.39% 7.62% 0.59% 10.84% 0.53% 0.53% 0.53% 0.58% 11.67% 2.18% 0.00% 14.46% 7.93% 9.55% 0.63% 1.35% 2.43% 8.29% 1.76% 4.07% 5.32% 2.43% 0.83%	1,641.54 600.57 649.44 37.21 206.85 147.47 7,619.15 223.42 1,492.51 587.09 91.56 3,078.86 1,304.20 841.52 5,718.89 1,646.67 1,867.37 1,460.00 143.82 56.20 544.84 2,701.69 184.20 1,443.40 25.58 1,032.87 15.65	0.06% 0.08% 0.08% 0.08% 0.42% 0.46% 0.08% 0.52% 0.74% 1.92% 0.90% 1.27% 0.15% 0.45% 0.55% 10.43% 0.45% 1.55% 0.38% 1.16% 2.06% 1.46% 0.04% 0.04% 0.11%	722,488.56 60.00 116,658.55 564,545.24 737.66 1,675.27 29,161.30 9,650.55 149,872.13 1,746.14 8,676.93 2,952.09 1,338.89 125,544.42 1,332.46 8,281.21 207,005.77 6,914.90 136,240.28 157.55 1,251.47 62,441.56 17,187.62 495.71 15,914.11 134.63 592.19 50.98	30.00% 0.03% 11.55% 71.12% 1.71% 2.177% 21.77% 8.99% 0.62% 3.01% 3.74% 36.63% 1.29% 1.50% 20.74% 20.74% 40.10% 1.13% 3.95% 43.02% 7.40% 5.55% 16.10% 0.22% 9.73% 0.36%
Pollutants tracking and monitoring Environmental laboratory services Transportation, storage, mail services Unspecified at family level Mail and cargo transport Passenger transport Material packing and handling Storage Transport services Transportation repair or maintenanc Management and admin services Unspecified at family level Management advisory services Human resources services Legal services Real estate services Marketing and distribution Trade policy and services Business administration services Public relations and professional c Engineering and research services Unspecified at family level Professional engineering services Computer services Economics Statistics Manufacturing technologies Earth science services Information Technology Service Deli Biological science services Unspecified at family level Advertising Writing and translations Reproduction services Photographic services Graphic design Professional artists and performers Public sector related services	7713 7714 7810 7811 7812 7813 7814 7818 8010 8011 8012 8013 8014 8015 8016 8017 8110 8111 8112 8113 8114 8115 8116 8117	146.72 9.48 2,407,901,97 191,754.85 1,009,705.06 793,817.82 43,117.39 77,174.62 257,489.12 34,843.11 1,667,639.19 283,397.63 288,617.84 78,902.03 4,756.29 342,778.23 102,998.51 7,022.87 551,348.80 7.816.99 998,102.93 111,735.76 345,892.45 339,763.39 3,306.51 14,000.08 31,705.06 3,630.24 145,143.14 2,926.31 232,418.49 42,685.66 8,931.13 98,833.24 61,317.45 6,088.30 14,008.37 554.35	0.48 43,096.86 11,140.04 20,267.91 516.45 530.26 8,234.43 2,407.76 39,923.53 21,990.34 468.69 515.53 12,132.22 28.29 37.31 3,198.83 1,552.31 53,608.00 40,358.41 7,406.68 0.02 2,024.72 2,515.60 346.62 916.50 39.45 5,645.30 740.06 1,739.01 2,496.90 324.00 340.74 4,59 3,019.35	1.79% 1.10% 2.55% 1.20% 0.69% 3.20% 6.91% 2.39% 7.62% 0.59% 10.84% 0.53% 0.53% 0.53% 0.58% 11.67% 2.18% 0.00% 14.46% 7.93% 9.55% 0.63% 1.35% 2.43% 8.29% 1.76% 4.07% 5.32% 2.43% 0.83%	1,641.54 600.57 649.44 37.21 206.85 147.47 7,619.15 223.42 1,492.51 587.09 91.56 3,078.86 1,304.20 841.52 5,718.89 1,646.67 1,867.37 1,460.00 143.82 56.20 544.84 2,701.69 184.20 1,443.40 25.58 1,032.87 15.65	0.06% 0.08% 0.08% 0.08% 0.42% 0.46% 0.08% 0.52% 0.74% 1.92% 0.90% 1.27% 0.15% 0.45% 0.55% 10.43% 0.45% 1.55% 0.38% 1.16% 2.06% 1.46% 0.04% 0.04% 0.11%	722,488.56 60.00 116,658.55 564,545.24 737.66 1,675.27 29,161.30 9,650.55 149,872.13 1,746.14 8,676.93 2,952.09 1,338.89 125,544.42 1,332.46 8,281.21 207,005.77 6,914.90 136,240.28 157.55 1,251.47 62,441.56 17,187.62 495.71 15,914.11 134.63 592.19 50.98	30.00% 0.03% 11.55% 71.12% 1.71% 2.177% 21.77% 8.99% 0.62% 3.01% 3.74% 36.63% 1.29% 1.50% 20.74% 20.74% 40.10% 1.13% 3.95% 43.02% 7.40% 5.55% 16.10% 0.22% 9.73% 0.36%



Spend at family level (Thousand USD)	Family	Total	UNOPS	%	UNOV	%	UNPD	%
Telecommunications media services	8311	73,284.41	1,643.86	2.24%	1,228.72	1.68%	38,737.12	52.86
Information services	8312	16,207.33	192.31	1.19%	68.99	0.43%	3,875.34	23.91
inancial and insurance services		202,415.66	4,421.29	2.18%	6,109.26	3.02%	16,202.23	8.00
Unspecified at family level		23,909.39			5,852.16	24.48%	2,828.86	11.83
Development finance	8410	49,108.25	338.16	0.69%	-			
Accounting and bookkeeping services	8411	38,404.14	2,756.54	7.18%	183.57	0.48%	1,764.16	4.59
Banking and investment	8412	28,171.04	11.27	0.04%	0.60	0.00%	9,168.68	32.55
Insurance and retirement services	8413	62,498.52	1,303.02	2.08%	72.92	0.12%	2,440.53	3.90
Credit agencies	8414	324.32	12.30	3.79%	-		-	
ealthcare services		478,362.89	3,223.58	0.67%	942.70	0.20%	16,998.79	3.55
Unspecified at family level		1,409.84	-		742.80	52.69%	180.00	12.77
Comprehensive health services	8510	444,150.32	1,235.71	0.28%	-		408.08	0.09
Disease prevention and control	8511	5,290.95	154.30	2.92%	-		-	
Medical practice	8512	23,467.81	1,445.62	6.16%	199.89	0.85%	16,385.20	69.82
Medical science research and experi	8513	879.88	-		-		-	
Food and nutrition services	8515	2,766.24	197.84	7.15%	-		(15.87)	-0.57
Medical Surgical Equipment Maintena	8516	305.39	190.12	62.25%	-		41.38	13.55
Death and dying support services	8517	81.59	-		-		-	
Diagnoses of infectious and parasit	8521	10.44	-		-		-	
Diagnoses of diseases of the muscul	8537	0.43	_		-		-	
ducation and training services		174,733.74	15,096.34	8.64%	1,143.37	0.65%	10,045.65	5.7
Unspecified at family level		9,345.89	5,017.56	53.69%	165.81	1.77%	106.38	1.14
Vocational training	8610	104,235.73	7,089.36	6.80%	806.35	0.77%	9,590.53	9.20
Alternative educational systems	8611	3,275.93	51.05	1.56%	39.38	1.20%	273.56	8.35
Educational institutions	8612	1,090.71	-		-		-	
Specialized educational services	8613	43,760.81	2,922.37	6.68%	131.83	0.30%	75.19	0.17
Educational facilities	8614	13,024.67	16.00	0.12%	-		-	
avel, food and lodging		265,967.52	9,329.80	3.51%	8,666.95	3.26%	24,057.24	9.0
Unspecified at family level		39,073.70	-		-		184.43	0.47
Restaurants and catering	9010	37,893.50	2,201.76	5.81%	2,405.51	6.35%	14,606.50	38.55
Hotels and lodging and meeting faci	9011	132,490.21	4,157.16	3.14%	6,258.61	4.72%	9,146.32	6.90
Travel facilitation	9012	55,095.82	2,970.88	5.39%	2.82	0.01%	119.99	0.22
Performing arts	9013	5.25	_,				-	
Commercial sports	9014	55.43	-		_		_	
Entertainment services	9015	1,353.61	_		_		_	
ersonal and domestic services		2,032.94	-		51.02	2.51%	660.53	32.49
Unspecified at family level		0.99	-		-	,	0.99	100.00
Personal appearance	9110	31.71	-		_		1.13	3.5
Domestic and personal assistance	9111	2,000.24	-		51.02	2.55%	658.41	32.92
ublic order and security services	0111	513,287.39	87,902.47	17.13%	698.96	0.14%	294,829.86	57.44
Unspecified at family level		25,035.97	-	11.1070	-	0.1-170	219.34	0.88
Public order and safety	9210	9,079.72	68.59	0.76%	9.64	0.11%	6,747.96	74.32
Military services and national defe	9211	122,869.14	83,611.53	68.05%	1.91	0.00%	39,093.19	31.82
Security and personal safety	9212	356,302.56	4,222.35	1.19%	687.41	0.00%	248,769.37	69.82
olitics and civic affairs services	3212	240,768.64	37,009.24	15.37%	152.38	0.06%	1,359.00	0.56
Unspecified at family level		1,655.45	31,003.24	13.37 /0	152.38	9.20%	1,359.00	82.09
Political systems and institutions	9310	553.03	31.48	5.69%	132.30	9.2070	1,339.00	02.03
Socio political conditions	9310	1,119.00	31.40	5.09%	-		-	
International relations	9312	55,400.89	15.50	0.03%	-		-	
			31,488.08		-		-	
Humanitarian aid and relief Community and social services	9313 9314	89,365.08		35.24% 10.47%	-		-	
Public administration and finance s	9314	47,051.16	4,926.63	1.22%	-		-	
		42,121.94	512.77		-		-	
Taxation	9316	919.60	14.66	1.59%	-		-	
Trade policy and regulation	9317	2,582.49	20.12	0.78%			70.50	
ganizations and clubs		17,936.73	287.12	1.60%	•		78.50	0.4
Unspecified at family level	0.446	78.50	-		-		78.50	100.0
Work related organizations	9410	7,641.59	-	0.6.4.4	-		-	
Civic organizations and association	9413	10,216.64	287.12	2.81%	-			
and, building and structures		179,993.16	32,179.49	17.88%	293.75	0.16%	116,135.38	64.5
Land parcels	9510	348.53	-		-		316.36	90.7
Permanent buildings and structures	9512	28,768.88	26,701.56	92.81%	-		-	
Portable buildings and structures	9513	19,516.05	96.50	0.49%	-		19,045.62	97.59
Prefabricated buildings and structu	9514	131,359.69	5,381.43	4.10%	293.75	0.22%	96,773.40	73.67



Spend at family level (Thousand USD)	Family	Total	UNRWA	%	UNU	%	UNV	%
Live plant and animal material	- Cilling	98,196.63	120.58	0.12%	-		- 1	/ 0
Unspecified at family level		921.95	120.50	0.12/0				
Live animals	1010	10,284.51	12.49	0.12%				
Animal feed	1010	7,221.51	12.43	0.1270	-		-	
Animal ceed Animal containment and habitats	1012	825.96	-		-			
Seeds and bulbs and seedlings and c	1015	43,867.21	1.43	0.00%	- -		-	
Floriculture and silviculture produ	1016		0.01	0.00%	<u>-</u>		-	
		1,690.95			-		-	
Fertilizers and plant nutrients and	1017	9,598.25	1.94	0.02%	-		-	
Pest control products	1019	23,772.78	97.91	0.41%	-		-	
Live plants of high species or vari	1021	6.80	6.80	100.00%	-		-	
Fresh cut floral bouquets	1034	6.70	-		-		-	
Mineral and textile materials		11,753.55	329.13	2.80%	-		-	
Unspecified at family level		118.66	-		-		-	
Minerals and ores and metals	1110	135.91	5.62	4.13%	-		-	
Earth and stone	1111	7,158.98	130.60	1.82%	-		-	
Non edible plant and forestry produ	1112	3,813.19	111.39	2.92%	-		-	
Non edible animal products	1113	42.63	-		-		-	
Fibers and threads and yarns	1115	216.13	10.00	4.63%	-		-	
Fabrics and leather materials	1116	227.92	71.52	31.38%	-		-	
Alloys	1117	40.12	-		-		-	
Chemicals		6,121.91	125.14	2.04%			_	
Unspecified at family level		1,224.27	-		_		-	
Explosive materials	1213	410.88	0.64	0.16%	_		_	
Elements and gases	1214	1,437.33	6.90	0.48%	_		_	
Additives	1214	2,494.95	33.94	1.36%	<u>-</u>		-	
Colorants	1216				-		-	
		15.81	6.80	43.02%	-		-	
Waxes and oils	1218	362.50	0.12	0.03%	-		-	
Solvents	1219	3.90	3.90	100.00%	-		-	
Compounds and mixtures	1235	172.05	72.78	42.30%	-		-	
Pharmaceutical drug precursors	1236	0.23	0.06	24.30%	-			
Resin, rubber, elastomeric material		377.45	13.47	3.57%	-		-	
Unspecified at family level		2.42	-		-		-	
Rubber and elastomers	1310	0.65	0.25	38.34%	-		-	
Resins and rosins and other resin d	1311	374.38	13.22	3.53%	_		-	
Paper materials and products		12,187.56	2,376.11	19.50%				
Paper materials	1410	348.52	0.03	0.01%	-		-	
Paper products	1411	10,950.17	2,254.88	20.59%	-		_	
Industrial use papers	1412	888.87	121.21	13.64%	-		-	
Fuels and lubricants etc.		589,861.70	7,596.04	1.29%	_		_	
Unspecified at family level		9,551.15		112070	_		_	
Fuels	1510	576,465.59	7,406.57	1.28%				
Gaseous fuels and additives	1511	573.90	49.22	8.58%	_		_	
Lubricants and oils and greases and	1512		140.24	4.29%	-			
	1312	3,271.06 4,659.57		1.73%	-		-	
Mining and well drilling equipment	0040		80.45		-		•	
Mining and quarrying machinery and	2010	2,245.34	4.37	0.19%	-		-	
Well drilling and operation equipme	2011	1,076.66	73.68	6.84%	-		-	
Oil and gas drilling and exploratio	2012	1,284.00	-		-		-	
Oil and gas operating and productio	2014	53.57	2.40	4.49%	-		-	
Farming, fishing equipment		39,964.17	89.49	0.22%	-		-	
Agricultural and forestry and lands	2110	33,917.90	89.49	0.26%	-		-	
Fishing and aquaculture equipment	2111	6,046.27	-		-		-	
Building and construction machinery		8,643.38	227.40	2.63%	-		-	
Unspecified at family level		2,895.63	-		-		-	
Heavy construction machinery and eq	2210	5,747.75	227.40	3.96%	-		-	
Industrial manufacturing machinery		13,384.46	744.20	5.56%				
Unspecified at family level		159.70	-		-		-	
Raw materials processing machinery	2310	2,339.02	409.42	17.50%	-		_	
Textile and fabric machinery and ac	2312	1,343.84	6.64	0.49%	-		-	
Lapidary machinery and equipment	2313	51.89	2.92	5.62%	-			
Leatherworking repairing machinery	2314	1,743.36	-	J.UL //	-		-	
Industrial process machinery and eq	2315	903.03	17.29	1.91%	-		-	
Foundry machines and equipment and	2316	27.39	11.02	40.22%	_		-	
Industrial food and beverage equipm	2318	1,529.63	27.20	1.78%	<u>-</u>		-	
Mixers and their parts and accessor	2319	1,529.63	-	1.7070	-		_	
Mass transfer equipment	2320	418.07	1.17	0.28%	-		-	
							-	
Electronic manufacturing machinery	2321	4.31	0.86	19.86%	-		-	
Sawmilling and lumber processing ma	2323	56.40	0.75	1.33%	-		-	
Metal cutting machinery and accesso	2324	952.08	91.83	9.64%	-		-	
Metal forming machinery and accesso	2325	1,049.87	9.07	0.86%	-		-	
Welding and soldering and brazing m	2327	440.76	166.06	37.68%	-		-	
Metal treatment machinery	2328	47.86	-		-		-	
Industrial machine tools	2329	2,111.36	-		-		-	
Wire machinery and equipment	2330	105.82			-		-	
Material handling machinery		73,549.32	2,872.98	3.91%	-		-	
Unspecified at family level		9,779.97	-		-		-	
Material handling machinery and equ	2410	12,764.47	1,127.47	8.83%	-		-	
Containers and storage	2411	33,147.96	1,027.88	3.10%	-		-	
Packaging materials	2412	4,835.04	198.15	4.10%	-		-	
Industrial refrigeration	2413	6,823.96	255.62	3.75%	-		_	
Packing supplies	2414	6.197.92	263.86	4.26%	-		-	
Motor vehicles and parts		373,728.80	1,645.72	0.44%	26.25	0.01%	-	
Unspecified at family level		44,507.11	-	J. 1770			-	
Motor vehicles	2510	283,816.91	665.41	0.23%	26.25	0.01%		
Marine transport	2511	4,873.18	-	0.2070	-	0.0170	-	
Railway and tramway machinery and e	2512	339.40						
. Williay and daniway machinery and C	2012	000.70			-			



Spend at family level (Thousand USD)	Family	Total	UNRWA	%	UNU	%	UNV	%
Aircraft	2513	250.72	-		-		-	
Spacecraft	2515	0.79	0.79	100.00%	-		-	
Non motorized cycles	2516	946.23	- 022.22	2.670/	-		-	
Transportation components and syste Vehicle bodies and trailers	2517 2518	34,571.66 1,366.60	923.32 41.75	2.67% 3.06%	-		-	
Transportation services equipment	2519	3,046.73	14.44	0.47%	-		-	
Aerospace systems and components an	2520	9.47	-		-		-	
Power generation machinery		121,006.93	1,936.03	1.60%	3.47	0.00%	-	
Unspecified at family level Power sources	2610	3.59	207.38	0.050/	-		-	
Batteries and generators and kineti	2610	24,359.32 55.828.49	1,610.07	0.85% 2.88%	-		-	
Electrical wire and cable and harne	2612	9,549.62	108.49	1.14%	3.47	0.04%	_	
Power generation	2613	29,652.26	9.68	0.03%	-		-	
Atomic and nuclear energy machinery	2614	1,613.66	0.41	0.03%	-		-	
Tools and general machinery		113,917.45	509.50	0.45%	-		0.07	0.00%
Unspecified at family level Hand tools	2711	91,029.25 21,568.71	505.43	2.34%	-		0.07	0.00%
Hydraulic machinery and equipment	2712	733.79	3.55	0.48%	-		-	0.0070
Pneumatic machinery and equipment	2713	99.29	0.51	0.51%	-		-	
Automotive specialty tools	2714	486.40	-		-		-	
Structures, construction components		197,255.78	904.25	0.46%	205.50	0.10%	15.13	0.01%
Unspecified at family level Structural components and basic sha	3010	86,660.48 7,847.39	86.02	1.10%	-		-	
Concrete and cement and plaster	3010	8,280.84	97.18	1.17%	-		-	
Roads and landscape	3012	6,096.48	19.33	0.32%	-		-	
Structural building products	3013	16,267.37	134.67	0.83%	198.23	1.22%	15.13	0.09%
Insulation	3014	434.72	-		-		-	
Exterior finishing materials	3015 3016	7,808.69	2.63	0.03%	- 7.07	0.270/	-	
Interior finishing materials Doors and windows and glass	3016	1,966.43 1,104.29	318.04 48.19	16.17% 4.36%	7.27 -	0.37%	-	
Plumbing fixtures	3018	832.45	18.91	2.27%	-		-	
Construction and maintenance suppor	3019	2,027.18	19.81	0.98%	-		-	
Portable Structure Building Compone	3024	4,274.46	-		-		-	
Structural materials	3026	53.654.99	159.48	0.30%	-		-	
Manufacturing components Unspecified at family level		15,437.19 0.22	289.12	1.87%	<u>-</u>		•	
Forgings	3113	1.21	1.21	100.00%	-		<u>-</u>	
Rope and chain and cable and wire a	3115	3,980.70	25.21	0.63%	-		-	
Hardware	3116	8,295.96	42.60	0.51%	-		-	
Bearings and bushings and wheels an	3117	40.54	30.35	74.88%	-		-	
Packings glands boots and covers	3118	0.18	0.18	100.00%	-		-	
Grinding and polishing and smoothin Adhesives and sealants	3119 3120	9.40 227.81	5.43 72.91	57.76% 32.00%	-		-	
Paints and primers and finishes	3120	859.19	82.43	9.59%	-		-	
Industrial optics	3124	8.50	5.83	68.63%	-		-	
Pneumatic and hydraulic and electri	3125	1,910.80	1.02	0.05%	-		-	
Housings and cabinets and casings	3126	41.07	-		-		-	
Stampings and sheet components	3128	0.89	-		-		-	
Fabricated sheet assemblies	3134 3138	7.53 2.47	- 1.49	60.36%	-		-	
Magnets and magnetic materials Machinings	3139	0.37	1.49	00.30%	-		-	
Gaskets	3140	17.00	17.00	100.00%	<u>-</u>		-	
Seals	3141	33.36	3.46	10.36%	-		-	
Electronic components		3,513.61	72.00	2.05%	-		-	
Printed circuits and integrated cir	3210	535.03	39.86	7.45%	-		-	
Discrete semiconductor devices Passive discrete components	3211 3212	1.33	1.33 11.28	100.00% 4.14%	-		-	
Electronic hardware and component p	3212	272.25 2,511.34	4.33	0.17%	-		-	
Automation control devices and comp	3215	193.66	15.20	7.85%	-		-	
Electrical systems components		73,220.68	694.87	0.95%	3.12	0.00%	18.01	0.02%
Unspecified at family level		1.58	-		-			
Lamps and lightbulbs and lamp compo	3910 3911	33,510.72	30.27	0.09% 1.99%	-		12.55	0.04%
Lighting Fixtures and Accessories Electrical equipment and components	3912	7,173.61 31,751.63	142.82 520.65	1.99%	- 3.12	0.01%	- 5.29	0.02%
Electrical wire management devices	3913	783.15	1.13	0.14%	-	0.0170	0.17	0.02%
Distribution equipment		35,297.91	1,113.54	3.15%	-		-	
Unspecified at family level		0.31	·		-		-	
Heating and ventilation and air cir	4010	13,636.07	619.18	4.54%	-		-	
Fluid and gas distribution Industrial pumps and compressors	4014 4015	691.87 12,788.47	25.51 321.75	3.69% 2.52%	-		-	
Industrial filtering and purificati	4016	3,607.07	87.78	2.43%	-		-	
Pipe piping and pipe fittings	4017	4,517.07	34.35	0.76%	-		-	
Tubes tubing and tube fittings	4018	57.05	24.96	43.75%				
Laboratory and testing equipment		113,017.80	2,771.82	2.45%	24.69	0.02%	-	
Unspecified at family level	4110	20,107.68	- 204.40	0.000/	-	0.000/	-	
Laboratory and scientific equipment Measuring and observing and testing	4110 4111	42,425.30 36,091.52	294.49 2,220.33	0.69% 6.15%	24.69	0.06%	-	
Laboratory supplies and fixtures	4111	14.393.29	2,220.33 257.01	1.79%	-		-	
Medical equipment	· · · · ·	615,732.11	3,738.84	0.61%	-		-	
Unspecified at family level	4.2e	271,504.75	-		-		-	
Veterinary equipment and supplies	4212	3,752.45	3.06	0.08%	-		-	
Medical apparel and textiles	4213	1,115.55	97.84	8.77%	-		-	
Patient care and treatment products Dental equipment and supplies	4214 4215	49,625.49 774.57	790.91 757.24	1.59% 97.76%	- -		-	
Dialysis equipment and supplies	4216	0.94	0.94	100.00%	-		-	
,		0.07	0.07					



Chand at family lavel /They and USD)	Family	Total	LINDWA	0/	UNU	0/	UNV	0/
Spend at family level (Thousand USD)	Family	Total	UNRWA	%	UNU	%	UNV	%
Mobile medical services products	4040	76,320.91	44.09	0.06%	-		-	
Patient exam and monitoring product	4218	18,495.91	459.99	2.49%	-		-	
Medical facility products	4219	18,566.44	161.86	0.87%	-		-	
Medical diagnostic imaging and nucl	4220	3,439.35	354.29	10.30%	-		-	
Independent living aids for the phy	4221	13,529.71	32.33	0.24%	-		-	
Intravenous and arterial administra	4222	189.31	8.44	4.46%	-		-	
Clinical nutrition	4223	151,073.34	0.35	0.00%	-		-	
Orthopedic and prosthetic and sport	4224	211.85	3.75	1.77%	-		-	
Physical and occupational therapy a	4225	5.04	5.01	99.40%	-		-	
Postmortem and mortuary equipment a	4226	38.21	0.23	0.61%	-		-	
Respiratory and anesthesia and resu	4227	3,081.43	5.32	0.17%	-		-	
Medical cleaning and sterilization	4228	1,474.50	671.59	45.55%	-		-	
Surgical products	4229	1,086.03	27.05	2.49%	-		-	
Medical training and education supp	4230	1,023.61	183.52	17.93%	-		-	
Wound care products	4231	422.73	131.04	31.00%	-		-	
IT and communications equipment		458,930.92	7,004.15	1.53%	396.08	0.09%	529.12	0.12%
Unspecified at family level		51,903.44	-		7.37	0.01%	-	
Communications Devices and Accessor	4319	21,128.09	276.47	1.31%	3.41	0.02%	17.21	0.08%
Components for information technolo	4320	24,208.98	144.95	0.60%	86.36	0.36%	-	
Computer Equipment and Accessories	4321	196,122.15	4,855.59	2.48%	173.43	0.09%	227.32	0.12%
Data Voice or Multimedia Network Eq	4322	101,422.09	554.99	0.55%	18.98	0.02%	266.20	0.26%
Software	4323	64,146.16	1,172.14	1.83%	106.54	0.17%	18.39	0.03%
Office equipment		157,379.21	2,137.46	1.36%	1.49	0.00%	4.94	0.00%
Unspecified at family level		28,656.02	<u> </u>	_	-	•	-	
Office machines and their supplies	4410	84,148.09	1,299.76	1.54%	0.23	0.00%	_	
Office and desk accessories	4411	10,702.82	131.10	1.22%	-		4.94	0.05%
Office supplies	4412	33,872.28	706.60	2.09%	1.27	0.00%	-	0.0070
Printing, photo and AV equipment	1112	16,408.01	659.63	4.02%	4.79	0.03%	272.50	1.66%
Unspecified at family level		24.27	000.00	T.UZ /0	4.19	0.0070	21 Z.30 -	1.00/0
Printing and publishing equipment	4510	2,613.63	78.33	3.00%	-		-	
Audio and visual presentation and c	4510	9,382.16	365.84	3.90%	4.79	0.05%	272.50	2.90%
	4512		188.47		4.79	0.05%	212.50	2.90%
Photographic or filming or video eq		4,024.22		4.68%			-	
Photographic and recording media	4513	345.78	18.03	5.22%	-		-	
Photographic filmmaking supplies	4514	17.95	8.96	49.89%	-	0.01%	0.00	0.000/
Security and safety equipment		71,568.55	495.67	0.69%	4.99	0.01%	3.00	0.00%
Unspecified at family level	1010	75.75	-	0.050/	-		-	
Light weapons and ammunition	4610	8,744.01	4.67	0.05%	-		-	
Rockets and subsystems	4613	13.39	-		-		-	
Law enforcement	4615	12,429.07	141.46	1.14%	-		3.00	0.02%
Public safety and control	4616	452.17	0.64	0.14%	-		-	
Security surveillance and detection	4617	17,552.48	49.52	0.28%	4.99	0.03%	-	
Personal safety and protection	4618	8,350.64	275.63	3.30%	-		-	
Fire protection	4619	3,024.14	23.76	0.79%	-		-	
Defense and law enforcement and sec	4620	12,513.71	-		-		-	
Workplace safety equipment and supp	4621	1,290.22	-		-		-	
Military weapon and ammunition disa	4622	7,122.98	_		-		-	
Cleaning equipment		28,313.84	324.48	1.15%	6.47	0.02%	8.48	0.03%
Unspecified at family level		48.12	-		-		-	
Water and wastewater treatment supp	4710	22,569.12	49.15	0.22%	-		-	
Industrial laundry and dry cleaning	4711	388.45	11.76	3.03%	-		-	
Janitorial equipment	4712	1,748.88	69.56	3.98%	2.14	0.12%	8.48	0.48%
Cleaning and janitorial supplies	4713	3,559.26	194.01	5.45%	4.33	0.12%	-	
Services industry equipment		13,840.49	125.37	0.91%			14.72	0.11%
Institutional food services equipme	4810	13,562.49	85.57	0.63%	_		14.72	0.11%
Vending machines	4811	39.96	39.80	99.60%	_		-	
Funeral equipment and materials	4813	238.04	-		-		-	
Sports and recreational equipment	.0.0	170,462.56	394.03	0.23%	-		0.13	0.00%
Unspecified at family level		3.94	-	0.2070	_		-	0.0070
Collectibles and awards	4910	2,029.89	40.52	2.00%	-		-	
Camping and outdoor equipment and a	4912	164,067.13	26.72	0.02%	-		0.13	0.00%
Fishing and hunting equipment	4913	17.06	-	J.UZ /U			-	5.0070
Winter sports equipment	4915	36.13	-		_		-	
Field and court sports equipment	4916	488.29	167.76	34.36%	-			
Gymnastics and boxing equipment	4917	107.18	15.74	14.68%	-		-	
Target and table games and equipmen	4917	97.95	53.39	54.51%	-		-	
	4918				-		-	
Fitness equipment	4920	998.67	5.43 2.77	0.54%			-	
Other sports		77.95		3.56%	-		-	
Sports equipment and accessories	4922	2,528.10	77.24	3.06%	-		-	
Recreation and playground and swimm	4924	10.28	4.45	43.34%				
Food and beverage products		1,891,217.08	75,386.59	3.99%	•		-	
Unspecified at family level	E040	1,361,183.19	-	0.400/	-		-	
Nuts and seeds	5010	1,268.24	2.35	0.19%	-		-	
Meat and poultry products	5011	974.84	743.82	76.30%	-		-	
Seafood	5012	8,543.14	6,810.28	79.72%	-		-	
Dairy products and eggs	5013	13,197.83	12,986.90	98.40%	-		-	
Edible oils and fats	5015	8,598.83	8,462.80	98.42%	-		-	
Chocolate and sugars and sweeteners	5016	3,663.88	3,499.89	95.52%	-		-	
Seasonings and preservatives	5017	35.79	15.02	41.98%	-		-	
Bread and bakery products	5018	4,099.17	233.06	5.69%	-		-	
Prepared and preserved foods	5019	443,400.63	870.25	0.20%	-		-	
Beverages	5020	3,050.57	326.16	10.69%	-		-	
Tobacco and smoking products and su	5021	12.23	-		-		-	
Cereal and pulse products	5022	32,506.24	31,696.06	97.51%	-		-	
Fresh fruits	5030	163.88	126.46	77.17%	-		-	
Dried fruit	5032	16.46	-		-		-	

Spend at family level (Thousand USD)	Family	Total _	UNRWA	%	UNU	<u></u>	UNV	%
Dried organic fruit	5033	0.18	-		-		-	
Canned or jarred fruit	5036	19.45	-		-		-	
Canned or jarred organic fruit	5037	39.56	-		-		-	
Fresh fruit purees	5038	1.30	-		-		-	
Fresh vegetables	5040	2,953.94	2,929.32	99.17%	-		-	
Organic fresh vegetables	5041	11.37	-		-		-	
Dried vegetables	5042	6,372.55	6,359.47	99.79%	-		-	
Canned or jarred vegetables	5046	361.90	322.64	89.15%	-		-	
Canned or jarred organic vegetables	5047	32.26	-		-		-	
Nutritional supplements	5050	709.64	2.10	0.30%	_		-	
Pharmaceuticals, contraceptives, vaccines		2,832,451.84	18,424.20	0.65%	_		_	
Unspecified at family level	•	1,897,084.90	-	0.0070	_		_	
Amebicides and trichomonacides and	5110	140,208,70	1,680.60	1.20%	_		_	
Antiarrythmics and antianginals and	5112	1,039.55	353.23	33.98%	_		_	
Hematolic drugs	5113	3,415.26	2,044.86	59.87%				
Central nervous system drugs	5114	1,749.82	1,088.96	62.23%	_		-	
Autonomic nervous system drugs	5114			100.00%	-		-	
		53.78	53.78		-		-	
Drugs affecting the respiratory tra	5116	567.83	452.29	79.65%	-		-	
Drugs affecting the gastrointestina	5117	834.77	762.12	91.30%	-		-	
Hormones and hormone antagonists	5118	37,925.13	4,434.80	11.69%	-		-	
Agents affecting water and electrol	5119	2,999.54	873.86	29.13%	-		-	
Immunomodulating drugs	5120	612,146.00	364.31	0.06%	-		-	
Drugs affecting the ears, eye, nose	5124	865.68	594.77	68.71%	-		-	
Adrenergic blocking agents	5126	184.24	184.24	100.00%	-		-	
Anaesthetic drugs and related adjun	5127	174.47	2.66	1.53%	-		-	
Antibacterials	5128	5,557.04	1,418.80	25.53%	-		-	
Antidepressants	5129	4.31	4.31	100.00%	-		-	
Antifungal drugs	5130	464.47	314.75	67.76%	-		-	
Antihistamines or H1 blockers	5131	541.96	535.22	98.76%	-		-	
Antihyperlipidemic and hypocholeste	5132	490.69	490.69	100.00%	-		-	
Antipsychotics	5133	0.02	0.02	100.00%	_		-	
Antiviral drugs	5134	40,084.26	-		_		-	
Estrogens and progestins and intern	5135	76,909.36	_		_		_	
Controlled substance analgesics	5137	12.41	3.59	28.93%	_		_	
Nonsteroidal anti inflammatory drug	5138	663.65	662.46	99.82%	_		_	
Sympathomimetic or adrenergic drugs	5139	337.58	335.11	99.27%			_	
Tranquilizers and antimanic and ant	5140	1.68	1.68	100.00%	-		-	
Corticosteroids	5142	173.99	173.46	99.70%	-		-	
					-		-	
Antihypertensive drugs	5143	7,604.33	1,542.91	20.29%	-		-	
Radiopharmaceuticals and contrast m	5144	222.95	-	50.000/	-		-	
Anthelmintics	5145	99.66	50.72	50.89%	-		-	
Antiseptics	5147	33.82	-	2.070/				2 2 424
Domestic appliances and electronics		130,116.42	867.27	0.67%	3.44	0.00%	50.98	0.04%
Unspecified at family level		2,940.64	-		-		-	
Floor coverings	5210	2,031.24	0.12	0.01%	-		4.01	0.20%
Bedclothes and table and kitchen li	5212	79,574.41	400.14	0.50%	-		-	
Window treatments	5213	654.97	60.40	9.22%	2.11	0.32%	11.95	1.82%
Domestic appliances	5214	2,785.40	142.84	5.13%	1.33	0.05%	-	
Domestic kitchenware and kitchen su	5215	29,054.57	37.21	0.13%	-		-	
Consumer electronics	5216	13,075.19	226.56	1.73%	-		35.03	0.27%
Apparel, luggage and personal care		133,303.03	1,492.49	1.12%				
Unspecified at family level		51,445.52			-		-	
Clothing	5310	29,783.56	695.68	2.34%	-		-	
Footwear	5311	2,443.26	165.67	6.78%	-		-	
Luggage and handbags and packs and	5312	177.36	13.35	7.53%	_		_	
Personal care products	5313	49,448.19	615.10	1.24%	-		-	
Sewing supplies and accessories	5314	5.13	2.70	52.53%	<u> </u>		-	
Timepieces, jewelry and gemstones	0017	76.27	1.61	2.11%	-			
Unspecified at family level		60.64	1.61	2.11/0	-			
Timepieces	5411	15.63	- 1.61	10.27%	-		-	
	J+11					0.029/		0.06%
Published products		90,526.99	4,125.58	4.56%	15.12	0.02%	53.68	0.06%
Unspecified at family level	FF40	54,802.70	4 000 04	44.4407	-	0.050/	-	0.4001
Printed media	5510	28,968.94	4,088.01	14.11%	15.12	0.05%	53.68	0.19%
Electronic reference material	5511	1,033.91	0.91	0.09%	-		-	
Signage and accessories	5512	5,721.44	36.66	0.64%	-			
Furniture		92,147.19	3,271.92	3.55%	22.54	0.02%	397.01	0.43%
Unspecified at family level		361.55	-		2.03	0.56%	-	
Accommodation furniture	5610	75,811.31	1,440.00	1.90%	14.67	0.02%	397.01	0.52%
Commercial and industrial furniture	5611	13,962.64	497.10	3.56%	5.84	0.04%	-	
Classroom and instructional and ins	5612	1,967.79	1,333.83	67.78%	-		-	
Merchandising furniture and accesso	5613	25.18	-		-		-	
		18.73	0.99	5.28%	-		-	
Decorative adornments	5614				_		-	
Decorative adornments Musical instruments and arts and crafts	5614	96,291.68	275.40	0.29%				
	5614		275.40 -	0.29%	-		-	
Musical instruments and arts and crafts	6010	96,291.68 83,224.02		0.29%	-		-	
Musical instruments and arts and crafts Unspecified at family level Developmental and professional teac	6010	96,291.68 83,224.02 9,569.22	- 94.72	0.99%			- - -	
Musical instruments and arts and crafts Unspecified at family level Developmental and professional teac Arts and crafts equipment and acces	6010 6012	96,291.68 83,224.02 9,569.22 162.64	94.72 87.50	0.99% 53.80%			- - -	
Musical instruments and arts and crafts Unspecified at family level Developmental and professional teac Arts and crafts equipment and acces Musical Instruments and parts and a	6010 6012 6013	96,291.68 83,224.02 9,569.22 162.64 3,243.52	94.72 87.50 44.05	0.99% 53.80% 1.36%			- - - -	
Musical instruments and arts and crafts Unspecified at family level Developmental and professional teac Arts and crafts equipment and acces Musical Instruments and parts and a Toys and games	6010 6012	96,291.68 83,224.02 9,569.22 162.64 3,243.52 92.28	94.72 87.50 44.05 49.14	0.99% 53.80%	- - -		- - - - -	
Musical instruments and arts and crafts Unspecified at family level Developmental and professional teac Arts and crafts equipment and acces Musical Instruments and parts and a Toys and games Financial instruments products	6010 6012 6013 6014	96,291.68 83,224.02 9,569.22 162.64 3,243.52 92.28 2,766.30	94.72 87.50 44.05 49.14	0.99% 53.80% 1.36%	- - - -		-	
Musical instruments and arts and crafts Unspecified at family level Developmental and professional teac Arts and crafts equipment and acces Musical Instruments and parts and a Toys and games Financial instruments products Bank offered products	6010 6012 6013 6014	96,291.68 83,224.02 9,569.22 162.64 3,243.52 92.28 2,766.30 0.58	94.72 87.50 44.05 49.14	0.99% 53.80% 1.36%	- - - -		-	
Musical instruments and arts and crafts Unspecified at family level Developmental and professional teac Arts and crafts equipment and acces Musical Instruments and parts and a Toys and games Financial instruments products Bank offered products Securities	6010 6012 6013 6014 6410 6411	96,291.68 83,224.02 9,569.22 162.64 3,243.52 92.28 2,766.30 0.58 8.47	94.72 87.50 44.05 49.14 -	0.99% 53.80% 1.36%	- - - -		-	
Musical instruments and arts and crafts Unspecified at family level Developmental and professional teac Arts and crafts equipment and acces Musical Instruments and parts and a Toys and games Financial instruments products Bank offered products	6010 6012 6013 6014	96,291.68 83,224.02 9,569.22 162.64 3,243.52 92.28 2,766.30 0.58	94.72 87.50 44.05 49.14	0.99% 53.80% 1.36%	- - - -		-	



0	E a see than	Tetal	LINIDIALA	0/	LINILI	0/	LINDY	0/
Spend at family level (Thousand USD)	Family	Total	UNRWA	%	UNU	%	UNV	%
Farming, fishing, forestry services		31,759.11	-		-		-	
Unspecified at family level		79.22	-		-		-	
Fisheries and aquaculture	7010	1,197.66	_		-		_	
Horticulture	7011	5,472.71	_		_		_	
Livestock services	7012	2,149.07						
	7012		-		-		_	
Land and soil preparation and manag		651.31	-		-		-	
Crop production and management and	7014	3,374.14	-		-		-	
Forestry	7015	1,409.60	-		-		-	
Wildlife and flora	7016	583.75	-		-		-	
Water resources development and ove	7017	16,841.64	-		-		_	
Mining, oil and gas services		2,392.55	_		_		_	
Mining services	7110						-	
		206.14	-		-		-	
Oil and gas exploration services	7111	79.38	-		-		-	
Well drilling and construction serv	7112	2,092.11	-		-		-	
Oil and gas data management and pro	7115	13.40	-		-		-	
Oil and gas well project management	7116	1.53	-		_		_	
Building and maintenance services		1,185,471.98	73,480.96	6.20%	169.63	0.01%	17.10	0.00%
			13,400.30	0.20 /8	105.05	0.01/6	- 17.10	0.00 /6
Unspecified at family level	7040	296,089.54	-	7.040/	-	0.050/		0.000/
Building and facility maintenance a	7210	328,446.83	26,073.25	7.94%	169.63	0.05%	4.38	0.00%
Residential building construction s	7211	22,039.85	17,613.47	79.92%	-		-	
Nonresidential building constructio	7212	313,677.06	28,352.18	9.04%	-		-	
Heavy construction services	7214	91,776.21	230.54	0.25%	-		_	
Specialized trade construction and	7215	133,442.50	1,211.52	0.91%			12.72	0.01%
	7213		1,211.02	0.9170	-			
Industrial manufacturing services		53,123.60	•		-		2.23	0.00%
Unspecified at family level		65.42	-		-		-	
Plastic and chemical industries	7310	43.26	-		-		-	
Wood and paper industries	7311	35.53	-		-		-	
Food and beverage industries	7313	859.50	_		_		_	
Fibers and textiles and fabric indu	7314	133.88						
			-		-		-	0.040/
Manufacturing support services	7315	27,308.35	-		-		2.23	0.01%
Machinery and transport equipment m	7316	19.03	-		-		-	
Manufacture of electrical goods and	7317	4.39	-		-		-	
Machining and processing services	7318	24,654.23	-		_		-	
Industrial cleaning services		96,211.86	1,560.99	1.62%	38.81	0.04%	_	1
Unspecified at family level		10,21	1,000.00	1.02 /0	00.01	0.0-7/0		
	7040		04.47	0.000/	-		_	
Decontamination services	7610	1,382.77	91.47	6.62%			-	
Cleaning and janitorial services	7611	80,843.89	551.31	0.68%	38.81	0.05%	-	
Refuse disposal and treatment	7612	12,821.47	918.20	7.16%	-		-	
Toxic and hazardous waste cleanup	7613	1,153.52	_		_		-	
Environmental services		65,151.27	_		4.03	0.01%	_	1
Unspecified at family level		77.23				0.0170		
	7740		-			0.040/	-	
Environmental management	7710	43,840.28	-		4.03	0.01%	-	
Environmental protection	7711	19,273.27	-		-		-	
Pollution tracking and monitoring a	7712	1,804.28	-		-		-	
Pollutants tracking and monitoring	7713	146.72	-		_		-	
Environmental laboratory services	7714	9.48	_		_			
	7717	2,407,901.97	10,769.03	0.45%	2.424.07	0.10%	1,183.68	0.05%
Transportation, storage, mail services			10,769.03	0.45%	2,431.07	0.10%	1,183.68	0.05%
Unspecified at family level		191,754.85	-		-		-	
Mail and cargo transport	7810	1,009,705.06	1,725.79	0.17%	29.24	0.00%	606.57	0.06%
Passenger transport	7811	793,817.82	1,398.08	0.18%	2,398.63	0.30%	577.10	0.07%
Material packing and handling	7812	43,117.39	99.32	0.23%	-		-	
Storage	7813	77,174.62	3,946.64	5.11%	_		_	
Transport services	7814		3,452.90	1.34%	3.20	0.00%	0.01	0.00%
		257,489.12			3.20	0.00%	0.01	0.00%
Transportation repair or maintenanc	7818	34,843.11	146.29	0.42%	-		-	
Management and admin services		1,667,639.19	13,927.35	0.84%	943.83	0.06%	3,562.60	0.21%
Unspecified at family level		283,397.63	-		-		-	
Management advisory services	8010	288,617.84	4,087.17	1.42%	2.15	0.00%	-	
Human resources services	8011	78,902.03	0.53	0.00%	107.64	0.14%	72.10	0.09%
	8012			3.02%	107.04	0.1470		0.0070
Legal services		4,756.29	143.62		-	0.400/	- 74.50	0.000/
Real estate services	8013	342,778.23	3,493.61	1.02%	639.02	0.19%	71.53	0.02%
Marketing and distribution	8014	102,998.51	1.15	0.00%	-		0.08	0.00%
Trade policy and services	8015	7,022.87	5,872.81	83.62%	-		-	
Business administration services	8016	551,348.80	328.45	0.06%	195.02	0.04%	3,418.89	0.62%
Public relations and professional c	8017	7,816.99	-		-		-	
Engineering and research services	0011	998,102.93	3,835.29	0.38%	250.22	0.03%	1,063.99	0.11%
			3,033.23	0.30 /6	230.22	0.03 /6	· · · · · · · · · · · · · · · · · · ·	0.11/6
Unspecified at family level	0.1.16	111,735.76	-	0.0101	-		-	
Professional engineering services	8110	345,892.45	23.55	0.01%	-		-	
Computer services	8111	339,763.39	2,409.15	0.71%	250.22	0.07%	967.49	0.28%
Economics	8112	3,306.51	_		_		_	
Statistics	8113	14,000.08	-		_		-	
Manufacturing technologies	8114	31,705.06	722.65	2.28%	- 		_	
			722.00	2.2070	-		-	
Earth science services	8115	3,630.24			-		-	
Information Technology Service Deli	8116	145,143.14	679.94	0.47%	-		96.50	0.07%
Biological science services	8117	2,926.31	-		-		-	
Editorial, design, graphic services		232,418.49	1,748.14	0.75%	460.93	0.20%	304.01	0.13%
Unspecified at family level		42,685.66	-		-		-	
Advertising	8210	8,931.13	230.90	2.59%			133.18	1.49%
		· ·			70.04	0.08%		
Writing and translations	8211	98,833.24	68.24	0.07%	76.81		27.27	0.03%
Reproduction services	8212	61,317.45	972.39	1.59%	331.89	0.54%	88.29	0.14%
Photographic services	8213	6,088.30	380.19	6.24%	52.23	0.86%	-	
Graphic design	8214	14,008.37	96.42	0.69%	-		55.27	0.39%
Professional artists and performers	8215	554.35	-		-		-	
Public sector related services		177,630.70	821.48	0.46%	536.54	0.30%	94.04	0.05%
				0.40 /6		0.30 /6		0.05/6
Unspecified at family level	0010	90.06	-	0.0101	-	0.5004	-	
Utilities	8310	88,048.90	565.19	0.64%	469.22	0.53%	-	



Spend at family level (Thousand USD)	Family	Total	UNRWA	%	UNU	%	UNV	%
Telecommunications media services	8311	73,284.41	157.37	0.21%	67.32	0.09%	94.04	0.13%
Information services	8312	16,207.33	98.93	0.61%	-	0.0970	34.04	0.1370
Financial and insurance services	0312		8,980.08	4.44%	103.37	0.05%	16.25	0.01%
		202,415.66	0,900.00	4.4470	103.37	0.05%	10.23	0.01%
Unspecified at family level	0.440	23,909.39	-		-		-	
Development finance	8410	49,108.25	-	0.000/	-	0.040/	-	0.000/
Accounting and bookkeeping services	8411	38,404.14	1,005.06	2.62%	16.58	0.04%	0.00	0.00%
Banking and investment	8412	28,171.04	69.01	0.24%	1.15	0.00%	-	
Insurance and retirement services	8413	62,498.52	7,906.01	12.65%	85.64	0.14%	16.25	0.03%
Credit agencies	8414	324.32	-		-		-	
Healthcare services		478,362.89	9,214.36	1.93%	0.15	0.00%	-	
Unspecified at family level		1,409.84	-		-		-	
Comprehensive health services	8510	444,150.32	9,083.93	2.05%	0.15	0.00%	-	
Disease prevention and control	8511	5,290.95	-		-		-	
Medical practice	8512	23,467.81	64.43	0.27%	-		-	
Medical science research and experi	8513	879.88	-		_		_	
Food and nutrition services	8515	2,766.24	_		_		_	
Medical Surgical Equipment Maintena	8516	305.39	66.00	21.61%	_		_	
Death and dying support services	8517	81.59	00.00	21.0170	_		-	
	8521	10.44	-		-		-	
Diagnoses of infectious and parasit			-		-		-	
Diagnoses of diseases of the muscul	8537	0.43	4 000 00	0.770/	=	0.040/	405.50	0.000/
Education and training services		174,733.74	1,338.62	0.77%	588.81	0.34%	107.78	0.06%
Unspecified at family level		9,345.89	-		588.81	6.30%	-	
Vocational training	8610	104,235.73	1,173.01	1.13%	-		107.78	0.10%
Alternative educational systems	8611	3,275.93	-		-		-	
Educational institutions	8612	1,090.71	-		-		-	
Specialized educational services	8613	43,760.81	165.61	0.38%	-		-	
Educational facilities	8614	13,024.67	-		-		-	
Travel, food and lodging		265,967.52	1,655.46	0.62%	4.08	0.00%	577.76	0.22%
Unspecified at family level		39,073.70	-	0.0270	-	0.007		0
Restaurants and catering	9010	37,893.50	148.48	0.39%	_		61.63	0.16%
Hotels and lodging and meeting faci	9011	132,490.21	312.32	0.24%	4.08	0.00%	326.18	0.25%
Travel facilitation	9012	55,095.82	103.74	0.24%	4.00	0.0070	189.95	0.23%
			103.74	0.1970			109.95	0.34 %
Performing arts	9013	5.25	-		-		-	
Commercial sports	9014	55.43	-		-		-	
Entertainment services	9015	1,353.61	1,090.93	80.59%			-	
Personal and domestic services		2,032.94	277.40	13.65%	-		-	
Unspecified at family level		0.99	-		-		-	
Personal appearance	9110	31.71	29.36	92.59%	-		-	
Domestic and personal assistance	9111	2,000.24	248.04	12.40%	-		-	
Public order and security services		513,287.39	318.54	0.06%	1,108.98	0.22%		
Unspecified at family level		25,035.97	-		_		_	
Public order and safety	9210	9,079.72	-		-		-	
Military services and national defe	9211	122,869.14	_		_		_	
Security and personal safety	9212	356,302.56	318.54	0.09%	1,108.98	0.31%	_	
Politics and civic affairs services	9212	240,768.64	3,608.22	1.50%	4.53	0.00%	49.42	0.02%
			3,606.22	1.50 /6	4.55	0.00 /6	45.42	0.02 /0
Unspecified at family level	0040	1,655.45	-		-		-	
Political systems and institutions	9310	553.03	-		-		-	
Socio political conditions	9311	1,119.00	-		-		-	
International relations	9312	55,400.89	-		-		-	
Humanitarian aid and relief	9313	89,365.08	-		-		-	
Community and social services	9314	47,051.16	26.08	0.06%	4.53	0.01%	-	
Public administration and finance s	9315	42,121.94	3,582.14	8.50%	-		39.91	0.09%
Taxation	9316	919.60	-		-		-	
Trade policy and regulation	9317	2,582.49	-		-		9.51	0.37%
Organizations and clubs		17,936.73	_		-		-	
Unspecified at family level		78.50	_		_		-	
Work related organizations	9410	7,641.59	-		_		-	
Civic organizations and association	9413	10,216.64	_		-		-	
Land, building and structures	3 7 13	179,993.16	13,788.42	7.66%				
	0510		32.17	9.23%	-			
Land parcels	9510	348.53			-		-	
Permanent buildings and structures	9512	28,768.88	0.77	0.00%	-		-	
Portable buildings and structures	9513	19,516.05	-	10 (=0)	-		-	
Prefabricated buildings and structu	9514	131,359.69	13,755.48	10.47%	-		-	



Spend at family level (Thousand USD)	Family	Total	UNWTO	%	UPU	%	WFP	%
Live plant and animal material		98,196.63	-		-		225.68	0.23%
Unspecified at family level		921.95	-		-		-	
Live animals	1010	10,284.51	-		-		-	
Animal feed	1012	7,221.51	-		-		-	
Animal containment and habitats	1013	825.96	-		-		-	
Seeds and bulbs and seedlings and c	1015	43,867.21	-		-		-	
Floriculture and silviculture produ Fertilizers and plant nutrients and	1016 1017	1,690.95 9,598.25	-		-		- 199.25	2.08%
Pest control products	1017	23,772.78	-		-		26.43	0.11%
Live plants of high species or vari	1013	6.80	_		_		20.43	0.1170
Fresh cut floral bouquets	1034	6.70	_		-		-	
Mineral and textile materials		11,753.55	_		-		-	l.
Unspecified at family level		118.66	-		-		-	
Minerals and ores and metals	1110	135.91	-		-		-	
Earth and stone	1111	7,158.98	-		-		-	
Non edible plant and forestry produ	1112	3,813.19	-		-		-	
Non edible animal products	1113	42.63	-		-		-	
Fibers and threads and yarns Fabrics and leather materials	1115 1116	216.13 227.92	-		-		-	
Alloys	1117	40.12	-		-		-	
Chemicals	1117	6,121.91	_					
Unspecified at family level		1,224.27	-		_		-	
Explosive materials	1213	410.88	-		-		-	
Elements and gases	1214	1,437.33	-		-		-	
Additives	1216	2,494.95	-		-		-	
Colorants	1217	15.81	-		-		-	
Waxes and oils	1218	362.50	-		-		-	
Solvents	1219	3.90	-		-		-	
Compounds and mixtures	1235	172.05	-		-		-	
Pharmaceutical drug precursors	1236	0.23	-		-		-	
Resin, rubber, elastomeric material Unspecified at family level		377.45 2.42						
Rubber and elastomers	1310	0.65			-			
Resins and rosins and other resin d	1311	374.38	-		-		-	
Paper materials and products	1011	12,187.56	21.66	0.18%	59.31	0.49%	1,216.54	9.98%
Paper materials	1410	348.52	-		9.17	2.63%	315.72	90.59%
Paper products	1411	10,950.17	21.66	0.20%	16.91	0.15%	900.83	8.23%
Industrial use papers	1412	888.87	-		33.23	3.74%	-	
Fuels and lubricants etc.		589,861.70	-		186.19	0.03%	114,110.15	19.35%
Unspecified at family level		9,551.15	-		-		-	
Fuels	1510	576,465.59	-		186.19	0.03%	114,110.15	19.79%
Gaseous fuels and additives	1511	573.90	-		-		-	
Lubricants and oils and greases and	1512	3,271.06	-		-		-	40.400/
Mining and well drilling equipment	2010	4,659.57	-		-		613.09	13.16%
Mining and quarrying machinery and Well drilling and operation equipme	2010	2,245.34 1,076.66	-		-		2.70	0.25%
Oil and gas drilling and exploratio	2011	1,284.00	<u>-</u>		-		610.39	47.54%
Oil and gas operating and productio	2012	53.57	-		-		-	47.5470
Farming, fishing equipment	2011	39,964.17	_		-		3,814.67	9.55%
Agricultural and forestry and lands	2110	33,917.90	-		-		3,814.67	11.25%
Fishing and aquaculture equipment	2111	6,046.27	-		-		· -	
Building and construction machinery		8,643.38	-		-		4.59	0.05%
Unspecified at family level		2,895.63	-		-		-	
Heavy construction machinery and eq	2210	5,747.75	-		-		4.59	0.08%
Industrial manufacturing machinery		13,384.46	-		20.11	0.15%	-	
Unspecified at family level	0040	159.70	-		-		-	
Raw materials processing machinery	2310 2312	2,339.02	-		-		-	
Textile and fabric machinery and ac Lapidary machinery and equipment	2312	1,343.84 51.89	-		-		-	
Leatherworking repairing machinery	2314	1,743.36	-		_		_	
Industrial process machinery and eq	2315	903.03	-		20.11	2.23%	-	
Foundry machines and equipment and	2316	27.39	-		-		-	
Industrial food and beverage equipm	2318	1,529.63	-		-		-	
Mixers and their parts and accessor	2319	100.08	-		-		-	
Mass transfer equipment	2320	418.07	-		-		-	
Electronic manufacturing machinery	2321	4.31	-		-		-	
Sawmilling and lumber processing ma	2323	56.40	-		-		-	
Metal cutting machinery and accesso	2324	952.08	-		-		-	
Metal forming machinery and accesso	2325	1,049.87	-		-		-	
Welding and soldering and brazing m Metal treatment machinery	2327 2328	440.76 47.86	-		-		-	
Industrial machine tools	2328	2,111.36	-		-		-	
Wire machinery and equipment	2330	105.82	<u>-</u>				-	
Material handling machinery		73,549.32	9.10	0.01%	16.74	0.02%	15,867.38	21.57%
Unspecified at family level		9,779.97	-		-		-	
Material handling machinery and equ	2410	12,764.47	-		16.58	0.13%	7,510.09	58.84%
Containers and storage	2411	33,147.96	-		-		4,397.65	13.27%
Packaging materials	2412	4,835.04	9.10	0.19%	0.16	0.00%	3,644.03	75.37%
Industrial refrigeration	2413	6,823.96	-		-		30.72	0.45%
Packing supplies	2414	6.197.92	-		- 0.05	0.000/	284.88	4.60%
Motor vehicles and parts Unspecified at family level		373,728.80			0.25	0.00%	37,493.27	10.03%
Motor vehicles	2510	44,507.11 283,816.91	-		0.25	0.00%	29,846.55	10.52%
Marine transport	2510	4,873.18	-		-	0.0070	141.02	2.89%
Railway and tramway machinery and e	2512	339.40	-		-		30.51	8.99%
, , , , , , , , , , , , , , , , , , , ,								



0	Familia	T-4-1	LINDAGEO	0/	LIDII	0/	WED	0/
Spend at family level (Thousand USD)	Family	Total	UNWTO	%	UPU	%	WFP	%
Aircraft	2513	250.72	-		-		-	
Spacecraft	2515	0.79	-		-		74.04	7 570/
Non motorized cycles	2516	946.23	-		-		71.64	7.57%
Transportation components and syste	2517	34,571.66	-		-		7,348.22	21.26%
Vehicle bodies and trailers	2518	1,366.60	-		-		-	4.540/
Transportation services equipment	2519	3,046.73	-		-		45.87	1.51%
Aerospace systems and components an	2520	9.47	-		- 0.45	0.000/	9.47	100.00%
Power generation machinery		121,006.93	•		2.15	0.00%	2,948.34	2.44%
Unspecified at family level		3.59	-				-	
Power sources	2610	24,359.32	-		2.15	0.01%	-	E 000/
Batteries and generators and kineti	2611	55,828.49	-		-		2,948.34	5.28%
Electrical wire and cable and harne	2612	9,549.62	-		-		-	
Power generation	2613	29,652.26	-		-		-	
Atomic and nuclear energy machinery	2614	1,613.66	-		-			
Tools and general machinery		113,917.45	•		101.65	0.09%	-	
Unspecified at family level		91,029.25	-		-		-	
Hand tools	2711	21,568.71	-		101.65	0.47%	-	
Hydraulic machinery and equipment	2712	733.79	-		-		-	
Pneumatic machinery and equipment	2713	99.29	-		-		-	
Automotive specialty tools	2714	486.40	-		-		_	
Structures, construction components		197,255.78	0.07	0.00%	0.51	0.00%	871.83	0.44%
Unspecified at family level		86,660.48	-		-		-	
Structural components and basic sha	3010	7,847.39	-		-		558.49	7.12%
Concrete and cement and plaster	3011	8,280.84	-		-		-	
Roads and landscape	3012	6,096.48	-		-		-	
Structural building products	3013	16,267.37	0.07	0.00%	-		-	
Insulation	3014	434.72	-		_		200.12	46.03%
Exterior finishing materials	3015	7,808.69	-		-		113.22	1.45%
Interior finishing materials	3016	1,966.43	-		_			
Doors and windows and glass	3017	1,104.29	_		_		_	
Plumbing fixtures	3017	832.45	-		0.51	0.06%		
Construction and maintenance suppor	3019		-		0.51	0.00%	-	
		2,027.18	-		-		_	
Portable Structure Building Compone	3024	4,274.46	-		-		-	
Structural materials	3026	53.654.99	-		0.50	0.000/	-	
Manufacturing components		15,437.19	-		2.58	0.02%	•	
Unspecified at family level		0.22	-		-		-	
Forgings	3113	1.21	-		-		-	
Rope and chain and cable and wire a	3115	3,980.70	-		-		-	
Hardware	3116	8,295.96	-		2.58	0.03%	-	
Bearings and bushings and wheels an	3117	40.54	-		-		-	
Packings glands boots and covers	3118	0.18	-		-		-	
Grinding and polishing and smoothin	3119	9.40	-		-		-	
Adhesives and sealants	3120	227.81	-		-		-	
Paints and primers and finishes	3121	859.19	-		-		-	
Industrial optics	3124	8.50	-		-		-	
Pneumatic and hydraulic and electri	3125	1,910.80	-		-		-	
Housings and cabinets and casings	3126	41.07	-		-		-	
Stampings and sheet components	3128	0.89	-		-		-	
Fabricated sheet assemblies	3134	7.53	-		-		-	
Magnets and magnetic materials	3138	2.47	-		-		-	
Machinings	3139	0.37	-		-		-	
Gaskets	3140	17.00	-		-		-	
Seals	3141	33.36	_		_		_	
Electronic components		3,513.61	_		_		_	
Printed circuits and integrated cir	3210	535.03	-		_		_	
Discrete semiconductor devices	3211	1.33	-		_		_	
Passive discrete components	3212	272.25	_		_		-	
Electronic hardware and component p	3213	2,511.34	_		_		_	
Automation control devices and comp	3215	193.66	-		-		-	
Electrical systems components	0210	73,220.68	2.00	0.00%	230.08	0.31%	1,578.46	2.16%
Unspecified at family level		1.58	2.00 -	0.00 /6	230.06	0.51/6	1,570.40	2.10/0
Lamps and lightbulbs and lamp compo	3910	33,510.72	-		-		-	
				0.020/	-		-	
Lighting Fixtures and Accessories	3911	7,173.61	2.00	0.03%	-	0.700/	4 570 40	4.0704
Electrical equipment and components	3912	31,751.63	-		230.08	0.72%	1,578.46	4.97%
Electrical wire management devices	3913	783.15			4.00	0.049/	020-10	0.000/
Distribution equipment		35,297.91	-		1.82	0.01%	833.13	2.36%
Unspecified at family level	40.40	0.31	-		-		-	E 000
Heating and ventilation and air cir	4010	13,636.07	-		-		805.07	5.90%
Fluid and gas distribution	4014	691.87	-		-		-	
Industrial pumps and compressors	4015	12,788.47	-		1.82	0.01%	28.06	0.22%
Industrial filtering and purificati	4016	3,607.07	-		-		-	
Pipe piping and pipe fittings	4017	4,517.07	-		-		-	
Tubes tubing and tube fittings	4018	57.05	-		-			
Laboratory and testing equipment		113,017.80	-		-		303.08	0.27%
Unspecified at family level		20,107.68	-		-		-	
Laboratory and scientific equipment	4110	42,425.30	-		-		-	
Measuring and observing and testing	4111	36,091.52	-		-		303.08	0.84%
Laboratory supplies and fixtures	4112	14.393.29	_		-		_	
Medical equipment		615,732.11	0.29	0.00%	7.71	0.00%	2,353.43	0.38%
Unspecified at family level	4.2e	271,504.75	-		-		-	
Veterinary equipment and supplies	4212	3,752.45	-		-		-	
veterinary equipment and supplies					7.71	0.69%		
Medical apparel and textiles	4213	1,115.55	-		1.11			
	4213 4214	1,115.55 49,625.49	0.29	0.00%	-	0.0070	2,303.13	4.64%
Medical apparel and textiles			0.29 -	0.00%		0.0070	2,303.13	4.64%



Spend at family level (Thousand USD)	Family	Total	UNWTO	%	UPU	%	WFP	%
Mobile medical services products		76,320.91	-		-		50.29	0.07%
Patient exam and monitoring product	4218	18,495.91	-		-		-	
Medical facility products	4219	18,566.44	-		-		-	
Medical diagnostic imaging and nucl	4220	3,439.35	-		-		-	
Independent living aids for the phy	4221	13,529.71	-		-		-	
Intravenous and arterial administra	4222	189.31	-		-		-	
Clinical nutrition	4223	151,073.34	-		-		-	
Orthopedic and prosthetic and sport	4224	211.85	-		-		-	
Physical and occupational therapy a	4225	5.04	_		_		_	
Postmortem and mortuary equipment a	4226	38.21	_		_		_	
Respiratory and anesthesia and resu	4227	3,081.43	-		-		_	
Medical cleaning and sterilization	4228	1,474.50	-		_		_	
	4229		-		-			
Surgical products		1,086.03	-		-		-	
Medical training and education supp	4230	1,023.61	-		-		-	
Wound care products	4231	422.73	-		-		-	
IT and communications equipment		458,930.92	162.61	0.04%	327.99	0.07%	27,051.33	5.89%
Unspecified at family level		51,903.44	-		-		-	
Communications Devices and Accessor	4319	21,128.09	-		-		5,328.39	25.22%
Components for information technolo	4320	24,208.98	-		-		9,667.98	39.94%
Computer Equipment and Accessories	4321	196,122.15	135.37	0.07%	326.56	0.17%	8,581.95	4.38%
Data Voice or Multimedia Network Eq	4322	101,422.09	1.41	0.00%	1.14	0.00%	2,427.59	2.39%
Software	4323	64,146.16	25.83	0.04%	0.29	0.00%	1,045.42	1.63%
Office equipment	4020	157,379.21	18.61	0.01%	255.46	0.16%	6,632.25	4.21%
		28,656.02	-	0.0170	200.70	0.1070	0,002.20	7.21/0
Unspecified at family level	4440			0.000/	-	0.200/	4 400 52	4.000/
Office machines and their supplies	4410	84,148.09	3.80	0.00%	253.03	0.30%	4,199.53	4.99%
Office and desk accessories	4411	10,702.82	14.04	0.13%	-	0.0101	-	7
Office supplies	4412	33,872.28	0.76	0.00%	2.43	0.01%	2,432.73	7.18%
Printing, photo and AV equipment		16,408.01	0.82	0.01%	1.69	0.01%	284.29	1.73%
Unspecified at family level		24.27	-		-		-	
Printing and publishing equipment	4510	2,613.63	-		1.69	0.06%	204.26	7.82%
Audio and visual presentation and c	4511	9,382.16	0.82	0.01%	-		80.03	0.85%
Photographic or filming or video eq	4512	4,024.22	-	0.0.70	_		-	0.0070
Photographic and recording media	4513	345.78	_					
Photographic filmmaking supplies	4514		-		-		-	
	4314	17.95	0.25	0.000/	-		7 020 20	40.040/
Security and safety equipment		71,568.55	0.35	0.00%	-		7,830.36	10.94%
Unspecified at family level		75.75	-		-		-	
Light weapons and ammunition	4610	8,744.01	-		-		7,268.29	83.12%
Rockets and subsystems	4613	13.39	-		-		-	
Law enforcement	4615	12,429.07	-		-		17.17	0.14%
Public safety and control	4616	452.17	-		-		-	
Security surveillance and detection	4617	17,552.48	_		-		_	
Personal safety and protection	4618	8,350.64	0.35	0.00%	-		81.91	0.98%
Fire protection	4619	3,024.14	-	0.0070	_		268.15	8.87%
Defense and law enforcement and sec	4620	•	-		-		200.13	0.07 /0
		12,513.71	-		-			45 400/
Workplace safety equipment and supp	4621	1,290.22	-		-		194.84	15.10%
Military weapon and ammunition disa	4622	7,122.98	-		-			
Cleaning equipment		28,313.84	14.00	0.05%	101.04	0.36%	-	
Unspecified at family level		48.12	-		-		-	
Water and wastewater treatment supp	4710	22,569.12	-		5.16	0.02%	-	
Industrial laundry and dry cleaning	4711	388.45	-		-		-	
Janitorial equipment	4712	1,748.88	-		95.88	5.48%	-	
Cleaning and janitorial supplies	4713	3,559.26	14.00	0.39%	-		-	
Services industry equipment	17 10	13.840.49	-	0.0070			6.522.57	47.13%
Institutional food services equipme	4810	13,562.49					6,522.57	48.09%
	4811		-				0,322.37	40.0970
Vending machines		39.96	-		-		-	
Funeral equipment and materials	4813	238.04						
Sports and recreational equipment		170,462.56	11.12	0.01%	0.51	0.00%	3,441.57	2.02%
Unspecified at family level		3.94	-		-		-	
Collectibles and awards	4910	2,029.89	11.12	0.55%	0.51	0.03%	-	
Camping and outdoor equipment and a	4912	164,067.13	-		-		3,441.57	2.10%
Fishing and hunting equipment	4913	17.06	-		-		-	
Winter sports equipment	4915	36.13	-		-		-	
Field and court sports equipment	4916	488.29	_		_		_	
Gymnastics and boxing equipment	4917	107.18	-		_		_	
Target and table games and equipmen	4918	97.95					-	
Fitness equipment	4920	998.67	-		_			
			-		<u>-</u>			
Other sports	4921	77.95	-		-		-	
Sports equipment and accessories	4922	2,528.10	-		-		-	
Recreation and playground and swimm	4924	10.28	-		-		_	
Food and beverage products		1,891,217.08	-		0.55	0.00%	1,364,092.31	72.13%
Unspecified at family level		1,361,183.19	-		-		1,361,150.67	100.00%
Nuts and seeds	5010	1,268.24	-		-		553.49	43.64%
Meat and poultry products	5011	974.84	-		-		-	
Seafood	5012	8,543.14	-		-		-	
Dairy products and eggs	5013	13,197.83	_		_			
Edible oils and fats	5015	8,598.83	_		_		_	
Chocolate and sugars and sweeteners	5016	3,663.88	-		0.46	0.01%	-	
			-		0.40	0.0170	-	
Seasonings and preservatives	5017	35.79	-		-		-	
Bread and bakery products	5018	4,099.17	-		-		4 400 00	0.0=01
Prepared and preserved foods			_		-		1,198.66	0.27%
_	5019	443,400.63						
Beverages	5020	3,050.57	-		0.09	0.00%	589.27	19.32%
Tobacco and smoking products and su	5020 5021	3,050.57 12.23	- -		0.09	0.00%	-	
	5020	3,050.57	- - -		0.09 - -	0.00%	589.27 - 29.57	19.32%
Tobacco and smoking products and su	5020 5021	3,050.57 12.23	- - - -		0.09 - - -	0.00%	-	
Tobacco and smoking products and su Cereal and pulse products	5020 5021 5022	3,050.57 12.23 32,506.24	- - - -		0.09 - - - -	0.00%	-	

Dried organic fruit	0 1 (6 11 1 (7)			LINIME	0/	LIBLI	0/	MED	0/
Canned or jarred fruit	Spend at family level (Thousand USD)	Family	Total	UNWTO	%	UPU	%	WFP	%
Canned or jarred organic fruit				-		-		-	
Fresh vegelables				-		-		-	
Fresh vegetables				-		-		-	
Organic fresh vegetables 5042 6,372.55	Fresh fruit purees	5038	1.30	-		-		-	
Dried vegetables 5042 6,372.56		5040	2,953.94	-		-		-	
Canned or jarred vegetables 5047 32.26	Organic fresh vegetables	5041	11.37	-		-		-	
Cannot or jarred organic vegetables 5047 32.26	Dried vegetables	5042	6,372.55	-		-		-	
Ganned or jarred organic vegetables 5047 32.26 - - - - - -	Canned or jarred vegetables	5046		-		-		-	
Nutritional supplements 5050 709,84 - 570,05 5		5047		_		-		_	
Plantmacouticals, contraceptives, vaccines 2,832,451,84 - 7,410 Unspecified at family level 1,897,084,90 - 7,555				_		_		570.63	80.41%
Unspecified at family level									0.00%
Americal de la comment American Americal de la comment Americal de la comment American		3							0.00 /0
Antenythmics and antianginals and 5112 3,345.26		E110		-		-			0.04%
Hematolic drugs S				-		-			0.04%
Central nervous system drugs 5114 1,749,82				-		-		-	
Authonnic nervous system drugs Drugs affecting the respiratory ta Drugs affecting the respiratory ta Drugs affecting the respiratory ta Drugs affecting the systemic strain Hormones and bormone antalogosits Agents affecting water and electrol S119 2,999.54				-		-		-	
Drugs affecting the gestpriatory ta				-		-		-	
Drugs affecting the gastrointestina				-		-		-	
Hormones and hormone antagonists				-		-		-	
Agents affecting water and electrol 5119 2,999.54 -	Drugs affecting the gastrointestina	5117	834.77	-		-		-	
Immunomodulating drugs 5120 612,146,00 - - 16.56 Comparison Compari	Hormones and hormone antagonists	5118	37,925.13	-		-		-	
Immunomodulating drugs 5120 612,146,00 - 16.56	Agents affecting water and electrol	5119	2,999.54	-		_		-	
Drugs affecting the ears, eye, nose		5120		-		-		16.56	0.00%
Adrenergic blocking agents				_		_		-	
Anaesthetic drugs and related adjun 5127 174.47				_		_		_	
Antibacterials 5128 5,557,04	0 0					_			
Antidepressants 5129 4.31									
Antifungal drugs				-		-		-	
Anthistamines or H1 blockers 5131 541,96 Anthispycholices 5132 490,89				-		-		-	
Antihyperlipidemic and hypocholeste 5132 490.69				-		-		-	
Antiviral drugs				-		-		-	
Antiviral drugs	, , , , , , , , , , , , , , , , , , ,			-		-		-	
Estrogens and progestins and intern				-		-		-	
Controlled substance analgesics	Antiviral drugs	5134	40,084.26	-		-		-	
Nonsteroidal anti inflammatory drug	Estrogens and progestins and intern	5135	76,909.36	-		-		-	
Sympathomimetic or adrenergic drugs	Controlled substance analgesics	5137	12.41	-		-		-	
Sympathomimetic or adrenergic drugs	Nonsteroidal anti inflammatory drug	5138	663.65	-		-		-	
Tranquilizers and antimanic and ant		5139	337.58	-		-		-	
Corticosteroids				_		_		_	
Antihypertensive drugs				_		_		_	
Radiopharmaceuticals and contrast m				_		_		_	
Antiseptics 5145 99.66 Antiseptics 5147 33.82			•	-		=		-	
Antiseptics				-		-		-	
Domestic appliances and electronics				-		-		-	
Unspecified at family level		5147		-		-	0.000/		4 = 40(
Floor coverings						0.76	0.00%	2,228.56	1.71%
Bedclothes and table and kitchen li				-		-		-	
Window treatments				-		-		-	
Domestic appliances	Bedclothes and table and kitchen li	5212	79,574.41	-		-		311.07	0.39%
Domestic kitchenware and kitchen su 5215 29,054.57 - 667.72 Consumer electronics 5216 13,075.19 - - 1,249.68 Apparel, lugagae and personal care 133,030.03 - - 402.27 Unspecified at family level 51,445.52 - - - - - - - - -	Window treatments	5213	654.97	-		-		-	
Consumer electronics 5216 13,075.19 - 1,249.68	Domestic appliances	5214	2,785.40	-		0.76	0.03%	0.09	0.00%
Consumer electronics 5216 13,075.19 - 1,249.68 Apparel, luggage and personal care 133,303.03 - 402.27 - - -		5215		_		-		667.72	2.30%
Apparel, luggage and personal care 133,303.03 -			•	-		-			9.56%
Unspecified at family level 51,445.52		02.10				_			0.30%
Clothing						_		702.27	0.0070
Footwear 5311 2,443.26	- I	5310				_		402.27	1.35%
Luggage and handbags and packs and 5312 177.36 - - - - - - - - -				-		-		402.21	1.5570
Personal care products 5313 49,448.19 -				-		-		-	
Sewing supplies and accessories 5314 5,13 -				-		-		-	
Timepieces, jewelry and gemstones 76.27				-		-		-	
Unspecified at family level 5411 15.63		5314		-		-			
Timepieces 5411 15.63 -									
Published products				-		-		-	
Unspecified at family level 54,802.70		5411		-		-		-	
Printed media 5510 28,968.94 - 2.98 0.01% 1,270.73 Electronic reference material 5511 1,033.91 0.51 0.05% - - - Signage and accessories 5512 5,721.44 - - - 174.43 Furniture 92,147.19 11.41 0.01% 9.89 0.01% 2,094.82 Unspecified at family level 361.55 - - - - Accommodation furniture 5610 75,811.31 11.41 0.02% 9.89 0.01% 2,094.82 Commercial and industrial furniture 5611 13,962.64 - - - - Classroom and instructional and ins 5612 1,967.79 - - - - Merchandising furniture and accesso 5613 25.18 - - - - Decorative adornments 5614 18.73 - - - - Musical instruments and arts and crafts 96,291.68	Published products		90,526.99	0.51	0.00%	2.98	0.00%	1,445.16	1.60%
Printed media 5510 28,968.94 - 2.98 0.01% 1,270.73 Electronic reference material 5511 1,033.91 0.51 0.05% - - - Signage and accessories 5512 5,721.44 - - - 174.43 Furniture 92,147.19 11.41 0.01% 9.89 0.01% 2,094.82 Unspecified at family level 361.55 - - - - Accommodation furniture 5610 75,811.31 11.41 0.02% 9.89 0.01% 2,094.82 Commercial and industrial furniture 5611 13,962.64 - - - - Classroom and instructional and ins 5612 1,967.79 - - - - Merchandising furniture and accesso 5613 25.18 - - - - Decorative adornments 5614 18.73 - - - - Musical instruments and arts and crafts 96,291.68	Unspecified at family level		54,802.70	-		-		-	
Electronic reference material 5511 1,033.91 0.51 0.05% - - 174.43		5510	28,968,94	-		2.98	0.01%	1.270.73	4.39%
Signage and accessories 5512 5,721.44 -		5511		0.51	0.05%			_	
Furniture 92,147.19 11.41 0.01% 9.89 0.01% 2,094.82 Unspecified at family level 361.55 - - - - Accommodation furniture 5610 75,811.31 11.41 0.02% 9.89 0.01% 2,094.82 Commercial and industrial furniture 5611 13,962.64 - - - - Classroom and instructional and ins 5612 1,967.79 - - - - Merchandising furniture and accesso 5613 25.18 - - - - Decorative adormments 5614 18.73 - - - - Musical instruments and arts and crafts 96,291.68 1.34 0.00% 0.34 0.00% 968.14 Unspecified at family level 83,224.02 - - - - - Developmental and professional teac 6010 9,569.22 - 0.34 0.00% 968.14 1				-	0.0070			174 43	3.05%
Unspecified at family level 361.55		0012		11.41	0.01%		0.01%		2.27%
Accommodation furniture 5610 75,811.31 11.41 0.02% 9.89 0.01% 2,094.82 Commercial and industrial furniture 5611 13,962.64					0.0170		0.0170	2,034.02	2.21 /0
Commercial and industrial furniture 5611 13,962.64 - <t< td=""><td></td><td>FC40</td><td></td><td></td><td>0.000/</td><td></td><td>0.040/</td><td>2.004.02</td><td>0.700/</td></t<>		FC40			0.000/		0.040/	2.004.02	0.700/
Classroom and instructional and ins 5612 1,967.79 - - - - Merchandising furniture and accesso 5613 25.18 - - - - Decorative adomments 5614 18.73 - - - - Musical instruments and arts and crafts 96,291.68 1.34 0.00% 0.00% 968.14 Unspecified at family level 83,224.02 - - - Developmental and professional teac 6010 9,569.22 - 0.34 0.00% 968.14 1					0.02%	9.89	0.01%	2,094.82	2.76%
Merchandising furniture and accesso 5613 25.18 - - - - Decorative adornments 5614 18.73 - - - - Musical instruments and arts and crafts 96,291.68 1.34 0.00% 0.34 0.00% 968.14 Unspecified at family level 83,224.02 - - - - Developmental and professional teac 6010 9,569.22 - 0.34 0.00% 968.14 1						-		-	
Decorative adornments 5614 18.73 -				-		-		-	
Musical instruments and arts and crafts 96,291.68 1.34 0.00% 0.34 0.00% 968.14 Unspecified at family level 83,224.02 - - - - - - Developmental and professional teac 6010 9,569.22 - 0.34 0.00% 968.14 1				-		-		-	
Unspecified at family level 83,224.02		5614						-	
Unspecified at family level 83,224.02				1.34	0.00%	0.34	0.00%	968.14	1.01%
Developmental and professional teac 6010 9,569.22 - 0.34 0.00% 968.14 1	Unspecified at family level		83,224.02	-		_		-	
		6010		-		0.34	0.00%	968.14	10.12%
Anto and orano equipment and acces 0012 TDZ.D4 1.04 U.0270	Arts and crafts equipment and acces	6012	162.64	1.34	0.82%	-		-	
Musical Instruments and parts and a 6013 3,243.52				-	,	_		_	
Toys and games 6014 92.28				-		-		-	
Financial instruments products 2,766.30 - 4.71 0.17% -		55 I T				4.71	0.17%		
		6/10					U. 17 %		
Bank offered products 6410 0.58				-		-		-	
Securities 6411 8.47				-			4.4007	-	
Insurable interest contracts 6412 104.85 - 4.71 4.49% -							4.49%		
General agreements and contracts 6413 2,652.40	General agreements and contracts	6413	2,652.40	-		-		-	



Count at family level (They and USD)	Fomily	Total	UNWTO	0/	UPU	%	WFP	0/
Spend at family level (Thousand USD)	Family		UNWIO	%	UPU	%	WFP	%
Farming, fishing, forestry services		31,759.11	-		-		-	
Unspecified at family level	7010	79.22	-		-		-	
Fisheries and aquaculture Horticulture	7010	1,197.66 5,472.71	-		-		-	
Livestock services	7011	2,149.07	-		-		-	
Land and soil preparation and manag	7012	651.31	-		-		-	
Crop production and management and	7013	3,374.14	-		-		-	
Forestry	7014	1,409.60	_		_		_	
Wildlife and flora	7016	583.75						
Water resources development and ove	7017	16,841.64	_		_		_	
Mining, oil and gas services	7017	2,392.55	1.69	0.07%	_		1,067.92	44.63%
Mining services	7110	206.14	-	0.01 /0			- 1,007.52	44.00 /0
Oil and gas exploration services	7111	79.38	_		_		_	
Well drilling and construction serv	7112	2,092.11	_		_		1,067.92	51.04%
Oil and gas data management and pro	7115	13.40	1.69	12.63%	-		-,001.02	01.0170
Oil and gas well project management	7116	1.53	-		-		_	
Building and maintenance services		1,185,471.98	160.16	0.01%	151.52	0.01%	23,721.46	2.00%
Unspecified at family level		296,089.54	-		-		-	
Building and facility maintenance a	7210	328,446.83	158.94	0.05%	149.65	0.05%	7,341.15	2.24%
Residential building construction s	7211	22,039.85	-		-		, <u>-</u>	
Nonresidential building constructio	7212	313,677.06	-		-		12,829.13	4.09%
Heavy construction services	7214	91,776.21	-		-		3,351.62	3.65%
Specialized trade construction and	7215	133,442.50	1.22	0.00%	1.88	0.00%	199.57	0.15%
Industrial manufacturing services		53,123.60	0.57	0.00%	0.46	0.00%	28,665.46	53.96%
Unspecified at family level		65.42	-		-		-	
Plastic and chemical industries	7310	43.26	-		0.46	1.06%	-	
Wood and paper industries	7311	35.53	0.19	0.54%	-		-	
Food and beverage industries	7313	859.50	-		-		57.81	6.73%
Fibers and textiles and fabric indu	7314	133.88	-		-		-	
Manufacturing support services	7315	27,308.35	-		-		4,042.17	14.80%
Machinery and transport equipment m	7316	19.03	-		-		-	
Manufacture of electrical goods and	7317	4.39	0.38	8.70%	-		-	
Machining and processing services	7318	24,654.23					24,565.48	99.64%
Industrial cleaning services		96,211.86	97.96	0.10%	0.33	0.00%	19,294.54	20.05%
Unspecified at family level	7040	10.21	-		-		-	
Decontamination services	7610	1,382.77	-	0.400/	-		40 504 04	00 440/
Cleaning and janitorial services	7611 7612	80,843.89	95.33	0.12%	-	0.000/	16,501.01	20.41%
Refuse disposal and treatment		12,821.47	2.63	0.02%	0.33	0.00%	2,793.54	21.79%
Toxic and hazardous waste cleanup Environmental services	7613	1,153.52 65,151.27	-		6.59	0.01%	6,224.72	9.55%
Unspecified at family level		77.23			0.55	0.01/6	0,224.12	9.55 /6
Environmental management	7710	43,840.28	_		6.59	0.02%	_	
Environmental protection	7711	19,273.27	-		-	0.0270	6,224.72	32.30%
	7712	•	-		-		-, -	02.0011
Pollution tracking and monitoring a	7712 7713	1,804.28	-		-		- -	
Pollution tracking and monitoring a Pollutants tracking and monitoring	7713	1,804.28 146.72	- - -		- - -		- - -	
Pollution tracking and monitoring a		1,804.28	- - 54.64	0.00%	11.31	0.00%	1,009,197.35	41.91%
Pollution tracking and monitoring a Pollutants tracking and monitoring Environmental laboratory services	7713	1,804.28 146.72 9.48		0.00%		0.00%	- - -	
Pollution tracking and monitoring a Pollutants tracking and monitoring Environmental laboratory services Transportation, storage, mail services	7713	1,804.28 146.72 9.48 2,407,901.97		0.00%		0.00%	- - -	
Pollution tracking and monitoring a Pollutants tracking and monitoring Environmental laboratory services Transportation, storage, mail services Unspecified at family level Mail and cargo transport Passenger transport	7713 7714 7810 7811	1,804.28 146.72 9.48 2,407,901.97 191,754.85	54.64 -		11.31		1,009,197.35 - 810,410.31 8,980.80	41.91% 80.26% 1.13%
Pollution tracking and monitoring a Pollutants tracking and monitoring Environmental laboratory services Transportation, storage, mail services Unspecified at family level Mail and cargo transport	7713 7714 7810	1,804.28 146.72 9.48 2,407,901.97 191,754.85 1,009,705.06	54.64 -		11.31		1,009,197.35 - 810,410.31	41.91% 80.26%
Pollution tracking and monitoring a Pollutants tracking and monitoring Environmental laboratory services Transportation, storage, mail services Unspecified at family level Mail and cargo transport Passenger transport	7713 7714 7810 7811 7812 7813	1,804.28 146.72 9.48 2,407,901.97 191,754.85 1,009,705.06 793,817.82	54.64 - 47.57 -		11.31		1,009,197.35 810,410.31 8,980.80 17,663.78 53,295.85	41.91% 80.26% 1.13% 40.97% 69.06%
Pollution tracking and monitoring a Pollutants tracking and monitoring Environmental laboratory services Transportation, storage, mail services Unspecified at family level Mail and cargo transport Passenger transport Material packing and handling Storage Transport services	7713 7714 7810 7811 7812 7813 7814	1,804.28 146.72 9.48 2,407,901.97 191,754.85 1,009,705.06 793,817.82 43,117.39 77,174.62 257,489.12	54.64 - 47.57 - - - -	0.00%	11.31 - 10.47 - - - -	0.00%	1,009,197.35 810,410.31 8,980.80 17,663.78 53,295.85 106,992.96	41.91% 80.26% 1.13% 40.97% 69.06% 41.55%
Pollution tracking and monitoring a Pollutants tracking and monitoring Environmental laboratory services Transportation, storage, mail services Unspecified at family level Mail and cargo transport Passenger transport Material packing and handling Storage Transport services Transportation repair or maintenanc	7713 7714 7810 7811 7812 7813	1,804.28 146.72 9.48 2,407,901.97 191,754.85 1,009,705.06 793,817.82 43,117.39 77,174.62 257,489.12 34,843.11	54.64 - 47.57 - - - - - 7.07	0.00%	11.31 - 10.47 - - - - - 0.85	0.00%	1,009,197.35 810,410.31 8,980.80 17,663.78 53,295.85 106,992.96 11.853.65	41.91% 80.26% 1.13% 40.97% 69.06% 41.55% 34.02%
Pollution tracking and monitoring a Pollutants tracking and monitoring Environmental laboratory services Transportation, storage, mail services Unspecified at family level Mail and cargo transport Passenger transport Material packing and handling Storage Transport services Transportation repair or maintenanc Management and admin services	7713 7714 7810 7811 7812 7813 7814	1,804.28 146.72 9.48 2,407,901.97 191,754.85 1,009,705.06 793,817.82 43,117.39 77,174.62 257,489.12 34,843.11 1,667,639.19	54.64 - 47.57 - - - 7.07 148.62	0.00%	11.31 - 10.47 - - - -	0.00%	1,009,197.35 810,410.31 8,980.80 17,663.78 53,295.85 106,992.96 11,853.65 87,730.82	41.91% 80.26% 1.13% 40.97% 69.06% 41.55%
Pollution tracking and monitoring a Pollutants tracking and monitoring Environmental laboratory services Transportation, storage, mail services Unspecified at family level Mail and cargo transport Passenger transport Material packing and handling Storage Transport services Transportation repair or maintenanc Management and admin services Unspecified at family level	7713 7714 7810 7811 7812 7813 7814 7818	1,804.28 146.72 9.48 2,407,901.97 191,754.85 1,009,705.06 793,817.82 43,117.39 77,174.62 257,489.12 34.843.11 1,667,639.19 283,397.63	54.64 - 47.57 - - - 7.07 148.62	0.00% 0.02% 0.01%	11.31 - 10.47 - - - - 0.85 12,414.20	0.00% 0.00% 0.74%	1,009,197.35 810,410.31 8,980.80 17,663.78 53,295.85 106,992.96 11.853.65 87,730.82	41.91% 80.26% 1.13% 40.97% 69.06% 41.55% 34.02% 5.26%
Pollution tracking and monitoring a Pollutants tracking and monitoring Environmental laboratory services Transportation, storage, mail services Unspecified at family level Mail and cargo transport Passenger transport Material packing and handling Storage Transport services Transportation repair or maintenanc Management and admin services Unspecified at family level Management advisory services	7713 7714 7810 7811 7812 7813 7814 7818	1,804.28 146.72 9.48 2,407,901.97 191,754.85 1,009,705.06 793,817.82 43,117.39 77,174.62 257,489.12 34,843.11 1,667,639.19 283,397.63 288,617.84	54.64 - 47.57 - - - 7.07 148.62	0.00%	11.31 - 10.47 0.85 12,414.20 - 5,135.25	0.00% 0.00% 0.74% 1.78%	1,009,197.35 810,410.31 8,980.80 17,663.78 53,295.85 106,992.96 11.853.65 87,730.82	41.91% 80.26% 1.13% 40.97% 69.06% 41.55% 34.02% 5.26% 14.89%
Pollution tracking and monitoring a Pollutants tracking and monitoring Environmental laboratory services Transportation, storage, mail services Unspecified at family level Mail and cargo transport Passenger transport Material packing and handling Storage Transport services Transportation repair or maintenanc Management and admin services Unspecified at family level Management advisory services Human resources services	7713 7714 7810 7811 7812 7813 7814 7818	1,804.28 146.72 9.48 2,407,901.97 191,754.85 1,009,705.06 793,817.82 43,117.39 77,174.62 257,489.12 34,843.11 1,667,639.19 283,397.63 288,617.84 78,902.03	54.64 - 47.57 - - - 7.07 148.62 - 18.95	0.00% 0.02% 0.01%	11.31 - 10.47 - - - 0.85 12,414.20 5,135.25 7,153.00	0.00% 0.00% 0.74% 1.78% 9.07%	1,009,197.35 810,410.31 8,980.80 17,663.78 53,295.85 106,992.96 11.853.65 87,730.82 42,970.18 2,904.93	41.91% 80.26% 1.13% 40.97% 69.06% 41.55% 34.02% 5.26% 14.89% 3.68%
Pollution tracking and monitoring a Pollutants tracking and monitoring Environmental laboratory services Transportation, storage, mail services Unspecified at family level Mail and cargo transport Passenger transport Material packing and handling Storage Transport services Transportation repair or maintenanc Management and admin services Unspecified at family level Management advisory services Human resources services Legal services	7713 7714 7810 7811 7812 7813 7814 7818 8010 8011 8012	1,804.28 146.72 9.48 2,407,901.97 191,754.85 1,009,705.06 793,817.82 43,117.39 77,174.62 257,489.12 34,843.11 1,667,639.19 283,397.63 288,617.84 78,902.03 4,756.29	54.64 47.57 - - 7.07 148.62 - 18.95	0.00% 0.02% 0.01% 0.01%	11.31 - 10.47 0.85 12,414.20 - 5,135.25	0.00% 0.00% 0.74% 1.78%	1,009,197.35 810,410.31 8,980.80 17,663.78 53,295.85 106,992.96 11,853.65 87,730.82 42,970.18 2,904.93 695.78	41.91% 80.26% 1.13% 40.97% 69.06% 41.55% 34.02% 5.26% 14.89% 3.68% 14.63%
Pollution tracking and monitoring a Pollutants tracking and monitoring Environmental laboratory services Transportation, storage, mail services Unspecified at family level Mail and cargo transport Passenger transport Material packing and handling Storage Transport services Transport services Transportation repair or maintenanc Management and admin services Unspecified at family level Management advisory services Human resources services Legal services Real estate services	7713 7714 7810 7811 7812 7813 7814 7818 8010 8011 8012 8013	1,804.28 146.72 9.48 2,407,901.97 191,754.85 1,009,705.06 793,817.82 43,117.39 77,174.62 257,489.12 34,843.11 1,667,639.19 283,397.63 288,617.84 78,902.03 4,756.29 342,778.23	54.64 - 47.57 - - - 7.07 148.62 - 18.95 - - 3.27	0.00% 0.02% 0.01% 0.01%	11.31 - 10.47 	0.00% 0.00% 0.74% 1.78% 9.07% 0.14%	1,009,197.35 810,410.31 8,980.80 17,663.78 53,295.85 106,992.96 11,853.65 87,730.82 42,970.18 2,904.93 695.78 35,467.21	41.91% 80.26% 1.13% 40.97% 69.06% 44.02% 5.26% 14.89% 3.68% 14.63% 10.35%
Pollution tracking and monitoring a Pollutants tracking and monitoring Environmental laboratory services Transportation, storage, mail services Unspecified at family level Mail and cargo transport Passenger transport Material packing and handling Storage Transport services Transport services Transportation repair or maintenanc Management and admin services Unspecified at family level Management advisory services Human resources services Legal services Real estate services Marketing and distribution	7713 7714 7810 7811 7812 7813 7814 7818 8010 8011 8012 8013 8014	1,804.28 146.72 9.48 2,407,901.97 191,754.85 1,009,705.06 793,817.82 43,117.39 77,174.62 257,489.12 34,843.11 1,667,639.19 283,397.63 288,617.84 78,902.03 4,756.29 342,778.23 102,998.51	54.64 -47.57 	0.00% 0.02% 0.01% 0.01%	11.31 - 10.47 - - - 0.85 12,414.20 5,135.25 7,153.00	0.00% 0.00% 0.74% 1.78% 9.07%	1,009,197.35 810,410.31 8,980.80 17,663.78 53,295.85 106,992.96 11,853.65 87,730.82 42,970.18 2,904.93 695.78 35,467.21 4,548.40	41.91% 80.26% 1.13% 40.97% 69.06% 41.55% 34.02% 5.26% 14.89% 3.68% 14.63%
Pollution tracking and monitoring a Pollutants tracking and monitoring Environmental laboratory services Transportation, storage, mail services Unspecified at family level Mail and cargo transport Passenger transport Material packing and handling Storage Transport services Transportation repair or maintenanc Management and admin services Unspecified at family level Management advisory services Human resources services Legal services Real estate services Marketing and distribution Trade policy and services	7713 7714 7810 7811 7812 7813 7814 7818 8010 8011 8011 8012 8013 8014 8015	1,804.28 146.72 9.48 2,407,901.97 191,754.85 1,009,705.06 793,817.82 43,117.39 77,174.62 257,489.12 34,843.11 1,667,639.19 283,397.63 288,617.84 78,902.03 4,756.29 342,778.23 102,998.51 7,022.87	54.64 47.57 - - 7.07 148.62 - 18.95 - 3.27 14.01	0.00% 0.02% 0.01% 0.01% 0.00% 0.01%	11.31 - 10.47 	0.00% 0.00% 0.74% 1.78% 9.07% 0.14% 0.03%	1,009,197.35 810,410.31 8,980.80 17,663.78 53,295.85 106,992.96 11.853.65 87,730.82 42,970.18 2,904.93 695.78 35,467.21 4,548.40	41.91% 80.26% 1.13% 40.97% 69.06% 44.02% 5.26% 14.89% 3.68% 14.63% 10.35%
Pollution tracking and monitoring a Pollutants tracking and monitoring Environmental laboratory services Transportation, storage, mail services Unspecified at family level Mail and cargo transport Passenger transport Material packing and handling Storage Transport services Transportation repair or maintenanc Management and admin services Unspecified at family level Management advisory services Human resources services Legal services Real estate services Marketing and distribution Trade policy and services Business administration services	7713 7714 7810 7811 7812 7813 7814 7818 8010 8011 8012 8013 8014 8015 8016	1,804.28 146.72 9.48 2,407,901.97 191,754.85 1,009,705.06 793,817.82 43,117.39 77,174.62 257,489.12 34,843.11 1,667,639.19 283,397.63 288,617.84 78,902.03 4,756.29 342,778.23 102,998.51 7,022.87 551,348.80	54.64 - 47.57 - - - 7.07 148.62 - 18.95 - - 3.27 14.01	0.00% 0.02% 0.01% 0.01% 0.00% 0.01%	11.31 - 10.47 - - 0.85 12,414.20 5,135.25 7,153.00 6.76 - 31.31 - 0.78	0.00% 0.74% 1.78% 9.07% 0.14% 0.03% 0.00%	1,009,197.35 810,410.31 8,980.80 17,663.78 53,295.85 106,992.96 11.853.65 87,730.82 42,970.18 2,904.93 695.78 35,467.21 4,548.40	41.91% 80.26% 1.13% 40.97% 69.06% 41.55% 34.02% 5.26% 14.89% 3.68% 14.63% 10.35% 4.42%
Pollution tracking and monitoring a Pollutants tracking and monitoring Environmental laboratory services Transportation, storage, mail services Unspecified at family level Mail and cargo transport Passenger transport Material packing and handling Storage Transport services Transport services Transportation repair or maintenanc Management and admin services Unspecified at family level Management advisory services Human resources services Legal services Real estate services Marketing and distribution Trade policy and services Business administration services Public relations and professional c	7713 7714 7810 7811 7812 7813 7814 7818 8010 8011 8011 8012 8013 8014 8015	1,804.28 146.72 9.48 2,407,901.97 191,754.85 1,009,705.06 793,817.82 43,117.39 77,174.62 257,489.12 34,843.11 1,667,639.19 283,397.63 288,617.84 78,902.03 4,756.29 342,778.23 102,998.51 7,022.87 551,348.80 7,816.99	54.64 47.57 - - 7.07 148.62 - 18.95 - 3.27 14.01 - 56.18 56.20	0.00% 0.02% 0.01% 0.01% 0.00% 0.01% 0.01% 0.72%	11.31 -10.47 	0.00% 0.74% 1.78% 9.07% 0.14% 0.03% 0.00% 1.11%	1,009,197.35 810,410.31 8,980.80 17,663.78 53,295.85 106,992.96 11.853.65 87,730.82 42,970.18 2,904.93 695.78 35,467.21 4,548.40	41.91% 80.26% 1.13% 40.97% 69.06% 41.55% 34.02% 5.26% 14.89% 3.68% 14.63% 10.35% 4.42%
Pollution tracking and monitoring a Pollutants tracking and monitoring Environmental laboratory services Transportation, storage, mail services Unspecified at family level Mail and cargo transport Passenger transport Material packing and handling Storage Transport services Transport services Transportation repair or maintenanc Management and admin services Unspecified at family level Management advisory services Human resources services Legal services Real estate services Marketing and distribution Trade policy and services Business administration services Public relations and professional c Engineering and research services	7713 7714 7810 7811 7812 7813 7814 7818 8010 8011 8012 8013 8014 8015 8016	1,804.28 146.72 9.48 2,407,901.97 191,754.85 1,009,705.06 793,817.82 43,117.39 77,174.62 257,489.12 34,843.11 1,667,639.19 283,397.63 288,617.84 78,902.03 4,756.29 342,778.23 102,998.51 7,022.87 551,348.80 7,816.99 998,102.93	54.64 47.57 - - 7.07 148.62 - 18.95 - 3.27 14.01 56.18 56.20 620.47	0.00% 0.02% 0.01% 0.01% 0.00% 0.01%	11.31 -10.47 	0.00% 0.74% 1.78% 9.07% 0.14% 0.03% 0.00%	1,009,197.35 810,410.31 8,980.80 17,663.78 53,295.85 106,992.96 11,853.65 87,730.82 42,970.18 2,904.93 695.78 35,467.21 4,548.40 	41.91% 80.26% 1.13% 40.97% 69.06% 41.55% 34.02% 5.26% 14.89% 3.68% 14.63% 10.35% 4.42%
Pollution tracking and monitoring a Pollutants tracking and monitoring Environmental laboratory services Transportation, storage, mail services Unspecified at family level Mail and cargo transport Passenger transport Material packing and handling Storage Transport services Transport services Transportation repair or maintenanc Management and admin services Unspecified at family level Management advisory services Human resources services Legal services Real estate services Marketing and distribution Trade policy and services Business administration services Public relations and professional c Engineering and research services Unspecified at family level	7713 7714 7810 7811 7812 7813 7814 7818 8010 8011 8012 8013 8014 8015 8016 8017	1,804.28 146.72 9.48 2,407,901.97 191,754.85 1,009,705.06 793,817.82 43,117.39 77,174.62 257,489.12 34,843.11 1,667,639.19 283,397.63 288,617.84 78,902.03 4,756.29 342,778.23 102,998.51 7,022.87 551,348.80 7,816.99 998,102.93 111,735.76	54.64 47.57 - - 7.07 148.62 - 18.95 - 3.27 14.01 - 56.18 56.20	0.00% 0.02% 0.01% 0.01% 0.00% 0.01% 0.01% 0.72%	11.31 -10.47 	0.00% 0.74% 1.78% 9.07% 0.14% 0.03% 0.00% 1.11%	1,009,197.35 810,410.31 8,980.80 17,663.78 53,295.85 106,992.96 11,853.65 87,730.82 42,970.18 2,904.93 695.78 35,467.21 4,548.40 	41.91% 80.26% 1.13% 40.97% 69.06% 41.55% 34.02% 5.26% 14.89% 3.68% 14.63% 10.35% 4.42%
Pollution tracking and monitoring a Pollutants tracking and monitoring Environmental laboratory services Transportation, storage, mail services Unspecified at family level Mail and cargo transport Passenger transport Material packing and handling Storage Transport services Transport services Unspecified at family level Management and admin services Unspecified at family level Management advisory services Human resources services Legal services Real estate services Marketing and distribution Trade policy and services Business administration services Public relations and professional c Engineering and research services Unspecified at family level Professional engineering services	7713 7714 7810 7811 7812 7813 7814 7818 8010 8011 8012 8013 8014 8015 8016 8017	1,804.28 146.72 9.48 2,407,901.97 191,754.85 1,009,705.06 793,817.82 43,117.39 77,174.62 257,489.12 34,843.11 1,667,639.19 283,397.63 288,617.84 78,902.03 4,756.29 342,778.23 102,998.51 7,022.87 551,348.80 7,816.99 998,102.93 111,735.76 345,892.45	54.64 47.57 - - 7.07 148.62 - 18.95 - 3.27 14.01 - 56.18 56.20 620.47	0.00% 0.02% 0.01% 0.01% 0.00% 0.01% 0.01% 0.72% 0.06%	11.31 -10.47 	0.00% 0.00% 0.74% 1.78% 9.07% 0.14% 0.03% 0.00% 1.11% 0.09%	1,009,197.35 810,410.31 8,980.80 17,663.78 53,295.85 106,992.96 11,853.65 87,730.82 42,970.18 2,904.93 695.78 35,467.21 4,548.40 	41.91% 80.26% 1.13% 40.97% 69.06% 41.55% 34.02% 5.26% 14.89% 3.68% 14.63% 10.35% 4.42% 14.64% 3.31%
Pollution tracking and monitoring a Pollutants tracking and monitoring Environmental laboratory services Transportation, storage, mail services Unspecified at family level Mail and cargo transport Passenger transport Material packing and handling Storage Transport services Transport services Transportation repair or maintenanc Management and admin services Unspecified at family level Management advisory services Human resources services Legal services Real estate services Marketing and distribution Trade policy and services Business administration services Public relations and professional c Engineering and research services Unspecified at family level	7713 7714 7810 7811 7812 7813 7814 7818 8010 8011 8012 8013 8014 8015 8016 8017	1,804.28 146.72 9.48 2,407,901.97 191,754.85 1,009,705.06 793,817.82 43,117.39 77,174.62 257,489.12 34,843.11 1,667,639.19 283,397.63 288,617.84 78,902.03 4,756.29 342,778.23 102,998.51 7,022.87 551,348.80 7,816.99 998,102.93 111,735.76	54.64 47.57 - - 7.07 148.62 - 18.95 - 3.27 14.01 56.18 56.20 620.47	0.00% 0.02% 0.01% 0.01% 0.00% 0.01% 0.01% 0.72%	11.31 -10.47 	0.00% 0.74% 1.78% 9.07% 0.14% 0.03% 0.00% 1.11%	1,009,197.35 810,410.31 8,980.80 17,663.78 53,295.85 106,992.96 11,853.65 87,730.82 42,970.18 2,904.93 695.78 35,467.21 4,548.40 	41.91% 80.26% 1.13% 40.97% 69.06% 41.55% 34.02% 5.26% 14.89% 3.68% 14.63% 10.35% 4.42%
Pollution tracking and monitoring a Pollutants tracking and monitoring Environmental laboratory services Transportation, storage, mail services Unspecified at family level Mail and cargo transport Passenger transport Material packing and handling Storage Transport services Transportation repair or maintenanc Management and admin services Unspecified at family level Management advisory services Human resources services Legal services Real estate services Marketing and distribution Trade policy and services Business administration services Public relations and professional c Engineering and research services Unspecified at family level Professional engineering services Computer services	7713 7714 7810 7811 7812 7813 7814 7818 8010 8011 8012 8013 8014 8015 8016 8017	1,804.28 146.72 9.48 2,407,901.97 191,754.85 1,009,705.06 793,817.82 43,117.39 77,174.62 257,489.12 34,843.11 1,667,639.19 283,397.63 288,617.84 78,902.03 4,756.29 342,778.23 102,998.51 7,022.87 551,348.80 7,816.99 998,102.93 111,735.76 345,892.45 339,763.39	54.64 47.57 	0.00% 0.02% 0.01% 0.01% 0.00% 0.01% 0.01% 0.72% 0.06%	11.31 -10.47 	0.00% 0.00% 0.74% 1.78% 9.07% 0.14% 0.03% 0.00% 1.11% 0.09%	1,009,197.35 810,410.31 8,980.80 17,663.78 53,295.85 106,992.96 11,853.65 87,730.82 42,970.18 2,904.93 695.78 35,467.21 4,548.40 	41.91% 80.26% 1.13% 40.97% 69.06% 41.55% 34.02% 5.26% 14.89% 3.68% 14.63% 10.35% 4.42% 14.64% 3.31%
Pollution tracking and monitoring a Pollutants tracking and monitoring Environmental laboratory services Transportation, storage, mail services Unspecified at family level Mail and cargo transport Passenger transport Material packing and handling Storage Transport services Transportation repair or maintenanc Management and admin services Unspecified at family level Management advisory services Human resources services Legal services Real estate services Marketing and distribution Trade policy and services Business administration services Public relations and professional c Engineering and research services Unspecified at family level Professional engineering services Computer services Economics	7713 7714 7810 7811 7812 7813 7814 7818 8010 8011 8012 8013 8014 8015 8016 8017	1,804.28 146.72 9.48 2,407,901.97 191,754.85 1,009,705.06 793,817.82 43,117.39 77,174.62 257,489.12 34,843.11 1,667,639.19 283,397.63 288,617.84 78,902.03 4,756.29 342,778.23 102,998.51 7,022.87 551,348.80 7,816.99 998,102.93 111,735.76 345,892.45 339,763.39 3,306.51	54.64 - 47.57 - - - 7.07 148.62 - 18.95 - - 3.27 14.01 - 56.18 56.20 620.47 - 107.95	0.00% 0.02% 0.01% 0.01% 0.00% 0.01% 0.01% 0.72% 0.06%	11.31 - 10.47 	0.00% 0.00% 0.74% 1.78% 9.07% 0.14% 0.03% 0.00% 1.11% 0.09%	1,009,197.35 810,410.31 8,980.80 17,663.78 53,295.85 106,992.96 11.853.65 87,730.82 42,970.18 2,904.93 695.78 35,467.21 4,548.40 1,144.34 33,070.82 717.57 5,014.22	41.91% 80.26% 1.13% 40.97% 69.06% 41.55% 34.02% 5.26% 14.89% 3.68% 14.63% 10.35% 4.42% 14.64% 3.31%
Pollution tracking and monitoring a Pollutants tracking and monitoring Environmental laboratory services Transportation, storage, mail services Unspecified at family level Mail and cargo transport Passenger transport Material packing and handling Storage Transport services Transport services Transportation repair or maintenanc Management and admin services Unspecified at family level Management advisory services Human resources services Legal services Real estate services Marketing and distribution Trade policy and services Business administration services Public relations and professional c Engineering and research services Unspecified at family level Professional engineering services Computer services Economics Statistics Manufacturing technologies Earth science services	7713 7714 7810 7811 7812 7813 7814 7818 8010 8011 8012 8013 8014 8015 8016 8017 8110 8111 8112 8113 8114 8115	1,804.28 146.72 9.48 2,407,901.97 191,754.85 1,009,705.06 793,817.82 43,117.39 77,174.62 257,489.12 34,843.11 1,667,639.19 283,397.63 288,617.84 78,902.03 4,756.29 342,778.23 102,998.51 7,022.87 551,348.80 7,816.99 998,102.93 111,735.76 345,892.45 339,763.39 3,306.51 14,000.08	54.64 47.57 	0.00% 0.02% 0.01% 0.01% 0.01% 0.01% 0.01% 0.05% 0.06%	11.31 10.47 - 0.85 12,414.20 5,135.25 7,153.00 6.76 - 31.31 - 0.78 87.11 884.55 - 0.25	0.00% 0.74% 1.78% 9.07% 0.14% 0.03% 0.00% 1.11% 0.09%	1,009,197.35 810,410.31 8,980.80 17,663.78 53,295.85 106,992.96 11,853.65 87,730.82 42,970.18 2,904.93 695.78 35,467.21 4,548.40 	41.91% 80.26% 1.13% 40.97% 69.06% 41.55% 34.02% 5.26% 14.89% 3.68% 14.63% 10.35% 4.42% 14.64% 3.31% 0.21% 1.48%
Pollution tracking and monitoring a Pollutants tracking and monitoring Environmental laboratory services Transportation, storage, mail services Unspecified at family level Mail and cargo transport Passenger transport Material packing and handling Storage Transport services Transportation repair or maintenanc Management and admin services Unspecified at family level Management advisory services Human resources services Legal services Real estate services Marketing and distribution Trade policy and services Business administration services Public relations and professional c Engineering and research services Unspecified at family level Professional engineering services Computer services Economics Statistics Manufacturing technologies Earth science services Information Technology Service Deli	7713 7714 7810 7811 7812 7813 7814 7818 8010 8011 8012 8013 8014 8015 8016 8017 8110 8111 8112 8113 8114 8115 8116	1,804.28 146.72 9.48 2,407,901.97 191,754.85 1,009,705.06 793,817.82 43,117.39 77,174.62 257,489.12 34,843.11 1,667,639.19 283,397.63 288,617.84 78,902.03 4,756.29 342,778.23 102,998.51 7,022.87 551,348.80 7,816.99 998,102.93 111,735.76 345,892.45 339,763.39 3,306.51 14,000.08 31,705.06 3,630.24 145,143.14	54.64 47.57 	0.00% 0.02% 0.01% 0.01% 0.01% 0.01% 0.01% 0.05% 0.06%	11.31 10.47 - 0.85 12,414.20 5,135.25 7,153.00 6.76 - 31.31 - 0.78 87.11 884.55 - 0.25 - 884.30	0.00% 0.74% 1.78% 9.07% 0.14% 0.03% 0.00% 1.11% 0.09%	1,009,197.35 810,410.31 8,980.80 17,663.78 53,295.85 106,992.96 11,853.65 87,730.82 42,970.18 2,904.93 695.78 35,467.21 4,548.40 	41.91% 80.26% 1.13% 40.97% 69.06% 41.55% 34.02% 5.26% 14.89% 3.68% 14.63% 10.35% 4.42% 14.64% 3.31% 0.21% 1.48%
Pollution tracking and monitoring a Pollutants tracking and monitoring Environmental laboratory services Transportation, storage, mail services Unspecified at family level Mail and cargo transport Passenger transport Material packing and handling Storage Transport services Transportation repair or maintenanc Management and admin services Unspecified at family level Management advisory services Human resources services Legal services Real estate services Marketing and distribution Trade policy and services Business administration services Public relations and professional c Engineering and research services Unspecified at family level Professional engineering services Computer services Economics Statistics Manufacturing technologies Earth science services Information Technology Service Deli Biological science services	7713 7714 7810 7811 7812 7813 7814 7818 8010 8011 8012 8013 8014 8015 8016 8017 8110 8111 8112 8113 8114 8115	1,804.28 146.72 9.48 2,407,901.97 191,754.85 1,009,705.06 793,817.82 43,117.39 77,174.62 257,489.12 34,843.11 1,667,639.19 283,397.63 288,617.84 78,902.03 4,756.29 342,778.23 102,998.51 7,022.87 551,348.80 7,816.99 998,102.93 111,735.76 345,892.45 339,763.39 3,306.51 14,000.08 31,705.06 3,630.24 145,143.14 2,926.31	54.64 - 47.57 7.07 148.62 - 18.95 3.27 14.01 - 56.18 56.20 620.47 - 107.95 284.47 - 28.04 - 200.01	0.00% 0.02% 0.01% 0.01% 0.01% 0.01% 0.01% 0.03% 8.60% 0.09% 0.14%	11.31 - 10.47 0.85 12,414.20 5,135.25 7,153.00 6.76 - 31.31 - 0.78 87.11 884.55 - 0.25 - 884.30	0.00% 0.74% 1.78% 9.07% 0.14% 0.03% 0.00% 1.11% 0.09% 0.00% 2.79%	1,009,197.35 810,410.31 8,980.80 17,663.78 53,295.85 106,992.96 11.853.65 87,730.82 42,970.18 2,904.93 695.78 35,467.21 4,548.40 	41.91% 80.26% 1.13% 40.97% 69.06% 41.55% 34.02% 5.26% 14.89% 3.68% 14.63% 10.35% 4.42% 14.64% 3.31% 0.21% 1.48% 31.41%
Pollution tracking and monitoring a Pollutants tracking and monitoring Environmental laboratory services Transportation, storage, mail services Unspecified at family level Mail and cargo transport Passenger transport Material packing and handling Storage Transport services Transport services Transportation repair or maintenanc Management and admin services Unspecified at family level Management advisory services Human resources services Legal services Real estate services Marketing and distribution Trade policy and services Business administration services Public relations and professional c Engineering and research services Unspecified at family level Professional engineering services Computer services Economics Statistics Manufacturing technologies Earth science services Information Technology Service Deli Biological science services Editorial, design, graphic services	7713 7714 7810 7811 7812 7813 7814 7818 8010 8011 8012 8013 8014 8015 8016 8017 8110 8111 8112 8113 8114 8115 8116	1,804.28 146.72 9.48 2,407,901.97 191,754.85 1,009,705.06 793,817.82 43,117.39 77,174.62 257,489.12 34,843.11 1,667,639.19 283,397.63 288,617.84 78,902.03 4,756.29 342,778.23 102,998.51 7,022.87 551,348.80 7,816.99 998,102.93 111,735.76 345,892.45 339,763.39 3,306.51 14,000.08 31,705.06 3,630.24 145,143.14 2,926.31 232,418.49	54.64 -47.57	0.00% 0.02% 0.01% 0.01% 0.01% 0.01% 0.01% 0.06% 0.03% 8.60% 0.09%	11.31 10.47 - 0.85 12,414.20 5,135.25 7,153.00 6.76 - 31.31 - 0.78 87.11 884.55 - 0.25 - 884.30	0.00% 0.74% 1.78% 9.07% 0.14% 0.03% 0.00% 1.11% 0.09%	1,009,197.35 810,410.31 8,980.80 17,663.78 53,295.85 106,992.96 11,853.65 87,730.82 42,970.18 2,904.93 695.78 35,467.21 4,548.40 	41.91% 80.26% 1.13% 40.97% 69.06% 41.55% 34.02% 5.26% 14.89% 3.68% 14.63% 10.35% 4.42% 14.64% 3.31% 0.21% 1.48%
Pollution tracking and monitoring a Pollutants tracking and monitoring Environmental laboratory services Transportation, storage, mail services Unspecified at family level Mail and cargo transport Passenger transport Material packing and handling Storage Transport services Transport services Transportation repair or maintenanc Management and admin services Unspecified at family level Management advisory services Human resources services Legal services Real estate services Marketing and distribution Trade policy and services Business administration services Public relations and professional c Engineering and research services Unspecified at family level Professional engineering services Computer services Economics Statistics Manufacturing technologies Earth science services Information Technology Service Deli Biological science services Editorial, design, graphic services Unspecified at family level	7713 7714 7810 7811 7812 7813 7814 7818 8010 8011 8012 8013 8014 8015 8016 8017 8110 8111 8112 8113 8114 8115 8116 8117	1,804.28 146.72 9.48 2,407,901.97 191,754.85 1,009,705.06 793,817.82 43,117.39 77,174.62 257,489.12 34,843.11 1,667,639.19 283,397.63 288,617.83 4,756.29 342,778.23 102,998.51 7,022.87 551,348.80 7,816.99 998,102.93 111,735.76 345,892.45 339,763.39 3,306.51 14,000.08 31,705.06 3,630.24 145,143.14 2,926.31 232,418.49 42,685.66	54.64 47.57 	0.00% 0.02% 0.01% 0.01% 0.01% 0.01% 0.01% 0.05% 0.04% 0.05% 0.03% 0.09% 0.14% 0.03%	11.31 - 10.47 0.85 12,414.20 5,135.25 7,153.00 6.76 - 31.31 - 0.78 87.11 884.55 - 0.25 - 884.30	0.00% 0.74% 1.78% 9.07% 0.14% 0.03% 0.00% 1.11% 0.09% 0.00% 2.79%	1,009,197.35 810,410.31 8,980.80 17,663.78 53,295.85 106,992.96 11,853.65 87,730.82 42,970.18 2,904.93 695.78 35,467.21 4,548.40 	41.91% 80.26% 1.13% 40.97% 69.06% 41.55% 34.02% 5.26% 14.89% 3.68% 14.63% 10.35% 4.42% 14.64% 3.31% 0.21% 1.48% 11.98% 11.98%
Pollution tracking and monitoring a Pollutants tracking and monitoring Environmental laboratory services Transportation, storage, mail services Unspecified at family level Mail and cargo transport Passenger transport Material packing and handling Storage Transport services Transport services Transportation repair or maintenanc Management and admin services Unspecified at family level Management advisory services Human resources services Legal services Real estate services Marketing and distribution Trade policy and services Business administration services Public relations and professional c Engineering and research services Computer services Economics Statistics Manufacturing technologies Earth science services Information Technology Service Deli Biological science services Editorial, design, graphic services Unspecified at family level Advertising	7713 7714 7810 7811 7812 7813 7814 7818 8010 8011 8012 8013 8014 8015 8016 8017 8110 8111 8112 8113 8114 8115 8116 8117	1,804.28 146.72 9.48 2,407,901.97 191,754.85 1,009,705.06 793,817.82 43,117.39 77,174.62 257,489.12 34,843.11 1,667,639.19 283,397.63 288,617.84 78,902.03 4,756.29 342,778.23 102,998.51 7,022.87 551,348.80 7,816.99 998,102.93 111,735.76 345,892.45 339,763.39 3,306.51 14,000.08 31,705.06 3,630.24 145,143.14 2,926.31 232,418.49 42,685.66 8,931.13	54.64 47.57 	0.00% 0.02% 0.01% 0.01% 0.01% 0.01% 0.01% 0.05%	11.31 10.47 - 0.85 12,414.20 5,135.25 7,153.00 6.76 - 31.31 - 0.78 87.11 884.55 - 0.25 - 884.30 - 321.32	0.00% 0.74% 1.78% 9.07% 0.14% 0.03% 0.00% 1.11% 0.09% 0.00% 2.79%	1,009,197.35 810,410.31 8,980.80 17,663.78 53,295.85 106,992.96 11,853.65 87,730.82 42,970.18 2,904.93 695.78 35,467.21 4,548.40 	41.91% 80.26% 1.13% 40.97% 69.06% 41.55% 34.02% 5.26% 14.89% 3.68% 14.63% 10.35% 4.42% 14.64% 3.31% 0.21% 1.48% 1.75% 1.98%
Pollution tracking and monitoring a Pollutants tracking and monitoring Environmental laboratory services Transportation, storage, mail services Unspecified at family level Mail and cargo transport Passenger transport Material packing and handling Storage Transport services Transport services Unspecified at family level Management and admin services Unspecified at family level Management advisory services Human resources services Legal services Real estate services Marketing and distribution Trade policy and services Business administration services Public relations and professional c Engineering and research services Unspecified at family level Professional engineering services Computer services Economics Statistics Manufacturing technologies Earth science services Information Technology Service Deli Biological science services Unspecified at family level Advertising Writing and translations	7713 7714 7810 7811 7812 7813 7814 7818 8010 8011 8012 8013 8014 8015 8016 8017 8111 8112 8113 8114 8115 8116 8117	1,804.28 146.72 9.48 2,407,901.97 191,754.85 1,009,705.06 793,817.82 43,117.39 77,174.62 257,489.12 34,843.11 1,667,639.19 283,397.63 288,617.84 78,902.03 4,756.29 342,778.23 102,998.51 7,022.87 551,348.80 7,816.99 998,102.93 111,735.76 345,892.45 339,763.39 3,306.51 14,000.08 31,705.06 3,630.24 145,143.14 2,926.31 232,418.49 42,685.66 8,931.13 98,833.24	54.64 - 47.57 7.07 148.62 - 18.95 3.27 14.01 - 56.18 56.20 620.47 - 107.95 284.47 - 28.04 - 200.01 - 71.48 - 4.45 1.35	0.00% 0.02% 0.01% 0.01% 0.01% 0.01% 0.01% 0.04% 0.06% 0.03% 8.60% 0.09% 0.14% 0.05% 0.00%	11.31 - 10.47 	0.00% 0.00% 0.74% 1.78% 9.07% 0.14% 0.03% 0.00% 1.11% 0.09% 0.00% 2.79%	1,009,197.35 810,410.31 8,980.80 17,663.78 53,295.85 106,992.96 11,853.65 87,730.82 42,970.18 2,904.93 695.78 35,467.21 4,548.40 	41.91% 80.26% 1.13% 40.97% 69.06% 41.55% 34.02% 5.26% 14.89% 3.68% 14.63% 10.35% 4.42% 14.64% 3.31% 0.21% 1.48% 1.48% 1.75% 7.69% 0.62%
Pollution tracking and monitoring a Pollutants tracking and monitoring Environmental laboratory services Transportation, storage, mail services Unspecified at family level Mail and cargo transport Passenger transport Material packing and handling Storage Transport services Transportation repair or maintenanc Management and admin services Unspecified at family level Management advisory services Human resources services Legal services Real estate services Marketing and distribution Trade policy and services Business administration services Public relations and professional c Engineering and research services Unspecified at family level Professional engineering services Computer services Economics Statistics Manufacturing technologies Earth science services Information Technology Service Deli Biological science services Unspecified at family level Advertising Writing and translations Reproduction services	7713 7714 7810 7811 7812 7813 7814 7818 8010 8011 8012 8013 8014 8015 8016 8017 8110 8111 8112 8113 8114 8115 8116 8117	1,804.28 146.72 9.48 2,407,901.97 191,754.85 1,009,705.06 793,817.82 43,117.39 77,174.62 257,489.12 34,843.11 1,667,639.19 283,397.63 288,617.84 78,902.03 4,756.29 342,778.23 102,998.51 7,022.87 551,348.80 7,816.99 998,102.93 111,735.76 345,892.45 339,763.39 3,306.51 14,000.08 31,705.06 3,630.24 145,143.14 2,926.31 232,418.49 42,685.66 8,931.13 98,833.24 61,317.45	54.64 47.57 	0.00% 0.02% 0.01% 0.01% 0.01% 0.01% 0.01% 0.05%	11.31 10.47 - 0.85 12,414.20 5,135.25 7,153.00 6.76 - 31.31 - 0.78 87.11 884.55 - 0.25 - 884.30 - 321.32	0.00% 0.74% 1.78% 9.07% 0.14% 0.03% 0.00% 1.11% 0.09% 0.00% 2.79%	1,009,197.35 810,410.31 8,980.80 17,663.78 53,295.85 106,992.96 11,853.65 87,730.82 42,970.18 2,904.93 695.78 35,467.21 4,548.40 	41.91% 80.26% 1.13% 40.97% 69.06% 41.55% 34.02% 5.26% 14.89% 3.68% 14.63% 10.35% 4.42% 14.64% 3.31% 0.21% 1.48% 1.75% 1.98%
Pollution tracking and monitoring a Pollutants tracking and monitoring Environmental laboratory services Transportation, storage, mail services Unspecified at family level Mail and cargo transport Passenger transport Material packing and handling Storage Transport services Transport services Transportation repair or maintenanc Management and admin services Unspecified at family level Management advisory services Human resources services Legal services Real estate services Marketing and distribution Trade policy and services Business administration services Public relations and professional c Engineering and research services Unspecified at family level Professional engineering services Computer services Economics Statistics Manufacturing technologies Earth science services Information Technology Service Deli Biological science services Editorial, design, graphic services Unspecified at family level Advertising Writing and translations Reproduction services Photographic services	7713 7714 7810 7811 7812 7813 7814 7818 8010 8011 8012 8013 8014 8015 8016 8017 8110 8111 8112 8113 8114 8115 8116 8117	1,804.28 146.72 9.48 2,407,901.97 191,754.85 1,009,705.06 793,817.82 43,117.39 77,174.62 257,489.12 34,843.11 1,667,639.19 283,397.63 288,617.84 78,902.03 4,756.29 342,778.23 102,998.51 7,022.87 551,348.80 7,816.99 998,102.93 111,735.76 345,892.45 339,763.39 3,306.51 14,000.08 31,705.06 3,630.24 145,143.14 2,926.31 232,418.49 42,685.66 8,931.13 98,833.24 61,317.45 6,088.30	54.64 47.57	0.00% 0.02% 0.01% 0.01% 0.01% 0.01% 0.01% 0.03% 8.60% 0.03% 0.05% 0.05% 0.00% 0.02%	11.31 - 10.47 0.85 12,414.20 5,135.25 7,153.00 6.76 - 31.31 - 0.78 87.11 884.55 0.25 884.30 195.29 125.71	0.00% 0.74% 1.78% 9.07% 0.14% 0.03% 0.00% 1.11% 0.09% 0.14% 0.20% 0.21%	1,009,197.35 810,410.31 8,980.80 17,663.78 53,295.85 106,992.96 11,853.65 87,730.82 42,970.18 2,904.93 695.78 35,467.21 4,548.40 	41.91% 80.26% 1.13% 40.97% 69.06% 41.55% 34.02% 5.26% 14.89% 3.68% 14.63% 10.35% 4.42% 14.64% 3.31% 0.21% 1.48% 1.48% 1.75% 7.69% 0.62%
Pollution tracking and monitoring a Pollutants tracking and monitoring Environmental laboratory services Transportation, storage, mail services Unspecified at family level Mail and cargo transport Passenger transport Material packing and handling Storage Transport services Transport services Transportation repair or maintenanc Management and admin services Unspecified at family level Management advisory services Human resources services Legal services Real estate services Marketing and distribution Trade policy and services Business administration services Public relations and professional c Engineering and research services Computer services Economics Statistics Manufacturing technologies Earth science services Information Technology Service Deli Biological science services Unspecified at family level Advertising Writing and translations Reproduction services Photographic services Graphic design	7713 7714 7810 7811 7812 7813 7814 7818 8010 8011 8012 8013 8014 8015 8016 8017 8110 8111 8112 8113 8114 8115 8116 8117	1,804.28 146.72 9.48 2,407,901.97 191,754.85 1,009,705.06 793,817.82 43,117.39 77,174.62 257,489.12 34,843.11 1,667,639.19 283,397.63 288,617.84 78,902.03 4,756.29 342,778.23 102,998.51 7,022.87 551,348.80 7,816.99 998,102.93 111,735.76 345,892.45 339,763.39 3,306.51 14,000.08 31,705.06 3,630.24 145,143.14 2,926.31 232,418.49 42,685.66 8,931.13 98,833.24 61,317.45 6,088.30 14,008.37	54.64 - 47.57 7.07 148.62 - 18.95 3.27 14.01 - 56.18 56.20 620.47 - 107.95 284.47 - 28.04 - 200.01 - 71.48 - 4.45 1.35	0.00% 0.02% 0.01% 0.01% 0.01% 0.01% 0.01% 0.04% 0.06% 0.03% 8.60% 0.09% 0.14% 0.05% 0.00%	11.31 - 10.47 0.85 12,414.20 - 5,135.25 7,153.00 6.76 - 31.31 - 0.78 87.11 884.55 0.25 884.30 195.29 125.71 - 0.31	0.00% 0.00% 0.74% 1.78% 9.07% 0.14% 0.03% 0.00% 1.11% 0.09% 0.00% 2.79%	1,009,197.35 810,410.31 8,980.80 17,663.78 53,295.85 106,992.96 11,853.65 87,730.82 42,970.18 2,904.93 695.78 35,467.21 4,548.40 	41.91% 80.26% 1.13% 40.97% 69.06% 41.55% 34.02% 5.26% 14.89% 3.68% 14.63% 10.35% 4.42% 14.64% 3.31% 0.21% 1.48% 1.48% 1.75% 7.69% 0.62%
Pollution tracking and monitoring a Pollutants tracking and monitoring Environmental laboratory services Transportation, storage, mail services Unspecified at family level Mail and cargo transport Passenger transport Material packing and handling Storage Transport services Transport services Transportation repair or maintenanc Management and admin services Unspecified at family level Management advisory services Human resources services Legal services Real estate services Marketing and distribution Trade policy and services Business administration services Public relations and professional c Engineering and research services Computer services Economics Statistics Manufacturing technologies Earth science services Information Technology Service Deli Biological science services Editorial, design, graphic services Unspecified at family level Advertising Writing and translations Reproduction services Photographic services Graphic design Professional artists and performers	7713 7714 7810 7811 7812 7813 7814 7818 8010 8011 8012 8013 8014 8015 8016 8017 8110 8111 8112 8113 8114 8115 8116 8117	1,804.28 146.72 9.48 2,407,901.97 191,754.85 1,009,705.06 793,817.82 43,117.39 77,174.62 257,489.12 34,843.11 1,667,639.19 283,397.63 288,617.84 78,902.03 4,756.29 342,778.23 102,998.51 7,022.87 551,348.80 7,816.99 998,102.93 111,735.76 345,892.45 339,763.39 3,306.51 14,000.08 31,705.06 3,630.24 145,143.14 2,926.31 232,418.49 42,685.66 8,931.13 98,833.24 61,317.45 6,088.30 14,008.37 554.35	54.64 47.57	0.00% 0.02% 0.01% 0.01% 0.01% 0.01% 0.01% 0.04% 0.05% 0.00% 0.05% 0.00% 0.02% 0.37%	11.31	0.00% 0.74% 1.78% 9.07% 0.14% 0.03% 0.00% 1.11% 0.09% 0.14% 0.20% 0.21%	1,009,197.35 810,410.31 8,980.80 17,663.78 53,295.85 106,992.96 11,853.65 87,730.82 42,970.18 2,904.93 695.78 35,467.21 4,548.40	41.91% 80.26% 1.13% 40.97% 69.06% 41.55% 34.02% 5.26% 14.89% 3.68% 14.63% 10.35% 4.42% 14.64% 3.31% 0.21% 1.48% 1.75% 1.98% 1.75%
Pollution tracking and monitoring a Pollutants tracking and monitoring Environmental laboratory services Transportation, storage, mail services Unspecified at family level Mail and cargo transport Passenger transport Material packing and handling Storage Transport services Transport services Transportation repair or maintenanc Management and admin services Unspecified at family level Management advisory services Human resources services Legal services Real estate services Marketing and distribution Trade policy and services Business administration services Public relations and professional c Engineering and research services Computer services Economics Statistics Manufacturing technologies Earth science services Information Technology Service Deli Biological science services Editorial, design, graphic services Unspecified at family level Advertising Writing and translations Reproduction services Photographic services Graphic design Professional artists and performers Public sector related services	7713 7714 7810 7811 7812 7813 7814 7818 8010 8011 8012 8013 8014 8015 8016 8017 8110 8111 8112 8113 8114 8115 8116 8117	1,804.28 146.72 9.48 2,407,901.97 191,754.85 1,009,705.06 793,817.82 43,117.39 77,174.62 257,489.12 34,843.11 1,667,639.19 283,397.63 288,617.84 78,902.03 4,756.29 342,778.23 102,998.51 7,022.87 551,348.80 7,816.99 998,102.93 111,735.76 345,892.45 339,763.39 3,306.51 14,000.08 31,705.06 3,630.24 145,143.14 2,926.31 232,418.49 42,685.66 8,931.13 98,833.24 61,317.45 6,088.30 14,008.37 554.35	54.64 47.57	0.00% 0.02% 0.01% 0.01% 0.01% 0.01% 0.01% 0.03% 8.60% 0.03% 0.05% 0.05% 0.00% 0.02%	11.31 -10.47 	0.00% 0.74% 1.78% 9.07% 0.14% 0.03% 0.00% 1.11% 0.09% 0.14% 0.20% 0.21%	1,009,197.35 810,410.31 8,980.80 17,663.78 53,295.85 106,992.96 11,853.65 87,730.82 42,970.18 2,904.93 695.78 35,467.21 4,548.40 	41.91% 80.26% 1.13% 40.97% 69.06% 41.55% 34.02% 5.26% 14.89% 3.68% 14.63% 10.35% 4.42% 14.64% 3.31% 0.21% 1.48% 1.48% 1.75% 7.69% 0.62%
Pollution tracking and monitoring a Pollutants tracking and monitoring Environmental laboratory services Transportation, storage, mail services Unspecified at family level Mail and cargo transport Passenger transport Material packing and handling Storage Transport services Transport services Transportation repair or maintenanc Management and admin services Unspecified at family level Management advisory services Human resources services Legal services Real estate services Marketing and distribution Trade policy and services Business administration services Public relations and professional c Engineering and research services Computer services Economics Statistics Manufacturing technologies Earth science services Information Technology Service Deli Biological science services Editorial, design, graphic services Unspecified at family level Advertising Writing and translations Reproduction services Photographic services Graphic design Professional artists and performers	7713 7714 7810 7811 7812 7813 7814 7818 8010 8011 8012 8013 8014 8015 8016 8017 8110 8111 8112 8113 8114 8115 8116 8117	1,804.28 146.72 9.48 2,407,901.97 191,754.85 1,009,705.06 793,817.82 43,117.39 77,174.62 257,489.12 34,843.11 1,667,639.19 283,397.63 288,617.84 78,902.03 4,756.29 342,778.23 102,998.51 7,022.87 551,348.80 7,816.99 998,102.93 111,735.76 345,892.45 339,763.39 3,306.51 14,000.08 31,705.06 3,630.24 145,143.14 2,926.31 232,418.49 42,685.66 8,931.13 98,833.24 61,317.45 6,088.30 14,008.37 554.35	54.64 47.57	0.00% 0.02% 0.01% 0.01% 0.01% 0.01% 0.01% 0.04% 0.05% 0.00% 0.05% 0.00% 0.02% 0.37%	11.31	0.00% 0.74% 1.78% 9.07% 0.14% 0.03% 0.00% 1.11% 0.09% 0.14% 0.20% 0.21%	1,009,197.35 810,410.31 8,980.80 17,663.78 53,295.85 106,992.96 11,853.65 87,730.82 42,970.18 2,904.93 695.78 35,467.21 4,548.40	41.91% 80.26% 1.13% 40.97% 69.06% 41.55% 34.02% 5.26% 14.89% 3.68% 14.63% 10.35% 4.42% 14.64% 3.31% 0.21% 1.48% 1.75% 1.98% 1.75%



Telecommunications melals services	Spend at family level (Thousand USD)	Family	Total	UNWTO	%	UPU	%	WFP	%
Information services \$312							/0		
Financial and insurance services 20,415.66 1,226.77 0,60% 737.66 0,30% 6,773.88 3,35%						_		-	1.0070
Unspecified at family level 23,999.38 -		0012				737 66	0.36%	6 773 98	3 35%
Development finance				-	0.0070	-	0.0070	-	0.0070
Accounting and bookkeeping services Barking and investment Barking and Barking		8410		-		1 48	0.00%	3 080 18	6 27%
Banking and investment 8412 28,171.04 424.46 1.51% 1.643.92 5.14% Credit agencies 8413 52,484.52 1.150.72 1.84% 73.92 0.12% 1.112.12 1.78% Credit agencies 8414 332.432 4.38 1.35% 0.20 0.06% 1.152.12 1.78% Credit agencies 8414 332.432 4.38 1.35% 0.20 0.06% 1.78% Credit agencies 478.832.89 2.88 0.00% 0.46 0.00% 2.242.80 0.47% 0.47% 0.00% 0.46 0.00% 2.242.80 0.47% 0.00% 0.46 0.00% 0.46 0.00% 2.242.80 0.47% 0.00% 0.46 0.00% 0.46 0.00% 0.47% 0.00% 0.0				67 57	0.18%				
Insurance and retirement services 8414 \$24.98.52 1,150.72 1,84% 73.92 0,12% 1,112,12 1,78% Credit agencies 8414 \$24.32 4,38 1,35% 0,20 0,06% 0,46 0,00% 2,242.80 0,47% 1,112,12 1,78% 1,140,944 1,409.84 1,				-	0.1070				
Credit agencies				1 150 72	1 84%			,	
Healthcare services								- 1,112.12	1.7070
Unspecified at family level 1,409,84 -		0111						2 242 80	0.47%
Comprehensive health services 8510 444,150.32 2.68 0.00% - - -					0.0070		0.0070		011 /0
Disease prevention and control 8511 5,290.95		8510			0.00%			_	
Medical practice 6512 23,467.81 - 0.03 0.00% - Both Medical Surgical Equipment Maintena 8513 879.88 - - 2,242.80 81.08% Both Medical Surgical Equipment Maintena 8516 305.39 - </td <td></td> <td></td> <td></td> <td></td> <td>0.0070</td> <td>_</td> <td></td> <td>_</td> <td></td>					0.0070	_		_	
Medical science research and experi 8513 879.88 -						0.03	0.00%	_	
Food and nutrition services				-			0.0070	-	
Medical Surgical Equipment Maintena 8516 305.39 - - -								2 242 80	81 O8%
Death and dying support services 8517 81.99 - - -				-				2,242.00	01.0070
Diagnoses of infectious and parasit 5521 10.44 -				-				-	
Diagnoses of diseases of the muscul 8537 0.43 - 0.40 100.00% 1.05.11 0.85% 16,226.79 9.29% 1.05.26 1.05.									
Education and training services							100.000/	-	
Unspecified at family level 9,345,89		0337			0.009/			46 226 70	0.209/
Vocational training					0.00%	,	0.63%	10,230.79	9.29%
Alternative educational systems		0040					0.040/		2.400/
Educational institutions								3,542.80	3.40%
Specialized educational services 8613						1,098.28	33.53%	-	
Educational facilities			,		2 222/	-		-	
Travel, food and lodging					0.02%		0.00%	12,693.93	29.01%
Unspecified at family level 39,073.70		8614							
Restaurants and catering				117.70	0.04%	3,478.03	1.31%	3,090.37	1.16%
Hotels and lodging and meeting faci 9011 132,490.21 45,95 0.03% 208.05 0.16% 2,944.15 2,22% 172.49 125.49				-	2 2 2 2 4	-	2 2 4 2 4	-	/
Travel facilitation	<u> </u>								
Performing arts			•					,	
Commercial sports				2.35	0.00%	3,188.59	5.79%	125.49	0.23%
Entertainment services						-		-	
Personal and domestic services 2,032.94 - - 851.91 41.91%						-		-	
Unspecified at family level		9015		44.34	3.28%	_		-	
Personal appearance Demonstrict and personal assistance Demonstrict Demonstric	Personal and domestic services		2,032.94	-		-		851.91	41.91%
Domestic and personal assistance 9111 2,000.24 -	Unspecified at family level		0.99	-		-		-	
Public order and security services 513,287.39 167.65 0.03% 18.70 0.00% 24,394.18 4.75%	Personal appearance	9110	31.71	-		-		-	
Unspecified at family level 9210 9210 9,079.72	Domestic and personal assistance	9111	2,000.24	-		-		851.91	42.59%
Public order and safety 9210 9,079.72	Public order and security services		513,287.39	167.65	0.03%	18.70	0.00%	24,394.18	4.75%
Military services and national defe 9211 122,869.14	Unspecified at family level		25,035.97	-		-		-	
Security and personal safety 9212 356,302.56 167.65 0.05% 18.70 0.01% 24.394.18 6.85%	Public order and safety	9210	9,079.72	-		-		-	
Politics and civic affairs services	Military services and national defe	9211	122,869.14	-		-		-	
Politics and civic affairs services	Security and personal safety	9212	356,302.56	167.65	0.05%	18.70	0.01%	24,394.18	6.85%
Unspecified at family level	Politics and civic affairs services		240,768.64	17.76	0.01%		0.62%	63,860.54	26.52%
Socio political conditions 9311 1,119.00 - - - - - - - - -	Unspecified at family level		1,655.45	-		-		-	
International relations	Political systems and institutions	9310	553.03	-		-		-	
Humanitarian aid and relief 9313 89,365.08 - - 23,609.15 26.42%	Socio political conditions	9311	1,119.00	-		-		-	
Humanitarian aid and relief 9313 89,365.08 - - 23,609.15 26.42%	International relations	9312	55,400.89	-		1,486.68	2.68%	30,530.41	55.11%
Community and social services 9314 47,051.16 17.76 0.04% - - - - - Public administration and finance s 9315 42,121.94 - 0.23 0.00% 9,720.98 23.08% Taxation 9316 919.60 - <	Humanitarian aid and relief	9313		-		· -		23,609.15	26.42%
Public administration and finance s 9315 42,121.94 - 0.23 0.00% 9,720.98 23.08% Taxation 9316 919.60 -	Community and social services	9314	47,051,16	17.76	0.04%	_		, <u> </u>	
Taxation 9316 919.60 - - - - Trade policy and regulation 9317 2.582.49 - - - - Organizations and clubs 17,936.73 - - - - Unspecified at family level 78.50 - - - Work related organizations 9410 7,641.59 - - - Civic organizations and association 9413 10.216.64 - - - Land, building and structures 179,993.16 - 0.46 0.00% 16,638.59 9.24% Land parcels 9510 348.53 - - - - Permanent buildings and structures 9512 28,768.88 - 0.46 0.00% 1,903.41 6.62% Portable buildings and structures 9513 19,516.05 - - - -						0.23	0.00%	9.720.98	23.08%
Trade policy and regulation 9317 2.582.49 - - - - Organizations and clubs 17,936.73 - - - - Unspecified at family level 78.50 - - - - Work related organizations 9410 7,641.59 - - - Civic organizations and association 9413 10.216.64 - - - Land, building and structures 179,993.16 - 0.46 0.00% 16,638.59 9.24% Land parcels 9510 348.53 - - - - Permanent buildings and structures 9512 28,768.88 - 0.46 0.00% 1,903.41 6.62% Portable buildings and structures 9513 19,516.05 -				_		-		-	
Organizations and clubs 17,936.73 - - - Unspecified at family level 78.50 - - - Work related organizations 9410 7,641.59 - - - Civic organizations and association 9413 10.216.64 - - - Land, building and structures 179,993.16 - 0.46 0.00% 16,638.59 9.24% Land parcels 9510 348.53 - - - - Permanent buildings and structures 9512 28,768.88 - 0.46 0.00% 1,903.41 6.62% Portable buildings and structures 9513 19,516.05 - - - 136.99 0.70%				-		-		-	
Unspecified at family level 78.50									
Work related organizations 9410 7,641.59 -									
Civic organizations and association 9413 10,216.64 - - - - - - Land, building and structures 179,993.16 - 0.46 0.00% 16,638.59 9.24% Land parcels 9510 348.53 - - - - - Permanent buildings and structures 9512 28,768.88 - 0.46 0.00% 1,903.41 6.62% Portable buildings and structures 9513 19,516.05 - - 136.99 0.70%		9410							
Land, building and structures 179,993.16 - 0.46 0.00% 16,638.59 9.24% Land parcels 9510 348.53 -	G G							-	
Land parcels 9510 348.53 - - - - Permanent buildings and structures 9512 28,768.88 - 0.46 0.00% 1,903.41 6.62% Portable buildings and structures 9513 19,516.05 - - 136.99 0.70%		, , , <u>, , , , , , , , , , , , , , , , </u>					0.00%	16,638,59	9.24%
Permanent buildings and structures 9512 28,768.88 - 0.46 0.00% 1,903.41 6.62% Portable buildings and structures 9513 19,516.05 - - 136.99 0.70%		9510					0.0070	10,000.00	J.27/0
Portable buildings and structures 9513 19,516.05 136.99 0.70%							0.00%	1 903 41	6.62%
	O .					- 0.70	0.0070	,	
- 14,990.10 11.1176				-		<u>-</u>			
	1 Totabiloatoa ballalilya alla atlaota	0017	101,000.00					14,000.10	11.1170



Spend at family level (Thousand USD)	Family	Total	WHO	%	WIPO	%	WMO	%
Live plant and animal material	- allily	98,196.63	953.32	0.97%			***************************************	/0
		921.95	955.52	0.97 /0	-		-	
Unspecified at family level	1010		-		-			
Live animals	1010	10,284.51	-		-		-	
Animal feed	1012	7,221.51	-		-		-	
Animal containment and habitats	1013	825.96	-		-		-	
Seeds and bulbs and seedlings and c	1015	43,867.21	-		-		-	
Floriculture and silviculture produ	1016	1,690.95	_		_		_	
Fertilizers and plant nutrients and	1017							
		9,598.25	-	4.040/	-		-	
Pest control products	1019	23,772.78	953.32	4.01%	-		-	
Live plants of high species or vari	1021	6.80	-		-		-	
Fresh cut floral bouquets	1034	6.70	-		-		-	
Mineral and textile materials		11,753.55						
Unspecified at family level		118.66	-		_			
Minerals and ores and metals	1110	135.91						
			-		-			
Earth and stone	1111	7,158.98	-		-		-	
Non edible plant and forestry produ	1112	3,813.19	-		-		-	
Non edible animal products	1113	42.63	-		-		-	
Fibers and threads and yarns	1115	216.13	-		-		-	
Fabrics and leather materials	1116	227.92	_		_			
			-		-		-	
Alloys	1117	40.12	-		-			
Chemicals		6,121.91	-		-		-	
Unspecified at family level		1,224.27	-		-		-	
Explosive materials	1213	410.88	-		-		-	
Elements and gases	1214	1.437.33	_		-		-	
Additives	1216	2,494.95	<u>-</u>					
			-		-		-	
Colorants	1217	15.81	-		-		-	
Waxes and oils	1218	362.50	-		-		-	
Solvents	1219	3.90	-		-		-	
Compounds and mixtures	1235	172.05	-		-		-	
Pharmaceutical drug precursors	1236	0.23	-		-		-	
Resin, rubber, elastomeric material		377.45	_					
		2.42						
Unspecified at family level			-		-		-	
Rubber and elastomers	1310	0.65	-		-		-	
Resins and rosins and other resin d	1311	374.38	-		-		-	
Paper materials and products		12,187.56			150.11	1.23%		
Paper materials	1410	348.52	_		-		_	
Paper products	1411	10,950.17			150.11	1.37%		
			-		130.11	1.37 70	-	
Industrial use papers	1412	888.87			-			
Fuels and lubricants etc.		589,861.70	5.97	0.00%	-		1.18	0.00%
Unspecified at family level		9,551.15	-		-		-	
Fuels	1510	576,465.59	5.97	0.00%	-		1.18	0.00%
Gaseous fuels and additives	1511	573.90	-		-		-	
Lubricants and oils and greases and	1512	3,271.06	-		_		-	
	1312	4,659.57						
Mining and well drilling equipment			-		•		•	
Mining and quarrying machinery and	2010	2,245.34	-		-		-	
Well drilling and operation equipme	2011	1,076.66	-		-		-	
Oil and gas drilling and exploratio	2012	1,284.00	_		_		-	
Oil and gas operating and productio	2014	53.57	-		-		-	
	2014							
Farming, fishing equipment	0440	39,964.17	•		-		•	
Agricultural and forestry and lands	2110	33,917.90	-		-		-	
Fishing and aquaculture equipment	2111	6,046.27	-		-		-	
Building and construction machinery		8,643.38			140.36	1.62%		
Unspecified at family level		2,895.63	_		_		_	
Heavy construction machinery and eq	2210	5,747.75	_		140.36	2.44%	_	
	2210				140.50	2.44 /0	_	
Industrial manufacturing machinery		13,384.46	-		•		•	
Unspecified at family level		159.70	-		-		-	
Raw materials processing machinery	2310	2,339.02	-		-		-	
Textile and fabric machinery and ac	2312	4 0 4 0 0 4						
	2312	1,343.84	-		-		-	
Lapidary machinery and equipment	2312	1,343.84 51.89	-		-		-	
	2313	51.89	-		- - -		- - -	
Leatherworking repairing machinery	2313 2314	51.89 1,743.36	-		-		- - -	
Leatherworking repairing machinery Industrial process machinery and eq	2313 2314 2315	51.89 1,743.36 903.03	- - -		-		- - -	
Leatherworking repairing machinery Industrial process machinery and eq Foundry machines and equipment and	2313 2314 2315 2316	51.89 1,743.36 903.03 27.39	-		-			
Leatherworking repairing machinery Industrial process machinery and eq Foundry machines and equipment and Industrial food and beverage equipm	2313 2314 2315 2316 2318	51.89 1,743.36 903.03 27.39 1,529.63	- - - -		- - - -			
Leatherworking repairing machinery Industrial process machinery and eq Foundry machines and equipment and Industrial food and beverage equipm Mixers and their parts and accessor	2313 2314 2315 2316 2318 2319	51.89 1,743.36 903.03 27.39 1,529.63 100.08	- - - - -		-			
Leatherworking repairing machinery Industrial process machinery and eq Foundry machines and equipment and Industrial food and beverage equipm	2313 2314 2315 2316 2318	51.89 1,743.36 903.03 27.39 1,529.63	- - - -		- - - -			
Leatherworking repairing machinery Industrial process machinery and eq Foundry machines and equipment and Industrial food and beverage equipm Mixers and their parts and accessor Mass transfer equipment	2313 2314 2315 2316 2318 2319 2320	51.89 1,743.36 903.03 27.39 1,529.63 100.08 418.07	- - - - -		- - - - -			
Leatherworking repairing machinery Industrial process machinery and eq Foundry machines and equipment and Industrial food and beverage equipm Mixers and their parts and accessor Mass transfer equipment Electronic manufacturing machinery	2313 2314 2315 2316 2318 2319 2320 2321	51.89 1,743.36 903.03 27.39 1,529.63 100.08 418.07 4.31	- - - - - - -		- - - - - -			
Leatherworking repairing machinery Industrial process machinery and eq Foundry machines and equipment and Industrial food and beverage equipm Mixers and their parts and accessor Mass transfer equipment Electronic manufacturing machinery Sawmilling and lumber processing ma	2313 2314 2315 2316 2318 2319 2320 2321 2323	51.89 1,743.36 903.03 27.39 1,529.63 100.08 418.07 4.31 56.40	-		- - - - - - -			
Leatherworking repairing machinery Industrial process machinery and eq Foundry machines and equipment and Industrial food and beverage equipm Mixers and their parts and accessor Mass transfer equipment Electronic manufacturing machinery Sawmilling and lumber processing ma Metal cutting machinery and accesso	2313 2314 2315 2316 2318 2319 2320 2321 2323 2324	51.89 1,743.36 903.03 27.39 1,529.63 100.08 418.07 4.31 56.40 952.08	- - - - - - - -		- - - - - - -			
Leatherworking repairing machinery Industrial process machinery and eq Foundry machines and equipment and Industrial food and beverage equipm Mixers and their parts and accessor Mass transfer equipment Electronic manufacturing machinery Sawmilling and lumber processing ma Metal cutting machinery and accesso Metal forming machinery and accesso	2313 2314 2315 2316 2318 2319 2320 2321 2321 2323 2324 2325	51.89 1,743.36 903.03 27.39 1,529.63 100.08 418.07 4.31 56.40 952.08 1,049.87	- - - - - - - - - - -		- - - - - - - - - -		- - - - - - - -	
Leatherworking repairing machinery Industrial process machinery and eq Foundry machines and equipment and Industrial food and beverage equipm Mixers and their parts and accessor Mass transfer equipment Electronic manufacturing machinery Sawmilling and lumber processing ma Metal cutting machinery and accesso Metal forming machinery and accesso Welding and soldering and brazing m	2313 2314 2315 2316 2318 2319 2320 2321 2323 2324 2325 2327	51.89 1,743.36 903.03 27.39 1,529.63 100.08 418.07 4.31 56.40 952.08 1,049.87 440.76	- - - - - - - -		- - - - - - -			
Leatherworking repairing machinery Industrial process machinery and eq Foundry machines and equipment and Industrial food and beverage equipm Mixers and their parts and accessor Mass transfer equipment Electronic manufacturing machinery Sawmilling and lumber processing ma Metal cutting machinery and accesso Metal forming machinery and accesso	2313 2314 2315 2316 2318 2319 2320 2321 2321 2323 2324 2325	51.89 1,743.36 903.03 27.39 1,529.63 100.08 418.07 4.31 56.40 952.08 1,049.87	- - - - - - - - - - -		- - - - - - - - - -		- - - - - - - -	
Leatherworking repairing machinery Industrial process machinery and eq Foundry machines and equipment and Industrial food and beverage equipm Mixers and their parts and accessor Mass transfer equipment Electronic manufacturing machinery Sawmilling and lumber processing ma Metal cutting machinery and accesso Metal forming machinery and accesso Welding and soldering and brazing m	2313 2314 2315 2316 2318 2319 2320 2321 2323 2324 2325 2327 2328	51.89 1,743.36 903.03 27.39 1,529.63 100.08 418.07 4.31 56.40 952.08 1,049.87 440.76 47.86	- - - - - - - - - - -		- - - - - - - - - -		- - - - - - - -	
Leatherworking repairing machinery Industrial process machinery and eq Foundry machines and equipment and Industrial food and beverage equipm Mixers and their parts and accessor Mass transfer equipment Electronic manufacturing machinery Sawmilling and lumber processing ma Metal cutting machinery and accesso Metal forming machinery and accesso Welding and soldering and brazing m Metal treatment machinery Industrial machine tools	2313 2314 2315 2316 2318 2319 2320 2321 2323 2324 2325 2327 2328 2329	51.89 1,743.36 903.03 27.39 1,529.63 100.08 418.07 4.31 56.40 952.08 1,049.87 440.76 47.86 2,111.36	- - - - - - - - - - -		- - - - - - - - - -		- - - - - - - -	
Leatherworking repairing machinery Industrial process machinery and eq Foundry machines and equipment and Industrial food and beverage equipm Mixers and their parts and accessor Mass transfer equipment Electronic manufacturing machinery Sawmilling and lumber processing ma Metal cutting machinery and accesso Metal forming machinery and accesso Welding and soldering and brazing m Metal treatment machinery Industrial machine tools Wire machinery and equipment	2313 2314 2315 2316 2318 2319 2320 2321 2323 2324 2325 2327 2328	51.89 1,743.36 903.03 27.39 1,529.63 100.08 418.07 4.31 56.40 952.08 1,049.87 440.76 47.86 2,111.36 105.82	- - - - - - - - - - - - - - - - - - -	7.25%			- - - - - - - -	
Leatherworking repairing machinery Industrial process machinery and eq Foundry machines and equipment and Industrial food and beverage equipm Mixers and their parts and accessor Mass transfer equipment Electronic manufacturing machinery Sawmilling and lumber processing ma Metal cutting machinery and accesso Metal forming machinery and accesso Welding and soldering and brazing m Metal treatment machinery Industrial machine tools Wire machinery and equipment Material handling machinery	2313 2314 2315 2316 2318 2319 2320 2321 2323 2324 2325 2327 2328 2329	51.89 1,743.36 903.03 27.39 1,529.63 100.08 418.07 4.31 56.40 952.08 1,049.87 440.76 47.86 2,111.36 105.82 73,549.32	- - - - - - - - - - -	7.35%			- - - - - - - - - - - - -	
Leatherworking repairing machinery Industrial process machinery and eq Foundry machines and equipment and Industrial food and beverage equipm Mixers and their parts and accessor Mass transfer equipment Electronic manufacturing machinery Sawmilling and lumber processing ma Metal cutting machinery and accesso Metal forming machinery and accesso Welding and soldering and brazing m Metal treatment machinery Industrial machiner tools Wire machinery and equipment Material handling machinery Unspecified at family level	2313 2314 2315 2316 2318 2319 2320 2321 2323 2324 2325 2327 2328 2329 2330	51.89 1,743.36 903.03 27.39 1,529.63 100.08 418.07 4.31 56.40 952.08 1,049.87 440.76 47.86 2,111.36 105.82 73,549.32 9,779.97	- - - - - - - - - - - - - - - - - - -	7.35%			- - - - - - - - - - - - - - - - - - -	
Leatherworking repairing machinery Industrial process machinery and eq Foundry machines and equipment and Industrial food and beverage equipm Mixers and their parts and accessor Mass transfer equipment Electronic manufacturing machinery Sawmilling and lumber processing ma Metal cutting machinery and accesso Metal forming machinery and accesso Welding and soldering and brazing m Metal treatment machinery Industrial machiner tools Wire machinery and equipment Material handling machinery Unspecified at family level Material handling machinery and equ	2313 2314 2315 2316 2318 2319 2320 2321 2323 2324 2325 2327 2328 2329 2330	51.89 1,743.36 903.03 27.39 1,529.63 100.08 418.07 4.31 56.40 952.08 1,049.87 440.76 47.86 2,111.36 105.82 73,549.32 9,779.97 12,764.47	5,404.96				- - - - - - - - - - - - -	
Leatherworking repairing machinery Industrial process machinery and eq Foundry machines and equipment and Industrial food and beverage equipm Mixers and their parts and accessor Mass transfer equipment Electronic manufacturing machinery Sawmilling and lumber processing ma Metal cutting machinery and accesso Metal forming machinery and accesso Welding and soldering and brazing m Metal treatment machinery Industrial machiner tools Wire machinery and equipment Material handling machinery Unspecified at family level	2313 2314 2315 2316 2318 2319 2320 2321 2323 2324 2325 2327 2328 2329 2330	51.89 1,743.36 903.03 27.39 1,529.63 100.08 418.07 4.31 56.40 952.08 1,049.87 440.76 47.86 2,111.36 105.82 73,549.32 9,779.97	- - - - - - - - - - - - - - - - - - -	7.35% 5.35%			- - - - - - - - - - - - - - - - - - -	
Leatherworking repairing machinery Industrial process machinery and eq Foundry machines and equipment and Industrial food and beverage equipm Mixers and their parts and accessor Mass transfer equipment Electronic manufacturing machinery Sawmilling and lumber processing ma Metal cutting machinery and accesso Metal forming machinery and accesso Welding and soldering and brazing m Metal treatment machinery Industrial machiner tools Wire machinery and equipment Material handling machinery Unspecified at family level Material handling machinery and equ Containers and storage	2313 2314 2315 2316 2318 2319 2320 2321 2323 2324 2325 2327 2328 2329 2330	51.89 1,743.36 903.03 27.39 1,529.63 100.08 418.07 4.31 56.40 952.08 1,049.87 440.76 47.86 2,111.36 105.82 73,549.32 9,779.97 12,764.47 33,147.96	5,404.96				-	
Leatherworking repairing machinery Industrial process machinery and eq Foundry machines and equipment and Industrial food and beverage equipm Mixers and their parts and accessor Mass transfer equipment Electronic manufacturing machinery Sawmilling and lumber processing ma Metal cutting machinery and accesso Metal forming machinery and accesso Welding and soldering and brazing m Metal treatment machinery Industrial machine tools Wire machinery and equipment Material handling machinery Unspecified at family level Material handling machinery and equ Containers and storage Packaging materials	2313 2314 2315 2316 2318 2319 2320 2321 2323 2324 2325 2327 2328 2329 2330	51.89 1,743.36 903.03 27.39 1,529.63 100.08 418.07 4.31 56.40 952.08 1,049.87 440.76 47.86 2,111.36 105.82 73,549.32 9,779.97 12,764.47 33,147.96 4,835.04	5,404.96 - 1,774.96	5.35%			-	
Leatherworking repairing machinery Industrial process machinery and eq Foundry machines and equipment and Industrial food and beverage equipm Mixers and their parts and accessor Mass transfer equipment Electronic manufacturing machinery Sawmilling and lumber processing ma Metal cutting machinery and accesso Metal forming machinery and accesso Welding and soldering and brazing m Metal treatment machinery Industrial machine tools Wire machinery and equipment Material handling machinery Unspecified at family level Material handling machinery and equ Containers and storage Packaging materials Industrial refrigeration	2313 2314 2315 2316 2318 2319 2320 2321 2323 2324 2325 2327 2328 2329 2330 2410 2411 2412 2413	51.89 1,743.36 903.03 27.39 1,529.63 100.08 418.07 4.31 56.40 952.08 1,049.87 440.76 47.86 2,111.36 105.82 73,549.32 9,779.97 12,764.47 33,147.96 4,835.04 6,823.96	5,404.96				-	
Leatherworking repairing machinery Industrial process machinery and eq Foundry machines and equipment and Industrial food and beverage equipm Mixers and their parts and accessor Mass transfer equipment Electronic manufacturing machinery Sawmilling and lumber processing ma Metal cutting machinery and accesso Metal forming machinery and accesso Welding and soldering and brazing m Metal treatment machinery Industrial machine tools Wire machinery and equipment Material handling machinery Unspecified at family level Material handling machinery and equ Containers and storage Packaging materials Industrial refrigeration Packing supplies	2313 2314 2315 2316 2318 2319 2320 2321 2323 2324 2325 2327 2328 2329 2330	51.89 1,743.36 903.03 27.39 1,529.63 100.08 418.07 4.31 56.40 952.08 1,049.87 440.76 47.86 2,111.36 105.82 73,549.32 9,779.97 12,764.47 33,147.96 4,835.04 6,823.96 6,197.92	- - - - - - - - 5,404.96 - 1,774.96	5.35% 53.19%	- - - - - - - - - - - - - - - - - - -		- - - - - - - - - - - - - - - - - - -	
Leatherworking repairing machinery Industrial process machinery and eq Foundry machines and equipment and Industrial food and beverage equipm Mixers and their parts and accessor Mass transfer equipment Electronic manufacturing machinery Sawmilling and lumber processing ma Metal cutting machinery and accesso Metal forming machinery and accesso Welding and soldering and brazing m Metal treatment machinery Industrial machine tools Wire machinery and equipment Material handling machinery Unspecified at family level Material handling machinery and equ Containers and storage Packaging materials Industrial refrigeration Packing supplies Motor vehicles and parts	2313 2314 2315 2316 2318 2319 2320 2321 2323 2324 2325 2327 2328 2329 2330 2410 2411 2412 2413	51.89 1,743.36 903.03 27.39 1,529.63 100.08 418.07 4.31 56.40 952.08 1,049.87 440.76 47.86 2,111.36 105.82 73,549.32 9,779.97 12,764.47 33,147.96 4,835.04 6,823.96 6,197.92 373,728.80	5,404.96 - 1,774.96	5.35%				0.02%
Leatherworking repairing machinery Industrial process machinery and eq Foundry machines and equipment and Industrial food and beverage equipm Mixers and their parts and accessor Mass transfer equipment Electronic manufacturing machinery Sawmilling and lumber processing ma Metal cutting machinery and accesso Metal forming machinery and accesso Welding and soldering and brazing m Metal treatment machinery Industrial machine tools Wire machinery and equipment Material handling machinery Unspecified at family level Material handling machinery and equ Containers and storage Packaging materials Industrial refrigeration Packing supplies Motor vehicles and parts Unspecified at family level	2313 2314 2315 2316 2318 2319 2320 2321 2323 2324 2325 2327 2328 2329 2330 2410 2411 2412 2413	51.89 1,743.36 903.03 27.39 1,529.63 100.08 418.07 4.31 56.40 952.08 1,049.87 440.76 47.86 2,111.36 105.82 73,549.32 9,779.97 12,764.47 33,147.96 4,835.04 6,823.96 6,197.92	- - - - - - - - 5,404.96 - 1,774.96	5.35% 53.19%	- - - - - - - - - - - - - - - - - - -		- - - - - - - - - - - - - - - - - - -	0.02%
Leatherworking repairing machinery Industrial process machinery and eq Foundry machines and equipment and Industrial food and beverage equipm Mixers and their parts and accessor Mass transfer equipment Electronic manufacturing machinery Sawmilling and lumber processing ma Metal cutting machinery and accesso Metal forming machinery and accesso Welding and soldering and brazing m Metal treatment machinery Industrial machine tools Wire machinery and equipment Material handling machinery Unspecified at family level Material handling machinery and equ Containers and storage Packaging materials Industrial refrigeration Packing supplies Motor vehicles and parts	2313 2314 2315 2316 2318 2319 2320 2321 2323 2324 2325 2327 2328 2329 2330 2410 2411 2412 2413	51.89 1,743.36 903.03 27.39 1,529.63 100.08 418.07 4.31 56.40 952.08 1,049.87 440.76 47.86 2,111.36 105.82 73,549.32 9,779.97 12,764.47 33,147.96 4,835.04 6,823.96 6,197.92 373,728.80	- - - - - - - - 5,404.96 - 1,774.96	5.35% 53.19%				0.02% 0.02%
Leatherworking repairing machinery Industrial process machinery and eq Foundry machines and equipment and Industrial food and beverage equipm Mixers and their parts and accessor Mass transfer equipment Electronic manufacturing machinery Sawmilling and lumber processing ma Metal cutting machinery and accesso Metal forming machinery and accesso Welding and soldering and brazing m Metal treatment machinery Industrial machine tools Wire machinery and equipment Material handling machinery Unspecified at family level Material handling machinery and equ Containers and storage Packaging materials Industrial refrigeration Packing supplies Motor vehicles and parts Unspecified at family level	2313 2314 2315 2316 2318 2319 2320 2321 2323 2324 2325 2327 2328 2329 2330 2410 2411 2412 2413 2414	51.89 1,743.36 903.03 27.39 1,529.63 100.08 418.07 4.31 56.40 952.08 1,049.87 440.76 47.86 2,111.36 105.82 73,549.32 9,779.97 12,764.47 33,147.96 4,835.04 6,823.96 6,197.92 373,728.80 44,507.11	5,404.96 - - - - - - - - - - - - - - - - - - -	5.35% 53.19% 5.37%			- - - - - - - - - - - - - - - - - - -	

Spend at family level (Thousand USD)	Family	Total	WHO	%	WIPO	%	WMO	%
Aircraft	2513	250.72	-	,,	-	,,	-	70
Spacecraft	2515	0.79	-		-		-	
Non motorized cycles	2516	946.23	-		-		-	
Transportation components and syste	2517	34,571.66	-		-		-	
Vehicle bodies and trailers Transportation services equipment	2518 2519	1,366.60 3.046.73	-		-		-	
Aerospace systems and components an	2520	9.47	-		-		-	
Power generation machinery	2020	121,006.93	-				4.50	0.00%
Unspecified at family level		3.59	-		-		-	0.0070
Power sources	2610	24,359.32	-		-		-	
Batteries and generators and kineti	2611	55,828.49	-		-		4.50	0.01%
Electrical wire and cable and harne	2612	9,549.62	-		-		-	
Power generation	2613	29,652.26	-		-		-	
Atomic and nuclear energy machinery Tools and general machinery	2614	1,613.66 113,917.45	-		-		-	
Unspecified at family level		91,029.25			- :		· -	
Hand tools	2711	21,568.71			-		_	
Hydraulic machinery and equipment	2712	733.79	-		-		-	
Pneumatic machinery and equipment	2713	99.29	-		-		-	
Automotive specialty tools	2714	486.40	-		-		-	
Structures, construction components		197,255.78	272.89	0.14%	-		-	
Unspecified at family level	2010	86,660.48	-		-		-	
Structural components and basic sha Concrete and cement and plaster	3010 3011	7,847.39 8,280.84	-		-		-	
Roads and landscape	3012	6,096.48			-		-	
Structural building products	3013	16,267.37	-		-		-	
Insulation	3014	434.72	-		-		-	
Exterior finishing materials	3015	7,808.69	-		-		-	
Interior finishing materials	3016	1,966.43	-		-		-	
Doors and windows and glass	3017	1,104.29	-		-		-	
Plumbing fixtures	3018	832.45	-	40.400/	-		-	
Construction and maintenance suppor	3019	2,027.18	272.89	13.46%	-		-	
Portable Structure Building Compone Structural materials	3024 3026	4,274.46 53.654.99	-		-		-	
Manufacturing components	3020	15,437.19	-		<u> </u>		_	
Unspecified at family level		0.22	-		-		-	
Forgings	3113	1.21	-		-		-	
Rope and chain and cable and wire a	3115	3,980.70	-		-		-	
Hardware	3116	8,295.96	-		-		-	
Bearings and bushings and wheels an	3117	40.54	-		-		-	
Packings glands boots and covers	3118	0.18	-		-		-	
Grinding and polishing and smoothin	3119	9.40	-		-		-	
Adhesives and sealants Paints and primers and finishes	3120 3121	227.81 859.19	-		-		-	
Industrial optics	3124	8.50			-			
Pneumatic and hydraulic and electri	3125	1,910.80	-		_		-	
Housings and cabinets and casings	3126	41.07	-		-		-	
Stampings and sheet components	3128	0.89	-		-		-	
Fabricated sheet assemblies	3134	7.53	-		-		-	
Magnets and magnetic materials	3138	2.47	-		-		-	
Machinings	3139	0.37	-		-		-	
Gaskets Seals	3140 3141	17.00	-		-		-	
Electronic components	3141	33.36 3,513.61	-		<u>-</u>			
Printed circuits and integrated cir	3210	535.03						
Discrete semiconductor devices	3211	1.33	-		_		-	
Passive discrete components	3212	272.25	-		-		-	
Electronic hardware and component p	3213	2,511.34	-		-		-	
Automation control devices and comp	3215	193.66	-		-		-	
Electrical systems components		73,220.68	-		-		•	
Unspecified at family level	2042	1.58	-		-		-	
Lamps and lightbulbs and lamp compo	3910	33,510.72	-		-		-	
Lighting Fixtures and Accessories Electrical equipment and components	3911 3912	7,173.61 31,751.63	-		-		-	
Electrical wire management devices	3913	783.15			-		_	
Distribution equipment	00.0	35,297.91	25.14	0.07%			-	
Unspecified at family level		0.31	-		-		-	
Heating and ventilation and air cir	4010	13,636.07	25.14	0.18%	-		-	
Fluid and gas distribution	4014	691.87	-		-		-	
Industrial pumps and compressors	4015	12,788.47	-		-		-	
Industrial filtering and purificati	4016	3,607.07	-		-		-	
Pipe piping and pipe fittings Tubes tubing and tube fittings	4017 4018	4,517.07 57.05	-		-		-	
Laboratory and testing equipment	7010	113,017.80	25,086.21	22.20%	-		2,389.83	2.11%
Unspecified at family level		20,107.68		/0			2,369.63	1 1 70
Laboratory and scientific equipment	4110	42,425.30	20,484.04	48.28%	-		-	
Measuring and observing and testing	4111	36,091.52	4,602.17	12.75%	-		2,389.83	6.62%
Laboratory supplies and fixtures	4112	14.393.29			-			
Medical equipment	4.6	615,732.11	58,234.62	9.46%	-		-	
Unspecified at family level	4.2e	271,504.75	857.13	0.32%	-		-	
Veterinary equipment and supplies	4212	3,752.45	-		-		-	
Medical apparel and textiles Patient care and treatment products	4213 4214	1,115.55 49,625.49	- 13,141.26	26.48%	-		-	
Dental equipment and supplies	4214	49,625.49 774.57	13, 141.20	20.4070	-		-	
Dialysis equipment and supplies	4216	0.94			-		-	
a., 5.5 5qa.pmont and odppiloo		0.04						

Spend at family level (Thousand USD)	Family	Total	WHO	%	WIPO	%	WMO	%
	I allilly				WIFO	/0	VVIVIO	/0
Mobile medical services products		76,320.91	26,234.81	34.37%	-		-	
Patient exam and monitoring product	4218	18,495.91	16,081.63	86.95%	-		-	
Medical facility products	4219	18,566.44	-		-		-	
Medical diagnostic imaging and nucl	4220	3,439.35	1,192.30	34.67%	-		-	
Independent living aids for the phy	4221	13,529.71	· -		-		-	
Intravenous and arterial administra	4222	189.31	_		_		_	
	4223							
Clinical nutrition		151,073.34	-		-		-	
Orthopedic and prosthetic and sport	4224	211.85	-		-		-	
Physical and occupational therapy a	4225	5.04	-		-		-	
Postmortem and mortuary equipment a	4226	38.21	-		-		-	
Respiratory and anesthesia and resu	4227	3,081.43	727.50	23.61%	_		_	
Medical cleaning and sterilization	4228	1,474.50	-	20.0170	_			
					-			
Surgical products	4229	1,086.03	-		-		-	
Medical training and education supp	4230	1,023.61	-		-		-	
Wound care products	4231	422.73	-		-		_	
IT and communications equipment		458,930.92	23,768.75	5.18%	504.02	0.11%	1,599.42	0.35%
Unspecified at family level		51,903.44		0070		0,	-	0.0070
	4040		4 204 27	0.400/	-		F 00	0.000/
Communications Devices and Accessor	4319	21,128.09	1,364.37	6.46%	-		5.92	0.03%
Components for information technolo	4320	24,208.98	-		210.37	0.87%	-	
Computer Equipment and Accessories	4321	196,122.15	16,890.59	8.61%	288.20	0.15%	414.41	0.21%
Data Voice or Multimedia Network Eq	4322	101,422.09	987.41	0.97%	_		437.99	0.43%
Software	4323	64,146.16	4,526.38	7.06%	5.45	0.01%	741.10	1.16%
Office equipment	4020		18,253.47					
		157,379.21	10,253.47	11.60%	1,062.08	0.67%	60.62	0.04%
Unspecified at family level		28,656.02	-		83.83	0.29%	-	
Office machines and their supplies	4410	84,148.09	-		-		-	
Office and desk accessories	4411	10,702.82	-		-		-	
Office supplies	4412	33,872.28	18,253.47	53.89%	978.25	2.89%	60.62	0.18%
	7714			00.0370		2.03/0		
Printing, photo and AV equipment		16,408.01	-		-		36.30	0.22%
Unspecified at family level		24.27	-		-		-	
Printing and publishing equipment	4510	2,613.63	-		-		-	
Audio and visual presentation and c	4511	9,382.16	_		_		36.30	0.39%
Photographic or filming or video eq	4512	4,024.22	_		_		-	
Photographic and recording media	4513	345.78	-		-		-	
Photographic filmmaking supplies	4514	17.95	-		-			
Security and safety equipment		71,568.55	297.30	0.42%			0.22	0.00%
Unspecified at family level		75.75	-		_		-	-
Light weapons and ammunition	4610	8,744.01	_					
			-		_		-	
Rockets and subsystems	4613	13.39	-		-			
Law enforcement	4615	12,429.07	-		-		-	
Public safety and control	4616	452.17	-		-		-	
Security surveillance and detection	4617	17,552.48	_		_		0.22	0.00%
Personal safety and protection	4618	8,350.64	297.30	3.56%	_		-	0.0070
				3.30 /0	-			
Fire protection	4619	3,024.14	-		-		-	
Defense and law enforcement and sec	4620	12,513.71	-		-		-	
Workplace safety equipment and supp	4621	1,290.22	-		-		-	
Military weapon and ammunition disa	4622	7,122.98	_		_		_	
Cleaning equipment	TOLL	28,313.84						
			•		•		•	
Unspecified at family level		48.12	-		-		-	
Water and wastewater treatment supp	4710	22,569.12	-		-		-	
Industrial laundry and dry cleaning	4711	388.45	-		-		-	
Janitorial equipment	4712	1,748.88	_		_		_	
Cleaning and janitorial supplies	4713	3,559.26						
	47 13		40.50	0.400/	<u>-</u>		_	
Services industry equipment		13,840.49	13.53	0.10%	-		-	
Institutional food services equipme	4810	13,562.49	13.53	0.10%	-		-	
Vending machines	4811	39.96	-		-		-	
Funeral equipment and materials	4813	238.04	-		_		-	
Sports and recreational equipment		170,462.56	571.72	0.34%	_			
				0.54 /6				
Unspecified at family level	40.40	3.94	-		-		-	
Collectibles and awards	4910	2,029.89	-		-		-	
Camping and outdoor equipment and a	4912	164,067.13	571.72	0.35%	-		-	
Fishing and hunting equipment	4913	17.06	-		-		-	
Winter sports equipment	4915	36.13	-		-		-	
Field and court sports equipment	4916	488.29	<u> </u>		- -		-	
			-		-		-	
Gymnastics and boxing equipment	4917	107.18	-		-		-	
Target and table games and equipmen	4918	97.95	-		-		-	
Fitness equipment	4920	998.67	-		-		-	
Other sports	4921	77.95	-		-		-	
Sports equipment and accessories	4922	2,528.10	_		_		_	
Recreation and playground and swimm	4924	10.28	-		-		-	
	4524							
Food and beverage products		1,891,217.08	-		-		-	
Unspecified at family level		1,361,183.19	-		-		-	
Nuts and seeds	5010	1,268.24	-		-		-	
Meat and poultry products	5011	974.84	_		_		_	
Seafood	5012	8,543.14	-		_			
							-	
Dairy products and eggs	5013	13,197.83	-		-		-	
Edible oils and fats	5015	8,598.83	-		-		-	
Chocolate and sugars and sweeteners	5016	3,663.88	-		-		-	
Seasonings and preservatives	5017	35.79	-		-		-	
_ saccgc and procertail 100		4,099.17						
Bread and bakery products	5010		-		-		-	
Bread and bakery products	5018						_	
Bread and bakery products Prepared and preserved foods	5019	443,400.63	-		-			
			-		-		-	
Prepared and preserved foods Beverages	5019 5020	443,400.63 3,050.57	- - -		- - -		- -	
Prepared and preserved foods Beverages Tobacco and smoking products and su	5019 5020 5021	443,400.63 3,050.57 12.23	-		-		- - -	
Prepared and preserved foods Beverages Tobacco and smoking products and su Cereal and pulse products	5019 5020 5021 5022	443,400.63 3,050.57 12.23 32,506.24	-		-		- - -	
Prepared and preserved foods Beverages Tobacco and smoking products and su	5019 5020 5021	443,400.63 3,050.57 12.23	-		-		- - - -	

Spend at family level (Thousand USD)	Family	Total _	WHO	%	WIPO	%	WMO	%
Dried organic fruit	5033	0.18	-		-		-	
Canned or jarred fruit	5036	19.45	-		-		-	
Canned or jarred organic fruit	5037	39.56	_		_		_	
Fresh fruit purees	5038	1.30	_		_		_	
Fresh vegetables	5040	2,953.94						
J			-		-		-	
Organic fresh vegetables	5041	11.37	-		-		-	
Dried vegetables	5042	6,372.55	-		-		-	
Canned or jarred vegetables	5046	361.90	-		-		-	
Canned or jarred organic vegetables	5047	32.26	-		-		-	
Nutritional supplements	5050	709.64	-		_		-	
Pharmaceuticals, contraceptives, vaccines		2,832,451.84	34,276.79	1.21%	_			
Unspecified at family level		1,897,084.90	20,735.05	1.09%	_			
Amebicides and trichomonacides and	5110	140.208.70	772.37	0.55%				
		.,		0.5570	-		-	
Antiarrythmics and antianginals and	5112	1,039.55	-		-		-	
Hematolic drugs	5113	3,415.26	-		-		-	
Central nervous system drugs	5114	1,749.82	-		-		-	
Autonomic nervous system drugs	5115	53.78	-		-		-	
Drugs affecting the respiratory tra	5116	567.83	-		-		-	
Drugs affecting the gastrointestina	5117	834.77	_		_		_	
Hormones and hormone antagonists	5118	37,925.13	_		_		_	
Agents affecting water and electrol	5119	2,999.54	-		-		-	
			40.700.40	0.000/	-		-	
Immunomodulating drugs	5120	612,146.00	12,720.43	2.08%	-		-	
Drugs affecting the ears, eye, nose	5124	865.68	-		-		-	
Adrenergic blocking agents	5126	184.24	-		-		-	
Anaesthetic drugs and related adjun	5127	174.47	-		-		-	
Antibacterials	5128	5,557.04	-		-		-	
Antidepressants	5129	4.31	_		_		-	
Antifungal drugs	5130	464.47	-		_		-	
			-				-	
Antihistamines or H1 blockers	5131	541.96	-		-		-	
Antihyperlipidemic and hypocholeste	5132	490.69	-		-		-	
Antipsychotics	5133	0.02	-		-		-	
Antiviral drugs	5134	40,084.26	-		-		-	
Estrogens and progestins and intern	5135	76,909.36	-		-		-	
Controlled substance analgesics	5137	12.41	-		-		-	
Nonsteroidal anti inflammatory drug	5138	663.65	_		_		_	
Sympathomimetic or adrenergic drugs	5139	337.58						
			-		-		-	
Tranquilizers and antimanic and ant	5140	1.68	-		-		-	
Corticosteroids	5142	173.99	-		-		-	
Antihypertensive drugs	5143	7,604.33	-		-		-	
Radiopharmaceuticals and contrast m	5144	222.95	-		-		-	
Anthelmintics	5145	99.66	48.94	49.11%	_		_	
Antiseptics	5147	33.82	-		-		-	
Domestic appliances and electronics		130,116.42	-				_	
Unspecified at family level		2,940.64						
	5210		-		-		-	
Floor coverings		2,031.24	-		-		-	
Bedclothes and table and kitchen li	5212	79,574.41	-		-		-	
Window treatments	5213	654.97	-		-		-	
Domestic appliances	5214	2,785.40	-		-		-	
Domestic kitchenware and kitchen su	5215	29,054.57	_		_		_	
Consumer electronics	5216	13,075.19	-		-		-	
Apparel, luggage and personal care		133,303.03	-		_		_	
Unspecified at family level		51,445.52						
	5310		-		-		-	
Clothing		29,783.56	-		-		-	
Footwear	5311	2,443.26	-		-		-	
Luggage and handbags and packs and	5312	177.36	-		-		-	
Personal care products	5313	49,448.19	-		-		-	
Sewing supplies and accessories	5314	5.13	-		_		-	
Timepieces, jewelry and gemstones		76.27						1
Unspecified at family level		60.64	_		_		-	
Timepieces	5411	15.63	_				_	
Published products	V-7 1 1	90,526.99			318.68	0.35%	35.30	0.04%
Linenacified of family layer								0.04%
Unspecified at family level		54,802.70	-		318.68	0.58%	-	
Printed media	5510	28,968.94	-		-		35.30	0.12%
Electronic reference material	5511	1,033.91	-		-		-	
Signage and accessories	5512	5,721.44	-				-	
Furniture		92,147.19			775.96	0.84%	41.94	0.05%
Unspecified at family level		361.55	-			70		5.0070
Accommodation furniture	5610	75,811.31	-		775.96	1.02%	41.94	0.06%
			-		110.90	1.0∠ 70	41.94	0.00%
Commercial and industrial furniture	5611	13,962.64	-		-		-	
Classroom and instructional and ins	5612	1,967.79	-		-		-	
Merchandising furniture and accesso	5613	25.18	-		-		-	
Decorative adornments		18.73	-		-		-	
Musical instruments and arts and crafts	5614		000 44	0.63%	-		-	
Musical Histiulilelits allu alts allu cialis	5614	96,291.68	606.14					
	5614		606.14 -		-		_	
Unspecified at family level		83,224.02	-		-		-	
Unspecified at family level Developmental and professional teac	6010	83,224.02 9,569.22		6.33%			-	
Unspecified at family level Developmental and professional teac Arts and crafts equipment and acces	6010 6012	83,224.02 9,569.22 162.64	-				- - -	
Unspecified at family level Developmental and professional teac Arts and crafts equipment and acces Musical Instruments and parts and a	6010 6012 6013	83,224.02 9,569.22 162.64 3,243.52	- 606.14 - -				- - -	
Unspecified at family level Developmental and professional teac Arts and crafts equipment and acces Musical Instruments and parts and a Toys and games	6010 6012	83,224.02 9,569.22 162.64 3,243.52 92.28	-				- - - -	
Unspecified at family level Developmental and professional teac Arts and crafts equipment and acces Musical Instruments and parts and a	6010 6012 6013 6014	83,224.02 9,569.22 162.64 3,243.52	- 606.14 - -					
Unspecified at family level Developmental and professional teac Arts and crafts equipment and acces Musical Instruments and parts and a Toys and games	6010 6012 6013	83,224.02 9,569.22 162.64 3,243.52 92.28	- 606.14 - - -		- - -		-	
Unspecified at family level Developmental and professional teac Arts and crafts equipment and acces Musical Instruments and parts and a Toys and games Financial instruments products	6010 6012 6013 6014	83,224.02 9,569.22 162.64 3,243.52 92.28 2,766.30	- 606.14 - - - -		-		-	
Unspecified at family level Developmental and professional teac Arts and crafts equipment and acces Musical Instruments and parts and a Toys and games Financial instruments products Bank offered products Securities	6010 6012 6013 6014 6410 6411	83,224.02 9,569.22 162.64 3,243.52 92.28 2,766.30 0.58 8.47	- 606.14 - - - -		-		-	
Unspecified at family level Developmental and professional teac Arts and crafts equipment and acces Musical Instruments and parts and a Toys and games Financial instruments products Bank offered products Securities Insurable interest contracts	6010 6012 6013 6014 6410 6411 6412	83,224.02 9,569.22 162.64 3,243.52 92.28 2,766.30 0.58 8.47 104.85	- 606.14 - - - - -		-		- - - - - -	
Unspecified at family level Developmental and professional teac Arts and crafts equipment and acces Musical Instruments and parts and a Toys and games Financial instruments products Bank offered products Securities	6010 6012 6013 6014 6410 6411	83,224.02 9,569.22 162.64 3,243.52 92.28 2,766.30 0.58 8.47	- 606.14 - - - - -		-			



Spend at family level (Thousand USD)	Family	Total	WHO	%	WIPO	%	WMO	%
Farming, fishing, forestry services	r diriniy	31,759.11		/0		/0		70
Unspecified at family level		79.22	_		_		_	
Fisheries and aquaculture	7010	1,197.66	_		<u>-</u>		_	
Horticulture	7011	5,472.71	_		_		_	
Livestock services	7012	2,149.07	-		_		_	
Land and soil preparation and manag	7013	651.31	-		-		-	
Crop production and management and	7014	3,374.14	_		_		-	
Forestry	7015	1,409.60	-		-		-	
Wildlife and flora	7016	583.75	_		_		-	
Water resources development and ove	7017	16,841.64	-		-		-	
Mining, oil and gas services		2,392.55	_		_			
Mining services	7110	206.14	-		_		-	
Oil and gas exploration services	7111	79.38	-		-		-	
Well drilling and construction serv	7112	2,092.11	-		-		-	
Oil and gas data management and pro	7115	13,40	-		-		-	
Oil and gas well project management	7116	1.53	-		-		-	
Building and maintenance services		1,185,471.98	12,567.80	1.06%	7,136.85	0.60%	1,244.15	0.10%
Unspecified at family level		296,089.54	-		-		-	
Building and facility maintenance a	7210	328,446.83	12,567.80	3.83%	7,136.85	2.17%	1,188.47	0.36%
Residential building construction s	7211	22,039.85	-		-		-	
Nonresidential building constructio	7212	313,677.06	-		-		-	
Heavy construction services	7214	91,776.21	-		-		-	
Specialized trade construction and	7215	133,442.50	-		-		55.68	0.04%
Industrial manufacturing services		53,123.60	-		14.76	0.03%	-	
Unspecified at family level	70.40	65.42	-		-		-	
Plastic and chemical industries	7310	43.26	-		-		-	
Wood and paper industries	7311	35.53	-		-		-	
Food and beverage industries	7313	859.50 133.88	-		-		-	
Fibers and textiles and fabric indu Manufacturing support services	7314 7315		-		-		-	
Machinery and transport equipment m	7315	27,308.35 19.03	-		- 14.76	77.57%	-	
Manufacture of electrical goods and	7316	19.03	-		14.70	11.31%	-	
Machining and processing services	7317	24,654.23	-		-		-	
Industrial cleaning services	7510	96,211.86			1,490.17	1.55%	3.75	0.00%
Unspecified at family level		10.21			1,430.17	1.55 /6	- 3.73	0.00 /8
Decontamination services	7610	1,382.77	_		_		_	
Cleaning and janitorial services	7611	80,843.89	-		1,490.17	1.84%	3.75	0.00%
Refuse disposal and treatment	7612	12,821.47	-		-	110 170	-	0.0070
Toxic and hazardous waste cleanup	7613	1,153.52	-		-		-	
Environmental services		65,151.27	_		_			
Unspecified at family level		77.23	-		-		-	
Environmental management	7710	43,840.28	-		-		-	
Environmental protection	7711	19,273.27	-		-		-	
Pollution tracking and monitoring a	7712	1,804.28	-		-		-	
Pollutants tracking and monitoring	7713	146.72	-		-		-	
Environmental laboratory services	7714	9.48	_		-		-	
					1.558.79	0.06%	309.44	
Transportation, storage, mail services		2,407,901.97	16,541.01	0.69%	1,550.79	0.0070		0.01%
Transportation, storage, mail services Unspecified at family level		191,754.85	-		-		-	
Transportation, storage, mail services Unspecified at family level Mail and cargo transport	7810	191,754.85 1,009,705.06	,	1.20%	1,556.79 - 1,540.97	0.15%		0.01%
Transportation, storage, mail services Unspecified at family level Mail and cargo transport Passenger transport	7810 7811	191,754.85 1,009,705.06 793,817.82	-		-		- 70.43 -	
Transportation, storage, mail services Unspecified at family level Mail and cargo transport Passenger transport Material packing and handling	7810 7811 7812	191,754.85 1,009,705.06 793,817.82 43,117.39	- 12,111.20 - -	1.20%	-		70.43 - -	
Transportation, storage, mail services Unspecified at family level Mail and cargo transport Passenger transport Material packing and handling Storage	7810 7811 7812 7813	191,754.85 1,009,705.06 793,817.82 43,117.39 77,174.62	12,111.20 - - 526.31	1.20% 0.68%	1,540.97 - - -	0.15%	70.43 - - -	0.01%
Transportation, storage, mail services Unspecified at family level Mail and cargo transport Passenger transport Material packing and handling Storage Transport services	7810 7811 7812 7813 7814	191,754.85 1,009,705.06 793,817.82 43,117.39 77,174.62 257,489.12	- 12,111.20 - -	1.20%	-		70.43 - - - 237.16	0.01%
Transportation, storage, mail services Unspecified at family level Mail and cargo transport Passenger transport Material packing and handling Storage Transport services Transportation repair or maintenanc	7810 7811 7812 7813	191,754.85 1,009,705.06 793,817.82 43,117.39 77,174.62 257,489.12 34,843.11	- 12,111.20 - - 526.31 3,903.51	1.20% 0.68% 1.52%	1,540.97 - - - - 17.82	0.15%	- 70.43 - - - 237.16 1.85	0.01% 0.09% 0.01%
Transportation, storage, mail services Unspecified at family level Mail and cargo transport Passenger transport Material packing and handling Storage Transport services Transportation repair or maintenanc Management and admin services	7810 7811 7812 7813 7814	191,754.85 1,009,705.06 793,817.82 43,117.39 77,174.62 257,489.12 34,843.11 1,667,639.19	12,111.20 - - 526.31	1.20% 0.68%	1,540.97 - - -	0.15%	70.43 - - - 237.16	0.01%
Transportation, storage, mail services Unspecified at family level Mail and cargo transport Passenger transport Material packing and handling Storage Transport services Transportation repair or maintenanc Management and admin services Unspecified at family level	7810 7811 7812 7813 7814 7818	191,754.85 1,009,705.06 793,817.82 43,117.39 77,174.62 257,489.12 34,843.11 1,667,639.19 283,397.63	- 12,111.20 - - 526.31 3,903.51	1.20% 0.68% 1.52%	1,540.97 - - 17.82 - 22,824.70	0.15% 0.01% 1.37%	70.43 - - 237.16 1.85 415.12	0.01% 0.09% 0.01% 0.02%
Transportation, storage, mail services Unspecified at family level Mail and cargo transport Passenger transport Material packing and handling Storage Transport services Transportation repair or maintenanc Management and admin services Unspecified at family level Management advisory services	7810 7811 7812 7813 7814 7818	191,754.85 1,009,705.06 793,817.82 43,117.39 77,174.62 257,489.12 34,843.11 1,667,639.19 283,397.63 288,617.84	12,111.20 	1.20% 0.68% 1.52% 0.46%	1,540.97 - - 17.82 - 22,824.70 - 14,097.82	0.15% 0.01% 1.37% 4.88%	70.43 - - 237.16 1.85 415.12 171.16	0.01% 0.09% 0.01%
Transportation, storage, mail services Unspecified at family level Mail and cargo transport Passenger transport Material packing and handling Storage Transport services Transportation repair or maintenanc Management and admin services Unspecified at family level Management advisory services Human resources services	7810 7811 7812 7813 7814 7818	191,754.85 1,009,705.06 793,817.82 43,117.39 77,174.62 257,489.12 34,843.11 1,667,639.19 283,397.63 288,617.84 78,902.03	- 12,111.20 - - 526.31 3,903.51	1.20% 0.68% 1.52%	1,540.97 - - 17.82 - 22,824.70	0.15% 0.01% 1.37%	70.43 - - 237.16 1.85 415.12	0.01% 0.09% 0.01% 0.02%
Transportation, storage, mail services Unspecified at family level Mail and cargo transport Passenger transport Material packing and handling Storage Transport services Transportation repair or maintenanc Management and admin services Unspecified at family level Management advisory services	7810 7811 7812 7813 7814 7818	191,754.85 1,009,705.06 793,817.82 43,117.39 77,174.62 257,489.12 34,843.11 1,667,639.19 283,397.63 288,617.84 78,902.03 4,756.29	12,111.20 	1.20% 0.68% 1.52% 0.46%	1,540.97 - - 17.82 - 22,824.70 - 14,097.82	0.15% 0.01% 1.37% 4.88%	70.43 - 237.16 1.85 415.12 - 171.16	0.01% 0.09% 0.01% 0.02% 0.06%
Transportation, storage, mail services Unspecified at family level Mail and cargo transport Passenger transport Material packing and handling Storage Transport services Transportation repair or maintenanc Management and admin services Unspecified at family level Management advisory services Human resources services Legal services	7810 7811 7812 7813 7814 7818 8010 8011 8012	191,754.85 1,009,705.06 793,817.82 43,117.39 77,174.62 257,489.12 34,843.11 1,667,639.19 283,397.63 288,617.84 78,902.03	12,111.20 526.31 3,903.51 7,740.81	1.20% 0.68% 1.52% 0.46%	1,540.97 - - 17.82 22,824.70 14,097.82 7,470.49	0.15% 0.01% 1.37% 4.88%	70.43 - - 237.16 1.85 415.12 - 171.16	0.01% 0.09% 0.01% 0.02%
Transportation, storage, mail services Unspecified at family level Mail and cargo transport Passenger transport Material packing and handling Storage Transport services Transportation repair or maintenanc Management and admin services Unspecified at family level Management advisory services Human resources services Legal services Real estate services	7810 7811 7812 7813 7814 7818 8010 8011 8012 8013	191,754.85 1,009,705.06 793,817.82 43,117.39 77,174.62 257,489.12 34,843.11 1,667,639.19 283,397.63 288,617.84 78,902.03 4,756.29 342,778.23	12,111.20 526.31 3,903.51 7,740.81	1.20% 0.68% 1.52% 0.46%	1,540.97 - - 17.82 - 22,824.70 14,097.82 7,470.49	0.15% 0.01% 1.37% 4.88%	70.43 - 237.16 1.85 415.12 - 171.16	0.01% 0.09% 0.01% 0.02% 0.06%
Transportation, storage, mail services Unspecified at family level Mail and cargo transport Passenger transport Material packing and handling Storage Transport services Transportation repair or maintenanc Management and admin services Unspecified at family level Management advisory services Human resources services Legal services Real estate services Marketing and distribution	7810 7811 7812 7813 7814 7818 8010 8011 8012 8013 8014	191,754.85 1,009,705.06 793,817.82 43,117.39 77,174.62 257,489.12 34,843.11 1,667,639.19 283,397.63 288,617.84 78,902.03 4,756.29 342,778.23 102,998.51	12,111.20 526.31 3,903.51 7,740.81 - 7,740.81	1.20% 0.68% 1.52% 0.46%	1,540.97 - - 17.82 - 22,824.70 - 14,097.82 7,470.49	0.15% 0.01% 1.37% 4.88%	70.43 - 237.16 1.85 415.12 - 171.16 - 3.73	0.01% 0.09% 0.01% 0.02% 0.06%
Transportation, storage, mail services Unspecified at family level Mail and cargo transport Passenger transport Material packing and handling Storage Transport services Transportation repair or maintenanc Management and admin services Unspecified at family level Management advisory services Human resources services Legal services Real estate services Marketing and distribution Trade policy and services Business administration services Public relations and professional c	7810 7811 7812 7813 7814 7818 8010 8011 8012 8013 8014 8015	191,754.85 1,009,705.06 793,817.82 43,117.39 77,174.62 257,489.12 34,843.11 1,667,639.19 283,397.63 288,617.84 78,902.03 4,756.29 342,778.23 102,998.51 7,022.87	12,111.20 526.31 3,903.51 - 7,740.81 - - - -	1.20% 0.68% 1.52% 0.46% 9.81%	1,540.97 - - 17.82 - 22,824.70 14,097.82 7,470.49 - - - 1,256.40	0.15% 0.01% 1.37% 4.88% 9.47%	70.43 - 237.16 1.85 415.12 - 171.16 - 3.73 - 226.12 14.11	0.01% 0.09% 0.01% 0.02% 0.06% 0.00% 0.04% 0.18%
Transportation, storage, mail services Unspecified at family level Mail and cargo transport Passenger transport Material packing and handling Storage Transport services Transportation repair or maintenanc Management and admin services Unspecified at family level Management advisory services Human resources services Legal services Real estate services Marketing and distribution Trade policy and services Business administration services Public relations and professional c Engineering and research services	7810 7811 7812 7813 7814 7818 8010 8011 8012 8013 8014 8015 8016	191,754.85 1,009,705.06 793,817.82 43,117.39 77,174.62 257,489.12 34,843.11 1,667,639.19 283,397.63 288,617.84 78,902.03 4,756.29 342,778.23 102,998.51 7,022.87 551,348.80 7,816.99 998,102.93	12,111.20 526.31 3,903.51 7,740.81 - 7,740.81	1.20% 0.68% 1.52% 0.46%	1,540.97 - - 17.82 - 22,824.70 - 14,097.82 7,470.49 - - - - 1,256.40	0.15% 0.01% 1.37% 4.88% 9.47%	70.43 - 237.16 1.85 415.12 171.16 - 3.73 - 226.12	0.01% 0.09% 0.01% 0.02% 0.06% 0.00%
Transportation, storage, mail services Unspecified at family level Mail and cargo transport Passenger transport Material packing and handling Storage Transport services Transportation repair or maintenanc Management and admin services Unspecified at family level Management advisory services Human resources services Legal services Real estate services Marketing and distribution Trade policy and services Business administration services Public relations and professional c Engineering and research services Unspecified at family level	7810 7811 7812 7813 7814 7818 8010 8011 8012 8013 8014 8015 8016 8017	191,754.85 1,009,705.06 793,817.82 43,117.39 77,174.62 257,489.12 34,843.11 1,667,639.19 283,397.63 288,617.84 78,902.03 4,756.29 342,778.23 102,998.51 7,022.87 551,348.80 7,816.99 998,102.93 111,735.76	72,388.43	1.20% 0.68% 1.52% 0.46% 9.81%	1,540.97 - - 17.82 - 22,824.70 - 14,097.82 7,470.49 - - - 1,256.40 32,623.31	0.15% 0.01% 1.37% 4.88% 9.47% 0.23% 3.27%	70.43	0.01% 0.09% 0.01% 0.02% 0.06% 0.00% 0.04% 0.18%
Transportation, storage, mail services Unspecified at family level Mail and cargo transport Passenger transport Material packing and handling Storage Transport services Transportation repair or maintenanc Management and admin services Unspecified at family level Management advisory services Human resources services Legal services Real estate services Marketing and distribution Trade policy and services Business administration services Public relations and professional c Engineering and research services Unspecified at family level Professional engineering services	7810 7811 7812 7813 7814 7818 8010 8011 8012 8013 8014 8015 8016 8017	191,754.85 1,009,705.06 793,817.82 43,117.39 77,174.62 257,489.12 34,843.11 1,667,639.19 283,397.63 288,617.84 78,902.03 4,756.29 342,778.23 102,998.51 7,022.87 551,348.80 7,816.99 998,102.93 111,735.76 345,892.45	7,740.81 	1.20% 0.68% 1.52% 0.46% 9.81% 7.25% 12.27%	1,540.97	0.15% 0.01% 1.37% 4.88% 9.47% 0.23% 3.27% 0.19%	70.43 237.16 1.85 415.12 171.16 - 3.73 - 226.12 14.11 3,312.60	0.01% 0.09% 0.01% 0.02% 0.06% 0.00% 0.04% 0.18% 0.33%
Transportation, storage, mail services Unspecified at family level Mail and cargo transport Passenger transport Material packing and handling Storage Transport services Transportation repair or maintenanc Management and admin services Unspecified at family level Management advisory services Human resources services Legal services Real estate services Real estate services Business administration services Public relations and professional c Engineering and research services Unspecified at family level Professional engineering services Computer services	7810 7811 7812 7813 7814 7818 8010 8011 8012 8013 8014 8015 8016 8017	191,754.85 1,009,705.06 793,817.82 43,117.39 77,174.62 257,489.12 34,843.11 1,667,639.19 283,397.63 288,617.84 78,902.03 4,756.29 342,778.23 102,998.51 7,022.87 551,348.80 7,816.99 998,102.93 111,735.76 345,892.45 339,763.39	72,388.43	1.20% 0.68% 1.52% 0.46% 9.81%	1,540.97 - - 17.82 - 22,824.70 - 14,097.82 7,470.49 - - - 1,256.40 32,623.31	0.15% 0.01% 1.37% 4.88% 9.47% 0.23% 3.27%	70.43 237.16 1.85 415.12 171.16 - 3.73 - 226.12 14.11 3,312.60 - 17.72	0.01% 0.09% 0.01% 0.02% 0.06% 0.00% 0.04% 0.18%
Transportation, storage, mail services Unspecified at family level Mail and cargo transport Passenger transport Material packing and handling Storage Transport services Transportation repair or maintenanc Management and admin services Unspecified at family level Management advisory services Human resources services Legal services Real estate services Marketing and distribution Trade policy and services Business administration services Public relations and professional c Engineering and research services Unspecified at family level Professional engineering services Computer services Economics	7810 7811 7812 7813 7814 7818 8010 8011 8012 8013 8014 8015 8016 8017	191,754.85 1,009,705.06 793,817.82 43,117.39 77,174.62 257,489.12 34,843.11 1,667,639.19 283,397.63 288,617.84 78,902.03 4,756.29 342,778.23 102,998.51 7,022.87 551,348.80 7,816.99 998,102.93 111,735.76 345,892.45 339,763.39 3,306.51	7,740.81 	1.20% 0.68% 1.52% 0.46% 9.81% 7.25% 12.27%	1,540.97 	0.15% 0.01% 1.37% 4.88% 9.47% 0.23% 3.27% 0.19%	70.43 	0.01% 0.09% 0.01% 0.02% 0.06% 0.00% 0.04% 0.18% 0.33%
Transportation, storage, mail services Unspecified at family level Mail and cargo transport Passenger transport Material packing and handling Storage Transport services Transportation repair or maintenanc Management and admin services Unspecified at family level Management advisory services Human resources services Legal services Real estate services Marketing and distribution Trade policy and services Business administration services Public relations and professional c Engineering and research services Unspecified at family level Professional engineering services Computer services Economics Statistics	7810 7811 7812 7813 7814 7818 8010 8011 8012 8013 8014 8015 8016 8017	191,754.85 1,009,705.06 793,817.82 43,117.39 77,174.62 257,489.12 34,843.11 1,667,639.19 283,397.63 288,617.84 78,902.03 4,756.29 342,778.23 102,998.51 7,022.87 551,348.80 7,816.99 998,102.93 111,735.76 345,892.45 339,763.39 3,306.51 14,000.08	7,740.81 	1.20% 0.68% 1.52% 0.46% 9.81% 7.25% 12.27% 8.43%	1,540.97	0.15% 0.01% 1.37% 4.88% 9.47% 0.23% 3.27% 0.19%	70.43	0.01% 0.09% 0.01% 0.02% 0.06% 0.00% 0.04% 0.18% 0.33%
Transportation, storage, mail services Unspecified at family level Mail and cargo transport Passenger transport Material packing and handling Storage Transport services Transportation repair or maintenanc Management and admin services Unspecified at family level Management advisory services Human resources services Legal services Real estate services Marketing and distribution Trade policy and services Business administration services Public relations and professional c Engineering and research services Unspecified at family level Professional engineering services Computer services Economics Statistics Manufacturing technologies	7810 7811 7812 7813 7814 7818 8010 8011 8012 8013 8014 8015 8016 8017	191,754.85 1,009,705.06 793,817.82 43,117.39 77,174.62 257,489.12 34,843.11 1,667,639.19 283,397.63 288,617.84 78,902.03 4,756.29 342,778.23 102,998.51 7,022.87 551,348.80 7,816.99 998,102.93 111,735.76 345,892.45 339,763.39 3,306.51 14,000.08 31,705.06	7,740.81 	1.20% 0.68% 1.52% 0.46% 9.81% 7.25% 12.27%	1,540.97 	0.15% 0.01% 1.37% 4.88% 9.47% 0.23% 3.27% 0.19%	70.43	0.01% 0.09% 0.01% 0.02% 0.06% 0.00% 0.04% 0.18% 0.33% 0.01%
Transportation, storage, mail services Unspecified at family level Mail and cargo transport Passenger transport Material packing and handling Storage Transport services Transportation repair or maintenanc Management and admin services Unspecified at family level Management advisory services Human resources services Legal services Real estate services Marketing and distribution Trade policy and services Business administration services Public relations and professional c Engineering and research services Unspecified at family level Professional engineering services Computer services Economics Statistics Manufacturing technologies Earth science services	7810 7811 7812 7813 7814 7818 8010 8011 8012 8013 8014 8015 8016 8017 8110 8111 8112 8113 8114 8115	191,754.85 1,009,705.06 793,817.82 43,117.39 77,174.62 257,489.12 34,843.11 1,667,639.19 283,397.63 288,617.84 78,902.03 4,756.29 342,778.23 102,998.51 7,022.87 551,348.80 7,816.99 998,102.93 111,735.76 345,892.45 339,763.39 3,306.51 14,000.08 31,705.06 3,630.24	7,740.81 	1.20% 0.68% 1.52% 0.46% 9.81% 7.25% 12.27% 8.43%	1,540.97	0.15% 0.01% 1.37% 4.88% 9.47% 0.23% 3.27% 0.19% 0.88%	70.43	0.01% 0.09% 0.01% 0.02% 0.06% 0.00% 0.04% 0.18% 0.33% 11.12%
Transportation, storage, mail services Unspecified at family level Mail and cargo transport Passenger transport Material packing and handling Storage Transport services Transportation repair or maintenanc Management and admin services Unspecified at family level Management advisory services Human resources services Legal services Real estate services Marketing and distribution Trade policy and services Business administration services Public relations and professional c Engineering and research services Unspecified at family level Professional engineering services Computer services Economics Statistics Manufacturing technologies Earth science services Information Technology Service Deli	7810 7811 7812 7813 7814 7818 8010 8011 8012 8013 8014 8015 8016 8017 8110 8111 8112 8113 8114 8115 8116	191,754.85 1,009,705.06 793,817.82 43,117.39 77,174.62 257,489.12 34,843.11 1,667,639.19 283,397.63 288,617.84 78,902.03 4,756.29 342,778.23 102,998.51 7,022.87 551,348.80 7,816.99 998,102.93 111,735.76 345,892.45 339,763.39 3,306.51 14,000.08 31,705.06 3,630.24 145,143.14	7,740.81 	1.20% 0.68% 1.52% 0.46% 9.81% 7.25% 12.27% 8.43%	1,540.97	0.15% 0.01% 1.37% 4.88% 9.47% 0.23% 3.27% 0.19%	70.43	0.01% 0.09% 0.01% 0.02% 0.06% 0.00% 0.04% 0.18% 0.33% 0.01%
Transportation, storage, mail services Unspecified at family level Mail and cargo transport Passenger transport Material packing and handling Storage Transport services Transportation repair or maintenanc Management and admin services Unspecified at family level Management advisory services Human resources services Legal services Real estate services Marketing and distribution Trade policy and services Business administration services Public relations and professional c Engineering and research services Unspecified at family level Professional engineering services Computer services Economics Statistics Manufacturing technologies Earth science services Information Technology Service Deli Biological science services	7810 7811 7812 7813 7814 7818 8010 8011 8012 8013 8014 8015 8016 8017 8110 8111 8112 8113 8114 8115	191,754.85 1,009,705.06 793,817.82 43,117.39 77,174.62 257,489.12 34,843.11 1,667,639.19 283,397.63 288,617.84 78,902.03 4,756.29 342,778.23 102,998.51 7,022.87 551,348.80 7,816.99 998,102.93 111,735.76 345,892.45 339,763.39 3,306.51 14,000.08 31,705.06 3,630.24 145,143.14 2,926.31	7,740.81 	1.20% 0.68% 1.52% 0.46% 9.81% 7.25% 12.27% 8.43% 4.15%	1,540.97	0.15% 0.01% 1.37% 4.88% 9.47% 0.23% 3.27% 0.19% 0.88%	237.16 1.85 415.12 171.16 3.73 - 226.12 14.11 3,312.60 - 17.72 - 403.58 2,891.31	0.01% 0.09% 0.01% 0.02% 0.06% 0.00% 0.04% 0.18% 0.33% 0.01%
Transportation, storage, mail services Unspecified at family level Mail and cargo transport Passenger transport Material packing and handling Storage Transport services Transportation repair or maintenanc Management and admin services Unspecified at family level Management advisory services Human resources services Legal services Real estate services Marketing and distribution Trade policy and services Business administration services Public relations and professional c Engineering and research services Unspecified at family level Professional engineering services Computer services Economics Statistics Manufacturing technologies Earth science services Information Technology Service Deli Biological science services Editorial, design, graphic services	7810 7811 7812 7813 7814 7818 8010 8011 8012 8013 8014 8015 8016 8017 8110 8111 8112 8113 8114 8115 8116	191,754.85 1,009,705.06 793,817.82 43,117.39 77,174.62 257,489.12 34,843.11 1,667,639.19 283,397.63 288,617.84 78,902.03 4,756.29 342,778.23 102,998.51 7,022.87 551,348.80 7,816.99 998,102.93 111,735.76 345,892.45 339,763.39 3,306.51 14,000.08 31,705.06 3,630.24 145,143.14 2,926.31 232,418.49	7,740.81 	1.20% 0.68% 1.52% 0.46% 9.81% 7.25% 12.27% 8.43%	1,540.97	0.15% 0.01% 1.37% 4.88% 9.47% 0.23% 3.27% 0.19% 0.88%	70.43	0.01% 0.09% 0.01% 0.02% 0.06% 0.00% 0.04% 0.18% 0.33% 11.12%
Transportation, storage, mail services Unspecified at family level Mail and cargo transport Passenger transport Material packing and handling Storage Transport services Transportation repair or maintenanc Management and admin services Unspecified at family level Management advisory services Human resources services Legal services Real estate services Marketing and distribution Trade policy and services Business administration services Public relations and professional c Engineering and research services Unspecified at family level Professional engineering services Computer services Economics Statistics Manufacturing technologies Earth science services Information Technology Service Deli Biological science services Editorial, design, graphic services Unspecified at family level	7810 7811 7812 7813 7814 7818 8010 8011 8012 8013 8014 8015 8016 8017 8110 8111 8112 8113 8114 8115 8116 8117	191,754.85 1,009,705.06 793,817.82 43,117.39 77,174.62 257,489.12 34,843.11 1,667,639.19 283,397.63 288,617.84 78,902.03 4,756.29 342,778.23 102,998.51 7,022.87 551,348.80 7,816.99 998,102.93 111,735.76 345,892.45 339,763.39 3,306.51 14,000.08 31,705.06 3,630.24 145,143.14 2,926.31 232,418.49 42,685.66	7,740.81 	1.20% 0.68% 1.52% 0.46% 9.81% 7.25% 12.27% 8.43% 4.15%	1,540.97	0.15% 0.01% 1.37% 4.88% 9.47% 0.23% 3.27% 0.19% 0.88%	70.43 - 237.16 1.85 415.12 - 171.16 - 3.73 - 226.12 14.11 3,312.60 - 17.72 - 403.58 2,891.31 - 354.29	0.01% 0.09% 0.01% 0.02% 0.06% 0.00% 0.18% 0.33% 0.01% 11.12% 1.99% 0.15%
Transportation, storage, mail services Unspecified at family level Mail and cargo transport Passenger transport Material packing and handling Storage Transport services Transportation repair or maintenanc Management and admin services Unspecified at family level Management advisory services Human resources services Legal services Real estate services Marketing and distribution Trade policy and services Business administration services Public relations and professional c Engineering and research services Unspecified at family level Professional engineering services Computer services Economics Statistics Manufacturing technologies Earth science services Information Technology Service Deli Biological science services Editorial, design, graphic services Unspecified at family level Advertising	7810 7811 7812 7813 7814 7818 8010 8011 8012 8013 8014 8015 8016 8017 8110 8111 8112 8113 8114 8115 8116 8117	191,754.85 1,009,705.06 793,817.82 43,117.39 77,174.62 257,489.12 34,843.11 1,667,639.19 283,397.63 288,617.84 78,902.03 4,756.29 342,778.23 102,998.51 7,022.87 551,348.80 7,816.99 998,102.93 111,735.76 345,892.45 339,763.39 3,306.51 14,000.08 31,705.06 3,630.24 145,143.14 2,926.31 232,418.49 42,685.66 8,931.13	72,388.43 42,427.00 28,644.56 1,316.87	1.20% 0.68% 1.52% 0.46% 9.81% 7.25% 12.27% 8.43% 4.15%	1,540.97	0.15% 0.01% 1.37% 4.88% 9.47% 0.23% 3.27% 0.19% 0.88% 19.96% 14.26%	70.43	0.01% 0.09% 0.01% 0.02% 0.06% 0.00% 0.18% 0.33% 0.01% 11.12% 1.99% 0.15% 0.09%
Transportation, storage, mail services Unspecified at family level Mail and cargo transport Passenger transport Material packing and handling Storage Transport services Transportation repair or maintenanc Management and admin services Unspecified at family level Management advisory services Human resources services Legal services Real estate services Marketing and distribution Trade policy and services Business administration services Public relations and professional c Engineering and research services Unspecified at family level Professional engineering services Computer services Economics Statistics Manufacturing technologies Earth science services Information Technology Service Deli Biological science services Unspecified at family level Advertising Writing and translations	7810 7811 7812 7813 7814 7818 8010 8011 8012 8013 8014 8015 8016 8017 8111 8112 8113 8114 8115 8116 8117	191,754.85 1,009,705.06 793,817.82 43,117.39 77,174.62 257,489.12 34,843.11 1,667,639.19 283,397.63 288,617.84 78,902.03 4,756.29 342,778.23 102,998.51 7,022.87 551,348.80 7,816.99 998,102.93 111,735.76 345,892.45 339,763.39 3,306.51 14,000.08 31,705.06 3,630.24 145,143.14 2,926.31 232,418.49 42,685.66 8,931.13 98,833.24	72,388.43 42,427.00 28,644.56 1,316.87 	1.20% 0.68% 1.52% 0.46% 9.81% 7.25% 12.27% 8.43% 4.15% 6.45%	1,540.97	0.15% 0.01% 1.37% 4.88% 9.47% 0.23% 3.27% 0.19% 0.88% 19.96% 14.26%	70.43	0.01% 0.09% 0.01% 0.02% 0.06% 0.00% 0.18% 0.33% 0.01% 11.12% 1.99% 0.15% 0.09% 0.25%
Transportation, storage, mail services Unspecified at family level Mail and cargo transport Passenger transport Material packing and handling Storage Transport services Transportation repair or maintenanc Management and admin services Unspecified at family level Management advisory services Human resources services Legal services Real estate services Marketing and distribution Trade policy and services Business administration services Public relations and professional c Engineering and research services Unspecified at family level Professional engineering services Computer services Economics Statistics Manufacturing technologies Earth science services Information Technology Service Deli Biological science services Editorial, design, graphic services Unspecified at family level Advertising Writing and translations Reproduction services	7810 7811 7812 7813 7814 7818 8010 8011 8012 8013 8014 8015 8016 8017 8111 8112 8113 8114 8115 8116 8117	191,754.85 1,009,705.06 793,817.82 43,117.39 77,174.62 257,489.12 34,843.11 1,667,639.19 283,397.63 288,617.84 78,902.03 4,756.29 342,778.23 102,998.51 7,022.87 551,348.80 7,816.99 998,102.93 111,735.76 345,892.45 339,763.39 3,306.51 14,000.08 31,705.06 3,630.24 145,143.14 2,926.31 232,418.49 42,665.66 8,931.13 98,833.24 61,317.45	72,388.43 42,427.00 28,644.56 1,316.87	1.20% 0.68% 1.52% 0.46% 9.81% 7.25% 12.27% 8.43% 4.15%	1,540.97	0.15% 0.01% 1.37% 4.88% 9.47% 0.23% 3.27% 0.19% 0.88% 19.96% 14.26%	237.16 1.85 415.12 171.16 3.73 	0.01% 0.09% 0.01% 0.02% 0.06% 0.00% 0.18% 0.33% 0.01% 11.12% 1.99% 0.15% 0.09%
Transportation, storage, mail services Unspecified at family level Mail and cargo transport Passenger transport Material packing and handling Storage Transport services Transportation repair or maintenanc Management and admin services Unspecified at family level Management advisory services Human resources services Legal services Real estate services Marketing and distribution Trade policy and services Business administration services Public relations and professional c Engineering and research services Unspecified at family level Professional engineering services Computer services Economics Statistics Manufacturing technologies Earth science services Information Technology Service Deli Biological science services Unspecified at family level Advertising Writing and translations	7810 7811 7812 7813 7814 7818 8010 8011 8012 8013 8014 8015 8016 8017 8111 8112 8113 8114 8115 8116 8117	191,754.85 1,009,705.06 793,817.82 43,117.39 77,174.62 257,489.12 34,843.11 1,667,639.19 283,397.63 288,617.84 78,902.03 4,756.29 342,778.23 102,998.51 7,022.87 551,348.80 7,816.99 998,102.93 111,735.76 345,892.45 339,763.39 3,306.51 14,000.08 31,705.06 3,630.24 145,143.14 2,926.31 232,418.49 42,685.66 8,931.13 98,833.24	72,388.43 42,427.00 28,644.56 1,316.87 	1.20% 0.68% 1.52% 0.46% 9.81% 7.25% 12.27% 8.43% 4.15% 6.45%	1,540.97	0.15% 0.01% 1.37% 4.88% 9.47% 0.23% 3.27% 0.19% 0.88% 19.96% 14.26%	70.43	0.01% 0.09% 0.01% 0.02% 0.06% 0.00% 0.04% 0.18% 0.33% 0.01% 11.12% 1.99% 0.15% 0.09% 0.25% 0.02%
Transportation, storage, mail services Unspecified at family level Mail and cargo transport Passenger transport Material packing and handling Storage Transport services Transportation repair or maintenanc Management and admin services Unspecified at family level Management advisory services Human resources services Legal services Real estate services Marketing and distribution Trade policy and services Business administration services Public relations and professional c Engineering and research services Unspecified at family level Professional engineering services Computer services Economics Statistics Manufacturing technologies Earth science services Information Technology Service Deli Biological science services Unspecified at family level Advertising Writing and translations Reproduction services Photographic services	7810 7811 7812 7813 7814 7818 8010 8011 8012 8013 8014 8015 8016 8017 8110 8111 8112 8113 8114 8115 8116 8117	191,754.85 1,009,705.06 793,817.82 43,117.39 77,174.62 257,489.12 34,843.11 1,667,639.19 283,397.63 288,617.84 78,902.03 4,756.29 342,778.23 102,998.51 7,022.87 551,348.80 7,816.99 998,102.93 111,735.76 345,892.45 339,763.39 3,306.51 14,000.08 31,705.06 3,630.24 145,143.14 2,926.31 232,418.49 42,685.66 8,931.13 98,833.24 61,317.45 6,088.30	72,388.43 42,427.00 28,644.56 1,316.87 14,993.74 6,341.82 6,896.96	1.20% 0.68% 1.52% 0.46% 9.81% 7.25% 12.27% 8.43% 4.15% 6.45%	1,540.97	0.15% 0.01% 1.37% 4.88% 9.47% 0.23% 3.27% 0.19% 0.88% 19.96% 14.26% 33.42% 0.21%	237.16 1.85 415.12 171.16 - 3.73 - 226.12 14.11 3,312.60 - 17.72 - 403.58 2,891.31 - 354.29 - 8.45 248.79 13.43 81.57	0.01% 0.09% 0.01% 0.02% 0.06% 0.00% 0.04% 0.18% 0.33% 0.01% 11.12% 1.99% 0.15% 0.09% 0.25% 0.02% 1.34%
Transportation, storage, mail services Unspecified at family level Mail and cargo transport Passenger transport Material packing and handling Storage Transport services Transportation repair or maintenanc Management and admin services Unspecified at family level Management advisory services Human resources services Legal services Real estate services Marketing and distribution Trade policy and services Business administration services Public relations and professional c Engineering and research services Unspecified at family level Professional engineering services Computer services Economics Statistics Manufacturing technologies Earth science services Information Technology Service Deli Biological science services Unspecified at family level Advertising Writing and translations Reproduction services Photographic services Graphic design	7810 7811 7812 7813 7814 7818 8010 8011 8012 8013 8014 8015 8016 8017 8111 8112 8113 8114 8115 8116 8117	191,754.85 1,009,705.06 793,817.82 43,117.39 77,174.62 257,489.12 34,843.11 1,667,639.19 283,397.63 288,617.84 78,902.03 4,756.29 342,778.23 102,998.51 7,022.87 551,348.80 7,816.99 998,102.93 111,735.76 345,892.45 339,763.39 3,306.51 14,000.08 31,705.06 3,630.24 145,143.14 2,926.31 232,418.49 42,685.66 8,931.13 98,833.24 61,317.45 6,088.30 14,008.37	72,388.43 42,427.00 28,644.56 1,316.87 14,993.74 6,341.82 6,896.96	1.20% 0.68% 1.52% 0.46% 9.81% 7.25% 12.27% 8.43% 4.15% 6.45%	1,540.97	0.15% 0.01% 1.37% 4.88% 9.47% 0.23% 3.27% 0.19% 0.88% 19.96% 14.26%	237.16 1.85 415.12 171.16 - 3.73 - 226.12 14.11 3,312.60 - 17.72 - 403.58 2,891.31 - 354.29 - 8.45 248.79 13.43 81.57	0.01% 0.09% 0.01% 0.02% 0.06% 0.00% 0.04% 0.18% 0.33% 0.01% 11.12% 1.99% 0.15% 0.09% 0.25% 0.02% 1.34%
Transportation, storage, mail services Unspecified at family level Mail and cargo transport Passenger transport Material packing and handling Storage Transport services Transportation repair or maintenanc Management and admin services Unspecified at family level Management advisory services Human resources services Legal services Real estate services Marketing and distribution Trade policy and services Business administration services Public relations and professional c Engineering and research services Unspecified at family level Professional engineering services Computer services Economics Statistics Manufacturing technologies Earth science services Information Technology Service Deli Biological science services Unspecified at family level Advertising Writing and translations Reproduction services Photographic services Graphic design Professional artists and performers	7810 7811 7812 7813 7814 7818 8010 8011 8012 8013 8014 8015 8016 8017 8111 8112 8113 8114 8115 8116 8117	191,754.85 1,009,705.06 793,817.82 43,117.39 77,174.62 257,489.12 34,843.11 1,667,639.19 283,397.63 288,617.84 78,902.03 4,756.29 342,778.23 102,998.51 7,022.87 551,348.80 7,816.99 998,102.93 111,735.76 345,892.45 339,763.39 3,306.51 14,000.08 31,705.06 3,630.24 145,143.14 2,926.31 232,418.49 42,685.66 8,931.13 98,833.24 61,317.45 6,088.30 14,008.37 554.35	72,388.43 42,427.00 28,644.56 1,316.87 	1.20% 0.68% 1.52% 0.46% 9.81% 7.25% 12.27% 8.43% 4.15% 6.45% 12.53%	1,540.97	0.15% 0.01% 1.37% 4.88% 9.47% 0.23% 3.27% 0.19% 0.88% 19.96% 14.26% 33.42% 0.21%	70.43	0.01% 0.09% 0.01% 0.02% 0.06% 0.00% 0.04% 0.18% 0.33% 0.01% 11.12% 1.99% 0.15% 0.09% 0.25% 0.02% 1.34% 0.01%
Transportation, storage, mail services Unspecified at family level Mail and cargo transport Passenger transport Material packing and handling Storage Transport services Transportation repair or maintenanc Management and admin services Unspecified at family level Management advisory services Human resources services Legal services Real estate services Marketing and distribution Trade policy and services Business administration services Public relations and professional c Engineering and research services Unspecified at family level Professional engineering services Computer services Economics Statistics Manufacturing technologies Earth science services Information Technology Service Deli Biological science services Unspecified at family level Advertising Writing and translations Reproduction services Photographic services Graphic design Professional artists and performers Public sector related services	7810 7811 7812 7813 7814 7818 8010 8011 8012 8013 8014 8015 8016 8017 8111 8112 8113 8114 8115 8116 8117	191,754.85 1,009,705.06 793,817.82 43,117.39 77,174.62 257,489.12 34,843.11 1,667,639.19 283,397.63 288,617.84 78,902.03 4,756.29 342,778.23 102,998.51 7,022.87 551,348.80 7,816.99 998,102.93 111,735.76 345,892.45 339,763.39 3,306.51 14,000.08 31,705.06 3,630.24 145,143.14 2,926.31 232,418.49 42,685.66 8,931.13 98,833.24 61,317.45 6,088.30 14,008.37 554.35	7,740.81 7,740.81 7,740.81 7,740.83 42,427.00 28,644.56 1,316.87 14,993.74 6,341.82 6,896.96 1,754.96	1.20% 0.68% 1.52% 0.46% 9.81% 7.25% 12.27% 8.43% 4.15% 6.45% 12.53%	1,540.97	0.15% 0.01% 1.37% 4.88% 9.47% 0.23% 3.27% 0.19% 0.88% 19.96% 14.26% 33.42% 0.21%	70.43	0.01% 0.09% 0.01% 0.02% 0.06% 0.00% 0.04% 0.18% 0.33% 0.01% 11.12% 1.99% 0.15% 0.09% 0.25% 0.02% 1.34% 0.01%

Spend at family level (Thousand USD)	Family	Total	WHO	%	WIPO	%	WMO	%
Telecommunications media services	8311	73,284.41	7,716.92	10.53%	53.05	0.07%	WINIO -	/0
Information services	8312	16,207.33	7,710.92	10.5570	33.03	0.07 70		
Financial and insurance services	0312	202,415.66	19,965.98	9.86%	3,222.63	1.59%	511.96	0.25%
Unspecified at family level		23,909.39	19,905.96	9.00%	2,157.91	9.03%	311.90	0.23%
Development finance	8410	49,108.25	-		2,137.91	9.0370	-	
	8411		- 17.841.57	46.46%	-		148.72	0.39%
Accounting and bookkeeping services Banking and investment		38,404.14	,	40.40%	-		140.72	0.39%
· ·	8412	28,171.04	1,273.54		4 004 70	4.700/	202.04	0.500/
Insurance and retirement services	8413	62,498.52	850.87	1.36%	1,064.72	1.70%	363.24	0.58%
Credit agencies	8414	324.32	-	04.450/		0.000/	-	
Healthcare services		478,362.89	389,614.28	81.45%	92.53	0.02%	-	
Unspecified at family level		1,409.84	-		-		-	
Comprehensive health services	8510	444,150.32	389,614.28	87.72%	92.53	0.02%	-	
Disease prevention and control	8511	5,290.95	-		-		-	
Medical practice	8512	23,467.81	-		-		-	
Medical science research and experi	8513	879.88	-		-		-	
Food and nutrition services	8515	2,766.24	-		-		-	
Medical Surgical Equipment Maintena	8516	305.39	-		-		-	
Death and dying support services	8517	81.59	-		-		-	
Diagnoses of infectious and parasit	8521	10.44	-		-		-	
Diagnoses of diseases of the muscul	8537	0.43	-		-		-	
Education and training services		174,733.74					120.78	0.07%
Unspecified at family level		9,345.89	-	-	-		-	
Vocational training	8610	104,235.73	-		-		120.78	0.12%
Alternative educational systems	8611	3,275.93	-		-		-	
Educational institutions	8612	1,090.71	-		-		-	
Specialized educational services	8613	43,760.81	-		-		-	
Educational facilities	8614	13,024.67	-		_		_	
Travel, food and lodging	0011	265,967.52	19,315.36	7.26%	3.002.11	1.13%	5.592.44	2.10%
Unspecified at family level		39,073.70	-	0,0	2,209.83	5.66%	<u>-</u>	,
Restaurants and catering	9010	37,893.50	_		_,	0.0070	54.39	0.14%
Hotels and lodging and meeting faci	9011	132,490.21	19,315.36	14.58%	792.27	0.60%	152.71	0.12%
Travel facilitation	9012	55,095.82	-	14.5070	132.21	0.0070	5,385.33	9.77%
Performing arts	9013	5.25	_		-		0,000.00	3.1170
Commercial sports	9014	55.43	-		-		-	
Entertainment services	9015	1,353.61	-		-		-	
	9013				-		-	
Personal and domestic services		2,032.94	-		-		-	
Unspecified at family level	0440	0.99	-		-		-	
Personal appearance	9110	31.71	-		-		-	
Domestic and personal assistance	9111	2,000.24	-			2 2 424		0.000/
Public order and security services		513,287.39	-		3,293.12	0.64%	1,027.04	0.20%
Unspecified at family level		25,035.97	-		-		-	
Public order and safety	9210	9,079.72	-		-		-	
Military services and national defe	9211	122,869.14	-		-		-	
Security and personal safety	9212	356,302.56	-		3,293.12	0.92%	1,027.04	0.29%
Politics and civic affairs services		240,768.64	8,263.06	3.43%	961.56	0.40%	-	
Unspecified at family level		1,655.45	-		-		-	
Political systems and institutions	9310	553.03	-		-		-	
Socio political conditions	9311	1,119.00	-		-		-	
International relations	9312	55,400.89	-		961.56	1.74%	-	
Humanitarian aid and relief	9313	89,365.08	-		-		-	
Community and social services	9314	47,051.16	-		-		-	
Public administration and finance s	9315	42,121.94	8,263.06	19.62%	-		-	
Taxation	9316	919.60	-		-		-	
Trade policy and regulation	9317	2,582.49	-		-			
Organizations and clubs		17,936.73	-		-			
Unspecified at family level		78.50	-		-		-	
Work related organizations	9410	7,641.59	-		_		_	
Civic organizations and association	9413	10,216.64	_		-		-	
Land, building and structures	0110	179,993.16	_		<u>-</u>		_	
Land parcels	9510	348.53			<u> </u>			
Permanent buildings and structures	9510	28,768.88	-		-		-	
	3312	20,700.00	-				-	
	0512	10 516 05						
Portable buildings and structures Prefabricated buildings and structu	9513 9514	19,516.05 131,359.69	-		-		-	



MAJOR PURCHASE ORDERS AND CONTRACTS BY UN ORGANIZATION

Location of supplier	Supplier name	Category description	PO value (USD)
ECLAC continued			
Argentina	ACIFI S.A.	Management and admin services	138,800.00
Chile	Data Conversion Service Agencia en	Engineering and research services	183,010.56
Chile	Dimacofi SA.	Engineering and research services	112,305.51
Chile	Dimacofi SA.	Industrial manufacturing services	150,157.23
Chile	EMPRESA DE CORREOS DE CHILE	Transportation, storage, mail services	39,940.83
Chile	EMPRESA DE SERVICIOS ENERGETICOS LI	Building and maintenance services	92,011.04
Chile	Enel Distribución Chile S.A.	Public sector related services	365,320.93
Chile	FRANCISCO ANTONIO PONCE INOSTROZA C	Building and maintenance services	50,511.42
Chile	Level 3	Engineering and research services	30,140.37
Chile	Metrogas S.A.	Public sector related services	64,788.73
Chile	Momberg Ingeniería y Proyectos Limi	Building and maintenance services	34,586.46
Chile	Nelson Gonzalez Alfaro	Building and maintenance services	45,978.48
Chile	PAISAJISMO, ARQUITECTURA Y CONSTRUC	Building and maintenance services	70,868.96
Chile		-	
Chile	PG Corp Servicios S.A.	Industrial cleaning services Public sector related services	395,774.65
	Telefonica Moviles Chile S.A.		359,120.32
Chile	TYCO SERVICES S. A.	Security and safety equipment	40,958.16
Chile	Vigo Consultores S.A.	Management and admin services	32,481.20
Mexico	FREDI ABDO SILVERA TUACHI Y COP.	Management and admin services	528,267.95
Mexico	OFICINAS CORPORATIVAS CERVANTES 193	Public order and security services	71,496.06
Mexico	Operadora Hotel Centro Historico	Travel, food and lodging	47,934.93
Netherlands	Elsevier	Public sector related services	35,821.49
Trinidad and Tobago	ALLPRO SECURITY SERVICES LIMITED	Public order and security services	35,569.58
Trinidad and Tobago	Maritime Life (Caribbean) Limited	Management and admin services	370,664.58
Trinidad and Tobago	TRINIDAD AND TOBAGO ELECTRICITY COMM.	Public sector related services	31,467.94
United Kingdom of Great Britain and Northern I		Management and admin services	35,000.00
United States of America	Check PointSoftwareTechnologiesInc.	Engineering and research services	61,153.00
United States of America	Cisco Systems, Inc	Printing, photo and AV equipment	58,836.50
United States of America	EMC Corporation	IT and communications equipment	89,213.07
United States of America United States of America	•		
	Morris and GwendolynCafritzFoundati	Management and admin services	201,350.34
Uruguay	TONOSOL S.A.	Travel, food and lodging	36,232.92
ESCAP			
China	SHANGHAI DISABLED PERSONS FEDERATION	Management and admin services	36,800.00
Denmark	Atea A/S	Office equipment	39,180.00
Denmark	Copenhagen Contractors A/S	Management and admin services	44,050.00
Estonia	Amhold AS	Engineering and research services	68,751.00
Fiji	Kadavu Holdings Limited	Management and admin services	38,586.49
India	BSES Rajdhani Power Limited	Public sector related services	33,411.04
India	Globe Publication Pvt. Ltd.	Public sector related services	38,300.00
Myanmar	WFP-MYANMAR	Management and admin services	186,541.96
Philippines	UNDP-PHILIPPINES	Management and admin services	74,860.92
Republic of Korea	Daewoo Songdo Hotel	Travel, food and lodging	61,797.23
Republic of Korea	INCHEON FREE ECONOMIC ZONE - IFEZ	Public sector related services	142,166.78
•			
Republic of Korea	KAL Hotel Network Co., Ltd (Grand H	Management and admin services	69,563.31 36,043.54
Republic of Korea	SEOUL METROPOLITAN FACILITIES MANAGEMENT	Management and admin services	
Thailand	AdeccoPhaholyothinRecruitmentLimite	Engineering and research services	166,269.90
Thailand	AdeccoPhaholyothinRecruitmentLimite	Management and admin services	206,670.66
Thailand	Advanced Wireless Network Co. Ltd.	Public sector related services	113,839.55
Thailand	AIN GlobalComm Company Limited	Public sector related services	77,474.89
Thailand	AMR Asia Company Limited	Engineering and research services	35,412.23
Thailand	Burke Construction Company Limited	Building and maintenance services	80,220.08
Thailand	CHANINTR LIVING LIMITED	Furniture	62,613.33
Thailand	Clung Wicha Press Co., Ltd.	Industrial manufacturing services	31,989.94
Thailand	ERAWAN RAJDAMRI CO.,LTD (Courtyard	Travel, food and lodging	38,944.65
Thailand	Johnson Controls International (Tha	Building and maintenance services	33,446.81
Thailand	Knowledge Management Systems Compan	Engineering and research services	198,899.00
Thailand	LOCKTON WATTANA INSURANCE BROKERS (Financial and insurance services	60,442.35
Thailand	LOGIN TECHNOLOGY AND COMPUTER CO.,		68,479.75
Thailand	•	Engineering and research services Public sector related services	1,028,474.46
	METROPOLITAN WATER WORK AUTHORITY		40,514.11
Thailand	METROPOLITAN WATER WORK AUTHORITY	Public sector related services	
Thailand	OTIS Elevator Company (Thailand)Lim	Building and maintenance services	57,542.68
Thailand	PCS SECURITY AND FACILITY SERVICES	Building and maintenance services	665,069.80
Thailand	PCS SECURITY AND FACILITY SERVICES	Management and admin services	80,366.22
Thailand	SODEXO SUPPORT SERVICES (THAILAND)	Travel, food and lodging	55,954.85
Thailand	Starlink (Thailand) Co., Ltd.	Building and maintenance services	39,087.76
Thailand	THAI-PHILL SERVICES CO. LTD.	Building and maintenance services	40,661.81
Thailand	Zenith Comp Company Limited	Engineering and research services	55,166.63
United States of America	Cisco Systems, Inc	IT and communications equipment	45,017.50
United States of America	EMC Corporation	IT and communications equipment	119,024.00
United States of America	Lenovo, Inc.	IT and communications equipment	101,040.00
United States of America	UNAMA AFGHANISTAN	Management and admin services	72,240.72
United States of America	UNICEF-AFGHANISTAN	Management and admin services	639,455.72
United States of America	Wharfedale Technologies Inc	Engineering and research services	65,999.97
ESCWA			55,555.81
Denmark	DanOffice Aps (Denmark)	IT and communications equipment	102,195.00
Denmark	DanOffice Aps (Denmark)	Office equipment	39,024.65
Egypt	GNS Egypt Ltd Company	Engineering and research services	80,000.00
Iraq	UNDP-IRAQ	Transportation, storage, mail services	38,635.00
Ireland	VMWARE INTERNATIONAL LTD.	IT and communications equipment	31,534.10
Lebanon	AMERICAN UNIVERSITY OF BEIRUT (AUB)	Management and admin services	41,390.00
Lebanon	Assiyana SAL	Industrial cleaning services	202,610.04
Lebanon	Computer Information Systems (CIS	Engineering and research services	69,456.00
Lebanon	ELECTRICITE DU LIBAN	Public sector related services	1,356,000.00
Lebanon	GENERAL DIRECTORATE OF EXPLOITATION	Engineering and research services	145,000.00
Lebanon	GENERAL DIRECTORATE OF EXPLOITATION	Public sector related services	95,700.00
			30,7 00.00



Location of supplier ESCWA continued	Supplier name	Category description	PO value (USD)
Lebanon	Guardia Systems s.a.l.	Building and maintenance services	40,000.00
Lebanon	IJAZI INVESTMENT COMPANY L.T.D.(I.I	Engineering and research services	31,771.00
Lebanon		Management and admin services	30,839.00
Lebanon		Transportation, storage, mail services	50,000.00
Lebanon	MIC 1 SAL	Public sector related services	41,700.00
Lebanon		Public sector related services	81,200.00
Lebanon	, ,	IT and communications equipment	37,761.00
Lebanon		Engineering and research services	38,000.00
Lebanon		Building and maintenance services	536,000.00
Lebanon		Public order and security services	167,922.19
United Arab Emirates		•	31,435.59
	• •	Power generation machinery	
United Kingdom of Great Britain and Northern Ire		IT and communications equipment	60,668.25
United States of America	•	IT and communications equipment	189,967.50
United States of America		Engineering and research services	100,000.00
United States of America	One World USA LLC	Engineering and research services	318,065.98
United States of America	Weidlinger Associates, Inc.	Engineering and research services	151,560.00
FAO			
Afghanistan	AAYA ARCHITECTURE AND ENGINEERING COMPANY		140,867.73
Afghanistan		Farming, fishing, forestry services	173,862.10
Afghanistan		Farming, fishing, forestry services	140,421.19
Afghanistan	ADALAT BROTHERS CONSTRUCTION COMPANY	Farming, fishing, forestry services	139,385.68
Afghanistan	AFGHAN COOLING CONSTRUCTION COMPANY	Building and maintenance services	29,707.00
Afghanistan	AFGHAN COOLING CONSTRUCTION COMPANY	Distribution equipment	14,440.00
Afghanistan	AFGHAN COOLING CONSTRUCTION COMPANY	Material handling machinery	75,755.00
Afghanistan	AHMAD SHAH KHAIRKHUWA CONSTRUCTION COMPA	Farming, fishing, forestry services	192,660.04
	ALHAJ MOMEN DOWLATZAI LTD	Live plant and animal material	250,466.00
Afghanistan		Engineering and research services	75,780.00
Afghanistan	•	Cleaning equipment	30,400.00
Afghanistan	BAHADARIA AFGHAN ENGINEERING CONSTRUCTION		177,560.92
Afghanistan		Building and maintenance services	63,556.11
Afghanistan		Farming, fishing, forestry services	195,240.39
Afghanistan		Live plant and animal material	47,792.44
_		•	
Afghanistan		Farming, fishing, forestry services	188,184.20
Afghanistan		Live plant and animal material	265,475.00
Afghanistan		Farming, fishing, forestry services	174,712.28
Afghanistan		Live plant and animal material	33,904.57
Afghanistan		Building and maintenance services	43,888.40
Afghanistan		Farming, fishing, forestry services	89,998.63
Afghanistan		Live plant and animal material	101,545.25
Afghanistan	MAHMOOD RAQI CONSTRUCTION & BUILDING COPM	Farming, fishing, forestry services	83,612.86
Afghanistan	NANGARHAR POULTRY FARAM	Farming, fishing equipment	1,200.00
Afghanistan	NANGARHAR POULTRY FARAM	Live plant and animal material	36,750.00
Afghanistan	PEACE (JAPAN) MEDICAL SERVICES	Building and maintenance services	722,000.00
Afghanistan	Rodat Afghan Momand Ltd	Tools and general machinery	44,750.00
Afghanistan		Farming, fishing, forestry services	136,725.96
Afghanistan		Farming, fishing, forestry services	33,818.39
Afghanistan		Management and admin services	285,795.00
Afghanistan		Public order and security services	205,773.00
Afghanistan	, ,	Pharmaceuticals, contraceptives, vaccines	79,200.00
Afghanistan	WAQAR AFGHAN CONSTRUCTION & ROAD MAKING (196,406.65
Afghanistan		Farming, fishing, forestry services	233,190.00
Afghanistan		Farming, fishing, forestry services	99,053.41
-		Public order and security services	52,643.95
Algeria		•	118,080.00
•		Travel, food and lodging	
ŭ.		Live plant and animal material	158,910.00
Angola		Transportation, storage, mail services	5,762.90
Angola	AGROIVET LDA (AGRO-INDUSTRIA E VETERIARIA/ FU		34,969.15
Angola	AGROIVET LDA (AGRO-INDUSTRIA E VETERIARIA/ FU	, , , , , , , , , , , , , , , , , , , ,	3,189.73
Angola	, ,	Engineering and research services	36,000.00
Angola	,	Material handling machinery	43,508.64
Angola		Farming, fishing equipment	148,942.10
Angola		Tools and general machinery	128,750.00
Angola	KONJO COMERCIO E SERVICOS LDA	Transportation, storage, mail services	8,500.00
Angola	MARCOS E MENDES, LDA, PRESTACAO DE SERVICO	Building and maintenance services	99,900.00
Angola	SALENE COMERCIAL LDA	Farming, fishing equipment	75,279.00
Angola	SALENE COMERCIAL LDA	Food and beverage products	34,376.00
Angola		Transportation, storage, mail services	11,684.00
Angola	SOVAGRA, LDA - Comercio Geral, Agro-Pecuaria e Indus		64,890.00
Arab countries	AFS COMPANY FOR DRILLING OF WELLS AND GNER	-	249,635.00
Arab countries		Structures, construction components	179,358.87
		Transportation, storage, mail services	2,892.89
		Building and maintenance services	95,700.00
	• .,	•	
	•	Industrial manufacturing machinery	49,935.98
Arab countries		Live plant and animal material	198,177.22
Arab countries		Motor vehicles and parts	119,110.64
		Live plant and animal material	33,625.58
Arab countries	AL YASMEEN CO FOR AGRICULTURAL ENGINEERING	·	46,301.22
		Building and maintenance services	310,378.42
Arab countries	ARD AL MWASEM COMPANY FOR GENERAL TRADING	Structures, construction components	68,912.98
Arab countries	BROTHERS CONTRACTING COMPANY	Cleaning equipment	48,962.77
Arab countries	GOLDEN PILLAR	Farming, fishing equipment	56,760.85
Arab countries	GOLDEN STEPS COMPANY	Farming, fishing equipment	47,945.53
Arab countries	JAMAL EL HISSI COMPANY	Live plant and animal material	74,202.13
Arab countries		Farming, fishing equipment	103,449.50
		, , , ,	,



Location of supplier	Supplier name	Category description	PO value (USD)
FAO continued			
Arab countries	KHUDAIR BROTHERS COMPANY	Live plant and animal material	84,868.10
Arab countries	LABTECH SUPPLY COMPANY	Laboratory and testing equipment	88,225.07
Arab countries	MENA INVESTMENT COMPANY	Motor vehicles and parts	184,519.16
Arab countries	MOHAMMAD SULEIMAN ASSAD ABU AL RUB - ABU A	AL Furniture	13,945.53
Arab countries	MOHAMMAD SULEIMAN ASSAD ABU AL RUB - ABU		25,343.71
Arab countries	RADWAN HAMZAH & BROTHERS CO FOR INDUSTR		50,311.16
Arab countries	RADWAN HAMZAH & BROTHERS CO FOR INDUSTR	ÿ ,	125,097.73
Arab countries	SAMEER ALHISI	Live plant and animal material	47,829.48
Arab countries	SHARABATTI BROTHERS TRADING COMPANY	Farming, fishing equipment	68,663.56
Arab countries	SYSTEMS FOR MECHANICAL APPLICATIONS (SMA)		360,880.90
Arab countries	TAMIM HM AL AQQAD COMPANY	Live plant and animal material	82,978.72
Arab countries	UNTSO	Management and admin services	36,150.72
Argentina	ASOCIACION CIVIL GRUPO REDES	Politics and civic affairs services	102,666.99
Armenia	AGROINTEX LLC	Land, building and structures	45,600.00
Armenia	NORATUNK CJSC	Land, building and structures	69,000.00
Australia	COMMONWEALTH SCIENTIFIC AND INDUSTRIAL RE		31,800.00
Australia	COMMONWEALTH SCIENTIFIC AND INDUSTRIAL RE		189,180.00
Australia	COMMONWEALTH SCIENTIFIC AND INDUSTRIAL RE	• • •	1,200.00
Australia	VISIONTIME PTY LTD	Editorial, design, graphic services	30,612.24
Austria	AMEX EXPORT IMPORT GMBH	Domestic appliances and electronics	4,272.60
Austria	AMEX EXPORT IMPORT GMBH	Laboratory and testing equipment	722,451.79
Austria	AMEX EXPORT IMPORT GMBH	Transportation, storage, mail services	69,499.08
Austria	VWR INTERNATIONAL GMBH	Building and maintenance services	871.40
Austria	VWR INTERNATIONAL GMBH	Laboratory and testing equipment	81,329.80
Austria	VWR INTERNATIONAL GMBH	Material handling machinery	24,588.20
Austria	VWR INTERNATIONAL GMBH	Transportation, storage, mail services	22,915.00
Austria	WINTERSTEIGER AG	Farming, fishing equipment	217,003.44
Austria	WINTERSTEIGER AG	Financial and insurance services	2,028.00
Austria	WINTERSTEIGER AG	Transportation, storage, mail services	6,095.00
Azerbaijan	VETSERVIS MMC	Medical equipment	32,727.86
Bangladesh	A.K. Bhuiyan & Co.	Cleaning equipment	32,280.70
Bangladesh	BANGLADESH POST OFFICE	Education and training services	104,028.71
Bangladesh	BRAC CENTRE FOR DEVELOPMENT MANAGEMENT	(Travel, food and lodging	63,316.16
Bangladesh	EMEM SYSTEM LIMITED	IT and communications equipment	36,057.42
Bangladesh	MESSRS KHAN BROTHERS	Motor vehicles and parts	48,755.91
Bangladesh	MESSRS KHAN BROTHERS	Tools and general machinery	30,622.01
Bangladesh	MS. FAUZIA ANWAR	Management and admin services	32,601.25
Bangladesh	QN Faruque	Management and admin services	71,204.47
Bangladesh	QUALITECH INTERNATIONAL LTD.	Laboratory and testing equipment	197,916.04
Bangladesh	RADISSON BLU DHAKA WATER GARDEN	Travel, food and lodging	96,162.90
Bangladesh	SHER-E-BANGLA AGRICULTURAL UNIVERSITY (SAL	9 9	38,391.19
Bangladesh	SMART TECHNOLOGIES BD LTD	Office equipment	30,817.22
Bangladesh	TECHNO APOGEE	Printing, photo and AV equipment	30,051.42
Bangladesh	TECHNO APOGEE	Security and safety equipment	7,054.13
Bangladesh	UTOPIAN	Editorial, design, graphic services	35,275.59
Bangladesh	WORLD FOOD PROGRAMME (WFP)	Education and training services	97,814.00
Belgium	VLAAMSE INSTELLING TECHNOLOGISCH ONDERZO	•	45,000.00
Bolivia (Plurinational State of)	BIOSIS S.R.L.	Laboratory and testing equipment	71,691.93
Bolivia (Plurinational State of)	CENTRO DE ESTUDIOS Y PROYECTOS SRL	Management and admin services	33,456.72
Bolivia (Plurinational State of)	CONSULTORA SISTEMATICA SRL	Management and admin services	120,804.53
Bolivia (Plurinational State of)	OVANDO SA	Motor vehicles and parts	63,044.76
Bolivia (Plurinational State of)	QUATRIM SRL	Politics and civic affairs services	35,183.23
Bolivia (Plurinational State of)	RAMIRO GONZALO RIVERA BARBERY	Management and admin services	48,277.46
Bolivia (Plurinational State of)	SOUTHTEC DE BOLIVIA SRL	IT and communications equipment	51,483.00
Botswana	BOTSWANA VACCINE INSTITUTE LTD (BVI)	Financial and insurance services	6,320.13
Botswana	BOTSWANA VACCINE INSTITUTE LTD (BVI)	Pharmaceuticals, contraceptives, vaccines	1,358,525.00
Botswana	BOTSWANA VACCINE INSTITUTE LTD (BVI)	Transportation, storage, mail services	8,927.74
Botswana	HARMONY (PTY) LTD T/A MODERN SOLUTIONS	Building and maintenance services	8,889.63
Botswana	HARMONY (PTY) LTD T/A MODERN SOLUTIONS	IT and communications equipment	39,781.09
Brazil	BRASIL FLORESTAL - ATAIDES MARINHESKI FILHO	Farming, fishing, forestry services	90,878.45
Brazil	DANRO PAPELARIA E INFORMATICA LTDA	IT and communications equipment	37,641.41
Brazil	DANRO PAPELARIA E INFORMATICA LTDA	Office equipment	1,348.42
Brazil	DANRO PAPELARIA E INFORMATICA LTDA	Printing, photo and AV equipment	148.79
Brazil	NORDESTE REFLORE LTDA	Farming, fishing, forestry services	169,552.65
Brazil	RHIZOBIUM CONSULTORIA AMBIENTAL LTDA	Farming, fishing, forestry services	52,362.16
Brazil	SDBRAS MEIO AMBIENTE E ENERGIA LTDA - ME	Farming, fishing, forestry services	267,313.57
Brazil	SILVA E VENDRUSCOLO LTDA	Farming, fishing, forestry services	35,394.55
Brazil	ZENITH ASSESSORIA EM IMPORTAÇÃO E EXPORTA	g. g.	57,487.68
Brazil	ZENITH ASSESSORIA EM IMPORTAÇÃO E EXPORTA		3,645.00
Bulgaria	SGP - BIO DYNAMICS LTD	Financial and insurance services	3,622.54
Bulgaria	SGP - BIO DYNAMICS LTD	Laboratory and testing equipment	529,509.59
Bulgaria	SGP - BIO DYNAMICS LTD	Transportation, storage, mail services	29,128.12
Burkina Faso	ANKER BURKINA	Tools and general machinery	146,373.31
Burkina Faso	BETICO	Furniture	33,837.98
Burkina Faso	CERSO SARL	Editorial, design, graphic services	36,122.66
Burkina Faso	CFAO MOTORS BURKINA FASO	Motor vehicles and parts	31,302.61
Burkina Faso	COGEDUFA	Building and maintenance services	218,278.02
Burkina Faso	COGEDUFA	Tools and general machinery	148,752.06
Burkina Faso	CONFORT HABITAT	Building and maintenance services	31,822.59
Burkina Faso	CRYSTAL SERVICES	Furniture	47,570.32
Burkina Faso	EBGC		174,632.99
Burkina Faso Burkina Faso	ECM SARL	Farming, fishing, forestry services Building and maintenance services	130,806.34
Burkina Faso	ECM SARL	•	742,926.27
Burkina Faso Burkina Faso	ECOF ECOF	Farming, fishing, forestry services Building and maintenance services	742,926.27 58,340.88
Darkina i aso	LOOI	Danding and maintenance services	50,540.00



Location of supplier	Supplier name	Category description	PO value (USD)
FAO continued			
Burkina Faso	EGSN	Public order and security services	39,429.93
Burkina Faso	ENTBB	Building and maintenance services	118,877.76
Burkina Faso	ENTERPRISE DE CONSTRUCTION BATIMENT	ET TRA Building and maintenance services	76,326.75
Burkina Faso	ENTERPRISE GENERALE DE TRAVAUX ET DE		77,282.56
Burkina Faso	EPVMAF	Building and maintenance services	130,208.81
Burkina Faso	ETS FRANCIS ET FRESRES	Tools and general machinery	100,618.05
Burkina Faso	FASO CONTACT SARL	Tools and general machinery	32,838.00
Burkina Faso	FASO INGENIERIE	Editorial, design, graphic services	41,661.05
Burkina Faso	GALAXIE SERVICES SARL	Building and maintenance services	96,209.97
Burkina Faso	GENERAL DES TRAVAUX ET SERVICES	Farming, fishing, forestry services	124,692.35
Burkina Faso	GLOBAL REALISATIONS	Tools and general machinery	59,530.80
Burkina Faso			
==::::::=:::=::=::=::=::=::=::=::=::=::	GLOBAL TRADE SERVICE	Laboratory and testing equipment	62,009.36
Burkina Faso	GREEN CROSS BURKINA FASO	Live plant and animal material	61,204.59
Burkina Faso	GROUPEMENT SGC-2T / PSG TRAVAUX	Building and maintenance services	345,738.00
Burkina Faso	INERA KAMBOINSE	Live plant and animal material	29,433.72
Burkina Faso	INERA KAMBOINSE	Transportation, storage, mail services	1,461.38
Burkina Faso	IRRIGATION ET REALISATIONS INDUSTRIELLI	ES DU F Building and maintenance services	66,546.12
Burkina Faso	KING AGRO	Live plant and animal material	36,984.07
Burkina Faso	LAICO OUAGA 2000	Travel, food and lodging	47,440.46
Burkina Faso	OPTIQUE T16	Building and maintenance services	60,379.00
Burkina Faso	PRIMETAL INTERNATIONAL SARL	Tools and general machinery	96,872.09
Burkina Faso	PRIMETAL INTERNATIONAL SARL	Transportation, storage, mail services	5,357.78
Burkina Faso	SAVADOGO LASSANE	Building and maintenance services	57,539.09
Burkina Faso	SIETRA BURKINA	Farming, fishing, forestry services	39,464.80
Burkina Faso	SOGEDAF SARL	Building and maintenance services	209,155.62
Burkina Faso	STE LITRA	Building and maintenance services	53,401.67
Burkina Faso	TOTAL BURKINA SA	Fuels and lubricants etc.	
	UNIVERSAL BUSINESS CENTER		32,244.50
Burkina Faso		Domestic appliances and electronics	49,108.15
Burkina Faso	YIDIA ENTREPRISE	Building and maintenance services	95,724.50
Burkina Faso	YIDIA ENTREPRISE	Farming, fishing, forestry services	382,882.04
Burundi	AVICOM	Live plant and animal material	80,105.50
Burundi	KABURA François	Management and admin services	36,675.04
Burundi	KAZOBAGENDA Gaëtan	Live plant and animal material	76,397.28
Burundi	KIVUTO FERDINAND	Live plant and animal material	201,500.75
Burundi	KIVUTO FERDINAND	Transportation, storage, mail services	2,633.65
Burundi	MINOLACS	Live plant and animal material	160,041.13
Burundi	SAFECHICKS	Live plant and animal material	57,037.83
Burundi	TUYISENGE Fabrice	Live plant and animal material	100,681.91
Burundi	VETERINAIRES SANS FRONTIERES BELGIUM		43,533.18
Cabo Verde	AGRO PRODUTOS, SARL	Live plant and animal material	79,725.76
Cabo Verde	AGRO PRODUTOS, SARL		32,497.06
	,	Management and admin services	
Cabo Verde	AGRO PRODUTOS, SARL	Transportation, storage, mail services	1,671.33
Cabo Verde	FLOR DE LAKAKAN	Live plant and animal material	71,366.78
Cameroon	BIO FIELD	Distribution equipment	9,120.00
Cameroon	BIO FIELD	Live plant and animal material	292,920.29
Cameroon	BIO FIELD	Material handling machinery	31,500.00
Cameroon	ETS M F B SERVICES	Farming, fishing, forestry services	30,450.51
Cameroon	ETS AL-AZIZA	Live plant and animal material	87,772.76
Cameroon	ETS AL-AZIZA	Tools and general machinery	73,405.40
Cameroon	ETS B.Z.B	Live plant and animal material	123,617.39
Cameroon	ETS B.Z.B	Tools and general machinery	38,322.53
Cameroon	GIC RIBAOU	Live plant and animal material	197,832.21
Cameroon	GIC RIBAOU	Tools and general machinery	164,831.01
Cameroon	S2C SARL	Live plant and animal material	68,741.85
Cameroon	SEPTENTRION VETERINAIRE SARL	Medical equipment	76,820.73
Cameroon	Transactions Generales en Produits Veterinaires		38,751.03
Cameroon		•	
	VELIA SARL	Live plant and animal material	177,933.80
Canada	LE GROUPE CONSEIL BAASTEL	Education and training services	115,000.00
Canada	MDA GEOSPATIAL SERVICES INC	Public sector related services	33,375.55
Canada	MEDGATE INC	Engineering and research services	111,544.51
Canada	SHL CANADA INC	Education and training services	81,326.00
Canada	SUPERIOR CONSULTING CANADA LTD	Financial and insurance services	122.86
Canada	SUPERIOR CONSULTING CANADA LTD	Security and safety equipment	41,000.00
Canada	SUPERIOR CONSULTING CANADA LTD	Transportation, storage, mail services	5,000.00
Canada	VEMCO	Farming, fishing equipment	92,972.00
Canada	VEMCO	Transportation, storage, mail services	1,492.00
Central African Republic	AGRO-COM SARL	Medical equipment	42,666.73
Central African Republic	AGRO-COM SARL	Pharmaceuticals, contraceptives, vaccines	63,917.44
Central African Republic	Association de Développement de NDENGA(ASS		30,085.43
Central African Republic	Association de Beveloppement de NBENGA(AGE		609,960.17
Central African Republic	DJAZZ- JUNIOR	Live plant and animal material	99,446.54
·		·	
Central African Republic	E.C.P.T (Espace Confort PolyTechnique)	Building and maintenance services	67,437.36
Central African Republic	Entreprise E.DJAFF	Live plant and animal material	66,217.74
Central African Republic	Entreprise E.DJAFF	Tools and general machinery	68,971.55
Central African Republic	ETS ACHEKH AHMAT	Tools and general machinery	34,084.56
Central African Republic	ETS DJAZZ-Junior	Tools and general machinery	395,574.25
Central African Republic	ETS HAMIT IBRAHIM	Live plant and animal material	89,207.88
Central African Republic	ETS HAMIT IBRAHIM	Tools and general machinery	187,525.87
Central African Republic	ETS RAMCO	Tools and general machinery	68,169.11
Central African Republic	ETS RAMCO	Transportation, storage, mail services	766.90
Central African Republic	ETS SOULEYMANE ALI	Live plant and animal material	228,004.55
Central African Republic	ETS SOULEYMANE ALI	Tools and general machinery	127,412.77
Central African Republic	F P C O	Live plant and animal material	1,124,412.78
·		·	
Central African Republic	FEDERATION NATIONALE DES PECHEURS ET	AGOAL 10015 and general machinery	34,748.60



Location of supplier FAO continued	Supplier name	Category description	PO value (USD)
Central African Republic	FOBERD CENTRAFRIQUE	Tools and general machinery	248,382.59
Central African Republic	GICAV de Ngoumbélé	Live plant and animal material	160,174.80
Central African Republic	HAMIT IBRAHIM	Live plant and animal material	301,296.57
Central African Republic	MAPOUKA FREDDY NELSON	Live plant and animal material	63,719.92
Central African Republic	NJS ELEVAGE	Live plant and animal material	40,797.43
Central African Republic	NJS ELEVAGE	Medical equipment	73,441.24
Central African Republic	ONG AFRBD	Live plant and animal material	101,430.86
Central African Republic	PHARMACIE VETERINAIRE EMERGENCE	Pharmaceuticals, contraceptives, vaccines	62,068.71
Central African Republic	Quincaillerie des Nations	Tools and general machinery	141,683.60
Central African Republic	REGROSEM	Live plant and animal material	38,681.26
Chad	AGENCE TCHADIENNE POUR LA PROMOTION DES PI	Live plant and animal material	334,219.91
Chad	AGENCE TCHADIENNE POUR LA PROMOTION DES PI	Transportation, storage, mail services	78,048.91
Chad	ASSOCIATION AGIR POUR L ENVIRONNEMENT DE LA	Live plant and animal material	294,574.56
Chad	ASSOCIATION AGIR POUR L ENVIRONNEMENT DE LA	Transportation, storage, mail services	43,614.16
Chad	COP GARD	Public order and security services	46,276.57
Chad	ENTERPRISE DE CONSTRUCTION DE BATIMENT ET (Building and maintenance services	40,278.67
Chad	ENTREPRISE DE CONSTRUCTION AL-BARKA (BATIME	Farming, fishing, forestry services	72,501.26
Chad	ENTREPRISE DE STRATEGE DE TRAVAUX PUBLIQUE	Building and maintenance services	32,162.32
Chad	ENTREPRISE OUARA	Tools and general machinery	208,546.76
Chad	ENTREPRISE OUARA	Transportation, storage, mail services	11,919.50
Chad	ETABLISSEMENT AL-BAH SA	Building and maintenance services	57,858.13
Chad	ETABLISSEMENT CHUTO & FRERES	Building and maintenance services	40,225.68
Chad	ETABLISSEMENT CHUTO & FRERES	Live plant and animal material	197,427.09
Chad	ETABLISSEMENT CHUTO & FRERES	Transportation, storage, mail services	17,010.69
Chad	ETABLISSEMENT GLOBAL SERVICE MOBILIER EQUIP	IT and communications equipment	26,605.82
Chad	ETABLISSEMENT GLOBAL SERVICE MOBILIER EQUIP	Office equipment	38,960.06
Chad	ETABLISSEMENTS KMA	Live plant and animal material	293,496.61
Chad	ETABLISSEMENTS KMA	Transportation, storage, mail services	47,120.78
Chad	ETS ABOU NIMA	Distribution equipment	29,436.38
Chad	ETS ABOU NIMA	Transportation, storage, mail services	3,752.79
Chad	ETS CEVIVA	Live plant and animal material	77,799.06
Chad	ETS CEVIVA	Transportation, storage, mail services	17,098.69
Chad	ETS DIBININTCHI BLANGO	Distribution equipment	87,717.17
Chad	ETS DIBININTCHI BLANGO	Live plant and animal material	399,486.54
Chad	ETS DIBININTCHI BLANGO	Tools and general machinery	218,552.12
Chad	ETS DIBININTCHI BLANGO	Transportation, storage, mail services	60,219.56
Chad	ETS DJIBRINE MOUSSA DJOKO (DMD)	Distribution equipment	32,971.19
Chad	ETS DJIBRINE MOUSSA DJOKO (DMD)	Structures, construction components	44,955.20
Chad	ETS DJIBRINE MOUSSA DJOKO (DMD)	Transportation, storage, mail services	2,845.87
Chad	ETS ETOILE	Live plant and animal material	358,971.17
Chad	ETS ETOILE	Transportation, storage, mail services	60,707.09
Chad	ETS. SONATRA	Distribution equipment	11,758.45
Chad	ETS. SONATRA	Live plant and animal material	424,340.97
Chad	ETS. SONATRA	Structures, construction components	39,455.37
Chad	ETS. SONATRA	Transportation, storage, mail services	132,058.28
Chad	GLOBEX INTERNATIONAL	Live plant and animal material	177,177.36
Chad	GLOBEX INTERNATIONAL	Transportation, storage, mail services	35,392.89
Chad	HISSEIN OUSMAN AHMAT (Ets AL-BAHAR)	Live plant and animal material	64,043.23
Chad	HISSEIN OUSMAN AHMAT (Ets AL-BAHAR)	Transportation, storage, mail services	4,419.65
Chad	INSTITUT DE RECHERCHE EN ELEVAGE POUR LE DE	Pharmaceuticals, contraceptives, vaccines	414,801.09
Chad	MAHAMAT SEID CHOUKOU	Fuels and lubricants etc.	37,337.45
Chad	MAHAMAT SEID CHOUKOU	Live plant and animal material	142,226.92
Chad	MAHAMAT SEID CHOUKOU	Material handling machinery	6,353.72
Chad	MAHAMAT SEID CHOUKOU	Office equipment	181,117.05
Chad	MAHAMAT SEID CHOUKOU	Transportation, storage, mail services	11,579.82
Chad	SOCIETE AKBAR TUBE	Tools and general machinery	39,505.04
Chad	SOCIETE AKBAR TUBE	Transportation, storage, mail services	3,162.66
Chad	SOCIETE MAHAMAT DOYE SALAH	Live plant and animal material	183,874.86
Chad	SOCIETE MAHAMAT DOYE SALAH	Transportation, storage, mail services	20,282.15
Chad	SOPIVET SARL	Medical equipment	216,678.55
Chad	SOPIVET SARL	Pharmaceuticals, contraceptives, vaccines	18,665.81
Chad	SOPIVET SARL	Transportation, storage, mail services	1,296.24
Chile	ENEL DISTRIBUCION CHILE SA	Public sector related services	62,555.72
Chile	SERVICIO DE ASEO Y JARDINES MACLEAN LTDA	Industrial cleaning services	129,271.92
Chile	UNITED NATIONS DEVELOPMENT PROGRAMME (UNI	Building and maintenance services	26,151.92
Chile	UNITED NATIONS DEVELOPMENT PROGRAMME (UNI	Industrial cleaning services	25,260.03
China	Beijing Housing Service Corporation for Diplomatic Mission	Management and admin services	210,916.82
China	C&J KELID INTERNATIONAL CO LTD	Farming, fishing equipment	152,419.00
China	C&J KELID INTERNATIONAL CO LTD	Transportation, storage, mail services	8,655.20
China	CHINA AGRICULTURE PRESS (CAP)	Editorial, design, graphic services	45,383.00
China	CHINA NEW ERA GROUP CORPORATION	Building and maintenance services	219,855.00
China	CHINESE ACADEMY OF AGRICULTURAL SCIENCES (Editorial, design, graphic services	31,573.00
China	DANDONG XINGHETAI TRADING CO LTD	Land, building and structures	76,000.00
China	DANDONG XINGHETAI TRADING CO LTD	Resin, rubber, elastomeric material	97,560.00
China	DANDONG XINRUI TRADING CO LTD	Farming, fishing equipment	159,002.00
China	DANDONG XINRUI TRADING CO LTD	Laboratory and testing equipment	68,250.00
China	DANDONG XINRUI TRADING CO LTD	Land, building and structures	16,040.40
China	DANDONG XINRUI TRADING CO LTD	Live plant and animal material	42,725.00
China	DANDONG XINRUI TRADING CO LTD	Motor vehicles and parts	5,490.00
China	DANDONG XINRUI TRADING CO LTD	Structures, construction components	96,550.00
China	DANDONG XINRUI TRADING CO LTD	Tools and general machinery	5,745.00
China	DANDONG XINYANG CHEMICAL RUBBER CO LTD	Live plant and animal material	44,250.00
China	DANDONG XUCHENG INDUSTRIAL TRADING CO LTD	Distribution equipment	23,040.00
China	DANDONG XUCHENG INDUSTRIAL TRADING CO LTD	Live plant and animal material	60,000.00



Location of supplier FAO continued	Supplier name	Category description	PO value (USD)
China	DANDONG XUCHENG INDUSTRIAL TRADING CO LTD	Motor vehicles and parts	60,000.00
China	DANDONG ZHONGGANG TRADING CO LTD	Live plant and animal material	30,190.00
China	DANDONG ZHONGGANG TRADING CO LTD	Transportation, storage, mail services	4,440.00
China	DANDONG ZHONGLIAN PETROCHEMICAL CO LTD	Farming, fishing equipment	10,000.00
China	DANDONG ZHONGLIAN PETROCHEMICAL CO LTD	Industrial manufacturing machinery	27,500.00
China	DANDONG ZHONGLIAN PETROCHEMICAL CO LTD	Transportation, storage, mail services	3,000.00
China	E WEAR LIMITED	Financial and insurance services	100.00
China	E WEAR LIMITED	Tools and general machinery	62,000.00
China	E WEAR LIMITED	Transportation, storage, mail services	39,162.00
China	EVER INTERNATIONAL LTD	Engineering and research services	41,000.00
China	FOREIGN ECONOMIC COOPERATION CENTER- MINIS	Education and training services	63,360.61
China	LIAONING YUNFAN MACHINERY MANUFACTURING C	Tools and general machinery	28,660.00
China	LIAONING YUNFAN MACHINERY MANUFACTURING C	Transportation, storage, mail services	3,240.00
China	PIC THIS LIMITED	Editorial, design, graphic services	31,661.20
China	SHANGHAI KOYO-ANP IMPORT AND EXPORT CO LTD	Distribution equipment	595,049.60
China	SHANGHAI KOYO-ANP IMPORT AND EXPORT CO LTD	Financial and insurance services	169.92
China	SHANGHAI KOYO-ANP IMPORT AND EXPORT CO LTD	Land, building and structures	216,272.64
China	SHANGHAI KOYO-ANP IMPORT AND EXPORT CO LTD	Transportation, storage, mail services	55,430.00
China	SHENYANG RUOLIN TECHNOLOGY CO LTD	Farming, fishing equipment	111,500.00
China	TOP SOURCES TRADING LTD	Farming, fishing equipment	86,790.00
China	TOP SOURCES TRADING LTD	Financial and insurance services	225.00
China	TOP SOURCES TRADING LTD	Transportation, storage, mail services	16,146.00
China	WUXI HUARUI FISHING MACHINERY WORKS	Building and maintenance services	4,900.00
China	WUXI HUARUI FISHING MACHINERY WORKS	Education and training services	1,600.00
China	WUXI HUARUI FISHING MACHINERY WORKS	Financial and insurance services	113.11
China	WUXI HUARUI FISHING MACHINERY WORKS	Industrial manufacturing machinery	113,110.00
China	WUXI HUARUI FISHING MACHINERY WORKS	Transportation, storage, mail services	14,750.00
China	XIAMEN RICH FISHING AND SPORTS CO LTD	Farming, fishing equipment	680,500.00
Colombia	ALMACEN AGROPECUARIO DE ANTIOQUIA S.A.S.	Structures, construction components	41,729.01
Colombia	ASOCIACION CAMPESINO Y VULNERABLE DE PAQUI		71,475.19
Colombia	ASOCIACION DE CABILDOS UITOTO DEL ALTO RIO C	<u> </u>	46,598.41
Colombia	ASOCIACION DE OVNICULTORES, CAPRINOCULTOR		81,337.62
Colombia	ASOCIACION NACIONAL DE USUARIOS CAMPESINOS	•	99,990.00
Colombia	CODIGAR EU	Distribution equipment	1,075.43
Colombia	CODIGAR EU	Farming, fishing equipment	12,934.31
Colombia	CODIGAR EU	Live plant and animal material	8,797.47
Colombia	CODIGAR EU	Medical equipment	68,399.97
Colombia	CODIGAR EU	Resin, rubber, elastomeric material	3,915.05
Colombia	CODIGAR EU		14,381.13
Colombia	CODIGAR EU	Structures, construction components Tools and general machinery	62.06
Colombia		· ·	56.61
	ENRIQUEZ ARTEAGA LUIS EDUARDO	Cleaning equipment	1,248.71
Colombia	ENRIQUEZ ARTEAGA LUIS EDUARDO	Live plant and animal material	
Colombia	ENRIQUEZ ARTEAGA LUIS EDUARDO	Manufacturing components	1,699.93 9.198.99
Colombia	ENRIQUEZ ARTEAGA LUIS EDUARDO	Material handling machinery	-,
Colombia	ENRIQUEZ ARTEAGA LUIS EDUARDO	Security and safety equipment	46.16
Colombia Colombia	ENRIQUEZ ARTEAGA LUIS EDUARDO	Structures, construction components	1,568.85
Colombia	ENRIQUEZ ARTEAGA LUIS EDUARDO	Tools and general machinery	18,298.33
	INSTITUTO DE INVESTIGACIONES AMBIENTALES DE	•	47,075.11
Colombia	INVERSIONES & REPRESENTACIONES DINAMIX LTD		619.66
Colombia	INVERSIONES & REPRESENTACIONES DINAMIX LTD INVERSIONES & REPRESENTACIONES DINAMIX LTD		7,298.91
Colombia		, , ,	694.92
Colombia	INVERSIONES & REPRESENTACIONES DINAMIX LTD		103,614.83
Colombia	INVERSIONES & REPRESENTACIONES DINAMIX LTD	· .	13.11
Colombia	INVERSIONES & REPRESENTACIONES DINAMIX LTD	· ·	10,124.54
Colombia	INVERSIONES & REPRESENTACIONES DINAMIX LTD		1,980.39
Colombia	INVERSIONES & REPRESENTACIONES DINAMIX LTD		22,962.79
Colombia	INVERSIONES & REPRESENTACIONES DINAMIX LTD	•	51,589.79
Colombia	INVERSIONES & REPRESENTACIONES DINAMIX LTD		689.15
Colombia	MERCADEO LTDA	Laboratory and testing equipment	7,340.00
Colombia	MERCADEO LTDA	Live plant and animal material	18,953.49
Colombia	MERCADEO LTDA	Material handling machinery	8,040.72
Colombia	MERCADEO LTDA	Structures, construction components	67,812.23
Colombia	MERCADEO LTDA	Tools and general machinery	41,680.43
Colombia	NEOTERRA SAS	Live plant and animal material	33,727.76
Colombia	NETAFIM COLOMBIA LTDA	Farming, fishing equipment	47,255.88
Colombia	ONFA SAS	Farming, fishing, forestry services	48,523.47
Colombia	PRIETO JHON ANGEL	Transportation, storage, mail services	39,317.51
Colombia	SEGURIDAD INDUSTRIAL Y SUMINISTROS LTDA	Resin, rubber, elastomeric material	32,677.69
Colombia	SEGURIDAD INDUSTRIAL Y SUMINISTROS LTDA	Structures, construction components	13,199.04
Colombia	SEGURIDAD INDUSTRIAL Y SUMINISTROS LTDA	Tools and general machinery	4,067.18
Colombia	SOLUCIONES EN DISTRIBUCION COMMERCIALIZACION	~	32.27
Colombia	SOLUCIONES EN DISTRIBUCION COMMERCIALIZACION		2,118.43
Colombia	SOLUCIONES EN DISTRIBUCION COMMERCIALIZACION		138.90
Colombia	SOLUCIONES EN DISTRIBUCION COMMERCIALIZACION		1,431.67
Colombia	SOLUCIONES EN DISTRIBUCION COMMERCIALIZACION		25.48
Colombia	SOLUCIONES EN DISTRIBUCION COMMERCIALIZACION	• •	401.38
Colombia	SOLUCIONES EN DISTRIBUCION COMMERCIALIZACION		283.25
Colombia	SOLUCIONES EN DISTRIBUCION COMMERCIALIZACION	•	30,312.30
Colombia	SOLUCIONES EN DISTRIBUCION COMMERCIALIZACION	<u> </u>	212.56
Colombia	SOLUCIONES EN DISTRIBUCION COMMERCIALIZACION	Material handling machinery	3,125.07
Colombia	SOLUCIONES EN DISTRIBUCION COMMERCIALIZACION		1,254.68
Colombia	SOLUCIONES EN DISTRIBUCION COMMERCIALIZACION	Security and safety equipment	187.92
Colombia	SOLUCIONES EN DISTRIBUCION COMMERCIALIZACION	Services industry equipment	2,410.00
Colombia	SOLUCIONES EN DISTRIBUCION COMMERCIALIZACION	Structures, construction components	34,916.23



Location of supplier FAO continued	Supplier name	Category description	PO value (USD)
Colombia	SOLUCIONES EN DISTRIBUCION COMMERCIALIZAC	C Tools and general machinery	24,315.10
Colombia	UNITED NATIONS CHILDREN'S FUND (UNICEF)	Management and admin services	52,540.05
Congo	CONSULTING	Farming, fishing equipment	57,673.55
Congo	MOKADER	Distribution equipment	32,934.40
Congo	PROTECH	Electrical systems components	39,499.13
Congo	SACLI UNGM	Farming, fishing equipment	58,894.91
Côte d'Ivoire	COMPLEXE AGRO-PASTORAL ET INDUSTRIEL (CAP	l) Farming, fishing equipment	79,747.94
Côte d'Ivoire	DINOZAURE SARL	IT and communications equipment	19,710.59
Côte d'Ivoire	DINOZAURE SARL	Office equipment	10,675.04
Côte d'Ivoire	DINOZAURE SARL	Printing, photo and AV equipment	765.20
Côte d'Ivoire	ETC TERRA	Farming, fishing, forestry services	54,131.86
Côte d'Ivoire	IVOTEL	Travel, food and lodging	42,995.50
Côte d'Ivoire	MASTERCLAYS	Fuels and lubricants etc.	1,264.18
Côte d'Ivoire	MASTERCLAYS	Transportation, storage, mail services	39,102.25
Côte d'Ivoire	ORANGE CI SA	Engineering and research services	66,399.00
Côte d'Ivoire	ORANGE CI SA	Management and admin services	35,273.49
Côte d'Ivoire	PHARMAVET CI	Medical equipment	67,112.37
Côte d'Ivoire	SPDC SOFITEL ABIDJAN HOTEL IVOIRE	Travel, food and lodging	63,234.15
Cuba	FABRICADOS ELECTROMECANICOS ESTEVEZ FABR		95,085.69
Cuba	FABRICADOS ELECTROMECANICOS ESTEVEZ FABR		54,796.03
Cuba	FABRICADOS ELECTROMECANICOS ESTEVEZ FABR		6,764.73
Cuba	FABRICADOS ELECTROMECANICOS ESTEVEZ FABR	, , , , , , , , , , , , , , , , , , , ,	8,700.00
Cuba	SEPSA SEDES DIPLOMATICAS	Public order and security services	36,117.17
Cyprus	CAMP OPERATING GROUP LIMITED	Management and admin services	69,160.00
Czechia Democratic People's Republic of Korea	DEKONTA, AS	Management and admin services	35,475.00
	KOREA RYONGHUNG TRADING CORPORATION	Structures, construction components	30,332.91
Democratic Republic of the Congo Democratic Republic of the Congo	AGRIMAC ALPHO TRADING	Industrial manufacturing machinery	36,300.00 81,400.00
, ,		Industrial manufacturing machinery	
Democratic Republic of the Congo Democratic Republic of the Congo	ALPHO TRADING ARCHIREV OFFICE (ARO) SARL	Tools and general machinery Building and maintenance services	32,240.00 95,081.77
Democratic Republic of the Congo	Association de Distributeurs des Vivres et semences " Al	•	50.800.00
Democratic Republic of the Congo	ASSOCIATION PAYSANNE POUR LE DEVELOPPEME	•	51,300.00
Democratic Republic of the Congo	ATELIER DE CONSTRUCTION MECANIQUE METALLI	•	31,250.01
Democratic Republic of the Congo	ATELIER DE GRAND BUSINESS DES TRANSPORTS	• • •	125,500.00
Democratic Republic of the Congo	BANQUE AGROFORESTIERE KWENGE - KWILU (BAK	• •	39,050.14
Democratic Republic of the Congo	CENTRE PILOTE DE FORMATION PROFESSIONNELL		38,845.80
Democratic Republic of the Congo	CIAT - HARVEST PLUS	Live plant and animal material	111,335.00
Democratic Republic of the Congo	COMPLEXE SOCIAL POUR LE DEVELOPPEMENT DE	•	53,437.50
Democratic Republic of the Congo	CONSULTANCE TECHNIQUES ET BATIMENTS (CO T	•	75,261.88
Democratic Republic of the Congo	ETABLISSEMENT EBENEZA	Industrial manufacturing machinery	32,700.00
Democratic Republic of the Congo	Etablissement MUGISHO	Tools and general machinery	107,725.20
Democratic Republic of the Congo	G4S (DRC) S.p.r.l	Public order and security services	40,080.00
Democratic Republic of the Congo	GROUPE D'ACTIONS POUR LA RELANCE DU GRENII	•	56,200.00
Democratic Republic of the Congo	GROUPE LA GRACE	Building and maintenance services	33,538.41
Democratic Republic of the Congo	Groupe PENTASONICS Services	Tools and general machinery	75,025.00
Democratic Republic of the Congo	HOTEL RESTAURANT EN VRAC	Travel, food and lodging	31,840.00
Democratic Republic of the Congo	LA PROVIDENCE AGRO VET	Medical equipment	34,339.59
Democratic Republic of the Congo	RIFT CONGO HOTEL	Travel, food and lodging	169,079.60
Democratic Republic of the Congo	UDEF	Live plant and animal material	33,750.00
Democratic Republic of the Congo	VODACOM Congo (RDC) sprl	Engineering and research services	31,034.52
Denmark	BALTIC CONTROL LTD	Engineering and research services	73,285.00
Denmark	DANIMEX COMMUNICATION A/S	Security and safety equipment	159,523.60
Denmark	DANIMEX COMMUNICATION A/S	Transportation, storage, mail services	5,525.00
Denmark	DANOFFICE APS	Domestic appliances and electronics	6,565.00
Denmark	DANOFFICE APS	Engineering and research services	47,354.69
Denmark	DANOFFICE APS	Financial and insurance services	1,060.00
Denmark	DANOFFICE APS	IT and communications equipment	839,970.18
Denmark	DANOFFICE APS	Laboratory and testing equipment	230.00
Denmark	DANOFFICE APS	Material handling machinery	32.00
Denmark	DANOFFICE APS	Office equipment	109,927.00
Denmark	DANOFFICE APS	Politics and civic affairs services	604.80
Denmark	DANOFFICE APS	Printing, photo and AV equipment	21,361.00
Denmark	DANOFFICE APS	Security and safety equipment	830.00
Denmark	DANOFFICE APS	Transportation, storage, mail services	49,174.00
Denmark	KJAER & KJAER A/S	Financial and insurance services	857.00
Denmark	KJAER & KJAER A/S	Motor vehicles and parts	43,930.00
Denmark	KJAER & KJAER A/S	Security and safety equipment	1,495.00
Denmark	KJAER & KJAER A/S	Transportation, storage, mail services	11,750.00
Denmark	KUEHNE & NAGEL A/S	Management and admin services	444,475.00
Denmark	KUEHNE & NAGEL A/S	Transportation, storage, mail services	1,653,422.96
Denmark	SCAN GLOBAL LOGISTICS A/S	Transportation, storage, mail services	451,377.68
Denmark	UNITED NATIONS CHILDREN'S FUND (UNICEF)	Distribution equipment	411,500.82
Denmark	UNITED NATIONS CHILDREN'S FUND (UNICEF)	Transportation, storage, mail services	83,075.05
Denmark	UNITED NATIONS OFFICE FOR PROJECT SERVICES		607.89
Denmark Denmark	UNITED NATIONS OFFICE FOR PROJECT SERVICES		51,870.60 1,280,845.65
Denmark Denmark	UNITED NATIONS OFFICE FOR PROJECT SERVICES UNITED NATIONS OFFICE FOR PROJECT SERVICES		1,280,845.65
Denmark Denmark			828.95
Denmark	UNITED NATIONS OFFICE FOR PROJECT SERVICES		92,802.27
	UNITED NATIONS OFFICE FOR PROJECT SERVICES VISMA CONSULTING A/S		56,900.00
Denmark Diibouti		IT and communications equipment	
Djibouti Djibouti	'Entreprise Moderne ABU MISKA ENTERPRISES FOR TRADING & CONTRA	Live plant and animal material	87,005.65 240,666.67
Djibouti	AFRICAN CONSULTING I NGENERIE	-	67,796.61
Djibouti	AGRO VETO SARL	Live plant and animal material	45,197.74
Djibouti	AGNO VETO GAILE	Live plant and animal material	45, 197.74



Location of supplier FAO continued	Supplier name	Category description	PO value (USD)
Djibouti	ASSOCIATION AGROPASTORALE DJIBOUTIENNE	Live plant and animal material	44,500.00
·	ENTERPRISE DAKKA	·	
Djibouti Djibouti	ENTERPRISE FADCOM	Building and maintenance services Building and maintenance services	30,264.80 37,387.01
Djibouti	ENTERPRISE FARISLE	Live plant and animal material	121,016.95
Djibouti	ENTERPRISE LE PACHA	Live plant and animal material	38,240.68
Diibouti	Entreprise AFFASSE	Live plant and animal material	34,322.03
Djibouti	Entreprise ArrASSE Entreprise Aran-Muda	Building and maintenance services	48,601.69
Djibouti	ENTREPRISE AYOUB CONSTRUCTION	<u> </u>	
•		Live plant and animal material	34,576.27
Djibouti	Entreprise d'Electricité de Batiment, de l'industrie et Solar		101,895.03
Djibouti	Entreprise Gandeli	Farming, fishing, forestry services	97,102.54
Djibouti	ENTREPRISE GIRAFE	Building and maintenance services	33,624.29
Djibouti	Entreprise Houmed Loita	Building and maintenance services	35,373.73
Djibouti	Entreprise Houmed Loita	Farming, fishing, forestry services	127,958.15
Djibouti	Entreprise Obsieh Brican	Building and maintenance services	42,372.88
Djibouti	ENTRERPIISE WADBIS CO	Building and maintenance services	39,845.11
Djibouti	ENTRERPIISE WADBIS CO	Medical equipment	50,663.50
Djibouti	Supermaché Al-Gamil	Distribution equipment	38,135.59
Dominican Republic	CARIDELPA SA	Travel, food and lodging	32,059.50
Dominican Republic	PNUD-REPUBLICA DOMINICANA	Building and maintenance services	35,471.84
Ecuador	AKROS CIA. LTDA	IT and communications equipment	30,134.31
Ecuador	CASABACA S.A.	Financial and insurance services	106.65
Ecuador	CASABACA S.A.	Motor vehicles and parts	155,298.33
Ecuador	CASABACA S.A.	Transportation, storage, mail services	159,505.02
Ecuador	El Huerto cia. Itda	Live plant and animal material	48,230.91
Ecuador	KOREA MANTA IMPORTACIONES CIA LTDA KOREMA	•	73,830.00
Egypt	Analysis for life	Laboratory and testing equipment	34,492.00
	CLINILAB IMPORT EXPORT AGENCIES	Laboratory and testing equipment	40,159.53
Egypt		, , , ,	
Egypt	FALCON GROUP	Public order and security services	72,196.05
Egypt	INTERNATIONAL COMPANY FOR TRADE AND DEVEL		248,750.00
Egypt	INTERNATIONAL COMPANY FOR TRADE AND DEVEL		64,500.00
Egypt	NEW TECHNOLOGY	Laboratory and testing equipment	541,055.00
Egypt	SIGMA SCIENTIFIC SERVICES CO	Laboratory and testing equipment	115,462.23
El Salvador	AGROQUIMICA INTERNACIONAL SA DE CV	Tools and general machinery	77,564.00
El Salvador	AGROSERVICIO Y VETERINARIA LA MILPA SA DE CV	Live plant and animal material	42,500.50
El Salvador	Aguateca, SA de CV	Management and admin services	58,500.00
El Salvador	CORIASA S.A. DE C.V.	Tools and general machinery	39,143.23
El Salvador	DURECO DE EL SALVADOR SA DE CV	Tools and general machinery	32,797.80
El Salvador	EL SURCO SA DE CV	Live plant and animal material	78,542.75
El Salvador	JUAN PABLO CELIS BLOMGREN	Management and admin services	30,000.00
El Salvador	MEXICHEM EL SALVADOR SA DE CV	Tools and general machinery	78,780.00
El Salvador	VILLAVAR, S.A. DE C.V.	Live plant and animal material	59,560.00
Eritrea	CTF - CONTEMPORARY TOOLS & FURNITURE DESIG		32,869.39
	SHISHAY FEED PLANT		
Eritrea		Live plant and animal material Transportation, storage, mail services	271,931.39
Ethiopia	ADIAMAT ETHIOPIA TOUR & TRAVEL AGENCY		48,175.66
Ethiopia	AGRICULTURAL INPUTS SUPPLY ENTERPRISE (AISE		78,887.55
Ethiopia	AGRICULTURAL INPUTS SUPPLY ENTERPRISE (AISE		20,676.59
Ethiopia	ALI AREBU SAID SEED TRADING ORGANIZATION	Live plant and animal material	27,580.65
Ethiopia	ALI AREBU SAID SEED TRADING ORGANIZATION	Transportation, storage, mail services	3,926.59
Ethiopia	AMHARA SEED ENTERPRISE	Live plant and animal material	212,676.08
Ethiopia	AMIO ENGINEERING PLC	Distribution equipment	114,944.31
Ethiopia	AMIO ENGINEERING PLC	Transportation, storage, mail services	13,299.16
Ethiopia	ASIYO CAR RENT AND TRAVEL AGENT PLC	Transportation, storage, mail services	72,064.73
Ethiopia	BEGASHAW ADDISU AGRO FORESTRY PRODUCTION	Tools and general machinery	56,403.10
Ethiopia	BRIDGE IMPROVED GRAFTED FRUITS, TREES, FORA	Live plant and animal material	75,720.53
Ethiopia	BRIDGE IMPROVED GRAFTED FRUITS, TREES, FORA	Transportation, storage, mail services	8,679.81
Ethiopia	EAR PRIVATE LIMITED COMPANY	Live plant and animal material	42,967.73
Ethiopia	ENDERTA MULTIPURPOSE FARMER S COOPERATIVI	•	30,592.63
Ethiopia	ENDERTA MULTIPURPOSE FARMER S COOPERATIVI	·	2,076.04
Ethiopia	ENEB ANIMAL FEED PRODCTS L. COOPERATIVE	Tools and general machinery	80,032.32
Ethiopia	ENEB ANIMAL FEED PRODCTS L. COOPERATIVE	Transportation, storage, mail services	16,006.46
Ethiopia	ETHIO-FED PLC	Tools and general machinery	66,274.24
Ethiopia	ETHIO-FED PLC	Transportation, storage, mail services	7,686.98
•			
Ethiopia	ETHIOPIAN AIRLINES ENTERPRISE	Transportation, storage, mail services	31,827.64
Ethiopia	ETHIOPIAN SEED ENTERPRISE	Live plant and animal material	182,888.48
Ethiopia	EZERA GENERAL TRADING PLC	Live plant and animal material	45,141.57
Ethiopia	EZERA GENERAL TRADING PLC	Transportation, storage, mail services	4,198.65
Ethiopia	GERADO POULTRY FARMING	Live plant and animal material	62,907.74
Ethiopia	GERADO POULTRY FARMING	Tools and general machinery	69,897.48
Ethiopia	GERADO POULTRY FARMING	Transportation, storage, mail services	13,979.50
Ethiopia	HAILE WAKO INTEGRATED FARM	Live plant and animal material	494,898.62
Ethiopia	HAILE WAKO INTEGRATED FARM	Transportation, storage, mail services	10,734.56
Ethiopia	HARVEST GENERAL TRADING	Live plant and animal material	91,834.03
Ethiopia	HOLAMA PLANTS AND ANIMAL SEED MULTIPLICATION	•	390,345.14
Ethiopia	HOLAMA PLANTS AND ANIMAL SEED MULTIPLICATION	·	100,769.19
Ethiopia	HOLUME PLANTS AND ANIMAL SEED MULTIPLICATION		54,493.09
Ethiopia	HOLUME PLANTS AND ANIMAL SEED MULTIPLICATION	·	12,211.98
Ethiopia	INTERNATIONAL LIVESTOCK RESEARCH INSTITUTE		34,300.00
Ethiopia	JARA AGRO INDUSTRY PLC	Live plant and animal material	229,573.47
Ethiopia	JARA AGRO INDUSTRY PLC	Transportation, storage, mail services	4,332.13
Ethiopia	LUME ADAMA FARMERS COOP UNION	Live plant and animal material	29,777.66
Ethiopia	LUME ADAMA FARMERS COOP UNION	Transportation, storage, mail services	958.92
Ethiopia	MARKOS PLC	Live plant and animal material	145,412.21
Ethiopia	NATIONAL VETERINARY INSTITUTE (NVI ETHIOPIA)	Pharmaceuticals, contraceptives, vaccines	258,626.82
Ethiopia	NATIONAL VETERINARY INSTITUTE (NVI ETHIOPIA)	Transportation, storage, mail services	29,317.16



2016 Annual Statistical Report on United Nations Procurement

Location of supplier FAO continued	Supplier name	Category description	PO value (USD)
Ethiopia	OROMIA SEED ENTERPRISE	Live plant and animal material	1,046,295.48
Ethiopia	SABURAHIS ANIMAL FEED PRODUCER COOPERATIV	•	55,917.99
Ethiopia	SABURAHIS ANIMAL FEED PRODUCER COOPERATIV	•	15,657.04
Ethiopia	SEBHATU AND SONS PROPERTY ADMINISTRATION A		39,906.75
Ethiopia		Live plant and animal material	63,690.59
Ethiopia	SHEWIT SEED MULTIPLICATION COOPERATIVE	Transportation, storage, mail services	6,042.87
Ethiopia	SOMALI REGIONAL STATE OF ETHIOPIA SEED AND F	Live plant and animal material	170,727.19
Ethiopia	SOMALI REGIONAL STATE OF ETHIOPIA SEED AND F	Transportation, storage, mail services	3,043.32
Ethiopia	SOUTH SEED ENTERPRISE	Live plant and animal material	49,508.11
Ethiopia	SOUTH SEED ENTERPRISE	Transportation, storage, mail services	4,264.78
Ethiopia	SUGAR CORPORATION	Live plant and animal material	31,849.95
Ethiopia	TED TOUR & CAR RENTAL	Transportation, storage, mail services	49,887.70
Ethiopia	UNITED ALPHA COMMERCIAL PVT. LTD. CO.	Tools and general machinery	31,624.41
Ethiopia	YIMAM TESEMA SMALL SCALE PRIVATE SEED ENTER	Live plant and animal material	60,248.85
Ethiopia	YIMAM TESEMA SMALL SCALE PRIVATE SEED ENTER	Transportation, storage, mail services	8,098.09
Ethiopia	ZELALEM REDIET BUILDING MATERIAL RETAIL TRAD	Material handling machinery	2,516.31
Ethiopia	ZELALEM REDIET BUILDING MATERIAL RETAIL TRAD	Structures, construction components	28,704.57
Ethiopia	ZELALEM REDIET BUILDING MATERIAL RETAIL TRAD	Tools and general machinery	20,018.92
Fiji	DARNICK LTD	Farming, fishing equipment	60,790.69
Fiji	INTERNATIONAL UNION FOR CONSERVATION OF NA	Management and admin services	87,123.15
Fiji	KOKO SIGA (FIJI) LTD	Education and training services	92,779.70
Fiji	LUCAS SAWMILLS (FIJI)	Tools and general machinery	38,810.74
Fiji	Pacific Feeds	Live plant and animal material	110,747.02
Fiji	R C MANUBHAI & CO. LTD	Structures, construction components	80,248.78
Fiji	SOUTH PACIFIC FERTILIZERS LIMITED	Live plant and animal material	37,941.67
Fiji	SOUTH PACIFIC FERTILIZERS LIMITED	Transportation, storage, mail services	2,491.43
Fiji	TOYOTA TSUSHO (SOUTH SEA) LTD	Motor vehicles and parts	30,524.51
France	CARIB VOYAGES	Editorial, design, graphic services	12,356.57
France	CARIB VOYAGES	Education and training services	58,318.61
France	CARIB VOYAGES	Travel, food and lodging	34,353.11
France	CIHEAM (CENTRE INTERNATIONAL DE HAUTES ETUE		50,000.00
France	CIRAD (CENTRE DE COOPERATION INTERNATIONALI		30,395.00
France	EUROP ASSISTANCE - IHS SERVICES SAS	Healthcare services	75,000.00
France	FRARIMPEX SARL	Live plant and animal material	137,280.00
France	FRARIMPEX SARL	Politics and civic affairs services	1,400.00
France	FRARIMPEX SARL	Transportation, storage, mail services	203,123.21
France	JOUR DE FETE SARL	Travel, food and lodging	245,776.64
France	NOVACOM SERVICES	Public sector related services	82,229.58
France	ORCHESTRA NETWORKS	Engineering and research services	226,602.97
Gabon	G4S GABON SECURE SOLUTIONS	Public order and security services	40,520.58
Gabon	GABON TELECOM	Engineering and research services	47,081.91
Gabon	INSTITUT DE RECHERCHES TECHNOLOGIQUES	Industrial manufacturing machinery	37,257.21
Gabon	INSTITUT DE RECHERCHES TECHNOLOGIQUES	Transportation, storage, mail services	4,995.60
Gabon	NEBULIA TECHNOLOGIES	Building and maintenance services	141,129.96
Gabon	SA GENERAL BUSINESS MACHINES LIBREVILLE	Building and maintenance services	84,562.02
Gambia	CGC AGRICULTURAL SERVICES LTD	Farming, fishing equipment	51,300.00
Gambia	CGC AGRICULTURAL SERVICES LTD	Financial and insurance services	402.00
Gambia	CGC AGRICULTURAL SERVICES LTD	Industrial manufacturing machinery	6,260.00
Gambia	CGC AGRICULTURAL SERVICES LTD	Transportation, storage, mail services	5,170.00
Gambia	FAM ENGINEERING	Building and maintenance services	97,552.57
Gambia	GAI ENTERPRISE	Building and maintenance services	115,643.40
Gambia	JAH OIL CO. LTD	Fuels and lubricants etc.	40,190.80
Gambia	POULTRY FEED PROVIDERS (FKS)	Live plant and animal material	75,286.37
Gambia	POULTRY FEED PROVIDERS (FKS)	Transportation, storage, mail services	826.68
Gambia	SPHINX ASSOCIATES	Engineering and research services	41,872.73
Georgia	NOBLEX	Laboratory and testing equipment	78,010.00
Germany	LABSCO / LABORATORY SUPPLY COMPANY GMBH &		52,108.00
Germany	LABSCO / LABORATORY SUPPLY COMPANY GMBH &		1,617.39
Germany	LABSCO / LABORATORY SUPPLY COMPANY GMBH &		1,805.00
Germany	LABSCO / LABORATORY SUPPLY COMPANY GMBH &		31,200.00
Germany	LABSCO / LABORATORY SUPPLY COMPANY GMBH &	• •	3,560.00
Germany	MELTWATER NEWS DEUTSCHLAND GMBH	Engineering and research services	51,020.41
Germany	TTM TECHNOLOGIE TRANSFER MARBURG EV	Financial and insurance services	436.00
Germany	TTM TECHNOLOGIE TRANSFER MARBURG EV	Security and safety equipment	87,200.00
Germany	TTM TECHNOLOGIE TRANSFER MARBURG EV	Transportation, storage, mail services	3,450.00
Germany	UNITED NATIONS FRAMEWORK CONVENTION ON CL		35,000.00
Germany	UNTERNEHMENSBERATUNG DR KARB GMBH	Farming, fishing, forestry services	166,860.00
Ghana	AGRI-UNIVERSE	Live plant and animal material	71,411.76
Ghana	ELECTRICITY COMPANY OF GHANA LTD	Public sector related services	37,012.58
Ghana	PHASTOR LIMITED	Structures, construction components	37,012.58 77,157.87
Ghana	VODACOM BUSINESS GHANA LIMITED	Engineering and research services	62,631.52
Ghana	VODAÇOM BUSINESS GHANA LIMITED VODAFONE (GHANA)	Engineering and research services Engineering and research services	27,605.00
Ghana	,	-	
	VODAFONE (GHANA)	Public sector related services	2,659.71
Gibraltar	, ,	IT and communications equipment	6,901.72
Gibraltar	TOYOTA CIBRALTAR STOCKHOLDINGS LTD (TCS)	Management and admin services	981.76
Gibraltar	, ,	Motor vehicles and parts	2,310,731.41
Gibraltar	TOYOTA GIBRALTAR STOCKHOLDINGS LTD (TGS)	Security and safety equipment	8,748.45
Gibraltar		Transportation, storage, mail services	168,870.56
Guatemala	CATIE CONVENIO ADMINISTRATIVO 1-2013	Management and admin services	46,847.55
Guatemala	DURMAN ESQUIVEL GUATEMALA, SOCIEDAD ANONIN	•	40,668.90
Guatemala	JOSE MIGUEL JORDAN MARROQUIN / COMERCIAL LA		31,733.63
Guatemala	JUAN DIEGO PRECIADO DE LEON / DAGROP	Live plant and animal material	41,237.12
Guatemala	SERVICIO AGRICOLA SANTA ROSALIA, SOCIEDAD AN	·	38,384.84
Guatemala	ULISES MOISES PINTO SAGASTUME	Live plant and animal material	148,082.78



Location of supplier FAO continued	Supplier name	Category description	PO value (USD)
Guinea	AFRIBONE GUINEE	Engineering and research services	49,380.00
Guinea	BUREAU DETUDES DE REALISATION ET DE CONSEIL		52,689.63
Guinea		Farming, fishing equipment	97,650.00
Guinea	` ,	Live plant and animal material	42,356.06
Guinea	· ,	Tools and general machinery	257,734.68
Guinea	` ,	Transportation, storage, mail services	24,970.13
Guinea	ETABLISSMENT BAH SOULEYMANE & FAMILLE	Tools and general machinery	41,371.77
Guinea		·	
	ETS CHARLES EKS	Tools and general machinery	33,303.00
Guinea		Tools and general machinery	39,781.42
Guinea	ETS KADIATOU ET FRERES (K ET F)	Tools and general machinery	73,573.77
Guinea	MEDIATOR GUINEE MULTI-SERVICE	Tools and general machinery	84,073.11
Guinea	S.E.S. PLUS	IT and communications equipment	36,399.58
Guinea Bissau	Hosson	Domestic appliances and electronics	6,438.11
Guinea Bissau	Hosson	Office equipment	17,900.21
Guinea Bissau	Hosson	Tools and general machinery	5,668.40
Haiti	AEJ-CODS CONSTRUCTION	Building and maintenance services	41,711.15
Haiti	AGROTECH ENTREPRISE INC	Live plant and animal material	99,917.00
Haiti	ALTERNATIVE POUR LE DEVELOPPEMENT ET L EXPA	Live plant and animal material	336,481.88
Haiti	ASOSYASYON PEYIZAN KWOCHI	Live plant and animal material	33,934.46
Haiti	Association des Paysans Unis de Mombin Crochu	Live plant and animal material	441,496.22
Haiti	CODHA IMPORT-EXPORT	Live plant and animal material	327,117.57
Haiti	INITIATIVE DE DEVELOPPEMENT ET D INNOVATION A	·	386,648.11
Haiti		Live plant and animal material	35,081.63
Haiti	JA CONSTRUCTION	Building and maintenance services	48,983.60
Haiti	ORGANISATION POUR LE DEVELOPPEMENT RURAL	•	223,390.00
Haiti	PLANCONSULT	•	52,447.03
		Building and maintenance services	
Haiti		Live plant and animal material	72,352.70
Haiti	SECONI	Building and maintenance services	92,519.87
Haiti	SOGEMOP	Live plant and animal material	408,571.69
Haiti	ULMA TANIS JUMELLE	Management and admin services	45,000.00
Hungary	ATALIAN GLOBAL SERVICES & SECURITY KFT	Public order and security services	76,972.94
India	BELLSTONE HI-TECH INTERNATIONAL	Distribution equipment	4,437.64
India	BELLSTONE HI-TECH INTERNATIONAL	Farming, fishing equipment	21,716.10
India	BELLSTONE HI-TECH INTERNATIONAL	Financial and insurance services	1,076.00
India	BELLSTONE HI-TECH INTERNATIONAL	Laboratory and testing equipment	18,180.68
India	BELLSTONE HI-TECH INTERNATIONAL	Medical equipment	80,427.24
India	BELLSTONE HI-TECH INTERNATIONAL	Pharmaceuticals, contraceptives, vaccines	31,406.74
India	BELLSTONE HI-TECH INTERNATIONAL	Tools and general machinery	90,801.40
India		Transportation, storage, mail services	98,860.00
India	BRILLIANT BIO PHARMA PRIVATE LIMITED	Financial and insurance services	1,476.40
India	BRILLIANT BIO PHARMA PRIVATE LIMITED	Medical equipment	28,051.60
India	BRILLIANT BIO PHARMA PRIVATE LIMITED	Transportation, storage, mail services	18,455.00
India		Live plant and animal material	554,352.00
India		Transportation, storage, mail services	9,005.42
India		Politics and civic affairs services	130,000.00
Indonesia	CV BANGUN CIPTA SARANA	Manufacturing components	2,784.30
Indonesia	CV BANGUN CIPTA SARANA	Material handling machinery	30,753.65
Indonesia	CV BANGUN CIPTA SARANA	Transportation, storage, mail services	230.80
Indonesia	CV LESTARI JAYAPRIMA TEKNIK	Building and maintenance services	33,501.90
Indonesia	PT DEPOKARTIKA TIARA CANDRA	Live plant and animal material	56,520.09
Indonesia	PT TOYOTA ASTRA MOTOR	Motor vehicles and parts	30,201.55
Indonesia	UPT PUSAT PELAYANAN KESEHATAN HEWAN	Farming, fishing, forestry services	39,089.94
Iran (Islamic Republic of)	AIRTOYA CO	Motor vehicles and parts	72,560.57
Iran (Islamic Republic of)	ISLAMIC AZAD UNIVERSITY, SCIENCE AND RESEARC	·	44,667.55
Iraq	AL MUTASEM CO FOR TECHNOLOGY INTEGRATION A	ŭ	69,000.00
Iraq	ARDH AL MAKKA COMPANY	Management and admin services	48,000.00
		•	69,750.00
Iraq	HAREN COMPANY	Live plant and animal material	
Iraq	HAREN COMPANY	Transportation, storage, mail services	6,300.00
Iraq	NASEEM ALSAFAA COMPANY	Building and maintenance services	60,402.39
Ireland	DUBLIN INSTITUTE OF TECHNOLOGY	Education and training services	98,194.00
Ireland	INTUITION PUBLISHING LIMITED	Education and training services	78,559.45
Israel	ADAMA MAKHTESHIM LTD	Financial and insurance services	11,200.00
Israel	ADAMA MAKHTESHIM LTD	Live plant and animal material	66,640.00
Israel	ADAMA MAKHTESHIM LTD	Transportation, storage, mail services	69,440.00
Israel	HADEKEL COMPANY - KEBUTZ MA'AGAN	Live plant and animal material	127,659.57
Israel	HADEKEL COMPANY - KEBUTZ MA'AGAN	Transportation, storage, mail services	8,457.45
Israel	JAMAL OMAR MASRI LTD	Motor vehicles and parts	38,962.73
Israel	Jihan Husseini	Management and admin services	91,200.00
Israel	SHELAH SYSTEMS AGRICULTURAL COOPERATIVE S	-	99,517.76
Israel	Toyota Zamir Jerusalem Ltd	Motor vehicles and parts	134,347.93
Italy	•	Industrial cleaning services	2,275,183.82
Italy	ALES 24 FACILITY SRL	Building and maintenance services	581,971.87
-	BG & PARTNERS SRL	-	
Italy		IT and communications equipment	46,325.11
Italy	CANON ITALIA SPA	Management and admin services	32,807.22
Italy	CARLSON WAGONLIT ITALIA SRL	Management and admin services	60,573.53
Italy	CARLSON WAGONLIT ITALIA SRL	Travel, food and lodging	134,633.07
Italy	COLT TECHNOLOGY SERVICES SPA	Public sector related services	110,634.86
Italy	CONTRACT MANAGEMENT PIERANTONI SRL	Building and maintenance services	279,156.91
Italy	DELL SPA	Engineering and research services	60,509.55
Italy	DHL EXPRESS (ITALY) SRL	Transportation, storage, mail services	498,301.25
Italy	DS TECH SRL	Engineering and research services	61,984.10
Italy	ECOBYTE TECHNOLOGY SRL	Engineering and research services	15,165.76
Italy	ECOBYTE TECHNOLOGY SRL	IT and communications equipment	80,538.30
Italy	EDISCO SRL	Management and admin services	122,512.14
			,



Location of supplier FAO continued	Supplier name	Category description	PO value (USD)
Italy	ENBIOTECH SRL	Financial and insurance services	781.42
Italy	ENBIOTECH SRL	Laboratory and testing equipment	36,721.31
Italy	ENGINEERING INGEGNERIA INFORMATICA SPA	Engineering and research services	97,568.48
Italy	EPS DATACOM SRL	Engineering and research services	65,248.00
Italy	EPS DATACOM SRL	IT and communications equipment	151,506.00
Italy	ERREBIAN SPA	Building and maintenance services	238,095.24
Italy	FLORSILVA ANSALONI SRL	Live plant and animal material	28,282.00
Italy	FLORSILVA ANSALONI SRL	Transportation, storage, mail services	5,525.00
Italy	GALA SPA	Public sector related services	1,344,262.29
Italy	GEE SQUARE HOLDING SRL	Farming, fishing equipment	1,918,897.00
Italy	GEE SQUARE HOLDING SRL	Financial and insurance services	25,304.60
Italy	GEE SQUARE HOLDING SRL	Live plant and animal material	34,125.00
Italy	GEE SQUARE HOLDING SRL GEE SQUARE HOLDING SRL	Material handling machinery	944,580.00
Italy	GESCA SRL	Transportation, storage, mail services	714,542.60
Italy Italy	GRUPPO ACEA	Engineering and research services Public sector related services	96,325.90 97,613.88
Italy	HERMAN MILLER LTD	Funiture	119,039.93
Italy	HERMAN MILLER LTD	Transportation, storage, mail services	16,939.12
Italy	HEWLETT PACKARD ITALIANA SRL	Engineering and research services	223,368.73
Italy	HITRAC ENGINEERING GROUP SRL	Building and maintenance services	654,172.60
Italy	HORTUS SEMENTI SRL	Financial and insurance services	352.00
Italy	HORTUS SEMENTI SRL	Live plant and animal material	87,360.00
Italy	HORTUS SEMENTI SRL	Transportation, storage, mail services	6,880.00
Italy	IBM ITALIA SPA	Engineering and research services	30,872.51
Italy	IMPEX SRL	Financial and insurance services	9,440.70
Italy	IMPEX SRL	Live plant and animal material	754,187.76
Italy	IMPEX SRL	Transportation, storage, mail services	242,265.10
Italy	INTERNATIONAL LABOUR ORGANIZATION (ILO)	Editorial, design, graphic services	37,415.00
Italy	INTERSECO SRL	Financial and insurance services	49.50
Italy	INTERSECO SRL	Live plant and animal material	78,612.00
Italy	INTERSECO SRL	Transportation, storage, mail services	22,546.92
Italy	IPS INTERNATIONAL NEWS AGENCY SCCARL (INTER	R Management and admin services	138,000.00
Italy	ITALIA LOGISTICA SRL	Transportation, storage, mail services	171,081.68
Italy	ITEL SRL	Engineering and research services	89,304.93
Italy	KONE SPA	Building and maintenance services	103,910.61
Italy	MICROFINANZA RATING SRL	Management and admin services	111,780.00
Italy	MICROSOFT SRL	Engineering and research services	100,643.68
Italy	MITEL ITALIA SPA	Public sector related services	39,524.35
Italy	MITSA SRL	Building and maintenance services	496,337.32
Italy	MOSAICO PRODUZIONI SRL	Editorial, design, graphic services	32,227.32
Italy	OSV SRL ORGANIZZAZIONE SVILUPPO VENDITE	Farming, fishing equipment	83,750.00
Italy	OSV SRL ORGANIZZAZIONE SVILUPPO VENDITE	Tools and general machinery	61,361.00
Italy	OSV SRL ORGANIZZAZIONE SVILUPPO VENDITE	Transportation, storage, mail services	5,695.00
Italy	PANDORA GREEN SPA	Building and maintenance services	73,491.68
Italy	PROGE SOFTWARE SRL	Engineering and research services	801,559.53
Italy	PROGE SOFTWARE SRL	IT and communications equipment	523,189.14
Italy	RICOH ITALIA SRL	Engineering and research services	566,978.93
Italy	SAS INSTITUTE SRL	IT and communications equipment	32,823.78
Italy	SIEMENS BUILDING TECHNOLOGIES SPA	Building and maintenance services	32,942.68
Italy	SOFTLAB SPA	Engineering and research services	140,570.85
Italy	SOFTWAY SRL	Engineering and research services	52,816.80
Italy	SOFTWAY SRL	IT and communications equipment	84,331.00
Italy	SUISSEGAS ITALIA SPA	Public sector related services	142,076.50
Italy	SWISS POST SOLUTIONS SPA	Transportation, storage, mail services	566,251.42
Italy	TECNICA FACILITY MANAGEMENT SPA TELECOM ITALIA SPA	Industrial cleaning services Public sector related services	897,428.09 82,439.26
Italy Italy	UNIFOR SPA	Funiture	118,450.96
•	UNIFOR SPA		
Italy Italy	UNIGUM SPA	Transportation, storage, mail services Financial and insurance services	12,965.05 164.48
Italy	UNIGUM SPA	Security and safety equipment	42,730.30
Italy	UNIGUM SPA	Transportation, storage, mail services	18,756.94
Italy	WORLD FOOD PROGRAMME (WFP)	Transportation, storage, mail services	165,110.00
Italy	XEROX ITALIA RENTAL SERVICES SRL (XIRES SRL)	Management and admin services	38,105.98
Italy	ZANZI SERVIZI SPA	Building and maintenance services	690,242.89
Jamaica	EBONY PARK HEART ACADEMY	Live plant and animal material	75,000.00
Japan	NOKYO KANKO Co., Ltd.	Transportation, storage, mail services	20,893.99
Japan	NOKYO KANKO Co., Ltd.	Travel, food and lodging	9,719.51
Japan	TOWA SCIENTIFIC CO LTD	Laboratory and testing equipment	62,787.56
Japan	TOWA SCIENTIFIC CO LTD	Transportation, storage, mail services	6,220.10
Japan	TOYOTA MOTOR CORPORATION	Financial and insurance services	468.71
Japan	TOYOTA MOTOR CORPORATION	Motor vehicles and parts	66,332.37
Japan	TOYOTA MOTOR CORPORATION	Transportation, storage, mail services	8,399.31
Jordan	AL MADAR CHEMICAL EST	Tools and general machinery	35,118.64
Jordan	AL PETRA COMPANY	Cleaning equipment	100.00
Jordan	AL PETRA COMPANY	Laboratory and testing equipment	116,848.00
Jordan	AL PETRA COMPANY	Office equipment	1,879.00
Jordan	AL PETRA COMPANY	Pharmaceuticals, contraceptives, vaccines	200.00
Jordan	EMAD RADWAN	Financial and insurance services	900.00
Jordan	EMAD RADWAN	Security and safety equipment	23,800.00
Jordan	EMAD RADWAN	Transportation, storage, mail services	8,000.00
Jordan	JOVAC - JORDAN BIO INDUSTRIES CENTER	Financial and insurance services	12,500.00
Jordan	JOVAC - JORDAN BIO INDUSTRIES CENTER	Pharmaceuticals, contraceptives, vaccines	1,946,500.00
Jordan	JOVAC - JORDAN BIO INDUSTRIES CENTER	Transportation, storage, mail services	212,700.00
Jordan	MARMARA FOR SCIENTIFIC AND ENGINEERING SUP	FLive plant and animal material	63,579.45



2016 Annual Statistical Report on United Nations Procurement

Location of supplier FAO continued	Supplier name	Category description	PO value (USD)
Jordan	MEDMAC FOR MANUF AGRIC CHEMIC & VET P	ROD L' Financial and insurance services	2,080.00
Jordan	MEDMAC FOR MANUF AGRIC CHEMIC & VET P	ROD L' Medical equipment	408,200.00
Jordan	MEDMAC FOR MANUF AGRIC CHEMIC & VET P	• • • •	5,590.00
Jordan	MUNIR SUKHTIAN GROUP TRADING CO LTD	Medical equipment	57,715.00
Jordan	SAMI BASHITI & PARTNERS CO	Tools and general machinery	56,887.50
Jordan Jordan	SULEIMAN IBRAHIM AL-SAYAH AL-ZYOUD TARIQ ALTOTANJI SPECIFIC	Management and admin services	90,000.00 72,058.00
Jordan	TARIQ ALTOTANJI SPECIFIC TARIQ ALTOTANJI SPECIFIC	Distribution equipment Transportation, storage, mail services	900.00
Jordan	UNDP-JO	Management and admin services	113,146.36
Kenya	ALLIANCE FOR A GREEN REVOLUTION IN AFR	<u> </u>	150,000.00
Kenya	ALMOND AIR & LOGISTICS LTD	Transportation, storage, mail services	103,350.00
Kenya	AMIRAN KENYA LTD	Live plant and animal material	194,925.41
Kenya	AMIRAN KENYA LTD	Transportation, storage, mail services	3,506.79
Kenya	APA INSURANCE LIMITED	Financial and insurance services	30,335.72
Kenya	Banadir Gate General Trading Company Ltd	Power generation machinery	41,108.70
Kenya	Bluewaves Trading & Logistics Ltd.	Transportation, storage, mail services	44,000.25
Kenya	Bob Morgan Services Ltd	Public order and security services	31,713.88
Kenya	BORA BIOTECH LTD BORA BIOTECH LTD	Laboratory and testing equipment Transportation, storage, mail services	37,250.86 53.06
Kenya Kenya	BRAZAGRO LTD	Tools and general machinery	190,210.59
Kenya	BRAZAGRO LTD	Transportation, storage, mail services	2,535.02
Kenya	DOUBLE KEY SYSTEMS LTD	Building and maintenance services	52,672.43
Kenya	EAST AFRICAN SUPPLIES & LOGISTICS LTD	Financial and insurance services	1,508.19
Kenya	EAST AFRICAN SUPPLIES & LOGISTICS LTD	Tools and general machinery	111,580.30
Kenya	EAST AFRICAN SUPPLIES & LOGISTICS LTD	Transportation, storage, mail services	39,237.71
Kenya	ESOKO KENYA LIMITED	Farming, fishing, forestry services	68,998.74
Kenya	ESRI EASTERN AFRICA LIMITED	IT and communications equipment	36,150.00
Kenya	GELIAN HOTEL MACHAKOS	Travel, food and lodging	50,099.32
Kenya	GLOBAL SCIENTIFIC & RESEARCH COMPANY		3,280.00
Kenya	GLOBAL SCIENTIFIC & RESEARCH COMPANY		353,840.00
Kenya	GLOBAL SCIENTIFIC & RESEARCH COMPANY		26,240.00
Kenya Kenya	INTERNATIONAL ORGANIZATION FOR MIGRAT JUBBA MANAGEMENT AND BUSINESS CONSU	, •	248,032.00 68,500.00
Kenya	JUBBA MANAGEMENT AND BUSINESS CONSU	· · · · · · · · · · · · · · · · · · ·	209,400.00
Kenya	JUBBA MANAGEMENT AND BUSINESS CONSU	·	22,188.00
Kenya	KENTAINERS LIMITED	Farming, fishing equipment	66,133.00
Kenya	KENTAINERS LIMITED	Transportation, storage, mail services	15,638.56
Kenya	KENYA AGRICULTURAL AND LIVESTOCK RESI		99,000.00
Kenya	MACKPHILISA COMPUTER SYSTEMS LTD	Engineering and research services	183,915.00
Kenya	MARUTI AGRI SEEDS LIMITED	Live plant and animal material	98,750.00
Kenya	MARUTI AGRI SEEDS LIMITED	Transportation, storage, mail services	15,800.00
Kenya	MEDINA CHEMICALS LTD	Financial and insurance services	2,058.00
Kenya	MEDINA CHEMICALS LTD	Medical equipment	280,039.18
Kenya	MEDINA CHEMICALS LTD	Pharmaceuticals, contraceptives, vaccines	114,813.00
Kenya	MEDINA CHEMICALS LTD	Transportation, storage, mail services	5,730.40
Kenya	METRISYS AFRICA LIMITED MUMONI & KYUSO ORGANISATION FOR RURA	Farming, fishing equipment	33,885.00 86,114.10
Kenya Kenya	MUMONI & KYUSO ORGANISATION FOR RURA		15,657.11
Kenya	MWEA AQUAFISH FARM	Education and training services	38,927.79
Kenya	NASA PROPERTIES LTD	Management and admin services	615,384.00
Kenya	PRECISE CONSTRUCTION LIMITED	Building and maintenance services	42,067.84
Kenya	PROSPECTUS THERAPEUTICS LTD	Pharmaceuticals, contraceptives, vaccines	104,179.81
Kenya	PROSPECTUS THERAPEUTICS LTD	Transportation, storage, mail services	1,130.41
Kenya	RAMCO PRINTING WORKS LTD	Published products	69,478.42
Kenya	SAFARI SEEDS LIMITED	Financial and insurance services	807.94
Kenya	SAFARI SEEDS LIMITED	Live plant and animal material	158,060.90
Kenya	SAFARI SEEDS LIMITED	Transportation, storage, mail services	4,270.54
Kenya Kenya	SAFARICOM LTD SANDEV GENERAL TRADING COMPANY LIMITI	Engineering and research services Material handling machinery	40,127.45 172,000.00
Kenya	SAVANA CONSULTANCY AND RESEARCH SEI	· · · · · · · · · · · · · · · · · · ·	32,425.00
Kenya	SGS KENYA LIMITED	Engineering and research services	90,000.08
Kenya	SHIVAM EAST ENTERPRISES LTD	Live plant and animal material	94,010.00
Kenya	SPARTAN RELIEF SUPPLIES LTD	Security and safety equipment	76,762.00
Kenya	SPARTAN RELIEF SUPPLIES LTD	Transportation, storage, mail services	5,000.00
Kenya	STAREHE GUEST LODGE HOTEL - MWEA	Travel, food and lodging	38,705.53
Kenya	TECHNO RELIEF GROUP	Distribution equipment	60,860.00
Kenya	TECHNO RELIEF GROUP	Tools and general machinery	439,988.97
Kenya	TECHNO RELIEF GROUP	Transportation, storage, mail services	127,021.30
Kenya	TOYOTA KENYA LTD	Motor vehicles and parts	163,625.00
Kenya	UNON	Management and admin services	205,300.00
Kenya	UNON	Public order and security services	66,738.66
Kuwait	UNITED NATIONS ASSISTANCE MISSION FOR		96,192.00
Kyrgyzstan Kyrgyzstan	AGRICULTURAL COOPERATIVE / AGRO ORGA AGRICULTURAL COOPERATIVE / AGRO ORGA	·	46,178.62 351.10
Kyrgyzstan	AUTOMASH RADIATOR	Farming, fishing equipment	22,000.00
Kyrgyzstan	AUTOMASH RADIATOR	Financial and insurance services	300.00
Kyrgyzstan	AUTOMASH RADIATOR	Motor vehicles and parts	42,350.00
Kyrgyzstan	AUTOMASH RADIATOR	Transportation, storage, mail services	4,000.00
Kyrgyzstan	COOPERATIVE OF AGRICULTURAL MANUFAC		52,500.00
Kyrgyzstan	LLC AGROECOSERVICE	Financial and insurance services	87.85
Kyrgyzstan	LLC AGROECOSERVICE	Live plant and animal material	43,098.10
Kyrgyzstan	LLC AGROECOSERVICE	Transportation, storage, mail services	527.09
Kyrgyzstan	LLC ARHSTROIINVEST	Financial and insurance services	1,086.96
Kyrgyzstan	LLC ARHSTROIINVEST	Structures, construction components	241,479.56



Vigogradian LLC APISTRONNEST Transportation, accorpt, most arrelates 7,165.07	Location of supplier FAO continued	Supplier name	Category description	PO value (USD)
Page 150 Page 150		LLC ARHSTROIINVEST	Transportation, storage, mail services	7.185.67
Lip Progrète Democratic Repaulle Lan Progrète Democratic Repaulle Landrann AND (UNIFERT) SID VIVINOUN TOTAL ATTO SALES Legisland and services 4,977-40 Lebraron AND (UNIFERT) SID VIVINOUN TOTAL ATTO SALES Legisland and services 4,977-40 Lebraron AND (UNIFERT) SID VIVINOUN TOTAL ATTO SALES Legisland and services 4,977-40 Lebraron College				
Le Propriso Democratis Resubble ANDAMEN METONIS PLYSTEDE HOTEL Travel, food and lodging 30,000.00 Leteron			•	
Le Propriés Democratic Republic Le Propriés Democratic Republic Le Propriés Democratic Republic Le Propriés de l'Augus (1997) 1997				
Lebanon				
Lebanom	•		·	
Lebaron		,		
Lebarnon			•	
Learnen		,		,
Leasmon			·	
Lebanom GREEN COLD FOR AGRICULTURE SAI,				
Lebanon			•	
Lebarron LIBAN SOL SAFIL Farming, fishing equipment 294,735 Lebarron LIBAN SOL SAFIL Indexide in manufacturing machinery 17,925,00 Lebarron LIBAN SOL SAFIL Transportation, storage, mail services 17,000,00 Lebarron MAN ALOUF TRADING CO Firancial and finanziane services 21,000,00 Lebarron MAN ELQUE TRADING CO Transportation, storage, mail services 224,500,00 Lebarron SANDE SOCIET A CARTICULE SAIL Food and berovarge products 7,000,00 Lebarron SANDE SOCIET A CARTICULE SAIL Food and berovarge products 7,000,00 Lebarron SANDE SOCIET A CARTICULE SAIL Food and berovarge products 7,000,00 Lebarron SANDE SOCIET A CARTICULE SAIL Transportation, storage, mail services 7,000,00 Lebarron GANDE SOCIET A CARTICULE SAIL Transportation, storage, mail services 7,000,00 Lebarron GANDE SOCIET A CARTICULE SAIL Transportation, storage, mail services 7,000,00 Lebarron GANDE SOCIET A CARTICULAR SAIL Transportation, storage, mail services 6,006,10 Lebarron GANDE SAIL SAIL S				
Lebarron LEAN SOL SAFL Industrial manufacting machinery 19,20,000 Lebarron Lebarron LEAN SOL SAFL Transpositation, storage, mail services 17,708-42 Lebarron MALOUP TRADING CO Transmit and insurance services 2,000,000 Lebarron MALOUP TRADING CO Transmit and insurance services 2,000,000 Lebarron MALOUP TRADING CO Transmit and transmit services 2,14 5,000 Lebarron MEDILAS SAFL Food and beverage products 2,14 5,000 Lebarron SAADE SOCIETE ACRICOLES ALL Food and beverage products 7,440,000 Lebarron SAADE SOCIETE ACRICOLES ALL Services industry equipment 60,984,000 Lebarron SAADE SOCIETE ACRICOLES ALL Services industry equipment 60,984,000 Lebarron SAADE SOCIETE ACRICOLES ALL Services industry equipment 60,984,000 Lebarron SAADE SOCIETE ACRICOLES ALL Services industry equipment 60,984,000 Lebarron SAADE SOCIETE ACRICOLES ALL Services industry equipment 60,984,000 Lebarron SAADE SOCIETE ACRICOLES ALL Services industry equipment 60,984,000 Lebarron 60,984,000 GENERAL SUPPLIERS Farming, fishing equipment 60,984,000 Lebarron 60,984,000 GENERAL SUPPLIERS Farming, fishing equipment 60,984,000 GENERAL SUPPLIERS GENERAL SUPPLIE	Lebanon		Travel, food and lodging	
Lebannon LIAN SOL SARI. Transportation, storage, mal services 1,756.402 Lebannon MALOUF TRADRIG CO Financial and instrain material 7,550.000 Lebannon MALOUF TRADRIG CO Transportation, storage, mal services 2,15,500.000 Lebannon SAADE SOCIET E ACRICOLE SAL From the properties of the prope	Lebanon		Farming, fishing equipment	299,473.50
Lebanon	Lebanon	LIBAN SOL SARL	Industrial manufacturing machinery	19,250.00
Lebanon	Lebanon	LIBAN SOL SARL	Transportation, storage, mail services	17,094.92
Lebanon MACAUDE TRADING CO Transportation, strange, mail services 15,500.00 Lebanon MEDILEA SERGICOLE SAL Forming, fishing explained 16,504.00 Lebanon SAADE SOCIETE AGRICOLE SAL Food and beverage products 7,400.00 Lebanon SAADE SOCIETE AGRICOLE SAL Formation of the control	Lebanon	MAALOUF TRADING CO	Financial and insurance services	6,000.00
Lebanon	Lebanon	MAALOUF TRADING CO	Live plant and animal material	726,000.00
Lebanon MEDILAS SARIL Farming, filthing equipment 15,940.00 Lebanon SAADE SOCIETE AGRICOLE SAIL Ford oan beverage products 7,440.00 Lebanon SAADE SOCIETE AGRICOLE SAIL Transportation, stage, mal services 3,954.50 Lebanon SAADE SOCIETE AGRICOLE SAIL Transportation, stage, mal services 3,954.50 Lebanon ORION MOPALE LODGE Trovel, food and bodging 6,005.91 Lesotho SEPAL SUPPLIERS Farming, filting equipment 1,022.91.91 Lesotho SEPAL SUPPLIERS Leve plant and animal mastered 5,557.65.90 Lestin GABRILLO DOE Management and admin services 61,490.00 Lestin GABRILLO DOE Management and admin services 7,500.00 Lestin LUNTERN INTONS DEVELOPMENT PROGRAMME (IN Management and admin services 7,150.00 Madagascer ALEGOMARINE Services intons, stranger, mal services 1,658.75 Madagascer ALDER SANCE Transportation, stranger, mal services 1,658.75 Madagascer CHYLLER SANCE Transportation, stranger, mal services 1,505.70 Ma	Lebanon		•	
Leannon				
Lebannn				
Leasnon				
Lesotho				
Lesotho			, , ,	
Leachto		, ,	•	· ·
Lesotho SEFALI SUPPLIERS Live plant and ainman material 596,796,99				
Liberia				
Liberia			·	
Ibania				
Libenia	Liberia	GABRIEL C DOE	Management and admin services	
Madagascar AREOMARINE Farming, fishing, forestry services 1,886,594.00 Madagascar ANDRI-KO Live plant and animal material 48,312.81 Madagascar ANDRI-KO Transportation, storage, mail services 16,584.75 Madagascar ETREPISE GASY TOV Tools and general machinery 41,343.79 Madagascar GROUPEMINT SEMENCIER MIRANA Financial and insurance services 505.79 Madagascar GROUPEMINT SEMENCIER MIRANA Live plant and animal material 60,344.18 Madagascar JUDE Machine Markan Transportation, storage, mail services 2,166.55 Madagascar JUDE Machine Markan Transportation, storage, mail services 1,774.93 Madagascar MADAGASCAR AUTOMOBILE (MADAUTO) Motor plant machinery 97,240.23 Madagascar MALAGASY PROFESSIONELS DE LELEVAGE Management and admin services 4,367.83 Madagascar MALAGASCAR AUTOMOBILE (MADAUTO) Transportation, storage, mail services 1,728.30 Madagascar MALAGASCAR AUTOMOBILE (MADAUTO) Machine services 1,250.50 Madagascar MALAGASCAR </td <td>Liberia</td> <td>HAMIDOU GNAN</td> <td>Management and admin services</td> <td>66,544.00</td>	Liberia	HAMIDOU GNAN	Management and admin services	66,544.00
Madagasscar ANDR-KO Live plant and animal material 48,321.81 Madagasscar ENTREPRISE GSY TOV Tools and general machinery 41,343.79 Madagascar ETABLESSEMENT MIHARY Tools and general machinery 31,086.75 Madagascar GROUPEMENT SEMENCIER MIRANA I Financial and instairance services 505.79 Madagascar GROUPEMENT SEMENCIER MIRANA Live plant and animal material 60.344.18 Madagascar GROUPEMENT SEMENCIER MIRANA Live plant and animal material 60.344.18 Madagascar MDAGASCAR AUTOMOBILE (MADAUTO) Motor vehicles and parts 37,767.1 Madagascar MADAGASCAR AUTOMOBILE (MADAUTO) Motor vehicles and parts 37,767.1 Madagascar MADAGASCAR AUTOMOBILE (MADAUTO) Management and admin services 41,376.8 Madagascar MALAGASY PROFESSIONELS DE L ELEVAGE Management and admin services 43,767.8 Madagascar MALAGASY PROFESSIONELS DE L ELEVAGE Management and admin services 32,973.72 Madagascar RAELLARISOA LALAO CHARLOTTE Live plant and animal material 122,883.06 Madagascar NALLORISOA LALAO CH	Liberia	UNITED NATIONS DEVELOPMENT PROGRAMME (UNI	Management and admin services	71,628.58
Madagascar ANDR-KO Live plant and animal material 43,32.81 Madagascar ENTREPRISE GASY TOV Tools and general machinery 13,43.79 Madagascar ETABLESSEMENT MIHARY Tools and general machinery 31,085.75 Madagascar GROUPEMENT SEMENCIER MIRANA Financial and instarrance services 505.79 Madagascar GROUPEMENT SEMENCIER MIRANA Live plant and animal material 60.344.18 Madagascar GROUPEMENT SEMENCIER MIRANA Live plant and animal material 60.344.18 Madagascar MADAGASCAR AUTOMOBILE (MADAUTO) Motor wholes and parts 37,167.11 Madagascar MADAGASCAR AUTOMOBILE (MADAUTO) Management and animal services 41,367.63 Madagascar MADAGASCAR AUTOMOBILE (MADAUTO) Management and animal services 43,97.68 Madagascar MAMOKARA Tools and general machinery 97.230.50 Madagascar MALOGASY PROFESSIONELS DE L ELEVAGE Management and animal material 22,501.96 Madagascar RAELIARISOA LALAO CHARLOTTE Live plant and animal material 22,501.96 Madagascar NALLOWARD Transportation, s	Madagascar	AEROMARINE	Farming, fishing, forestry services	1,895,594.00
Madagascar ANDRI-KO Transportation, storage, mail services 16,684.75 Madagascar ENTREPISE GASY TOV Tools and general machinery 41,343.79 Madagascar ETABLISSEMENT MIHARY Tools and general machinery 31,056.75 Madagascar GROUPEMENT SEMENCIER MIRANA Flanacian and insurance services 050.79 Madagascar GROUPEMENT SEMENCIER MIRANA Live plant and animal material 69.34-18 Madagascar JUDE ANDAGASCAR AUTOMOBILE (MADAUTO) Motor will be an all services 1.76-00-21 Madagascar MADAGASCAR AUTOMOBILE (MADAUTO) Motor will be revised and parts 1.71-93 3.71-71 Madagascar MALAGASCAR AUTOMOBILE (MADAUTO) Transportation, storage, mail services 1.71-93 Madagascar MALAGASCAR AUTOMOBILE (MADAUTO) Transportation, storage, mail services 1.71-93 Madagascar MADAGASCAR AUTOMOBILE (MADAUTO) Transportation, storage, mail services 1.72-20,50 Madagascar CARLELIANISOA LALAO CHARLOTTE Live plant and animal material 1.82-82-82-82-82-82-82-82-82-82-82-82-82-8	Madagascar	ANDRI-KO		48.312.81
Madagascar	Ţ.		·	
Madagascar	-			
Madagascar GROUPEMENT SEMENCIER MIRANA Financial and Insurance services 6,934,18 Madagascar GROUPEMENT SEMENCIER MIRANA Transportation, storage, mail services 2,186,55 Madagascar JUDE Tools and general merkhery 57,046,55 Madagascar MADAGASCAR AUTOMOBILE (MADAUTO) Transportation, storage, mail services 1,174,83 Madagascar MADAGASCAR AUTOMOBILE (MADAUTO) Transportation, storage, mail services 1,174,83 Madagascar MALAGASY PROFESSIONELS DE LELEVAGE Management and admin services 44,387,88 Madagascar MAMOKARA Tools and general marine 92,293,09 Madagascar CRANGE Engineering and research services 52,501,96 Madagascar RAELIARISOA LALAO CHARLOTTE Live plant and ariminal material 12,853,37 Madagascar VALY PROD SEM Live plant and ariminal material 19,956,33 Madagascar VALY PROD SEM Live plant and ariminal material 18,956,33 Malawi ANACHUMA HOLDINGS LIMITED Transportation, storage, mail services 7,843,48 Malawi ANACHUMA HOLDINGS LIMITED Transpo	ŭ.			
Madagascar GROUPEMENT SEMENCIER MIRANA Live plant and animal material 60,344.18 Madagascar GROUPEMENT SEMENCIER MIRANA Transportation, solemental machinery 57,040.23 Madagascar MADAGASCAR AUTOMOBILE (MADAUTO) Motor vehicles and parts 36,716.71 Madagascar MADAGASCAR AUTOMOBILE (MADAUTO) Motor vehicles and mission sorrage, mail services 1,174.93 Madagascar MADAGASCAR AUTOMOBILE (MADAUTO) Transportation, storrage, mail services 1,174.93 Madagascar MADAGASCAR AUTOMOBILE (MADAUTO) Management and mission services 1,436.78 Madagascar MANOKARA Tools and general machinery 97.230.50 Madagascar RAELARISOA LALAO CHARLOTTE Transportation, storrage, mail services 122,551.96 Madagascar RAELARISOA LALAO CHARLOTTE Transportation, storrage, mail services 122,853.06 Madagascar VALY PROD SEM Transportation, storrage, mail services 129,813.48 Madagascar VALY PROD SEM Transportation, storrage, mail services 129,813.48 Malawi ANACHUMA HOLDINGS LIMITED Live plantand animal material 28,262.67	-			
Madagascar GROUPEMENT SEMENCIER MIRANA Transportation, storage, mail services 2,186.55 Madagascar MADAGASCAR AUTOMOBILE (MADAUTO) Moto vehicles and parts 36,716.71 Madagascar MADAGASCAR AUTOMOBILE (MADAUTO) Transportation, storage, mail services 1,174.93 Madagascar MALAGASY PROFESSIONELS DE LELEVAGE Management and admin services 44,367.88 Madagascar MANAGASY PROFESSIONELS DE LELEVAGE Management and admin services 25,501.96 Madagascar ORANGE Engineering and research services 25,501.96 Madagascar RAELARISOA LALAO CHARLOTTE Live plant and animal material 128,853.06 Madagascar RAELARISOA LALAO CHARLOTTE Transportation, storage, mail services 32,973.72 Madagascar VALY PROD SEM Live plant and animal material 19,955.63 Madagascar VALY PROD SEM Transportation, storage, mail services 7,843.48 Malawa NACHUMA HOLDINGS LIMITED Transportation, storage, mail services 2,89.214 Malawa NACHUMA HOLDINGS LIMITED Transportation, storage, mail services 8,105.50 Malawa	ŭ.			
Madagascar JUDE Tools and general machinery 57,040 23 Madagascar MADAGASCAR AUTOMOBILE (MADAUTO) Motor vehicles and parts 8,716.71 Madagascar MADAGASCAR AUTOMOBILE (MADAUTO) Transportation, storage, mail services 1,174.93 Madagascar MAJAGASY PROFESIONELS DE LELEVAGE Management and mine services 4,436.768 Madagascar CRANCE Engineering and rear machinery 97.230.50 Madagascar RAELARISOA LALAO CHARLOTTE Live plant and animal material 122.853.06 Madagascar RAELARISOA LALAO CHARLOTTE Live plant and animal material 129.853.06 Madagascar VALY PROD SEM Live plant and animal material 199.855.63 Madagascar VALY PROD SEM Transportation, storage, mail services 3,297.37 Malawi ANACHUMA HOLDINGS LIMITED Live plant and animal material 26.28-71 Malawi ANACHUMA HOLDINGS LIMITED Transportation, storage, mail services 3,105.50 Malawi BWANALI TRADING Transportation, storage, mail services 2,209.14 Malawi FARMERS WORLD Transportation, storage, mail serv	-		•	
Madagascar MADAGASCAR AUTOMOBILE (MADAUTO) Motor vehicles and patrs \$1,716,71 Madagascar MADAGASCAR AUTOMOBILE (MADAUTO) Transportation, storage, mail services \$1,716,71 Madagascar MALAGASY PROFESSIONELS DE LELEVAGE Management and admin services \$4,376,88 Madagascar MAMOKARA Tools and general machinery \$7,203,50 Madagascar RAELIARISOA LALAO CHARLOTTE Engineering and research services \$2,501,86 Madagascar RAELIARISOA LALAO CHARLOTTE Transportation, targe, mail services \$2,973,72 Madagascar VALY PROD SEM Live plant and animal material \$19,955,63 Madagascar VALY PROD SEM Transportation, storage, mail services \$2,937,72 Madagascar VALY PROD SEM Transportation, storage, mail services \$2,987,14 Malawi ANACHUMAH HOLDINGS LIMITED Live plant and animal material \$2,989,41 Malawi BWANALI TRADING Transportation, storage, mail services \$2,901,44 Malawi FARMERS WORLD Live plant and animal material \$2,229,14 Malawi HA HYHOLESALERS LTD Distributio	-			
Madagascar MADAGASCAR AUTOMOBILE (MADAUTO) Transportation, storage, mail services 1,174,93 Madagascar MALAGASY PROFESSIONELS DE L ELEVAGE Management admin services 4,367,88 Madagascar ORANGE Engineering and research services 25,201,96 Madagascar RAELIARISOA LALAO CHARLOTTE Engineering and research services 32,973,72 Madagascar RAELIARISOA LALAO CHARLOTTE Transportation and animal material 129,855,63 Madagascar VALY PROD SEM Live plant and animal material 199,955,63 Madagascar VALY PROD SEM Transportation, storage, mail services 7,843,48 Malawi ANACHUMA HOLDINGS LIMITED Live plant and animal material 26,294,71 Malawi ANACHUMA HOLDINGS LIMITED Transportation, storage, mail services 8,105,50 Malawi BWANALI TRADING Transportation, storage, mail services 2,289,14 Malawi BWANALI TRADING Transportation, storage, mail services 2,295,14 Malawi FARMERS WORLD Transportation, storage, mail services 2,295,14 Malawi FARMERS WORLD Transportation,	9			
Madagascar MALAGASY PROFESSIONELS DE LELEVAGE Management and admin services 43,67,68 Madagascar ORANGE Engineering and research services 52,501,96 Madagascar CRAILARISOA LALAO CHARLOTTE Live plant and minim material 122,853,06 Madagascar RAELIARISOA LALAO CHARLOTTE Live plant and animal material 19,955,83 Madagascar VALY PROD SEM Live plant and animal material 19,955,83 Madagascar VALY PROD SEM Live plant and animal material 26,284,71 Madagascar VALY PROD SEM Live plant and animal material 26,284,71 Malawi ANACHUMA HOLDINGS LIMITED Transportation, storage, mail services 8,105,50 Malawi ANACHUMA HOLDINGS LIMITED Transportation, storage, mail services 2,804,71 Malawi BIWANALI TRADING Transportation, storage, mail services 2,804,72 Malawi FARMERS WORLD Transportation storage, mail services 2,293,14 Malawi FARMERS WORLD Transportation storage, mail services 2,301,00 Malawi H H WHOLESALERS LTD Distribution storage, mail services	ŭ.	, ,	·	
Madagascar MAMOKARA Tools and general machinery 97,220,50 Madagascar CRANGE Engineering research services 52,50,19 Madagascar RAELLARISOA LALAO CHARLOTTE Live plant and animal material 122,853,06 Madagascar RAELLARISOA LALO CHARLOTTE Transportation, storage, mail services 32,973,72 Madagascar VALY PROD SEM Live plant and animal material 199,955,63 Madawa ANACHUMA HOLDINGS LIMITED Live plant and animal material 26,294,71 Malawi ANACHUMA HOLDINGS LIMITED Transportation, storage, mail services 8,105,50 Malawi BWANALI TRADING Transportation, storage, mail services 1,205,466 Malawi BWANALI TRADING Transportation, storage, mail services 2,293,14 Malawi FARMERS WORLD Live plant animal material 7,472,776 Malawi H WHOLESALERS LTD Distribution storage, mail services 2,391,00 Malawi H WHOLESALERS LTD Transportation, storage, mail services 2,391,00 Malawi M H ORT PLUS AND GENERAL SUPPLIERS Transportation, storage, mail services <t< td=""><td>Madagascar</td><td>, , ,</td><td>Transportation, storage, mail services</td><td></td></t<>	Madagascar	, , ,	Transportation, storage, mail services	
Madagascar ORANGE Engineering and research services 52,501,96 Madagascar RAELIARISOA LALAO CHARLOTTE Live plant and ainmal material 122,853,66 Madagascar RAELIARISOA LALAO CHARLOTTE Transportation, storage, mail services 32,973,72 Madagascar VALY PROD SEM Live plant and ainmal material 199,955,63 Malawi ANACHUMA HOLDINGS LIMITED Live plant and ainmal material 26,294,71 Malawi ANACHUMA HOLDINGS LIMITED Transportation, storage, mail services 8,105,50 Malawi BWANALI TRADING Live plant and ainmal material 32,486,20 Malawi BWANALI TRADING Transportation, storage, mail services 2,293,14 Malawi FARMERS WORLD Live plant and ainmal material 74,727,76 Malawi FARMERS WORLD Transportation, storage, mail services 2,293,14 Malawi H H WHOLESALERS LTD Distribution equipment 211,500,00 Malawi H H WHOLESALERS LTD Distribution equipment 211,500,00 Malawi H H WHOLESALERS LTD Transportation, storage, mail services 2,391,00 <td>Madagascar</td> <td></td> <td>Management and admin services</td> <td>44,367.68</td>	Madagascar		Management and admin services	44,367.68
Madagascar RAELIARISOA LALAO CHARLOTTE Live plant and animal material 122,853.06 Madagascar RAELIARISOA LALAO CHARLOTTE Transportation, storage, mail services 32,973.72 Madagascar VALY PROD SEM Live plant and animal material 199,955.63 Madagascar VALY PROD SEM Transportation, storage, mail services 7,643.48 Malawi ANACHUMA HOLDINGS LIMITED Live plant and animal material 26,294.71 Malawi ANACHUMA HOLDINGS LIMITED Transportation, storage, mail services 8,105.50 Malawi BWANALI TRADING Transportation, storage, mail services 2,293.14 Malawi BWANALI TRADING Transportation, storage, mail services 2,293.14 Malawi FARMERS WORLD Transportation, storage, mail services 1,903.42 Malawi H H WHOLESALERS LTD Transportation, storage, mail services 2,391.00 Malawi M H H WHOLESALERS LTD Transportation, storage, mail services 2,391.00 Malawi KM HORT PLUS AND GENERAL SUPPLIERS Live plant and animal material 33,352.77 Malawi TRANSGLOBE PRODUCE EXPORT LIMITED	Madagascar	MAMOKARA	Tools and general machinery	97,230.50
Madagascar RAELIARISOA LALAO CHARLOTTE Transportation, storage, mail services 32,973.72 Madagascar VALY PROD SEM Live plant and animal material 199,956.63 Madagascar VALY PROD SEM Transportation, storage, mail services 7,843.48 Malawi ANACHUMA HOLDINGS LIMITED Live plant and animal material 26,229.17 Malawi BWANALI TRADING Live plant and animal material 32,485.20 Malawi BWANALI TRADING Transportation, storage, mail services 2,293.14 Malawi FARMERS WORLD Transportation, storage, mail services 2,293.14 Malawi FARMERS WORLD Transportation, storage, mail services 2,293.14 Malawi H H WHOLESALERS LTD Distribution equipment 211,500.00 Malawi H H WHOLESALERS LTD Transportation, storage, mail services 2,391.00 Malawi KM HORT PLUS AND GENERAL SUPPLIERS Transportation, storage, mail services 2,950.51 Malawi KM HORT PLUS AND GENERAL SUPPLIERS Transportation, storage, mail services 2,950.51 Malawi SMALLHOLDER FARMERS FERTLISER REVOLVING FILLive plant and animal	Madagascar	ORANGE	Engineering and research services	52,501.96
Madagascar VALY PROD SEM Live plant and animal material 199,956,58 Madagascar VALY PROD SEM Transportation, storage, mail services 7,843,48 Malawi ANACHUMA HOLDINGS LIMITED Live plant and animal material 26,294,71 Malawi ANACHUMA HOLDINGS LIMITED Transportation, storage, mail services 8,105,50 Malawi BWANALI TRADING Transportation animal material 74,727,76 Malawi FARMERS WORLD Live plant and animal material 74,727,76 Malawi FARMERS WORLD Transportation, storage, mail services 1,903,42 Malawi HAWHOLESALERS LTD Distribution equipment 21,500,02 Malawi H H WHOLESALERS LTD Transportation, storage, mail services 2,291,00 Malawi KM HORT PLUS AND GENERAL SUPPLIERS Live plant and animal material 33,632,77 Malawi KM HORT PLUS AND GENERAL SUPPLIERS Transportation, storage, mail services 2,290,10 Malawi KM HORT PLUS AND GENERAL SUPPLIERS Transportation, storage, mail services 2,950,51 Malawi KM HORT PLUS AND GENERAL SUPPLIERS Transportation, s	Madagascar	RAELIARISOA LALAO CHARLOTTE	Live plant and animal material	122,853.06
Madagswar VALY PROD SEM Transportation, storage, mail services 7,843,48 Malawi ANACHUMA HOLDINGS LIMITED Live plant and animal material 26,294,71 Malawi BWANALI TRADING Live plant and animal material 32,686,20 Malawi BWANALI TRADING Live plant and animal material 32,866,20 Malawi FARMERS WORLD Live plant and animal material 74,727,76 Malawi FARMERS WORLD Live plant and animal material 74,727,76 Malawi H H WHOLESALERS LTD Distribution equipment 211,500,00 Malawi H H WHOLESALERS LTD Distribution equipment 211,500,00 Malawi H H WHOLESALERS LTD Distribution equipment 21,500,00 Malawi KM HORT PLUS AND GENERAL SUPPLIERS Live plant and animal material 33,832,77 Malawi KM HORT PLUS AND GENERAL SUPPLIERS Live plant and animal material 212,500,59 Malawi TRANSCLOBE PRODUCE EXPORT LIMITED Transportation, storage, mail services 3,351,58 Malawi TRANSCLOBE PRODUCE EXPORT LIMITED Transportation, storage, mail services 3,351,58 <td>Madagascar</td> <td>RAELIARISOA LALAO CHARLOTTE</td> <td>Transportation, storage, mail services</td> <td>32,973.72</td>	Madagascar	RAELIARISOA LALAO CHARLOTTE	Transportation, storage, mail services	32,973.72
Madagswar VALY PROD SEM Transportation, storage, mail services 7,843,48 Malawi ANACHUMA HOLDINGS LIMITED Live plant and animal material 26,294,71 Malawi BWANALI TRADING Live plant and animal material 32,686,20 Malawi BWANALI TRADING Live plant and animal material 32,866,20 Malawi FARMERS WORLD Live plant and animal material 74,727,76 Malawi FARMERS WORLD Live plant and animal material 74,727,76 Malawi H H WHOLESALERS LTD Distribution equipment 211,500,00 Malawi H H WHOLESALERS LTD Distribution equipment 211,500,00 Malawi H H WHOLESALERS LTD Distribution equipment 21,500,00 Malawi KM HORT PLUS AND GENERAL SUPPLIERS Live plant and animal material 33,832,77 Malawi KM HORT PLUS AND GENERAL SUPPLIERS Live plant and animal material 212,500,59 Malawi TRANSCLOBE PRODUCE EXPORT LIMITED Transportation, storage, mail services 3,351,58 Malawi TRANSCLOBE PRODUCE EXPORT LIMITED Transportation, storage, mail services 3,351,58 <td>Madagascar</td> <td>VALY PROD SEM</td> <td>Live plant and animal material</td> <td>199,955.63</td>	Madagascar	VALY PROD SEM	Live plant and animal material	199,955.63
Malawi ANACHUMA HOLDINGS LIMITED Live plant and animal material 26,294.71 Malawi ANACHUMA HOLDINGS LIMITED Transportation, storage, mail services 8,105.50 Malawi BWANALI TRADING Live plant and animal material 32,486.20 Malawi BRAMARU TRADING Transportation, storage, mail services 2,293.14 Malawi FARMERS WORLD Transportation, storage, mail services 1,903.42 Malawi H H WHOLESALERS LTD Distribution equipment 211,500.00 Malawi H H WHOLESALERS LTD Distribution equipment 21,500.00 Malawi KM HORT PLUS AND GENERAL SUPPLIERS Transportation, storage, mail services 2,391.00 Malawi KM HORT PLUS AND GENERAL SUPPLIERS Transportation, storage, mail services 2,950.51 Malawi KM HORT PLUS AND GENERAL SUPPLIERS Transportation, storage, mail services 2,950.51 Malawi TRANSCIOBE PRODUCE EXPORT LIMITED I're plant and animal material 113,953.76 Malawi TRANSCIOBE PRODUCE EXPORT LIMITED Transportation, storage, mail services 3,351.58 Maliawi ABDRAMANE SADIO KOITA	•		•	
Malawi ANACHUMA HOLDINGS LIMITED Transportation, storage, mail services 8,105.50 Malawi BWANALI TRADING Live plant and animal material 32,486.20 Malawi BWANALI TRADING Transportation, storage, mail services 2,293.14 Malawi FARMERS WORLD Live plant and animal material 74,727.76 Malawi FARMERS WORLD Transportation, storage, mail services 1,903.42 Malawi H H WHOLESALERS LTD Transportation, storage, mail services 2,931.00 Malawi H H WHOLESALERS LTD Transportation, storage, mail services 2,391.00 Malawi KM HORT PLUS AND GENERAL SUPPLIERS Live plant and animal material 35,527.77 Malawi SMALLHOLDER FARMERS FERTLISER REVOLVING FLUP alpant and animal material 21,590.51 Malawi SMALLHOLDER FARMERS FERTLISER REVOLVING FLUP alpant and animal material 113,953.57 Malawi TRANSGLOBE PRODUCE EXPORT LIMITED Live plant and animal material 113,953.57 Malawi ABDRAMANE SADIO KOITA Live plant and animal material 180,593.86 Mali ABDRAMANE SADIO KOITA Live plant and animal material	-	ANACHUMA HOLDINGS LIMITED		
Malawi BWANALI TRADING Live plant and animal material 32,486,20 Malawi BWANALI TRADING Transportation, storage, mail services 2,293,14 Malawi FARMERS WORLD Live plant and animal material 74,727,76 Malawi HAWHOLESALERS LTD Transportation, storage, mail services 1,903,42 Malawi H H WHOLESALERS LTD Distribution equipment 21,500,00 Malawi KM HORT PLUS AND GENERAL SUPPLIERS Live plant and animal material 33,632,77 Malawi KM HORT PLUS AND GENERAL SUPPLIERS Live plant and animal material 2,950,51 Malawi SMALLHOLDER FARMERS FERTLISER REVOLVING FLUVE plant and animal material 212,900,95 Malawi TRANSGLOBE PRODUCE EXPORT LIMITED Live plant and animal material 113,953,57 Malawi TRANSGLOBE PRODUCE EXPORT LIMITED Live plant and animal material 180,539,86 Mali ABDRAMANE SADIO KOITA Live plant and animal material 180,539,86 Mali ABDRAMANE SADIO KOITA Live plant and animal material 180,539,86 Mali DANICO Building and maintenance services 35,075,81<				·
Malawi BWANALI TRADING Transportation, storage, mail services 2,293.14 Malawi FARMERS WORLD Live plant and animal material 74,727.76 Malawi FARMERS WORLD Transportation, storage, mail services 1,903.42 Malawi H H WHOLESALERS LTD Distribution equipment 21,500.00 Malawi H H WHOLESALERS LTD Transportation, storage, mail services 2,391.00 Malawi KM HORT PLUS AND GENERAL SUPPLIERS Live plant and animal material 33,632.77 Malawi KM HORT PLUS AND GENERAL SUPPLIERS Transportation, storage, mail services 2,950.51 Malawi SMALLHOLDER FARMERS FERTLISER REVOLVING FIL Live plant and animal material 212,908.95 Malawi TRANSGLOBE PRODUCE EXPORT LIMITED Live plant and animal material 113,953.57 Maliawi ABDRAMANE SADIO KOITA Live plant and animal material 180,539.86 Mali ABDRAMANE SADIO KOITA Transportation, storage, mail services 39,440.16 Mali ABDRAMANE SADIO KOITA Transportation, storage, mail services 39,440.16 Mali ABDRAMANE SADIO KOITA Transportation, storage,				
Malawi FARMERS WORLD Live plant and animal material 74,727.76 Malawi FARMERS WORLD Transportation, storage, mail services 1,903.42 Malawi H H WHOLESALERS LTD Distribution equipment 21,500.00 Malawi H H WHOLESALERS LTD Transportation, storage, mail services 2,391.00 Malawi KM HORT PLUS AND GENERAL SUPPLIERS Transportation, storage, mail services 2,950.51 Malawi SMALLHOLDER FARMERS FERTLISER REVOLVING FI Live plant and animal material 212,908.95 Malawi SMALLHOLDER FARMERS FERTLISER REVOLVING FI Live plant and animal material 213,953.75 Malawi TRANSCLOBE PRODUCE EXPORT LIMITED Transportation, storage, mail services 3,351.58 Mali ABDRAMANE SADIO KOITA Live plant and animal material 180,593.86 Mali ABDRAMANE SADIO KOITA Transportation, storage, mail services 3,351.58 Mali BADICO Building and maintenance services 35,075.81 Mali DAD PRESTATION & SERVICE SARL Tools and general machinery 92,731.88 Mali DEVIDERPRISE SODILA BETS Live plant and animal material <th< td=""><td></td><td></td><td>•</td><td></td></th<>			•	
Malawi FARMERS WORLD Transportation, storage, mail services 1,903.42 Malawi H H WHOLESALERS LTD Distribution equipment 211,500.00 Malawi H H WHOLESALERS LTD Transportation, storage, mail services 2,391.00 Malawi KM HORT PLUS AND GENERAL SUPPLIERS Live plant and animal material 33,632.77 Malawi SMALLHOLDER FARMERS FERTLISER REVOLVING FI Live plant and animal material 212,908.95 Malawi SMALHOLDER FARMERS FERTLISER REVOLVING FI Live plant and animal material 113,963.67 Malawi TRANSCLOBE PRODUCE EXPORT LIMITED Live plant and animal material 113,963.67 Malawi TRANSCLOBE PRODUCE EXPORT LIMITED Live plant and animal material 180,539.86 Mali ABDRAMANE SADIO KOITA Transportation, storage, mail services 33,515.86 Mali ABDRAMANE SADIO KOITA Transportation, storage, mail services 39,440.16 Mali BANICO Baniding and maintenance services 35,075.81 Mali D&D PRESTATION & SERVICE SARL Tools and general machinery 92,731.88 Mali DOUCOURE PARTENAIRE AGRO INDUSTRIES Live plant and anima				
Malawi H H WHOLESALERS LTD Distribution equipment 211,500.00 Malawi H H WHOLESALERS LTD Transportation, storage, mail services 2,391.00 Malawi KM HORT PLUS AND GENERAL SUPPLIERS Live plant and animal material 33,632.77 Malawi SMALHOLDER FARMERS FERTLISER REVOLVING I Live plant and animal material 2,950.51 Malawi SMALHOLDER FARMERS FERTLISER REVOLVING I Live plant and animal material 113,953.57 Malawi TRANSGLOBE PRODUCE EXPORT LIMITED Live plant and animal material 113,953.57 Malawi TRANSGLOBE PRODUCE EXPORT LIMITED Transportation, storage, mail services 3,351.58 Malawi TRANSGLOBE PRODUCE EXPORT LIMITED Transportation, storage, mail services 3,351.58 Mali ABDRAMANE SADIO KOITA Transportation, storage, mail services 3,351.58 Mali ABDRAMANE SADIO KOITA Transportation, storage, mail services 39,440.16 Mali BANICO Building and maintenance services 35,075.81 Mali DAD PRESTATION & SERVICE SARL Tools and general machinery 29,2718.8 Mali DATTERPISE GODILA BTP Building and m			•	
Malawi H H WHOLESALERS LTD Transportation, storage, mail services 2,391.00 Malawi KM HORT PLUS AND GENERAL SUPPLIERS Live plant and animal material 33,632.77 Malawi KM HORT PLUS AND GENERAL SUPPLIERS Transportation, storage, mail services 2,950.51 Malawi SMALLHOLDER FARMERS FERTLISER REVOLVING FLive plant and animal material 212,908.95 Malawi TRANSGLOBE PRODUCE EXPORT LIMITED Live plant and animal material 113,953.75 Malawi ABDRAMANE SADIO KOITA Live plant and animal material 180,539.86 Mali ABDRAMANE SADIO KOITA Transportation, storage, mail services 3,915.83 Mali BANICO Building and maintenance services 3,915.84 Mali BANICO Building and maintenance services 35,075.81 Mali DOUCOURE PARTENAIRE AGRO INDUSTRIES Live plant and animal material 59,275.81 Mali ENTREPRISE GOBLA BTP Building and maintenance services 32,284.76 Mali ENTREPRISE GODILA BTP Building and maintenance services 32,284.76 Mali HASSIM DISTRIBUTION ET SERVICES Live plant and animal ma				
Malawi KM HORT PLUS AND GENERAL SUPPLIERS Live plant and animal material 33,632.77 Malawi KM HORT PLUS AND GENERAL SUPPLIERS Transportation, storage, mail services 2,950.51 Malawi SMALLHOLDER FARMERS FERTLISER REVOLVING FI Live plant and animal material 212,908.96 Malawi TRANSGLOBE PRODUCE EXPORT LIMITED Live plant and animal material 113,953.57 Malawi TRANSGLOBE PRODUCE EXPORT LIMITED Transportation, storage, mail services 3,351.58 Mali ABDRAMANE SADIO KOITA Live plant and animal material 180,539.86 Mali ABDRAMANE SADIO KOITA Transportation, storage, mail services 39,440.16 Mali BANICO Building and maintenance services 35,075.81 Mali D&D PRESTATION & SERVICE SARL Tools and general machinery 92,731.88 Mali DOUCOURE PARTENAIRE AGRO INDUSTRIES Live plant and animal material 199,827.86 Mali ENTREPRISE DES TRAVAUX ET D INGENIERIE ET DE Live plant and animal material 199,827.86 Mali HASSIM DISTRIBUTION ET SERVICES Live plant and animal material 47,376.81 Mali HASSIM KANTE <				
MalawiKM HORT PLUS AND GENERAL SUPPLIERSTransportation, storage, mail services2,950.51MalawiSMALLHOLDER FARMERS FERTLISER REVOLVING FI Live plant and animal material212,908.95MalawiTRANSGLOBE PRODUCE EXPORT LIMITEDLive plant and animal material113,953.57MalawiTRANSGLOBE PRODUCE EXPORT LIMITEDTransportation, storage, mail services3,351.58MaliABDRAMANE SADIO KOITATransportation, storage, mail services39,440.16MaliABDRAMANE SADIO KOITATransportation, storage, mail services39,440.16MaliBANICOBuilding and maintenance services35,075.81MaliDAD PRESTATION & SERVICE SARLTools and general machinery92,731.88MaliDOUCOURE PARTENAIRE AGRO INDUSTRIESLive plant and animal material548,663.72MaliENTREPRISE GODILA BTPBuilding and maintenance services32,264.76MaliENTREPRISE GODILA BTPBuilding and maintenance services32,264.76MaliHASSIM DISTRIBUTION ET ESENTLive plant and animal material47,376.81MaliKASSIM KANTELive plant and animal material47,376.81MaliKASSIM KANTELive plant and animal material47,376.81MaliMALAMINE DOUCOURETransportation, storage, mail services41,254.80MaliMALAMINE DOUCOURETools and general machinery46,116.66MaliMALAMINE DOUCOURETools and general machinery46,116.66MaliORIENT AGRICOLE DISTRIBUTION SARLLive plant and animal material	Malawi			
MalawiSMALLHOLDER FARMERS FERTLISER REVOLVING FI Live plant and animal material212,908.95MalawiTRANSGLOBE PRODUCE EXPORT LIMITEDLive plant and animal material113,953.57MalawiTRANSGLOBE PRODUCE EXPORT LIMITEDTransportation, storage, mail services3,351.58MaliABDRAMANE SADIO KOITALive plant and animal material180,539.86MaliABDRAMANE SADIO KOITATransportation, storage, mail services39,440.16MaliBANICOBuilding and maintenance services35,075.81MaliD&D PRESTATION & SERVICE SARLTools and general machinery92,731.88MaliDOUCOURE PARTENAIRE AGRO INDUSTRIESLive plant and animal material548,663.72MaliENTREPRISE DES TRAVAUX ET D INGENIERIE ET DE Live plant and animal material548,663.72MaliENTREPRISE GODILA BTPBuilding and maintenance services32,284.76MaliGIE TAGAZT DE TESSITLive plant and animal material134,092.29MaliHASSIM DISTRIBUTION ET SERVICESLive plant and animal material47,376.81MaliHASSIM KANTELive plant and animal material47,376.81MaliKASSIM KANTETools and general machinery81,268.35MaliMAHAMANE MOHAMED LAMINETransportation, storage, mail services39,999.93MaliMALAMINE DOUCOURETools and general machinery46,611.66MaliMALAMINE DOUCOURETools and general machinery46,116.66MaliNT&M SARLBuilding and maintenance services45,761.71Mali			•	
MalawiTRANSGLOBE PRODUCE EXPORT LIMITEDLive plant and animal material113,953.57MalawiTRANSGLOBE PRODUCE EXPORT LIMITEDTransportation, storage, mail services3,351.58MaliABDRAMANE SADIO KOITALive plant and animal material180,539.86MaliABDRAMANE SADIO KOITATransportation, storage, mail services39,440.16MaliBANICOBuilding and maintenance services35,075.81MaliD&D PRESTATION & SERVICE SARLTools and general machinery92,731.88MaliDOUCOURE PARTENAIRE AGRO INDUSTRIESLive plant and animal material548,663.72MaliENTREPRISE DES TRAVAUX ET D INGENIERIE ET DE Live plant and animal material199,827.86MaliENTREPRISE GODILA BTPBuilding and maintenance services32,284.76MaliHASSIM DISTRIBUTION ET SERVICESLive plant and animal material134,092.29MaliHASSIM INSTRIBUTION ET SERVICESLive plant and animal material47,376.81MaliKASSIM KANTELive plant and animal material97,717.14MaliKASSIM KANTETools and general machinery81,268.35MaliMALAMINE DOUCOURETools and general machinery46,116.66MaliMALAMINE DOUCOURETools and general machinery46,116.66MaliNT&M SARLBuilding and maintenance services39,999.93MaliNT&M SARLBuilding and maintenance services45,761.71MaliORIENT AGRICOLE DISTRIBUTION SARLLive plant and animal material263,952.32MaliOR		KM HORT PLUS AND GENERAL SUPPLIERS	Transportation, storage, mail services	·
MalawiTRANSGLOBE PRODUCE EXPORT LIMITEDTransportation, storage, mail services3,351.58MaliABDRAMANE SADIO KOITALive plant and animal material180,539.86MaliABDRAMANE SADIO KOITATransportation, storage, mail services39,440.16MaliBANICOBuilding and maintenance services35,075.81MaliD&D PRESTATION & SERVICE SARLTools and general machinery92,731.88MaliDOUCOURE PARTENAIRE AGRO INDUSTRIESLive plant and animal material548,663.72MaliENTREPRISE DES TRAVAUX ET D INGENIERIE ET DE Live plant and animal material199,827.86MaliENTREPRISE GODILA BTPBuilding and maintenance services32,284.76MaliGIE TAGAZT DE TESSITLive plant and animal material134,092.29MaliHASSIM DISTRIBUTION ET SERVICESLive plant and animal material47,376.81MaliKASSIM KANTELive plant and animal material47,771.11MaliKASSIM KANTELive plant and animal material97,717.14MaliMAHAMNE MOHAMED LAMINETransportation, storage, mail services41,254.80MaliMALAMINE DOUCOURETools and general machinery46,6116.66MaliMALAMINE DOUCOURETools and general machinery46,6116.66MaliNT&M SARLBuilding and maintenance services39,999.93MaliNT&M SARLBuilding and maintenance services45,761.71MaliORIENT AGRICOLE DISTRIBUTION SARLTransportation, storage, mail services203.12MaliORIENT AGR	Malawi	SMALLHOLDER FARMERS FERTLISER REVOLVING FU	Live plant and animal material	212,908.95
MaliABDRAMANE SADIO KOITALive plant and animal material180,539.86MaliABDRAMANE SADIO KOITATransportation, storage, mail services39,440.16MaliBANICOBuilding and maintenance services35,075.81MaliD&D PRESTATION & SERVICE SARLTools and general machinery92,731.88MaliDOUCOURE PARTENAIRE AGRO INDUSTRIESLive plant and animal material548,663.72MaliENTREPRISE DES TRAVAUX ET D INGENIERIE ET DE Live plant and animal material199,827.86MaliENTREPRISE GODILA BTPBuilding and maintenance services32,284.76MaliGIE TAGAZT DE TESSITLive plant and animal material134,092.29MaliHASSIM DISTRIBUTION ET SERVICESLive plant and animal material47,376.81MaliKASSIM KANTELive plant and animal material97,717.14MaliKASSIM KANTETools and general machinery81,268.35MaliMAHAMANE MOHAMED LAMINETransportation, storage, mail services41,254.80MaliMALAMINE DOUCOURETools and general machinery46,116.66MaliNT&M SARLBuilding and maintenance services39,999.93MaliNT&M SARLBuilding and maintenance services39,999.93MaliORIENT AGRICOLE DISTRIBUTION SARLLive plant and animal material263,952.32MaliORIENT AGRICOLE DISTRIBUTION SARLLive plant and animal material263,952.32MaliPNUD-MaliHealthcare services60,674.70MaliPNUD-MaliPulD-MaliPulD-M	Malawi	TRANSGLOBE PRODUCE EXPORT LIMITED	Live plant and animal material	113,953.57
MaliABDRAMANE SADIO KOITATransportation, storage, mail services39,440.16MaliBANICOBuilding and maintenance services35,075.81MaliD&D PRESTATION & SERVICE SARLTools and general machinery92,731.88MaliDOUCOURE PARTENAIRE AGRO INDUSTRIESLive plant and animal material548,663.72MaliENTREPRISE DES TRAVAUX ET D INGENIERIE ET DE Live plant and animal material199,827.86MaliENTREPRISE GODILA BTPBuilding and maintenance services32,284.76MaliENTREPRISE GODILA BTPBuilding and maintenance services32,284.76MaliHASSIM DISTRIBUTION ET SERVICESLive plant and animal material134,092.29MaliHASSIM KANTELive plant and animal material47,376.81MaliKASSIM KANTETools and general machinery81,268.35MaliMAHAMANE MOHAMED LAMINETransportation, storage, mail services41,254.80MaliMAHAMINE DOUCOURETools and general machinery46,116.66MaliMALMINE DOUCOURETools and general machinery39,999.93MaliNT&M SARLBuilding and maintenance services45,761.71MaliORIENT AGRICOLE DISTRIBUTION SARLLive plant and animal material263,952.32MaliORIENT AGRICOLE DISTRIBUTION SARLLive plant and animal material263,952.32MaliORIENT AGRICOLE DISTRIBUTION SARLTransportation, storage, mail services230.12MaliPNUD-MaliHealthcare services60,674.70MaliPNUD-MaliLiv	Malawi	TRANSGLOBE PRODUCE EXPORT LIMITED	Transportation, storage, mail services	3,351.58
MaliABDRAMANE SADIO KOITATransportation, storage, mail services39,440.16MaliBANICOBuilding and maintenance services35,075.81MaliD&D PRESTATION & SERVICE SARLTools and general machinery92,731.88MaliDOUCOURE PARTENAIRE AGRO INDUSTRIESLive plant and animal material548,663.72MaliENTREPRISE DES TRAVAUX ET D INGENIERIE ET DE Live plant and animal material199,827.86MaliENTREPRISE GODILA BTPBuilding and maintenance services32,284.76MaliENTREPRISE GODILA BTPBuilding and maintenance services32,284.76MaliHASSIM DISTRIBUTION ET SERVICESLive plant and animal material134,092.29MaliHASSIM KANTELive plant and animal material47,376.81MaliKASSIM KANTETools and general machinery81,268.35MaliMAHAMANE MOHAMED LAMINETransportation, storage, mail services41,254.80MaliMAHAMINE DOUCOURETools and general machinery46,116.66MaliMALMINE DOUCOURETools and general machinery39,999.93MaliNT&M SARLBuilding and maintenance services45,761.71MaliORIENT AGRICOLE DISTRIBUTION SARLLive plant and animal material263,952.32MaliORIENT AGRICOLE DISTRIBUTION SARLLive plant and animal material263,952.32MaliORIENT AGRICOLE DISTRIBUTION SARLTransportation, storage, mail services230.12MaliPNUD-MaliHealthcare services60,674.70MaliPNUD-MaliLiv				
MaliBANICOBuilding and maintenance services35,075.81MaliD&D PRESTATION & SERVICE SARLTools and general machinery92,731.88MaliDOUCOURE PARTENAIRE AGRO INDUSTRIESLive plant and animal material548,663.72MaliENTREPRISE DES TRAVAUX ET D INGENIERIE ET DE Live plant and animal material199,827.86MaliENTREPRISE GODILA BTPBuilding and maintenance services32,284.76MaliGIE TAGAZT DE TESSITLive plant and animal material134,092.29MaliHASSIM DISTRIBUTION ET SERVICESLive plant and animal material47,376.81MaliKASSIM KANTELive plant and animal material97,717.14MaliKASSIM KANTETools and general machinery81,268.35MaliMAHAMANE MOHAMED LAMINETransportation, storage, mail services41,254.80MaliMALAMINE DOUCOURETools and general machinery46,116.66MaliMalicelEngineering and research services39,999.93MaliNT&M SARLBuilding and maintenance services45,761.71MaliORIENT AGRICOLE DISTRIBUTION SARLLive plant and animal material263,952.32MaliORIENT AGRICOLE DISTRIBUTION SARLLive plant and animal material263,952.32MaliPNUD-MaliHealthcare services60,674.70MaliPNUD-MaliHealthcare services60,674.70MaliSala MahamadouLive plant and animal material104,217.85MaliSala MahamadouLive plant and animal animal material104,217.85 <td></td> <td></td> <td>'</td> <td></td>			'	
MaliD&D PRESTATION & SERVICE SARLTools and general machinery92,731.88MaliDOUCOURE PARTENAIRE AGRO INDUSTRIESLive plant and animal material548,663.72MaliENTREPRISE DES TRAVAUX ET D INGENIERIE ET DELive plant and animal material199,827.86MaliENTREPRISE GODILA BTPBuilding and maintenance services32,248.76MaliENTREPRISE GODILA BTPBuilding and maintenance services32,248.76MaliHASSIM DISTRIBUTION ET SERVICESLive plant and animal material47,376.81MaliHASSIM KANTELive plant and animal material47,376.81MaliKASSIM KANTETools and general machinery81,268.35MaliMAHAMANE MOHAMED LAMINETransportation, storage, mail services41,254.80MaliMALAMINE DOUCOURETools and general machinery46,116.66MaliMalitelEngineering and research services39,999.93MaliNT&M SARLBuilding and maintenance services45,761.71MaliORIENT AGRICOLE DISTRIBUTION SARLLive plant and animal material263,952.32MaliORIENT AGRICOLE DISTRIBUTION SARLLive plant and animal material263,952.32MaliORIENT AGRICOLE DISTRIBUTION SARLTransportation, storage, mail services60,674.70MaliPNUD-MaliHealthcare services60,674.70MaliSala MahamadouLive plant and animal material182,085.28MaliSala MahamadouLive plant and animal material30,563.76				
MaliDOUCOURE PARTENAIRE AGRO INDUSTRIESLive plant and animal material548,663.72MaliENTREPRISE DES TRAVAUX ET D INGENIERIE ET DE Live plant and animal material199,827.86MaliENTREPRISE GODILA BTPBuilding and maintenance services32,284.76MaliGIE TAGAZT DE TESSITLive plant and animal material134,092.29MaliHASSIM DISTRIBUTION ET SERVICESLive plant and animal material47,376.81MaliKASSIM KANTELive plant and animal material97,717.14MaliKASSIM KANTETools and general machinery81,268.35MaliMAHAMANE MOHAMED LAMINETransportation, storage, mail services41,254.80MaliMALAMINE DOUCOURETools and general machinery46,116.66MaliMALAMINE DOUCOURETools and general machinery46,116.66MaliNT&M SARLBuilding and maintenance services39,999.93MaliNT&M SARLBuilding and maintenance services45,761.71MaliORIENT AGRICOLE DISTRIBUTION SARLLive plant and animal material263,952.32MaliORIENT AGRICOLE DISTRIBUTION SARLTransportation, storage, mail services230.12MaliPNUD-MaliHealthcare services60,674.70MaliPNUD-MaliHealthcare services104,217.85MaliSala MahamadouLive plant and animal material182,085.28MaliSala MahamadouLive plant and animal material30,563.76			<u> </u>	
MaliENTREPRISE DES TRAVAUX ET D INGENIERIE ET DE Live plant and animal material199,827.86MaliENTREPRISE GODILA BTPBuilding and maintenance services32,284.76MaliGIE TAGAZT DE TESSITLive plant and animal material134,092.29MaliHASSIM DISTRIBUTION ET SERVICESLive plant and animal material47,376.81MaliKASSIM KANTELive plant and animal material97,717.14MaliKASSIM KANTETools and general machinery81,268.35MaliMAHAMANE MOHAMED LAMINETransportation, storage, mail services41,254.80MaliMALAMINE DOUCOURETools and general machinery46,116.66MaliMALAMINE DOUCOUREEngineering and research services39,999.93MaliNT&M SARLBuilding and maintenance services45,761.71MaliORIENT AGRICOLE DISTRIBUTION SARLLive plant and animal material263,952.32MaliORIENT AGRICOLE DISTRIBUTION SARLTransportation, storage, mail services300,12MaliPNUD-MaliHealthcare services60,674.70MaliPNUD-MaliPublic order and security services104,271.85MaliSala MahamadouLive plant and animal material182,085.28MaliSala MahamadouLive plant and animal material182,085.28				· ·
MaliENTREPRISE GODILA BTPBuilding and maintenance services32,284.76MaliGIE TAGAZT DE TESSITLive plant and animal material134,092.29MaliHASSIM DISTRIBUTION ET SERVICESLive plant and animal material47,376.81MaliKASSIM KANTELive plant and animal material97,717.14MaliKASSIM KANTETools and general machinery81,268.35MaliMAHAMANE MOHAMED LAMINETransportation, storage, mail services41,254.80MaliMALAMINE DOUCOURETools and general machinery46,116.66MaliMalitelEngineering and research services39,999.93MaliNT&M SARLBuilding and maintenance services45,761.71MaliORIENT AGRICOLE DISTRIBUTION SARLLive plant and animal material263,952.32MaliORIENT AGRICOLE DISTRIBUTION SARLTransportation, storage, mail services300,674.70MaliPNUD-MaliHealthcare services60,674.70MaliPNUD-MaliPublic order and security services104,271.85MaliSala MahamadouLive plant and animal material182,085.28MaliSala MahamadouLive plant and animal material182,085.28			·	
MaliGIE TAGAZT DE TESSITLive plant and animal material134,092.29MaliHASSIM DISTRIBUTION ET SERVICESLive plant and animal material47,376.81MaliKASSIM KANTELive plant and animal material97,717.44MaliKASSIM KANTETools and general machinery81,268.35MaliMAHAMANE MOHAMED LAMINETransportation, storage, mail services41,254.80MaliMALAMINE DOUCOURETools and general machinery46,116.66MaliMalitelEngineering and research services39,999.93MaliNT&M SARLBuilding and maintenance services45,761.71MaliORIENT AGRICOLE DISTRIBUTION SARLLive plant and animal material263,952.32MaliORIENT AGRICOLE DISTRIBUTION SARLTransportation, storage, mail services230.12MaliPNUD-MaliHealthcare services60,674.70MaliPNUD-MaliPublic order and security services104,217.85MaliSala MahamadouLive plant and animal material182,085.28MaliSala MahamadouLive plant and animal material182,085.28				
Mali HASSIM DISTRIBUTION ET SERVICES Live plant and animal material 47,376.81 Mali KASSIM KANTE Live plant and animal material 97,717.14 Mali KASSIM KANTE Tools and general machinery 81,268.35 Mali MAHAMANE MOHAMED LAMINE Transportation, storage, mail services 41,254.80 Mali MALAMINE DOUCOURE Tools and general machinery 46,116.66 Mali Malitel Engineering and research services 39,999.93 Mali NT&M SARL Building and maintenance services 45,761.71 Mali ORIENT AGRICOLE DISTRIBUTION SARL Live plant and animal material 263,952.32 Mali ORIENT AGRICOLE DISTRIBUTION SARL Transportation, storage, mail services 230.12 Mali PNUD-Mali Healthcare services 60,674.70 Mali PNUD-Mali Public order and security services 104,217.85 Mali Sala Mahamadou Live plant and animal material 182,085.28 Mali Sala Mahamadou Transportation, storage, mail services 30,563.76			~	
Mali KASSIM KANTE Live plant and animal material 97,717.14 Mali KASSIM KANTE Tools and general machinery 81,268.35 Mali MAHAMANE MOHAMED LAMINE Transportation, storage, mail services 41,254.80 Mali MALAMINE DOUCOURE Tools and general machinery 46,116.66 Mali MALAMINE DOUCOURE Engineering and research services 39,999.93 Mali NT&M SARL Building and maintenance services 45,761.71 Mali ORIENT AGRICOLE DISTRIBUTION SARL Live plant and animal material 263,952.32 Mali ORIENT AGRICOLE DISTRIBUTION SARL Transportation, storage, mail services 230.12 Mali PNUD-Mali Healthcare services 60,674.70 Mali PNUD-Mali Public order and security services 104,217.85 Mali Sala Mahamadou Live plant and animal material 182,085.28 Mali Sala Mahamadou Transportation, storage, mail services 30,563.76			•	
MaliKASSIM KANTETools and general machinery81,268.35MaliMAHAMANE MOHAMED LAMINETransportation, storage, mail services41,254.80MaliMALAMINE DOUCOURETools and general machinery46,116.66MaliMalitelEngineering and research services39,999.93MaliNT&M SARLBuilding and maintenance services45,761.71MaliORIENT AGRICOLE DISTRIBUTION SARLLive plant and animal material263,952.32MaliORIENT AGRICOLE DISTRIBUTION SARLTransportation, storage, mail services230.12MaliPNUD-MaliHealthcare services60,674.70MaliPNUD-MaliPublic order and security services104,217.85MaliSala MahamadouLive plant and animal material182,085.28MaliSala MahamadouTransportation, storage, mail services30,563.76			·	
MaliMAHAMANE MOHAMED LAMINETransportation, storage, mail services41,254.80MaliMALAMINE DOUCOURETools and general machinery46,116.66MaliMalitelEngineering and research services39,999.93MaliNT&M SARLBuilding and maintenance services45,761.71MaliORIENT AGRICOLE DISTRIBUTION SARLLive plant and animal material263,952.32MaliORIENT AGRICOLE DISTRIBUTION SARLTransportation, storage, mail services230.12MaliPNUD-MaliHealthcare services60,674.70MaliPNUD-MaliPublic order and security services104,217.85MaliSala MahamadouLive plant and animal material182,085.28MaliSala MahamadouTransportation, storage, mail services30,563.76	Mali	KASSIM KANTE	Live plant and animal material	97,717.14
MaliMALAMINE DOUCOURETools and general machinery46,116.66MaliMalitelEngineering and research services39,999.93MaliNT&M SARLBuilding and maintenance services45,761.71MaliORIENT AGRICOLE DISTRIBUTION SARLLive plant and animal material263,952.32MaliORIENT AGRICOLE DISTRIBUTION SARLTransportation, storage, mail services230.12MaliPNUD-MaliHealthcare services60,674.70MaliPNUD-MaliPublic order and security services104,271.85MaliSala MahamadouLive plant and animal material182,085.28MaliSala MahamadouTransportation, storage, mail services30,563.76	Mali	KASSIM KANTE	Tools and general machinery	81,268.35
MaliMALAMINE DOUCOURETools and general machinery46,116.66MaliMalitelEngineering and research services39,999.93MaliNT&M SARLBuilding and maintenance services45,761.71MaliORIENT AGRICOLE DISTRIBUTION SARLLive plant and animal material263,952.32MaliORIENT AGRICOLE DISTRIBUTION SARLTransportation, storage, mail services230.12MaliPNUD-MaliHealthcare services60,674.70MaliPNUD-MaliPublic order and security services104,271.85MaliSala MahamadouLive plant and animal material182,085.28MaliSala MahamadouTransportation, storage, mail services30,563.76	Mali	MAHAMANE MOHAMED LAMINE	Transportation, storage, mail services	41,254.80
MaliMalitelEngineering and research services39,999.93MaliNT&M SARLBuilding and maintenance services45,761.71MaliORIENT AGRICOLE DISTRIBUTION SARLLive plant and animal material263,952.32MaliORIENT AGRICOLE DISTRIBUTION SARLTransportation, storage, mail services230.12MaliPNUD-MaliHealthcare services60,674.70MaliPNUD-MaliPublic order and security services104,217.85MaliSala MahamadouLive plant and animal material182,085.28MaliSala MahamadouTransportation, storage, mail services30,563.76				
MaliNT&M SARLBuilding and maintenance services45,761.71MaliORIENT AGRICOLE DISTRIBUTION SARLLive plant and animal material263,952.32MaliORIENT AGRICOLE DISTRIBUTION SARLTransportation, storage, mail services230.12MaliPNUD-MaliHealthcare services60,674.70MaliPNUD-MaliPublic order and security services104,217.85MaliSala MahamadouLive plant and animal material182,085.28MaliSala MahamadouTransportation, storage, mail services30,563.76				
MaliORIENT AGRICOLE DISTRIBUTION SARLLive plant and animal material263,952.32MaliORIENT AGRICOLE DISTRIBUTION SARLTransportation, storage, mail services230.12MaliPNUD-MaliHealthcare services60,674.70MaliPNUD-MaliPublic order and security services104,217.85MaliSala MahamadouLive plant and animal material182,085.28MaliSala MahamadouTransportation, storage, mail services30,563.76				
MaliORIENT AGRICOLE DISTRIBUTION SARLTransportation, storage, mail services230.12MaliPNUD-MaliHealthcare services60,674.70MaliPNUD-MaliPublic order and security services104,217.85MaliSala MahamadouLive plant and animal material182,085.28MaliSala MahamadouTransportation, storage, mail services30,563.76			~	
MaliPNUD-MaliHealthcare services60,674.70MaliPNUD-MaliPublic order and security services104,217.85MaliSala MahamadouLive plant and animal material182,085.28MaliSala MahamadouTransportation, storage, mail services30,563.76				
MaliPNUD-MaliPublic order and security services104,217.85MaliSala MahamadouLive plant and animal material182,085.28MaliSala MahamadouTransportation, storage, mail services30,563.76				
MaliSala MahamadouLive plant and animal material182,085.28MaliSala MahamadouTransportation, storage, mail services30,563.76				
Mali Sala Mahamadou Transportation, storage, mail services 30,563.76			•	
			•	
Mail SANKORE SERVICES Live plant and animal material 415,770.71				
	Malı	SANKORE SERVICES	Live plant and animal material	415,770.71



Location of supplier FAO continued	Supplier name	Category description	PO value (USD)
Mali	SIET SARL	Live plant and animal material	148,889.70
Mali	SIPROVET	Medical equipment	63,097.73
Mali	SOCIETE D'EQUIPEMENTS ET D'INTRANTS AGRICOL		8,637.91
Mali	SOCIETE D'EQUIPEMENTS ET D'INTRANTS AGRICOL	Live plant and animal material	167,745.86
Mali	SOCIETE D'EQUIPEMENTS ET D'INTRANTS AGRICOL	Transportation, storage, mail services	14,722.29
Mali	SODIKEF SARL	Live plant and animal material	139,378.29
Mali	SORY BUIDING SARL	Building and maintenance services	36,953.00
Mali	SOULEYMANE HAROUNA DIALLO	Live plant and animal material	81,366.85
Mali	TOTAL MALI	Fuels and lubricants etc.	335,224.86
Mali	TOTAL MALI	Material handling machinery	72,953.52
Mali	TOTAL MALI	Transportation, storage, mail services	103,247.34
Mauritania	AGRION	Live plant and animal material	30,456.22
Mauritania	ASSOCIATION UNCECD M TRANS	Financial and insurance services	141,359.96
Mauritania	Ets Sidne Ould Sidi Ahmed	Motor vehicles and parts	32,907.83
Mauritius	V & M GRAIN MAURITIUS LIMITED	Financial and insurance services	538.90
Mauritius	V & M GRAIN MAURITIUS LIMITED	Live plant and animal material	250,049.60
Mauritius	V & M GRAIN MAURITIUS LIMITED	Transportation, storage, mail services	21,556.00
Mauritius	WARRIOR SECURITY INTERNATIONAL LIMITED	Public order and security services	237,000.00
Mexico	AGUSTIN RIVERO BLASQUEZ	Management and admin services	64,810.69
Mexico	CONSORCIO LOGISTICO AGROINDUSTRIAL VERACR	Apparel, luggage and personal care	4,976.65
Mexico	CONSORCIO LOGISTICO AGROINDUSTRIAL VERACR	Structures, construction components	33,897.05
Mexico	CONSORCIO LOGISTICO AGROINDUSTRIAL VERACR	Tools and general machinery	92,867.80
Mexico	CONSORCIO LOGISTICO AGROINDUSTRIAL VERACR	Transportation, storage, mail services	9,212.37
Mexico	CREATIVIDAD Y ESPECTACULOS SA DE CV	Travel, food and lodging	355,351.43
Mexico	DEUTSCHE BANK MEXICO SA IBM DIVISION FIDUCIAL	Travel, food and lodging	36,266.21
Mexico	ELIPSIS EN ORDENADORES SAPI DE CV	Apparel, luggage and personal care	362.80
Mexico	ELIPSIS EN ORDENADORES SAPI DE CV	Domestic appliances and electronics	2,654.34
Mexico	ELIPSIS EN ORDENADORES SAPI DE CV	IT and communications equipment	29,045.23
Mexico	ELIPSIS EN ORDENADORES SAPI DE CV	Office equipment	453.34
Mexico	ELIPSIS EN ORDENADORES SAPI DE CV	Printing, photo and AV equipment	897.23
Mexico	INFAGON WEB S A DE C V	IT and communications equipment	22,518.01
Mexico	INFAGON WEB S A DE C V	Office equipment	3,347.29
Mexico	INFAGON WEB S A DE C V	Published products	19,802.33
Mexico	INMOBILIARIA PASEO DE LA REFORMA SA DE CV	Travel, food and lodging	34,741.39
Mexico	WSC CKD KRYSTAL GRAND REFORMA F 01057	Travel, food and lodging	145,246.96
Mongolia	ATLAS GENERAL LLC	Live plant and animal material	100,551.78
Mongolia	ATLAS GENERAL LLC	Transportation, storage, mail services	73,269.26
Mongolia	FOOD AND AGRICULTURE DEPARTMENT OF KHENT	Farming, fishing, forestry services	32,137.98
Mongolia	FOOD AND AGRICULTURE DEPARTMENT OF SUKHB		36,992.43
Mongolia	GARAANII RECEPTOR LLC	Pharmaceuticals, contraceptives, vaccines	53,308.55
Mongolia	GERELT ASAR LLC	Pharmaceuticals, contraceptives, vaccines	97,760.14
Mongolia	GLOBAL BUSINESS LINK LLC	Material handling machinery	36,785.38
Mongolia	GLOBAL BUSINESS LINK LLC	Pharmaceuticals, contraceptives, vaccines	63,288.26
Mongolia	GLOBAL BUSINESS LINK LLC	Transportation, storage, mail services	497.38
Mongolia	KHANGAIN GURIL LLC	Live plant and animal material	137,470.53
Mongolia	KHANGAIN GURIL LLC	Transportation, storage, mail services	105,461.52
Mongolia	MONGOLIA V.E.T.NET NGO	Pharmaceuticals, contraceptives, vaccines	57,046.41
Mongolia	MONVETMED LLC	Laboratory and testing equipment	63,571.13
Mongolia	MONVETMED LLC	Transportation, storage, mail services	455.45
Morocco	ADAM PARK HOTEL	Travel, food and lodging	45,704.83
Morocco	DIAMOND MOTORS	Motor vehicles and parts	53,363.67
Morocco	ENTREPRISE BAADI MOHA	Farming, fishing, forestry services	57,489.63
Morocco	IBBH TRAVAUX	Security and safety equipment	37,551.06
Morocco	NOVEC	Farming, fishing, forestry services	38,274.14
Morocco	OUTERRAS BOUCHRA	Farming, fishing, forestry services	42,803.72
Morocco	OUTERRAS BOUCHRA	Tools and general machinery	67,957.36
Morocco	SOCIETE MAROCAINE D'ELEVAGE ET D'EXPLOITATIO	,	71,256.65
Morocco	SUPER AUTO DISTRIBUTION	Motor vehicles and parts	40,101.84
Mozambique	AFRITOOL MOZAMBIQUE LIMITADA	Live plant and animal material	45,868.61
Mozambique	AFRITOOL MOZAMBIQUE LIMITADA	Transportation, storage, mail services	694.44
Mozambique	AGRIFOCUS	Live plant and animal material	274,962.20
Mozambique	AGRIFOCUS	Transportation, storage, mail services	17,048.00
Mozambique	AGRO-NEGOCIO PARA O DESENVOLVIMENTO DE MO		386,037.00
Mozambique	BARLOWORLD AGRICULTURA MOCAMBIQUE LDA	Farming, fishing equipment	98,944.00
Mozambique	COMPANHIA DE SEGUROS DA AFRICA AUSTRAL SA	9 7 7	34,790.74
Mozambique	CONSTRUA, LDA	Structures, construction components	47,058.11
Mozambique	CONSTRUCOES EDUARDO RIBEIRO LDA	Building and maintenance services	78,417.12
Mozambique	DELCAM CONSULTORIA E SERVICOS LDA	Farming, fishing equipment	55,512.48
Mozambique	DELCAM CONSULTORIA E SERVICOS LDA	Services industry equipment	244,161.92
Mozambique	EASYTEL, LDA	IT and communications equipment	37,542.70
Mozambique	ENCIL CONSTRUCAO CIVIL & OBRAS PUBLICAS	Building and maintenance services	123,704.22
Mozambique	HUSSENE NALAGY DESPACHANTES ASSOCIADOS, I		50,306.41
Mozambique	MARINE SERVICE, LDA	Motor vehicles and parts	38,733.33
Mozambique	MORAIS COMERCIAL	Live plant and animal material	59,881.19
Mozambique	MULTICATERING MOCAMBIQUE LDA (MATOLA MULTI	•	42,922.43
Mozambique	PERS SHOP	Motor vehicles and parts	
		Financial and insurance services	54,545.84
Myanmar	AYAR MYAY GENERAL TRADING		1,701.76
Myanmar	AYAR MYAY GENERAL TRADING	Live plant and animal material	339,680.80
Myanmar	AYAR MYAY GENERAL TRADING	Transportation, storage, mail services	37,308.48
Myanmar	DAI WAR NA DI FARM	Live plant and animal material	35,294.12
Myanmar	DAW KAM LAM CIANC	Transportation, storage, mail services	2,521.01
Myanmar	DAW KAM LAM CIANG	Financial and insurance services	201.07
Myanmar	DAW KAM LAM CIANG	Live plant and animal material	89,138.82
Myanmar	DAW KAM LAM CIANG	Transportation, storage, mail services	5,617.57



Location of supplier FAO continued	Supplier name	Category description	PO value (USD)
Myanmar	DAW ZADUH THANG	Financial and insurance services	1,078.85
Myanmar	DAW ZADUH THANG	Live plant and animal material	107,884.62
Myanmar	DAW ZADUH THANG	Transportation, storage, mail services	8,630.77
Myanmar	MARLARMYAING COMPANY LTD	Financial and insurance services	888.17
Myanmar	MARLARMYAING COMPANY LTD	Live plant and animal material	116,664.15
Myanmar	MARLARMYAING COMPANY LTD	Tools and general machinery	134,481.95
Myanmar	MARLARMYAING COMPANY LTD	Transportation, storage, mail services	28,396.09
Myanmar	MARLARMYAING MANUFACTURING CO LTD	Financial and insurance services	878.42
Myanmar	MARLARMYAING MANUFACTURING CO LTD	Live plant and animal material	188,502.00
Myanmar	MARLARMYAING MANUFACTURING CO LTD	Transportation, storage, mail services	31,277.60
Myanmar	MAY YU TAUNG TAN FARM	Live plant and animal material	35,294.12
Myanmar	MAY YU TAUNG TAN FARM	Transportation, storage, mail services	2,521.01
Myanmar	MOE HTAUNG CO LTD	Financial and insurance services	372.11
Myanmar	MOE HTAUNG CO LTD	Live plant and animal material	245,721.29
Myanmar	MOE HTAUNG CO LTD	Transportation, storage, mail services	22,195.16
Myanmar	MOE PYAE TUN CONSTRUCTION CO LTD	Building and maintenance services	51,502.15
Myanmar	MOE SI THU (LIVESTOCK CO LTD)	Live plant and animal material	31,546.89
Myanmar	MOE SI THU (LIVESTOCK CO LTD)	Transportation, storage, mail services	2,276.47
Myanmar	MYANMAR LIVESTOCK SOCIETY DEVELOPER CO LT	I Live plant and animal material	100,927.97
Myanmar	MYANMAR LIVESTOCK SOCIETY DEVELOPER CO LT	Transportation, storage, mail services	14,045.68
Myanmar	SAI DIN AHLA FARM	Live plant and animal material	34,285.71
Myanmar	SAI DIN AHLA FARM	Transportation, storage, mail services	2,521.01
Myanmar	SEA BAN NI RICE SPECIALIZED CO LTD	Financial and insurance services	718.82
Myanmar	SEA BAN NI RICE SPECIALIZED CO LTD	Live plant and animal material	76,584.83
Myanmar	SEA BAN NI RICE SPECIALIZED CO LTD	Transportation, storage, mail services	8,114.95
Myanmar	U GIN KHAN KHUP	Financial and insurance services	194.82
Myanmar	U GIN KHAN KHUP	Live plant and animal material	38,964.71
Myanmar	U GIN KHAN KHUP	Transportation, storage, mail services	6,927.06
Myanmar	U HTAY WIN	Financial and insurance services	571.76
Myanmar	U HTAY WIN	Live plant and animal material	57,176.47
Myanmar	U HTAY WIN	Transportation, storage, mail services	4,288.24
Myanmar	U LAL THLAN	Financial and insurance services	3,668.86
Myanmar	U LAL THLAN	Live plant and animal material	365,551.26
Myanmar	U LAL THLAN	Transportation, storage, mail services	35,078.77
Myanmar	U MYINT NAING SOE	Financial and insurance services	433.80
Myanmar	U MYINT NAING SOE	Live plant and animal material	43,380.21
Myanmar	U MYINT NAING SOE	Transportation, storage, mail services	967.13
Myanmar	U MYO LWIN	Financial and insurance services	1,001.62
Myanmar	U MYO LWIN	Live plant and animal material	100,162.43
Myanmar	U MYO LWIN	Transportation, storage, mail services	14,018.25
Myanmar	U TAY ZAR OO	Financial and insurance services	2,981.72
Myanmar	U TAY ZAR OO	Live plant and animal material	298,171.71
Myanmar	U TAY ZAR OO	Transportation, storage, mail services	11,864.45
Myanmar	U TUN TUN MIN	Financial and insurance services	134.84
Myanmar	U TUN TUN MIN	Live plant and animal material	50,029.41
Myanmar	U TUN TUN MIN	Transportation, storage, mail services	1,350.79
Myanmar	U TUN TUN WIN	Financial and insurance services	477.78
Myanmar	U TUN TUN WIN	Live plant and animal material	44,886.26
Myanmar	U TUN TUN WIN	Transportation, storage, mail services	1,895.93
Myanmar	U ZAW MIN	Financial and insurance services	20.85
Myanmar	U ZAW MIN	Live plant and animal material	30,486.27
Myanmar	U ZAW MIN	Transportation, storage, mail services	2,085.49
Namibia	NAMCLOUD	Education and training services	56,197.14
Namibia	PENATU	Distribution equipment	203.30
Namibia	PENATU	Farming, fishing equipment	41,180.56
Namibia	PENATU	Laboratory and testing equipment	3,222.28
Nepal	AAKIRTI INTERNATIONAL P LTD	Furniture	32,456.88
Nepal	BHAGAWATI STEEL INDUSTRIES PVT LTD	Structures, construction components	178,206.83
Nepal	BHAGAWATI STEEL INDUSTRIES PVT LTD	Transportation, storage, mail services	11,532.84
Nepal	BUSINESS PROMOTION RESEARCH AND COMMUNIC	Management and admin services	36,732.80
Nepal	HIMGIRI SUPPLIERS & TRADERS	Structures, construction components	326,699.13
Nepal	JAY KISAN SEED CENTER	Resin, rubber, elastomeric material	108,947.78
Nepal	JAY KISAN SEED CENTER	Tools and general machinery	30,635.90
Nepal	JAY KISAN SEED CENTER	Transportation, storage, mail services	828.00
Nepal	KRISHNA METAL & MEDICAL EQUIPMENT INDUSTRIE	Ŭ ,	183,201.80
Nepal	KRISHNA METAL & MEDICAL EQUIPMENT INDUSTRIE		2,818.49
Nepal	MERO AGRO PVT LTD	Material handling machinery	135,104.28
Nepal	MERO AGRO PVT LTD	Transportation, storage, mail services	8,464.86
Nepal	NATIONAL SEED COMPANY LIMITED	Live plant and animal material	199,389.80
Nepal	NATIONAL SEED COMPANY LIMITED	Transportation, storage, mail services	16,491.97
Nepal	NEPAL THOPASINCHAI PVT LTD	Farming, fishing equipment	62,806.51
Nepal	SEAN SEED SERVICE CENTRE LTD	Live plant and animal material	333,583.33
Nepal	SEAN SEED SERVICE CENTRE LTD	Transportation, storage, mail services	4,706.75
Nepal	SEEPORT CONSULTANCY PVT LTD	Management and admin services	33,848.65
Nepal	SKT NEPAL PVT LTD	Tools and general machinery	174,445.43
Nepal	SKT NEPAL PVT LTD	Transportation, storage, mail services	5,319.76
Netherlands	AUTOCAR INTERNATIONAL BV	Farming, fishing, forestry services	9,600.00
Netherlands	AUTOCAR INTERNATIONAL BV	Financial and insurance services	6,300.00
Netherlands	AUTOCAR INTERNATIONAL BV	Motor vehicles and parts	616,831.88
Netherlands	AUTOCAR INTERNATIONAL BV	Transportation, storage, mail services	81,900.00
Netherlands	BAKKER BROTHERS ZAADTEELT EN ZAADHANDEL E	B Live plant and animal material	1,895,234.50
Netherlands	BAKKER BROTHERS ZAADTEELT EN ZAADHANDEL I	B Transportation, storage, mail services	267,100.04
Netherlands	DORSET IDENTIFICATION BV	Farming, fishing equipment	32,208.50
Netherlands	DORSET IDENTIFICATION BV	Transportation, storage, mail services	3,400.00



Location of supplier FAO continued	Supplier name	Category description	PO value (USD)
Netherlands	eLEAF	Engineering and research services	2,498,156.00
Netherlands	IPA INTERNATIONAL PROCUREMENT AGENCY EURO		201,558.60
Netherlands	IPA INTERNATIONAL PROCUREMENT AGENCY EURO		2,485.00
Netherlands	IPA INTERNATIONAL PROCUREMENT AGENCY EURO		27,925.40
Netherlands	IPA INTERNATIONAL PROCUREMENT AGENCY EURO	·	28,274.40
Netherlands	IPA INTERNATIONAL PROCUREMENT AGENCY EURO	*	63,249.05
Netherlands	SANTPOORT PROJECT SUPPLIES BV	Domestic appliances and electronics	6,600.00
Netherlands	SANTPOORT PROJECT SUPPLIES BV	Financial and insurance services	950.00
Netherlands	SANTPOORT PROJECT SUPPLIES BV		42,200.00
		Laboratory and testing equipment	
Netherlands	SANTPOORT PROJECT SUPPLIES BV	Medical equipment	26,354.50
Netherlands	SANTPOORT PROJECT SUPPLIES BV	Pharmaceuticals, contraceptives, vaccines	1,395.00
Netherlands	SANTPOORT PROJECT SUPPLIES BV	Tools and general machinery	28,340.00
Netherlands	SANTPOORT PROJECT SUPPLIES BV	Transportation, storage, mail services	16,620.00
Netherlands	TIL AQUA INTERNATIONAL BV	Farming, fishing equipment	27,250.00
Netherlands	TIL AQUA INTERNATIONAL BV	Transportation, storage, mail services	2,750.00
Netherlands	TRANSMOTORS BV	Domestic appliances and electronics	10,070.00
Netherlands	TRANSMOTORS BV	Motor vehicles and parts	139,355.00
Netherlands	TRANSMOTORS BV	Transportation, storage, mail services	13,044.00
Netherlands	UNI BUSINESS CENTRE BV	IT and communications equipment	117,842.25
New Zealand	LANDCARE RESEARCH NEW ZEALAND LIMITED	Education and training services	150,884.48
New Zealand	MASSEY UNIVERSITY	Education and training services	40,000.00
Niger	Abdoulaye Zakari	Live plant and animal material	49,114.47
Niger	CFAO NIGER	Motor vehicles and parts	41,851.06
Niger	Coopérative Alfarey Mazada	Live plant and animal material	30,000.67
-	CPS IRI Angoual Gamji	Live plant and animal material	136,560.66
Niger Niger	ENTERPRISE AGC	·	103,957.60
Niger		Building and maintenance services	
Niger	Entreprise Barmou Abdoulahi	Building and maintenance services	67,879.40
Niger	ENTREPRISE EGI (ENTREPRISE GENERALE ET D INF	•	35,977.16
Niger	Entreprise Ibrahim Abdourhamane Touré (IAT)	Building and maintenance services	65,169.67
Niger	Entreprise LAOUALI SAYO	Building and maintenance services	39,782.84
Niger	ENTREPRISE MAHAMAN KOUBOU	Building and maintenance services	54,282.64
Niger	Entreprise Maigamo Mamane	Building and maintenance services	60,295.58
Niger	KABIROU ELH OUMAROU	Building and maintenance services	85,277.91
Niger	KABIROU MAHAMADOU	Building and maintenance services	119,583.31
Niger	NAGARTA IRI	Live plant and animal material	361,924.39
Nigeria	ABEYSTEPH GLOBALINK LIMITED	Editorial, design, graphic services	77,505.65
Nigeria	ABIMSTON CONTROLS AND LOGISTICS LIMITED	Distribution equipment	251,594.20
Nigeria	ABIMSTON CONTROLS AND LOGISTICS LIMITED	Financial and insurance services	5,031.88
Nigeria	ABIMSTON CONTROLS AND LOGISTICS LIMITED	Transportation, storage, mail services	20,020.00
Nigeria	AGROSERV LTD	Live plant and animal material	117,309.08
•		·	
Nigeria	AGROSERV LTD	Transportation, storage, mail services	2,561.26
Nigeria	AXESS2SOLUTIONS NIGERIA LIMITED	IT and communications equipment	124,500.00
Nigeria	BRYTERLYTE VENTURES	Farming, fishing equipment	94,135.96
Nigeria	CIVELCO INVESTMENT COMPANY LTD	Live plant and animal material	396,608.89
Nigeria	CIVELCO INVESTMENT COMPANY LTD	Transportation, storage, mail services	33,948.76
Nigeria	FLOUR MILLS OF NIGERIA PLC	Live plant and animal material	309,177.72
Nigeria	KAFFO MINES LTD	Live plant and animal material	129,250.08
Nigeria	KAFFO MINES LTD	Transportation, storage, mail services	12,790.80
Nigeria	MOHAMMED KOLO	Live plant and animal material	37,469.98
Nigeria	MOHAMMED KOLO	Transportation, storage, mail services	2,444.94
Nigeria	MUBARAK STORES	Live plant and animal material	223,360.96
Nigeria	MUBARAK STORES	Transportation, storage, mail services	8,289.37
Nigeria	PREMIER SEED NIGERIA LTD	Live plant and animal material	162,263.48
Nigeria	REIZ CONTINENTAL HOTEL	Travel, food and lodging	35,911.25
Nigeria	SILVERSTREAM TRADES INVESTMENT LIMITED	Financial and insurance services	706.99
-			
Nigeria	SILVERSTREAM TRADES INVESTMENT LIMITED	Security and safety equipment	206,618.00
Nigeria	SILVERSTREAM TRADES INVESTMENT LIMITED	Transportation, storage, mail services	37,883.00
Nigeria	SUPERPHOSPHATE FERTILIZER AND CHEMICAL LTD	·	106,949.60
Nigeria	THE SEED PROJECT COMPANY LIMITED	Live plant and animal material	364,432.04
Nigeria	THE SEED PROJECT COMPANY LIMITED	Transportation, storage, mail services	5,311.78
Nigeria	TOPBELL VENTURES	Live plant and animal material	55,351.94
Nigeria	YUSUF BUKAR UMORU MANDARA	Management and admin services	45,958.80
Norway	INSTITUTE OF MARINE RESEARCH (IMR)	Farming, fishing, forestry services	180,000.00
Pakistan	AL HAMD TRADERS	Live plant and animal material	295,766.07
Pakistan	AL HAMD TRADERS	Transportation, storage, mail services	5,965.38
Pakistan	AN & SONS ENTERPRISES	Live plant and animal material	93,059.48
Pakistan	BANGASH YOUSAFZAI	Farming, fishing, forestry services	346,085.70
Pakistan	BANGASH YOUSAFZAI	Transportation, storage, mail services	159,735.71
Pakistan	CREATIVE ENGINEERING CONSULTANTS	Farming, fishing, forestry services	66,356.37
Pakistan	FINCON SERVICES	Politics and civic affairs services	84,258.46
Pakistan	Freelance Business International	Farming, fishing equipment	42,292.91
Pakistan	Freelance Business International	Transportation, storage, mail services	1,063.26
Pakistan	GRAINPRO PAKISTAN	Farming, fishing equipment	72,583.70
Pakistan	GUL CONSTRUCTION COMPANY PVT LTD	Farming, fishing, forestry services	275,802.30
Pakistan	ICI PAKISTAN LIMITED	Live plant and animal material	96,414.77
Pakistan	ICI PAKISTAN LIMITED	Transportation, storage, mail services	3,219.19
Pakistan	ISLAMABAD FEEDS PVT LTD	Live plant and animal material	57,659.29
Pakistan	JULLUNDAR (PVT) LIMITED	Live plant and animal material	550,154.38
Pakistan	JULLUNDAR (PVT) LIMITED	Transportation, storage, mail services	11,645.89
Pakistan	KB STRENGTHS	Financial and insurance services	0.15
Pakistan	KB STRENGTHS	Live plant and animal material	147,681.40
Pakistan	KB STRENGTHS	Transportation, storage, mail services	1,468.10
Pakistan	M.A. ENTERPRISES	Farming, fishing, forestry services	35,301.98
Pakistan	M/S HAQ NAWAZ & BROTHERS	Farming, fishing, forestry services	103,929.73
· amount	, O . II NO TO	. aing, norming, forestry services	100,323.13



Location of supplier FAO continued	Supplier name	Category description	PO value (USD)
Pakistan	M/S TYCON CONSTRUCTION COMPANY	Farming, fishing, forestry services	129,639.41
Pakistan	MANAGEMENT OF SERVICES AND SUPPLIES FOR		97,519.77
Pakistan	MIANKHEL SEED CORPORATION	Live plant and animal material	1,253,304.14
Pakistan	MIANKHEL SEED CORPORATION	Transportation, storage, mail services	13,205.13
Pakistan	MUHAMMAD KAMAL BANGASH AND SONS	Farming, fishing, forestry services	45,795.75
Pakistan	MUMTAZ SEED CORPORATION	Live plant and animal material	564,252.73
Pakistan	MUMTAZ SEED CORPORATION	Transportation, storage, mail services	17,210.32
Pakistan	NATURAL RESOURCE MANAGEMENT TECHNOLOG	GIE Manufacturing components	43,921.34
Pakistan	NATURAL RESOURCE MANAGEMENT TECHNOLOG	GIE Transportation, storage, mail services	6,143.25
Pakistan	NOOR ALAM	Farming, fishing, forestry services	96,116.17
Pakistan	NOOR ENTERPRISES (ISLAMABAD)	Live plant and animal material	141,832.19
Pakistan	ORIAKHEL TRANSPORT COMPANY (PVT) LTD	Transportation, storage, mail services	64,837.44
Pakistan	PAKISTAN COUNCIL FOR SCIENTIFIC AND INDUST	RI/ Engineering and research services	76,187.39
Pakistan	R2V (PRIVATE) LIMITED	Politics and civic affairs services	98,905.76
Pakistan	RAIPUR ASSOCIATES (PVT) LTD	Live plant and animal material	140,305.06
Pakistan	RAIPUR ASSOCIATES (PVT) LTD	Transportation, storage, mail services	5,726.74
Pakistan	RAJPUT ENTERPRISES	Medical equipment	59,247.25
Pakistan	REDI GUL AFRIDI	Farming, fishing, forestry services	49,304.73
Pakistan	SAIFUL MALOOK MEHSOOD	Farming, fishing, forestry services	180,705.04
Pakistan	Shafi Sons & Co	Farming, fishing equipment	31,549.55
Pakistan	Shafi Sons & Co	Tools and general machinery	47,487.57
Pakistan	SHAH JEE TRADERS	Live plant and animal material	147,702.10
Pakistan	SHEIKH ARSHAD & CO	Live plant and animal material	37,327.40
Pakistan	SHEIKH ARSHAD & CO	Transportation, storage, mail services	6,693.44
Pakistan	SOCIETY FOR ENVIRONMENTAL ACTIONS RECONS		38,144.28
Pakistan	STAR SEED COMPANY	Live plant and animal material	132,841.13
Pakistan	STAR SEED COMPANY	Transportation, storage, mail services	3,753.33
Pakistan	TAHIRA KALSOOM	Management and admin services	31,029.96
Pakistan	TRIBAL GLOBAL CONSTRUCTION	Farming, fishing, forestry services	147,627.61
Pakistan	TRICORE AND COMPANY	Farming, fishing equipment	37,491.97
Pakistan	ZAHID GUL KHANI KHEL CONSTRUCTION COMPAN	· · · · · · · · · · · · · · · · · · ·	55,698.13
Panama	FUNDACION CIUDAD DEL SABER	Management and admin services	75,941.64
Papua New Guinea	AD ENGINEERING LIMITED	Building and maintenance services	282,142.18
Papua New Guinea	ELA MOTORS (PNG) LTD	Motor vehicles and parts	88,601.80
Papua New Guinea	ELA MOTORS (PNG) LTD	Power generation machinery	27,187.20
Papua New Guinea	SATIL LTD	Building and maintenance services	104,265.40
Paraguay	DATA LAB SA	IT and communications equipment	30,266.31
Paraguay	Datasystems S.A.E.C.A.	IT and communications equipment	39,386.55
Paraguay	DNS S.A.	Education and training services	85,885.22
Paraguay	SIEMI SRL	Building and maintenance services	65,052.24
Peru	GAETANO LAURO PAOLINO	Management and admin services	54,675.00
Peru	PROSEGURIDAD S.A.	Public order and security services	43,338.23
Philippines	ASIA-TROPIKAL AGRO TRADING (ALAN T BAHALLA		38,262.09
Philippines	DRREF AGRI PRODUCTS MARKETING	Live plant and animal material	619,741.71
Philippines	DRREF AGRI PRODUCTS MARKETING	Tools and general machinery	102,471.37
Philippines	FLOR DELFIN IRON SHOP	Farming, fishing equipment	37,393.44
Philippines	FLOR DELFIN IRON SHOP	Live plant and animal material	87,809.36
Philippines	GRESERR CONTRACTORS AND BUILDERS INC	Building and maintenance services	37,436.05
Philippines	NORTHLAND AGRI PRODUCTS & SERVICES	Live plant and animal material	81,756.60
Philippines	RAMGO INTERNATIONAL CORPORATION	Live plant and animal material	34,147.17
Philippines	REV ENTERPRISES / JANET D VILLAGRACIA	Live plant and animal material	166,114.54
Philippines	Romarc Enterprises	Manufacturing components	18,940.90
Philippines	Romarc Enterprises	Structures, construction components	21,042.25
	ROXAS HYBRID SEEDS MPC	•	
Philippines Philippines	SCAN GLOBAL LOGISTICS A/S	Live plant and animal material	125,481.77 69,762.28
		Transportation, storage, mail services	133,986.54
Philippines	UNITED NATIONS DEVELOPMENT PROGRAMME (U FEDERAL GOVERNMENTAL BUDGETARY INSTITUT		
Russian Federation Russian Federation			141,483.46
Russian Federation Russian Federation	FEDERAL GOVERNMENTAL BUDGETARY INSTITUT	Management and admin services	4,598.36 170,000.00
	WORLD HEALTH ORGANIZATION (WHO)	•	
Rwanda	ETS NAFOLD ETS NKUBILI ALFRED	Farming, fishing equipment	97,000.00
Rwanda Rwanda		Live plant and animal material	133,560.62
Rwanda Rwanda	KENYA SEED COMPANY LIMITED	Live plant and animal material	61,097.90
	MUGWANEZA JORAM	Management and admin services	108,480.00
Rwanda	SEMAGRO AGRICULTURE INPUT	Tools and general machinery	47,664.17
Rwanda	SOITEC Ltd	Farming, fishing, forestry services	23,100.00
Rwanda	SOITEC Ltd	Live plant and animal material	179,887.28
Samoa	CSL	Engineering and research services	41,712.41
Samoa	SAMOA FARMERS ASSOCIATION (SFA)	Live plant and animal material	34,848.14
Sao Tome and Principe	AFROTUBOS LDA	Building and maintenance services	44,843.05
Saudi Arabia	ABDULLATIF H. ABULJADAYEL ESTABLISHMENT FO		46,316.80
Saudi Arabia	Arabia Insurance Cooperative Company	Financial and insurance services	54,185.55
Senegal	CAFOMT	Laboratory and testing equipment	123,047.64
Senegal	E.G.B.T.P.	Tools and general machinery	68,572.47
Senegal	ENTREPRISE MBALLO ET FILS	Farming, fishing, forestry services	37,539.36
Senegal	HOTEL SAVANA	Travel, food and lodging	32,554.69
Senegal	LA SENEGALAISE DE LAUTOMOBILE SN	Motor vehicles and parts	32,042.97
Senegal	OMEGA TECHNOLOGIE	Farming, fishing equipment	90,498.42
Senegal	OMEGA TECHNOLOGIE	Farming, fishing, forestry services	87,190.12
Senegal	OMEGA TECHNOLOGIE	Transportation, storage, mail services	5,394.99
Senegal	SENCHIM	Live plant and animal material	37,698.89
Senegal	SENCHIM	Transportation, storage, mail services	3,075.62
Senegal	SERIGNE MBACKE KANDJI	Management and admin services	37,727.34
Senegal	SIGA BATIMENT	Farming, fishing, forestry services	44,723.06
Senegal	VETO-PARTNERS	Industrial manufacturing machinery	3,247.14



Location of supplier FAO continued	Supplier name	Category description	PO value (USD)
Senegal	VETO-PARTNERS	IT and communications equipment	3,746.70
-	VETO-PARTNERS		·
Senegal Senegal	VETO-PARTNERS	Power generation machinery Services industry equipment	17,484.61 25,977.14
-	AGROSS DOO		
Serbia Serbia	AGROSS DOO	Live plant and animal material	163,751.72
		Transportation, storage, mail services	3,638.93
Serbia	CHEMICAL AGROSAVA DOO	Live plant and animal material	149,365.50
Serbia	CHEMICAL AGROSAVA DOO	Transportation, storage, mail services	585.06
Serbia	DELTA AGRAR DOO	Live plant and animal material	52,281.04
Serbia	DEM DOO FOR PRODUCTION AND TRADING	Live plant and animal material	156,156.51
Serbia	DEM DOO FOR PRODUCTION AND TRADING	Transportation, storage, mail services	12,179.37
Serbia	ELIXIR ZORKA MINERALNI DJUBIRIVA DOO	Live plant and animal material	812,713.37
Serbia	ELIXIR ZORKA MINERALNI DJUBIRIVA DOO	Transportation, storage, mail services	24,465.03
Serbia	FPM AGROMEHANIKA DOO	Farming, fishing equipment	70,059.33
Serbia	FPM AGROMEHANIKA DOO	Transportation, storage, mail services	388.15
Serbia	VOCNI RASADNIK EUROKALEM	Live plant and animal material	87,130.05
Serbia	VOCNI RASADNIK EUROKALEM	Transportation, storage, mail services	1,782.29
Sierra Leone	EXCELLENT GOVERNMENT PRINTING DEPARTMENT	Management and admin services	55,036.50
Sierra Leone	FAGEB ENTERPRISES	Pharmaceuticals, contraceptives, vaccines	49,680.96
Sierra Leone	SEED MULTIPLICATION UNIT OF SIERRA LEONE	Live plant and animal material	58,851.53
Sierra Leone	SEED TECH INTERNATIONAL	Live plant and animal material	78,190.24
Sierra Leone	SWEET SALONE TOKEH RESORT	Farming, fishing equipment	75,804.16
Sierra Leone	WINGIN HEAVY DUTY MACHINE CO LTD	Farming, fishing equipment	84,062.33
Sierra Leone	WINGIN HEAVY DUTY MACHINE CO LTD	Farming, fishing, forestry services	61,603.41
Singapore	ESCO MICRO PTE LTD	Building and maintenance services	60,550.00
Singapore	LIFE TECHNOLOGIES HOLDING PTE LTD	Laboratory and testing equipment	32,088.02
Somalia	ABDIAZIZ ADOW ALI	Management and admin services	30,210.02
Somalia	ADALE GENERAL TRADING & TRANSPORT	Live plant and animal material	427,500.00
Somalia		•	
	ADALE GENERAL TRADING & TRANSPORT	Transportation, storage, mail services	7,500.00
Somalia	DOLO CONSTRUCTION AND SUPPLY COMPANY	Building and maintenance services	130,974.30
Somalia	Duguf Enterprise security service	Public order and security services	46,016.00
Somalia	GURYOSAMO COMPANY LTD	Live plant and animal material	430,810.00
Somalia	HELP LEADS TO HOPE (HLH)	Farming, fishing, forestry services	39,980.00
Somalia	Hidig Boat Factory	Farming, fishing equipment	84,053.97
Somalia	NEW WAAMO SERVICES PROVIDER	Industrial cleaning services	39,900.00
Somalia	Physical Risk Solutions Limited	Public order and security services	208,388.00
Somalia	RED SEA TRADING AND CONSTRUCTION COMPANY	Building and maintenance services	43,064.80
Somalia	SAAFI LOGISTICS COMPANY	Building and maintenance services	254,285.80
Somalia	SHOBOW COMPANY	Live plant and animal material	153,135.00
Somalia	SHOBOW COMPANY	Transportation, storage, mail services	7,995.00
Somalia	UNDP REPRESENTATIVE IN SOMALIA	Public order and security services	543,968.32
South Africa	Afrimine Southern Africa Pty. Ltd	Land, building and structures	32,546.54
South Africa	AFRITAN	Farming, fishing equipment	33,197.53
South Africa	AFRITAN	Transportation, storage, mail services	6,819.76
South Africa	AGT FOODS AFRICA (PTY) LTD	Financial and insurance services	150.00
South Africa	AGT FOODS AFRICA (PTY) LTD	Live plant and animal material	36,300.00
South Africa	AGT FOODS AFRICA (PTY) LTD	Transportation, storage, mail services	1,500.00
South Africa	AVIMA (PTY) LTD	Financial and insurance services	96.89
South Africa	AVIMA (PTY) LTD	Live plant and animal material	78,948.00
South Africa	· ,	•	
	C4 ECOSOLUTIONS COMPANY	Management and admin services	97,350.00
South Africa	CAPSTONE SEEDS PTY LTD	Live plant and animal material	339,539.32
South Africa	DABRAINS TRADING CC	Education and training services	31,404.81
South Africa	HPG ADVERTISING	Published products	110,922.37
South Africa	MCCARTHY TOYOTA	Office equipment	58,648.76
South Africa	POLOKWANE ROYALE HOTEL	Travel, food and lodging	47,840.24
South Africa	SAKATA SEED SOUTHERN AFRICA (Pty) Ltd.	Live plant and animal material	311,274.03
South Africa	SAKATA SEEDS SOUTHERN AFRICA (PTY) LTD	Live plant and animal material	69,276.00
South Africa	SOUTHERN SUN O.R. TAMBO INTERNATIONAL AIRPO	Travel, food and lodging	40,407.48
South Africa	SUNAG (PTY) LTD	Live plant and animal material	378,299.82
South Africa	SUNAG (PTY) LTD	Transportation, storage, mail services	17,819.76
South Africa	TAD SCIENTIFIC	Farming, fishing, forestry services	74,500.00
South Africa	THOREX CC	Farming, fishing equipment	32,568.63
South Africa	THOREX CC	Financial and insurance services	167.83
South Africa	THOREX CC	Transportation, storage, mail services	998.63
South Africa	Toyota SA Motors (PTY) LTD	Motor vehicles and parts	43,904.02
South Africa	Toyota SA Motors (PTY) LTD	Transportation, storage, mail services	1,434.72
South Africa	WORLD FOOD PROGRAMME (WFP)	Management and admin services	36,504.60
South Sudan	BIG MAMAS ENTERPRISE	Travel, food and lodging	88,890.00
South Sudan	CENTURY SEED COMPANY LTD	Live plant and animal material	225,000.00
South Sudan	DALMAR TRANSPORTERS LTD	Transportation, storage, mail services	100,523.00
South Sudan	EQUATORIA HOLDINGS CO	Industrial cleaning services	52,875.00
South Sudan	FAST NETWORK LTD	Engineering and research services	41,250.00
South Sudan	GALAXY STAR INTERNATIONAL TRADING LLC	Financial and insurance services	338,958.00
South Sudan	GARDEN FORK CO LTD	Transportation, storage, mail services	140,845.00
South Sudan	GLOBAL LINKS AUTO WORKSHOP LTD	Transportation, storage, mail services	40,000.00
South Sudan	KBK TRADING & INDUSTRIAL CO LTD	Transportation, storage, mail services	35,175.00
South Sudan	KIFMAS LIMITED	Transportation, storage, mail services	57,400.00
South Sudan	PG3 GRAPHICS & LOGISTICS CO LTD	Transportation, storage, mail services	312,939.69
South Sudan	REDCO LIMITED	Building and maintenance services	91,072.15
South Sudan	SOUTH FARMERS COMPANY LIMITED	Live plant and animal material	120,000.00
South Sudan	STARS GROUP LTD	Management and admin services	355,200.00
South Sudan	UGOROS SON FOR TRANSPORTATION AND TRADING	•	58,850.00
South Sudan	UNIVERSAL PRINTERS COMPANY LIMITED	Editorial, design, graphic services	74,985.00
South Sudan	UNIVERSAL PRINTERS COMPANY LIMITED	Paper materials and products	32,748.80
South Sudan	WORLD FOOD PROGRAMME (WFP)	Management and admin services	30,000.00
	,		,



Location of supplier FAO continued	Supplier name	Category description	PO value (USD)
Spain	EDICIONES EL PAIS SL	Editorial, design, graphic services	54,644.81
Spain	GOIZPER S COOP	Farming, fishing equipment	309,384.00
Spain	GOIZPER S COOP	Financial and insurance services	2,622.81
Spain	GOIZPER S COOP	Transportation, storage, mail services	47,860.00
Spain	INKOA SISTEMAS SL	Farming, fishing equipment	55,526.40
Spain	INKOA SISTEMAS SL	Transportation, storage, mail services	16,114.40
Spain	MARINE INSTRUMENTS SA	Farming, fishing equipment	155,785.20
Spain	MARINE INSTRUMENTS SA	Financial and insurance services	419.52
Spain	MARINE INSTRUMENTS SA	Transportation, storage, mail services	3,946.48
Spain	SATLINK SL	Building and maintenance services	19,220.00
Spain	SATLINK SL	Education and training services	6,850.00
Spain	SATLINK SL	Financial and insurance services	16.25
Spain	SATLINK SL	Laboratory and testing equipment	11,550.00
Spain	SATLINK SL	Transportation, storage, mail services	873.75
Sri Lanka	ATHAM BAWA & SONS JV	Building and maintenance services	418,920.11
Sri Lanka	BOBBY CONSTRUCTION	Building and maintenance services	102,787.42
Sri Lanka	Ceylon Electricity Board	Building and maintenance services	39,942.66
Sri Lanka	CMC ENGINEERING EXPORT GMBH	Tools and general machinery	33,449.68
Sri Lanka	DHARMAPALA CONSTRUCTORS AND SUPPLIERS	Building and maintenance services	47,194.25
Sri Lanka	DILRUKSHI CONSTRUCTION AND SUPPLIERS	Building and maintenance services	42,646.97
Sri Lanka	GLP CIVIL CONSTRUCTION	Building and maintenance services	30,108.62
Sri Lanka	HANA CONSTRUCTION	Building and maintenance services	56,348.66
Sri Lanka	HARI CONSTRUCTION	Building and maintenance services	51,575.14
Sri Lanka	HARI CONSTRUCTION	Farming, fishing, forestry services	132,772.94
Sri Lanka	HAYLEYS AGRICULTURE HOLDINGS LIMITED	Farming, fishing equipment	33,841.98
Sri Lanka	HIJRA CONSTRUCTION & TRADERS	Building and maintenance services	92,187.00
Sri Lanka	Intergrated Farmers Thrift and Credit Co-operative Soci	•	47,941.59
Sri Lanka	ISURA CONSTRUCTION	Building and maintenance services	109,309.07
Sri Lanka	JAYATISSA PRINTERS	Published products	30,059.01
Sri Lanka	Kalpa Trade Centre	Manufacturing components	30,903.09
Sri Lanka	KAMAL CONSTRUCTION	Building and maintenance services	33,997.07
Sri Lanka	KEERTHI CONSTRUCTION	Building and maintenance services	43,696.10
Sri Lanka	KHN CONSTRUCTION AND SUPPLIERS	Building and maintenance services	158,232.90
Sri Lanka	KURINCHI ENGINEERS	Building and maintenance services	47,691.63
Sri Lanka	LUXMI HARDWARE AND MOTOR STORES	Farming, fishing, forestry services	58,798.65
Sri Lanka	MKH CONSTRUCTION	Building and maintenance services	194,999.78
Sri Lanka	NADI CONSTRUCTION PVT LTD	Building and maintenance services	35,776.82
Sri Lanka	NAZEEHA HARDWARE & CONSTRUCTION	Building and maintenance services	553,014.29
Sri Lanka	PIYADASA & SONS	Farming, fishing equipment	35,279.95
Sri Lanka	PRAVEEN CONSTRUCTION	Building and maintenance services	55,868.88
Sri Lanka	PRIYANKA CONSTRUCTIONS	Building and maintenance services	140,659.53
Sri Lanka	RAJI CONSTRUCTION	Building and maintenance services	44,372.34
Sri Lanka	RPP INFRA PROJECTS LTD	Farming, fishing, forestry services	72,965.82
Sri Lanka	RPP INFRA PROJECTS LTD	Live plant and animal material	71,737.22
Sri Lanka	RPP INFRA PROJECTS LTD	Structures, construction components	42,768.04
Sri Lanka	RPP INFRA PROJECTS LTD	Transportation, storage, mail services	5,636.14
Sri Lanka	RSS CONSTRUCTION	Farming, fishing, forestry services	62,197.19
Sri Lanka	RSS CONSTRUCTION	Tools and general machinery	46,220.51
Sri Lanka	S SUBRAMANIAM CIVIL ENGINEERING CONTRACTO		108,651.83
Sri Lanka	SANTHIAPILLAI & SONS	Building and maintenance services	93,789.23
Sri Lanka	Singer Sri Lanka PLC	IT and communications equipment	62,275.40
Sri Lanka	TECHINNOVATORS (PVT) LTD	Laboratory and testing equipment	37,011.65
Sri Lanka	THALAWA HIGH BREEDS INTERNATIONAL (PVT) LT		2,259.91
Sri Lanka	THALAWA HIGH BREEDS INTERNATIONAL (PVT) LT		69,601.37
Sri Lanka	THALAWA HIGH BREEDS INTERNATIONAL (PVT) LT	•	6,052.20
Sri Lanka	VINAYAGA CIVIL ENGINEERING	Building and maintenance services	77,120.94
Sri Lanka	Yasotha Construction	Building and maintenance services Building and maintenance services	93,928.83
Sudan	ABDALLA IDRIS ALI SHAREEF	Ţ.	35,650.01
Sudan	Abdelazim Ali Osman Hamad	Transportation, storage, mail services Live plant and animal material	36,981.81
Sudan	AGRIBUSINESS SUDAN COMPANY LTD	Live plant and animal material	149,810.07
Sudan	AL dabbagh Development	Live plant and animal material	29,222.71
		·	35,630.10
Sudan	AL dabbagh Development AL dabbagh Development	Pharmaceuticals, contraceptives, vaccines Transportation, storage, mail services	
Sudan	,		2,664.26
Sudan	AL WAHA FOR SUPPLIES COMPANY LTD	Chemicals	9,900.00
Sudan	AL WAHA FOR SUPPLIES COMPANY LTD	Cleaning equipment	400.00
Sudan	AL WAHA FOR SUPPLIES COMPANY LTD	Laboratory and testing equipment	58,327.00
Sudan	AL WAHA FOR SUPPLIES COMPANY LTD	Material handling machinery	2,420.00
Sudan	AL WAHA FOR SUPPLIES COMPANY LTD	Medical equipment	6,750.00
Sudan	AL WAHA FOR SUPPLIES COMPANY LTD	Office equipment	990.00
Sudan	AL WAHA FOR SUPPLIES COMPANY LTD	Pharmaceuticals, contraceptives, vaccines	57,134.00
Sudan	AL WAHA FOR SUPPLIES COMPANY LTD	Security and safety equipment	1,400.00
Sudan	AL WATHBA FOR DEVELOPMENT CO LTD	Live plant and animal material	242,562.16
Sudan	AL WATHBA FOR DEVELOPMENT CO LTD	Transportation, storage, mail services	18,270.03
Sudan	ALanbareya For Development	IT and communications equipment	47,768.27
Sudan	ALanbareya For Development	Medical equipment	38,400.00
Sudan	ALanbareya For Development	Pharmaceuticals, contraceptives, vaccines	32,911.00
Sudan	ALZAHARA FOR AGRICULTURAL COMMODITIES &	·	52,216.90
Sudan	CENTRAL VETERINARY RESEARCH LABORATORIE		147,067.95
Sudan	DOCTORS COMPANY LIMITED	Live plant and animal material	775,650.92
Sudan	EL-Hadaf Security Services	Public order and security services	130,015.51
Sudan	NUR ALHUDA VET CENTRE	Live plant and animal material	31,492.40
Sudan	OMDURMAN DIGGING EQUIPMENT AND MATERIAL	S I Motor vehicles and parts	19,550.00
Sudan	OMDURMAN DIGGING EQUIPMENT AND MATERIAL	S I Tools and general machinery	12,205.10
Sudan	RIGHT DIRECTION FOR TRADING CO LTD	Live plant and animal material	130,820.00



Location of supplier FAO continued	Supplier name	Category description	PO value (USD)
Sudan	SALIH SEED SALIH INTERPRISES FOR IMPORT & E	EXF Live plant and animal material	405,238.20
Sudan	SARARAT INTERNATIONAL CO	Live plant and animal material	273,311.15
Sudan	State Ministry of Animal Resource and Fisheries	Pharmaceuticals, contraceptives, vaccines	82,221.53
Sudan	State Ministry of Animal Resources and Fisheries	Pharmaceuticals, contraceptives, vaccines	77,567.48
Sudan	STATE MINISTRY OF ANIMAL RESOURCES AND G	RAZ Pharmaceuticals, contraceptives, vaccines	84,540.80
Sudan	State Ministry of Animal Resources, Nyala, South	Pharmaceuticals, contraceptives, vaccines	43,437.79
Swaziland	FARM CHEMICALS LIMITED	Financial and insurance services	1,000.00
Swaziland	FARM CHEMICALS LIMITED	Live plant and animal material	121,500.00
Swaziland	FARM CHEMICALS LIMITED	Transportation, storage, mail services	1,000.00
Swaziland	NATIONAL AGRICULTURAL MARKETING BOARD (N	•	49,587.20
Swaziland	SWAZI WIRE INDUSTRIES LIMITED	Structures, construction components	51,926.55
Swaziland	SWAZILAND AGRICULTURAL SUPPLIES	Engineering and research services	3,523.00
Swaziland	SWAZILAND AGRICULTURAL SUPPLIES	Live plant and animal material	206,000.00
Swaziland	SWAZILAND AGRICULTURAL SUPPLIES	Transportation, storage, mail services	2,114.00
Swaziland	SWAZILAND DAIRY BOARD	Structures, construction components	119,165.84
Swaziland	SWAZILAND DEVELOPMENT FINANCE CORPORAT	<u> </u>	172,991.72
Swaziland	T&S ENTERPRISES (PTY) LTD	Structures, construction components	98,494.82
Switzerland	ALLIANZ SUISSE	Financial and insurance services	239,348.00
Switzerland	IHS GLOBAL SA	Engineering and research services	164,968.15
Switzerland	INTERNATIONAL COMPUTING CENTRE	Engineering and research services	351,707.00
Switzerland	INTERTRADE INTERNATIONAL SERVICES (IIS)	Farming, fishing equipment	24,485.57
Switzerland	INTERTRADE INTERNATIONAL SERVICES (IIS)	Transportation, storage, mail services	5,749.72
Switzerland	MICROSYNTH AG	Engineering and research services	80,000.00
Switzerland	TETRAEDRE SARL	Office equipment	75,930.88
Switzerland	UN OFFICE AT GENEVA (UNOG)	Management and admin services	66,500.00
Switzerland	WORLD HEALTH ORGANIZATION (WHO)	Management and admin services	157,768.77
Syrian Arab Republic	AL TABBAA FOR AGRICULTURE	Live plant and animal material	430,260.00
Syrian Arab Republic	AL TABBAA FOR AGRICULTURE	Transportation, storage, mail services	24,887.50
Syrian Arab Republic	ALTAGZIA COMPANY	Live plant and animal material	259,435.00
Syrian Arab Republic	ALTAGZIA COMPANY	Transportation, storage, mail services	27,401.00
Syrian Arab Republic	DEBBANE & CO	Live plant and animal material	233,437.11
Syrian Arab Republic	FOUR SEASONS HOTEL DAMASCUS	Management and admin services	158,222.80
Syrian Arab Republic	FOUR SEASONS HOTEL DAMASCUS	Travel, food and lodging	30,402.53
Syrian Arab Republic	GENERAL ORGANIZATION FOR SEED MULTIPLICA	•	3,212,692.18
Syrian Arab Republic	SGS SYRIAN INTERNATIONAL SUPERINTENDENC	E Management and admin services	152,443.32
Syrian Arab Republic	SOULIMAN YOUSEF NASER	Live plant and animal material	302,290.57
Syrian Arab Republic	SOULIMAN YOUSEF NASER	Transportation, storage, mail services	2,943.65
Syrian Arab Republic	Techno Pharm	Medical equipment	48,575.00
Tajikistan	DASTRANG LLC	Farming, fishing equipment	37,350.00
Tajikistan	DASTRANG LLC	Financial and insurance services	7,425.00
Tajikistan	DASTRANG LLC	Motor vehicles and parts	132,600.00
Tajikistan	DASTRANG LLC	Security and safety equipment	10,920.00
Tajikistan	DASTRANG LLC	Transportation, storage, mail services	18,995.00
Tajikistan	LLC KHOL SOKHTMON	Building and maintenance services	56,695.21
Tajikistan	MASHARIPOVA ROHATOY	Management and admin services	41,999.47
Tajikistan	OAZT AGROTEHSERVIS	Financial and insurance services	810.00
Tajikistan	OAZT AGROTEHSERVIS	Motor vehicles and parts	75,690.00
Tajikistan	OAZT AGROTEHSERVIS	Transportation, storage, mail services	10,000.00
Thailand	COMMU PRODUCTS CO LTD	Industrial cleaning services	56,947.49
Thailand	KHUM PHAYA RESORT & SPA CO., LTD.	Travel, food and lodging	39,685.67
Thailand	OMB CO LTD	Engineering and research services	98,928.00
Thailand	PARTICLE MEASURING TECHNIQUIE CO LTD	Farming, fishing equipment	36,337.71
Thailand	PCS SECURITY AND FACILITY SERVICES LIMITED	Public order and security services	61,950.94
Thailand	STPI CO LTD	Management and admin services	45,513.07
Thailand	THE CROWN PROPERTY BUREAU	Distribution equipment	107,283.23
Thailand	THE CROWN PROPERTY BUREAU	Electrical systems components	30,233.79
Thailand	THE CROWN PROPERTY BUREAU	Structures, construction components	2,696.10
Thailand	TOYOTA MOTOR THAILAND CO LTD	Motor vehicles and parts	107,871.84
Thailand	WISE LIFE CO LTD	Domestic appliances and electronics	14,770.05
Thailand	WISE LIFE CO LTD	Electrical systems components	2,501.40
Thailand	WISE LIFE CO LTD	Printing, photo and AV equipment	13,095.91
Turkey	GOKHAN GAZEL - GAZEL PULVERIZATOR	Farming, fishing equipment	52,536.02
Turkey	GUVENGRUP LTD STI	Financial and insurance services	136.00
Turkey	GUVENGRUP LTD STI	Live plant and animal material	72,900.00
Turkey	GUVENGRUP LTD STI	Transportation, storage, mail services	574.00
Turkey	HAZAR IC VE DIS TICARET LIMITED SIRKETI	Financial and insurance services	2,000.00
Turkey	HAZAR IC VE DIS TICARET LIMITED SIRKETI	Motor vehicles and parts	136,000.00
Turkey	HAZAR IC VE DIS TICARET LIMITED SIRKETI	Transportation, storage, mail services	6,000.00
Turkey	NAKSAN PLASTIK VE ENERJI SAN VE TIC AS	Resin, rubber, elastomeric material	43,639.00
Turkey	NAKSAN PLASTIK VE ENERJI SAN VE TIC AS	Transportation, storage, mail services	300.00
Turkey	OST OLGUN DIS TICARET AS	Financial and insurance services	2,300.00
Turkey	OST OLGUN DIS TICARET AS	Live plant and animal material	189,500.00
Turkey	OST OLGUN DIS TICARET AS	Transportation, storage, mail services	40,500.00
Turkey	PAYSA PREFABRIK INSAAT TURIZM VE ENDUSTR		70,970.48
Turkey	PAYSA PREFABRIK INSAAT TURIZM VE ENDUSTR	I LII Transportation, storage, mail services	2,667.80
Turkey	SANAT KIRTASIYECILIK REKLAMCILIK TIC VE SAN	LTI IT and communications equipment	5,749.97
Turkey	SANAT KIRTASIYECILIK REKLAMCILIK TIC VE SAN	LTI Management and admin services	32,644.83
Turkey	SECURITAS GUVENLIK HIZMETLERI A.S.	Public order and security services	71,546.51
Turkey	SITEPLUS TEMIZLIK HIZMETLERI	Industrial cleaning services	60,195.38
Turkey	Solitek Muhendislik Enerji ve Elektrik Sistemleri Proje	Tas Distribution equipment	28,003.59
Turkey	Solitek Muhendislik Enerji ve Elektrik Sistemleri Proje	Ta: Farming, fishing equipment	24,829.43
Turkey	Solitek Muhendislik Enerji ve Elektrik Sistemleri Proje	Taa Transportation, storage, mail services	1,676.34
Turkey	SUTETYUM GIDA TARIM HAYVANCILIK LTD STI	Live plant and animal material	33,120.53
Turkey	SUTETYUM GIDA TARIM HAYVANCILIK LTD STI	Pharmaceuticals, contraceptives, vaccines	108,498.30

Location of supplier	Supplier name	Category description	PO value (USD)
FAO continued	TUDAN MAKOAN DAUMITUDAN	5 · 61· · · ·	74.040.00
Turkey	TURAN MAKSAN RAHMI TURAN	Farming, fishing equipment	71,940.00
Turkey	UYUM ORMANCILIK CEVRE PROJE DANISMANLIK BIL		112,422.40
Turkey	VETAL HAYVAN SAGLIGI URUNLERI AS	Pharmaceuticals, contraceptives, vaccines	50,000.00
Turkey	VETAL HAYVAN SAGLIGI URUNLERI AS	Transportation, storage, mail services	5,000.00
Turkey	VETAL SERUM VE BIYOLOJIK URUNLER URETIMI SAI		34,400.00
Turkey	WORLD FOOD PROGRAMME (WFP)	Management and admin services	31,609.01
Uganda	Aquafarm Consults Limited	Education and training services	1,834.32
Uganda	Aquafarm Consults Limited	Farming, fishing equipment	4,952.66
Uganda	Aquafarm Consults Limited	Farming, fishing, forestry services	1,863.91
Uganda	Aquafarm Consults Limited	Live plant and animal material	21,538.46
Uganda	Aquafarm Consults Limited	Transportation, storage, mail services	1,065.09
Uganda	BAATA ENGINEERING COMPANY LIMITED	Farming, fishing, forestry services	423,878.40
Uganda	Balton (U) Ltd	Distribution equipment	109,669.74
Uganda	Balton (U) Ltd	Farming, fishing, forestry services	59,851.68
Uganda	Balton (U) Ltd	Material handling machinery	22,734.85
Uganda	BEST WESTERN PREMIER GARDEN HOTEL ENTEBB	Management and admin services	32,903.00
Uganda	Chick Master Limited	Live plant and animal material	77,354.26
Uganda	Chick Master Limited	Transportation, storage, mail services	3,916.29
Uganda	China North Machine Company Limited	Building and maintenance services	1,314.30
Uganda	China North Machine Company Limited	Farming, fishing equipment	31,833.03
Uganda	China North Machine Company Limited	Industrial manufacturing machinery	11,087.89
Uganda	China North Machine Company Limited	Transportation, storage, mail services	913.32
Uganda	EAST AFRICAN SEED CO LTD	Live plant and animal material	30,322.87
Uganda	EAST AFRICAN SEED CO LTD	Transportation, storage, mail services	582.96
· ·			
Uganda	EQUATOR SEEDS LIMITED	Live plant and animal material	201,442.62
Uganda	EQUATOR SEEDS LIMITED	Transportation, storage, mail services	18,696.00
Uganda	FARM INPUTS CARE CENTRE (FICA) LTD	Live plant and animal material	487,226.74
Uganda	FARM INPUTS CARE CENTRE (FICA) LTD	Transportation, storage, mail services	58,313.76
Uganda	GROW MORE SEEDS AND CHEMICALS LIMITED	Financial and insurance services	3,002.23
Uganda	GROW MORE SEEDS AND CHEMICALS LIMITED	Live plant and animal material	580,877.00
Uganda	GROW MORE SEEDS AND CHEMICALS LIMITED	Transportation, storage, mail services	22,189.00
Uganda	INTEGRATED RURAL DEVELOPMENT INITIATIVES (IR	Distribution equipment	30,000.00
Uganda	INTEGRATED RURAL DEVELOPMENT INITIATIVES (IR	Transportation, storage, mail services	1,950.00
Uganda	IWAY AFRICA UGANDA LIMITED	Engineering and research services	33,282.97
Uganda	JEDAN COMPANY LIMITED	Live plant and animal material	28,486.65
Uganda	JEDAN COMPANY LIMITED	Transportation, storage, mail services	2,278.93
Uganda	JIREH AGRO SEEDS LIMITED	Live plant and animal material	110,503.50
Uganda	JIREH AGRO SEEDS LIMITED	Transportation, storage, mail services	1,921.80
Uganda	Maffe Consult Ltd	Live plant and animal material	37,910.14
Uganda	Maffe Consult Ltd	Transportation, storage, mail services	839.49
Uganda	MTK UGANDA LIMITED	Pharmaceuticals, contraceptives, vaccines	284,000.00
Uganda	NELLINES INTERNATIONAL LTD	Live plant and animal material	54,779.75
Uganda			2,750.00
ÿ.	NELLINES INTERNATIONAL LTD	Transportation, storage, mail services	2,857.00
Uganda	PEARL SEEDS LTD	Financial and insurance services	
Uganda	PEARL SEEDS LTD	Live plant and animal material	160,500.00
Uganda	PEARL SEEDS LTD	Transportation, storage, mail services	33,600.00
Uganda	SIRACO IRRIGATION COMPANY LIMITED	Farming, fishing equipment	63,008.32
Uganda	TIANJIN MACHINERY COMPANY (U) LTD	Financial and insurance services	1,200.00
Uganda	TIANJIN MACHINERY COMPANY (U) LTD	Tools and general machinery	158,000.00
Uganda	TIANJIN MACHINERY COMPANY (U) LTD	Transportation, storage, mail services	55,000.00
Uganda	UNIQUE INTEGRATED SYSTEMS LTD	Live plant and animal material	280,976.30
Uganda	UNIQUE INTEGRATED SYSTEMS LTD	Services industry equipment	40,152.00
Uganda	UNIQUE INTEGRATED SYSTEMS LTD	Transportation, storage, mail services	2,328.20
Uganda	VAP CHEMICALS LTD	Farming, fishing equipment	85,000.00
Uganda	VAP CHEMICALS LTD	Financial and insurance services	1,888.00
Uganda	VAP CHEMICALS LTD	Transportation, storage, mail services	9,375.00
Uganda	VICTORIA SEEDS LIMITED	Live plant and animal material	110,412.00
Uganda	VICTORIA SEEDS LIMITED	Transportation, storage, mail services	15,335.00
Uganda	West ford Laboratory Supply Ltd	Laboratory and testing equipment	24,678.80
Uganda	West ford Laboratory Supply Ltd	Live plant and animal material	50.52
Uganda	West ford Laboratory Supply Ltd	Medical equipment	6,527.67
Ukraine	IZYUM STATE BREAD AND BAKERY PRODUCTS INTE	• •	28,398.17
Ukraine	IZYUM STATE BREAD AND BAKERY PRODUCTS INTE	•	6,689.17
Ukraine	OLIMP LTD	Live plant and animal material	95,412.84
Ukraine	OLIMP LTD	Transportation, storage, mail services	17,247.71
United Arab Emirates	AL QAIYIMAH GENERAL TRADING FZC	Security and safety equipment	37,500.00
United Arab Emirates	AL YASMIN TRADING FZE	Financial and insurance services	14,992.00
United Arab Emirates	AL YASMIN TRADING FZE	Motor vehicles and parts	638,000.00
United Arab Emirates	AL YASMIN TRADING FZE	Transportation, storage, mail services	30,000.00
United Arab Emirates	DAR AL TAWAKUL GENERAL TRADING LLC	Education and training services	1,170,646.34
United Arab Emirates	DAR AL TAWAKUL GENERAL TRADING LLC	Farming, fishing, forestry services	302,751.86
United Arab Emirates	DAR AL TAWAKUL GENERAL TRADING LLC	Financial and insurance services	7,494,931.01
United Arab Emirates	DAR AL TAWAKUL GENERAL TRADING LLC	Live plant and animal material	1,081,825.00
United Arab Emirates	GOLDEN RELIEF RESOURCES LIMITED	Building and maintenance services	223,106.74
United Arab Emirates	PENTAPOLIS TRADE FZE	Live plant and animal material	100,937.50
United Arab Emirates	PENTAPOLIS TRADE FZE	Transportation, storage, mail services	17,911.70
United Arab Emirates	PREMIER MOTORS LLC	Motor vehicles and parts	41,410.29
United Arab Emirates United Arab Emirates	SMJ SOLUTIONS FZE	Domestic appliances and electronics	18.00
United Arab Emirates United Arab Emirates	SMJ SOLUTIONS FZE	Electrical systems components	2,480.00
United Arab Emirates	SMJ SOLUTIONS FZE	IT and communications equipment	37,442.00
United Arab Emirates	SMJ SOLUTIONS FZE	Transportation, storage, mail services	1,543.00
United Arab Emirates	THE FALCONS CONSTRUCTION COMPANY FZE	Management and admin services	216,000.00
United Arab Emirates	TRILOK MARKETING & TRADING LLC	Financial and insurance services	375.00
United Arab Emirates	TRILOK MARKETING & TRADING LLC	IT and communications equipment	24,107.00



Location of supplier FAO continued	Supplier name	Category description	PO value (USD)
United Arab Emirates	TRILOK MARKETING & TRADING LLC	Live plant and animal material	28,571.20
United Arab Emirates	TRILOK MARKETING & TRADING LLC	Office equipment	3,478.75
United Arab Emirates	TRILOK MARKETING & TRADING LLC	Paper materials and products	392.85
United Arab Emirates	TRILOK MARKETING & TRADING LLC	Printing, photo and AV equipment	1,839.40
United Arab Emirates	TRILOK MARKETING & TRADING LLC	Transportation, storage, mail services	11,100.00
United Arab Emirates United Arab Emirates	UNITED MERCANTILE RESOURCES FZC	Distribution equipment	34,369.40 398.10
United Arab Emirates United Arab Emirates	UNITED MERCANTILE RESOURCES FZC UNITED MERCANTILE RESOURCES FZC	Financial and insurance services Transportation, storage, mail services	4,622.50
United Arab Emirates	WORLD FOOD PROGRAMME (WFP)	Domestic appliances and electronics	5,390.05
United Arab Emirates	WORLD FOOD PROGRAMME (WFP)	Motor vehicles and parts	44,739.50
United Arab Emirates	WORLD FOOD PROGRAMME (WFP)	Transportation, storage, mail services	8,109.07
United Kingdom of Great Britain and Northern	In AUDITEL RENTAL AND SERVICE LIMITED	Domestic appliances and electronics	45,025.00
<u> </u>	In AUDITEL RENTAL AND SERVICE LIMITED	Management and admin services	2,620.00
•	In AUDITEL RENTAL AND SERVICE LIMITED	Printing, photo and AV equipment	1,708.00
ü	In AUDITEL RENTAL AND SERVICE LIMITED	Transportation, storage, mail services	2,246.70
United Kingdom of Great Britain and Northern United Kingdom of Great Britain and Northern		Education and training services Education and training services	305,652.88 10,680.41
United Kingdom of Great Britain and Northern		Laboratory and testing equipment	80,758.71
United Kingdom of Great Britain and Northern		Transportation, storage, mail services	5,883.10
United Kingdom of Great Britain and Northern		Medical equipment	99,528.35
United Kingdom of Great Britain and Northern	In EAGLE SCIENTIFIC LTD	Transportation, storage, mail services	8,676.71
•	In FLOODED CELLAR PRODUCTIONS LIMITED	Editorial, design, graphic services	34,661.49
United Kingdom of Great Britain and Northern		Engineering and research services	1,999,947.00
United Kingdom of Great Britain and Northern		Politics and civic affairs services	39,899.00
United Kingdom of Great Britain and Northern United Kingdom of Great Britain and Northern		Published products Transportation, storage, mail services	45,933.00 154.02
United Kingdom of Great Britain and Northern		Motor vehicles and parts	332,474.90
United Kingdom of Great Britain and Northern		Laboratory and testing equipment	75,360.00
United Kingdom of Great Britain and Northern		Transportation, storage, mail services	16,506.00
United Kingdom of Great Britain and Northern		Material handling machinery	156,231.37
United Kingdom of Great Britain and Northern	In MEDIWORLD LIMITED	Transportation, storage, mail services	7,208.63
United Kingdom of Great Britain and Northern	In MICRON SPRAYERS LIMITED	Farming, fishing equipment	665,948.10
United Kingdom of Great Britain and Northern		Financial and insurance services	3,339.90
United Kingdom of Great Britain and Northern		Transportation, storage, mail services	57,785.00
<u> </u>	In MICROSOFT IRELAND OPERATIONS LTD	IT and communications equipment	83,608.68
United Kingdom of Great Britain and Northern	In REUTERS FOUNDATION CONSULTANTS LIMITED	Farming, fishing, forestry services Management and admin services	362,239.95 150,000.00
United Kingdom of Great Britain and Northern		Financial and insurance services	470.00
United Kingdom of Great Britain and Northern		Tools and general machinery	145,080.00
United Kingdom of Great Britain and Northern		Transportation, storage, mail services	24,720.00
United Kingdom of Great Britain and Northern	In STOW AGRICULTURAL LTD TRADING AS WILDCARE	Farming, fishing equipment	36,187.45
United Kingdom of Great Britain and Northern	In STOW AGRICULTURAL LTD TRADING AS WILDCARE	Financial and insurance services	369.80
<u> </u>	In STOW AGRICULTURAL LTD TRADING AS WILDCARE		1,812.00
United Kingdom of Great Britain and Northern		Industrial cleaning services	1,246,367.79
-	In WOLTERS KLUWER TAX AND ACCOUNTING LIMITED BAMBO KUKU PRODUCTION	Live plant and animal material	32,110.00
United Republic of Tanzania United Republic of Tanzania	EAST-WEST SEED TANZANIA LTD	Live plant and animal material	36,351.17 38,879.76
United Republic of Tanzania	LABDEAL AND GENERAL AGENCIES COMPANY	Tools and general machinery	38,499.31
United Republic of Tanzania	LESU COMPANY LIMITED	Live plant and animal material	46,639.23
United Republic of Tanzania	NAURA SPRINGS HOTEL LTD	Editorial, design, graphic services	119.00
United Republic of Tanzania	NAURA SPRINGS HOTEL LTD	Transportation, storage, mail services	2,475.00
United Republic of Tanzania	NAURA SPRINGS HOTEL LTD	Travel, food and lodging	43,945.00
United Republic of Tanzania	PEE PEE (TANZANIA) LTD	Material handling machinery	258,687.76
United Republic of Tanzania	PEE PEE (TANZANIA) LTD	Transportation, storage, mail services	69,952.05
United States of America United States of America	AMERICAN PROCUREMENT SERVICES LLC (APSCO) AMERICAN PROCUREMENT SERVICES LLC (APSCO)		2,270.00 52,245.00
United States of America	AMERICAN PROCUREMENT SERVICES LLC (APSCO)		10,599.99
United States of America	AMERICAN PROCUREMENT SERVICES LLC (APSCO)		1,400.00
United States of America	CAROLINA BIOLOGICAL SUPPLY COMPANY	Laboratory and testing equipment	40,316.40
United States of America	CAROLINA BIOLOGICAL SUPPLY COMPANY	Transportation, storage, mail services	1,967.73
United States of America	CENTENNIAL GROUP INTERNATIONAL	Management and admin services	125,000.00
United States of America	CITRIX SYSTEMS INC	Engineering and research services	51,623.00
United States of America	EMERGING MARKETS COMMUNICATIONS INC	Public sector related services	1,391,556.60
United States of America	ENVIRONMENTAL SYSTEMS RESEARCH INSTITUTE I	• •	48,504.93
United States of America United States of America	EXINDA NETWORKS INC FORESTRY SUPPLIERS INC	Engineering and research services Tools and general machinery	62,016.64 65,902.95
United States of America	FORESTRY SUPPLIERS INC	Transportation, storage, mail services	2,952.00
United States of America	HARVARD BUSINESS SCHOOL PUBLISHING	Education and training services	39,198.00
United States of America	HEWITT ASSOCIATES	Financial and insurance services	102,165.00
United States of America	Indian Ocean Properties, LLC	Management and admin services	289,450.00
United States of America	INGURAN LLC DBA SEXING TECHNOLOGIES	Medical equipment	61,475.00
United States of America	INGURAN LLC DBA SEXING TECHNOLOGIES	Transportation, storage, mail services	5,255.00
United States of America	KNOEMA CORPORATION	IT and communications equipment	90,600.00
United States of America	PLANSON INTERNATIONAL CORPORATION	IT and communications equipment	161,144.33
United States of America	PLANSON INTERNATIONAL CORPORATION	Transportation, storage, mail services	4,139.85
United States of America United States of America	RX TOOLING CORP SUTRON CORPORATION	Live plant and animal material Laboratory and testing equipment	36,080.44 54,088.00
United States of America	TF CORNERSTONE INC	Management and admin services	305,300.00
United States of America	THOMSON REUTERS (SCIENTIFIC) LLC	Engineering and research services	37,100.00
United States of America	UNITED NATIONS	Engineering and research services	82,719.02
United States of America	UNITED NATIONS	Management and admin services	336,644.00
United States of America	WILDLIFE COMPUTERS	Farming, fishing equipment	200,880.00
United States of America	WILDLIFE COMPUTERS	Financial and insurance services	1,065.00
United States of America	WILDLIFE COMPUTERS	Transportation, storage, mail services	205.06



Location of supplier FAO continued	Supplier name	Category description	PO value (USD)
Unspecified countries	Unspecified	Transportation, storage, mail services	21,208,691.00
Uruguay	CONSULTORA AMBIENTAL	Environmental services	35,746.00
Uruguay	MONICA BOUZA	Management and admin services	30,000.00
Uruguay	NH COLUMBIA HOTEL	Travel, food and lodging	34,653.50
Vanuatu	Vanuatu Agricultural Suppliers Ltd	Live plant and animal material	61,565.10
Venezuela (Bolivarian Republic of)	CORPORACION NJ OJEDA SA	Motor vehicles and parts	28,283.00
Venezuela (Bolivarian Republic of)	CORPORACION NJ OJEDA SA	Transportation, storage, mail services	4,900.00
Viet Nam	AUTOCARE VIETNAM	Motor vehicles and parts	42,300.00
Viet Nam	CMC System Intergration Co.,Ltd	IT and communications equipment	35,269.62
Viet Nam	CONG TY CO PHAN PHAN BON MIEN NAM	Live plant and animal material	115,888.24
Viet Nam	CONG TY CO PHAN SAN XUAT THUONG MAI NHUA	H Material handling machinery	39,368.46
Viet Nam	CONG TY CO PHAN TAP DOAN LOC TROI -CHI NHAI	Nł Live plant and animal material	71,031.39
Viet Nam	CONG TY TNHH HOA CHAT VA KHOANG SAN VIET	W⊢Live plant and animal material	37,983.70
Viet Nam	CONG TY TNHH MTV NHA XUAT BAN NONG NGHIEF	P Paper materials and products	30,858.11
Viet Nam	UNDP VIETNAM	Management and admin services	166,146.00
Viet Nam	V-LEAD TRADING & CONSULTANT COMPANY LIMIT	<u> </u>	31,982.18
Yemen	ALFARESS TRADING CORPORATION	Live plant and animal material	196,350.00
Yemen	ALFARESS TRADING CORPORATION	Transportation, storage, mail services	6,018.50
Yemen	ALMUSHGAS FACTORY	Motor vehicles and parts	355,600.00
Yemen	Automotive & Machinery Trading Center	Motor vehicles and parts	65,200.00
Yemen	BAMZAHEM CORPORATION	Power generation machinery	493,870.00
Yemen	BMZ	·	627,870.54
		Farming, fishing equipment	
Yemen Yemen	BMZ	Transportation, storage, mail services	3,000.00
Yemen	COMPUTER ENGINEERING WORLD (CEW)	Building and maintenance services	77,300.00
Yemen	COMPUTER ENGINEERING WORLD (CEW)	Distribution equipment	555,096.00
Yemen	COMPUTER ENGINEERING WORLD (CEW)	Material handling machinery	160,954.00
Yemen	COMPUTER ENGINEERING WORLD (CEW)	Transportation, storage, mail services	49,000.00
Yemen	GARMIN YEMEN	Electrical systems components	260,316.72
Yemen	GENERAL SEEDS MULTIPLICATION CORPORATION		583,100.00
Yemen	HUSSEIN BEN HUSSEIN ALHABABI AND BORTHERS		72,800.00
Yemen	HUSSEIN BEN HUSSEIN ALHABABI AND BORTHERS	S (Transportation, storage, mail services	3,600.00
Yemen	JOOD FOR YEMENI HONEY AND BEEKEEPING EQU	IIP Education and training services	13,000.00
Yemen	JOOD FOR YEMENI HONEY AND BEEKEEPING EQU	IIP Farming, fishing equipment	63,135.00
Yemen	KING TRADING & IMPORTING (KTCO)	Medical equipment	80,259.00
Yemen	KING TRADING & IMPORTING (KTCO)	Transportation, storage, mail services	11,045.00
Yemen	NAJEEB AL-MATRI FOR IMPORT	Live plant and animal material	194,805.00
Yemen	NAJEEB AL-MATRI FOR IMPORT	Transportation, storage, mail services	4,995.00
Yemen	SMART POWER COMPANY	Security and safety equipment	86,400.00
Yemen	SMART POWER COMPANY	Transportation, storage, mail services	6,400.00
Yemen	YEMEN ACTION FOR TRADING AND MARKETING	Financial and insurance services	6,225.44
Yemen	YEMEN ACTION FOR TRADING AND MARKETING	Live plant and animal material	191,648.00
Yemen	YEMEN ACTION FOR TRADING AND MARKETING	Transportation, storage, mail services	4,125.00
Zambia			
Zambia	Protea Hotel (Zambia)	Travel, food and lodging	47,518.35 132,382.36
Zambia	STEWARDS GLOBE LTD	Live plant and animal material	· ·
	UNIVERSITY OF ZAMBIA (UNZA)	Engineering and research services	64,229.00
Zimbabwe	AVION INVESTMENTS PRIVATE LIMITED TA	Farming, fishing equipment	37,044.50
Zimbabwe	CONDUIT INVESTMENTS PVT LTD	Farming, fishing, forestry services	42,501.96
Zimbabwe	CROWNE PLAZA MONOMOTAPA	Travel, food and lodging	39,553.32
Zimbabwe	DENBURY TRADING T/A MAJOR FAMILY SAVINGS	Structures, construction components	80,998.00
Zimbabwe	DENBURY TRADING T/A MAJOR FAMILY SAVINGS	Transportation, storage, mail services	7,525.69
Zimbabwe	FORSTER IRRIGATION (PVT) LTD	Farming, fishing, forestry services	177,087.64
Zimbabwe	FORSTER IRRIGATION (PVT) LTD	Power generation machinery	385,807.50
Zimbabwe	GUTU CROSS ROAD (PVT) LTD	Farming, fishing equipment	28,907.56
Zimbabwe	GUTU CROSS ROAD (PVT) LTD	Tools and general machinery	13,350.26
Zimbabwe	GUTU CROSS ROAD (PVT) LTD	Transportation, storage, mail services	5,065.80
Zimbabwe	KLEIN KAROO SEED MARKETING ZIMBABWE P/L	Financial and insurance services	3,810.00
Zimbabwe	KLEIN KAROO SEED MARKETING ZIMBABWE P/L	Live plant and animal material	187,723.00
Zimbabwe	KLEIN KAROO SEED MARKETING ZIMBABWE P/L	Transportation, storage, mail services	14,640.00
Zimbabwe	N RICHARDS & CO MASVINGO (PVT) LTD	Structures, construction components	86,510.40
Zimbabwe	N RICHARDS & CO MASVINGO (PVT) LTD	Transportation, storage, mail services	6,231.14
Zimbabwe	NATIONAL FOODS OPERATIONS LIMITED	Financial and insurance services	2,763.25
Zimbabwe	NATIONAL FOODS OPERATIONS LIMITED	Live plant and animal material	1,105,306.40
Zimbabwe	NATIONAL FOODS OF ENATIONS LIMITED	Transportation, storage, mail services	132,632.00
Zimbabwe	NAYEE BROTHERS PVT LTD	Distribution equipment	30,347.00
Zimbabwe Zimbabwe	NAYEE BROTHERS PVT LTD	Transportation, storage, mail services	1,300.00
Zimbabwe Zimbabwe	NETHERLANDS DEVELOPMENT ORGANIZATION (SI		1,310,502.00
		-	
Zimbabwe	PEDSTOCK INVESTMENTS PVT LTD	Farming, fishing, forestry services	100,249.89
Zimbabwe	PUMP SYSTEMS AFRICA	Farming, fishing, forestry services	365,609.75
Zimbabwe	REDAN PETROLEUM PVT LTD	Fuels and lubricants etc.	65,418.00
Zimbabwe	RUKOVA MANAGEMENT COMPANY	Structures, construction components	21,600.00
Zimbabwe	RUKOVA MANAGEMENT COMPANY	Transportation, storage, mail services	10,000.00
Zimbabwe	SAUNYAMA TRANSPORT PVT LTD T/A ATLAS CRUS		58,850.00
Zimbabwe	SAUNYAMA TRANSPORT PVT LTD T/A ATLAS CRUS		5,350.00
Zimbabwe	SEED CO INTERNATIONAL LIMITED	Live plant and animal material	105,790.00
Zimbabwe	SINET NETWORKING SOLUTIONS (PVT) LTD	Building and maintenance services	114,371.40
Zimbabwe	TRIUM INCORPORATED PVT LTD	Farming, fishing, forestry services	32,620.04
Zimbabwe	TROUTBECK RESORT HOTEL	Travel, food and lodging	37,714.50
Zimbabwe	VERSLAG ENGINEERING PVT LTD	Farming, fishing, forestry services	163,159.17
Zimbabwe	WATERFLO ENGINEERING	Farming, fishing, forestry services	56,561.64
IAEA			
Algeria	United Nations Development Program	Engineering and research services	38,387.47
Argentina	Comision Nacional de Energia Atomica CNEA - Argentii		50,147.64
Argentina	Opyssa Sudamericana SA	Management and admin services	34,153.81
Argentina	United Nations Development Program	Engineering and research services	148,782.83
•	· - · - · · · · · · · · · · · · · ·	3 3	. 10,1 02.00



Amenia Nuclear and Radiation Safety Center of Armenian Nuclear Engineering and research services Australia University of Tasmania Engineering and research services Austria A1 Telekom Austria AG Bullding and maintenance services Austria A1 Telekom Austria AG Engineering and research services Austria A1 Telekom Austria AG Engineering and research services Austria A1 Telekom Austria AG II and communications equipment Austria ACP IT Solutions GmbH Building and maintenance services Austria ACP IT Solutions GmbH Engineering and research services Austria ACP IT Solutions GmbH II and communications equipment Austria ACP IT Solutions GmbH II and communications equipment Austria ACP IT Solutions GmbH II and communications equipment Austria AMEN EXPORT-IMPORT Ges.m.b.H. Bullding and maintenance services Austria AMEX EXPORT-IMPORT Ges.m.b.H. Bullding and maintenance services Austria AMEX EXPORT-IMPORT Ges.m.b.H. Engineering and research services Austria AMEX EXPORT-IMPORT Ges.m.b.H. Engineering and research services Austria AMEX EXPORT-IMPORT Ges.m.b.H. Austria BACHER SYSTEMS EDV GmbH Domestic appliances and electronic Austria BACHER SYSTEMS EDV GmbH Bulling and maintenance services Austria BACHER SYSTEMS EDV GmbH Engineering and research services Austria BACHER SYSTEMS EDV Gmb	s 100,622.97 153,249.80 1,082,400.00 66,859.97 40,583.37 229,589.23 32,327.68
Australia University of Tasmania Engineering and research services Austria A1 Telekom Austria AG Building and maintenance services Austria A1 Telekom Austria AG Engineering and research services Austria A1 Telekom Austria AG Engineering and research services Austria A1 Telekom Austria AG IT and communications equipment Austria ACP IT Solutions GmbH Building and maintenance services Austria ACP IT Solutions GmbH Engineering and research services Austria ACP IT Solutions GmbH Engineering and research services Austria ACP IT Solutions GmbH IT and communications equipment Austria Agilent Technologies Oesterreich GmbH Laboratory and testing equipment Austria American Express Services Europe Limited, Niederlassun Travel, food and lodging Austria AMEX EXPORT-IMPORT Ges.m.b.H. Building and maintenance services Austria AMEX EXPORT-IMPORT Ges.m.b.H. Building and maintenance services Austria AMEX EXPORT-IMPORT Ges.m.b.H. Engineering and research services Austria AMEX EXPORT-IMPORT Ges.m.b.H. Laboratory and testing equipment Austria AMEX EXPORT-IMPORT Ges.m.b.H. Laboratory and testing equipment Austria AMEX EXPORT-IMPORT Ges.m.b.H. Laboratory and testing equipment Austria AMEX EXPORT-IMPORT Ges.m.b.H. Medical equipment Austria AMEX EXPORT-IMPORT Ges.m.b.H. Transportation, storage, mail service Austria ARP GmbH Domestic appliances and electronic Austria ARP GmbH Domestic appliances and electronic Austria Bachers Systems EDV GmbH Building and maintenance services Austria BaChers Systems EDV GmbH Building and maintenance services Austria BaChers Systems EDV GmbH Engineering and research services Austria BaChers Systems EDV GmbH Engineering and research services Austria Bacher GmbH Engineering and research services Austria Bacher GmbH Laboratory and testing equipment Austria Berrhold Technologies GmbH Laboratory and testing equipment Austria Barker Austria GmbH Laboratory and testing equipment Austria CANBERRA PACKARD Central Europe GmbH Power generation machinery CANBERRA PACKARD Central Europe GmbH Transportation machinery C	118,162.00 70,362.31 309,935.99 179,796.34 177,598.09 61,342.31 2,595,184.19 70,303.94 286,708.00 37,243.49 37,037.02 30,210.60 1,825,010.09 71,923.04 es 145,196.11 s 100,622.97 153,249.80 1,082,400.00 66,859.97 40,583.37 229,589.23 32,327.68
Austria A1 Telekom Austria AG Building and maintenance services Austria A1 Telekom Austria AG Engineering and research services Austria A1 Telekom Austria AG Engineering and research services Austria ACP IT Solutions GmbH Building and maintenance services Austria ACP IT Solutions GmbH Building and maintenance services Austria ACP IT Solutions GmbH Engineering and research services Austria ACP IT Solutions GmbH Engineering and research services Austria ACP IT Solutions GmbH IT and communications equipment Austria Agilent Technologies Oesterreich GmbH Laboratory and testing equipment Austria American Express Services Europe Limited, Niederlassun Travel, food and lodging Austria AMEX EXPORT-IMPORT Ges.m.b.H. Building and maintenance services Austria AMEX EXPORT-IMPORT Ges.m.b.H. Engineering and research services Austria AMEX EXPORT-IMPORT Ges.m.b.H. Farming, fishing equipment Austria AMEX EXPORT-IMPORT Ges.m.b.H. Laboratory and testing equipment Austria AMEX EXPORT-IMPORT Ges.m.b.H. Hedical equipment Austria AMEX EXPORT-IMPORT Ges.m.b.H. Medical equipment Austria AMEX EXPORT-IMPORT Ges.m.b.H. Transportation, storage, mail service Austria AMEX EXPORT-IMPORT Ges.m.b.H. Transportation, storage, mail service Austria AUSTRIA AMEX EXPORT-IMPORT Ges.m.b.H. Transportation, storage, mail service Austria Austrian Institute of Technology-AIT Politics and civic affairs services Austria BACHER SYSTEMS EDV GmbH Building and maintenance services Austria BACHER SYSTEMS EDV GmbH Building and maintenance services Austria BACHER SYSTEMS EDV GmbH Engineering and research services Austria BACHER SYSTEMS EDV GmbH Engineering and research services Austria Bachelle GmbH Laboratory and testing equipment Austria Berthol Technologies GmbH Laboratory and testing equipment Austria Bruker Austria GmbH Laboratory and testing equipment Austria CANBERRA PACKARD Central Europe GmbH Laboratory and testing equipment Austria CANBERRA PACKARD Central Europe GmbH Laboratory and testing equipment Austria CANBERRA PACKARD Central Europe GmbH Laboratory a	70,362.31 309,935.99 179,796.34 177,598.09 61,342.31 2,595,184.19 70,303.94 286,708.00 37,243.49 37,037.02 30,210.60 1,825,010.09 77,923.04 es 145,196.11 s 100,622.97 153,249.80 1,082,400.00 66,859.97 40,583.37 229,589.23 32,327.68
Austria A1 Telekom Austria AG Engineering and research services Austria A1 Telekom Austria AG IT and communications equipment Austria ACP IT Solutions GmbH Building and maintenance services Austria ACP IT Solutions GmbH Engineering and research services Austria ACP IT Solutions GmbH Engineering and research services Austria ACP IT Solutions GmbH IT and communications equipment Austria Aglient Technologies Oesterreich GmbH Laboratory and testing equipment Austria American Express Services Europe Limited, Niederlassun Travel, food and lodging Austria AMEX EXPORT-IMPORT Ges.m.b.H. Building and maintenance services Austria AMEX EXPORT-IMPORT Ges.m.b.H. Engineering and research services Austria AMEX EXPORT-IMPORT Ges.m.b.H. Engineering and research services Austria AMEX EXPORT-IMPORT Ges.m.b.H. Farming, fishing equipment Austria AMEX EXPORT-IMPORT Ges.m.b.H. Laboratory and testing equipment Austria AMEX EXPORT-IMPORT Ges.m.b.H. Medical equipment Austria AMEX EXPORT-IMPORT Ges.m.b.H. Medical equipment Austria AMEX EXPORT-IMPORT Ges.m.b.H. Medical equipment Austria AMEX EXPORT-IMPORT Ges.m.b.H. Transportation, storage, mail service Austria ARP GmbH Domestic appliances and electronic Austria ARP GmbH Domestic appliances and electronic Austria Austrian Institute of Technology-AIT Engineering and research services Austria BACHER SYSTEMS EDV GmbH Building and maintenance services Austria BACHER SYSTEMS EDV GmbH Engineering and research services Austria BACHER SYSTEMS EDV GmbH Engineering and research services Austria Bachter GmbH Engineering and research services Austria Bachter GmbH Laboratory and testing equipment Austria Berthold Technologies GmbH Laboratory and testing equipment Austria Berthold Technologies GmbH Laboratory and testing equipment Austria Bruker Austria Group Face Austria Bruker Austria GmbH Laboratory and testing equipment Austria CANBERRA PACKARD Central Europe GmbH Power generation machinery CANBERRA PACKARD Central Europe GmbH Power generation machinery CANBERRA PACKARD Central Europe GmbH Power gen	309,935.99 179,796.34 177,598.09 61,342.31 2,595,184.19 70,303.94 286,708.00 37,243.49 37,037.02 30,210.60 1,825,010.09 71,923.04 es 145,196.11 s 100,622.97 153,249.80 1,082,400.00 66,859.97 40,583.37 229,589.23 32,327.68
Austria AT Telekom Austria AG IT and communications equipment Austria ACP IT Solutions GmbH Building and maintenance services Austria ACP IT Solutions GmbH Engineering and research services Austria ACP IT Solutions GmbH IT and communications equipment Austria Aglient Technologies Oesterreich GmbH IT and communications equipment Austria Aglient Technologies Oesterreich GmbH Laboratory and testing equipment Austria American Express Services Europe Limited, Niederlassun Travel, food and lodging Austria AMEX EXPORT-IMPORT Ges.m.b.H. Building and maintenance services Austria AMEX EXPORT-IMPORT Ges.m.b.H. Engineering and research services Austria AMEX EXPORT-IMPORT Ges.m.b.H. Engineering and research services Austria AMEX EXPORT-IMPORT Ges.m.b.H. Engineering and research services Austria AMEX EXPORT-IMPORT Ges.m.b.H. Laboratory and testing equipment Austria AMEX EXPORT-IMPORT Ges.m.b.H. Medical equipment Austria AMEX EXPORT-IMPORT Ges.m.b.H. Transportation, storage, mail service Austria ARP GmbH Domestic appliances and electronic Austria ARP GmbH Domestic appliances and electronic Austria ARP GmbH Domestic appliances and electronic Austria BACHER SYSTEMS EDV GmbH Building and maintenance services Austria BACHER SYSTEMS EDV GmbH Building and maintenance services Austria BACHER SYSTEMS EDV GmbH Engineering and research services Austria BACHER SYSTEMS EDV GmbH Engineering and research services Austria BACHER SYSTEMS EDV GmbH IT and communications equipment Austria Berthold Technologies GmbH Laboratory and testing equipment Austria Berthold Technologies GmbH Laboratory and testing equipment Austria Berthold Technologies GmbH Laboratory and testing equipment Austria CANBERRA PACKARD Central Europe GmbH Device Services Austria CANBERRA PACKARD Central Europe GmbH Transportation, storage, mail service Austria CANBERRA PACKARD Central Europe GmbH Transportation, storage, mail service Austria CANGA Austria GmbH Management and admintenance services Austria CANON Austria GmbH Management and admintenance services Austria CANON A	179,796.34 177,598.09 61,342.31 2,595,184.19 70,303.94 286,708.00 37,243.49 37,037.02 30,210.60 1,825,010.09 71,923.04 es 145,196.11 s 100,622.97 153,249.80 1,082,400.00 66,859.97 40,583.37 229,589.23 32,327.68
Austria ACP IT Solutions GmbH Engineering and research services Austria ACP IT Solutions GmbH Engineering and research services Austria ACP IT Solutions GmbH IT and communications equipment Austria Aglient Technologies Oesterreich GmbH Laboratory and testing equipment Austria American Express Services Europe Limited, Niederlassun Travel, food and lodging Austria AMEX EXPORT-IMPORT Ges.m.b.H. Building and maintenance services Austria AMEX EXPORT-IMPORT Ges.m.b.H. Engineering and research services Austria AMEX EXPORT-IMPORT Ges.m.b.H. Farming, fishing equipment Austria AMEX EXPORT-IMPORT Ges.m.b.H. Farming, fishing equipment Austria AMEX EXPORT-IMPORT Ges.m.b.H. Laboratory and testing equipment Austria AMEX EXPORT-IMPORT Ges.m.b.H. Medical equipment Austria AMEX EXPORT-IMPORT Ges.m.b.H. Medical equipment Austria AMEX EXPORT-IMPORT Ges.m.b.H. Transportation, storage, mail service Austria ARP GmbH Domestic appliances and electronic Austria ARP GmbH Domestic appliances and electronic Austria Austrian institute of Technology-AIT Engineering and research services Austria BACHER SYSTEMS EDV GmbH Building and maintenance services Austria BACHER SYSTEMS EDV GmbH Building and maintenance services Austria BACHER SYSTEMS EDV GmbH Engineering and research services Austria BACHER SYSTEMS EDV GmbH Engineering and research services Austria Bacher Systems EDV GmbH IT and communications equipment Austria Bacher GmbH IT and communications equipment Austria Bacher GmbH Engineering and research services Austria Bacher GmbH Laboratory and testing equipment Austria Bruker Austria GmbH Laboratory and testing equipment Austria CANBERRA PACKARD Central Europe GmbH Building and maintenance services Austria CANBERRA PACKARD Central Europe GmbH Transportation, storage, mail service Austria CANBERRA PACKARD Central Europe GmbH Transportation, storage, mail service Austria CANBERRA PACKARD Central Europe GmbH Transportation, storage, mail service CANGOM a+d IT Solutions GmbH Management and admin services Austria CANON Austria GmbH Management	177,598.09 61,342.31 2,595,184.19 70,303.94 286,708.00 37,243.49 37,037.02 30,210.60 1,825,010.09 71,923.04 es 145,196.11 s 100,622.97 153,249.80 1,082,400.00 66,859.97 40,583.37 229,589.23 32,327.68
Austria ACP IT Solutions GmbH Engineering and research services Austria ACP IT Solutions GmbH IT and communications equipment Austria Agilent Technologies Desterreich GmbH Laboratory and testing equipment Austria American Express Services Europe Limited, Niederlassun Travel, food and lodging Austria AMEX EXPORT-IMPORT Ges.m.b.H. Building and maintenance services Austria AMEX EXPORT-IMPORT Ges.m.b.H. Engineering and research services Austria AMEX EXPORT-IMPORT Ges.m.b.H. Farming, fishing equipment Austria AMEX EXPORT-IMPORT Ges.m.b.H. Farming, fishing equipment Austria AMEX EXPORT-IMPORT Ges.m.b.H. Laboratory and testing equipment Austria AMEX EXPORT-IMPORT Ges.m.b.H. Medical equipment Austria AMEX EXPORT-IMPORT Ges.m.b.H. Transportation, storage, mail service Austria AMEX EXPORT-IMPORT Ges.m.b.H. Domestic appliances and electronic Austria ARP GmbH Domestic appliances and electronic Austria Austrian Institute of Technology-AIT Politics and civic affairs services Austria BACHER SYSTEMS EDV GmbH Building and maintenance services Austria BACHER SYSTEMS EDV GmbH Building and maintenance services Austria BACHER SYSTEMS EDV GmbH Engineering and research services Austria BACHER SYSTEMS EDV GmbH Engineering and research services Austria BACHER SYSTEMS EDV GmbH Engineering and research services Austria Bacher GmbH Engineering and research services Austria Berthold Technologies GmbH Laboratory and testing equipment Austria Berthold Technologies GmbH Laboratory and testing equipment Austria CANBERRA PACKARD Central Europe GmbH Public sector related services Austria CANBERRA PACKARD Central Europe GmbH Laboratory and testing equipment Austria CANBERRA PACKARD Central Europe GmbH Power generation machinery CANBERRA PACKARD Central Europe GmbH Transportation, storage, mail services Austria CANON Austria GmbH Building and maintenance services Austria CANON Austria GmbH Building and maintenance services Austria CANON Austria GmbH Building and maintenance services Austria CANON Austria GmbH Ganon Management and admin services Au	61,342.31 2,595,184.19 70,303.94 286,708.00 37,243.49 37,037.02 30,210.60 1,825,010.09 71,923.04 es 145,196.11 s 100,622.97 153,249.80 1,082,400.00 66,859.97 40,583.37 229,589.23 32,327.68
Austria ACP IT Solutions GmbH IT and communications equipment Austria Agilent Technologies Desterreich GmbH Laboratory and testing equipment Austria American Express Services Europe Limited, Niederlassun Travel, food and lodging Austria AMEX EXPORT-IMPORT Ges.m.b.H. Building and maintenance services Austria AMEX EXPORT-IMPORT Ges.m.b.H. Engineering and research services Austria AMEX EXPORT-IMPORT Ges.m.b.H. Engineering and research services Austria AMEX EXPORT-IMPORT Ges.m.b.H. Farming, fishing equipment Austria AMEX EXPORT-IMPORT Ges.m.b.H. Laboratory and testing equipment Austria AMEX EXPORT-IMPORT Ges.m.b.H. Medical equipment Austria AMEX EXPORT-IMPORT Ges.m.b.H. Transportation, storage, mail service Austria ARP GmbH Domestic appliances and electronic Austria Austrian institute of Technology-AIT Engineering and research services Austria Austrian institute of Technology AIT Politics and civic affairs services Austria BACHER SYSTEMS EDV GmbH Building and maintenance services Austria BACHER SYSTEMS EDV GmbH Engineering and research services Austria BACHER SYSTEMS EDV GmbH Engineering and research services Austria Bacher GmbH IT and communications equipment Austria Berthold Technologies GmbH Engineering and research services Austria Berthold Technologies GmbH Laboratory and testing equipment Austria Berthold Technologies GmbH Laboratory and testing equipment Austria Bruker Austria GmbH Laboratory and testing equipment Austria CANBERRA PACKARD Central Europe GmbH Building and maintenance services Austria CANBERRA PACKARD Central Europe GmbH Transportation, storage, mail service Austria CANCOM a+d IT Solutions GmbH Transportation, storage, mail services Austria CANON Austria GmbH Management and admin services Austria CANON Austria Gmb	2,595,184.19 70,303.94 286,708.00 37,243.49 37,037.02 30,210.60 1,825,010.09 71,923.04 es 145,196.11 s 100,622.97 153,249.80 1,082,400.00 66,859.97 40,583.37 229,589.23 32,327.68
Austria Agilent Technologies Oesterreich GmbH Laboratory and testing equipment Austria American Express Services Europe Limited, Niederlassun Travel, food and lodging AMEX EXPORT-IMPORT Ges.m.b.H. Building and maintenance services Austria AMEX EXPORT-IMPORT Ges.m.b.H. Engineering and research services Austria AMEX EXPORT-IMPORT Ges.m.b.H. Farming, fishing equipment Austria AMEX EXPORT-IMPORT Ges.m.b.H. Laboratory and testing equipment Austria AMEX EXPORT-IMPORT Ges.m.b.H. Medical equipment Austria AMEX EXPORT-IMPORT Ges.m.b.H. Medical equipment Austria AMEX EXPORT-IMPORT Ges.m.b.H. Transportation, storage, mail service Austria AMEX EXPORT-IMPORT Ges.m.b.H. Transportation, storage, mail service Austria ARP GmbH Domestic appliances and electronic Austria Austrian Institute of Technology-AIT Engineering and research services Austria BACHER SYSTEMS EDV GmbH Building and maintenance services Austria BACHER SYSTEMS EDV GmbH Building and maintenance services Austria BACHER SYSTEMS EDV GmbH Engineering and research services Austria Bacher GmbH IT and communications equipment Austria Berthold Technologies GmbH Laboratory and testing equipment Austria Berthold Technologies GmbH Laboratory and testing equipment Austria Bruker Austria GmbH Laboratory and testing equipment Austria CANBERRA PACKARD Central Europe GmbH Building and maintenance services Austria CANBERRA PACKARD Central Europe GmbH Transportation, storage, mail service Austria CANBERRA PACKARD Central Europe GmbH Transportation, storage, mail services Austria CANBERRA PACKARD Central Europe GmbH Transportation, storage, mail services Austria CANON Austria GmbH Building and maintenance services Austria	70,303.94 286,708.00 37,243.49 37,037.02 30,210.60 1,825,010.09 71,923.04 es 145,196.11 s 100,622.97 153,249.80 1,082,400.00 66,859.97 40,583.37 229,589.23 32,327.68
Austria American Express Services Europe Limited, Niederlassun Travel, food and lodging Austria AMEX EXPORT-IMPORT Ges.m.b.H. Building and maintenance services Austria AMEX EXPORT-IMPORT Ges.m.b.H. Engineering and research services Austria AMEX EXPORT-IMPORT Ges.m.b.H. Farming, fishing equipment Austria AMEX EXPORT-IMPORT Ges.m.b.H. Laboratory and testing equipment Austria AMEX EXPORT-IMPORT Ges.m.b.H. Medical equipment Austria AMEX EXPORT-IMPORT Ges.m.b.H. Medical equipment Austria AMEX EXPORT-IMPORT Ges.m.b.H. Transportation, storage, mail service Austria AMEX EXPORT-IMPORT Ges.m.b.H. Transportation, storage, mail service Austria AMEX EXPORT-IMPORT Ges.m.b.H. Transportation, storage, mail service Austria ARP GmbH Domestic appliances and electronic Austria Austrian Institute of Technology-AIT Engineering and research services Austria Austrian Institute of Technology AIT Politics and civic affairs services Austria BACHER SYSTEMS EDV GmbH Building and maintenance services Austria BACHER SYSTEMS EDV GmbH Engineering and research services Austria BACHER SYSTEMS EDV GmbH Engineering and research services Austria BACHER SYSTEMS EDV GmbH IT and communications equipment Austria Bachette GmbH IT and communications equipment Austria Berthold Technologies GmbH Laboratory and testing equipment Austria Berthold Technologies GmbH Laboratory and testing equipment Austria Bruker Austria GmbH Laboratory and testing equipment Austria CANBERRA PACKARD Central Europe GmbH Building and maintenance services Austria CANBERRA PACKARD Central Europe GmbH Laboratory and testing equipment Austria CANBERRA PACKARD Central Europe GmbH Transportation, storage, mail service Austria CANON Austria GmbH Building and maintenance services Austria CANON Austria GmbH Building and maintenance services Austria CANON Austria GmbH Guiding and maintenance services Austria CANON Austria GmbH Building and maintenance services Austria CANON Austria GmbH Office equipment Austria Building and maintenance services	286,708.00 37,243.49 37,037.02 30,210.60 1,825,010.09 71,923.04 es 145,196.11 s 100,622.97 153,249.80 1,082,400.00 66,859.97 40,583.37 229,589.23 32,327.68
Austria AMEX EXPORT-IMPORT Ges.m.b.H. Engineering and research services Austria AMEX EXPORT-IMPORT Ges.m.b.H. Engineering and research services Austria AMEX EXPORT-IMPORT Ges.m.b.H. Farming, fishing equipment Austria AMEX EXPORT-IMPORT Ges.m.b.H. Laboratory and testing equipment Austria AMEX EXPORT-IMPORT Ges.m.b.H. Laboratory and testing equipment Austria AMEX EXPORT-IMPORT Ges.m.b.H. Medical equipment Austria AMEX EXPORT-IMPORT Ges.m.b.H. Transportation, storage, mail service Austria ARP GmbH Domestic appliances and electronic Austria Austrian Institute of Technology-AIT Engineering and research services Austria Austrian Institute of Technology AIT Politics and civic affairs services Austria BACHER SYSTEMS EDV GmbH Building and maintenance services Austria BACHER SYSTEMS EDV GmbH Engineering and research services Austria BACHER SYSTEMS EDV GmbH Engineering and research services Austria Bachter Systems EDV GmbH IT and communications equipment Austria Bachte GmbH Engineering and research services Austria Bechtle GmbH IT and communications equipment Austria Berthol Technologies GmbH Laboratory and testing equipment Austria Bruker Austria GmbH Laboratory and testing equipment Austria CQUENCE GmbH Dublic sector related services Austria CANBERRA PACKARD Central Europe GmbH Building and maintenance services Austria CANBERRA PACKARD Central Europe GmbH Laboratory and testing equipment Austria CANBERRA PACKARD Central Europe GmbH Transportation, storage, mail service Austria CANON Austria GmbH Building and maintenance services Austria CANON Austria GmbH Building and maintenance services Austria CANON Austria GmbH Building and maintenance services Austria CANON Austria GmbH Grieve Quipment Austria CANON Austria GmbH Grieve	37,243.49 37,037.02 30,210.60 1,825,010.09 71,923.04 es 145,196.11 s 100,622.97 153,249.80 1,082,400.00 66,859.97 40,583.37 229,589.23 32,327.68
Austria AMEX EXPORT-IMPORT Ges.m.b.H. Engineering and research services Austria AMEX EXPORT-IMPORT Ges.m.b.H. Farming, fishing equipment Austria AMEX EXPORT-IMPORT Ges.m.b.H. Laboratory and testing equipment Austria AMEX EXPORT-IMPORT Ges.m.b.H. Medical equipment Austria AMEX EXPORT-IMPORT Ges.m.b.H. Medical equipment Austria AMEX EXPORT-IMPORT Ges.m.b.H. Transportation, storage, mail service Austria ARP GmbH Domestic appliances and electronic. Austria Austrian Institute of Technology-AIT Engineering and research services Austria Austrian Institute of Technology-AIT Politics and civic affairs services Austria BACHER SYSTEMS EDV GmbH Building and maintenance services Austria BACHER SYSTEMS EDV GmbH Engineering and research services Austria BACHER SYSTEMS EDV GmbH Engineering and research services Austria BacHER SYSTEMS EDV GmbH Engineering and research services Austria BacHER SYSTEMS EDV GmbH Engineering and research services Austria BacHER GmbH Engineering and research services Austria BacHI GmbH Engineering and research services Austria Bachtle GmbH Laboratory and testing equipment Austria Berthold Technologies GmbH Laboratory and testing equipment Austria CANBERRA PACKARD Central Europe GmbH Building and maintenance services Austria CANBERRA PACKARD Central Europe GmbH Device generation machinery Austria CANBERRA PACKARD Central Europe GmbH Power generation machinery Austria CANBERRA PACKARD Central Europe GmbH Transportation, storage, mail service Austria CANON Austria GmbH Building and maintenance services Austria CANON Austria GmbH Management and admin servic	37,037.02 30,210.60 1,825,010.09 71,923.04 es 145,196.11 s 100,622.97 153,249.80 1,082,400.00 66,859.97 40,583.37 229,589.23 32,327.68
Austria AMEX EXPORT-IMPORT Ges.m.b.H. Farming, fishing equipment Austria AMEX EXPORT-IMPORT Ges.m.b.H. Laboratory and testing equipment Austria AMEX EXPORT-IMPORT Ges.m.b.H. Medical equipment Austria AMEX EXPORT-IMPORT Ges.m.b.H. Medical equipment Austria AMEX EXPORT-IMPORT Ges.m.b.H. Transportation, storage, mail service Austria AMEX EXPORT-IMPORT Ges.m.b.H. Transportation, storage, mail service Austria ARP GmbH Domestic appliances and electronic Austria Austrian Institute of Technology-AIT Engineering and research services Austria Austrian Institute of Technology AIT Politics and civic affairs services Austria BACHER SYSTEMS EDV GmbH Building and maintenance services Austria BACHER SYSTEMS EDV GmbH Engineering and research services Austria BACHER SYSTEMS EDV GmbH IT and communications equipment Austria Bacher SYSTEMS EDV GmbH Engineering and research services Austria Bacher SYSTEMS EDV GmbH IT and communications equipment Austria Berthold Technologies GmbH It and communications equipment Austria Berthold Technologies GmbH Laboratory and testing equipment Austria Bruker Austria GmbH Laboratory and testing equipment Austria CANBERRA PACKARD Central Europe GmbH Building and maintenance services Austria CANBERRA PACKARD Central Europe GmbH Laboratory and testing equipment Austria CANBERRA PACKARD Central Europe GmbH Transportation, storage, mail service Austria CANBERRA PACKARD Central Europe GmbH Transportation, storage, mail service Austria CANCOM a+d IT Solutions GmbH IT and communications equipment Austria CANON Austria GmbH Building and maintenance services Austria CANON Austria GmbH Management and admin services Austria CANON Austria GmbH Management and admin services Austria CANON Austria GmbH Management and admin services	30,210.60 1,825,010.09 71,923.04 es 145,196.11 s 100,622.97 153,249.80 1,082,400.00 66,859.97 40,583.37 229,589.23 32,327.68
Austria AMEX EXPORT-IMPORT Ges.m.b.H. Laboratory and testing equipment Austria AMEX EXPORT-IMPORT Ges.m.b.H. Medical equipment Austria AMEX EXPORT-IMPORT Ges.m.b.H. Transportation, storage, mail service Austria ARP GmbH Domestic appliances and electronic Austria Austrian Institute of Technology-AIT Engineering and research services Austria Austrian Institute of Technology AIT Politics and civic affairs services Austria BACHER SYSTEMS EDV GmbH Building and maintenance services Austria BACHER SYSTEMS EDV GmbH Engineering and research services Austria BACHER SYSTEMS EDV GmbH Engineering and research services Austria BACHER SYSTEMS EDV GmbH Engineering and research services Austria BACHER SYSTEMS EDV GmbH IT and communications equipment BACHER SYSTEMS EDV GmbH Engineering and research services Austria Bechtle GmbH IT and communications equipment Austria Berthold Technologies GmbH Laboratory and testing equipment Austria Berthold Technologies GmbH Laboratory and testing equipment Austria Bruker Austria GmbH Laboratory and testing equipment Austria CYQUENCE GmbH Public sector related services Austria CANBERRA PACKARD Central Europe GmbH Building and maintenance services Austria CANBERRA PACKARD Central Europe GmbH Dower generation machinery Austria CANBERRA PACKARD Central Europe GmbH Power generation machinery Austria CANBERRA PACKARD Central Europe GmbH Transportation, storage, mail service Austria CANCOM a+d IT Solutions GmbH IT and communications equipment Austria CANON Austria GmbH Management and admin services Austria CANON Austria GmbH Building and maintenance services Austria CANON Austria GmbH Building and maintenance services Austria CANON Austria GmbH Building and maintenance services	1,825,010.09 71,923.04 es 145,196.11 s 100,622.97 153,249.80 1,082,400.00 66,859.97 40,583.37 229,589.23 32,327.68
Austria AMEX EXPORT-IMPORT Ges.m.b.H. Medical equipment Austria AMEX EXPORT-IMPORT Ges.m.b.H. Transportation, storage, mail service Austria ARP GmbH Domestic appliances and electronics Austria Austrian Institute of Technology-AIT Engineering and research services Austria Austrian Institute of Technology AIT Politics and civic affairs services Austria BACHER SYSTEMS EDV GmbH Building and maintenance services Austria BACHER SYSTEMS EDV GmbH Engineering and research services Austria BACHER SYSTEMS EDV GmbH Engineering and research services Austria BACHER SYSTEMS EDV GmbH Engineering and research services Austria BACHER SYSTEMS EDV GmbH IT and communications equipment Austria Beethle GmbH Engineering and research services Austria Berthold Technologies GmbH Laboratory and testing equipment Austria Berthold Technologies GmbH Laboratory and testing equipment Austria Bruker Austria GmbH Laboratory and testing equipment Austria CAUBERRA PACKARD Central Europe GmbH Building and maintenance services Austria CANBERRA PACKARD Central Europe GmbH Laboratory and testing equipment Austria CANBERRA PACKARD Central Europe GmbH Power generation machinery Austria CANBERRA PACKARD Central Europe GmbH Transportation, storage, mail service Austria CANCOM a+d IT Solutions GmbH IT and communications equipment Austria CANCON Austria GmbH Building and maintenance services Austria CANON Austria GmbH Management and admin services Austria CANON Austria GmbH Management and admin services Austria CANON Austria GmbH Office equipment Austria CANON Austria GmbH Office equipment	71,923.04 es 145,196.11 s 100,622.97 153,249.80 1,082,400.00 66,859.97 40,583.37 229,589.23 32,327.68
Austria AMEX EXPORT-IMPORT Ges.m.b.H. Transportation, storage, mail service Austria ARP GmbH Domestic appliances and electronic Austria Austrian Institute of Technology-AIT Engineering and research services Austria Austrian Institute of Technology AIT Politics and civic affairs services Austria BACHER SYSTEMS EDV GmbH Building and maintenance services Austria BACHER SYSTEMS EDV GmbH Engineering and research services Austria BACHER SYSTEMS EDV GmbH Engineering and research services Austria BACHER SYSTEMS EDV GmbH Engineering and research services Austria Bachtle GmbH Engineering and research services Austria Bechtle GmbH IT and communications equipment Austria Berthold Technologies GmbH Laboratory and testing equipment Austria Bruker Austria GmbH Laboratory and testing equipment Austria Bruker Austria GmbH Laboratory and testing equipment Austria C'QUENCE GmbH Public sector related services Austria CANBERRA PACKARD Central Europe GmbH Building and maintenance services Austria CANBERRA PACKARD Central Europe GmbH Laboratory and testing equipment Austria CANBERRA PACKARD Central Europe GmbH Power generation machinery Austria CANBERRA PACKARD Central Europe GmbH Transportation, storage, mail service Austria CANCOM a+d IT Solutions GmbH IT and communications equipment Austria CANON Austria GmbH Building and maintenance services Austria CANON Austria GmbH Management and admin services Austria CANON Austria GmbH Management and admin services Austria CANON Austria GmbH Office equipment Austria CANON Austria GmbH Building and maintenance services Austria CANON Office equipment Austria Gandh Building and maintenance services Austria CANON Office equipment Austria Gandh Building and maintenance services	es 145,196.11 s 100,622.97 153,249.80 1,082,400.00 66,859.97 40,583.37 229,589.23 32,327.68
Austria ARP GmbH Domestic appliances and electronice Austria Austrian Institute of Technology-AIT Engineering and research services Austria Austrian Institute of Technology AIT Politics and civic affairs services Austria BACHER SYSTEMS EDV GmbH Building and maintenance services Austria BACHER SYSTEMS EDV GmbH Engineering and research services Austria BACHER SYSTEMS EDV GmbH Engineering and research services Austria BACHER SYSTEMS EDV GmbH IT and communications equipment Austria Base-IT GmbH Engineering and research services Austria Bechtle GmbH IT and communications equipment Austria Berthold Technologies GmbH Laboratory and testing equipment Austria Bruker Austria GmbH Laboratory and testing equipment Austria Bruker Austria GmbH Laboratory and testing equipment Austria C'QUENCE GmbH Public sector related services Austria CANBERRA PACKARD Central Europe GmbH Building and maintenance services Austria CANBERRA PACKARD Central Europe GmbH Laboratory and testing equipment Austria CANBERRA PACKARD Central Europe GmbH Power generation machinery Austria CANBERRA PACKARD Central Europe GmbH Transportation, storage, mail service Austria CANCOM a+d IT Solutions GmbH IT and communications equipment Austria CANCOM a+d IT Solutions GmbH Building and maintenance services Austria CANON Austria GmbH Management and admin services Austria CANON Austria GmbH Management and admin services Austria CANON Austria GmbH Office equipment Austria CANON Austria GmbH Building and maintenance services	s 100,622.97 153,249.80 1,082,400.00 66,859.97 40,583.37 229,589.23 32,327.68
Austria Austria Institute of Technology-AIT Engineering and research services Austria Austrian Institute of Technology AIT Politics and civic affairs services Austria BACHER SYSTEMS EDV GmbH Building and maintenance services Austria BACHER SYSTEMS EDV GmbH Engineering and research services Austria BACHER SYSTEMS EDV GmbH Engineering and research services Austria BACHER SYSTEMS EDV GmbH IT and communications equipment Austria Base-IT GmbH Engineering and research services Austria Bechtle GmbH IT and communications equipment Austria Berthold Technologies GmbH Laboratory and testing equipment Austria Bruker Austria GmbH Laboratory and testing equipment Austria C'QUENCE GmbH Public sector related services Austria CANBERRA PACKARD Central Europe GmbH Building and maintenance services Austria CANBERRA PACKARD Central Europe GmbH Laboratory and testing equipment Austria CANBERRA PACKARD Central Europe GmbH Power generation machinery Austria CANBERRA PACKARD Central Europe GmbH Power generation machinery Austria CANCOM a+d IT Solutions GmbH Transportation, storage, mail service Austria CANON Austria GmbH Building and maintenance services Austria CANON Austria GmbH Building and maintenance services Austria CANON Austria GmbH Management and admin services Austria CANON Austria GmbH Office equipment Austria CANON Austria GmbH Office equipment	153,249.80 1,082,400.00 66,859.97 40,583.37 229,589.23 32,327.68
Austria Austria BACHER SYSTEMS EDV GmbH Building and maintenance services Austria BACHER SYSTEMS EDV GmbH Engineering and research services Austria BACHER SYSTEMS EDV GmbH Engineering and research services Austria BACHER SYSTEMS EDV GmbH IT and communications equipment Austria Bac+IT GmbH Engineering and research services Austria Bechtle GmbH IT and communications equipment Austria Berthold Technologies GmbH Laboratory and testing equipment Austria Bruker Austria GmbH Laboratory and testing equipment Austria C'QUENCE GmbH Public sector related services Austria CANBERRA PACKARD Central Europe GmbH Building and maintenance services Austria CANBERRA PACKARD Central Europe GmbH Laboratory and testing equipment Austria CANBERRA PACKARD Central Europe GmbH Power generation machinery Austria CANBERRA PACKARD Central Europe GmbH Power generation machinery Austria CANBERRA PACKARD Central Europe GmbH Transportation, storage, mail service Austria CANCOM a+d IT Solutions GmbH IT and communications equipment Austria CANON Austria GmbH Building and maintenance services Austria CANON Austria GmbH Management and admin services Austria CANON Austria GmbH Office equipment Austria CANON Austria GmbH Office equipment Austria CANON Austria GmbH Building and maintenance services	1,082,400.00 66,859.97 40,583.37 229,589.23 32,327.68
Austria BACHER SYSTEMS EDV GmbH Engineering and research services Austria BACHER SYSTEMS EDV GmbH Engineering and research services Austria BACHER SYSTEMS EDV GmbH IT and communications equipment Austria Base-IT GmbH Engineering and research services Austria Bechtle GmbH IT and communications equipment Austria Berthold Technologies GmbH Laboratory and testing equipment Austria Bruker Austria GmbH Laboratory and testing equipment Austria C'QUENCE GmbH Public sector related services Austria CANBERRA PACKARD Central Europe GmbH Building and maintenance services Austria CANBERRA PACKARD Central Europe GmbH Laboratory and testing equipment Austria CANBERRA PACKARD Central Europe GmbH Dever generation machinery Austria CANBERRA PACKARD Central Europe GmbH Power generation machinery Austria CANCOM a+d IT Solutions GmbH Transportation, storage, mail service Austria CANON Austria GmbH Building and maintenance services Austria CANON Austria GmbH Management and admin services Austria CANON Austria GmbH Management and admin services Austria CANON Austria GmbH Office equipment Austria CANON Austria GmbH Building and maintenance services	66,859.97 40,583.37 229,589.23 32,327.68
Austria BACHER SYSTEMS EDV GmbH Engineering and research services Austria BACHER SYSTEMS EDV GmbH IT and communications equipment Austria Base-IT GmbH Engineering and research services Austria Bechtle GmbH IT and communications equipment Austria Berthold Technologies GmbH Laboratory and testing equipment Austria Bruker Austria GmbH Laboratory and testing equipment Austria C'QUENCE GmbH Public sector related services Austria CANBERRA PACKARD Central Europe GmbH Building and maintenance services Austria CANBERRA PACKARD Central Europe GmbH Laboratory and testing equipment Austria CANBERRA PACKARD Central Europe GmbH Dewer generation machinery Austria CANBERRA PACKARD Central Europe GmbH Power generation machinery Austria CANBERRA PACKARD Central Europe GmbH Transportation, storage, mail service Austria CANCOM a+d IT Solutions GmbH IT and communications equipment Austria CANON Austria GmbH Building and maintenance services Austria CANON Austria GmbH Management and admin services Austria CANON Austria GmbH Office equipment Austria CANON Austria GmbH Building and maintenance services	40,583.37 229,589.23 32,327.68
Austria BACHER SYSTEMS EDV GmbH IT and communications equipment Austria Base-IT GmbH Engineering and research services Austria Bechtle GmbH IT and communications equipment Austria Berthold Technologies GmbH Laboratory and testing equipment Austria Bruker Austria GmbH Laboratory and testing equipment Austria C'QUENCE GmbH Public sector related services Austria CANBERRA PACKARD Central Europe GmbH Building and maintenance services Austria CANBERRA PACKARD Central Europe GmbH Laboratory and testing equipment Austria CANBERRA PACKARD Central Europe GmbH Dewer generation machinery Austria CANBERRA PACKARD Central Europe GmbH Power generation machinery Austria CANBERRA PACKARD Central Europe GmbH Transportation, storage, mail service Austria CANCOM a+d IT Solutions GmbH IT and communications equipment CANCOM Austria GmbH Building and maintenance services Austria CANON Austria GmbH Management and admin services Austria CANON Austria GmbH Office equipment Austria CANON Austria GmbH Building and maintenance services Austria CANON Austria GmbH Building and maintenance services Austria CANON Austria GmbH Building and maintenance services	229,589.23 32,327.68
Austria Base-IT GmbH Engineering and research services Austria Bechtle GmbH IT and communications equipment Austria Berthold Technologies GmbH Laboratory and testing equipment Austria Bruker Austria GmbH Laboratory and testing equipment Austria C'QUENCE GmbH Public sector related services Austria CANBERRA PACKARD Central Europe GmbH Building and maintenance services Austria CANBERRA PACKARD Central Europe GmbH Laboratory and testing equipment Austria CANBERRA PACKARD Central Europe GmbH Laboratory and testing equipment Austria CANBERRA PACKARD Central Europe GmbH Power generation machinery Austria CANBERRA PACKARD Central Europe GmbH Transportation, storage, mail service Austria CANCOM a+d IT Solutions GmbH IT and communications equipment Austria CANON Austria GmbH Building and maintenance services Austria CANON Austria GmbH Management and admin services Austria CANON Austria GmbH Office equipment Austria CANON Austria GmbH Office equipment	32,327.68
Austria Bechtle GmbH IT and communications equipment Austria Berthold Technologies GmbH Laboratory and testing equipment Austria Bruker Austria GmbH Laboratory and testing equipment Austria C'QUENCE GmbH Public sector related services Austria CANBERRA PACKARD Central Europe GmbH Building and maintenance services Austria CANBERRA PACKARD Central Europe GmbH Laboratory and testing equipment Austria CANBERRA PACKARD Central Europe GmbH Power generation machinery Austria CANBERRA PACKARD Central Europe GmbH Power generation machinery Austria CANCOM a+d IT Solutions GmbH Transportation, storage, mail service Austria CANCOM a+d IT Solutions GmbH Building and maintenance services Austria CANON Austria GmbH Building and maintenance services Austria CANON Austria GmbH Office equipment Austria CANON Austria GmbH Office equipment Austria CANON Austria GmbH Office equipment Austria CANON Austria GmbH Building and maintenance services	
Austria Berthold Technologies GmbH Laboratory and testing equipment Austria Bruker Austria GmbH Laboratory and testing equipment Austria C'QUENCE GmbH Public sector related services Austria CANBERRA PACKARD Central Europe GmbH Building and maintenance services Austria CANBERRA PACKARD Central Europe GmbH Laboratory and testing equipment Austria CANBERRA PACKARD Central Europe GmbH Power generation machinery Austria CANBERRA PACKARD Central Europe GmbH Power generation machinery Austria CANCOM a+d IT Solutions GmbH Transportation, storage, mail service Austria CANCOM a+d IT Solutions GmbH IT and communications equipment Austria CANON Austria GmbH Building and maintenance services Austria CANON Austria GmbH Office equipment Austria CANON Austria GmbH Office equipment Austria CANON Austria GmbH Office equipment Austria Caverion Österreich GmbH Building and maintenance services	
Austria Bruker Austria GmbH Laboratory and testing equipment Austria C'QUENCE GmbH Public sector related services Austria CANBERRA PACKARD Central Europe GmbH Building and maintenance services Austria CANBERRA PACKARD Central Europe GmbH Laboratory and testing equipment Austria CANBERRA PACKARD Central Europe GmbH Power generation machinery Austria CANBERRA PACKARD Central Europe GmbH Transportation, storage, mail service Austria CANCOM a+d IT Solutions GmbH IT and communications equipment Austria CANCOM aventia GmbH Building and maintenance services Austria CANON Austria GmbH Management and admin services Austria CANON Austria GmbH Office equipment Austria CANON Austria GmbH Office equipment CANON Austria GmbH Building and maintenance services Austria CANON Austria GmbH Office equipment Austria Caverion Österreich GmbH Building and maintenance services	379,834.91
Austria C'QUENCE GmbH Public sector related services Austria CANBERRA PACKARD Central Europe GmbH Building and maintenance services Austria CANBERRA PACKARD Central Europe GmbH Laboratory and testing equipment Austria CANBERRA PACKARD Central Europe GmbH Power generation machinery Austria CANBERRA PACKARD Central Europe GmbH Transportation, storage, mail service Austria CANCOM a+d IT Solutions GmbH IT and communications equipment Austria CANON Austria GmbH Building and maintenance services Austria CANON Austria GmbH Management and admin services Austria CANON Austria GmbH Office equipment Austria CANON Austria GmbH Building and maintenance services Austria CANON Serreich GmbH Building and maintenance services	205,509.61
Austria CANBERRA PACKARD Central Europe GmbH Building and maintenance services Austria CANBERRA PACKARD Central Europe GmbH Laboratory and testing equipment Austria CANBERRA PACKARD Central Europe GmbH Power generation machinery Austria CANBERRA PACKARD Central Europe GmbH Transportation, storage, mail service Austria CANCOM a+d IT Solutions GmbH IT and communications equipment CANON Austria GmbH Building and maintenance services Austria CANON Austria GmbH Management and admin services Austria CANON Austria GmbH Office equipment Austria Caverion Österreich GmbH Building and maintenance services	81,180.00
Austria CANBERRA PACKARD Central Europe GmbH Laboratory and testing equipment Austria CANBERRA PACKARD Central Europe GmbH Power generation machinery Austria CANBERRA PACKARD Central Europe GmbH Transportation, storage, mail service Austria CANCOM a+d IT Solutions GmbH IT and communications equipment Austria CANON Austria GmbH Building and maintenance services Austria CANON Austria GmbH Management and admin services Austria CANON Austria GmbH Office equipment Austria CANON Austria GmbH Building and maintenance services CANON Austria GmbH Office equipment Austria Caverion Österreich GmbH Building and maintenance services	41,294.91
Austria CANBERRA PACKARD Central Europe GmbH Laboratory and testing equipment Austria CANBERRA PACKARD Central Europe GmbH Power generation machinery Austria CANBERRA PACKARD Central Europe GmbH Transportation, storage, mail service Austria CANCOM a+d IT Solutions GmbH IT and communications equipment Austria CANON Austria GmbH Building and maintenance services Austria CANON Austria GmbH Management and admin services Austria CANON Austria GmbH Office equipment Austria Caverion Österreich GmbH Building and maintenance services	93,708.78
Austria CANBERRA PACKARD Central Europe GmbH Power generation machinery Austria CANBERRA PACKARD Central Europe GmbH Transportation, storage, mail service Austria CANCOM a+d IT Solutions GmbH IT and communications equipment Austria CANON Austria GmbH Building and maintenance services Austria CANON Austria GmbH Management and admin services Austria CANON Austria GmbH Office equipment Austria Caverion Österreich GmbH Building and maintenance services	252,253.32
Austria CANBERRA PACKARD Central Europe GmbH Transportation, storage, mail service Austria CANCOM a+d IT Solutions GmbH IT and communications equipment Austria CANON Austria GmbH Building and maintenance services Austria CANON Austria GmbH Management and admin services Austria CANON Austria GmbH Office equipment Austria Caverion Österreich GmbH Building and maintenance services	33,359.57
Austria CANCOM a+d IT Solutions GmbH IT and communications equipment Austria CANON Austria GmbH Building and maintenance services Austria CANON Austria GmbH Management and admin services Austria CANON Austria GmbH Office equipment Austria Caverion Österreich GmbH Building and maintenance services	
Austria CANON Austria GmbH Building and maintenance services Austria CANON Austria GmbH Management and admin services Austria CANON Austria GmbH Office equipment Austria Caverion Österreich GmbH Building and maintenance services	87,719.63
Austria CANON Austria GmbH Management and admin services Austria CANON Austria GmbH Office equipment Austria Caverion Österreich GmbH Building and maintenance services	37,027.10
Austria CANON Austria GmbH Office equipment Austria Caverion Österreich GmbH Building and maintenance services	98,002.21
Austria Caverion Österreich GmbH Building and maintenance services	
•	42,505.85
	33,565.84
Austria Chalupa Einrichtungsgesellschaft m.b.H./Office Concepts Furniture	36,801.60
Austria Christian Eibl Handel mit Ton- und Lichtanlagen GmbH Domestic appliances and electronic	
Austria Comparex Austria GmbH IT and communications equipment	37,096.55
Austria Deloitte Consulting GmbH Management and admin services	155,820.50
Austria EBSCO GmbH Published products	31,629.41
Austria Elekta GmbH Building and maintenance services	181,184.74
Austria Elekta GmbH Medical equipment	244,442.00
Austria ELIMPEX Medizintechnik Ges.m.b.H. Laboratory and testing equipment	74,983.26
Austria ELIN GmbH & Co KG Building and maintenance services	80,785.90
Austria Energieallianze Austria GmbH Building and maintenance services	90,200.00
Austria Ernst & Young Management Consulting GmbH Management and admin services	30,217.00
Austria FF COMPANY OFFICE SOLUTIONS & MORE IT and communications equipment	45,907.29
Austria FUJIFILM Österreich Ges.m.b.H. Nfg. KG. Building and maintenance services	203,036.32
Austria G4S Security Systems GmbH Building and maintenance services	1,535,225.58
Austria GARTNER AUSTRIA GMBH Engineering and research services	89,454.34
Austria HALI-BÜROMÖBEL Ges.m.b.H. Furniture	166,674.45
Austria Hausbetreuung Attensam GmbH Industrial cleaning services	54,248.74
Austria Hotel Schloss Weikersdorf Management and admin services	107,629.35
· · · · · · · · · · · · · · · · · · ·	
ů ů	64,860.11
Austria International Atomic Energy Agency IAEA Building and maintenance services	36,080.00
Austria International Atomic Energy Agency IAEA Politics and civic affairs services	31,570.00
Austria Invite Travel Support GmbH Engineering and research services	36,080.00
Austria ISS Facility Services Ges.m.b.H. Industrial cleaning services	1,918,554.00
Austria IVELLIO-VELLIN IT and communications equipment	168,944.60
Austria Kaleidoscope Communications Solutions IT and communications equipment	75,403.41
Austria Kapsch BusinessCom AG Engineering and research services	105,721.84
Austria Kolbinger Electronic Domestic appliances and electronic	s 81,074.20
Austria KPMG Austria GmbH Wirtschaftsprüfungs- und Steuerber Management and admin services	90,200.00
Austria MEET Instruments GmbH Chemicals	124,339.80
Austria MEET Instruments GmbH Laboratory and testing equipment	515,474.96
Austria Merck Chemicals and Life Science GesmbH Building and maintenance services	35,736.65
Austria Metalldrueckerei Bartonek und Schober GmbH Laboratory and testing equipment	33,825.00
Austria Microsoft (Ireland) Building and maintenance services	160,507.92
Austria Microsoft (Ireland) Engineering and research services	248,214.86
Austria Microsoft (Ireland) Engineering and research services Austria Microsoft (Ireland) IT and communications equipment	1,090,073.40
Austria MICROSOFT Ges.m.b.H. Engineering and research services	1,090,073.40
· · ·	
Austria MKB Martin Krueger GmbH Transportation, storage, mail service	
Austria Nuclear Engineering Seibersdorf GmbH Industrial cleaning services	947,124.35
Austria OMNINET Austria GmbH IT and communications equipment	127,933.37
Austria Oracle Austria GmbH IT and communications equipment	474,278.54
Austria ORTNER GmbH Building and maintenance services	73,101.05
Austria Otto SAUSENG GmbH Domestic appliances and electronic	s 73,646.50
Austria P. Dussmann GesmbH Building and maintenance services	679,831.71
Austria P. Dussmann GesmbH Management and admin services	230,116.08
Austria PEC Bauer GmbH Laboratory and testing equipment	
Austria PH Palden GmbH Laboratory and testing equipment	33,983.22
, , , , , , , , , , , , , , , , , , , ,	
Austria Pro Fortius Technologies GmbH Laboratory and testing equipment	33,983.22 46,639.53 396,568.36



Location of supplier IAEA continued	Supplier name	Category description	PO value (USD)
Austria	Schmidberger Elektroinstallations GesmbH	Building and maintenance services	36,080.00
Austria	Schmidberger Elektroinstallations GesmbH	IT and communications equipment	41.600.24
Austria	Schmidberger Elektroinstallations GesmbH	Security and safety equipment	133,198.34
Austria	Schmoelzer Industrietechnik	Domestic appliances and electronics	43,313.95
Austria	Schwandl Fahrzeug & Vertriebs GmbH	Motor vehicles and parts	32,858.79
Austria	Shimadzu Handelsgesellschaft mbH	Laboratory and testing equipment	307,356.78
Austria	SIEMENS AG OESTERREICH	Building and maintenance services	94,075.17
Austria	SPP HandelsGmbH	IT and communications equipment	40,980.86
Austria	Swietelsky BaugesmbH	Building and maintenance services	3,571,341.82
Austria	TecBit Handelsgesellschaft m.b.H	Domestic appliances and electronics	258,377.90
Austria	Thermo Fisher Scientific wissenschaftliche Gerate GmbH	Building and maintenance services	206,782.87
Austria	UniCredit Bank Austria AG	Engineering and research services	150,502.31
Austria	UNIQA Sachversicherung AG	Financial and insurance services	83,780.90
Austria	United Nations Industrial Development Organization	Building and maintenance services	195,656.97
Austria	United Nations Industrial Development Organization	Engineering and research services	63,809.51
Austria	United Nations Industrial Development Organization	Politics and civic affairs services	7,440,389.82
Austria	UNOV	Politics and civic affairs services	7,033,442.87
Austria	USECON The Usability Consultants GmbH	Engineering and research services	36,531.00
Austria	Viking Direkt GesmbH	Office equipment	36,080.00
Austria	VWR International GmbH AUS-USA	Engineering and research services	39,098.52
Austria	VWR International GmbH AUS-USA	Farming, fishing equipment	37,242.29
Austria	VWR International GmbH AUS-USA	Laboratory and testing equipment	873,720.01
Austria	VWR International GmbH AUS-USA	Transportation, storage, mail services	152,076.97
Austria	Wagner Austria GmbH	Building and maintenance services	52,278.12
Austria	WIESENTHAL UND CO. GmbH.	Motor vehicles and parts	37,242.08
Austria	WM-ELECTRONICS	Domestic appliances and electronics	30,858.48
Austria	ZuklinBus GmbH	Management and admin services	99,220.00
Austria	Zurich	Financial and insurance services	40,716.18
			97,620.75
Belarus	International Sakharov Environmental Institute of Belarusia ESTRO VZW	<u> </u>	
Belgium		Engineering and research services	43,666.72
Belgium	FLIR Systems Trading Belgium BVBA	Laboratory and testing equipment	769,048.59
Belgium	Ion Beam Applications S.A. (IBA)	Pharmaceuticals, contraceptives, vaccines	129,076.20
Belgium	Orfit Industries NV	Medical equipment	43,826.55
Belgium	S.W.I.F.T. SCRL	IT and communications equipment	49,213.13
Brazil	BHG SA BRAZIL HOSPITALITY GROUP	Management and admin services	49,519.80
Brazil	Universidade Federal de Pelotas	Engineering and research services	72,160.00
Burkina Faso	CIRDES-Centre international de Recherche-Developpeme		190,019.74
Canada	505896 Ontario Inc.	Management and admin services	128,390.32
Canada	AMEC NSS Limited	Education and training services	62,553.31
Canada	BOT ENGINEERING Ltd	Laboratory and testing equipment	842,715.15
Canada	Canadian Nuclear Laboratories	Engineering and research services	38,786.00
Canada	International Commission on Radiological Protection (ICR)	Engineering and research services	40,364.50
Canada	SEASTAR CHEMICALS	Laboratory and testing equipment	48,364.56
Canada	STAR.IK Ltd Canada	Transportation, storage, mail services	52,663.09
China	Abbott Informatics Asia Pacific Ltd.	IT and communications equipment	101,753.90
Costa Rica	United Nations Development Program	Politics and civic affairs services	49,295.70
Czechia	NUVIA a.s.	Laboratory and testing equipment	112,623.72
Czechia	NUVIA a.s.	Power generation machinery	105,434.78
Czechia	UJP Praha a.s.	Building and maintenance services	1,188,132.44
Czechia	UJP Praha a.s.	Power generation machinery	135,209.80
Denmark	Danoffice Ltd	Domestic appliances and electronics	39,358.77
Denmark	Omada A/S	IT and communications equipment	106,544.24
Denmark	United Nations Development Programme - COPENHAGE	Education and training services	70,862.47
Egypt	Sphinx Enterprises for Integration Systems (4S Sphinx)	Building and maintenance services	1,681,160.23
Ethiopia	ABYSSINIAN Flight Services PLC.	Laboratory and testing equipment	224,746.83
Ethiopia	ABYSSINIAN Flight Services PLC.	Management and admin services	34,979.56
France	Altaix Systems	Laboratory and testing equipment	107,338.00
France	Beckman Coulter France	Laboratory and testing equipment	45,656.61
France	Centre de coopération internationale en recherche agrono	Management and admin services	45,100.00
France	CIS BIO INTERNATIONAL (Member of IBA)	Industrial cleaning services	180,392.06
France	COMMISSARIAT A L'ENERGIE ATOMIQUE ET AUX ENI	Building and maintenance services	56,375.00
France	EIRL FRANCK ALBINET	IT and communications equipment	55,924.00
France	European Nuclear Safety Training and tutoring Institute-El		87,133.20
France	Landauer Europe	Building and maintenance services	69,867.12
France	Landauer Europe	Laboratory and testing equipment	42,934.53
France	SAIMAP-VIENNOT S.a.s.	Laboratory and testing equipment	36,034.90
France	SOGETI High Tech	IT and communications equipment	42,794.49
Germany	Agilent Technologies Sales & Services GmbH & Co. KG	Building and maintenance services	157,398.37
Germany	Agilent Technologies Sales & Services GmbH & Co. KG	Laboratory and testing equipment	181,522.00
Germany	Airbus DS Geo GmbH	Editorial, design, graphic services	180,400.00
Germany	ALPHALAS GmbH	Laboratory and testing equipment	46,173.38
Germany	Ametek GmbH, Business Unit CAMECA	Building and maintenance services	103,888.75
Germany	Analytik Jena AG	Laboratory and testing equipment	50,587.77
Germany	Axios Systems GmbH	IT and communications equipment	69,150.93
Germany	BIG Entsorgungstechnologien GmbH	Building and maintenance services	124,025.00
Germany	Dr. NEUMANN Elektronik GmbH	Laboratory and testing equipment	4,018,861.00
Germany	Eckert&Ziegler Nuclitec GmbH	Chemicals	38,429.71
Germany	Elementar Analysensysteme GmbH	Laboratory and testing equipment	192,576.51
Germany	Envinet GmbH	Building and maintenance services	31,434.70
Germany	Envinet GmbH	-	49,292.14
•		Laboratory and testing equipment	
Germany	European Commission - Joint Research Centre Institute for	<u> </u>	62,242.69
Germany	Freiberger Sensortechnik Hegewald & Kandler GbR	Laboratory and testing equipment	40,106.30
Germany	GBS Elektronik GmbH	Laboratory and testing equipment	323,421.12
Germany	Geradts GmbH	Laboratory and testing equipment	32,553.18



Location of supplier IAEA continued	Supplier name	Category description	PO value (USD)
Germany	Hohenloher Spezialmöbelwerk Schaffitzel GmbH + Co. KO	Building and maintenance services	40,037.98
Germany	Huber Diffraktionstechnik GmbH and Co. KG	Laboratory and testing equipment	86,928.79
Germany	IBA DOSIMETRY GmbH	Building and maintenance services	53,851.85
Germany	IBA DOSIMETRY GmbH	Medical equipment	30,695.53
Germany	IT-CUBE SYSTEMS GmbH	IT and communications equipment	48,091.08
Germany	LABSCO Laboratory Supply Company GmbH&Co	Laboratory and testing equipment	141,434.36
Germany	LARSEN & TOUBRO INFOTECH LIMITED	Engineering and research services	867,651.61
Germany	LeanIX GmbH	IT and communications equipment	60,388.18
Germany	Martin Christ GmbH	Building and maintenance services	135,290.98
Germany	Open Text Software GmbH	IT and communications equipment	127,381.07
Germany	Siemens Healthcare GmbH	Building and maintenance services	94,001.93
Germany	Siemens Healthcare GmbH	Laboratory and testing equipment	269,632.51
Germany	SPECTRO ANALYTICAL INSTRUMENTS GmbH	Power generation machinery	76,099.24
Germany	Springer Customer Service Center GmbH	Published products	75,768.00
Germany	System-D GmbH	Domestic appliances and electronics	36,846.70
Germany	Thermo Electron LED GmbH	Laboratory and testing equipment	49,490.39
Germany	Thermo Fisher Scientific Messtechnik GmbH	Laboratory and testing equipment	256,805.83
Germany	Thomsen Elektronik GmbH	Transportation, storage, mail services	56,523.83
Germany	URS Deutschland GmbH	Building and maintenance services	81,801.41
Hungary	Gravitás 2000 Kft	Laboratory and testing equipment	110,495.00
Hungary	Mirrotron Ltd.	Power generation machinery	55,121.22
India	DATAMATICS GLOBAL SERVICES Ltd.	Engineering and research services	4,445,030.11
India India	e-ZEST Solutions Ltd. Office of the Comptreller and Auditor Conoral of India	Engineering and research services	3,271,080.95 84,337.00
	Office of the Comptroller and Auditor General of India	Management and admin services	
India	St. John's National Academy of Health Sciences	Engineering and research services	79,376.00
India	Tech Mahindra Limited	IT and communications equipment	1,408,821.17
Indonesia Israel	Badan Pemeriksa Keuangan Republik Indonesia	Management and admin services	186,714.00
	Bio-Bee Sde Eliyahu Ltd.	Laboratory and testing equipment	148,288.80
Israel	Refrigeration Service Co' Ltd Abdus Salam International Centre for Theoretical Physics	Laboratory and testing equipment	36,427.54 4,258,933.71
Italy	Comecer S.P.A		51,414.00
Italy Italy	Comecer S.P.A	Building and maintenance services Medical equipment	46,413.09
Italy	DUNE s.r.I	Engineering and research services	259,961.81
Italy	Gexcel srl	IT and communications equipment	42,015.16
Italy	PerkinElmer Italia S.p.A.	Building and maintenance services	56,801.20
Italy	Test Veritas Srl	Laboratory and testing equipment	30,939.05
Japan	Chiyoda Technol Corporation	Laboratory and testing equipment	54,915.21
Japan	Chiyoda Technol Corporation	Power generation machinery	98,175.48
Japan	JAPAN NUCLEAR FUEL LIMITED	Building and maintenance services	96,781.17
Japan	JAPAN RADIOISOTOPE Association	Chemicals	50,554.03
Japan	Kabushiki Kaisha Seibunkan	Management and admin services	216,678.62
Kazakhstan	Ulba Metallurgical Plant JSC	Building and maintenance services	673,794.00
Kazakhstan	Ulba Metallurgical Plant JSC	Management and admin services	74,866.00
Latvia	Baltic Scientific Instruments Ltd.	Building and maintenance services	204,478.89
Latvia	SIA HYDROX	Laboratory and testing equipment	82,984.00
Latvia	ZRF RITEC SIA	Laboratory and testing equipment	85,401.36
Lebanon	ProSec Professional Security S.a.r.l	Building and maintenance services	71,963.40
Lithuania	EugenSA	Engineering and research services	30,217.00
Luxembourg	Dokumenta S.A.	IT and communications equipment	111,631.52
Malaysia	United Nations Development Program	Engineering and research services	261,756.44
Mexico	Instituto Nacional de Investigaciones Nucleares (ININ)	Engineering and research services	59,532.00
Monaco	Boss Securite Privee	Engineering and research services	193,273.61
Morocco	United Nations Development Program	Engineering and research services	30,632.13
Mozambique	United Nations Development Program	Politics and civic affairs services	30,686.72
Netherlands	CIVCO Medical Solutions	Medical equipment	37,997.28
Netherlands	Elsevier B.V.	Building and maintenance services	44,198.00
Netherlands	PANalytical B.V.	Laboratory and testing equipment	72,061.68
Netherlands	PricewaterhouseCoopers Accountants N.V.	Building and maintenance services	54,120.00
Netherlands	PricewaterhouseCoopers Accountants N.V.	Management and admin services	256,700.18
Netherlands	ScienceDirect Elsevier	Published products	107,851.24
Netherlands	UNI Business Centre BV	IT and communications equipment	31,588.95
Netherlands	Xeikon International B.V.	Building and maintenance services	98,224.19
Netherlands	Xeikon International B.V.	Management and admin services	80,184.41
Pakistan	C-2, Pakistan Atomic Energy Commission	Building and maintenance services	40,329.34
Pakistan	Pakistan Atomic Energy Commission (PAEC)	Engineering and research services	78,113.20
Pakistan	Sumico Technologies Pvt Ltd	Laboratory and testing equipment	65,485.20
Pakistan	Time and Tune	Building and maintenance services	6,439,171.44
Peru	BAIRES SAC	Building and maintenance services	52,753.47
Peru	United Nations Development Program	Politics and civic affairs services	35,242.50
Poland	it Medical Team Sp. z o.o.	Medical equipment	90,200.00
Poland	National Centre for Nuclear Research	Engineering and research services	42,394.00
Republic of Korea	Korea Institute of Radiological and Medical Sciences - KIF	=	46,569.36
Republic of Korea	Woojin-Ntec, Inc.	Laboratory and testing equipment	111,353.70
Russian Federation	Aspect Scientific Production Center	Building and maintenance services	134,732.64
Russian Federation	Aspect Scientific Production Center	Laboratory and testing equipment	51,583.58
Russian Federation	Institute of Chemistry, Far Eastern Branch, Russian Acade		40,590.00
Senegal	Eric Bruno Aerodrome du Kalahari	Management and admin services	282,867.20
Senegal	Institut sénégalais de recherche agricole (ISRA); Laborato		36,080.00
Singapore	ESCO MICRO Pte Ltd.	Laboratory and testing equipment	39,328.82
Singapore	NDT Instruments Pte Ltd.	Laboratory and testing equipment	34,276.00
Singapore	PerkinElmer Singapore Pte Ltd	Building and maintenance services	64,675.20
Singapore	PerkinElmer Singapore Pte Ltd	Chemicals	55,690.38
Singapore	PerkinElmer Singapore Pte Ltd	Laboratory and testing equipment	49,795.81
Slovakia	Network of Nuclear Engineering and Energy Services (NN	ivianagement and admin services	51,928.14



Location of supplier IAEA continued	Supplier name	Category description	PO value (USD)
Slovakia	Scientica, s.r.o.	Laboratory and testing equipment	108,817.28
South Africa	CHEMETRIX (PTY) LIMITED	Building and maintenance services	190,077.80
South Africa	CHEMETRIX (PTY) LIMITED	Laboratory and testing equipment	187,413.28
South Africa	School of Clinical Medicine; University of the Witwatersrar		100,122.00
South Africa	The South African Nuclear Energy Corporation SOC Limit	•	528,660.96
		Politics and civic affairs services	
South Africa	United Nations Development Program		34,320.52
Spain	Institut Catala d'Oncologia	Building and maintenance services	223,409.16
Sweden	Facilia AB	Education and training services	65,304.80
Sweden	Facilia AB	IT and communications equipment	36,080.00
Sweden	Lloyd's Register Consulting - Energy AB	IT and communications equipment	66,026.40
Switzerland	Aon Schweiz AG	Management and admin services	45,100.00
Switzerland	arx iT Consulting SA	Editorial, design, graphic services	112,750.00
Switzerland	MyLearningBoutique Sarl	Education and training services	30,413.64
Switzerland	PMOD Technologies Ltd	Medical equipment	30,134.02
Switzerland	United Nations International Computing Centre (UNICC)	Building and maintenance services	1,313,728.92
Thailand	United Nations Development Program	Engineering and research services	30,808.89
Ukraine	United Nations Development Program	Politics and civic affairs services	81,324.32
United Arab Emirates	Sahara Mining Services Ltd.	Engineering and research services	52,246.37
United Kingdom of Great Britain and Northern	In A N Technology Limited	Laboratory and testing equipment	149,039.81
United Kingdom of Great Britain and Northern	In AMETEK Advanced Measurement Technology	Building and maintenance services	81,504.72
United Kingdom of Great Britain and Northern	In AMETEK Advanced Measurement Technology	Laboratory and testing equipment	544,109.85
United Kingdom of Great Britain and Northern	In AMETEK Advanced Measurement Technology	Power generation machinery	484,983.66
United Kingdom of Great Britain and Northern	In Andor Technology Ltd.	Laboratory and testing equipment	44,529.03
United Kingdom of Great Britain and Northern	In British Council	Engineering and research services	85,408.68
United Kingdom of Great Britain and Northern		IT and communications equipment	31,754.01
United Kingdom of Great Britain and Northern	· · · · · · · · · · · · · · · · · · ·	Laboratory and testing equipment	125,593.58
United Kingdom of Great Britain and Northern	-	Laboratory and testing equipment	30,606.66
United Kingdom of Great Britain and Northern		Published products	115,241.32
United Kingdom of Great Britain and Northern		Editorial, design, graphic services	80,278.00
United Kingdom of Great Britain and Northern		Management and admin services	41,788.76
United Kingdom of Great Britain and Northern		Engineering and research services	79,376.00
		<u> </u>	89,032.81
United Kingdom of Great Britain and Northern		Financial and insurance services	•
United Kingdom of Great Britain and Northern		Management and admin services	63,140.00
United Kingdom of Great Britain and Northern		Building and maintenance services	175,032.20
United Kingdom of Great Britain and Northern		IT and communications equipment	35,211.55
United Kingdom of Great Britain and Northern		Laboratory and testing equipment	52,350.55
United Kingdom of Great Britain and Northern	•	Building and maintenance services	39,688.00
United Kingdom of Great Britain and Northern	In Special Contingency Risks Limited	Financial and insurance services	319,203.37
United Kingdom of Great Britain and Northern	In Tavcom Ltd.	Education and training services	52,216.78
United Kingdom of Great Britain and Northern	In The Risk Advisory Group plc	Engineering and research services	206,648.20
United Kingdom of Great Britain and Northern	In Willis Limited	Financial and insurance services	338,491.69
United Kingdom of Great Britain and Northern	In Wirac Automation Ltd	Laboratory and testing equipment	38,019.30
United Kingdom of Great Britain and Northern	In World Nuclear Association WNA-World Nuclear University	Engineering and research services	218,623.60
United Kingdom of Great Britain and Northern	In Xstrahl Limited	Building and maintenance services	32,556.79
United Kingdom of Great Britain and Northern	In Zensar Technologies UK LTD	Engineering and research services	3,703,648.08
United Kingdom of Great Britain and Northern	=	IT and communications equipment	627,214.72
United Republic of Tanzania	Ocean Road Cancer Institute	Building and maintenance services	67,717.65
United Republic of Tanzania	United Nations Development Program	Engineering and research services	40,438.10
United States of America	ABB Inc Los Gatos Research	Engineering and research services	469,650.83
United States of America	AIR FORCE TECHNICAL APPLICATIONS CENTER	Engineering and research services	212,622.15
United States of America	American Casting & Manufacting Corp.	Laboratory and testing equipment	43,086.29
United States of America	AMETEK Advanced Measurement Technology	Laboratory and testing equipment	70,038.50
United States of America	Canberra Industries, Inc.	IT and communications equipment	35,324.94
		Laboratory and testing equipment	194,853.47
United States of America	Canberra Industries, Inc.	, , , ,	
United States of America	Charm Sciences, Inc.	Building and maintenance services	175,722.49
United States of America	Charm Sciences, Inc.	Laboratory and testing equipment	247,652.35
United States of America	CIRS - Computerized Imaging Reference Systems, Inc.	Laboratory and testing equipment	38,740.99
United States of America	DIGITAL OLORE INC.	Building and maintenance services	34,580.06
United States of America	DIGITALGLOBE INC.	Editorial, design, graphic services	153,479.27
United States of America	Eckert and Ziegler	Engineering and research services	46,261.78
United States of America	ENERGY RESOURCES INTERNATIONAL, INC.	Engineering and research services	191,224.00
United States of America	FOSS THERAPY SERVICES, INC.	Laboratory and testing equipment	186,032.99
United States of America	GE REUTER-STOKES Inc.	Laboratory and testing equipment	190,828.92
United States of America	H3D, Inc.	Laboratory and testing equipment	175,974.79
United States of America	Holtec International	Engineering and research services	252,508.86
United States of America	Hopewell Designs Inc	Building and maintenance services	546,351.32
United States of America	Hopewell Designs Inc	Power generation machinery	76,936.99
United States of America	Innovative Systems Software	IT and communications equipment	35,820.98
United States of America	Instrumental Software Technologies, Inc.	IT and communications equipment	487,080.00
United States of America	Linde Electronics and Specialty Gases, A division of Linde		47,505.22
United States of America	LND Inc.	Laboratory and testing equipment	55,563.20
United States of America	MKS Technology, Inc.	Laboratory and testing equipment	63,892.52
United States of America	PDT - PRECISION DATA TECHNOLOGY Inc.	Domestic appliances and electronics	55,473.00
United States of America	PDT - PRECISION DATA TECHNOLOGY Inc.	Laboratory and testing equipment	37,884.00
United States of America	PICARRO INC	Engineering and research services	55,875.64
United States of America	POINTE TECHNOLOGIES	IT and communications equipment	41,415.87
United States of America	StingRay Optics, LLC.	Laboratory and testing equipment	30,059.15
United States of America	Thomson Scientific Inc.	Published products	39,203.63
United States of America	Tricord Inc.	Education and training services	90,200.00
United States of America	United Nations	Politics and civic affairs services	577,905.69
United States of America	United Nations Consortium	Published products	139,702.75
United States of America	URS Federal Services, Inc.	Management and admin services	778,329.76
Viet Nam	National Cancer Institute - Vietnam	Building and maintenance services	85,656.37
Viet Nam	United Nations Development Program	Politics and civic affairs services	31,656.61



Location of supplier IAEA continued	Supplier name	Category description	PO value (USD)
Zimbabwe IFAD	United Nations Development Program	Engineering and research services	32,007.77
Belgium	CIGNA INTERNATIONAL HEALTH SERVICES BVBA	Financial and insurance services	297,127.26
Belgium	Donnelley Financial Solutions Belgium BV	Engineering and research services	67,418.47
Belgium	RODRIGO GINES SALGUERO	Travel, food and lodging	35,646.62
Belgium	S.W.I.F.T. SCRL	Financial and insurance services	188,732.03
Benin	GROUPE TFPP	Industrial cleaning services	42,270.47
Brazil	INSTITUTO BRASIL AFRICA	Politics and civic affairs services	40,000.00
Burkina Faso	UNDP BURKINA FASO	Management and admin services	12,500.00
Burkina Faso	UNDP BURKINA FASO	Office equipment	1,000.00
Burkina Faso	UNDP BURKINA FASO	Politics and civic affairs services	66,575.00
Burundi	FAO	Management and admin services	2,783.00
Burundi	FAO	Office equipment	5,000.00
Burundi	FAO	Politics and civic affairs services	58,967.00
Cameroon	UNDP CAMEROON	Management and admin services	46,000.00
Cameroon	UNDP CAMEROON	Office equipment	1,000.00
Cameroon	UNDP CAMEROON	Politics and civic affairs services	118,000.00
Canada	GOSS GILROY INCORPORATED	Management and admin services	103,413.00
Chile	CORPORACION DE DERECHO PRIVADO RIMISP	Management and admin services	50,000.00
Colombia	INTERNATIONAL CENTER FOR TROPICAL	Management and admin services	30,000.00
Costa Rica	CoopeSoliDar R.L.	Management and admin services	50,000.00
Côte d'Ivoire	SHL NOVOTEL ABIDJAN	Travel, food and lodging	44,291.26
Denmark	DANOFFICE APS	Engineering and research services	1,487.50
Denmark	DANOFFICE APS	Financial and insurance services	175.00
Denmark	DANOFFICE APS	IT and communications equipment	129,265.00
Denmark	DANOFFICE APS	Transportation, storage, mail services	650.00
Denmark	UNOPS	Financial and insurance services	20.18
Denmark	UNOPS	Motor vehicles and parts	27,685.01
Denmark	UNOPS	Politics and civic affairs services	42,696.92
El Salvador	VISION MUNDIAL EL SALVADOR	Politics and civic affairs services	50,000.00
Ethiopia	GREEN PROFESSIONAL SERVICE PLC	Education and training services	126,665.16
Ethiopia	ILRI ETHIOPIA	Engineering and research services	30,000.00
Ethiopia	ILRI ETHIOPIA	Politics and civic affairs services	37,500.00
France	CENTRE DE COOPERATION INTERNATIONALE	Management and admin services	60,000.00
France	EUROP ASSISTANCE IHS SERVICES	Financial and insurance services	12,755.00
France	EUROP ASSISTANCE IHS SERVICES	Motor vehicles and parts	51,187.50
Georgia	CRRC GEORGIA NNLE	Management and admin services	68,038.00
Germany	DeutscheGesellschaft fuer Internationale	Politics and civic affairs services	53,078.56
Germany	INFOM CONSULTING GMBH	Management and admin services	363,146.84
Germany	INTEREL DEUTSCHLAND GMBH	Management and admin services	39,018.95
Ghana	VULCAN NATURAL RESOURCES LTD	Industrial cleaning services	55,102.45
India	BAIF DEVELOPMENT RESEARCH FOUND	Management and admin services	60,000.00
India	DELPHIANLOGIC TECHNOLOGIES PVT LTD	Education and training services	32,300.00
India	INTERCOOPERATION SOCIAL DEVELOP. INDIA	Politics and civic affairs services	43,649.00
India	SOURCEBITS TECHNOLOGIES PVT LTD	Engineering and research services	40,000.00
India	TAILORED SOLUTIONS PVT LTD	Engineering and research services	47,480.00
India	WORLD FOOD PROGRAMME INDIA	Management and admin services	25,000.00
India	WORLD FOOD PROGRAMME INDIA	Office equipment	5,000.00
India	WORLD FOOD PROGRAMME INDIA	Politics and civic affairs services	177,750.00
Indonesia	FAO REPRESENTATION IN INDONESIA	Motor vehicles and parts	30,201.55
Ireland	ILCU International Development Foundatio	Politics and civic affairs services	55,564.10
Italy	A.T.I. SANITAL - PIEMONTE - LA TECNICA	Building and maintenance services	133,380.58
Italy	A.T.I. SANITAL - PIEMONTE - LA TECNICA	Industrial cleaning services	493,170.79
Italy	ALMAVIVA SPA	Public sector related services	46,513.99
Italy	AYNO VIDEOCONFERENZE SRL	Management and admin services	44,254.92
Italy	AZIENDA MUNICIPALE AMBIENTE AMA	Industrial cleaning services	193,729.31
Italy	BUSINESS NETWORK BUILDERS SRL	Management and admin services	592,586.89
Italy	COLT TECHNOLOGY SERVICES S.P.A.	Engineering and research services	90,140.99
Italy	CONTRACT MANAGEMENT PIERANTONI SRL	Building and maintenance services	209,432.57
Italy	CONTRACT MANAGEMENT PIERANTONI SRL	Furniture	7,380.69
Italy	CONTRACT MANAGEMENT PIERANTONI SRL	Printing, photo and AV equipment	4,439.51
Italy	CONTRACT MANAGEMENT PIERANTONI SRL	Security and safety equipment	32,186.46
Italy	DALLA VEDOVA RICCARDO	Management and admin services	42,127.42
Italy	DELOITTE AND TOUCHE	Financial and insurance services	158,533.26
Italy	DHL EXPRESS (ITALY) S.R.L.	Transportation, storage, mail services	37,431.69
Italy	DIMENSION DATA ITALIA SRL	Engineering and research services	18,460.27
Italy	DIMENSION DATA ITALIA SRL	IT and communications equipment	39,895.14
Italy	EDISCO SRL	Management and admin services	65,952.65
Italy	FAO	Politics and civic affairs services	2,489,011.21
Italy	FAO TRUST FUND (USD)	Financial and insurance services	4,340.00
Italy	FAO TRUST FUND (USD)	Office equipment	7,655.00
Italy	FAO TRUST FUND (USD)	Politics and civic affairs services	95,044.99
Italy	GALA SPA	Public sector related services	504,611.65
Italy	GEMMO SPA	Building and maintenance services	336,364.25
Italy	GEMMO SPA	Furniture	17,959.24
Italy	HITACHI SYSTEMS CBT SPA	Engineering and research services	43,564.75
Italy	HITACHI SYSTEMS CBT SPA	IT and communications equipment	17,588.94
Italy	IBM ITALIA SPA	Engineering and research services	2,996,000.00
Italy	IBM ITALIA SPA	IT and communications equipment	1,035,000.00
Italy	IBM ITALIA SPA	Office equipment	10,000.00
Italy	ITEL SRL	IT and communications equipment	38,832.37
Italy	KPMG ADVISORY SPA	Environmental services	41,000.00
Italy	LANGIANO ELENA	Management and admin services	118,161.93
Italy	MARSH SPA	Financial and insurance services	38,547.49
,			00,041.10



Location of supplier IFAD continued	Supplier name	Category description	PO value (USD)
Italy	MERLO SpA	Travel, food and lodging	406,724.51
Italy	MICROSOFT SRL	Engineering and research services	107,392.29
Italy	MITEL ITALIA SPA	Engineering and research services	32,863.34
Italy	NETCOM SRL	Engineering and research services	68,313.59
Italy	NETCOM SRL	Management and admin services	12,079.65
Italy	ORACLE ITALIA SRL	Engineering and research services	693,279.32
Italy	ORACLE ITALIA SRL	IT and communications equipment	172,650.00
Italy	ORACLE ITALIA SRL	Management and admin services	589,326.81
Italy	PRELIOS SGR S.p.A. FONDO ANASTASIA	Management and admin services	7,475,529.29
Italy	R1 SPA	Engineering and research services	1,433.12
Italy	R1 SPA	IT and communications equipment	31,479.89
Italy	RICOH ITALIA SRL	Engineering and research services	187,762.32
Italy	SAGAD SRL	Industrial cleaning services	70,828.69
Italy	SAGAD SRL	Transportation, storage, mail services	26,512.45
Italy	SAIMA SICUREZZA SPA	Industrial cleaning services	3,318.58
Italy	SAIMA SICUREZZA SPA	Security and safety equipment	30,973.45
Italy	SECURITY SERVICE	Public order and security services	1,011,491.85
Italy	SIEMENS S.P.A.	Engineering and research services	41,389.92
Italy	SLOW FOOD	Travel, food and lodging	75,000.00
Italy	SOFTWAY	Engineering and research services	1,061.57
Italy	SOFTWAY	IT and communications equipment	29,702.69
Italy	STV GROUP SCARL	Building and maintenance services	152,928.41
Italy	TERRE SOLIDALI ONLUS	Management and admin services	43,715.85
Italy	TIM	Engineering and research services	392,828.19
Italy	TROTTA BUS SERVICE SPA	Transportation, storage, mail services	59,801.09
Italy	U PANARIDD	Travel, food and lodging	36,065.57
Italy	UN WORLD FOOD PROGRAMME	Politics and civic affairs services	1,041,800.00
Italy	WORLD FOOD PROGRAMME	Politics and civic affairs services	78,354.41
Italy	XEROX S.P.A.	Editorial, design, graphic services	297,184.21
Japan	NISSAN TRADING CO LTD	Industrial cleaning services	635.83
Japan	NISSAN TRADING CO LTD	Office equipment	5,308.66
Japan	NISSAN TRADING CO LTD	Printing, photo and AV equipment	32,042.39
Japan	NISSAN TRADING CO LTD	Transportation, storage, mail services	5,076.03
Kenya	CAB INTERNATIONAL	Management and admin services	50,000.00
Kenya	INTERNATIONAL LIVESTOCK RESERVE INSTITUT	Management and admin services	59,713.00
Kenya	UNON GAINS ACCOUNT	Office equipment	4,000.00
-	UNON GAINS ACCOUNT		279,100.00
Kenya Lebanon	INTERNATIONAL CENTER FOR AGR.	Politics and civic affairs services	43,666.00
	BOX ENGINEERING CONSTRUCTION	Management and admin services	
Madagascar	FAO	Industrial cleaning services	53,521.44
Madagascar		Management and admin services	3,000.00
Madagascar	FAO FAO	Office equipment Politics and civic affairs services	5,000.00 52,583.00
Madagascar			
Mali	UNDP MALL	Management and admin services	7,000.00
Mali	UNDP MALL	Office equipment	4,000.00
Mali	UNDP MALI	Politics and civic affairs services	29,000.00
Mexico Morocco	HOTELES SHERATON S.DERL.	Travel, food and lodging Politics and civic affairs services	69,955.83
	UNDP REPRESENTATIVE IN MOROCCO		52,500.00
Morocco	UNDP REPRESENTATIVE IN MOROCCO	Travel, food and lodging	4,000.00
Mozambique	FAO TRUST FUND (USD)	Office equipment	8,763.10
Mozambique	FAO TRUST FUND (USD)	Politics and civic affairs services	205,266.78
Netherlands	DIETZ DROGE VAN LOO	Management and admin services	44,370.12
Netherlands	ROYAL TROPICAL INSTITUTE	Management and admin services	95,748.00
Netherlands	SNV NETHERLANDS DEV. ORGANISATION	Management and admin services	47,680.04
Netherlands	THE TECHNICAL CENTRE FOR AGRICULTURAL	Management and admin services	54,000.00
Niger	ASSOCIATION POUR LA REDYNAMISATION	Management and admin services	42,272.00
Niger	ONG ASADI	Management and admin services	40,000.00
Nigeria	FOOD BASKET FOUNDATION INTERNATIONAL	Management and admin services	67,485.00
Pakistan	FAO PAKISTAN	Management and admin services	10,000.00
Pakistan	FAO PAKISTAN	Politics and civic affairs services	82,959.00
Panama	WFP	Politics and civic affairs services	75,000.00
Paraguay	INSTITUTO INTERAMERICANO DE COOPERACION	Management and admin services	52,729.00
Philippines	SEAMEO SEARCA	Management and admin services	48,600.00
Rwanda	IFAD RWANDA COUNTRY OFFICE	Education and training services	5,000.00
Rwanda	IFAD RWANDA COUNTRY OFFICE	Engineering and research services	10,500.00
Rwanda	IFAD RWANDA COUNTRY OFFICE	Management and admin services	26,500.00
Rwanda	IFAD RWANDA COUNTRY OFFICE	Office equipment	5,000.00
Rwanda	IFAD RWANDA COUNTRY OFFICE	Politics and civic affairs services	33,504.00
Rwanda	IFAD RWANDA COUNTRY OFFICE	Travel, food and lodging	25,000.00
Senegal	HORIZON PLUS SA	Transportation, storage, mail services	56,535.92
Senegal	UNDP SENEGAL	Management and admin services	27,000.00
Senegal	UNDP SENEGAL	Politics and civic affairs services	110,450.00
South Africa	UNIVERSITY OF CAPE TOWN	Politics and civic affairs services	43,800.00
Spain	CEIGRAM	Management and admin services	117,153.64
Switzerland	INTERNATIONAL COMPUTING CENTRE ICC	Engineering and research services	3,504,901.00
Switzerland	LGT CAPITAL MANAGEMENT LTD	Financial and insurance services	552,000.00
Switzerland	ZANDERS GMBH	Management and admin services	286,442.85
Thailand	TCC HOTEL ASSET MANAGEMENT CO, LTD	Travel, food and lodging	34,000.00
Uganda	SNV Netherlands Development Organization	Management and admin services	54,100.03
Uganda	UNITED NATIONS DEVELOPMENT PROGRAMME	Management and admin services	3,000.00
Uganda	UNITED NATIONS DEVELOPMENT PROGRAMME	Politics and civic affairs services	166,000.00
United Arab Emirates	REISC SOFITEL ABUDHABI CORNICHE	Travel, food and lodging	100,334.45
United Kingdom of Great Britain and I	Northern In AGILE COLLECTIVE LTD	Engineering and research services	37,532.13
United Kingdom of Great Britain and I	Northern In AMUNDI	Financial and insurance services	107,000.00
United Kingdom of Great Britain and I	Northern In BLOOMBERG L.P.	Financial and insurance services	190,000.00



Location of supplier IFAD continued	Supplier name	Category description	PO value (USD)
United Kingdom of Great Britain and Northern	In CMCPD LIK LIMITED	Management and admin convices	130,000.00
United Kingdom of Great Britain and Northern United Kingdom of Great Britain and Northern		Management and admin services	130,000.00
· ·		Education and training services	
<u> </u>	In MICROSOFT TECH. IRELAND OPERATIONS LTD	Engineering and research services	230,667.23
United Kingdom of Great Britain and Northern		Financial and insurance services	59,081.00
	In MORGAN STANLEY INVESTMENT MANAGEMENT	Financial and insurance services	171,000.00
· ·	In NOMURA ASSET MANAGEMENT U.K. LIMITED	Financial and insurance services	134,700.00
United Kingdom of Great Britain and Northern	In OXFORD HR CONSULTANTS LTD	Editorial, design, graphic services	36,000.00
United Kingdom of Great Britain and Northern	In SCRIPTORIA LTD	Editorial, design, graphic services	45,704.56
United Kingdom of Great Britain and Northern	In SKILLSEARCH LIMITED	Management and admin services	143,562.98
United Kingdom of Great Britain and Northern	In SKILLSEARCH LIMITED	Transportation, storage, mail services	86,126.84
United Kingdom of Great Britain and Northern	In SPECIAL CONTINGENCY RISKS LTD	Financial and insurance services	331,404.00
United Kingdom of Great Britain and Northern	In SQUARE ONE RESOURCES LTD	Management and admin services	335,806.33
United Kingdom of Great Britain and Northern		Politics and civic affairs services	51,852.88
<u> </u>	In THE NORTHERN TRUST COMPANY LONDON	Financial and insurance services	503,900.00
United Kingdom of Great Britain and Northern		Travel, food and lodging	30,000.00
-			
United Kingdom of Great Britain and Northern		Management and admin services	39,573.84
United Republic of Tanzania	UNDP TANZANIA	Management and admin services	3,000.00
United Republic of Tanzania	UNDP TANZANIA	Office equipment	5,000.00
United Republic of Tanzania	UNDP TANZANIA	Politics and civic affairs services	133,000.00
United States of America	AMERICAN INSTITUTES FOR RESEARCH (AIR)	Management and admin services	49,981.00
United States of America	BARCLAYS CAPITAL INC INDEX FEES	Financial and insurance services	78,000.00
United States of America	FUNDACION ACUA	Management and admin services	30,000.00
United States of America	GLOBAL DEVELOPMENT INCUBATOR	Management and admin services	35,000.00
United States of America	GOLINHARRIS INTERNATIONAL	Management and admin services	73,500.00
United States of America	HUMANITARIAN RESOURCES GROUP	Travel, food and lodging	89,000.00
	INTERNATIONAL BANK FOR RECONSTRUCTION		
United States of America		Politics and civic affairs services	93,377.77
United States of America	INTERNATIONAL FOOD POLICY RESEARCH INST.	Management and admin services	75,000.00
United States of America	PAYDEN and RYGEL	Financial and insurance services	1,165,000.00
United States of America	THE BROOKINGS INSTITUTION	Travel, food and lodging	30,000.00
United States of America	UNDP CONTRIBUTIONS ACCOUNT	Politics and civic affairs services	679,931.00
United States of America	UNITED NATIONS ENTITY FOR GENDER	Politics and civic affairs services	90,000.00
United States of America	UNNY	Management and admin services	43,354.44
United States of America	UNNY	Politics and civic affairs services	127,956.61
United States of America	WORLD BANK USA	Politics and civic affairs services	30,000.00
United States of America United States of America	WORLD INFORMATIX INC		68,000.00
	WORLD INFORMATIX INC	Management and admin services	00,000.00
ILO Afabanistas	LINIMODED FOOD DECODAMME AFCLIANICTAN	Management and admin agains	74.070.50
Afghanistan	UN WORLD FOOD PROGRAMME AFGHANISTAN	Management and admin services	74,079.50
Afghanistan		Management and admin services	160,538.41
Afghanistan		Motor vehicles and parts	285,426.00
Algeria	Unspecified Vendor	Building and maintenance services	54,307.90
Algeria	Unspecified Vendor	Management and admin services	1,456,422.95
Algeria	Unspecified Vendor	Public order and security services	49,677.59
Algeria	Unspecified Vendor	Public sector related services	39,254.27
Algeria	Unspecified Vendor	Transportation, storage, mail services	348,646.05
Arab countries	•	Management and admin services	32,442.60
Argentina	Unspecified Vendor	Management and admin services	68,430.31
Argentina	•	•	91,711.01
-	Unspecified Vendor	Transportation, storage, mail services	
Azerbaijan	Unspecified Vendor	Management and admin services	44,847.36
Azerbaijan	Unspecified Vendor	Transportation, storage, mail services	49,410.07
Bangladesh	unspecified vendor	Motor vehicles and parts	30,000.00
Bangladesh	Unspecified Vendor	Editorial, design, graphic services	45,591.95
Bangladesh	Unspecified Vendor	Furniture	136,095.95
Bangladesh	Unspecified Vendor	Management and admin services	4,911,868.14
Bangladesh	Unspecified Vendor	Public order and security services	49,228.13
Bangladesh	Unspecified Vendor	Transportation, storage, mail services	1,003,010.06
Belgium	DONNELLEY FINANCIAL SOLUTIONS BELGIUM BVBA		60,991.28
Belgium	ITUC-CSI	Politics and civic affairs services	385,575.00
-			
Belgium	ITUC-CSI	Public sector related services	66,500.00
Belgium	KU LEUVEN RESEARCH & DEVELOPMENT	Management and admin services	158,392.02
Belgium	Unspecified Vendor	Transportation, storage, mail services	39,053.44
Brazil	CONFEDERAÇÃO SINDICAL DE TRABALHADORES/AS		380,000.00
Brazil	CONFEDERAÇÃO SINDICAL DE TRABALHADORES/AS	Transportation, storage, mail services	50,000.00
Brazil	Unspecified Vendor	Building and maintenance services	30,249.29
Brazil	Unspecified Vendor	Industrial cleaning services	54,068.32
Brazil	Unspecified Vendor	Management and admin services	540,871.58
Brazil	Unspecified Vendor	Public order and security services	82,740.80
Brazil	Unspecified Vendor	•	41,914.48
	·	Public sector related services Transportation storage mail convices	
Brazil	Unspecified Vendor	Transportation, storage, mail services	754,392.31
Cambodia	NATIONAL EMPLOYMENT AGENCY (NEA)	Management and admin services	40,750.00
Cambodia	YOUVAKPEANICH CO., LTD. (SOKHALAY ANGKOR RE	Transportation, storage, mail services	34,450.00
Cameroon	Unspecified Vendor	Building and maintenance services	38,577.28
Cameroon	Unspecified Vendor	Education and training services	39,269.35
Cameroon	Unspecified Vendor	Management and admin services	270,020.76
Cameroon	Unspecified Vendor	Public order and security services	130,055.05
Cameroon	Unspecified Vendor	Public sector related services	145,429.74
	·		
Cameroon	Unspecified Vendor	Transportation, storage, mail services	735,512.27
Canada	COMMONWEALTH OF LEARNING	Education and training services	44,906.37
Canada	LANGIS, GEORGES 119544	Management and admin services	31,493.00
Canada	OFFICE OF THE AUDITOR GENERAL OF CANADA - AC	Financial and insurance services	110,003.80
Chile	U.N. ECONOMIC COMMISSION FOR LATIN AMERICA A		60,000.00
Chile	Unspecified Vendor	Education and training services	45,653.70
Chile	Unspecified Vendor	Industrial cleaning services	90,162.39
	•	<u> </u>	
Chile			
Chile	Unspecified Vendor Unspecified Vendor	Management and admin services Public order and security services	294,566.71 56,512.71



Location of supplier ILO continued	Supplier name	Category description	PO value (USD)
Chile	Unspecified Vendor	Public sector related services	45,274.34
Chile	Unspecified Vendor	Transportation, storage, mail services	441,718.00
	·		
China	Unspecified Vendor	Management and admin services	733,772.49
China	Unspecified Vendor	Transportation, storage, mail services	334,997.65
Colombia	CIFUENTES MUÑOZ, EDUARDO 178526	Management and admin services	68,430.66
Colombia	FUNDACION CENTRO INTERNACIONAL DE TOLEDO F	Engineering and research services	400,000.00
Colombia	HOTELES ESTELAR S.A.	Transportation, storage, mail services	30,425.06
Costa Rica	CORNICK, JORGE- 201747	Management and admin services	68,202.00
Costa Rica	Unspecified Vendor	Education and training services	76,005.95
Costa Rica	Unspecified Vendor	Industrial cleaning services	52,665.48
Costa Rica	Unspecified Vendor	Management and admin services	2,140,035.56
Costa Rica	Unspecified Vendor	Public order and security services	65,254.66
Costa Rica	Unspecified Vendor	•	1,980,285.87
	·	Transportation, storage, mail services	
Côte d'Ivoire	LABORATOIRE DU BATIMENT ET DES TRAVAUX PUB	•	76,823.63
Côte d'Ivoire	SECURICOM	Public order and security services	44,001.00
Côte d'Ivoire	SUNU ASSURANCES VIE Côte d'Ivoire	Politics and civic affairs services	40,000.00
Côte d'Ivoire	Unspecified Vendor	Building and maintenance services	33,661.58
Côte d'Ivoire	Unspecified Vendor	Education and training services	45,797.62
Côte d'Ivoire	Unspecified Vendor	Financial and insurance services	93,673.13
Côte d'Ivoire	Unspecified Vendor	Management and admin services	31,629.10
Côte d'Ivoire	Unspecified Vendor	Public order and security services	41,374.05
Côte d'Ivoire	Unspecified Vendor	Public sector related services	40,415.97
Côte d'Ivoire	Unspecified Vendor	Transportation, storage, mail services	162,290.09
Democratic Republic of the Congo	Unspecified Vendor	Building and maintenance services	254,821.20
Democratic Republic of the Congo	·	•	332,319.59
	Unspecified Vendor	Management and admin services	
Democratic Republic of the Congo	Unspecified Vendor	Public sector related services	85,800.00
Democratic Republic of the Congo	Unspecified Vendor	Transportation, storage, mail services	305,690.88
Denmark	DANOFFICE APS	IT and communications equipment	215,250.30
Denmark	IWGIA	Education and training services	74,364.67
Denmark	UNITED NATIONS OFFICE FOR PROJECT SERVICES	Management and admin services	2,507,948.39
Egypt	Unspecified Vendor	Education and training services	38,992.63
Egypt	Unspecified Vendor	Management and admin services	1,326,293.70
Egypt	Unspecified Vendor	Transportation, storage, mail services	2,515,358.10
Ethiopia	ABDEL SALAM, SUZAN 43101	Transportation, storage, mail services	32,221.43
Ethiopia	ADONAY RELIEF AND DEVELOPMENT ASSOCIATION		133,147.66
Ethiopia		Ţ.	
	AMHARA BOFED	Financial and insurance services	75,023.64
Ethiopia	AMHARA CREDIT AND SAVINGS INSTITUTIONS (ACSI	<u> </u>	449,438.20
Ethiopia	BUREAU OF FINANCE & ECONOMIC DEVELOPMENT		51,527.68
Ethiopia	BUREAU OF FINANCE AND ECONOMIC DEVELOPMEN		64,837.00
Ethiopia	BUREAU OF TECHNICAL AND VOCATIONAL, EDUCAT	Education and training services	66,868.54
Ethiopia	DEDEBIT CREDIT AND SAVING INSTITUTION (DESCI)	Education and training services	449,438.20
Ethiopia	ETHIOPIAN EMPLOYER'S FEDERATION	Management and admin services	35,135.94
Ethiopia	ETHIOPIAN ROADS AUTHORITY	Education and training services	38,790.40
Ethiopia	GASHEM TRAVEL	Transportation, storage, mail services	34,499.84
Ethiopia	KIFIYA FINANCIAL TECHNOLOGY PLC	Politics and civic affairs services	50,000.00
Ethiopia	MINISTRY FOR WOMEN, CHILDREN AN YOUTH AFFAI		30,000.00
Ethiopia	NYALA INSURANCE SHARE COMPANY	Politics and civic affairs services	30,000.00
Ethiopia	OROMIA BUREAU OF FINANCE AND ECONOMIC DEVI		93,698.92
Ethiopia	OROMIA CREDIT AND SAVING SHARE COMPANY (OC		449,561.45
Ethiopia	UNITED NATIONS ECONOMIC COMMISSION FOR AFR	•	176,712.35
Fiji	FIJI TRADES UNION CONGRESS (HOLDINGS) LIMITED		49,019.12
Fiji	Unspecified Vendor	Management and admin services	242,810.52
Fiji	Unspecified Vendor	Transportation, storage, mail services	635,849.97
France	AMARANTE INTERNATIONAL	Public order and security services	42,569.83
France	CITADINES FERNEY VOLTAIRE	Transportation, storage, mail services	33,007.44
France	GERNIGON, BERNARD 18111	Management and admin services	31,567.08
France	LEIVAS LEDO, RUBEN 198512	Management and admin services	192,000.00
France	MENA-FERRARO, VANA 162515	Management and admin services	87,073.68
France	OCDE - OECD	Management and admin services	50,000.00
France		-	
	Unspecified Vendor	Management and admin services	92,683.77
France	VILLARREAL FUENTES, MABELIN 204400	Management and admin services	30,000.00
Georgia	Unspecified Vendor	Management and admin services	123,432.91
Georgia	Unspecified Vendor	Transportation, storage, mail services	167,116.09
Germany	DIGITAL PUBLISHING AG	Education and training services	38,954.11
Germany		Politics and civic affairs services	50,000.00
Germany	UNIVERSITAT PASSAU	Politics and civic affairs services	100,066.00
Germany	Unspecified Vendor	Management and admin services	60,287.33
Germany	Unspecified Vendor	Transportation, storage, mail services	31,609.31
Ghana	OATUU / ORG.AFRICAN TRADE UNION UNITY	Politics and civic affairs services	150,000.00
Ghana	Unspecified Vendor	Management and admin services	85,579.36
Ghana	Unspecified Vendor	Transportation, storage, mail services	154,437.38
Gibraltar	TOYOTA GIBRALTAR STOCKHOLDINGS LTD	Motor vehicles and parts	85,024.58
	STEPHENSON & ASSOCIATES LTD.	•	
Guernsey		Engineering and research services	137,500.00
Haiti	Unspecified Vendor	Furniture	33,399.66
Haiti	Unspecified Vendor	Management and admin services	503,890.50
Haiti	Unspecified Vendor	Transportation, storage, mail services	289,658.50
Hungary		Management and admin services	68,211.92
India	MICRO CREDIT RATINGS INTERNATIONAL LIMITED	Management and admin services	33,550.00
India	Unspecified Vendor	Building and maintenance services	100,402.98
India	Unspecified Vendor	Education and training services	35,116.07
India	Unspecified Vendor	Management and admin services	1,721,448.48
India	Unspecified Vendor	Public order and security services	75,153.51
India	Unspecified Vendor	Transportation, storage, mail services	896,268.38
Indonesia	DEPARTEMEN BIOSTATISTIK FKM UI	Politics and civic affairs services	58,069.93
asiroola	DEL ANTEMEN BIOGRATIOTIC FRIVIO	. SOS and Sivio analis Scrvices	50,003.33



Location of supplier ILO continued	Supplier name	Category description	PO value (USD)
Indonesia	PT NUSA DUA INDONESIA	Management and admin services	112,721.24
Indonesia	Unspecified Vendor	Management and admin services	219,102.22
Indonesia	Unspecified Vendor	Transportation, storage, mail services	284,060.04
Ireland	MURRAY, UNA 107508	Management and admin services	32,000.00
Italy	INTERNATIONAL TRAINING CENTRE IN TURIN (ITC)	Editorial, design, graphic services	74,613.64
Italy	INTERNATIONAL TRAINING CENTRE IN TURIN (ITC)	Education and training services	6,176,530.82
Italy	INTERNATIONAL TRAINING CENTRE IN TURIN (ITC)	Engineering and research services	33,098.65
Italy	INTERNATIONAL TRAINING CENTRE IN TURIN (ITC)	Management and admin services	69,408.19
Italy	INTERNATIONAL TRAINING CENTRE IN TURIN (ITC)	Politics and civic affairs services	33,000.00
Italy	INTERNATIONAL TRAINING CENTRE IN TURIN (ITC)	Transportation, storage, mail services	1,840,300.06
Italy	LATTANZIO ADVISORY SPA	Management and admin services	89,019.00
Italy	MCEWEN, DONALD PAUL 197851	Management and admin services	103,421.05
Italy	United Nations System Staff College (UNSSC)	Education and training services	68,000.00
Italy	Unspecified Vendor	Management and admin services	56,854.55
Italy	VERMA, VIJAY KUMAR 111270	Management and admin services	33,970.28
Japan	OVERSEAS VOCATIONAL TRAINING ASSOCIATION	, , ,	45,845.32
Japan	TOYOTA MOTOR CORPORATION	Motor vehicles and parts	54,020.71
Japan	Unspecified Vendor	Management and admin services	107,194.41
Jordan	AL THONAYA CONTRACTING EST.	Politics and civic affairs services	33,813.56
Jordan	ARAB TRADE UNION CONFEDERATION	Politics and civic affairs services	118,000.00
Jordan	ASLAN, REEM MOHAMMAD 167236	Management and admin services	71,500.00
Jordan	KATTAA, MAHA 39717	Transportation, storage, mail services	38,135.59
Jordan	SHOMALI, YACOUB BASEL YACOUB 211407	Management and admin services	33,000.00
Jordan	UNDP REGIONAL BUREAU FOR ARAB STATES	Politics and civic affairs services	54,000.00
Kenya	APA INSURANCE LIMITED	Politics and civic affairs services	50,000.00
Kenya	BRITAM GENERAL INSURANCE CO (K) LTD	Politics and civic affairs services	30,000.00
Kenya	BUSINESS AFRICA EMPLOYERS CONFEDERATION		110,000.00
Kenya	BUSINESS AFRICA EMPLOYERS CONFEDERATION	Transportation, storage, mail services	70,000.00
Kenya	OMOLO, JACOB 162193	Management and admin services	30,000.00
Kenya	SAMUEL HALL EAST AFRICA LIMITED	Education and training services	30,000.00
Kenya	UNITED NATIONS ENVIRONMENT PROGRAMME (UI	NE Management and admin services	70,000.00
Kenya	Unspecified Vendor	Management and admin services	304,461.57
Kenya	Unspecified Vendor	Public order and security services	49,694.38
Kenya	Unspecified Vendor	Transportation, storage, mail services	452,279.64
Lebanon	AL'ARAJ, EMAN ADNAN 212343	Management and admin services	72,200.00
Lebanon	ASSIYANA SAL	Industrial cleaning services	118,800.00
Lebanon	HAMADE, KANJ 214123	Management and admin services	30,000.00
Lebanon	MOHAMMAD, MAHER FAWZI HUSNI 214523	Management and admin services	49,500.00
Lebanon	Rene Moawad Foundation	Management and admin services	44,989.99
Lebanon	Safadi Foundation	Management and admin services	194,147.00
Madagascar	Unspecified Vendor	IT and communications equipment	32,460.67
Madagascar	Unspecified Vendor	Management and admin services	1,372,185.99
Madagascar	Unspecified Vendor	Transportation, storage, mail services	665,168.19
Malawi	Unspecified Vendor	Management and admin services	719,375.44
Malawi	Unspecified Vendor	Transportation, storage, mail services	271,356.22
Malaysia	MALAYSIAN TRADES UNION CONGRESS	Management and admin services	45,426.00
Mexico	CONSEJO DE CAMARAS INDUSTRIALES DE JALISC	•	56,000.00
Mexico	Unspecified Vendor	Management and admin services	369,326.58
Mexico	Unspecified Vendor	Public order and security services	42,370.69
Mexico	Unspecified Vendor	Transportation, storage, mail services	49,722.66
Mongolia	Unspecified Vendor	Transportation, storage, mail services	77,337.91
Morocco	Unspecified Vendor	Transportation, storage, mail services	41,363.56
Mozambique	Unspecified Vendor	Building and maintenance services	96,835.29
Mozambique	Unspecified Vendor	Industrial cleaning services	37,554.04
Mozambique	Unspecified Vendor	Management and admin services	1,263,128.91
Mozambique	Unspecified Vendor	Public order and security services	70,877.80
Mozambique	Unspecified Vendor	Public sector related services	112,331.87
Mozambique	Unspecified Vendor	Transportation, storage, mail services	1,167,592.57
Myanmar	Unspecified Vendor	Management and admin services	985,945.10
Myanmar	Unspecified Vendor	Transportation, storage, mail services	1,250,397.38
Nepal	SAIEVAC SECRETARIAT	Management and admin services	75,816.00
Nepal	Unspecified Vendor	Education and training services	42,826.56
Nepal	Unspecified Vendor	Furniture	34,575.55
Nepal	Unspecified Vendor	Management and admin services	663,711.91
Nepal	Unspecified Vendor	Public order and security services	32,001.52
Nepal	Unspecified Vendor	Transportation, storage, mail services	484,414.24
Nicaragua	Unspecified Vendor	Management and admin services	36,049.00
Nicaragua	Unspecified Vendor	Transportation, storage, mail services	184,815.55
Nigeria	Unspecified Vendor	Management and admin services	154,166.64
	Unspecified Vendor Unspecified Vendor	Ţ.	
Nigeria	·	Public order and security services	64,790.53
Nigeria	Unspecified Vendor	Transportation, storage, mail services	318,441.18
Norway	FAFO - INSTITUTE FOR APPLIED INTERNATIONAL S	<u> </u>	30,000.00
Norway	UNIVERSITY OF OSLO, DEPARTMENT OF ARCHAEC	Ţ.	131,000.00
Pakistan	PAKISTAN WORKERS FEDERATION	Politics and civic affairs services	81,120.00
Pakistan	Unspecified Vendor	Education and training services	57,475.17
Pakistan	Unspecified Vendor	Management and admin services	1,039,377.36
Pakistan	Unspecified Vendor	Public order and security services	97,247.42
Pakistan	Unspecified Vendor	Transportation, storage, mail services	442,819.11
Panama	CASA ESPERANZA PRO RESCATE DEL NIÑO EN LA		79,728.00
Paraguay	Unspecified Vendor	Transportation, storage, mail services	121,904.15
Peru	LIMPIE SAC	Industrial cleaning services	43,311.57
Peru	LUZ DEL SUR-BANCO CONTINENTAL	Public sector related services	65,698.78
Peru	PACHAS PACHAS, VERÓNICA PATRICIA 195264	Management and admin services	30,000.00
Peru	PROGRAMA LABORAL DE DESARROLLO-PLADES	Management and admin services	33,449.05



Location of supplier ILO continued	Supplier name	Category description	PO value (USD)
Peru	TRIVEÑO CHAN JAN, GLADYS MÓNICA 201151	Management and admin services	60,000.00
Peru	VARGAS CORREA, CLAUDIA MARCELA 187255	Management and admin services	137,634.80
Philippines	COA UN INTERNATIONAL LABOR ORGANIZATION (•	458,000.00
Philippines	PHILIPPINE STATISTICS AUTHORITY	Management and admin services	45,000.00
Philippines	RAUNIYAR, GANESH PRASAD 203846	Management and admin services	35,339.00
Philippines	Unspecified Vendor	Management and admin services	984,673.99
Philippines	Unspecified Vendor	Public order and security services	37,720.70
Philippines	Unspecified Vendor	Transportation, storage, mail services	662,602.96
	•	• • • • •	
Philippines	VILLACORTA, LURRAINE BAYBAY 35873	Management and admin services	30,341.00
Portugal	Unspecified Vendor	Transportation, storage, mail services	76,301.26
Republic of Korea	GLOBAL INSTITUTE FOR TRANSFERRING SKILLS (9	60,000.00
Russian Federation	unspecified vendor	Motor vehicles and parts	34,889.00
Russian Federation	Unspecified Vendor	Management and admin services	1,525,209.38
Russian Federation	Unspecified Vendor	Transportation, storage, mail services	918,955.65
Senegal	Unspecified Vendor	Building and maintenance services	31,037.58
Senegal	Unspecified Vendor	Editorial, design, graphic services	39,532.37
Senegal	Unspecified Vendor	Management and admin services	795,902.45
Senegal	Unspecified Vendor	Public order and security services	84,263.25
Senegal	Unspecified Vendor	Public sector related services	159,808.76
Senegal	·		1,382,209.00
•	Unspecified Vendor	Transportation, storage, mail services	
Singapore	ITUC ASIA PACIFIC	Politics and civic affairs services	35,500.00
Singapore	STEI INSTITUTE PTE LTD	Management and admin services	162,800.00
Singapore	WEICHU PTE LTD	Management and admin services	404,790.00
South Africa	Unspecified Vendor	Education and training services	42,660.95
South Africa	Unspecified Vendor	Management and admin services	1,334,955.59
South Africa	Unspecified Vendor	Public order and security services	79,212.80
South Africa	Unspecified Vendor	Public sector related services	40,447.48
South Africa	·		1,695,568.53
	Unspecified Vendor	Transportation, storage, mail services	
Spain	EVERIS SPAIN, SLU	Management and admin services	33,947.00
Sri Lanka	Unspecified Vendor	Education and training services	30,837.80
Sri Lanka	Unspecified Vendor	Management and admin services	1,297,891.62
Sri Lanka	Unspecified Vendor	Politics and civic affairs services	38,976.58
Sri Lanka	Unspecified Vendor	Transportation, storage, mail services	323,914.79
Sudan	UNDP SUDAN KHARTOUM	Management and admin services	47,223.22
Suriname	IMWO ADEK UVS	Politics and civic affairs services	180,688.00
Switzerland	4AM SA	Management and admin services	49,473.68
		-	
Switzerland	ABDEL SALAM, SUZAN 43101	Transportation, storage, mail services	33,602.26
Switzerland	ADECCO RESSOURCES HUMAINES SA	Management and admin services	49,927.74
Switzerland	ANALIA YACOT- INTERNATIONAL LEADERSHIP DE	VE Education and training services	90,526.32
Switzerland	AON SCHWEIZ AG	Financial and insurance services	40,000.00
Switzerland	ASCENSEURS SCHINDLER S.A.	Building and maintenance services	71,578.95
Switzerland	ASSEFA, BERSOUFEKAD 164973	Politics and civic affairs services	43,850.00
Switzerland	ASSOCIATION OK FORET	Building and maintenance services	31,578.95
Switzerland	BAILIE, MAURICE JOHN 165593	Management and admin services	263,157.89
Switzerland	BARRY CALLEBAUT SOURCING AG	Politics and civic affairs services	50,000.00
Switzerland			
	BELL SWITZERLAND	Education and training services	473,684.21
Switzerland	BLUE-INFINITY (SWITZERLAND) SA	Engineering and research services	61,894.74
Switzerland	CANON (SUISSE) S.A.	Management and admin services	532,595.24
Switzerland	CAP M SARL	Building and maintenance services	98,796.39
Switzerland	CAP M SARL	Management and admin services	124,473.69
Switzerland	CGC ENERGIE S.A.	Building and maintenance services	436,842.11
Switzerland	CONSORTIUM GROUPE H / INTERTECNO	Building and maintenance services	187,208.64
Switzerland	DANOFFICE APS	Engineering and research services	157,683.16
Switzerland	E-SECURE SARL	Engineering and research services	126,315.79
Switzerland	EBERLEIN, FRIEDERIKE 198669	Management and admin services	52,631.58
Switzerland	F.LLI ZAFFARONI SRL SUCCURSALE SW LAUSANN		1,096,780.83
Switzerland	HEPTACOM SA	Building and maintenance services	32,990.00
Switzerland	HEWLETT PACKARD (SUISSE) SARL	Engineering and research services	135,016.51
Switzerland	HEWLETT PACKARD (SUISSE) SARL	IT and communications equipment	33,593.00
Switzerland	ID INTEGRATED DATA S.A.	Engineering and research services	64,922.30
Switzerland	INT. COMPUTING CENTRE (ICC)	Engineering and research services	154,494.00
Switzerland	INTERNATIONAL TRADE CENTRE (ITC)	Management and admin services	30,000.00
Switzerland	ISS FACILITY SERVICES	Industrial cleaning services	66,429.47
		Ţ.	
Switzerland	JEAN MUSINA S.A.	Building and maintenance services	63,157.89
Switzerland	KNOLL, JAN 209804	Management and admin services	274,842.10
Switzerland	KRUGER & KAZAN SARL	Building and maintenance services	67,165.26
Switzerland	LA POSTE SUISSE	Transportation, storage, mail services	149,849.56
Switzerland	MANNET S.A.R.L.	Education and training services	269,250.00
Switzerland	MASTROMARINO, RENATA 39080	Management and admin services	202,613.53
Switzerland	MCKINSEY & COMPANY, INC SWITZERLAND, WILM	<u> </u>	740,000.00
Switzerland	MEGEVAND, ANNE 209346	Management and admin services	
		<u> </u>	168,421.05
Switzerland	MOBILIERE SUISSE	Financial and insurance services	332,682.95
Switzerland	NOS S.A.	Furniture	36,168.00
Switzerland	OPEN SYSTEMS AG	Engineering and research services	364,894.74
Switzerland	PICHON RIVIERE, ANDRES JOAQUIN JULIO 210530	Management and admin services	52,000.00
Switzerland	PRICEWATERHOUSECOOPERS AG	Financial and insurance services	53,500.00
Switzerland	PROTECTAS S.A	Public order and security services	508,135.79
Switzerland	ROMANDE ENERGIE COMMERCE SA	Building and maintenance services	1,147,894.74
Switzerland	SAKAMOTO, AKIKO 32543	Transportation, storage, mail services	206,749.85
Switzerland	SCHOLZ, WOLFGANG 195930	Management and admin services	46,800.00
Switzerland	SCRIBNER, STEPHEN 210484	Management and admin services	56,369.79
Switzerland	SEGHOR SA - EUROTEL MONTREUX	Transportation, storage, mail services	40,511.16
Switzerland	SERVICES INDUSTRIELS DE GENEVE	Building and maintenance services	1,145,263.16
Switzerland	SHARP ELECTRONICS (SCHWEIZ) AG	Management and admin services	169,263.16



	Location of supplier	Supplier name	Category description	PO value (USD)
Solutions		0.00571.01.1005		200 074 07
Saltzeriand				
Sabtzstand		,		
Salzesturd				
Salzestrand TV, MANARARAY 213006 Abstraction UNIFIED BATTORS OFFICE: GENEVA Management and admin services 13.02020 Salzestrand VERLORD (VERLOR) (1988) VERLORD (VERLOR) (1988) VERLORD (VERLOR) (1988) VERLORD (VERLOR) (1988) Salzestrand VERLOR) (VERLOR) (1988) Salzestrand VERLORD (VERLOR) (1988) VERLORD (VERLOR) (1988) Salzestrand VERLORD (VERLOR) (1988) VERLORD (1988) Abstraction of Verlord (1988) Abstrac		` ,	•	
Saluzeland		TRANSVOIRIE SA	Building and maintenance services	
VELASOLUE ORIGOZO, JOSE NICOLAS 128955 Management and admin sentotice 14,3584 Management and admin sentotice 30,091 50	Switzerland	TY, MAKARARAVY 213506	•	31,020.00
Sectorational VERNACEN, JURISH NUMB 207816 Management and admin services	Switzerland	UNITED NATIONS OFFICE - GENEVA	Management and admin services	321,000.78
VERLODN VERLODN Public rector (related services) 40,000.00	Switzerland	VELASQUEZ OROZCO, JOSE NICOLAS 128055	Management and admin services	143,684.21
Seltzerland	Switzerland	VERHAGEN, JURJEN KUNE 205768	Management and admin services	36,591.93
SUBJECTATION DATE DANIEL DOMINO LAURO 20074 Daniegement and admin services 0,000 Daniel	Switzerland	VERIZON	Public sector related services	40,000.00
Solizzenfard	Switzerland	YES TRANSPORTS SARL	Transportation, storage, mail services	126,315.79
Tajakstam	Switzerland	ZOVATTO, DANIEL DOMINGO LAURO 205074		60.000.00
Thailand FUNDATION FOR LOCAL DEVELOPMENT (FUNDATION) and agreement and admin services (9,032.10) and HUMAN ROHT SAND DEVELOPMENT FOUNDATION) although memorizes (9,032.10) and 3,934.40 for the services (9,032.10) and servic			•	
Thailaired	•	·		
Thailland		, ,	•	
Thelland DES API SCOPP The former Yugoeiber Republic of Macedomi DES API SCO COMMUNICATIONS Public sector related services 32,737.65 Timor-Leste Unspecified Vendor Elimor-Leste Unspecified Vendor Elimor-Leste Unspecified Vendor Elimor-Leste Unspecified Vendor Elimor-Leste Unspecified Vendor Firmor-Leste Unspecified Vendor Unsp		,	<u> </u>	
The former Vagenta's Regulatic of Macesdonia IDRA PLUS COMMUNICATIONS Public sector related services 3,771.65 Timor-Leste Unspecified Vendor Editorial, design, graphic services 4,128.55 Timor-Leste Unspecified Vendor Editorial, design, graphic services 4,003.31 Timor-Leste Unspecified Vendor Editorial design, graphic services 4,003.31 Timor-Leste Unspecified Vendor Public sector related services 1,007.51 Timor-Leste Unspecified Vendor Public sector related services 1,000.01 Timorid and Tobago Unspecified Vendor Public sector related services 1,000.01 Timorid and Tobago Unspecified Vendor Public sector related services 1,157.11.08 Timorid and Tobago Unspecified Vendor Public sector related services 1,157.11.08 Timorid and Tobago Unspecified Vendor Public sector related services 1,157.11.08 Timorid and Tobago Unspecified Vendor Timorid Vendor Tim			•	
Timor-Leste Urappedied Vendor Building and maintenance services 5,111.45			<u> </u>	
Timor-Leste Unspecified Vendor Education and training services Unspecified Vendor Education and training services 4,683.00 Timor-Leste Unspecified Vendor Management and admin services 1,204,754.06 Timor-Leste Unspecified Vendor Management and admin services 1,204,754.06 Timor-Leste Unspecified Vendor Management and admin services 1,204,754.06 Timor-Leste Unspecified Vendor Unspecified Vendor Transportation, strange, mail services 1,204,754.00 Timor-Leste Unspecified Vendor Transportation, strange, mail services 7,500.00 Togo TITU-CA-FRICA (NINT TRADE UNION CONF.) Transportation, strange, mail services 7,500.00 Togo TITU-CA-FRICA (NINT TRADE UNION CONF.) Transportation, strange, mail services 7,500.00 Togo Unspecified Vendor Transportation, strange, mail services 4,713.02 Trimidad and Tobago Unspecified Vendor Transportation, strange, mail services 4,713.03 Trimidad and Tobago Unspecified Vendor Public order and security services 4,713.03 Trimidad and Tobago Unspecified Vendor Public order and security services 4,713.03 Trimidad and Tobago Unspecified Vendor Public order and security services 4,713.03 Trimidad and Trotago Unspecified Vendor Transportation, strange, mail services 4,713.03 Trimidad and Trotago Unspecified Vendor Transportation, strange, mail services 4,713.03 Trimidad und Trotago Unspecified Vendor Transportation, strange, mail services 5,713.03 Trimidad und Trotago Unspecified Vendor Transportation, strange, mail services 5,713.03 Truitey Unspecified Vendor Transportation, strange, mail services 5,713.03 Truitey Unspecified Vendor Transportation, strange, mail services 5,713.03 Truitey Unspecified Vendor Transportation, strange, mail services 5,714.00 Truitey Unspecified Vendor Transportation, strange,	- :			
Timock_laste Unspecified Vendor Education and framing services 4,0,603.05		·	<u> </u>	
Timost_estes Unspecified Vendor Furniture 50.8850.05		·		
Timort-Leste Unspecified Vereior Management and admin services 1,204,754.88 Timort-Leste Unspecified Vereior Paper materials and products 69,878.38 Timort-Leste Unspecified Vereior Public sector related services 975,035.38 Timort-Leste Unspecified Vereior Public sector related services 975,035.38 Topo TIUC_AFRICO, (WITT_TIMOR UNION CONF) Politic and over a lating services 50,000.00 Timort TIMOR CONTROL (WITT_TIMOR UNION CONF) Politic and over a lating services 50,000.00 Timort Timort Management and admin services 30,000.00 Timort Timort Management and admin services 47,536.80 Timidad and Tokapo Unspecified Vereior Timort 40,008.88 Timidad and Tokapo Unspecified Vereior Timort Management and admin services 40,008.88 Timidad Unspecified Vereior Timort Management and admin services 51,812.22 Timidad Unspecified Vereior Management and admin services 58,000.00 Timidad Unspecified Vereior Management and	Timor-Leste	Unspecified Vendor	Education and training services	46,063.05
Timos Leste Unspecified Vendor Paper materials and products 69.978.38 Timos Leste Unspecified Vendor Public soctor related services 13.46656 Togo ITIDS AND CALL (NIT LTRADE LINION CONF.) Transportation, storage, mail services 40.003.00 Togo TID CA-FIECK (NIT LTRADE LINION CONF.) Transportation, storage, mail services 40.003.00 Togo TID CA-FIECK (NIT LTRADE LINION CONF.) Transportation, storage, mail services 40.134.00 Togo TID CA-FIECK (NIT LTRADE LINION CONF.) Transportation, storage, mail services 40.134.00 Trinidad and Totagp Unspecified Vendor Management and somits services 31.69.00 Trinidad and Totagp Unspecified Vendor Transportation, storage, mail services 31.69.00 Trinidad and Totagp Unspecified Vendor Management and admin services 31.15.71 Trinidad and Totagp Unspecified Vendor Management and admin services 11.15.71 Trinidad and Totage Unspecified Vendor Management and admin services 11.15.71 Trusky Unspecified Vendor Mort Vendor Vendor Vendor 11.15.71 Tur	Timor-Leste	Unspecified Vendor	Furniture	56,850.00
Timoc.Laste Unspacefied Vendor Public sector related services 134.695.88	Timor-Leste	Unspecified Vendor	Management and admin services	1,204,754.86
TimocLeste	Timor-Leste	Unspecified Vendor	Paper materials and products	69,978.38
Togo	Timor-Leste	Unspecified Vendor	Public sector related services	134,695.98
Togo	Timor-Leste	·		
Togo ITUCAFRICA (INTL TRADE UNION CONF.) Transportation, storage, mail services 43,134.20 Unspecified Vendor Management and admin services 387,422.00 Unspecified Vendor Management and admin services 387,422.00 Unspecified Vendor Public sector and security services 47,550.38 Trinidad and Tobago Unspecified Vendor Public sector related services 31,699.39 Trinidad and Tobago Unspecified Vendor Public sector related services 31,699.39 Trinidad and Tobago Unspecified Vendor Public sector related services 31,699.39 Trinidad and Tobago Unspecified Vendor Transportation, storage, mail services 50,592.72 Truitida Unspecified Vendor Management and admin services 50,592.72 Truitida Unspecified Vendor Transportation, storage, mail services 50,592.72 Truitida Unspecified Vendor Molor vendos and part services 50,592.72 Truitida Unspecified Vendor Molor vendos and part services 50,592.72 Truitidad Unspecified Vendor Molor vendos and part services 50,592.72 Truitidad Unspecified Vendor Public cord and security services 50,592.72 Truitidad Unspecified Vendor Transportation, storage, mail services 50,709.65 Truitidad Unspecified Vendor Transportation, storage, mail services 442,607.79 Unspecified Vendor Transportation, storage, mail services 50,304.45 54 Upanda Unspecified Vendor Management and admin services 880,176.62 Ursaine Unspecified Vendor Management and admin services 880,176.62 Ursaine Unspecified Vendor Management and admin services 38,050.05 Ursaine Molor Vendor Management and admin services 10,000.00 United Kingdom of Great Britain and Northern in CARDIF FUNIVERSITY Management and admin services 10,000.00 United Kingdom of Great Britain and Northern in CARDIF FUNIVERSITY Management and admin services 120,000.00 United Kingdom of Great Britain and Northern in CARDIF FUNIVERSITY Management and admin services 120,000.00 United Kingdom of Great Britain and Northern in CARDIF FUNIVERSITY Management and admin services 120,000.00 United Kingdom of Great Britain and Northern in CARDIF FUNIVERSITY Management and admin service			-	·
Togo	ū .	,		
Trinidad and Tobapo Unspecified Vendor Public order and security services 47,530.38	-		-	
Trinidad and Tobago	-	•		
Tinidad and Tobago Unspecified Vendor Transportation, storage, mail services Unspecified Vendor Transportation, storage, mail services Unspecified Vendor Transportation, storage, mail services Tunista Unspecified Vendor Transportation, storage, mail services Ses, 227-24 Turkey Unspecified Vendor Motor vehicles and parts Turkey Unspecified Vendor Public order and security services Ses, 797-55 Turkey Unspecified Vendor Public order and security services Ses, 799-55 Turkey Unspecified Vendor Public order and security services Ses, 799-55 Turkey Unspecified Vendor Public order and security services Ses, 799-55 Turkey Unspecified Vendor Public order and security services Ses, 799-55 Unganda Unspecified Vendor Public order and security services Ses, 799-55 Unganda Unspecified Vendor Unspecified Vendor Public order and security services Ses, 799-55 Undanda Unspecified Vendor Unspecified Vendor Warnagement and admin services Work of Ses, 799-55 Undanda Unspecified Vendor Unspecified Vendor Warnagement and admin services Work of Ses, 799-55 Undanda Unspecified Vendor Unspecified Vendor Warnagement and admin services Work of Ses West of Ses, 799-55 Undanda Unspecified Vendor Unspecified Vendor Warnagement and admin services Work of Ses West of Ses, 799-55 Undanda Unspecified Vendor Work of Ses West of Ses, 799-55 Undanda Unspecified Vendor Work of Ses West of Ses, 799-55 Undanda Unspecified Vendor Work of Ses West of Ses, 799-55 Undanda Unspecified Vendor Work of Ses West of Ses, 799-55 Undanda Work of Ses West	•	•	•	
Tinidad and Tobago Unspecified Vendor Management and admin services 1,115,711.88 Unspecified Vendor Management and admin services 1,115,711.88 Unspecified Vendor Management and admin services 55,927.24 Unspecified Vendor Motor Vehicles and parts 30,000.00 Turkey Unspecified Vendor Motor Vehicles and parts 718,880.77 Unkey Unspecified Vendor Public order and security services 58,790.85 Turkey Unspecified Vendor Public order and security services 58,790.85 Turkey Unspecified Vendor Public order and security services 58,790.85 Turkey Unspecified Vendor Public order and security services 58,740.45 Uganda Unspecified Vendor Public order and security services 58,444.65 Uganda Unspecified Vendor Unstead Kingdom of Great Britain and Northern in CKROCK, PAUL JAMES 122812 Management and admin services Unstead Vendor Unstead Kingdom of Great Britain and Northern in KPECH LINE PLUD Management and admin services Unstead Kingdom of Great Britain and Northern in KPECH LINE PLUD Unstead Kingdom of Great Britain and Northern in KPECH LINE PLUD Unstead Kingdom of Great Britain and Northern in KPECH LINE PLUD Unstead Kingdom of Great Britain and Northern in KPECH LINE PLUD Unstead Kingdom of Great Britain and Northern in KPECH LINE PLUD Unstead Kingdom of Great Britain and Northern in KPECH LINE PLUD Unstead Kingdom of Great Britain and Northern in KPECH LINE	ū	·	·	
Tunisia Unspecified Vendor Transportation, storage, mail services 563,927.24 Turkey unspecified Vendor Transportation, storage, mail services 563,927.24 Turkey Unspecified Vendor Motor vehicles and parts 30,000.00 Turkey Unspecified Vendor Management and admin services 58,709.65 Turkey Unspecified Vendor Public corder and security services 58,709.65 Turkey Unspecified Vendor Public corder and security services 58,709.65 Turkey Unspecified Vendor Transportation, storage, mail services 58,709.65 Unley Grand Unspecified Vendor Editorial, design, graphic services 53,444.54 Uganda Unspecified Vendor Editorial, design, graphic services 30,245.44.54 Uganda Unspecified Vendor Management and admin services 30,245.44.54 Uganda Unspecified Vendor Management and admin services 30,245.45 Uganda Unspecified Vendor Transportation, storage, mail services 80,176.62 Unlarie Kingdom of Great Britain and Northern In CARDIFE UNIVERSITY Management and admin services 59,990.00 Unlated Kingdom of Great Britain and Northern In ERGON ASSOCIATES LTD Management and admin services 20,000.00 Unlated Kingdom of Great Britain and Northern In ERGON ASSOCIATES LTD Management and admin services 43,730.00 Unlated Kingdom of Great Britain and Northern In ERGON ASSOCIATES LTD Management and admin services 53,700.00 Unlated Kingdom of Great Britain and Northern In ERGON ASSOCIATES LTD Management and admin services 43,730.00 Unlated Kingdom of Great Britain and Northern In SPEAK THE SPEECH HTD Management and admin services 53,700.00 Unlated Kingdom of Great Britain and Northern In SPEAK THE SPEECH HTD Management and admin services 53,700.00 Unlated Kingdom of Great Britain and Northern In SPEAK THE SPEECH HTD Management and admin services 53,700.00 Unlated Kingdom of Great Britain and Northern In SPEEAK THE SPEECH HTD Management and admin services 60,700.00 Unlated Kingdom of Great Britain and Northern In SPEEAK THE SPEECH HTD Management Admin services 60,700.00 Unlated Kingdom of Great Britain and Northern In SPEEAK THE SPEECH HTD Management Admin s	•	•		
Turisia Unspecified Vendor Motor vehicles and part 30,000 Turkey unspecified Vendor Motor vehicles and part 30,000 Turkey Unspecified Vendor Management and admin services 718,680 77.0 Turkey Unspecified Vendor Public order and security services 87,079.65 Turkey Unspecified Vendor Public order and security services 87,079.65 Turkey Unspecified Vendor Public order and security services 93,445.77 Turkey Unspecified Vendor Editorial, design, graphics services 34,447.80 Uganda Unspecified Vendor Management and admin services 360,245.84 Uganda Unspecified Vendor Management and admin services 380,276.80 Ukraine North Motor In CARDIFF UNIVERSITY Management and admin services 36,990.00 United Kingdom of Great Britain and Norther in CARDIFF UNIVERSITY Management and admin services 51,900.00 United Kingdom of Great Britain and Norther in CARDIFF UNIVERSITY Management and admin services 51,200.00 United Kingdom of Great Britain and Norther in CARDIFF UNIVERSITY Management and admin services 51,200.00 United Kingdom of Great Britain and Norther in CARDIFF UNIVERSITY Management and admin services 51,200.00 United Kingdom of Great Britain and Norther in CARDIFF UNIVERSITY Management and admin services 51,200.00 United Kingdom of Great Britain and Norther in SPEAN THE SPEECH LTD Management and admin services 52,000.00 United Kingdom of Great Britain and Norther in SPEAN THE SPEECH LTD Edit Management and admin services 50,000.00 United Kingdom of Great Britain and Norther in SPEAN THE SPEECH LTD Edit Management and admin services 60,000.00 United Kingdom of Great Britain and Norther in SPEAN THE SPEECH LTD Edit Management and admin services 60,000.00 United Kingdom of Great Britain and Norther in SPEAN THE SPEECH LTD Edit Management and admin services 60,000.00 United Kingdom of Great Britain and Norther in SPEAN THE SPEECH LTD Edit Management and admin services 60,000.00 United Kingdom of Great Britain and Norther in SPEAN THE SPEECH LTD Edit Management and admin services 60,000.00 United Republic of Tanzania Unspecified Vend	<u> </u>	·		
Turkey Unspecified Vendor Motor Verbices and parts 3,00,000 Turkey Unspecified Vendor Management and admin services 58,709,65 Turkey Unspecified Vendor Public order and security services 58,709,65 Ungrada Unspecified Vendor Editorial, design, graphic services 53,444,54 Uganda Unspecified Vendor Hard Services 360,245 Uganda Unspecified Vendor Transportation, storage, mail services 360,245 Uraine NON-COVERNIMENTAL, ORGANIZATION* the Ukranian Amagement and admin services 369,265 Uraine NON-COVERNIMENTAL, ORGANIZATION* the Ukranian Amagement and admin services 36,900 United Kingdom of Great Britain and Northern in CARDIFF UNIVERSITY Management and admin services 55,112,00 United Kingdom of Great Britain and Northern in ERGON ASSOCIATES LTD Management and admin services 537,000 United Kingdom of Great Britain and Northern in SAVE THE CHILDREN FUND Management and admin services 592,882,00 United Kingdom of Great Britain and Northern in SYECHAL CONTINGENCY RISKS LIMITED Management and admin services 80,000,00 United Kingdom of Great Britain and Northern in VILLUS LIMITED		•	•	
Turkey Unspecified Vendor Management and admin services 17,889,779.55 Turkey Unspecified Vendor Public order and security services 42,807,79.55 Turkey Unspecified Vendor Editorial, design, graphic services 53,444,54 Uganda Unspecified Vendor Management and admin services 380,245,84 Uganda Unspecified Vendor Transportation, storage, mill services 880,716.62 Ukraine NON-COVERNIMENTAL ORGANIZATION * the Ukrainan Management and admin services 59,90.00 United Kingdom of Great Britain and Northern in CARDOK, PAUL, JAMES 122612 Management and admin services 126,000.00 United Kingdom of Great Britain and Northern in CROOK, PAUL, JAMES 122612 Management and admin services 157,000.00 United Kingdom of Great Britain and Northern in COC CONSULTING PLC Engineering and research services 537,100.00 United Kingdom of Great Britain and Northern in SPEAK THE SPEECH LTD Engineering and research services 507,000.00 United Kingdom of Great Britain and Northern in SPEAK THE SPEECH LTD Education and training services 80,000.00 United Kingdom of Great Britain and Northern in SPEAK THE SPEECH LTD Education and training services 80,706.31 <td></td> <td>·</td> <td></td> <td></td>		·		
Turkey Unspecified Vendor Transportation, Seg., mail services 42,607.79 Uganda Unspecified Vendor Transportation, storage, mail services 53,444.54 Uganda Unspecified Vendor Management and services 36,444.54 Uganda Unspecified Vendor Management and mins services 38,045.84 Uganda Unspecified Vendor Transportation, storage, mail services 88,0176.62 Uratine NON-GOVERNMENTAL ORGANIZATION "the Ukrainiam Management and services 58,090.00 United Kingdom of Great Britain and Northern in CARDIFF UNIVERSITY Management and admin services 56,112.00 United Kingdom of Great Britain and Northern in CARDIFF UNIVERSITY Management and admin services 56,112.00 United Kingdom of Great Britain and Northern in KEROON, FAUL JAMES 122612 Management and admin services 12,000.00 United Kingdom of Great Britain and Northern in KEROON ASSOCIATES LTD Management and admin services 43,730.00 United Kingdom of Great Britain and Northern in KEROON ASSOCIATES LTD Management and admin services 53,710.00 United Kingdom of Great Britain and Northern in KEROON ASSOCIATES LTD Education and trains services 502,882.00 United Kingdom of Great Britain and Northern in KEROON ASSOCIATES LTD Education and trains services 502,882.00 United Kingdom of Great Britain and Northern in KEROON ASSOCIATES LTD Education and trains services 502,882.00 United Kingdom of Great Britain and Northern in KEROON ASSOCIATES LTD Education and trains services 502,882.00 United Kingdom of Great Britain and Northern in KEROON ASSOCIATES LTD Education and trains services 502,882.00 United Kingdom of Great Britain and Northern in KEROON ASSOCIATES (UNIVERSITY Education Administration Services 502,882.00 United Republic of Great Britain and Northern in KEROON ASSOCIATES (UNIVERSITY Education Administration Services 502,882.00 United Republic of Tanzania Unspecified Vendor Education and trains services 502,890.00 United Republic of Tanzania Unspecified Vendor Education and trains services 50,890.00 United Republic of Tanzania Unspecified Vendor Tanzania Unspecified Vendor Tanzania Un	-	•		
Turkey Unspedified Vendor Transportation, storage, mail services 424,807.79 (Japada Unspedified Vendor Editorial, design, policis exvices 38,444.54 (Japada Unspedified Vendor Management and admin services 880,746.52 (Uranie Unspedified Vendor Transportation, storage, mail services 88,950.00 (Uranie No. CovernMentral, CRANIZATION* the Ukrainian Management and admin services 38,950.00 (Uranie Michagom of Great Britain and Northern in CROOK, PAUL JAMES 122812 Management and admin services 126,000.00 (Intel difugiodom of Great Britain and Northern in CROOK, PAUL JAMES 122812 Management and admin services 126,000.00 (Intel difugiodom of Great Britain and Northern in CROOK, PAUL JAMES 122812 Management and admin services 126,000.00 (Intel difugiodom of Great Britain and Northern in CROOK, PAUL JAMES 122812 Management and admin services 537,100.00 (Intel difugiodom of Great Britain and Northern in CROOK ASSOCIATES LTD Management and admin services 537,100.00 (Intel difugiodom of Great Britain and Northern in SPEAK THE SPEECH LTD Management and admin services 537,100.00 (Intel difugiodom of Great Britain and Northern in SPEAK THE SPEECH LTD Education and training services 80,706.31 (Intel difugiodom of Great Britain and Northern in SPEAK THE SPEECH LTD Education and training services 80,706.31 (Intel difugiodom of Great Britain and Northern in WILLIS LIMITED Final Education and training services 80,706.31 (Intel difugiodom of Great Britain and Northern in WILLIS LIMITED Final Education and training services 127,105.26 (Intel Republic of Tanzania Unspecified Vendor Final Education of Great Britain and Northern in WILLIS LIMITED Final Education of Great Britain and Northern in WILLIS LIMITED Final Education of Great Britain and Northern in WILLIS LIMITED Final Education of Great Britain and Northern in WILLIS LIMITED Final Education of Great Britain and Northern in WILLIS LIMITED Final Education of Great Britain and Northern in WILLIS LIMITED Final Education of Great Britain and Northern in WILLIS LIMITED Final Education	Turkey	Unspecified Vendor	Management and admin services	718,680.77
Uganda Unspecified Vendor Editorial, design, graphic services 53,444,55 Uganda Unspecified Vendor Management and admin services 880,766,52 Usraine NON-GOVERNMENTAL ORGANIZATION* the Ukrainal Management and admin services 88,076,62 Ukraine NON-GOVERNMENTAL ORGANIZATION* the Ukrainal Management and admin services 55,112,00 United Kingdom of Great Britain and Northern in CARDIFF UNIVERSITY Management and admin services 55,112,00 United Kingdom of Great Britain and Northern in CROKO, PAUL JAMES 122612 Management and admin services 43,730,00 United Kingdom of Great Britain and Northern in CROKO, PAUL JAMES 122612 Management and admin services 537,100.00 United Kingdom of Great Britain and Northern in CSC CONSULTING PLC Engineering and research services 537,100.00 United Kingdom of Great Britain and Northern in SPEAK THE SPEECH LTD Management and admin services 502,922.00 United Kingdom of Great Britain and Northern in SPEAK THE SPEECH LTD Management and admin services 60,706,31 United Kingdom of Great Britain and Northern in SPEAK THE SPEECH LTD Education and Varianty services 60,706,31 United Kingdom of Great Britain and Northern in SPEAK THE SPEECH LTD Education and Varianty services 70,700,00 United Kingdom of Great Britain and Northern in SPEAK THE SPEECH LTD Financial and insurance services 70,700,00 United Ringdom of Great Britain and Northern in SPEAK THE SPEECH LTD Financial and insurance services 71,7105,26 United Ringdom of Great Britain and Northern in SPEAK THE SPEECH LTD Financial and insurance services 71,7105,26 United Ringdom of Great Britain and Northern in SPEAK THE SPEECH LTD Financial and insurance services 71,7105,26 United Republic of Tanzania Unspecified Vendor Public order and services 71,7105,26 United Republic of Tanzania Unspecified Vendor Republic of Tanzania Unspecified Vendor Public order and security services 10,85,350,45 United Republic of Tanzania Unspecified Vendor Public sector and security services 75,860,00 United Republic of Tanzania Unspecified Vendor Transportation, storage, m	Turkey	Unspecified Vendor	Public order and security services	58,709.65
Uganda Unspecified Vendor Management and admin services 880,176.62 Ukraine NON-GOVERNMENTAL ORGANIZATION "the Ukrainian Management and admin services 36,950.00 United Kingdom of Great Britain and Norther in CARDIFE UNIVERSITY Management and admin services 56,112.00 United Kingdom of Great Britain and Norther in CROOK, PAUL, JAMES 122812 Management and admin services 126,000.00 United Kingdom of Great Britain and Norther in CROOK, PAUL, JAMES 122812 Management and admin services 126,000.00 United Kingdom of Great Britain and Norther in CROOK PAUL, JAMES 122812 Management and admin services 37,100.00 United Kingdom of Great Britain and Norther in CSC CONSULTING PLC Engineering and research services 57,100.00 United Kingdom of Great Britain and Norther in CSC CONSULTING PLC Engineering and research services 50,2082.00 United Kingdom of Great Britain and Norther in SPECIAL CONTINGENCY RISKS LIMITED Management and admin services 80,000.00 United Kingdom of Great Britain and Norther in SPECIAL CONTINGENCY RISKS LIMITED Education and training services 80,000.00 United Kingdom of Great Britain and Norther in VILLIS LIMITED Engineering and research services 77,600.00 United Republic of Tanzania EATS AFRICAN TRADE UNION CONFEDERATION—EAT Politics and clieriains services 77,600.00 United Republic of Tanzania Unspecified Vendor Education and frainis services 90,503.96 United Republic of Tanzania Unspecified Vendor Education and minis services 16,853.91 United Republic of Tanzania Unspecified Vendor Public sector related services 76,560.00 United Republic of Tanzania Unspecified Vendor Public sector related services 76,560.00 United Republic of Tanzania Unspecified Vendor Public sector related services 76,560.00 United Republic of Tanzania Unspecified Vendor Public sector related services 96,828.31 United States of America 1808 EYE STREET, Inc Management and admin services 96,828.31 United States of America Unspecified Vendor Public sector related services 96,828.31 United States of America Unspecified Vendor Transportation	Turkey	Unspecified Vendor	Transportation, storage, mail services	442,607.79
Uganda Unspecified Vendor Transportation, storage, mail services 36,99.00 United Kingdom of Great Britain and Northern in CARDIFF UNIVERSITY Management and admin services 56,112.00 United Kingdom of Great Britain and Northern in CROKO, FAUL JAMES 122812 Management and admin services 126,000.00 United Kingdom of Great Britain and Northern in CROKO, FAUL JAMES 122812 Management and admin services 132,000.00 United Kingdom of Great Britain and Northern in CROKO, FAUL JAMES 122812 Management and admin services 337,100.00 United Kingdom of Great Britain and Northern in CSC CONSULTING PLC Engineering and research services 537,100.00 United Kingdom of Great Britain and Northern in SAVE THE CHILDREN FUND Management and admin services 502,892.00 United Kingdom of Great Britain and Northern in SAVE THE CHILDREN FUND Management and admin services 80,000.00 United Kingdom of Great Britain and Northern in SPECIAL CONTINGENCY RISKS LIMITED Management and admin services 80,000.00 United Kingdom of Great Britain and Northern in SPECIAL CONTINGENCY RISKS LIMITED Management and admin services 97,760.00 United Republic of Torazania Inspecified Vendor Part of Great Britain and Northern in WILLIS LIMITED Financial and insurance services 97,760.00 United Republic of Tarazania Unspecified Vendor Education and training services 98,539,68 United Republic of Tarazania Unspecified Vendor Education and training services 98,539,68 United Republic of Tarazania Unspecified Vendor Public corder and security services 98,539,68 United Republic of Tarazania Unspecified Vendor Public corder and security services 98,58,531 United Republic of Tarazania Unspecified Vendor Public corder and security services 98,58,531 United Republic of Tarazania Unspecified Vendor Public sector research services 98,68,38 United States of America Unspecified Vendor Transportation, storage, mail services 98,68,38 United States of America Unspecified Vendor Transportation, storage, mail services 98,68,38 United States of America Unspecified Vendor Transportation, stora	Uganda	Unspecified Vendor	Editorial, design, graphic services	53,444.54
Ukraline NON-GOVERNMENTAL ORGANIZATION "the Ukrainian Management and admin services 56,112.00 United Kingdom of Great Britain and Norther in CAROIFE UNIVERSITY Management and admin services 156,112.00 United Kingdom of Great Britain and Norther in CROOK PAUL JAMES 122612 Management and admin services 128,000.00 United Kingdom of Great Britain and Norther in CREGON ASSOCIATES LTD Management and admin services 3,730.00 United Kingdom of Great Britain and Norther in CREGON ASSOCIATES LTD Management and admin services 522,822.00 United Kingdom of Great Britain and Norther in SPEAK THE SPEECH LTD Engineering and research services 522,822.00 United Kingdom of Great Britain and Norther in SPEAK THE SPEECH LTD Engineering and research services 80,000.00 United Kingdom of Great Britain and Norther in SPEAK THE SPEECH LTD Engineering and research services 80,000.00 United Kingdom of Great Britain and Norther in SPEAK THE SPEECH LTD Engineering and research services 77,600.00 United Kingdom of Great Britain and Norther in KILLIS LIMITED Financial and International Part Agriculture Medical P	Uganda	Unspecified Vendor	Management and admin services	360,245.84
Ukraline NON-GOVERNMENTAL ORGANIZATION "the Ukrainian Management and admin services 56,112.00 United Kingdom of Great Britain and Norther in CAROIFE UNIVERSITY Management and admin services 156,112.00 United Kingdom of Great Britain and Norther in CROOK PAUL JAMES 122612 Management and admin services 128,000.00 United Kingdom of Great Britain and Norther in CREGON ASSOCIATES LTD Management and admin services 3,730.00 United Kingdom of Great Britain and Norther in CREGON ASSOCIATES LTD Management and admin services 522,822.00 United Kingdom of Great Britain and Norther in SPEAK THE SPEECH LTD Engineering and research services 522,822.00 United Kingdom of Great Britain and Norther in SPEAK THE SPEECH LTD Engineering and research services 80,000.00 United Kingdom of Great Britain and Norther in SPEAK THE SPEECH LTD Engineering and research services 80,000.00 United Kingdom of Great Britain and Norther in SPEAK THE SPEECH LTD Engineering and research services 77,600.00 United Kingdom of Great Britain and Norther in KILLIS LIMITED Financial and International Part Agriculture Medical P	Uganda	Unspecified Vendor	Transportation, storage, mail services	880,176.62
United Kingdom of Great Britain and Northern in CARDIFF UNIVERSITY Management and admin services 126,000 United Kingdom of Great Britain and Northern in CROOK, PAUL, JAMES 122612 Management and admin services 37,000 United Kingdom of Great Britain and Northern in CROOK, PAUL, JAMES 122612 Management and admin services 53,7100,00 United Kingdom of Great Britain and Northern in CROOK, PAUL, JAMES 122612 United Kingdom of Great Britain and Northern in SAVE THE CHILDREN FUND Management and admin services 50,700,000 United Kingdom of Great Britain and Northern in SAVE THE CHILDREN FUND Management and admin services 80,000,000 United Kingdom of Great Britain and Northern in SPECKI THE SPEECH LTD Education and training services 80,000,000 United Kingdom of Great Britain and Northern in WILLIS LIMITED Financial and insurance services 127, 105,26 United Kingdom of Great Britain and Northern in WILLIS LIMITED Financial and insurance services 127, 105,26 United Kingdom of Great Britain and Northern in WILLIS LIMITED Financial and insurance services 127, 105,26 United Kingdom of Great Britain and Northern in WILLIS LIMITED Financial and insurance services 127, 105,26 United Republic of Tanzania Unspecified Vendor Education and training services 136,539,65 United Republic of Tanzania Unspecified Vendor Education and training services 156,826,11 United Republic of Tanzania Unspecified Vendor Public order and security services 158,836,11 United Republic of Tanzania Unspecified Vendor Public order and security services 158,836,839,839,830 United States of America 150,000,000 United Kepublic of Tanzania Unspecified Vendor Public sector related services 150,000,000 United Kepublic of Tanzania Unspecified Vendor Public sector related services 158,836,839,839,830 United States of America Unspecified Vendor Tr	-	NON-GOVERNMENTAL ORGANIZATION " the Ukrainian		36.950.00
United Kingdom of Great Birtian and Northern In ERGON ASSOCIATES LTD Management and admin services 43,730.00 United Kingdom of Great Birtian and Northern In GCS CONSULTING PLC Engineering and research services 537,100.00 United Kingdom of Great Birtian and Northern In SAVE THE CHILDREN FUND Management and admin services 502,882.00 United Kingdom of Great Birtian and Northern In SAVE THE CHILDREN FUND Management and admin services 80,706.31 United Kingdom of Great Birtian and Northern In SPECHAL CONTINGENCY RISKS LIMITED Education and training services 80,000.00 United Kingdom of Great Birtian and Northern In SPECHAL CONTINGENCY RISKS LIMITED Education and training services 127,105.26 United Kingdom of Great Birtian and Northern In SPECHAL CONTINGENCY RISKS LIMITED Financial and Insurance services 127,105.26 United Kingdom of Great Birtian and Northern In SPECHAL CONTINGENCY RISKS LIMITED Financial and southern In WILLS LIMITED Financial and on Great Birtian and Northern In VERNAR TECHNOLOGIES (UK) LIMITED Financial and orion administration of Great Birtian and Northern In VERNAR TECHNOLOGIES (UK) LIMITED Financial and orion administration of Great Birtian and Northern In VERNAR TECHNOLOGIES (UK) LIMITED Financial and orion administration of Great Birtian and Northern In VERNAR TECHNOLOGIES (UK) LIMITED Financial and orion administration of Great Birtian and Northern In VERNAR TECHNOLOGIES (UK) LIMITED Financial and orion administration of Tanzania Unspecified Vendor Education and training services 18,6339 and United Republic of Tanzania Unspecified Vendor Public sector related services 76,660.00 United Republic of Tanzania Unspecified Vendor Public sector related services 76,660.00 United Republic of Tanzania Unspecified Vendor Tansportation, storage, mail services 15,680.00 United States of America Unspecified Vendor Tansportation, storage, mail services 50,000.00 United States of America Unspecified Vendor Management and adminis services 61,400.00 United States of America Unspecified Vendor Management and adm			<u> </u>	
United Kingdom of Great Birlain and Northern in ERGON ASSOCIATES LTD Management and admin services 537,100.00 United Kingdom of Great Birlain and Northern in COS CONSULTING PLC Engineering and research services 537,100.00 United Kingdom of Great Birlain and Northern in SPECIAL CONTINGENUP United Kingdom of Great Birlain and Northern in SPECIAL CONTINGENUP Education and training services 80,000.00 United Kingdom of Great Birlain and Northern in SPECIAL CONTINGENUP RISKS LIMITED Management and admin services 80,000.00 United Kingdom of Great Birlain and Northern in WILLIS LIMITED Financial and insurance services 127, 105.26 United Kingdom of Great Birlain and Northern in WILLIS LIMITED Financial and insurance services 127, 105.26 United Kingdom of Great Birlain and Northern in WILLIS LIMITED Financial and insurance services 127, 105.20 United Republic of Tanzania Unspecified Vendor United Republic of Tanzania Unspecified Vendor Education and training services 136,539.65 United Republic of Tanzania Unspecified Vendor Education and training services 1,085,298.54 United Republic of Tanzania Unspecified Vendor Public order and security services 1,082,298.54 United Republic of Tanzania Unspecified Vendor Public order and security services 1,082,298.54 United Republic of Tanzania Unspecified Vendor Public service related services 1,082,298.54 United Republic of Tanzania Unspecified Vendor Transportation, storage, mail services 1,552,863.82 United States of America 1,085,647,640 United Republic of Tanzania Unspecified Vendor Transportation, storage, mail services 1,552,863.82 United States of America 1,085,647,640 United States of America 1,085,647,640 United States of America 1,085,647,640 United States of America United St	ŭ		•	
United Kingdom of Great Britain and Northem In CSS CONSULTING PLC United Kingdom of Great Britain and Northem In SAVE THE CHILDREN FUND Anagement and admin services Month of Great Britain and Northem In SPEAK THE SPECH LTD Education and training services B0,706.31 United Kingdom of Great Britain and Northem In SPECIAL CONTINGENCY RISKS LIMITED Hinde Kingdom of Great Britain and Northem In SPECIAL CONTINGENCY RISKS LIMITED Hinde Kingdom of Great Britain and Northem In WILLIS LIMITED Financial and insurance services 17,705.26 United Kingdom of Great Britain and Northem In ZENSAR TECHNOLOGIES (UK) LIMITED Financial and insurance services 77,600.00 United Republic of Tanzania EAST AFRICAN TRADE UNION CONFEDERATION-EAT Politics exervices 77,600.00 United Republic of Tanzania Unspecified Vendor Public sector related services 1,089,298.54 United Republic of Tanzania Unspecified Vendor Public sector related services 76,560.00 United Republic of Tanzania Unspecified Vendor Public sector related services 76,560.00 United Republic of Tanzania Unspecified Vendor Public sector related services 76,560.00 United Republic of Tanzania Unspecified Vendor Transportation, storage, mail services 1,552,863.82 United States of America 188 EYE STREET, Inc Management and admin services 1,552,863.82 United States of America BASWARE, INC Engineering and research services 1,000.00 United States of America Unit	<u> </u>		<u> </u>	
United Kingdom of Great Britain and Northem In SAVE THE CHILDREN FUND Initiad Kingdom of Great Britain and Northem In SPEAK THE SPEECH LTD United Kingdom of Great Britain and Northem In SPEAK THE SPEECH LTD Education and training services 80,000.00 United Kingdom of Great Britain and Northem In WILLIS LIMITED Financial and insurance services 127,105.26 United Kingdom of Great Britain and Northem In WILLIS LIMITED Financial and insurance services 77,600.00 United Republic of Tanzania EAST AFRICAN TRADE UNION CONFEDERATION-EAT Politics and civic affairs services 10,000.00 United Republic of Tanzania Unspecified Vendor Public order and security services 56,826.11 United Republic of Tanzania Unspecified Vendor Public order and security services 76,560.00 United Republic of Tanzania Unspecified Vendor Public sector related services 1,552,863,32 United States of America 1808 EYE STREET, Inc Management and admin services United States of America 1808 EYE STREET, Inc Management and admin services Solonou. United States of America BASWARE, INC Engineering and research services 50,000.00 United States of America BASWARE, INC Engineering and research services 10,000.00 United States of America United States	•		•	
United Kingdom of Great Britain and Northern in SPECIAL CONTINGENCY RISKS LIMITED Management and admin services 80,000.00 United Kingdom of Great Britain and Northern in KPELNSAR TECHNOLOGIES (UK) LIMITED Financial and insurance services 77,600.00 United Kingdom of Great Britain and Northern in WILLIS LIMITED Financial and insurance services 77,600.00 United Republic of Tanzania EAST AFRICAN TRADE UNION CONFEDERATION-EAT Politics and civic affairs services 30,000.00 United Republic of Tanzania Unspecified Vendor Public order and security services 56,826.11 Unspecified Vendor Public of Tanzania Unspecified Vendor Public of Tanzania Unspecified Vendor Public of Tanzania Unspecified Vendor U	-			
United Kingdom of Great Britain and Northern Ir WILLIS LIMITED Financial and insurance services 127,105.26 United Kingdom of Great Britain and Northern Ir WILLIS LIMITED Financial and insurance services 177,600.00 United Kingdom of Great Britain and Northern Ir WILLIS LIMITED Financial and insurance services 77,600.00 United Kingdom of Great Britain and Northern Ir WILLIS LIMITED Financial and insurance services 77,600.00 United Republic of Tanzania EAST AFRICAN TRADE UNION CONFEDERATION-LAT Politics and civic affairs services 30,000.00 United Republic of Tanzania Unspecified Vendor Education and training services 36,39.60 United Republic of Tanzania Unspecified Vendor Education and training services 36,839.60 United Republic of Tanzania Unspecified Vendor Public order and security services 56,826.11 United Republic of Tanzania Unspecified Vendor Public order and security services 76,680.00 United Republic of Tanzania Unspecified Vendor Public sector related services 76,680.00 United Republic of Tanzania Unspecified Vendor Transportation, storage, mail services 36,880.80 United States of America 1808 EYE STREET, Inc Management and admin services 36,480.00 United States of America AJLUNI, SALEM 188873 Management and admin services 56,480.00 United States of America BASWARE, INC Engineering and research services 50,000.00 United States of America DLDSMAN, ERIC 199929 Management and admin services 310,000.00 United States of America United States of	•		•	•
United Kingdom of Great Britain and Northern In WILLIS LIMITED United Kingdom of Great Britain and Northern In ZENSAR TECHNOLOGIES (UK) LIMITED Engineering and research services 77,600.00 United Republic of Tanzania EAST AFRICAN TRADE UNION CONFEDERATION-EAT Politics and civic affairs services 30,000.00 United Republic of Tanzania Unspecified Vendor Editorial, design, graphic services 116,121.49 United Republic of Tanzania Unspecified Vendor Education and training services 11,692.49 United Republic of Tanzania Unspecified Vendor Management and admin services 1,099.298.54 United Republic of Tanzania Unspecified Vendor Public order and security services 76,660.00 United Republic of Tanzania Unspecified Vendor Public sector related services 76,660.00 United Republic of Tanzania Unspecified Vendor Public sector related services 76,660.00 United Republic of Tanzania Unspecified Vendor Transportation, storage, mail services 76,660.00 United Republic of Tanzania Unspecified Vendor Transportation, storage, mail services 76,660.00 United Republic of Tanzania Unspecified Vendor Transportation, storage, mail services 76,660.00 United States of America 1,000.00 United States of America 1,0	Ţ.			
United Republic of Tanzania LasT AFRICAN TRADE UNION CONFEDERATION-EAT Politics and civic affairs services Jone Control Republic of Tanzania LasT AFRICAN TRADE UNION CONFEDERATION-EAT Politics and civic affairs services Jone Confederation of Tanzania Unspecified Vendor Littled Republic of Tanzania Unspecified Vendor United Republic of Tanzania Unspecified Vendor Littled Republic of Tanzania Unspecified Vendor Public of Tanzania Unspecified Vendor Public of Tanzania Unspecified Vendor Public sector related services Jone Confederation Jone Conf	•		•	
United Republic of Tanzania Unspecified Vendor Editorial, design, graphic services 116,121.49 United Republic of Tanzania Unspecified Vendor Editorial, design, graphic services 116,121.49 United Republic of Tanzania Unspecified Vendor Education and training services 136,539.66 United Republic of Tanzania Unspecified Vendor Management and admin services 1,089,298.54 United Republic of Tanzania Unspecified Vendor Public order and security services 56,826.11 United Republic of Tanzania Unspecified Vendor Public sector related services 76,650.00 United Republic of Tanzania Unspecified Vendor Public sector related services 76,650.00 United Republic of Tanzania Unspecified Vendor Transportation, storage, mail services 136,880.82 United States of America 1808 EVE STREET, Inc Management and admin services 336,883.98 United States of America 1808 EVE STREET, Inc Management and admin services 336,883.98 United States of America 2 JUNI, SALEM 188873 Management and admin services 350,000.00 United States of America 2 ENCOMPASS LLC 2 Education and training services 350,000.00 United States of America 3 UNDERSITY - COLLEGE 3 Management and admin services 3 UNITED NATIONS - NEW YORK 3 Politics and civic affairs services 4 UNITED NATIONS DEVELOPMENT PROGRAMI Politics and civic affairs services 4 United States of America 4 Unspecified Vendor 4 United States of America 4 Unspecified Vendor 4 United States of America 4 Unspecified Vendor 5 Management and admin services 4 States 4 St	S .			
United Republic of Tanzania Unspecified Vendor Education and training services 36,539.66 United Republic of Tanzania Unspecified Vendor Unspecified Vendor Management and admin services 1,089,299.54 United Republic of Tanzania Unspecified Vendor Public order and security services 56,826.11 United Republic of Tanzania Unspecified Vendor Public sector related services 76,660.00 United Republic of Tanzania Unspecified Vendor Public sector related services 76,660.00 United Republic of Tanzania Unspecified Vendor Transportation, storage, mail services 1,552,863.82 United States of America Unspecified Vendor Transportation, storage, mail services 1,552,863.82 United States of America 1808 EYE STREET, Inc Management and admin services 336,883.98 United States of America AJLUNI, SALEM 188873 Management and admin services 56,480.00 United States of America BASWARE, INC Engineering and research services 50,000.00 United States of America United States of America UNDEANAN, ERIC 199929 Management and admin services 140,864.00 United States of America UNDP / UNITED NATIONS DEVELOPMENT PROGRAM Politics and civic affairs services 140,864.00 United States of America UNITED NATIONS - NEW YORK Politics and civic affairs services 140,479.00 United States of America Unspecified Vendor Management and admin services 140,479.00 United States of America Unspecified Vendor Management and admin services 140,479.00 United States of America Unspecified Vendor Transportation, storage, mail services 140,479.00 United States of America Unspecified Vendor Transportation, storage, mail services 140,479.00 United States of America Unspecified Vendor Transportation, storage, mail services 140,479.00 United States of America Unspecified Vendor Transportation, storage, mail services 140,479.00 United States of America Unspecified Vendor Transportation, storage, mail services 140,479.00 United States of America Unspecified Vendor Transportation, storage, mail services 140,479.00 United States of America Unspecified Vendor Transportation, storage, ma	•	, ,	•	
United Republic of Tanzania Unspecified Vendor Management and admin services 1,089,298,54 United Republic of Tanzania Unspecified Vendor Management and admin services 1,089,298,54 United Republic of Tanzania Unspecified Vendor Public order and security services 56,826,11 United Republic of Tanzania Unspecified Vendor Public sector related services 76,560,00 United Republic of Tanzania Unspecified Vendor Transportation, storage, mail services 1,552,863,82 United States of America 1808 EYE STREET, Inc Management and admin services 336,883,98 United States of America AJLUNI, SALEM 188873 Management and admin services 56,480,00 United States of America BASWARE, INC Engineering and research services 50,000,00 United States of America ENCOMPASS LLC Engineering and research services 35,000,00 United States of America ENCOMPASS LLC Engineering and research services 140,864,00 United States of America UNDR/NUNERSITY - COLLEGE Politics and civic affairs services 140,864,00 United States of America UNDP / UNITED NATIONS DEVELOPMENT PROGRAMI Politics and civic affairs services 140,864,00 United States of America UNDP / UNITED NATIONS DEVELOPMENT PROGRAMI Politics and civic affairs services 142,465,00 United States of America Unspecified Vendor Transportation, storage, mail services 142,465,00 United States of America Unspecified Vendor Transportation, storage, mail services 142,465,00 United States of America Unspecified Vendor Transportation, storage, mail services 142,407,88 Uzbekistan Unspecified Vendor Transportation, storage, mail services 142,407	·			
United Republic of Tanzania Unspecified Vendor Public order and security services 56,826.11 United Republic of Tanzania Unspecified Vendor Public sector related services 76,560.00 United Republic of Tanzania Unspecified Vendor Public sector related services 76,560.00 United Republic of Tanzania Unspecified Vendor Transportation, storage, mail services 1,552,863.82 United States of America 1808 EYE STREET, Inc Management and admin services 336,883.98 United States of America AJLUNI, SALEM 188873 Management and admin services 55,480.00 United States of America BASWARE, INC Engineering and research services 50,000.00 United States of America BASWARE, INC Engineering and research services 33,000.00 United States of America ENCOMPASS LLC Education and training services 33,000.00 United States of America OLDSMAN, ERIC 199929 Management and admin services 140,864.00 United States of America UNDRASY LICE Politics and civic affairs services 210,731.00 United States of America UNITED NATIONS DEVELOPMENT PROGRAMI Politics and civic affairs services 618,025.00 United States of America UNITED NATIONS DEVELOPMENT PROGRAMI Politics and civic affairs services 642,496.00 United States of America UNITED NATIONS - NEW YORK Politics and civic affairs services 642,496.00 United States of America Unspecified Vendor Management and admin services 94,473.07 United States of America Unspecified Vendor Transportation, storage, mail services 35,631.11 United States of America Unspecified Vendor Transportation, storage, mail services 97,228.14 Uruguay Unspecified Vendor Transportation, storage, mail services 186,334.00 Uzbekistan EKSPERT FIKRI, LLC Management and admin services 186,334.00 Uzbekistan Unspecified Vendor Transportation, storage, mail services 186,334.00 Uzbekistan Unspecified Vendor Transportation, storage, mail services 186,334.00 Unspecified Vendor Management and admin services 192,276.43 Viet Nam Unspecified Vendor Transportation, storage, mail services 193,377.93 Zimbabwe Unspecified Vendor Management and admin services 2		·		
United Republic of Tanzania Unspecified Vendor Public order and security services 76,826.11 United Republic of Tanzania Unspecified Vendor Public sector related services 76,560.00 United Republic of Tanzania Unspecified Vendor Transportation, storage, mail services 1,552,863.82 United States of America 1808 EYE STREET, Inc Management and admin services 336,883,98 United States of America AJLUNI, SALEM 188873 Management and admin services 50,0000.00 United States of America BASWARE, INC Engineering and research services 50,0000.00 United States of America ENCOMPASS LLC Education and training services 35,0000.00 United States of America UNDRASS LLC Education and training services 35,0000.00 United States of America UNDRASS LLC Education and training services 35,0000.00 United States of America UNDRASS LLC UNIVERSITY - COLLEGE Politics and civic affairs services 210,731.00 United States of America UNDP / UNITED NATIONS DEVELOPMENT PROGRAMI Politics and civic affairs services 618,025.00 United States of America UNITED NATIONS - NEW YORK Politics and civic affairs services 010,1014 States of America UNITED NATIONS - NEW YORK Politics and civic affairs services 010,1014 States of America Unspecified Vendor Unspecifi		·		
United Republic of Tanzania Unspecified Vendor United Republic of Tanzania Unspecified Vendor Transportation, storage, mail services 1,552,863.82 United States of America 1808 EYE STREET, Inc Management and admin services 336,883.98 United States of America AJLUNI, SALEM 188873 Management and admin services 56,480.00 United States of America BASWARE, INC Engineering and research services 50,000.00 United States of America ENCOMPASS LLC Education and training services 35,000.00 United States of America OLDSMAN, ERIC 199929 Management and admin services 140,864.00 United States of America UNIPT UNIVERSITY - COLLEGE Politics and civic affairs services 1210,731,00 United States of America UNIPT UNIVERSITY - COLLEGE Politics and civic affairs services 1210,731,00 United States of America UNIPT UNITED NATIONS DEVELOPMENT PROGRAMI Politics and civic affairs services 618,025,00 United States of America UNIPT UNIVED NATIONS - NEW YORK Politics and civic affairs services 618,025,00 United States of America Unspecified Vendor Management and admin services 594,473,07 United States of America Unspecified Vendor Transportation, storage, mail services 124,858,93 Uruguay Unspecified Vendor Transportation, storage, mail services 124,858,93 Uruguay Unspecified Vendor Transportation, storage, mail services 125,407,88 Uzbekistan EKSPERT FIKRI, LLC Management and admin services 126,334,00 Uzbekistan Unspecified Vendor Transportation, storage, mail services 129,124,04 Viet Nam Unspecified Vendor Transportation, storage, mail services 129,194,06 Viet Nam Unspecified Vendor Transportation, storage, mail services 33,577,99 United States of America Unspecified Vendor Transportation, storage, mail services 342,497,88 Transportation, storage, mail services 35,937,63 Timbabwe Unspecified Vendor Public order and security services 35,937,63 Timbabwe Unspecified Vendor Management and admin services 35,77,934,36	United Republic of Tanzania	Unspecified Vendor	Management and admin services	1,089,298.54
United Republic of Tanzania Unspecified Vendor Transportation, storage, mail services 1,552,863.82 United States of America AJLUNI, SALEM 188873 Management and admin services 56,480.00 United States of America BASWARE, INC Engineering and research services 50,000.00 United States of America ENCOMPASS LLC Education and training services 50,000.00 United States of America ENCOMPASS LLC Education and training services 50,000.00 United States of America United States of America CLDSMAN, ERIC 199929 Management and admin services 140,864.00 United States of America UNITED UNIVERSITY - COLLEGE Politics and civic affairs services 210,731.00 United States of America UNITED NATIONS - NEW YORK Politics and civic affairs services 618,025.00 United States of America Unspecified Vendor Management and admin services 35,631.11 Uruguay Unspecified Vendor Management and admin services 37,228.14 Uruguay Unspecified Vendor Management and admin services 37,228.14 Uruguay Unspecified Vendor Management and admin services 37,228.14 Uruguay Unspecified Vendor Transportation, storage, mail services 452,485.93 Uruguay Unspecified Vendor Transportation, storage, mail services 36,334.00 Uzbekistan Unspecified Vendor Transportation, storage, mail services 36,334.00 Uzbekistan Unspecified Vendor Transportation, storage, mail services 36,334.00 Uzbekistan Unspecified Vendor Transportation, storage, mail services 37,2276.43 Viet Nam Unspecified Vendor Transportation, storage, mail services 37,707.37 United States 38,707.39 Unspecified Vendor Transportation, storage, mail services 39,7707.37 United States 30,7707.39 Unspecified Vendor Management and admin services 30,334.31 Uruguay Unspecified Vendor Transportation, storage, mail services 30,37,707.37 United States of America Unspecified Vendor Management and admin services 30,37,707.37 United States of America Unspecified Vendor Management and admin services 30,37,707.37 United Sta	United Republic of Tanzania	Unspecified Vendor	Public order and security services	56,826.11
United Republic of Tanzania Unspecified Vendor Transportation, storage, mail services 1,552,863.82 United States of America AJLUNI, SALEM 188873 Management and admin services 56,480.00 United States of America BASWARE, INC Engineering and research services 50,000.00 United States of America ENCOMPASS LLC Education and training services 50,000.00 United States of America ENCOMPASS LLC Education and training services 50,000.00 United States of America United States of America CLDSMAN, ERIC 199929 Management and admin services 140,864.00 United States of America UNITED UNIVERSITY - COLLEGE Politics and civic affairs services 210,731.00 United States of America UNITED NATIONS - NEW YORK Politics and civic affairs services 618,025.00 United States of America Unspecified Vendor Management and admin services 35,631.11 Uruguay Unspecified Vendor Management and admin services 37,228.14 Uruguay Unspecified Vendor Management and admin services 37,228.14 Uruguay Unspecified Vendor Management and admin services 37,228.14 Uruguay Unspecified Vendor Transportation, storage, mail services 452,485.93 Uruguay Unspecified Vendor Transportation, storage, mail services 36,334.00 Uzbekistan Unspecified Vendor Transportation, storage, mail services 36,334.00 Uzbekistan Unspecified Vendor Transportation, storage, mail services 36,334.00 Uzbekistan Unspecified Vendor Transportation, storage, mail services 37,2276.43 Viet Nam Unspecified Vendor Transportation, storage, mail services 37,707.37 United States 38,707.39 Unspecified Vendor Transportation, storage, mail services 39,7707.37 United States 30,7707.39 Unspecified Vendor Management and admin services 30,334.31 Uruguay Unspecified Vendor Transportation, storage, mail services 30,37,707.37 United States of America Unspecified Vendor Management and admin services 30,37,707.37 United States of America Unspecified Vendor Management and admin services 30,37,707.37 United Sta	United Republic of Tanzania	Unspecified Vendor	Public sector related services	76,560.00
United States of America United States of America AJLUNI, SALEM 188873 Management and admin services 56,480.00 United States of America BASWARE, INC Engineering and research services 50,000.00 United States of America ENCOMPASS LLC Education and training services 35,000.00 United States of America OLDSMAN, ERIC 199929 Management and admin services 140,864.00 United States of America UNDP / UNITED NATIONS DEVELOPMENT PROGRAMI Politics and civic affairs services 170,731.00 United States of America UNDP / UNITED NATIONS DEVELOPMENT PROGRAMI Politics and civic affairs services 181,825.00 United States of America UNITED NATIONS DEVELOPMENT PROGRAMI Politics and civic affairs services 181,825.00 United States of America UNITED NATIONS - NEW YORK Politics and civic affairs services 182,496.00 United States of America Unspecified Vendor Management and admin services 184,473.07 United States of America Unspecified Vendor Transportation, storage, mail services 185,631.11 United States of America Unspecified Vendor Transportation, storage, mail services 184,2858.93 Uruguay Unspecified Vendor Transportation, storage, mail services 186,334.00 Uzbekistan EKSPERT FIKRI, LLC Management and admin services 186,334.00 Uzbekistan Unspecified Vendor Transportation, storage, mail services 186,334.00 Uzbekistan Unspecified Vendor Transportation, storage, mail services 186,394.00 Uzbekistan Unspecified Vendor Transportation, storage, mail services 187,276.43 Viet Nam Unspecified Vendor Management and admin services 187,2194.06 Viet Nam Unspecified Vendor Transportation, storage, mail services 37,707.37 Zimbabwe Unspecified Vendor Management and admin services 39,723.76 Zimbabwe Unspecified Vendor Transportation, storage, mail services 59,379.63 Zimbabwe Unspecified Vendor Transportation, storage, mail services 59,379.63		•		
United States of America BASWARE, INC Engineering and research services 50,000.00 United States of America ENCOMPASS LLC Education and training services 35,000.00 United States of America OLDSMAN, ERIC 199929 Management and admin services 140,864.00 United States of America ULPTS UNIVERSITY - COLLEGE Politics and civic affairs services 140,864.00 United States of America UNDP / UNITED NATIONS DEVELOPMENT PROGRAMI Politics and civic affairs services 140,864.00 United States of America UNDP / UNITED NATIONS DEVELOPMENT PROGRAMI Politics and civic affairs services 140,864.00 United States of America UNDP / UNITED NATIONS DEVELOPMENT PROGRAMI Politics and civic affairs services 142,866.00 United States of America UNITED NATIONS - NEW YORK Politics and civic affairs services 142,866.00 United States of America Unspecified Vendor Unspecified Vendor Unspecified Vendor United States of America Unspecified Vendor Unspecified Vendor United States of America Unspecified Vendor U	United States of America	1808 EYE STREET, Inc	Management and admin services	
United States of America BASWARE, INC Engineering and research services 50,000.00 United States of America ENCOMPASS LLC Education and training services 35,000.00 United States of America OLDSMAN, ERIC 199929 Management and admin services 140,864.00 United States of America TUFTS UNIVERSITY - COLLEGE Politics and civic affairs services 210,731.00 United States of America UNDP / UNITED NATIONS DEVELOPMENT PROGRAMI Politics and civic affairs services 618,025.00 United States of America UNITED NATIONS NEW YORK Politics and civic affairs services 642,496.00 United States of America UNITED NATIONS NEW YORK Politics and civic affairs services 642,496.00 United States of America Unspecified Vendor Management and admin services 594,473.07 United States of America Unspecified Vendor Transportation, storage, mail services 35,631.11 United States of America Unspecified Vendor Transportation, storage, mail services 42,858.93 Uruguay Unspecified Vendor Management and admin services 97,228.14 Uruguay Unspecified Vendor Transportation, storage, mail services 452,407.88 Uzbekistan EKSPERT FIKRI, LLC Management and admin services 86,334.00 Uzbekistan Unspecified Vendor Transportation, storage, mail services 168,494.20 Usbekistan Unspecified Vendor Transportation, storage, mail services 168,494.20 Viet Nam Unspecified Vendor Management and admin services 1,292,194.06 Viet Nam Unspecified Vendor Transportation, storage, mail services 37,707.37 Zimbabwe Unspecified Vendor Management and admin services 33,770.93 Zimbabwe Unspecified Vendor Management and admin services 59,379.63 Elmbabwe Unspecified Vendor Transportation, storage, mail services 59,379.63 Elmbabwe Unspecified Vendor Management and admin services 59,379.63 Elmbabwe Unspecified Vendor Transportation, storage, mail services 59,379.63 Elmbabwe			•	
United States of America United States of America OLDSMAN, ERIC 199929 Management and admin services 140,864.00 United States of America UNDP / UNITED NATIONS DEVELOPMENT PROGRAMI Politics and civic affairs services 140,864.00 United States of America UNITED NATIONS DEVELOPMENT PROGRAMI Politics and civic affairs services 140,250.00 United States of America UNITED NATIONS - NEW YORK Politics and civic affairs services 142,496.00 United States of America UNITED NATIONS - NEW YORK Politics and civic affairs services 142,496.00 United States of America Unspecified Vendor Management and admin services 154,473.07 United States of America Unspecified Vendor Transportation, storage, mail services 142,858.93 Uruguay Unspecified Vendor Management and admin services 142,858.93 Uruguay Unspecified Vendor Management and admin services 154,2407.88 Uruguay Unspecified Vendor Management and admin services 154,2407.88 Uzbekistan EKSPERT FIKRI, LLC Management and admin services 168,334.00 Uzbekistan Unspecified Vendor Transportation, storage, mail services 168,494.20 Viet Nam Unspecified Vendor Management and admin services 168,494.20 Viet Nam Unspecified Vendor Transportation, storage, mail services 1,292,194.06 Viet Nam Unspecified Vendor Transportation, storage, mail services 1,292,194.06 Viet Nam Unspecified Vendor Transportation, storage, mail services 33,577.93 Zambia CHITAMBO, SHARON 43469 Transportation, storage, mail services 33,577.93 Zimbabwe Unspecified Vendor Management and admin services 33,577.96.83 Unspecified Vendor Public order and security services 59,379.63 United States of America Unspecified Vendor Public order and security services 59,379.63 United States of America Unspecified Vendor Public order and security services 59,379.63 United States of America Unspecified Vendor Public order and security services 59,479.34.36			ŭ	
United States of America United States of America TUFTS UNIVERSITY - COLLEGE Politics and civic affairs services 210,731.00 United States of America UNDP / UNITED NATIONS DEVELOPMENT PROGRAMI Politics and civic affairs services 618,025.00 United States of America UNITED NATIONS - NEW YORK Politics and civic affairs services 642,496.00 United States of America UNITED NATIONS - NEW YORK Politics and civic affairs services 642,496.00 United States of America Unspecified Vendor Management and admin services 9594,473.07 United States of America Unspecified Vendor				
United States of America UnIted States of America UNDP / UNITED NATIONS DEVELOPMENT PROGRAM! Politics and civic affairs services 618,025,00 United States of America UNITED NATIONS DEVELOPMENT PROGRAM! Politics and civic affairs services 618,025,00 United States of America Unspecified Vendor United States of America Unspecified Vendor				
United States of America UNDP / UNITED NATIONS DEVELOPMENT PROGRAMI Politics and civic affairs services 618,025.00 United States of America UNITED NATIONS - NEW YORK Politics and civic affairs services 642,496.00 United States of America Unspecified Vendor Management and admin services 594,473.07 United States of America Unspecified Vendor Transportation, storage, mail services 35,631.11 United States of America Unspecified Vendor United States of America Unspecified Vendor United States of America Unspecified Vendor Unspecified Vendor Unspecified Vendor Management and admin services 97,228.14 Uruguay Unspecified Vendor Transportation, storage, mail services 452,407.88 Uzbekistan Uzbekistan EKSPERT FIKRI, LLC Management and admin services 86,334.00 Uzbekistan Unspecified Vendor Transportation, storage, mail services 168,494.20 Uzbekistan Unspecified Vendor Transportation, storage, mail services 17,227.64.30 Viet Nam Unspecified Vendor Management and admin services 12,292,194.04 Viet Nam Unspecified Vendor Management and admin services 12,292,194.09 Viet Nam Unspecified Vendor Transportation, storage, mail services 12,921,940.09 Viet Nam Unspecified Vendor Transportation, storage, mail services 33,577.99 Zambia CHITAMBO, SHARON 43469 Transportation, storage, mail services 37,707.37 Zimbabwe Unspecified Vendor Management and admin services 209,123.76 Zimbabwe Unspecified Vendor Public order and security services 59,379.63 Zimbabwe Unspecified Vendor Transportation, storage, mail services 547,934.36		•	•	
United States of America UNITED NATIONS - NEW YORK Politics and civic affairs services 642,496.00 United States of America Unspecified Vendor Management and admin services 594,473.07 United States of America Unspecified Vendor Transportation, storage, mail services 35,631.11 United States of America WINDSTREAM HOLDINGS, INC FKA PAETEC COMMU! Public sector related services 42,858.93 Uruguay Unspecified Vendor Management and admin services 97,228.14 Uruguay Unspecified Vendor Transportation, storage, mail services 452,407.88 Uzbekistan EKSPERT FIKRI, LLC Management and admin services 86,334.00 Uzbekistan Unspecified Vendor Transportation, storage, mail services 168,494.20 Viet Nam Unspecified Vendor Transportation, storage, mail services 168,494.20 Viet Nam Unspecified Vendor Management and admin services 72,276.43 Unspecified Vendor Management and admin services 12,921,94.06 Viet Nam Unspecified Vendor Transportation, storage, mail services 37,207.64 Viet Nam Unspecified Vendor Transportation, storage, mail services 37,079.97 Zimbabwe Unspecified Vendor Management and admin services 37,707.37 Zimbabwe Unspecified Vendor Management and admin services 59,379.63 Zimbabwe Unspecified Vendor Public order and security services 59,379.63 Zimbabwe Unspecified Vendor Transportation, storage, mail services 547,934.36				
United States of America Unspecified Vendor United States of America Unspecified Vendor U				
United States of America Unspecified Vendor Transportation, storage, mail services 35,631.11 United States of America WINDSTREAM HOLDINGS, INC FKA PAETEC COMMUN Public sector related services 42,858.93 Uruguay Unspecified Vendor Management and admin services 97,228.14 Uruguay Unspecified Vendor Transportation, storage, mail services 452,407.88 Uzbekistan EKSPERT FIKRI, LLC Management and admin services 86,334.00 Uzbekistan Unspecified Vendor Transportation, storage, mail services 168,494.20 Viet Nam Ulo Better Work Viet Nam Management and admin services 72,276.43 Viet Nam Unspecified Vendor Management and admin services 1,292,194.06 Viet Nam Unspecified Vendor Transportation, storage, mail services 874,018.96 Yemen UNDP YEMEN SANAA Management and admin services 33,577.99 Zambia CHITAMBO, SHARON 43469 Transportation, storage, mail services 37,707.37 Zimbabwe Unspecified Vendor Management and admin services 37,707.37 Zimbabwe Unspecified Vendor Public order and security services 59,379.63 Zimbabwe Unspecified Vendor Transportation, storage, mail services 547,934.36				
United States of America WINDSTREAM HOLDINGS, INC FKA PAETEC COMMUI Public sector related services 42,858.93 Uruguay Unspecified Vendor Management and admin services 97,228.14 Uruguay Unspecified Vendor Transportation, storage, mail services 452,407.88 Uzbekistan EKSPERT FIKRI, LLC Management and admin services 66,334.00 Unspecified Vendor Transportation, storage, mail services 168,494.20 Viet Nam Unspecified Vendor Management and admin services 72,276.43 Viet Nam Unspecified Vendor Management and admin services 1,292,194.06 Viet Nam Unspecified Vendor Transportation, storage, mail services 874,018.96 Yemen UNDP YEMEN SANAA Management and admin services 33,577.99 Zambia CHITAMBO, SHARON 43469 Transportation, storage, mail services 37,707.37 Zimbabwe Unspecified Vendor Management and admin services 30,172.36 Zimbabwe Unspecified Vendor Public order and security services 547,934.36 IMO IMO IMO IMO IMO IMO IMO IM			•	
Uruguay Unspecified Vendor Transportation, storage, mail services 97,228.14 Uruguay Unspecified Vendor Transportation, storage, mail services 452,407.88 Uzbekistan EKSPERT FIKRI, LLC Management and admin services 86,334.00 Uzbekistan Unspecified Vendor Transportation, storage, mail services 168,494.20 Viet Nam ILO Better Work Viet Nam Management and admin services 72,276,43 Viet Nam Unspecified Vendor Management and admin services 1,292,194.06 Viet Nam Unspecified Vendor Transportation, storage, mail services 874,018.96 Yemen UNDP YEMEN SANAA Management and admin services 33,577.99 Zambia CHITAMBO, SHARON 43469 Transportation, storage, mail services 37,707.37 Zimbabwe Unspecified Vendor Management and admin services 209,123.76 Zimbabwe Unspecified Vendor Public order and security services 59,379.63 Zimbabwe Unspecified Vendor Transportation, storage, mail services 59,379.63 Zimbabwe Unspecified Vendor Transportation, storage, mail services 59,379.63		•		
Uruguay Unspecified Vendor Transportation, storage, mail services 452,407.88 Uzbekistan EKSPERT FIKRI, LLC Management and admin services 86,334.00 Uzbekistan Unspecified Vendor Transportation, storage, mail services 168,494.20 Viet Nam ILO Better Work Viet Nam Management and admin services 72,276.43 Viet Nam Unspecified Vendor Management and admin services 1,292,194.06 Viet Nam Unspecified Vendor Transportation, storage, mail services 874,018.96 Viet Nam Unspecified Vendor Transportation, storage, mail services 33,577.99 Zambia UNDP YEMEN SANAA Management and admin services 37,707.37 Zimbabwe Unspecified Vendor Management and admin services 209,123.76 Zimbabwe Unspecified Vendor Public order and security services 59,379.63 Zimbabwe Unspecified Vendor Transportation, storage, mail services 59,379.63 Zimbabwe Unspecified Vendor Transportation, storage, mail services 547,934.36				
Uzbekistan EKSPERT FIKRI, LLC Management and admin services 86,334.00 Uzbekistan Unspecified Vendor Transportation, storage, mail services 168,494.20 Viet Nam ILO Better Work Viet Nam Management and admin services 72,276.43 Viet Nam Unspecified Vendor Management and admin services 1,292,194.06 Viet Nam Unspecified Vendor Transportation, storage, mail services 874,018.96 Viet Nam UNDP YEMEN SANAA Management and admin services 33,577.99 Zambia CHITAMBO, SHARON 43469 Transportation, storage, mail services 37,707.37 Zimbabwe Unspecified Vendor Management and admin services 209,123.76 Zimbabwe Unspecified Vendor Public order and security services 59,379.63 Zimbabwe Unspecified Vendor Transportation, storage, mail services 547,934.36	Uruguay	Unspecified Vendor	Management and admin services	
Uzbekistan Unspecified Vendor Transportation, storage, mail services 168,494.20 Viet Nam ILO Better Work Viet Nam Management and admin services 72,276.43 Viet Nam Unspecified Vendor Management and admin services 1,292,194.06 Viet Nam Unspecified Vendor Transportation, storage, mail services 874,018.96 Yemen UNDP YEMEN SANAA Management and admin services 33,577.99 Zambia CHITAMBO, SHARON 43469 Transportation, storage, mail services 37,707.37 Zimbabwe Unspecified Vendor Management and admin services 209,123.76 Zimbabwe Unspecified Vendor Public order and security services 59,379.63 Zimbabwe Unspecified Vendor Transportation, storage, mail services 547,934.36	Uruguay	Unspecified Vendor	Transportation, storage, mail services	452,407.88
Viet Nam ILO Better Work Viet Nam Management and admin services 72,276.43 Viet Nam Unspecified Vendor Management and admin services 1,292,194.06 Viet Nam Unspecified Vendor Transportation, storage, mail services 874,018.96 Yemen UNDP YEMEN SANAA Management and admin services 33,577.99 Zambia CHITAMBO, SHARON 43469 Transportation, storage, mail services 37,707.37 Zimbabwe Unspecified Vendor Management and admin services 209,123.76 Zimbabwe Unspecified Vendor Public order and security services 59,379.63 Zimbabwe Unspecified Vendor Transportation, storage, mail services 547,934.36	Uzbekistan	EKSPERT FIKRI, LLC	Management and admin services	86,334.00
Viet Nam ILO Better Work Viet Nam Management and admin services 72,276.43 Viet Nam Unspecified Vendor Management and admin services 1,292,194.06 Viet Nam Unspecified Vendor Transportation, storage, mail services 874,018.96 Yemen UNDP YEMEN SANAA Management and admin services 33,577.99 Zambia CHITAMBO, SHARON 43469 Transportation, storage, mail services 37,707.37 Zimbabwe Unspecified Vendor Management and admin services 209,123.76 Zimbabwe Unspecified Vendor Public order and security services 59,379.63 Zimbabwe Unspecified Vendor Transportation, storage, mail services 547,934.36	Uzbekistan	Unspecified Vendor	Transportation, storage, mail services	168,494.20
Viet Nam Unspecified Vendor Management and admin services 1,292,194.06 Viet Nam Unspecified Vendor Transportation, storage, mail services 874,018.96 Yemen UNDP YEMEN SANAA Management and admin services 33,577.99 Zambia CHITAMBO, SHARON 43469 Transportation, storage, mail services 37,707.37 Zimbabwe Unspecified Vendor Management and admin services 209,123.76 Zimbabwe Unspecified Vendor Public order and security services 59,379.63 Zimbabwe Unspecified Vendor Transportation, storage, mail services 547,934.36 IMO		•		
Viet Nam Unspecified Vendor Transportation, storage, mail services 874,018.96 Yemen UNDP YEMEN SANAA Management and admin services 33,577.99 Zambia CHITAMBO, SHARON 43469 Transportation, storage, mail services 37,707.37 Zimbabwe Unspecified Vendor Management and admin services 209,123.76 Zimbabwe Unspecified Vendor Public order and security services 59,379.63 Zimbabwe Unspecified Vendor Transportation, storage, mail services 547,934.36 IMO			<u> </u>	
Yemen UNDP YEMEN SANAA Management and admin services 33,577.99 Zambia CHITAMBO, SHARON 43469 Transportation, storage, mail services 37,707.37 Zimbabwe Unspecified Vendor Management and admin services 209,123.76 Zimbabwe Unspecified Vendor Public order and security services 59,379.63 Zimbabwe Unspecified Vendor Transportation, storage, mail services 547,934.36 IMO		•	•	
ZambiaCHITAMBO, SHARON 43469Transportation, storage, mail services37,707.37ZimbabweUnspecified VendorManagement and admin services209,123.76ZimbabweUnspecified VendorPublic order and security services59,379.63ZimbabweUnspecified VendorTransportation, storage, mail services547,934.36IMO		·		
Zimbabwe Unspecified Vendor Management and admin services 209,123.76 Zimbabwe Unspecified Vendor Public order and security services 59,379.63 Zimbabwe Unspecified Vendor Transportation, storage, mail services 547,934.36			-	
Zimbabwe Unspecified Vendor Public order and security services 59,379.63 Zimbabwe Unspecified Vendor Transportation, storage, mail services 547,934.36 IMO		•		
Zimbabwe Unspecified Vendor Transportation, storage, mail services 547,934.36		•	•	
IMO		•	·	
		Unspecified Vendor	ransportation, storage, mail services	547,934.36
Austria 400776 UN Office at Vienna UNOV IT and communications equipment 44,726.00				
	Austria	4007/6 UN Office at Vienna UNOV	II and communications equipment	44,726.00



Location of supplier IMO continued	Supplie	er name	Category description	PO value (USD)
Belgium	400237	RR Donnelley Belgium BVBA	Engineering and research services	30,414.82
Belgium	400237	RR Donnelley Belgium BVBA	IT and communications equipment	650.44
Djibouti	400421	Ministry of Equipment & Transport	Management and admin services	200,000.00
Ireland	400410	Microsoft Ireland Operations Ltd.	IT and communications equipment	96,251.91
Japan	400276	Tokyo MoU Secretariat	Education and training services	70,775.76
Malaysia	400610	Akaun Kerajaan Malaysia	Management and admin services	45,000.00
Norway	400674	DNV GL AS (Norway)	Travel, food and lodging	34,080.00
Singapore	400390	Maritime and Port Authority of	Engineering and research services	72,324.72
Singapore	400577	Aids to Navigation Fund(Singapore)	Management and admin services	50,000.00
Switzerland	400017	World Health Organization	Editorial, design, graphic services	111,780.00
Switzerland	400055	International Computing Centre	Engineering and research services	137,832.00
United Arab Emirates	400542	Transas Middle East	Office equipment	142,000.00
United Kingdom of Great Britain and Northern		DHL Global Forwarding UK Ltd.	Transportation, storage, mail services	33,467.20
United Kingdom of Great Britain and Northern		Flipside Group	Editorial, design, graphic services	87,014.73
United Kingdom of Great Britain and Northern		Logicalis UK Ltd	Engineering and research services	8,567.60
United Kingdom of Great Britain and Northern		Logicalis UK Ltd	IT and communications equipment	136,686.49
United Kingdom of Great Britain and Northern		The Spatial Group	Editorial, design, graphic services	37,483.27
United Kingdom of Great Britain and Northern United Kingdom of Great Britain and Northern		U.P.S. Ltd SAP UK Ltd	Transportation, storage, mail services IT and communications equipment	341,365.46 61,207.46
United Kingdom of Great Britain and Northern		MITIE Security Limited	Public order and security services	730,923.69
United Kingdom of Great Britain and Northern		Minories Partnership	Financial and insurance services	107,399.67
United Kingdom of Great Britain and Northern		Atlas Contractors Limited	Industrial cleaning services	615,702.89
United Kingdom of Great Britain and Northern		Bidvest Foodservice	Food and beverage products	66,934.40
United Kingdom of Great Britain and Northern		Hensons Foods Ltd.	Food and beverage products	111,111.11
United Kingdom of Great Britain and Northern		Brake Bros Ltd	Food and beverage products	93,708.17
United Kingdom of Great Britain and Northern		Pavitts Produce	Food and beverage products	66,934.40
United Kingdom of Great Britain and Northern		Thames Water Utilities Ltd.	Public sector related services	54,216.87
United Kingdom of Great Britain and Northern	Ir: 300308	Department For Transport	Building and maintenance services	274,431.06
United Kingdom of Great Britain and Northern		Department For Transport	Management and admin services	1,600,737.62
United Kingdom of Great Britain and Northern	Irt 300351	Wheatons Exeter Ltd.	Editorial, design, graphic services	1,100,595.05
United Kingdom of Great Britain and Northern	In: 300351	Wheatons Exeter Ltd.	Transportation, storage, mail services	46,854.08
United Kingdom of Great Britain and Northern	In: 300406	Valuation Office Agency POLAR Team	Politics and civic affairs services	188,943.77
United Kingdom of Great Britain and Northern	In: 300428	Insight Direct UK Ltd	IT and communications equipment	57,754.59
United Kingdom of Great Britain and Northern	In: 300428	Insight Direct UK Ltd	Transportation, storage, mail services	133.87
United Kingdom of Great Britain and Northern	Irt 300496	EE	Engineering and research services	44,846.05
United Kingdom of Great Britain and Northern	In: 300506	Daisy Communications Ltd	Engineering and research services	64,257.03
United Kingdom of Great Britain and Northern	In: 300512	Atkins Shared Services Facility	Building and maintenance services	50,682.73
United Kingdom of Great Britain and Northern	Ir: 300538	Eurosis Ltd.	Building and maintenance services	38,072.29
United Kingdom of Great Britain and Northern		Getronics Services	Engineering and research services	37,365.46
United Kingdom of Great Britain and Northern		Getronics Services	IT and communications equipment	81,505.54
United Kingdom of Great Britain and Northern		James Knight of Mayfair Ltd.	Food and beverage products	73,627.84
United Kingdom of Great Britain and Northern		CGI IT UK Limited	Engineering and research services	141,847.47
United Kingdom of Great Britain and Northern		Wave Science Technology Ltd	Management and admin services	102,310.58
United Kingdom of Great Britain and Northern		IVC Technologies Ltd.	Printing, photo and AV equipment	244,823.47
United Kingdom of Great Britain and Northern		Canon UK Ltd	Building and maintenance services	138,643.77
United Kingdom of Great Britain and Northern		Witherby Publishing Group Ltd Omni Recruitment Services Ltd	Engineering and research services	45,515.39
United Kingdom of Great Britain and Northern United Kingdom of Great Britain and Northern		Clockhouse Radio Cars Ltd.	Management and admin services Transportation, storage, mail services	120,481.93 41,274.16
United Kingdom of Great Britain and Northern		Micropress Printers Ltd.	Editorial, design, graphic services	74,564.93
United Kingdom of Great Britain and Northern		Regent Gas Ltd	Public sector related services	93,708.17
United Kingdom of Great Britain and Northern		Npower Ltd	Public sector related services	133,868.81
United Kingdom of Great Britain and Northern		Michael Page International	Management and admin services	152,425.17
United Kingdom of Great Britain and Northern		Nuway Audio Visual	Printing, photo and AV equipment	659,594.38
United Kingdom of Great Britain and Northern		Nuway Audio Visual	Transportation, storage, mail services	4,283.80
United Kingdom of Great Britain and Northern		CSC	Engineering and research services	1,482,236.10
United Kingdom of Great Britain and Northern		ENGIE Power Ltd.	Public sector related services	470,760.23
United Kingdom of Great Britain and Northern		The Institute of Marine	Management and admin services	30,000.00
United Kingdom of Great Britain and Northern		ACS Marine Risk Control Ltd.	Musical instruments and arts and crafts	250,000.00
United Kingdom of Great Britain and Northern		Engie Services Limited	Building and maintenance services	1,173,495.97
United Kingdom of Great Britain and Northern	In: 301331	Area Square Limited	Building and maintenance services	45,153.33
United Kingdom of Great Britain and Northern	In 655597	SQ Computer Personnel Ltd	Management and admin services	94,551.54
United States of America	400062	UNITED NATIONS	Management and admin services	109,760.62
IOM				
Unspecified countries		HNODOM doo	Building and maintenance services	418,350.68
Unspecified countries		Ontario Limited	Motor vehicles and parts	319,184.00
Unspecified countries	308 Syst		IT and communications equipment	50,769.00
Unspecified countries		Builders Corporation	Building and maintenance services	586,081.82
Unspecified countries		YAPIM PRODUKSIYON	Musical instruments and arts and crafts	50,847.47
Unspecified countries		n Karunia, CV.	Management and admin services	33,806.69
Unspecified countries		AA KAWU MAHMUD	Structures, construction components	112,186.08
Unspecified countries		AHMAN HASSAN SHUMEINA AFAR YAKOR ARIJBAKAR	Management and admin services	48,000.00 64,800.00
Unspecified countries Unspecified countries		AFAR YAKOB ABUBAKAR HMAN MOHAMED GUTALE	Management and admin services Management and admin services	64,800.00 61,200.00
Unspecified countries		AK HASSAN MOHAMED	Management and admin services	31,841.46
Unspecified countries		AK HASSAN MOHAMED AKUR A. MOHAMUD	Management and admin services	75,900.00
Unspecified countries	Abdu Na		Medical equipment	190,080.00
Unspecified countries		RAHIM BABA LTD	Apparel, luggage and personal care	88,025.00
Unspecified countries		RAHIM BABA LTD	Sports and recreational equipment	249,924.21
Unspecified countries		RAHIM BABA LTD	Transportation, storage, mail services	6,074.88
Unspecified countries		A MAZMI GENERAL TRADING LLC	Domestic appliances and electronics	6,150.00
Unspecified countries		A MAZMI GENERAL TRADING LLC	Electrical systems components	32,600.00
Unspecified countries		A MAZMI GENERAL TRADING LLC	Industrial manufacturing machinery	1,100.00
Unspecified countries		A MAZMI GENERAL TRADING LLC	Manufacturing components	49,830.00
Unspecified countries		AHED BROTHERS LTD	Fuels and lubricants etc.	137,819.76



Location of supplier IOM continued	Supplier name	Category description	PO value (USD)
Unspecified countries	Abid Ur Rehman Govt Contractor	Building and maintenance services	70,940.34
Unspecified countries	Aboubacar Bruno Bangoura	Management and admin services	74,800.00
Unspecified countries	ABUKAR OMARSSON	Management and admin services	69,000.00
Unspecified countries	ACAP MOURNA SARL	Management and admin services	96,441.11
Unspecified countries	ACCESS ALLIANCE LIMITED	Laboratory and testing equipment	49,500.00
Unspecified countries	ACK DEVELOPMENT SERVICES NYANZA	Management and admin services	39,284.17
Unspecified countries	ACME General Trading Ltd	Apparel, luggage and personal care	69,600.00
Unspecified countries	ACME General Trading Ltd	Cleaning equipment	52,200.00
Unspecified countries	ACME General Trading Ltd	Domestic appliances and electronics	103,450.00
Unspecified countries	ACME General Trading Ltd	Electrical systems components	28,000.00
Unspecified countries	ACME Conoral Trading Ltd	Furniture Manufacturing components	20,850.00 29,700.00
Unspecified countries Unspecified countries	ACME General Trading Ltd ACME General Trading Ltd	Structures, construction components	55,196.00
Unspecified countries	ACTED ACTED	Management and admin services	131,215.00
Unspecified countries	ACTION AGAINST HUNGER (ACF)	Management and admin services	142,720.00
Unspecified countries	ACTION FOR FUNDAMENTAL CHANGE & DEV	Management and admin services	196,668.79
Unspecified countries	ACTION FOR SOCIAL & ECONOMIC PROGRE	Management and admin services	62,174.10
Unspecified countries	ACTIVEO SUISSE SARL	Building and maintenance services	29,381.99
Unspecified countries	ACTIVEO SUISSE SARL	Engineering and research services	97,080.21
Unspecified countries	ACTIVEO SUISSE SARL	IT and communications equipment	23,981.81
Unspecified countries	ACTIVEO SUISSE SARL	Management and admin services	37,151.70
Unspecified countries	ACTIVEO SUISSE SARL	Transportation, storage, mail services	2,063.98
Unspecified countries	Addis Alem Business Group	Management and admin services	101,190.36
Unspecified countries	ADIEL MAKER (AKOUNG FOR TRADING &	Management and admin services	54,000.00
Unspecified countries	ADMINISTRACION PICCALUGA S.A.	Management and admin services	66,000.00
Unspecified countries	Adventure Tours Pakistan	Manufacturing components	31,602.98
Unspecified countries	Afar National Reg Stat- Bur of LSA	Transportation, storage, mail services	35,814.94
Unspecified countries	AFGHAN SKILLS LOGISTIC SERVICE CO	Engineering and research services	33,295.59
Unspecified countries	AFOI HADJIADAMIDI OE	Furniture	281,837.69
Unspecified countries	AFOI TZIVA OE	Structures, construction components	35,851.77
Unspecified countries	AFPE	Management and admin services	40,225.76
Unspecified countries	AFRI VENTURES LTD.	Domestic appliances and electronics	9,370.00
Unspecified countries	AFRI VENTURES LTD.	IT and communications equipment	129,535.90
Unspecified countries	AFRI VENTURES LTD.	Office equipment	3,660.00
Unspecified countries	Africa Automotive	Motor vehicles and parts	176,800.00
Unspecified countries	Africa Automotive	Transportation, storage, mail services	25,110.00
Unspecified countries	Africa Automotive A/S	Domestic appliances and electronics	2,630.00
Unspecified countries	Africa Automotive A/S	IT and communications equipment	12,070.00
Unspecified countries	Africa Automotive A/S	Manufacturing components	4,590.00
Unspecified countries	Africa Automotive A/S	Motor vehicles and parts	1,546,280.00
Unspecified countries	Africa Automotive A/S	Transportation, storage, mail services	28,900.00
Unspecified countries	AFRICA AUTOMOTIVE A/S	Motor vehicles and parts	87,900.00
Unspecified countries	AFRICA AUTOMOTIVE A/S	Transportation, storage, mail services	40,900.00
Unspecified countries	AFRICAN MIGRATION AND DEVELOPMENT P	Management and admin services	90,404.20
Unspecified countries	Afridi Developers Const Aftech International	Building and maintenance services	104,064.67
Unspecified countries Unspecified countries	AGAH ALKEM FOR GENERAL CONSTRACTION	Organizations and clubs	32,663.00 20,650.00
Unspecified countries	AGAH ALKEM FOR GENERAL CONSTRACTION	Building and maintenance services Structures, construction components	14,000.00
Unspecified countries	AGEETIP	Building and maintenance services	40,042.30
Unspecified countries	AGELDIT & SONS TRADING CO. LTD	Structures, construction components	870,311.50
Unspecified countries	AGELDIT & SONS TRADING CO. LTD	Transportation, storage, mail services	104,400.00
Unspecified countries	Agency for Technical Cooperation &	Management and admin services	149,432.00
Unspecified countries	AGH CONSULTORIA ESTRATEGICA LIMITAD	Management and admin services	67,200.00
Unspecified countries	Ahmad ALKHADER(ALSHAMES)	Apparel, luggage and personal care	142,417.83
Unspecified countries	AHMAD VIEW	Structures, construction components	60,102.00
Unspecified countries	AHMED MAKKI TRADING & CONTRACTING	Sports and recreational equipment	48,045.30
Unspecified countries	AHMED MUBARAK CONSTRUCTION COMPANY	Building and maintenance services	147,150.00
Unspecified countries	AHMED MUBARAK CONSTRUCTION COMPANY	Transportation, storage, mail services	77,768.26
Unspecified countries	AHMED MUKHTAR MOHAMOUD	Management and admin services	55,900.00
Unspecified countries	AHZAAB INVESTMENT LIMITED	Building and maintenance services	41,749.40
Unspecified countries	AIDES	Management and admin services	398,204.56
Unspecified countries	Air Marshall Islands, Inc.	Management and admin services	51,335.00
Unspecified countries	AIRTEL MONEY RDC SA	Management and admin services	71,006.16
Unspecified countries	AJAY INDUSTRIAL CORPORATION LTD	Material handling machinery	128,145.00
Unspecified countries	AJAY INDUSTRIAL CORPORATION LTD	Structures, construction components	161,370.00
Unspecified countries	AKAGERA BUSINESS GROUP LTD	Motor vehicles and parts	45,500.00
Unspecified countries	AKAGERA ELECTRONICS (SAMSUNG)	Distribution equipment	52,175.05
Unspecified countries	AKAGERA ELECTRONICS (SAMSUNG)	Transportation, storage, mail services	28,311.30
Unspecified countries	Akhunzada Fazal Jamil and Co-PTI	Building and maintenance services	68,875.92
Unspecified countries	Akkar Network For Development	Management and admin services	187,856.00
Unspecified countries	Akkarouna	Management and admin services	93,361.63
Unspecified countries	AKSA SATIS	Electrical systems components	42,250.53
Unspecified countries	AL-DALY COMPANY	Building and maintenance services	40,002.00
Unspecified countries	AL-EATEMED OFFICE	Fuels and lubricants etc.	296,560.00
Unspecified countries	AL-EATEMED OFFICE	Structures, construction components	297,043.75
Unspecified countries	AL-FADLI WORKSHOPS	Domestic appliances and electronics	983.00
Unspecified countries	AL-FADLI WORKSHOPS	Engineering and research services	4,000.00
Unspecified countries	AL-FADLI WORKSHOPS	Furniture	14,581.00
Unspecified countries	AL-FADLI WORKSHOPS	IT and communications equipment	11,480.00
Unspecified countries	AL-FADLI WORKSHOPS	Manufacturing components	2,849.00
Unspecified countries	AL-FADLI WORKSHOPS	Office equipment	5,992.00
Unspecified countries	AL-FADLI WORKSHOPS	Structures, construction components	430.00
Unspecified countries	AL-MANAR ENGINEERING	Building and maintenance services	43,470.00
Unspecified countries	AL-NAAL International Trading Co.	Apparel, luggage and personal care	321,462.38



Location of supplier IOM continued	Supplier name	Category description	PO value (USD)
Unspecified countries	AL-NAAL International Trading Co.	Domestic appliances and electronics	325,061.38
Unspecified countries	AL-NAAL International Trading Co.	Organizations and clubs	8,407.86
Unspecified countries	AL-NAAL International Trading Co.	Structures, construction components	804,516.36
Unspecified countries	Al-Nabaa for IT	Domestic appliances and electronics	9,375.00
Unspecified countries	Al-Nabaa for IT Al-Nabaa for IT	IT and communications equipment	70,690.00 5,270.00
Unspecified countries Unspecified countries	AL-OBAIDAY FARM	Structures, construction components Live plant and animal material	30,880.00
Unspecified countries	Al-Raedh Medical for Medicines and	Medical equipment	870.00
Unspecified countries	Al-Raedh Medical for Medicines and	Pharmaceuticals, contraceptives, vaccines	59,030.60
Unspecified countries	AL-SUMARIA TV	Musical instruments and arts and crafts	37,284.00
Unspecified countries	AL-WAMEEDH MASS AL-IRAQ CO	Structures, construction components	36,760.00
Unspecified countries	AL-Yamani for General Trad.&	Distribution equipment	384,185.00
Unspecified countries	AL-Yamani for General Trad.&	Electrical systems components	59,950.00
Unspecified countries	AL-Yamani for General Trad.&	Manufacturing components	2,000.00
Unspecified countries	AL AKHAWAIN SHOP	Motor vehicles and parts	36,450.00
Unspecified countries Unspecified countries	AI Amar AI Hadeth AL AZHARI MIKKI ELSADIG INTL CO LTD	Building and maintenance services Building and maintenance services	1,473,169.50 113,248.53
Unspecified countries	AL BASHEER SHOP	Motor vehicles and parts	137,740.00
Unspecified countries	AL BAYADER AL BAYDA CO.	Building and maintenance services	118,078.00
Unspecified countries	AL BAYAN FOR TOOLS	Building and maintenance services	16,065.00
Unspecified countries	AL BAYAN FOR TOOLS	Distribution equipment	16,000.00
Unspecified countries	AL BAYAN FOR TOOLS	Domestic appliances and electronics	1,350.00
Unspecified countries	AL BAYAN FOR TOOLS	Industrial manufacturing machinery	118,148.00
Unspecified countries	AL BAYAN FOR TOOLS	Power generation machinery	5,400.00
Unspecified countries	AL BAYAN FOR TOOLS	Structures, construction components	87,784.00
Unspecified countries	AL BAYAN FOR TOOLS	Tools and general machinery	80,036.00
Unspecified countries	Al Dirdiry for Wood and Local Mats	Structures, construction components	54,359.29
Unspecified countries	Al Farasha for Sponge industry	Apparel, luggage and personal care	90,448.63
Unspecified countries	Al Farasha for Sponge industry	Domestic appliances and electronics	41,606.37
Unspecified countries	Al Farasha for Sponge industry	Furniture	108,538.35
Unspecified countries Unspecified countries	Al Farasha for Sponge industry Al Hamra Group	Structures, construction components Security and safety equipment	7,235.89 30,000.00
Unspecified countries	AL KARAR FOR FARMING	Tools and general machinery	30,645.00
Unspecified countries	AL KAWAKIB AL TESAA	Structures, construction components	42,030.00
Unspecified countries	Al Mosawqoon company	IT and communications equipment	7,200.00
Unspecified countries	Al Mosawqoon company	Management and admin services	105,300.00
Unspecified countries	Al Mosawqoon company	Public order and security services	28,800.00
Unspecified countries	AL MUKHTAR CO.	Industrial manufacturing machinery	96,203.00
Unspecified countries	AL MUKHTAR CO.	Structures, construction components	1,507,721.80
Unspecified countries	AL MUKHTAR CO.	Tools and general machinery	13,295.00
Unspecified countries	AL NAHTHA HOUSING COMPANY	Management and admin services	33,897.99
Unspecified countries	Al Naka Technology Company	Engineering and research services	30,019.51
Unspecified countries	AL RAFIDAIN	Structures, construction components	67,836.00
Unspecified countries	AL RITAJ SHOP FOR MOBILE	Structures, construction components	39,746.31
Unspecified countries	AL SHUROOK OFFICE	Management and admin services	33,050.00
Unspecified countries Unspecified countries	AI TAFAWAG ELEMEIMARY COMPANY AL TRADE	Electrical systems components	262,936.00
Unspecified countries	ALA'A EDDIN SAID YOUNES BEANO	Building and maintenance services Management and admin services	1,806,198.15 338,983.06
Unspecified countries	Alati Engineering and Contracting E	Building and maintenance services	64,135.00
Unspecified countries	ALBA TEXTILE AGENCY EPE	Transportation, storage, mail services	30.862.80
Unspecified countries	ALBERTO IBANEZ LLARIO	Management and admin services	64,208.00
Unspecified countries	ALDING INZENERING	Building and maintenance services	95,874.21
Unspecified countries	ALEMAR CONTRACTING COMPANY	Building and maintenance services	127,033.90
Unspecified countries	ALERT COMPANY FOR MIDICAL SERVICES	Medical equipment	73,170.00
Unspecified countries	Alexander Davies	Management and admin services	42,503.23
Unspecified countries	ALGA CLEAN BVBA	Management and admin services	38,219.40
Unspecified countries	ALHARAMAIN STATIONERY	Office equipment	39,452.92
Unspecified countries	ALHAZEL CO	Apparel, luggage and personal care	369,793.42
Unspecified countries	ALHAZEL CO	Domestic appliances and electronics	237,207.21
Unspecified countries	ALHAZEL CO	Furniture	597,663.06
Unspecified countries Unspecified countries	ALHAZEL CO ALHAZEL CO	Structures, construction components	42,306.44 5,772.13
Unspecified countries	Ali Akbar-C-16101-1165289-7	Transportation, storage, mail services Building and maintenance services	58,564.69
Unspecified countries	ALI SAID HAJI ALIYOW	Management and admin services	49,200.00
Unspecified countries	ALL LEGAL SERVICE	IT and communications equipment	58,166.16
Unspecified countries	ALLAM FOR ENGINEERING	Building and maintenance services	525,638.73
Unspecified countries	Alliance Consulting Group	Management and admin services	98,410.00
Unspecified countries	Allied Links Technologies Corp.	IT and communications equipment	39,150.00
Unspecified countries	ALMACENES XTRA S.A / EMPORIO	Apparel, luggage and personal care	35,275.50
Unspecified countries	ALMADIES IMMOBILER	IT and communications equipment	46,736.76
Unspecified countries	ALOKO CENTER	Apparel, luggage and personal care	38,156.71
Unspecified countries	ALONG INVESTMENT GROUP CO. LTD	Structures, construction components	50,400.00
Unspecified countries	ALOTROPICO SAS	Transportation, storage, mail services	116,477.37
Unspecified countries	Alpha Alrafeden	Building and maintenance services	367,000.00
Unspecified countries	Alpine Armoring Inc.	Motor vehicles and parts	126,650.00
Unspecified countries	ALPINTER SA	Sports and recreational equipment	664,125.00
Unspecified countries	ALPINTER SA Altai Consulting	Transportation, storage, mail services	18,600.00
Unspecified countries Unspecified countries	Altai Consulting ALTUNOZ ITH IHR SAN	Politics and civic affairs services Apparel, luggage and personal care	48,000.00 69,615.00
Unspecified countries	ALTUNOZ ITH IHR SAN ALTUNOZ ITH IHR SAN	Distribution equipment	305,146.60
Unspecified countries	ALTUNOZ ITH IHR SAN	Electrical systems components	4,270.20
Unspecified countries	ALTUNOZ ITH IHR SAN	Furniture	1,344,952.00
Unspecified countries	ALTUNOZ ITH IHR SAN	Published products	1,230,748.20
Unspecified countries	ALTUNOZ ITH IHR SAN	Structures, construction components	668,535.00



Location of supplier IOM continued	Supplier name	Category description	PO value (USD)
Unspecified countries	ALUMA SYSTEMS COSTA RICA S.A.	Transportation, storage, mail services	34,774.52
Unspecified countries	ALVARO CARVAJAL VALENCIA	Building and maintenance services	41,482.88
Unspecified countries	ALWAN FOR ELECTRICAL APPLIENCES	Building and maintenance services	47,535.00
Unspecified countries	ALWAN FOR ELECTRICAL APPLIENCES	Distribution equipment	85,725.00
Unspecified countries	ALWAN FOR ELECTRICAL APPLIENCES	Domestic appliances and electronics	267,880.00
Unspecified countries	ALWAN FOR ELECTRICAL APPLIENCES	Industrial manufacturing machinery	5,530.00
Unspecified countries	ALWAN FOR ELECTRICAL APPLIENCES	Power generation machinery	97,450.00
Unspecified countries	ALWAN FOR ELECTRICAL APPLIENCES	Structures, construction components	9,259.00
Unspecified countries	ALWAN FOR ELECTRICAL APPLIENCES	Tools and general machinery	758.00
Unspecified countries	AMA S.P.A.	Domestic appliances and electronics	145,718.83
Unspecified countries	AMADOU MAHAMAN	Manufacturing components	31,522.88
Unspecified countries	Aman Ullah	Building and maintenance services	78,919.97
Unspecified countries Unspecified countries	Ambalanayah / Himpana, DT	Management and admin services	543,043.42
Unspecified countries Unspecified countries	Ambolansyah / Himpana, PT.	Medical equipment	637,735.56
•	AMERICAN SOCIETY FOR MICROBIOLOGY / AMG TOURS & CAR RENTAL	Management and admin services	280,333.76
Unspecified countries Unspecified countries	AMMARS COMPANY LIMITED	Transportation, storage, mail services Building and maintenance services	37,420.23 1,898,562.10
Unspecified countries	AMMARS COMPANY LIMITED	Domestic appliances and electronics	50,320.00
Unspecified countries	AMMARS COMPANY LIMITED	Industrial manufacturing machinery	32,000.00
Unspecified countries	AMMARS COMPANY LIMITED	Transportation, storage, mail services	60,380.00
Unspecified countries	AMOCO CONSTRUCTION GROUP LTD	Domestic appliances and electronics	153,120.00
Unspecified countries	AMREF HEALTH AFRICA IN KENYA	Management and admin services	108,851.72
Unspecified countries	ANA TERESA BERNAL MONTAÑEZ	<u> </u>	34,913.37
•	ANADOLU GRUP OTELCILIK	Management and admin services Management and admin services	168,509.95
Unspecified countries Unspecified countries	ANAS MOTORS LIMITED	Motor vehicles and parts	57,210.50
Unspecified countries	Andreoli Agustina Maria	Management and admin services	44,362.32
Unspecified countries	ANSELL PHARMACEUTICALS LIMITED	Medical equipment	32,457.10
Unspecified countries Unspecified countries	ANSELL PHARMACEUTICALS LIMITED ANSELL PHARMACEUTICALS LIMITED	Pharmaceuticals, contraceptives, vaccines	32,457.10
Unspecified countries			40,725.81
Unspecified countries	ANTHONY SEQUEIRA ANUC	Management and admin services Transportation, storage, mail services	128,743.00
Unspecified countries	Anugerah, Catering	Food and beverage products	53,157.59
Unspecified countries	Anugerah, Catering Anugerah, Catering	Medical equipment	435,883.74
Unspecified countries	Anugrah Amal Citrabogatama, PT.	Medical equipment	338,533.58
Unspecified countries	ANWAAR COMPANY	Engineering and research services	65,775.47
Unspecified countries	APEJ		336,982.82
Unspecified countries	AQUASAN SOUTHERN SUDAN LIMITED	Transportation, storage, mail services Manufacturing components	48,140.00
		- · · · · · · · · · · · · · · · · · · ·	
Unspecified countries	Arab Community College ARAZ FOR TRADING	Management and admin services	155,367.12 11,375.00
Unspecified countries		Industrial manufacturing machinery	
Unspecified countries Unspecified countries	ARAZ FOR TRADING ARAZ FOR TRADING	Power generation machinery	92,600.00 554,744.00
•	ARC BANGLADESH LTD.	Structures, construction components	
Unspecified countries	ARC CONSTRUCTION & SUPPLIES CO LTD	Engineering and research services	30,364.22
Unspecified countries		Building and maintenance services	318,786.61
Unspecified countries Unspecified countries	Archi Touch for Furniture manufacto	Furniture	31,649.02
Unspecified countries	ARDH AL JAWAHIR ARFAN ZAHIR CONSTRUCTION CO	Tools and general machinery	39,164.00
Unspecified countries	ARKIX SA	Structures, construction components	210,040.05 71,184.14
Unspecified countries	Armored Group, LLC	Management and admin services Motor vehicles and parts	259,650.00
Unspecified countries	Arraek Shop	Apparel, luggage and personal care	76,844.31
Unspecified countries	Art Parkett & Bau	Building and maintenance services	51,613.17
Unspecified countries	ASGHARI LEGHARI	Management and admin services	45,300.50
Unspecified countries	ASMA LOGISTICS LTD	Building and maintenance services	326,507.30
Unspecified countries	Asmat Ullah - C	Building and maintenance services	75,663.18
Unspecified countries	ASOC INSTITUTE FOR INTEGRATED TRANS	Transportation, storage, mail services	57,683.00
Unspecified countries	ASOC. PROB. FAMILIA COL. PROFAMILIA		34,955.32
Unspecified countries	ASOCEBU - ASOC COLOM CRIAD GANADO C	Transportation, storage, mail services Tools and general machinery	420,882.41
Unspecified countries	ASOCIACION CASA ALIANZA NICARAGUA	Management and admin services	75,376.00
Unspecified countries	ASOCIACION DE AMIGOS CON CALOR HUMA	Healthcare services	99,437.06
Unspecified countries	ASOCIACION SOCIALAB COLOMBIA	Management and admin services	61,338.42
Unspecified countries	ASOCIACION TRANSPORTADORA FACILITAR	Management and admin services	186,388.13
Unspecified countries	ASOY SHAR FOR BUILDING	Management and admin services	33,052.00
Unspecified countries	ASR AL ZAHOOR	Building and maintenance services	35,725.00
Unspecified countries	Asrama Haji Transit Yogyakarta	Management and admin services	111,282.84
Unspecified countries	ASSISTANCE FOR PROVIDING AID	Management and admin services	56,060.00
Unspecified countries	Associates in Development Pvt Ltd	Management and admin services	41,263.27
Unspecified countries	Association Chifae	Transportation, storage, mail services	94,022.73
Unspecified countries	ASSOCIATION DES INGENIEURES GENIE C	Building and maintenance services	38,503.13
Unspecified countries	ASSOCIATION FOR SOLIDARITY	Management and admin services	343,225.00
Unspecified countries	Association For Sociation For Sociation Heure Joyeuse	Management and admin services	55,290.26
Unspecified countries	Association UNFM Tetouan	Management and admin services	71,324.84
Unspecified countries	ASTRA PHARMA (U) LIMITED	Medical equipment	
Unspecified countries			5,832.70 31,238.40
•	ASTRA PHARMA (U) LIMITED	Pharmaceuticals, contraceptives, vaccines Management and admin services	
Inspecified countries	ATC-SERVICES	Management and admin services	81,705.02
Unspecified countries	ATHENAS ASESORIAS Y COMUNICACIONES	Travel, food and lodging	458,126.76
Unspecified countries	ATIQUILLAH HUSSAIN KHIL LTD	Structures, construction components	494,560.00
Unspecified countries	ATIQULLAH HUSSAIN KHIL LTD	Transportation, storage, mail services	21,899.56
Unspecified countries	Augustic CO	Building and maintenance services	31,380.69
Unspecified countries	AURANTIS CO	Structures, construction components	36,163.44
Jnspecified countries	AUSTIN OKOTH OMBIJA	Management and admin services	36,000.00
Jnspecified countries	AUTODOM VIDAKOVIC d.o.o.	Manufacturing components	74.15
Jnspecified countries	AUTODOM VIDAKOVIC d.o.o.	Motor vehicles and parts	30,169.51
Jnspecified countries	AUTOMOTIV GRUP	Motor vehicles and parts	54,430.48
Inspecified countries	AUTOPROMET doo	Motor vehicles and parts	130,242.60
Jnspecified countries	Autoredo	Motor vehicles and parts	217,195.98
Unspecified countries	AVANADE SCHWEIZ GMBH	Management and admin services	97,940.14



Location of supplier IOM continued	Supplier name	Category description	PO value (USD)
Unspecified countries	Avicena Project	Management and admin services	40,396.89
Unspecified countries	AVTONOVA	Motor vehicles and parts	408,963.71
Unspecified countries	AWAB IBRAHIM NUR	Management and admin services	30,100.00
Unspecified countries	AWALE DRILLING COMPANY	Building and maintenance services	56,200.00
Unspecified countries	AWALE DRILLING COMPANY	Management and admin services	263,400.00
·	Awazan Company for Geneeral Trading	Management and admin services	31,740.00
Unspecified countries	, ,	9	53,079.59
Unspecified countries	AXA ASSURANCES COMPAGNIE	Financial and insurance services	·
Unspecified countries	Ayady Ameena	IT and communications equipment	177,600.00
Unspecified countries	Ayu Catering / Ayu Bali	Medical equipment	186,190.62
Unspecified countries	Ayu Mayshita (Maysa Mansion)	Management and admin services	126,929.67
Unspecified countries	Ayub Noor-PTI-C-21603-6985795-1	Building and maintenance services	135,436.43
Unspecified countries	AZIZI UNION CONSTRUCTION COMPANY	Building and maintenance services	110,664.36
Unspecified countries	B-TRAC TECHNOLOGIES LTD.	IT and communications equipment	64,127.60
Unspecified countries	B. H. Ladwa Ltd.	Building and maintenance services	2,761,179.00
Unspecified countries	BABA EVEREST CONSTRUCTION CO	Structures, construction components	25,761.25
Unspecified countries	BABA EVEREST CONSTRUCTION CO	Transportation, storage, mail services	4,378.91
Unspecified countries	BAFORMS CONSULT LIMITED	Building and maintenance services	47,649.00
Unspecified countries	BAHADAR SAHEB ZADA LTD	Domestic appliances and electronics	644,400.00
Unspecified countries	BAHADAR SAHEB ZADA LTD	Transportation, storage, mail services	26,450.00
Unspecified countries	BAKU KIONGA Firmin	Management and admin services	57,750.00
Unspecified countries	BALSAM THIQAR COMPANY	Building and maintenance services	40,292.00
Unspecified countries	Baltissimmo S.A.	Management and admin services	155,574.27
Unspecified countries	BARD ENTERPRISE LIMITED	Engineering and research services	7,620.00
Unspecified countries	BARD ENTERPRISE LIMITED	IT and communications equipment	33,880.00
Unspecified countries	BARD ENTERPRISES LIMITED	IT and communications equipment	66,000.00
Unspecified countries	BARICAKO CYRIAQUE	Management and admin services	40,000.00
Unspecified countries	BARKHARKA GANACSIGA GUUD EE KULAN	Transportation, storage, mail services	159,500.00
Unspecified countries	BARSTEN COMPANY	Management and admin services	34,858.00
Unspecified countries	BARZA SECURITY COMPANY	Public order and security services	112,050.00
Unspecified countries	Bassam Nayef Abu Zeineh	Apparel, luggage and personal care	102,766.04
Unspecified countries	Bassam Nayef Abu Zeineh	Furniture	91,702.66
Unspecified countries	BATI - FUTUR (BAF)	Building and maintenance services	40,370.97
Unspecified countries	Batiland Construction	Building and maintenance services	33,895.48
Unspecified countries	BAUDOIN LUCE	Management and admin services	41,109.68
Unspecified countries	BAY STAR BUSINESS CENTER	Furniture	14,740.00
Unspecified countries	BAY STAR BUSINESS CENTER	Manufacturing components	19,475.60
Unspecified countries	BAY STAR BUSINESS CENTER	Office equipment	2,548.00
Unspecified countries	BAY STAR BUSINESS CENTER	Structures, construction components	11,625.00
Unspecified countries	BEASCO LTD	Structures, construction components	102,465.82
·	BEASCO LTD	· · · · · · · · · · · · · · · · · · ·	5,413.87
Unspecified countries		Transportation, storage, mail services	
Unspecified countries	BEATIL/ALT	Building and maintenance services	48,000.00
Unspecified countries	BEDASA GEDEFA HUMA	Structures, construction components	130,524.48
Unspecified countries	BEDASA GEDEFA HUMA	Transportation, storage, mail services	14,966.05
Unspecified countries	Behjat Bilal Sheikh	Management and admin services	34,629.95
Unspecified countries	BELADI COMPANY	Live plant and animal material	104,060.00
Unspecified countries	BELAY KASSA REALESTATE COMPANY	Management and admin services	376,869.01
Unspecified countries	BELMIYU FORESTRY MAGT&USING COPTV'S	Structures, construction components	44,239.63
Unspecified countries	BENSON OBOL OTIENO	Management and admin services	37,500.00
Unspecified countries	Best Class	Building and maintenance services	74,667.50
Unspecified countries	Best Class	Domestic appliances and electronics	12,432.00
Unspecified countries	Best Class	Furniture	24,864.00
Unspecified countries	Best Class	Material handling machinery	2,072.00
Unspecified countries	Best Class	Services industry equipment	8,288.00
Unspecified countries	Best Class	Structures, construction components	58,097.96
Unspecified countries	Betwata Company	Structures, construction components	191,275.00
·		•	·
Unspecified countries	BEV S.A.	Management and admin services	253,721.30
Unspecified countries	BFI Finance Indonesia Tbk, PT.	Management and admin services	91,611.36
Unspecified countries	BIG	IT and communications equipment	1,903.20
Unspecified countries	BIG	Management and admin services	66,641.14
Unspecified countries	BINA JASA INDONESIA PT	Building and maintenance services	36,799.16
Unspecified countries	Biometix Pty Ltd	Management and admin services	41,844.33
Unspecified countries	Bira Motors P Ltd	Fuels and lubricants etc.	2,964.29
Unspecified countries	Bira Motors P Ltd	Manufacturing components	1,463.21
Unspecified countries	Bira Motors P Ltd	Transportation, storage, mail services	62,510.14
Unspecified countries	BISHAR ABDI ADAN	Management and admin services	48,300.00
Unspecified countries	BITA	Management and admin services	58,900.87
Unspecified countries	BLACK BOX SOUNDS	Musical instruments and arts and crafts	205,403.29
Unspecified countries	BLACK BOX SOUNDS BLAL Abualgasim	Building and maintenance services	61,898.85
•	•	-	
Unspecified countries	BLANCA DEL PILAR RUEDA JIMENEZ	Management and admin services	44,103.31
Unspecified countries	BLUE ENGINEERING AND TRANSPORT	Building and maintenance services	465,805.50
Unspecified countries	BLUE JEANS NETWORK, INC	Engineering and research services	37,500.00
Unspecified countries	BLUE SKY AIRLINES	Transportation, storage, mail services	36,000.00
Unspecified countries	BNIF AFUWA	Management and admin services	335,885.90
Unspecified countries	BOBEDIE CONTRUCTION SERVICES LTD	Building and maintenance services	161,565.13
Unspecified countries	BOHIA Operation Welding Engineering	Building and maintenance services	99,837.11
Unspecified countries	BOHOL PEOPLES LUMBER CORPORATION	Structures, construction components	674,328.50
Unspecified countries	BONAMOU CONSTRUCTION	Building and maintenance services	62,070.58
Unspecified countries	BOND AUTOS LIMITED	Motor vehicles and parts	34,023.67
Unspecified countries	BONYAN NGO	Management and admin services	174,286.00
Unspecified countries	Bosowa Propertindo, PT.	IT and communications equipment	36,923.60
	•		
Unspecified countries	Bosowa Propertindo, PT.	Management and admin services	94,524.32
Unspecified countries	BOUKARI MALAM MOUTARI	Material handling machinery	87,393.49
Unspecified countries	BOUKARI MALAM MOUTARI	Structures, construction components	522,158.60
Unspecified countries	BOX RENTAL SA	Building and maintenance services	56,613.28



Location of supplier IOM continued	Supplier name	Category description	PO value (USD)
Unspecified countries	BOYUT GUVENLIK	Industrial manufacturing machinery	3,687.50
Unspecified countries	BOYUT GUVENLIK	IT and communications equipment	59,075.00
Unspecified countries	BOYUT GUVENLIK	Security and safety equipment	5,587.50
Unspecified countries	BRAIMA DJALO	Manufacturing components	30,510.79
Unspecified countries	BRIGHT TECHNOLOGIES LIMITED	IT and communications equipment	65,520.00
Unspecified countries	BRIGHT TECHNOLOGIES LIMITED	Manufacturing components	2,000.00
•	BRUJULA COMUNICACIONES ESTRATEGICAS	· · · · · · · · · · · · · · · · · · ·	41,391.53
Unspecified countries		Management and admin services	
Unspecified countries	BRWA SHOW FOR ELC.	Electrical systems components	20,050.00
Unspecified countries	BRWA SHOW FOR ELC.	Industrial manufacturing machinery	13,600.00
Unspecified countries	BRWA SHOW FOR ELC.	Power generation machinery	78,775.00
Unspecified countries	BRWA SHOW FOR ELC.	Structures, construction components	15,399.50
Unspecified countries	BT SWITZERLAND AG	Engineering and research services	225,866.06
Unspecified countries	BT SWITZERLAND AG	IT and communications equipment	58,523.00
Unspecified countries	Bugis Guest House	Management and admin services	578,988.12
Unspecified countries	BUNDESKASSE WEIDEN	Management and admin services	42,700.29
Unspecified countries	BUNDESKASSE WEIDEN	Public sector related services	11,332.36
Unspecified countries	BURAK DIS TICARET LTD STI	Organizations and clubs	43,164.84
Unspecified countries	BUSINESS INTELLIGENCE 101, INC.	Engineering and research services	30,600.00
Unspecified countries	Butterfly Trust	Management and admin services	69,631.58
Unspecified countries	BYFORCE COMPANY LIMITED	Apparel, luggage and personal care	1,912.24
Unspecified countries	BYFORCE COMPANY LIMITED	Furniture	14,591.84
Unspecified countries	BYFORCE COMPANY LIMITED	Sports and recreational equipment	32,424.87
Unspecified countries	C&E PRODUCTIONS	Musical instruments and arts and crafts	232,758.13
Unspecified countries	C3X SOLUTIONS doo	Engineering and research services	32,882.08
Unspecified countries	CAAP TUJITEGEMEE ASBL	Management and admin services	121,670.00
Unspecified countries	CABILDO INDIGENA DE TORIBIO	Management and admin services	30,155.64
Unspecified countries	CADG INTERNATIONAL PTE.LTD	Transportation, storage, mail services	559,900.00
Unspecified countries	CAFCO Sarl	Building and maintenance services	282,850.30
•		9	
Unspecified countries	CAID MALI	Transportation, storage, mail services	169,605.43
Unspecified countries	Cakratama Jasa, CV.	Medical equipment	277,407.62
Unspecified countries	Cakratama Jasa, CV.	Structures, construction components	11,969.24
Unspecified countries	CAMI TOYOTA	Transportation, storage, mail services	41,417.37
Unspecified countries	CANEPA, KOPEC Y ASOCIADOS	Financial and insurance services	176,362.71
Unspecified countries	CARDMAIL CONCEPTS	Structures, construction components	59,968.43
Unspecified countries	CARE	Management and admin services	325,000.00
Unspecified countries	Care Australia	Structures, construction components	110,382.60
Unspecified countries	CARE FOR CHILDREN AND OLD AGE	Management and admin services	144,513.00
Unspecified countries	Care International in South Sudan	Management and admin services	276,780.00
Unspecified countries	CARLOS EDELBERTO VALLEJO CRUZ	Building and maintenance services	89,918.73
Unspecified countries	CARLOS PEREIRA	Management and admin services	36,000.00
Unspecified countries	CAROGA DIAGNOSTICS LIMITED	Medical equipment	247,340.04
Unspecified countries	CAROLINA CASTRILLON ENRIQUEZ	Management and admin services	35,824.37
•			
Unspecified countries Unspecified countries	CASA ALIANZA	Management and admin services Politics and civic affairs services	38,830.22
•	Casa Caribe		40,558.84
Unspecified countries	CASA EDITORIAL EL TIEMPO	Transportation, storage, mail services	138,477.48
Unspecified countries	Catering Nur Azizah	Food and beverage products	93,579.38
Unspecified countries	Catering Nur Azizah	Medical equipment	501,153.77
Unspecified countries	Catholic Diocese of Kigoma	IT and communications equipment	17,248.74
Unspecified countries	Catholic Diocese of Kigoma	Management and admin services	268,348.89
Unspecified countries	Catholic Diocese of Kigoma	Medical equipment	92,159.17
Unspecified countries	Catholic Diocese of Kigoma	Transportation, storage, mail services	30,682.21
Unspecified countries	Catholic Relief Services	Management and admin services	37,130.00
Unspecified countries	Caythorpe (UK) Limited	Security and safety equipment	35,728.00
Unspecified countries	Caythorpe (UK) Limited	Transportation, storage, mail services	2,840.60
Unspecified countries	CEFE NET SRI LANKA	Transportation, storage, mail services	37,598.05
Unspecified countries	Ceiba Foundation	Management and admin services	49,659.03
Unspecified countries	Cendana Residence	Management and admin services	98,828.58
Unspecified countries	CENTENNIAL CONTRACTORS ENTERPRISES	IT and communications equipment	38,997.00
Unspecified countries	Center of international Trade	Apparel, luggage and personal care	46,235.29
Unspecified countries	CENTRAL TRADE & AUTO CO.	Motor vehicles and parts	314,847.44
•		•	36,927.51
Unspecified countries	CENTRE AMADOU HAMPATE BA	Transportation, storage, mail services	
Unspecified countries	CENTRE NEURO-PSYCHIATRIQUE KAMENGE	Transportation, storage, mail services	35,000.00
Unspecified countries	Cepheid HBDC SAS	Laboratory and testing equipment	19,542.00
Unspecified countries	Cepheid HBDC SAS	Medical equipment	66,400.00
Unspecified countries	CEPHEID HBDC SAS	Medical equipment	32,865.00
Unspecified countries	Cepheid SAS	Manufacturing components	1,300.00
Unspecified countries	Cepheid SAS	Medical equipment	219,786.00
Unspecified countries	CFAO	Motor vehicles and parts	116,628.00
Unspecified countries	CFAO	Transportation, storage, mail services	229,963.62
Unspecified countries	CFAO GHANA LIMITED	Motor vehicles and parts	43,000.00
Unspecified countries	CFAO MOTORS NIGER	Motor vehicles and parts	76,861.18
Unspecified countries	CGS CETINKAYA	Structures, construction components	31,453.06
Unspecified countries	CHAKAGANE SARL	Building and maintenance services	66,665.52
Unspecified countries	CHAMP	Management and admin services	73,119.05
Unspecified countries	CHAPMAN FREEBORN AIRCHARTERING LTD	Transportation, storage, mail services	208,000.00
			83,934.43
Unspecified countries	CHARITOPOULOS ILIADIS OE	Transportation, storage, mail services	
Unspecified countries	CHDL	Transportation, storage, mail services	30,921.40
Unspecified countries	CHEMICA LTD	Tools and general machinery	50,561.01
Unspecified countries	CHINDA ASSOCIATION NIGERIA LIMITED	Building and maintenance services	31,277.38
Unspecified countries	Cho Ray Hospital	Healthcare services	106,051.14
Unspecified countries	CHOT PAL MELUT BOAT TRANSPORT	Transportation, storage, mail services	32,216.21
Unspecified countries	CIFRAS Y CONCEPTOS S.A.	Management and admin services	416,654.50
Unspecified countries	CIJA - The Comission for Intern	Management and admin services	93,699.23
Unspecified countries	CINGLE CONCEPT INVESTMENT NG.LTD	Structures, construction components	81,721.20
		· ·	



Location of supplier IOM continued	Supplier name	Category description	PO value (USD)
Unspecified countries	CIRCUIT POWER LIMITED	Electrical systems components	36,696.35
Unspecified countries	CIRCUIT POWER LIMITED	Transportation, storage, mail services	2,446.42
Unspecified countries	CISP/Compte Coordination	Building and maintenance services	345,432.00
Unspecified countries	CIVIC FORUM ON HUMAN DEVELOPMENT	Management and admin services	98,489.39
Unspecified countries	CJ & L Inc.	Management and admin services	113,007.19
Unspecified countries	CLEAN SOLAR ENERGY PRODUCTION CO	Organizations and clubs	88,680.00
Unspecified countries	CLEMENTINE FAVIER	Management and admin services	33,200.00
Unspecified countries	Clements International	Financial and insurance services	73,457.59
Unspecified countries	Clements Worldwide	Financial and insurance services	453,300.34
Unspecified countries	CLEMENTS WORLDWIDE	Financial and insurance services	54,916.98
Unspecified countries	CLEMENTS WORLDWIDE INSURANCE	Transportation, storage, mail services	96,633.96
Unspecified countries	CLM Matrix	Engineering and research services	87,402.00
Unspecified countries	CLM Matrix	Management and admin services	94,750.00
Unspecified countries	CNA NIGER	Engineering and research services	39,173.17
Unspecified countries	COACOM SRL	IT and communications equipment	11,408.82
Unspecified countries	COACOM SRL	Office equipment	24,108.46
Unspecified countries	COBELPRO	Management and admin services	52,516.44
Unspecified countries	Coco Travel Ltd.	Transportation, storage, mail services	294,496.00
Unspecified countries	CODALIS SA	Engineering and research services	79,570.99
·	Codan Limited		1,540.80
Unspecified countries	Codan Limited Codan Limited	Domestic appliances and electronics	29,340.00
Unspecified countries		IT and communications equipment	
Unspecified countries	Codan Limited	Transportation, storage, mail services	1,892.83
Unspecified countries	COGINTA	Management and admin services	1,025,055.00
Unspecified countries	Cogon Commercial	Structures, construction components	361,865.95
Unspecified countries	COLD UNIVERSAL SHOW	Building and maintenance services	300.00
Unspecified countries	COLD UNIVERSAL SHOW	Distribution equipment	93,500.00
Unspecified countries	COLD UNIVERSAL SHOW	Domestic appliances and electronics	282,380.00
Unspecified countries	COLD UNIVERSAL SHOW	Industrial manufacturing machinery	31,710.00
Unspecified countries	COLD UNIVERSAL SHOW	Structures, construction components	1,272,889.00
Unspecified countries	COLT TELECOM SA	Engineering and research services	39,645.00
Unspecified countries	COMATEL SARL	Electrical systems components	42,947.05
Unspecified countries	COMATEL SARL	Office equipment	15,140.52
Unspecified countries	COMERCIALIZADORA GLOBAL ISA S.A.S.	Domestic appliances and electronics	43,444.72
Unspecified countries	COMITE DE PAIX 3EME ARRONDISSEMENT	Management and admin services	32,850.00
Unspecified countries	Comité pour le Développement	Building and maintenance services	67,120.00
Unspecified countries	COMMISSION NATIONALE POUR LES REFUG	Management and admin services	44,878.40
Unspecified countries	COMMUNITY AID LIBERIA (CAL)	Management and admin services	159,870.00
Unspecified countries	COMMUNITY HEALTH EDUCATION AND	Management and admin services	143,836.00
Unspecified countries	COMMUNITY INITIATIVE FOR PREVENTION	Management and admin services	49,767.36
Unspecified countries	COMPAGNIE DISTRIBUTION	Apparel, luggage and personal care	436,536.42
Unspecified countries	COMPAGNIE DISTRIBUTION	Manufacturing components	75,568.50
Unspecified countries	COMPAGNIE HAITIENNE DE MOTEUR	Motor vehicles and parts	45,000.00
Unspecified countries	Company Chashma	Building and maintenance services	37,578.44
Unspecified countries	COMPTABLE DE l'UVSQ	Management and admin services	161,848.71
Unspecified countries	COMPU GHANA LIMITED	Organizations and clubs	31,430.84
Unspecified countries	Computer Development	Editorial, design, graphic services	34,697.51
Unspecified countries	Computerparts	Engineering and research services	6,460.00
Unspecified countries	Computerparts	IT and communications equipment	31,021.00
Unspecified countries	COMSIS INFORMATION TECHNOLOGY SERVI	Organizations and clubs	88,880.00
Unspecified countries	CONCERN WORLDWIDE	Management and admin services	124,896.00
Unspecified countries	CONCRETE WORLD FOR	Building and maintenance services	453,651.77
Unspecified countries	CONMILENIO S.A.	<u> </u>	241,832.80
	CONSEING LTDA	Management and admin services Building and maintenance services	143,083.50
Unspecified countries		ŭ	
Unspecified countries	CONSEJO COMUNITARIO ISLAS DEL ROSAR	Healthcare services	31,725.46
Unspecified countries	CONSORCIO CONSTRUPROYECTOS	Building and maintenance services	644,165.02
Unspecified countries	CONSORCIO SAMAR ALIANZA	Building and maintenance services	277,405.07
Unspecified countries	CONSORCIO SAN MIGUEL	Building and maintenance services	12,449,173.80
Unspecified countries	CONSORTIUM OF NATIONAL HEALTH NGOS	Management and admin services	144,644.00
Unspecified countries	CONSTRUCCIONES E INVERSIONES PARA E	Building and maintenance services	89,080.63
Unspecified countries	CONSTRUCTION GROUP	Building and maintenance services	193,336.78
Unspecified countries	CONSTRUCTORA EDIFICA S.A. DE C.V.	Building and maintenance services	140,298.87
Unspecified countries	COOP ESPECIA TRANSPORTE TOLIMA	Management and admin services	61,633.44
Unspecified countries	COOPERATIVA MULTIACTIVA DE TRANSPOR	Management and admin services	365,621.85
Unspecified countries	COOPERATIVA MULTIACTIVA DE TRANSPOR	Transportation, storage, mail services	74,513.64
Unspecified countries	COOPERATIVE COOPROMEGA	Structures, construction components	61,270.42
Unspecified countries	COOPSERVINTES	Management and admin services	55,365.75
Unspecified countries	Coordination of Humanitarian	Management and admin services	376,751.13
Unspecified countries	COOTRANSESPECIALES - COOP. ESPECIA	Management and admin services	38,303.21
Unspecified countries	COPIERFORCE K. LTD	IT and communications equipment	69,480.00
Unspecified countries	CORDAID	Management and admin services	206,140.35
Unspecified countries	Cornerstone Ondemand LTD	Engineering and research services	107,750.00
Unspecified countries	CORP. AVRE ACOMP. Y ATEN. EN SAL. M	Transportation, storage, mail services	103,108.78
Unspecified countries	CORP. TRANSPARENCIA POR COLOMBIA	Management and admin services	39,565.54
Unspecified countries	CORPORACION CASA ENSAMBLE	Transportation, storage, mail services	106,119.36
Unspecified countries	CORPORACION MOTORTEC S.A.	Motor vehicles and parts	37,500.00
Unspecified countries	CORPORACION RECONCILIACION COLOMBIA	Management and admin services	266,605.83
Unspecified countries	CORPORACION SEDECOM	Transportation, storage, mail services	523,905.38
Unspecified countries	CORPORACION SOCIAL MANANTIAL	Management and admin services	69,278.44
Unspecified countries	CORPORACION SOCIAL IMANANTIAL CORPORACION VIVA LA CIUDADANIA	Transportation, storage, mail services	104,546.30
·	COSMOS BUSINESS SYSTEMS AEBE		
Unspecified countries		Engineering and research services	42,258.10
Unspecified countries	CPAP	Management and admin services	107,000.00
Unspecified countries	Croix Rouge Centrafricaine (CRCA)	Management and admin services	53,271.48
Unspecified countries	CROIX ROUGE DU BURUNDI	Management and admin services	125,729.15
Unspecified countries	Cross Match Technologies GmbH	IT and communications equipment	36,300.00



Location of supplier IOM continued	Supplier name	Category description	PO value (USD)
Unspecified countries	CROWN HEALTHCARE	Medical equipment	40,362.93
Unspecified countries	CULINART GROUP, INC.	Travel, food and lodging	84,912.75
Unspecified countries	CV Chahya Anugerah	Management and admin services	89,101.80
Unspecified countries	CV Mallomo Engenering	Management and admin services	41,603.84
Unspecified countries	CYBER NETWORK SA	IT and communications equipment	64,664.76
Unspecified countries Unspecified countries	DAL CONSTRUCCIONES S.A. DALA TILO STANDARD VISION LTD.	Building and maintenance services Structures, construction components	14,089,322.19 74,433.43
Unspecified countries	DALMIA IMPEX ENTERPRISES	Financial and insurance services	125.60
Unspecified countries	DALMIA IMPEX ENTERPRISES	Services industry equipment	30,394.38
Unspecified countries	DALMIA IMPEX ENTERPRISES	Structures, construction components	34,790.25
Unspecified countries	DAMEN SHIPYARDS GORINCHEM	Management and admin services	19,717,056.88
Unspecified countries	DAMIBA TRADE	IT and communications equipment	59,417.04
Unspecified countries	DAN FOR GENERAL TRADING CO. LTD.	Management and admin services	700,400.00
Unspecified countries	DAN OFFICE	IT and communications equipment	40,703.00
Unspecified countries	DAN OFFICE	Transportation, storage, mail services	882.00
Unspecified countries	DAN OFFICE - DENMARK Dan Office IT	IT and communications equipment	36,400.00
Unspecified countries Unspecified countries	DANIAL TOOLS	IT and communications equipment Industrial manufacturing machinery	34,785.00 11,742.00
Unspecified countries	DANIAL TOOLS DANIAL TOOLS	Tools and general machinery	21,250.00
Unspecified countries	Danimex	Domestic appliances and electronics	6,844.00
Unspecified countries	Danimex	IT and communications equipment	70,438.10
Unspecified countries	Danoffice IT	IT and communications equipment	163,686.77
Unspecified countries	Danoffice IT	Office equipment	60,236.00
Unspecified countries	Danoffice IT	Transportation, storage, mail services	17,259.27
Unspecified countries	Dara Tabia Gbolahan	Building and maintenance services	30,000.00
Unspecified countries	Dara Tabia Gbolahan	Management and admin services	141.00
Unspecified countries	DASH	Healthcare services	42,500.00
Unspecified countries	Dashti Shamamk	Building and maintenance services	118,880.00
Unspecified countries	DATA ACT LAB AB	Transportation, storage, mail services	116,190.00
Unspecified countries	Dateline Exports, Inc.	Structures, construction components	339,933.41
Unspecified countries	Dateline Exports, Inc.	Transportation, storage, mail services	260,852.53
Unspecified countries	DAVCOH SYSTEMS	Building and maintenance services	43,043.39
Unspecified countries	DAVCOH SYSTEMS DAVCOH SYSTEMS	Engineering and research services	30,822.09 1,112.41
Unspecified countries Unspecified countries	DAVID GITAHI KINYUA	IT and communications equipment Management and admin services	46,451.61
Unspecified countries	David IZADIFAR	Management and admin services	90,000.00
Unspecified countries	David R. Yasin / Wisma Duta	Management and admin services	168,584.64
Unspecified countries	Davis & Shirtliff	Distribution equipment	31,780.00
Unspecified countries	Davis & Shirtliff	Domestic appliances and electronics	8,110.00
Unspecified countries	DAVUT BOZKURT	Management and admin services	78,000.00
Unspecified countries	DDCG CONSTRUCTION	Building and maintenance services	108,000.00
Unspecified countries	DE international Egypt	Transportation, storage, mail services	34,201.41
Unspecified countries	DE LAAS GUL WELFARE PROGRAMME-PTI	Management and admin services	45,735.95
Unspecified countries	DEAN PIEDMONT	Management and admin services	83,795.25
Unspecified countries	Debre Berhan Blanket Factory	Structures, construction components	118,019.29
Unspecified countries	DEBRE BERHAN BLANKET FACTORY PLC.	Structures, construction components	105,423.28
Unspecified countries	DEDEMAN HOTEL ERBIL	Travel, food and lodging	132,975.00
Unspecified countries	DEEKAY RELIEF LTD	Apparel, luggage and personal care	53,750.00
Unspecified countries Unspecified countries	DEEKAY RELIEF LTD DEEKAY RELIEF LTD	Domestic appliances and electronics	71,520.00 55,200.00
Unspecified countries	DEEKAY RELIEF LTD	Sports and recreational equipment Structures, construction components	76,800.00
Unspecified countries	Defendec OU	Organizations and clubs	145,584.00
Unspecified countries	Degirmen Insaat	Building and maintenance services	11,166.35
Unspecified countries	Degirmen Insaat	Structures, construction components	25,739.73
Unspecified countries	DEJUSTICIA CENTRO ESTUDIOS DE DEREC	Management and admin services	94,086.72
Unspecified countries	DEKOMOB OFFICE FURNITURE CO	Furniture	32,234.00
Unspecified countries	DELL COMPUTER B.V.	IT and communications equipment	57,376.92
Unspecified countries	DELL SA	IT and communications equipment	79,916.04
Unspecified countries	DELL SA	Transportation, storage, mail services	150.57
Unspecified countries	DELTA TRADING EQUIPMENTS COMPANY LT	Electrical systems components	118,425.00
Unspecified countries	DEPLASMAN TOPLUMUN IHTIYACLARI	Management and admin services	1,550,600.00
Unspecified countries	DERMETZOGLOU S.A.	Building and maintenance services	127,081.02
Unspecified countries	Devspaces	Management and admin services	47,899.06
Unspecified countries	Dhofar for service Land Transport	Transportation, storage, mail services	35,448.00
Unspecified countries	Dia Ismail(Ismail Trading&Industry) DIAC	Structures, construction components	68,467.52 1,128,668.17
Unspecified countries Unspecified countries	DIALOGOS Y ESTRATEGIAS SAS	Engineering and research services Transportation, storage, mail services	79,066.14
Unspecified countries	DIEGO FERNANDO JAIME ESCOBAR	Building and maintenance services	319,903.05
Unspecified countries	Digit Ware Systems Limited	Engineering and research services	1,000.00
Unspecified countries	Digit Ware Systems Limited	IT and communications equipment	73,510.00
Unspecified countries	Digit Ware Systems Limited	Office equipment	540.00
Unspecified countries	DIGIT ZONE COMPUTER LTD	IT and communications equipment	20,500.00
Unspecified countries	DIGIT ZONE COMPUTER LTD	Organizations and clubs	96,645.00
Unspecified countries	DIJLAH ESTABLISHMENT CONSTRUCTION	Building and maintenance services	36,596.05
Unspecified countries	DILEK MOBILYA	Structures, construction components	133,983.68
Unspecified countries	DIOLKOS KATASKEVASTIKI ATE	Building and maintenance services	1,865,979.08
Unspecified countries	DISEÑOS CONSTRUCCIONES GREXA, S.A.	Building and maintenance services	32,001.48
Unspecified countries	DISTRIBUCIONES BOGOTA SA	Office equipment	63,980.47
Unspecified countries	Dizengoff Ghana Ltd.	Engineering and research services	4,000.00
Unspecified countries	Dizengoff Ghana Ltd.	IT and communications equipment	59,040.00
Unspecified countries	DJOURABE SOULEYMANE MAKINE	Domestic appliances and electronics	14,995.03
Unspecified countries	DJOURABE SOULEYMANE MAKINE DLEEN	Structures, construction components	16,661.14
Unspecified countries Unspecified countries	DLEEN DMS AFRICA APS	Building and maintenance services Distribution equipment	33,800.00 7,800.00
onspecified countries	DIVIO AL NICA AFO	Distribution equipment	7,000.00



Location of supplier IOM continued	Supplier name	Category description	PO value (USD)
Unspecified countries	DMS AFRICA APS	Domestic appliances and electronics	65,000.00
Unspecified countries	DMS AFRICA APS	Manufacturing components	117,000.00
Unspecified countries	DMS AFRICA APS	Structures, construction components	70,200.00
Unspecified countries	DMS AFRICA APS	Transportation, storage, mail services	82,490.00
Unspecified countries	DOCTORS WITH AFRICA - CUAMM	Management and admin services	89,708.00
Unspecified countries	Dody Gunawinata	Management and admin services	36,500.00
Unspecified countries	DOGA OGRENCI SERVISLERI	Management and admin services	184,222.16
Unspecified countries	DOGUS OTO CANKAYA PAZARLAMA	Motor vehicles and parts	186,712.83
Unspecified countries	DOGUS OTO PAZARLAMA VE TIC AS	Motor vehicles and parts	42,740.80
Unspecified countries	DOLLO TRADING	Structures, construction components	46,015.92
Unspecified countries	doo Radius	Building and maintenance services	47,613.82
Unspecified countries	Dowser Group Pte Ltd.	Engineering and research services	162,528.50
Unspecified countries	DP Audi Center Vipos	Motor vehicles and parts	53,224.49
Unspecified countries	Dusit Thani Hotel	Transportation, storage, mail services	32,153.78
Unspecified countries	DUTY FREE SHOPE LTD	Structures, construction components	146,008.96
Unspecified countries	DYNAMICS INNOVATIONS- DI	Engineering and research services	48,728.82
Unspecified countries	E-Secure Sarl	Building and maintenance services	40,583.81
Unspecified countries	E.M.D Company	Management and admin services	41,763.00
Unspecified countries	E.P. DIS KENYA LTD	Pharmaceuticals, contraceptives, vaccines	57,537.73
Unspecified countries	E.T.P.S COMPAGNY	Building and maintenance services	228,373.90
Unspecified countries	EAGLE ENTERPRISES CO. LTD	Transportation, storage, mail services	495,200.00
Unspecified countries	Earth Engineering	Building and maintenance services	93,731.14
Unspecified countries	EAST AFRICAN SUPPLIES & LOG.LTD	Apparel, luggage and personal care	55,000.00
Unspecified countries	EAST AFRICAN SUPPLIES & LOG.LTD	Structures, construction components	126,720.00
Unspecified countries	EASTERN CONSTRUCTION & SERVICE COMP	Public sector related services	130,800.00
Unspecified countries	EATP Sarl	Building and maintenance services	150,000.00
Unspecified countries	ECHELLE CONSTRUCTION sarl	Building and maintenance services	281,239.20
Unspecified countries	ECOGEC/H	Building and maintenance services	96,764.53
Unspecified countries	ECONOMETRIA S.A.	Management and admin services	252,475.37
Unspecified countries	ECONOMIST INTELLIGENCE UNIT	Management and admin services	110,384.43
Unspecified countries	ECPP	Building and maintenance services	55,386.79
Unspecified countries	ECSSA EL SALVADOR SA DE CV	IT and communications equipment	37,417.59
Unspecified countries	ECSSA EL SALVADOR SA DE CV	Transportation, storage, mail services	950.00
Unspecified countries	EDCON / CONSTRUCCION ENOC S. de R.L	Building and maintenance services	73,667.66
Unspecified countries	EDCON / CONSTRUCCION ENOC S. de R.L	Power generation machinery	36,580.99
Unspecified countries	Eddy Winata (KOST 40)	Management and admin services	45,297.00
Unspecified countries	EGIDE NZOJIBWAMI	Management and admin services	30,000.00
Unspecified countries	EHOM AUTO doo	Motor vehicles and parts	37,898.08
Unspecified countries	EKISIL GENERAL CONTRACTORS	Building and maintenance services	48,087.70
Unspecified countries	Ektong UD	Manufacturing components	49,647.16
Unspecified countries	EL-BABA & PARTNERS NIGERIA LIMITED	Structures, construction components	121,495.54
Unspecified countries	EL Barq Company	Domestic appliances and electronics	9,140.00
Unspecified countries	EL Bard Company	Furniture	55,598.00
Unspecified countries	· · · · ·		4,170.00
Unspecified countries	EL Barg Company	IT and communications equipment	31,240.00
	EL Barq Company	Manufacturing components	
Unspecified countries Unspecified countries	EL Barq Company EL KASABA EL AALYA Co	Office equipment	87,478.00
•		Structures, construction components	293,252.00
Unspecified countries	El Mahrousa center for socioeconomi	Education and training services	36,715.00
Unspecified countries	EL MARWA FOR MEDICAL EQUIPMENT&CONS	Medical equipment	73,127.70
Unspecified countries	El Sayed Abdel Moatey abdel Halim E	Motor vehicles and parts	35,338.09
Unspecified countries	Ela Motors	Motor vehicles and parts	99,259.29
Unspecified countries	Ela Motors	Transportation, storage, mail services	270.14
Unspecified countries	ELENA EVA REYNAGA	Management and admin services	70,282.92
Unspecified countries	Elgoni Charitable Organization	Management and admin services	42,000.00
Unspecified countries	Ellery Alvarez Jarquin	Transportation, storage, mail services	31,500.00
Unspecified countries	ELM ENGINEERING SERVICES LIMITED	Building and maintenance services	32,812.89
Unspecified countries	ELOS ELEKTRONIK	Electrical systems components	3,450.00
Unspecified countries	ELOS ELEKTRONIK	IT and communications equipment	38,170.00
Unspecified countries	EMACO ENGINEERING AND	Building and maintenance services	35,208.30
Unspecified countries	EMAHA GENERAL CONST.& TRADING CO.LT	Building and maintenance services	75,685.00
Unspecified countries	EMAHA GENERAL CONSTRUCTION AND TRAD	Building and maintenance services	112,634.00
Unspecified countries	EMERGING MARKETS COMMUNICATIONS, LL	Engineering and research services	57,420.00
Unspecified countries	EMI Enterprises	Furniture	10,030.00
Unspecified countries	EMI Enterprises	Motor vehicles and parts	62,205.00
Unspecified countries	Emmar Group for Construction & Con	Building and maintenance services	274,206.85
Unspecified countries	EMPRENDIMIENTOS QUEIMPU S.A.	Transportation, storage, mail services	38,764.68
Unspecified countries	Empretec Mauritius	Management and admin services	30,153.29
Unspecified countries	EMY	IT and communications equipment	32,124.29
Unspecified countries	EMY	Manufacturing components	777.07
Unspecified countries	ENAFCO SARL/ CHEIKH AMAR	Building and maintenance services	246,853.55
Unspecified countries	ENERGY TECHNOLOGY CO.	Structures, construction components	34,539.75
Unspecified countries	Enigma bolt system doo	Industrial manufacturing machinery	127,565.04
Unspecified countries	Entelagh Company	Apparel, luggage and personal care	81,574.78
Unspecified countries	Entelagh Company	Domestic appliances and electronics	95,869.94
Unspecified countries	Entelagh Company	Furniture	101,557.10
Unspecified countries	Entelagh Company	Structures, construction components	7,411.52
Unspecified countries	Entelagh Company	Transportation, storage, mail services	2,903.93
Unspecified countries	ENTREPRISE ABASS DAN BOUZOUA	Building and maintenance services	37,937.60
Unspecified countries	ENTREPRISE AGALI AG BILAL	Transportation, storage, mail services	57,047.42
Unspecified countries	ENTREPRISE AGALI AG BILAL ENTREPRISE AGHALI BAYE	Building and maintenance services	50,186.82
Unspecified countries Unspecified countries	ENTREPRISE BAANA Entreprise DM Multi Services	Structures, construction components	132,489.85
•	Entreprise DM Multi Services	Building and maintenance services	41,077.22 50 371 40
Unspecified countries Unspecified countries	ENTREPRISE ENISAB	Building and maintenance services	59,371.49 61,172.82
onspecified countries	ENTREPRISE FORGHO ARMA SARL	Transportation, storage, mail services	61,172.82



Location of supplier	Supplier name	Category description	PO value (USD)
Unspecified countries	Entreprise Haidar	Building and maintenance services	67,979.09
Unspecified countries	ENTREPRISE IYOURA HAMIDOU	Material handling machinery	111,630.09
Unspecified countries	ENTREPRISE IYOURA HAMIDOU	Structures, construction components	254,175.77
Unspecified countries	ENTREPRISE KAOUMI BTP/H	Building and maintenance services	84,275.56
Unspecified countries Unspecified countries	ENTREPRISE LE BATISSEUR ENTREPRISE NORD MALI BTP SARL	Building and maintenance services Building and maintenance services	42,072.09 37,404.60
Unspecified countries	ENTREPRISE OULD	Building and maintenance services	241,892.58
Unspecified countries	ENTREPRISE OULD	Distribution equipment	33,767.87
Unspecified countries	ENTREPRISE SEWA CONSTRUCTION	Building and maintenance services	152,795.84
Unspecified countries	ENTREPRISE TAMKRAST	Building and maintenance services	41,513.10
Unspecified countries	ENTREPRISE TAWFIK SARL	Building and maintenance services	89,572.31
Unspecified countries	ENTREPRISE TAWFIK SARL	Transportation, storage, mail services	68,171.81
Unspecified countries	Entreprise Tongolo Construction	Building and maintenance services	36,222.83
Unspecified countries	ENTREPRISE YOULWA	Building and maintenance services	62,736.91
Unspecified countries	ENTRPRISE EGCA CONSTRUCTION	Building and maintenance services	45,517.52
Unspecified countries Unspecified countries	EPICENTER AFRICA LIMITED EPICENTER AFRICA LIMITED	Building and maintenance services Distribution equipment	5,789.47 7,995.32
Unspecified countries	EPICENTER AFRICA LIMITED	Domestic appliances and electronics	54,761.50
Unspecified countries	EPICENTER AFRICA LIMITED	Transportation, storage, mail services	8,157.90
Unspecified countries	EPICENTRO CO-WORKING	Transportation, storage, mail services	34,314.85
Unspecified countries	EQUAL ACCESS INTERNATIONAL	Management and admin services	111,403.00
Unspecified countries	EQUIP LIBERIA	Management and admin services	114,058.00
Unspecified countries	ERASMUS UNIVERSITY	Transportation, storage, mail services	37,744.76
Unspecified countries	ERGA INC	Domestic appliances and electronics	214,385.00
Unspecified countries	ERJAR Y CIA S.A.	Building and maintenance services	106,407.99
Unspecified countries	Ernst Mendel GmbH	Furniture	42,280.27
Unspecified countries	ES GUNEY TURIZM	Management and admin services	191,003.36
Unspecified countries	ESC. COL. DE CARRERAS INDUSTRIALES	Management and admin services	103,865.38
Unspecified countries	ESCUDO GRUP A.S.	Apparel, luggage and personal care	197,662.50
Unspecified countries	ESCUDO GRUP A.S.	Material handling machinery	85,530.00
Unspecified countries Unspecified countries	ESCUDO GRUP A.S. ESCUDO GRUP A.S.	Published products Services industry equipment	522,911.00 187,125.00
Unspecified countries	ESCUDO GRUP A.S.	Structures, construction components	484,150.00
Unspecified countries	ESD DERIN MIMARLIK	Building and maintenance services	46,591.67
Unspecified countries	Etablissement DOLPH	Apparel, luggage and personal care	49,700.84
Unspecified countries	ETABLISSEMENT RAMZI	Tools and general machinery	44,396.11
Unspecified countries	ETABLISSEMENT YOUSSOUF ADOUM	Structures, construction components	41,990.29
Unspecified countries	Ethiopian Airlines	Transportation, storage, mail services	240,116.52
Unspecified countries	Etmaanen Daeem Co.	Apparel, luggage and personal care	127,975.00
Unspecified countries	Etmaanen Daeem Co.	Domestic appliances and electronics	48,000.00
Unspecified countries	ETRAGEC BTP	Building and maintenance services	42,159.38
Unspecified countries	ETS BABE OULD MOCTAR SALEM	Power generation machinery	37,359.72
Unspecified countries	ETS BABE OULD MOCTAR SALEM	Transportation, storage, mail services	1,565.27
Unspecified countries	ETS BAH IBRAHIMA	Motor vehicles and parts	215,842.89
Unspecified countries	ETS BAH IBRAHIMA	Office equipment	22,791.77
Unspecified countries Unspecified countries	ETS BAH IBRAHIMA ETS BIA	Transportation, storage, mail services Apparel, luggage and personal care	21,380.19 51,637.71
Unspecified countries	ETS BIA	Domestic appliances and electronics	19,400.18
Unspecified countries	ETS BIA	Material handling machinery	111,563.60
Unspecified countries	ETS BIA	Services industry equipment	23,691.10
Unspecified countries	ETS BIA	Sports and recreational equipment	4,853.08
Unspecified countries	ETS BIA	Structures, construction components	547,894.89
Unspecified countries	ETS ELHADJ BOBO & FILS	Motor vehicles and parts	32,735.90
Unspecified countries	ETS HADARI TECHNOLOGIE	Engineering and research services	34,300.07
Unspecified countries	ETS LIN BALAMOU	Organizations and clubs	46,441.75
Unspecified countries	ETS MAD EXPRESS	Building and maintenance services	168,444.04
Unspecified countries	ETS MAMAN MAGUY NKENDA	Electrical systems components	2,616.00
Unspecified countries Unspecified countries	ETS MAMAN MAGUY NKENDA ETS MAMAN MAGUY NKENDA	Medical equipment	4,788.00 27,000.00
Unspecified countries		Motor vehicles and parts	
Unspecified countries Unspecified countries	ETS MAROU BOUREIMA ETS MAROU BOUREIMA	Electrical systems components IT and communications equipment	11,350.64 13,121.37
Unspecified countries	ETS MAROU BOUREIMA	Published products	13,351.45
Unspecified countries	ETS MAROU BOUREIMA	Transportation, storage, mail services	4,259.89
Unspecified countries	ETS PRO SERVICE	Management and admin services	228,749.70
Unspecified countries	EURO PROJECT	Building and maintenance services	181,803.75
Unspecified countries	EUROCHAMP	Distribution equipment	2,500.00
Unspecified countries	EUROCHAMP	Domestic appliances and electronics	114,180.00
Unspecified countries	EUROCHAMP	Structures, construction components	49,400.00
Unspecified countries	EUROPEAN TECHNOLOGY CO	Organizations and clubs	36,750.00
Unspecified countries	EVA SAMALEA ORTEGA	Management and admin services	45,360.00
Unspecified countries	EVEREST	Financial and insurance services	3,740,208.11
Unspecified countries	EVGENIJA PLAN DOO	Building and maintenance services	117,993.82
Unspecified countries	EYBERLAB LABARATUVAR	Medical equipment	31,305.18
Unspecified countries	Ezz Aldeen Al-Sofi for Trading	Apparel, luggage and personal care	68,877.94
Unspecified countries Unspecified countries	Ezz Aldeen Al-Sofi for Trading	Domestic appliances and electronics Furniture	48,849.08 297,609.81
Unspecified countries	Ezz Aldeen Al-Sofi for Trading Ezz Aldeen Al-Sofi for Trading	Material handling machinery	8,504.59
Unspecified countries	Ezz Aldeen Al-Sofi for Trading	Services industry equipment	40,816.97
Unspecified countries	Ezz Aldeen Al-Sofi for Trading	Structures, construction components	187,684.95
Unspecified countries	Faisal Abdo Mohammad Saleh	Building and maintenance services	54,614.52
Unspecified countries	Faiz Ullah Khan-C-PTI	Building and maintenance services	105,415.73
Unspecified countries	FAKI IDRIS NIG LTD	Building and maintenance services	31,147.96
Unspecified countries	FAME	Structures, construction components	41,020.48
Unspecified countries	FARASHIN COMPANY	Structures, construction components	938,990.00



Location of supplier IOM continued	Supplier name	Category description	PO value (USD)
Unspecified countries	FARIS YASEEN MUSTAFA	Management and admin services	96,600.00
Unspecified countries	Fast Transport	Domestic appliances and electronics	248,571.62
Unspecified countries	Fast Transport	Furniture	58,932.21
Unspecified countries	Fast Transport	Material handling machinery	254,717.94
Unspecified countries	Fast Transport	Services industry equipment	221,225.00 48,032.79
Unspecified countries Unspecified countries	Fast Transport FEDERACION COL. DE OBSTE. Y GINECOL	Transportation, storage, mail services Healthcare services	30,451.36
Unspecified countries	FEDERACION NACIONAL DE CAFETEROS	Management and admin services	34,243.06
Unspecified countries	FEKER 1st LEVEL CROSS COUNTRY TRANS	Transportation, storage, mail services	37,842.63
Unspecified countries	FIDES GLOBAL TICARET LTD STI	Structures, construction components	156,953.60
Unspecified countries	FIFA SPORT	Structures, construction components	34,175.00
Unspecified countries	Fikadu Yelma Fright Transport Enter	Transportation, storage, mail services	32,216.21
Unspecified countries	FILAMENT ENGINEERING LTD.	Electrical systems components	33,385.83
Unspecified countries	Filtration Concepts Inc	Distribution equipment	89,625.00
Unspecified countries	Filtration Concepts Inc	Manufacturing components	18,651.73
Unspecified countries Unspecified countries	FINISH deal doo FISIOMEDICA SA	Building and maintenance services Healthcare services	87,336.24 8,424.91
Unspecified countries	FISIOMEDICA SA	Medical equipment	113,834.51
Unspecified countries	FJV Zapata Enterprises	Transportation, storage, mail services	31,042.80
Unspecified countries	FOKUS METAL	Industrial manufacturing machinery	167,670.58
Unspecified countries	Fondation Orient-Occident	Management and admin services	126,812.02
Unspecified countries	FOP Datsenko T.I.	Structures, construction components	140,097.00
Unspecified countries	FOP Mamysh O.V.	Engineering and research services	1,289.60
Unspecified countries	FOP Mamysh O.V.	IT and communications equipment	579.28
Unspecified countries	FOP Mamysh O.V.	Organizations and clubs	110,511.44
Unspecified countries	FOP SK Vershyna	Building and maintenance services	171,391.87
Unspecified countries	FOP Spycin A.V.	Apparel, luggage and personal care	45,040.00
Unspecified countries	FOP Starenko V.M.	Transportation, storage, mail services	57,600.00
Unspecified countries	Forcier Consulting	Management and admin services	37,433.10
Unspecified countries	FORCIER CONSULTING LLC	Management and admin services	34,900.00
Unspecified countries Unspecified countries	Fortrade d.o.o. FORTUNE THRIFT AND CREDIT COMPANY L	Furniture Services industry equipment	68,469.94 47,953.84
Unspecified countries	FORTUNE THRIFT AND CREDIT COMPANY L	Structures, construction components	146,008.96
Unspecified countries	FOSTER & FREEMAN LIMITED	IT and communications equipment	186,070.50
Unspecified countries	FOSTER & FREEMAN LIMITED	Transportation, storage, mail services	7,022.13
Unspecified countries	FOURSQUARE FRESH WATER MINISTRY	Building and maintenance services	35,071.10
Unspecified countries	FOYER L'ESCALE	Management and admin services	73,799.93
Unspecified countries	FPRMATS PROJECTS SERVICES LIMITED	IT and communications equipment	37,467.63
Unspecified countries	Francisco M. Mero D.	Structures, construction components	32,600.00
Unspecified countries	FRANCOIS GUILLOT	Management and admin services	42,000.00
Unspecified countries	FRANKLIN COVEY MIDDLE EAST	Education and training services	132,588.00
Unspecified countries	FRANKLIN COVEY MIDDLE EAST	Transportation, storage, mail services	3,500.00
Unspecified countries	Frere Abou Construction	Building and maintenance services	35,522.92
Unspecified countries	FRIEND OF PEACE & DEVELOPMENT ORG	Management and admin services	50,000.00
Unspecified countries	FRIENDLY LLC	IT and communications equipment	67,537.71
Unspecified countries Unspecified countries	Friska Dwiwati N / LP3I Course FUND SERV INTEG LA MUJER SI MUJER	Education and training services Healthcare services	31,163.28 98,310.72
Unspecified countries	FUND. ARTISTICA Y SOCIAL FAMILIA AY	Management and admin services	124,624.43
Unspecified countries	FUND. PARA EL D/LLO INT. EN GEN.Y F	Transportation, storage, mail services	255,097.99
Unspecified countries	FUNDACION CENTRO INTERNACIONAL DE E	Healthcare services	50,314.46
Unspecified countries	FUNDACION CIUDAD DEL SABER	Management and admin services	78,893.76
Unspecified countries	FUNDACION CORONA	Management and admin services	41,845.24
Unspecified countries	FUNDACION ESCUELAS DE PAZ	Management and admin services	38,858.88
Unspecified countries	FUNDACION FUENTE DE PAZ	Management and admin services	52,943.26
Unspecified countries	FUNDACION FUENTE DE PAZ	Transportation, storage, mail services	52,918.24
Unspecified countries	FUNDACION IDEAS PARA LA PAZ	Management and admin services	126,833.22
Unspecified countries	FUNDACION IMPULSAR COLOMBIA	Tools and general machinery	48,142.57
Unspecified countries	FUNDACION MULIER ARTE Y VIDA	Management and admin services	43,000.53
Unspecified countries Unspecified countries	FUNDACION MUJER ARTE Y VIDA FUNDACION OPCION COLOMBIA FUNDACOL	Healthcare services	60,177.40 42,094.64
Unspecified countries Unspecified countries	FUNDACION OPCION COLOMBIA FUNDACOL FUNDACION PROYECTO CHASQUIS	Management and admin services Transportation, storage, mail services	42,094.64 42,148.10
Unspecified countries	FUNDACION PROTECTO CHASQUIS FUNDACION RAFAEL POMBO	Management and admin services	110,781.30
Unspecified countries	FUNDACION UNIVERSIDAD DEL NORTE	Management and admin services	53,956.80
Unspecified countries	FUNDAN EDUCAT EQUIDAD DESARROLLO RU	Management and admin services	104,839.36
Unspecified countries	FUNDEVI	Management and admin services	67,450.00
Unspecified countries	FUTURE ENERGY CONTRACTING COMPANY	Building and maintenance services	37,975.00
Unspecified countries	G & T Service Ltd.,	Building and maintenance services	582,323.33
Unspecified countries	G.A.R.D.L	Transportation, storage, mail services	36,968.10
Unspecified countries	G.S. Rayhana Rahmat	Management and admin services	137,535.05
Unspecified countries	Galbols doo	Building and maintenance services	61,349.53
Unspecified countries	Gamarani Builders	Building and maintenance services	166,442.35
Unspecified countries	GARTNER SWITZERLAND GMBH	Transportation, storage, mail services	148,960.00
Unspecified countries	Garud Securities Pvt. Ltd.	Public order and security services	74,710.64
Unspecified countries	Gateway Venture FZC	IT and communications equipment	37,160.87
Unspecified countries Unspecified countries	GAZIANTEP GOVERNERSHIP GEFSINUS SA	Management and admin services Medical equipment	74,576.27 338,478.12
Unspecified countries Unspecified countries	GEMVJ CORPORATION	Medical equipment Structures, construction components	36,848.50
Unspecified countries	GENERAL MOTORS EAST AFRICA LTD	Transportation, storage, mail services	143,100.00
Unspecified countries	Gengu BV	Building and maintenance services	30,771.57
Unspecified countries	GEO TRACEABILITY LIMITED	Management and admin services	60,000.00
Unspecified countries	GEOFFREY CARROLL	Management and admin services	35,161.00
Unspecified countries	George SYRIANI	Apparel, luggage and personal care	33,379.24
Unspecified countries	George SYRIANI	Material handling machinery	5,762.85
Unspecified countries	George SYRIANI	Structures, construction components	379,159.27



Location of supplier IOM continued	Supplier name	Category description	PO value (USD)
Unspecified countries	George SYRIANI	Transportation, storage, mail services	1,360.24
Unspecified countries	GEORGETOWN UNIVERSITY	Transportation, storage, mail services	149,924.00
Unspecified countries	GERARDO ALFARO MEDRANO	Cleaning equipment	2,007.74
Unspecified countries	GERARDO ALFARO MEDRANO	Medical equipment	35,902.33
Unspecified countries	GERARDO ALFARO MEDRANO	Transportation, storage, mail services	836.66
Unspecified countries	GfK Austria GmbH	Transportation, storage, mail services	43,635.00
Unspecified countries Unspecified countries	Ghaleg Company	Apparel, luggage and personal care Domestic appliances and electronics	34,166.05 79,353.42
Unspecified countries	Ghaleg Company Ghaleg Company	Furniture	59,515.06
Unspecified countries	Ghaleg Company Ghaleg Company	Structures, construction components	4,408.52
Unspecified countries	Ghaleg Company	Transportation, storage, mail services	881.70
Unspecified countries	Ghamin Gul Orakzai - C	Building and maintenance services	45,038.55
Unspecified countries	Ghana Statistical Service	Management and admin services	75,432.00
Unspecified countries	GHERAS TRADING & INVESTMENT	Building and maintenance services	1,836.16
Unspecified countries	GHERAS TRADING & INVESTMENT	Distribution equipment	847.46
Unspecified countries	GHERAS TRADING & INVESTMENT	Domestic appliances and electronics	77,683.62
Unspecified countries	GHERAS TRADING & INVESTMENT	IT and communications equipment	5,211.86
Unspecified countries	GHERAS TRADING & INVESTMENT	Office equipment	7,683.63
Unspecified countries	GHERAS TRADING & INVESTMENT	Public order and security services	195,861.59
Unspecified countries	GHERAS TRADING & INVESTMENT	Security and safety equipment	54,378.54
Unspecified countries	GHERAS TRADING & INVESTMENT	Transportation, storage, mail services	6,214.68
Unspecified countries	Ghossen Trading Co.	Apparel, luggage and personal care	35,440.26
Unspecified countries	GLAXOSMITHKLINE LIMITED	Pharmaceuticals, contraceptives, vaccines	55,760.74
Unspecified countries	Global Capital Land PT	Management and admin services	65,649.84
Unspecified countries	Global Management"Alaa Hisham Hawar	Education and training services	40,323.30
Unspecified countries	GMHDR	Management and admin services	42,530.05
Unspecified countries	Goal	Management and admin services	120,750.00
Unspecified countries	GOMTI COMPUTER & TECHNOLOGY	IT and communications equipment	27,344.70
Unspecified countries	GOMTI COMPUTER & TECHNOLOGY	Office equipment	5,826.77
Unspecified countries	Grand Motors doo	Motor vehicles and parts	52,497.59
Unspecified countries	Gregory Paul Mills	Management and admin services	35,400.00
Unspecified countries	GROUNDWATER RELIEF	Management and admin services	41,111.11
Unspecified countries	GROUPE APPUI RAPATRIES ET REFUGIES	Management and admin services	345,811.26
Unspecified countries	GROUPE SYLVA	Building and maintenance services	130,685.63
Unspecified countries	GROUPEMENT DES FEMMES RETOURNEES DE	Electrical systems components	35,535.88
Unspecified countries	GRUPO CONTEMPO LTDA	Management and admin services	421,890.90
Unspecified countries	Grupo Viamar	Motor vehicles and parts	52,500.00
Unspecified countries	GUINA ENTREPRISE	Transportation, storage, mail services	64,875.52
Unspecified countries Unspecified countries	Gul Ahmad Afridi - C Gul Ahmed Afridi - C	Building and maintenance services	107,190.94 95,781.77
Unspecified countries	Gul Construction Company Pvt Ltd	Building and maintenance services	185,508.94
Unspecified countries	H. Nizam Din and Sons (Pvt) Ltd.	Building and maintenance services Sports and recreational equipment	102,000.00
Unspecified countries	H.E.M ABDI IBRAHIM ABSIEH	IT and communications equipment	48,000.00
Unspecified countries	H.E.M Dileita Mohamed	IT and communications equipment	96,000.00
Unspecified countries	HABIB NAWAZ-PTI	Building and maintenance services	41,421.84
Unspecified countries	Habitat for Humantity Fiji	Management and admin services	49,675.76
Unspecified countries	HADEER AL-AHWAR COMPANY	Building and maintenance services	60,182.00
Unspecified countries	HAGAR INTERNATIONAL	Management and admin services	755,590.58
Unspecified countries	Haji Muhammada Khan - C	Building and maintenance services	311,528.20
Unspecified countries	Haji Turab Khan	Building and maintenance services	86,337.42
Unspecified countries	HAKAR DASHIT ALI	Management and admin services	104,000.00
Unspecified countries	Hakim Din - PTI	Building and maintenance services	44,380.71
Unspecified countries	HAMSAT AL-JAMAL FOR GENERAL TRADING	Apparel, luggage and personal care	5,210.00
Unspecified countries	HAMSAT AL-JAMAL FOR GENERAL TRADING	Building and maintenance services	824.00
Unspecified countries	HAMSAT AL-JAMAL FOR GENERAL TRADING	Healthcare services	2,185.00
Unspecified countries	HAMSAT AL-JAMAL FOR GENERAL TRADING	Medical equipment	7,660.00
Unspecified countries	HAMSAT AL-JAMAL FOR GENERAL TRADING	Office equipment	150.00
Unspecified countries	HAMSAT AL-JAMAL FOR GENERAL TRADING	Paper materials and products	880.00
Inspecified countries	HAMSAT AL-JAMAL FOR GENERAL TRADING	Public order and security services	1,472.00
Jnspecified countries	HAMSAT AL-JAMAL FOR GENERAL TRADING	Structures, construction components	134,293.00
Jnspecified countries	HANIF HASSAN ZADA LTD	IT and communications equipment	40,000.00
Jnspecified countries	HANNAH CURWEN	Management and admin services	53,875.86
Jnspecified countries	HANSAINVEST	Management and admin services	200,397.00
Unspecified countries	HAREM COMMERCIAL COMPANY	Structures, construction components	159,500.00
Unspecified countries	Haroution Boughous KELESHIAN	Building and maintenance services	939.42
Unspecified countries	Haroution Boughous KELESHIAN	Structures, construction components	41,817.93
Unspecified countries	Harvey Steven	Management and admin services	30,829.59
Jnspecified countries	HASCHENZ TORSTEN	Management and admin services	33,000.00
Unspecified countries	HASEEB QASIMI LOGISTIC SERVICE CO	Structures, construction components	30,647.50
Unspecified countries	HASEEB QASIMI LOGISTIC SERVICE CO	Transportation, storage, mail services	6,107.50
Inspecified countries	HASHI CONSTRUCTION COMPANY LTD	Building and maintenance services	46,900.00
Jnspecified countries	HASHI CONSTRUCTION COMPANY LTD	Transportation, storage, mail services	191,817.00
Unspecified countries	HASS PETROLEUM (K) LIMITED	Fuels and lubricants etc.	16,651.94
Inspecified countries	HASS PETROLEUM (K) LIMITED	Public sector related services	16,651.94
Inspecified countries	Hass Petroleum (S) Ltd	Fuels and lubricants etc.	88,572.00
Jnspecified countries	Hass Petroleum (S) Ltd	Transportation, storage, mail services	54,336.00
Inspecified countries	HAVEREST COMPANY	Material handling machinery	53,750.00
Jnspecified countries	HAVEREST COMPANY	Structures, construction components	1,593,586.50
Unspecified countries	HAWLER DRUGSTORES	Pharmaceuticals, contraceptives, vaccines	38,079.34
Jnspecified countries	Haxhijaha	Industrial manufacturing machinery	99,811.13
Jnspecified countries	HAYATA DESTEK DERNEGI	Management and admin services	215,000.00
Unspecified countries	HAYLEYS LIFESCIENCES PVT LTD	Medical equipment	113,347.50
Jnspecified countries	HEALTH LINK SOUTH SUDAN	Management and admin services	32,261.00
Jnspecified countries	Health Net TPO	Management and admin services	98,800.89



Location of supplier IOM continued	Supplier name	Category description	PO value (USD)
Unspecified countries	Heavy Machenical Complex	Building and maintenance services	46,182.39
Unspecified countries	HEMAAN GROUP COMPANY	Domestic appliances and electronics	1,944,862.50
Unspecified countries	HEMAAN GROUP COMPANY	Furniture	760,071.00
Unspecified countries	HEMAAN GROUP COMPANY	Structures, construction components	2,956,974.00
Unspecified countries	HENDASET AL-TAREEK FOR CONSTRUCTION	Building and maintenance services	114,020.00
Unspecified countries	HENDEST AL MAALI FOR CONTRACTING	Building and maintenance services	43,025.00
Unspecified countries	Henni Achmad	Management and admin services	57,413.33
Unspecified countries Unspecified countries	Heritage foundation Hermanas de San Juan Evangelista	Management and admin services Politics and civic affairs services	69,678.71 111,735.00
Unspecified countries	HEROE FILMS SAS	Management and admin services	41,608.87
Unspecified countries	HIDAAYO GEN. TRADING & CONSTRUCTION	Furniture	11,460.00
Unspecified countries	HIDAAYO GEN. TRADING & CONSTRUCTION	Manufacturing components	32,894.00
Unspecified countries	HIDAAYO GEN. TRADING & CONSTRUCTION	Office equipment	700.00
Unspecified countries	Hilaac General Trading Company Ltd.	Structures, construction components	270,006.00
Unspecified countries	HIMILO RELIEF AND DEVELOPMENT ASSOC	Management and admin services	54,579.72
Unspecified countries	HINABU CONSULTORES SAS	Transportation, storage, mail services	47,736.63
Unspecified countries	HOLD THE CHILD	Management and admin services	47,210.00
Unspecified countries	Holmes, Paul, PH Consultancy	Politics and civic affairs services	61,200.00
Unspecified countries	HOLY TRINITY PEACE VILLAGE KURON	Management and admin services	760,636.00
Unspecified countries	Horace Kidman srl	Management and admin services	861,816.04
Unspecified countries	Horizonte Cía Arg de Seg Grales SA	Management and admin services	41,514.24
Unspecified countries	HORN AFRICA CONSULTANTS FIRM (HACOF HORN OF AFRICA PEACE NETWORK (HAPEN	Management and admin services	91,450.00 70,315.00
Unspecified countries Unspecified countries	HOSSAIN BROTHERS	Management and admin services Apparel, luggage and personal care	39,264.21
Unspecified countries	HOSSAIN BROTHERS	Domestic appliances and electronics	30,160.62
Unspecified countries	HOSSAIN BROTHERS	Structures, construction components	45,157.98
Unspecified countries	Hotel Ana lux spa- Drilling mine	Transportation, storage, mail services	98,230.61
Unspecified countries	HOTEL IBIS BUDGET	Transportation, storage, mail services	46,319.92
Unspecified countries	HOTEL ISTATOV	Transportation, storage, mail services	112,644.31
Unspecified countries	Hotel Lavender	Management and admin services	149,233.58
Unspecified countries	Hotel Lavender	Medical equipment	192,511.35
Unspecified countries	Hotel Pelangi International	Management and admin services	75,976.92
Unspecified countries	Hotel Satria	Management and admin services	213,837.15
Unspecified countries	HUCA MARIO	Management and admin services	44,362.32
Unspecified countries	Hulas Steel Industries Limited	Structures, construction components	1,036,780.66
Unspecified countries	HUMAIRA AYOUB LTD	Structures, construction components	168,246.20
Unspecified countries	HUMAN DEVELOPMENT CONCERN	Management and admin services	59,046.00
Unspecified countries	HUMAN DEVELOPMENT RESEARCH CENTRE	Management and admin services	35,017.56
Unspecified countries	Humanitarian Aid Commission HAC Humanitarian Benchmark Consulting	Management and admin services	54,591.99 59,145.00
Unspecified countries Unspecified countries	HUSSEIN SULEIMAN AHMED	Management and admin services Management and admin services	49,200.00
Unspecified countries	HYDRAFORM INTERNATIONAL(PTY) LTD	Office equipment	29,446.10
Unspecified countries	HYDRAFORM INTERNATIONAL(PTY) LTD	Transportation, storage, mail services	3,582.60
Unspecified countries	Hyundai Auto Albania shpk	Motor vehicles and parts	127,388.52
Unspecified countries	I'ONG AFRIC'ACTION	Management and admin services	94,137.00
Unspecified countries	I VOLUCION PROYECTOS PARA EL DESARR	Management and admin services	205,101.79
Unspecified countries	I.GRATSIAS AEBE	Motor vehicles and parts	30,648.77
Unspecified countries	IBIS HOTEL - AMMAN	Management and admin services	130,934.99
Unspecified countries	IBIS HOTEL - AMMAN	Transportation, storage, mail services	58,185.57
Unspecified countries	IBIS HOTEL - AMMAN	Travel, food and lodging	64,598.41
Unspecified countries	Ibn AL-Kadri Corp. Pharmaccuticals&	Medical equipment	75,579.18
Unspecified countries	Ibn AL-Kadri Corp. Pharmaccuticals&	Pharmaceuticals, contraceptives, vaccines	525,168.86
Unspecified countries	Ibrahim Mehamed Hason	Apparel, luggage and personal care	89,961.97
Unspecified countries	IC THINKING (Cambridge) ICC	Management and admin services	116,438.16
Unspecified countries Unspecified countries	Icon Interiors, Inc.	IT and communications equipment Furniture	35,677.51 61,685.42
Unspecified countries	ID Centre, Netherlands	Education and training services	62,649.54
Unspecified countries	IDA FOUNDATION	Pharmaceuticals, contraceptives, vaccines	119,625.00
Unspecified countries	IDA FOUNDATION	Transportation, storage, mail services	31,286.00
Unspecified countries	Idrak Texnoloji Transfer	Engineering and research services	66,849.56
Unspecified countries	iGuzzini SpA	Electrical systems components	46,405.87
Unspecified countries	ILO (USD)	Financial and insurance services	72,438.00
Unspecified countries	ILO (USD)	Management and admin services	73,999.00
Unspecified countries	IMADEL	Transportation, storage, mail services	32,596.14
Unspecified countries	IMDAD TOTAL SITE SERVICES	Structures, construction components	518,470.62
Unspecified countries	IMDAD TOTAL SITE SERVICES	Transportation, storage, mail services	6,276.83
Unspecified countries	IMMPEK General Trading LLC	IT and communications equipment	37,712.52
Unspecified countries	IMMPEK General Trading LLC	Manufacturing components	128.18
Unspecified countries	IMPACT HEALTH ORGANIZATION (IHO)	Management and admin services	30,200.00
Unspecified countries	IMPRESOL EDICIONES LTDA	Editorial, design, graphic services	61,816.60
Unspecified countries	IMRAN ZAIDI ALI	Management and admin services	31,000.00
Unspecified countries	Imres B.V.	Medical equipment	60,225.85
Unspecified countries Unspecified countries	Imres B.V. IMRES B.V.	Pharmaceuticals, contraceptives, vaccines	266,702.05 16,398.75
Unspecified countries Unspecified countries	IMRES B.V. IMRES B.V.	Medical equipment Pharmaceuticals, contraceptives, vaccines	165,260.00
Unspecified countries	IMRES B.V.	Transportation, storage, mail services	26,900.00
Unspecified countries	Imtiaz Hussain-C-PTI	Building and maintenance services	65,572.76
Unspecified countries	Ina Bo'i Hotel	Management and admin services	186,108.82
Unspecified countries	Ina Bo'i Hotel	Medical equipment	155,090.63
Unspecified countries	Inabanga Aggregates	Structures, construction components	36,179.92
Unspecified countries	Inayatullah Khan-C-21704-1267456-1	Building and maintenance services	43,544.24
Unspecified countries	Indies Trader Marine	Management and admin services	107,400.00
Unspecified countries	Indies Trader Marine	Transportation, storage, mail services	46,800.00
Unspecified countries	InfiBerlin 3 GmbH	Management and admin services	79,936.41



Location of supplier IOM continued	Supplier name	Category description	PO value (USD)
Unspecified countries	InfiBerlin 3 GmbH	Public sector related services	16,424.40
Unspecified countries	INFINITUM SA	IT and communications equipment	42,054.38
Unspecified countries	INFLUX COMPANY	Apparel, luggage and personal care	142,740.00
Unspecified countries	INFLUX COMPANY	Medical equipment	33,750.00
Unspecified countries	INFLUX COMPANY	Structures, construction components	530,500.00
Unspecified countries	INGAGECI	Building and maintenance services	58,730.41
Unspecified countries	INGENIAN SOFTWARE S. A. S.	Management and admin services	295,884.05
Unspecified countries	Ingyin Yangon Co., Ltd	Structures, construction components	101,089.18
Unspecified countries	INITIATIVE MIGRATION DEVELOPPEMENT	Transportation, storage, mail services	48,082.66
Unspecified countries	INLARGE SARLU	Medical equipment	200,310.00
Unspecified countries	INMOBILIARIA PHOENIX, SA DE CV	Management and admin services	108,490.87
Unspecified countries	INNOMATE INOVASYON TEKNOLOJI	Management and admin services	77,107.59
Unspecified countries	Innovative Solution Pvt Ltd	Management and admin services	36,584.20
Unspecified countries	INOTO MOTORS doo	Motor vehicles and parts	44,845.14
Unspecified countries	INS INSTITUTO NACIONAL DE SAUDE	Management and admin services	55,000.00
Unspecified countries	INSAN SAGLIGINI GELISTIRME DERNEGI	Management and admin services	140,300.00
Unspecified countries	Institute of Integrated Developmen	Manufacturing components	133,006.73
Unspecified countries	INSTRASPEED ARCPRO (KENYA) LIMITED	Transportation, storage, mail services	35,822.71
Unspecified countries	INSURANCE CORPORATION OF AFGHANISTA	Financial and insurance services	34,984.79
Unspecified countries	INTEGRATED SERVICES CO	Management and admin services	39,830.00
Unspecified countries	INTEGRATED SERVICES CO	Transportation, storage, mail services	36,150.00
Unspecified countries	INTERAID UGANDA	Management and admin services	41,199.01
Unspecified countries	INTERAMAZONICA DE TRANSPORTE LTDA	Management and admin services	158,436.19
Unspecified countries	International Agency for Source	Manufacturing components	57,400.00
Unspecified countries	INTERNATIONAL ARMORED GROUP	Motor vehicles and parts	446,450.00
Unspecified countries	INTERNATIONAL ARMORED GROUP	Security and safety equipment	29,400.00
Unspecified countries	INTERNATIONAL BUSINESS DEVELOPMENT	Transportation, storage, mail services	79,020.00
Unspecified countries	International Consortium of Solidar	Management and admin services	79,900.00
Unspecified countries	INTERNATIONAL EMERGENCY AND DEVELOP	Transportation, storage, mail services	112,316.76
Unspecified countries	INTERNATIONAL FEDERATION OF RED CRO	Material handling machinery	133,064.52
Unspecified countries	INTERNATIONAL FEDERATION OF RED CRO	Structures, construction components	32,106.13
Unspecified countries	INTERNATIONAL FEDERATION OF RED CRO	Transportation, storage, mail services	13,988.71
Unspecified countries	International Labour Organization	Management and admin services	30,000.00
Unspecified countries	INTERNATIONAL LABOUR ORGANIZATION	Management and admin services	340,000.00
Unspecified countries	International Medical Corps UK	Management and admin services	984,379.00
Unspecified countries	INTERNATIONAL MOTION PICTURE CO.INC	Education and training services	68,766.18
Unspecified countries	INTERNEWS NETWORK AFGHANISTAN	Management and admin services	805,434.00
Unspecified countries	INTL. PEACE INFORMATION SERVICE (IP	Management and admin services	300,000.00
Unspecified countries	INTRA-AFRIC SCHOOL OF COMPUTERS,	Education and training services	36,000.00
Unspecified countries	INTRA-AFRIC SCHOOL OF COMPUTERS,	Manufacturing components	63,259.00
Unspecified countries	INVERSIONES Y REPRESENTACIONES DINA	Tools and general machinery	102,976.49
Unspecified countries	IO Global Service Private Ltd	Engineering and research services	68,880.00
Unspecified countries	IPMC	Office equipment	1,772.47
Unspecified countries	IPMC	Organizations and clubs	39,155.58
Unspecified countries	IRIS LEZCANO	Editorial, design, graphic services	63,125.97
Unspecified countries	IRIS MARIN ORTIZ	Management and admin services	30,695.76
Unspecified countries	Isaacs Leon	Management and admin services	31,884.06
Unspecified countries	Ishaq Hussain Bangash - C	Building and maintenance services	44,772.59
Unspecified countries	ISKUXIDH WOMEN & CHILDREN DEVELOPME	Public sector related services	39,600.00
Unspecified countries	Island Pride Supermarket	Medical equipment	193,082.78
Unspecified countries	ISMAIL ALI JAMA	Management and admin services	56,400.00
Unspecified countries	ISRAAID	Management and admin services	88,120.00
Unspecified countries	ISSA AHMED WARSAME	Management and admin services	35,400.00
Unspecified countries	Issac Muinde Munyae	Management and admin services	54,351.61
Unspecified countries	IT LOBBY COMPANY	IT and communications equipment	47,120.00
Unspecified countries	IT LOBBY COMPANY	Office equipment	765.00
Unspecified countries	IT LOBBY COMPANY	Structures, construction components	2,100.00
Unspecified countries	IT VISION	IT and communications equipment	60,533.23
Unspecified countries	IT VISION	Manufacturing components	7,309.32
Unspecified countries	IT VISION	Office equipment	55,073.45
Unspecified countries	ITS ISKRATEL TELECOMUNICATION	IT and communications equipment	64,586.39
Unspecified countries	IZGRADBA-KOMERC	Building and maintenance services	277,610.24
Unspecified countries	J & R Enterprises	Structures, construction components	42,391.40
Unspecified countries	J H ASSOCIATES LTD	Building and maintenance services	30,177.52
Unspecified countries	J.H HOYOS & ASOCIADOS	Transportation, storage, mail services	135,663.83
Unspecified countries	Jacinto Color Steel, Inc.	Structures, construction components	772,186.01
Unspecified countries	JAHANGIR ALAM	Building and maintenance services	31,031.64
Unspecified countries	JAIME HERNANDO MORENO ESPAÑA	Building and maintenance services	35,748.03
Unspecified countries	JAMES ANTON CHITHAM	Management and admin services	36,000.00
Unspecified countries	JAMMING S.A.C.	Education and training services	44,740.35
Unspecified countries	JANE STRAPOLA AWUOR	Management and admin services	36,000.00
Unspecified countries	Japan Motors	Motor vehicles and parts	47,700.00
Unspecified countries	Jasmar Human Security Organization	Management and admin services	60,000.00
Unspecified countries	Jean Yves QUIDEAU	Management and admin services	40,000.00
Unspecified countries	JESUS BURGOS Y COMPAÑIA JAB LTDA	Management and admin services	135,802.48
Unspecified countries	JETTY TRADING	Structures, construction components	39,760.00
Unspecified countries	JHOVANA CONSTANZA ROJAS CARDONA	Management and admin services	30,585.75
Unspecified countries	JJINGO ELECTRICAL	Engineering and research services	35,942.90
Unspecified countries	JJINGO ELECTRICAL	IT and communications equipment	2,458.58
Unspecified countries	JJINGO ELECTRICAL	Transportation, storage, mail services	4,763.31
			33,092.84
Unspecified countries	JL SERVICES SA	Industrial cleaning services	
Unspecified countries	JM ESTRADA S.A.	Industrial manufacturing machinery	60,834.77
Unspecified countries	JM ESTRADA S.A.	Transportation, storage, mail services	5,040.21
Unspecified countries	JMG LIMITED	Power generation machinery	37,224.62



Location of supplier IOM continued	Supplier name	Category description	PO value (USD)
Unspecified countries	Jobs Trust	Management and admin services	91,142.83
Unspecified countries	Joemar Development LTD.	Medical equipment	189,237.84
Unspecified countries	JOHANNITER INTERNATIONAL ASSISTANCE	Management and admin services	142,723.00
Unspecified countries	JOHN MICHAEL MOTORS	Motor vehicles and parts	45,730.00
Unspecified countries	JOHN WAMAE KANG'ETHE	Management and admin services	42,959.73
Unspecified countries	JORDAN'S ARMED FORCES	Fuels and lubricants etc.	43,854.13
Unspecified countries	JORDAN BUSINESS SYSTEM	IT and communications equipment	53,797.38
Unspecified countries	JORDAN EXPRESS CO.	Transportation, storage, mail services	30,664.00
Unspecified countries	JORDAN PIONEER- JP	Structures, construction components	145,310.73
Unspecified countries	Jorge Alberto Melgarejo López	Building and maintenance services	111,123.37
Unspecified countries	JORGE ORLANDO GUERRERO ARCOS	Building and maintenance services	62,226.02
Unspecified countries	JOSE MARIA PEÑARANDA UREÑA	Building and maintenance services	133,973.52
Unspecified countries	Joseph Doran Vienneau	Management and admin services	55,741.94
Unspecified countries	Josue Gastelbondo Amaya	Politics and civic affairs services	81,600.00
Unspecified countries	JUBBALAND REFUGEES AND IDP	Management and admin services	50,000.00
Unspecified countries	Junaid Surgical	Electrical systems components	832.29
Unspecified countries	Junaid Surgical	Medical equipment	37,129.19
Unspecified countries	Justin Douglas Gosling	Management and admin services	38,178.60
Unspecified countries	K D KANNANGARA AND R M ATHUKORALA	Management and admin services	46,710.00
Unspecified countries	K K ALLIENCE LDA	Engineering and research services	45,178.22
Unspecified countries	KAAN TEMIZLIK	Material handling machinery	39,800.00
Unspecified countries	KAAN TEMIZLIK	Services industry equipment	145,500.00
Unspecified countries	KAAN TEMIZLIK	Structures, construction components	30,048.32
Unspecified countries	KABUL SUNSTATE CONSTRUCTION CO	Structures, construction components	26,969.28
Unspecified countries	KABUL SUNSTATE CONSTRUCTION CO	Transportation, storage, mail services	8,269.56
Unspecified countries	KAHEL GENERAL BUSINESS PLC	Structures, construction components	142,823.42
Unspecified countries	KALE YAZILIM	Engineering and research services	95,238.10
Unspecified countries	Kaleem Ullah-PTI-C	Building and maintenance services	53,019.82
Unspecified countries	KAMAL COMPANY FOR GENERAL	Building and maintenance services	142,847.46
Unspecified countries	KAMARAKIS CHRISTOS LTD	Building and maintenance services	112,728.22
Unspecified countries	KAMELIDIS ATE	Building and maintenance services	1,158,926.77
Unspecified countries	KARNAS TRADING COMPANY	Building and maintenance services	340,625.00
Unspecified countries	KARWAN BUILDERS-PTI-C	Building and maintenance services	102,083.44
Unspecified countries	Kasabias	Structures, construction components	60,728.88
Unspecified countries	Kasemkij Co.,Ltd	Management and admin services	306,523.56
Unspecified countries	Kashfiyot Tahlil Mashvarat	Musical instruments and arts and crafts	40,274.72
Unspecified countries	Katanga Motors S.A	Motor vehicles and parts	30,500.00
Unspecified countries	Kebkabia Small Holders Char.	Management and admin services	32,911.56
Unspecified countries	KEGALU BUILDING CONSTRUCTION	Building and maintenance services	70,416.60
Unspecified countries	Kempinski Hotel Gold Coast City	Management and admin services	242,586.75
Unspecified countries	KENLLOYD LOGISTICS CO. LTD.	Structures, construction components	240,000.00
Unspecified countries	KENSOM SECURITY GROUP	Public order and security services	136,000.00
Unspecified countries	KETEL STRUCTURES LIMITED	Domestic appliances and electronics	439.05
Unspecified countries	KETEL STRUCTURES LIMITED	Furniture	24,420.30
Unspecified countries	KETEL STRUCTURES LIMITED	Manufacturing components	24,583.63
Unspecified countries	KETEL STRUCTURES LIMITED	Structures, construction components	331,615.44
Unspecified countries	KETEL STRUCTURES LIMITED	Transportation, storage, mail services	2,466.70
Unspecified countries	KEVIN MERKELZ	Management and admin services	45,987.10
Unspecified countries	Khalat Company	Management and admin services	76,350.00
Unspecified countries	KHALDOUN MUSLEH GENERATORS TRADING	Electrical systems components	66,031.07
Unspecified countries	Khaled M. AL-Wageh for General Trad	Structures, construction components	38,315.10
Unspecified countries	Kharisma Sejahtera, CV. (Wisma Fane	Management and admin services	37,624.37
Unspecified countries	KHM OE CONSULTANTS & ENGINEERS	Management and admin services	218,579.25
Unspecified countries	Khonaysser Power	Electrical systems components	38,032.50
Unspecified countries	KHOSHNAWATI SHOPS	Apparel, luggage and personal care	431,635.00
Unspecified countries	KHOSHNAWATI SHOPS	Structures, construction components	278,812.50
Unspecified countries	KIJEA'S TRANSPORT AND INTERNATIONAL	Apparel, luggage and personal care	39,000.00
Unspecified countries	KIJEA'S TRANSPORT AND INTERNATIONAL	Structures, construction components	31,755.00
Unspecified countries	Kinar Gul and Sons	Building and maintenance services	93,579.12
Unspecified countries	Kinarya Bumi Nusa, CV.	Manufacturing components	445,954.28
Unspecified countries	KINER CO.	Building and maintenance services	82,857.00
Unspecified countries	Kiner For Transportation	Transportation, storage, mail services	63,865.00
Unspecified countries	KINGS WEAR LIMITED	Manufacturing components	32,850.53
Unspecified countries	KIO NETWORKS/Servicios de Tecnologi	Management and admin services	57,500.00
Unspecified countries	KIRMI GLOBAL INVERSTMENT	Services industry equipment	47,953.84
Unspecified countries	KIRMI GLOBAL INVERSTMENT	Structures, construction components	201,458.42
Unspecified countries	KISSANTIPA BIOMED INV. LDA	Material handling machinery	38,610.00
Unspecified countries	KIVU MOTOR	Motor vehicles and parts	32,500.00
Unspecified countries	KIVU MOTOR	Transportation, storage, mail services	6,424.10
Unspecified countries	KK TRANSPORTERS SUDAN LIMITED	Transportation, storage, mail services	105,585.00
Unspecified countries	KMS BUILDINGS AE	Building and maintenance services	11,238.80
Unspecified countries	KMS BUILDINGS AE	Manufacturing components	17,179.47
Unspecified countries	KMS BUILDINGS AE	Structures, construction components	155,725.76
Unspecified countries	KMS BUILDINGS AE	Transportation, storage, mail services	19,461.88
Unspecified countries	KOH BARAKAT-LTD	Distribution equipment	80,850.00
Unspecified countries	Kokusai Computer	IT and communications equipment	42,009.03
Unspecified countries	Kokusai Computer	Transportation, storage, mail services	476.93
Unspecified countries	Kolekta Hotel	Management and admin services	805,337.20
Unspecified countries	KONNEXION SYSTEMS LTD.	Building and maintenance services	36,887.95
Unspecified countries	Koperasi Karyawan Jasawanta	Medical equipment	207,413.34
Unspecified countries	Koperasi Pegawai Negeri RRDI Manado	Food and beverage products	8,785.44
Unspecified countries	Koperasi Pegawai Negeri RRDI Manado	Medical equipment	173,537.37
Unspecified countries	Koperasi Serba Usaha Pusaka 78	Manufacturing components	31,115.41
Unspecified countries	Koperasi Serba Usaha Pusaka 78	Medical equipment	140,080.44



Location of supplier IOM continued	Supplier name	Category description	PO value (USD)
Unspecified countries	KOSEOGLU KOMURCULUK	Management and admin services	172,612.24
Unspecified countries	KOSEOGLU KOMURCULUK	Structures, construction components	83,138.41
Unspecified countries	Kost Mustika	Management and admin services	194,707.77
Unspecified countries	Koula Construction	Building and maintenance services	126,463.82
Unspecified countries	KPI Makassar	Management and admin services	82,089.60
Unspecified countries	Kumpolwatcharawiwat (Thailand)	Building and maintenance services	37,191.99
Unspecified countries	Kupang Inn, CV.	Management and admin services	197,180.89
Unspecified countries	Kupang Inn, CV.	Medical equipment	164,317.42
Unspecified countries	Kurbanova Sayora	Management and admin services	36,070.95
Unspecified countries	Kurnia Catering	Medical equipment	53,572.91
Unspecified countries	L'Corner Auto Shop	Transportation, storage, mail services	60,880.06
Unspecified countries	La Koninta, CV.	Management and admin services	112,914.33
Unspecified countries	LA SOCIETE KANTE ET FAMILLE	Transportation, storage, mail services	61,702.56
Unspecified countries	Labena Organization for Women Devel	Management and admin services	50,000.00
Unspecified countries	Labour Migration Center "Ghafuri"	Building and maintenance services	45,344.46
Unspecified countries	Lamaan Al-Iraq Company	Building and maintenance services	39,632.00
Unspecified countries	LAMIFABS & PAPERS PVT LTD	Structures, construction components	42,500.00
Unspecified countries	LAMP FALL BATIMENT SUARK	Building and maintenance services	67,234.99
Unspecified countries	LANCOM	IT and communications equipment	48,933.43
Unspecified countries	LARISA ROSON	Management and admin services	40,665.46
Unspecified countries	LAUREN PEARSON	Management and admin services	36,491.94
Unspecified countries	Lautan Kencana, PT.	Building and maintenance services	35,976.76
Unspecified countries	Lautan Kencana, PT.	Distribution equipment	1,950.06
Unspecified countries	LE GROUP	Transportation, storage, mail services	47,913.84
Unspecified countries	LE SARAH HOTEL	Manufacturing components	70,520.00
Unspecified countries	LEIDY MARCELA RUEDA GOMEZ	Management and admin services	41,675.00
Unspecified countries	Lhassa Consulting FZE	Management and admin services	44,294.34
Unspecified countries	LHASSA CONSULTING FZE	Management and admin services	105,299.66
Unspecified countries	Liaqat Ali Orakzai-PTI-C	Building and maintenance services	39,502.40
Unspecified countries	LIFELINE ORGANIZATION	Transportation, storage, mail services	32,582.00
Unspecified countries	LIGHT BLUE BRIGHT CONSTRUCTION CO.L	Building and maintenance services	49,810.07
Unspecified countries	Lijyengus General Trading plc	Structures, construction components	304,550.35
Unspecified countries	LINNAEUS UNIVERSITY	Travel, food and lodging	70,849.10
Unspecified countries	LITINAS STAVROS	Management and admin services	76,433.16
Unspecified countries	LIYANAGE CONSTRUCTION	Building and maintenance services	35,811.25
Unspecified countries	LLC "Intergroup"	Building and maintenance services	47,131.20
Unspecified countries	LLC "Lotus 777"	Management and admin services	67,619.71
Unspecified countries	LLC "Murod 2010"	Building and maintenance services	74,809.26
Unspecified countries	LLC "Somon-S"	Building and maintenance services	33,080.97
Unspecified countries	LLC A-Khayom	Electrical systems components	5,493.19
Unspecified countries	LLC A-Khayom	IT and communications equipment	60,524.77
Unspecified countries	LOGISTIC SOLUTIONS & SERVICES	Medical equipment	52,983.94
Unspecified countries	LOGISTICS SOLUTIONS & SERVICES	Medical equipment	1,061.33
Unspecified countries	LOGISTICS SOLUTIONS & SERVICES	Structures, construction components	38,893.88
Unspecified countries	LONAGRO SOUTH SUDAN LTD	Domestic appliances and electronics	56,048.00
Unspecified countries	LONAGRO SOUTH SUDAN LTD	Industrial manufacturing machinery	8,500.00
Unspecified countries	LONAGRO SOUTH SUDAN LTD	Motor vehicles and parts	61,500.00
Unspecified countries	Longchain Industrial Co., Ltd.	Management and admin services	142,032.36
Unspecified countries	Longrun (Fiji)	Structures, construction components	32,136.03
Unspecified countries	LOUIS BERTHAUD	Building and maintenance services	37,043.05
Unspecified countries	LOYALTY SUPPORT SERVICES	Medical equipment	664,979.51
Unspecified countries	LPK Star English Course	Education and training services	37,002.78
Unspecified countries	LPTM	Education and training services	45,733.10
Unspecified countries	LRC	Management and admin services	88,180.00
Unspecified countries	LTA AUTO	Domestic appliances and electronics	164,153.51
Unspecified countries	LUCA SALVATORE PISTONE	Management and admin services	40,448.09
Unspecified countries	LUL RIEK JOCK FREIGHT TRANSPORT PLC	Transportation, storage, mail services	38,659.45
Unspecified countries	Lumanna Jaya CV (MSM)	Management and admin services	56,979.18
Unspecified countries	Lumanti Samjhana	Management and admin services	31,330.04
Unspecified countries	LUTHERAN WORLD FEDERATION	Management and admin services	160,152.00
Unspecified countries	M Tariq Mehsud - C	Building and maintenance services	60,258.80
Unspecified countries	M Y C TRANSPORTES LTDA	Management and admin services	44,222.86
Unspecified countries	M. Younas Khan & Brothers	Building and maintenance services	48,867.10
Unspecified countries	M.A CONCEPTS	Apparel, luggage and personal care	49,775.50
Unspecified countries	M/S ABDULLAH ENTERPRISE	Building and maintenance services	89,740.22
Unspecified countries	M/S Afzal Hussain-C	Building and maintenance services	68,694.27
Unspecified countries	M/S Bajaur Construction company	Management and admin services	87,344.92
•			
Unspecified countries	M/S Dawar Ladhi Khel Construction C	Building and maintenance services	95,371.72
Unspecified countries	M/S Fazal Rehman Bungash & Brothers M/S GUJARAT CRAFT INDUSTRIES LTD	Building and maintenance services Material handling machinery	101,731.83
Unspecified countries		Material handling machinery	41,164.20
Unspecified countries	M/S Hayat Ullah Khan	Building and maintenance services	203,442.68
Unspecified countries	M/S ISAHAQ TRADERS	Building and maintenance services	42,009.25
Unspecified countries	M/S / Shave Construction Comapny	Building and maintenance services	94,120.82
Unspecified countries	M/S Malik Mayriz Khan C DTI	Building and maintenance services	112,090.62
Unspecified countries	M/S Malik Mawiz Khan-C-PTI	Building and maintenance services	75,581.71
Unspecified countries	M/S Mehboob Ali Afridi	Building and maintenance services	315,603.17
Unspecified countries	M/S Mohammad Shaheen Group Of Build	Building and maintenance services	68,409.11
Unspecified countries	M/S Muhammad Sadiq Khan and Brother	Building and maintenance services	52,950.75
Unspecified countries	M/S Muhammad Younus & Company	Building and maintenance services	56,194.20
Unspecified countries	M/S Saud Ahmed and Brother	Building and maintenance services	35,412.73
Unspecified countries	M/S Tori Khel Construction Co	Building and maintenance services	124,571.07
Unspecified countries	M/S. ARID CONSTRUCTION	Building and maintenance services	158,056.83
Unspecified countries	M/S. ARID CONSTRUCTION	Structures, construction components	56,604.72
Unspecified countries	M/S. CHAYTARA CONSTRUCTION	Building and maintenance services	98,445.03



Location of supplier IOM continued	Supplier name	Category description	PO value (USD)
Unspecified countries	M/S. S. S. CONSTRUCTION	Building and maintenance services	68,186.51
Unspecified countries	M2A MEDIA	Management and admin services	55,885.00
Unspecified countries	MA.CON.STRUCTION. SA	Building and maintenance services	130,972.68
Unspecified countries	Maastricht Graduate School of Gover	Management and admin services	220,769.51
Unspecified countries	MACHINAMA VENTURES LTD.	Structures, construction components	39,215.50
Unspecified countries	MADALENA VASCONCELOS	Management and admin services	47,845.16
Unspecified countries	Maen Nadim KARAFALLAH	Apparel, luggage and personal care	40,025.36
Unspecified countries	MAGASIN BANGUI ETOILE	Structures, construction components	52,384.28
Unspecified countries	MAGENTA (K) LIMITED	Transportation, storage, mail services	148,344.60
Unspecified countries	MAGNUM DISTRIBUTION	Apparel, luggage and personal care	118,000.00
Unspecified countries	MAHAMANE ALPHAMOYE	Transportation, storage, mail services	77,511.37
Unspecified countries	Mahindra Emirates Vehicle	Motor vehicles and parts	87,722.00
Unspecified countries	MAHMAT OUSMAN YOUSSOUF	Structures, construction components	49,983.42
Unspecified countries	Main Lebanon	Building and maintenance services	132,754.95
Unspecified countries	Main Lebanon	Distribution equipment	17,390.00
Unspecified countries	MAISON A FIBRE OPTIQUE	Engineering and research services	45,656.79
Unspecified countries	MAISON ALPHA SYSTEME	Structures, construction components	47,250.00
Unspecified countries	Majed and Mohammad Zayed Company	Apparel, luggage and personal care	27,561.09
Unspecified countries	Majed and Mohammad Zayed Company	Domestic appliances and electronics	8,123.27
Unspecified countries	Majed and Mohammad Zayed Company	Material handling machinery	10,691.33
Unspecified countries	Majed and Mohammad Zayed Company	Structures, construction components	3,089.21
Unspecified countries	Majuro Do It Best	Manufacturing components	122,220.00
Unspecified countries	MAK-EDU CONSULT LIMITED	Management and admin services	176,550.00
Unspecified countries	Malogioglio Maurizio	Management and admin services	36,065.57
Unspecified countries	MALUIL GENERAL TRADING	Transportation, storage, mail services	40,000.00
Unspecified countries	Mamboleo Pharmacy Ltd.	Pharmaceuticals, contraceptives, vaccines	32,885.93
Unspecified countries	MAN IMPORTER MAKEDONIJA DOOEL	Motor vehicles and parts	203,555.81
Unspecified countries	MANAGEMENT AND QUALITY SAS	Engineering and research services	194,381.85
Unspecified countries	Mandai Prima, PT.	Food and beverage products	13,502.43
Unspecified countries	Mandai Prima, PT.	Medical equipment	175,531.40
Unspecified countries	MANUFACTURAS SUMAPAZ S.A.	Building and maintenance services	9,340.18
Unspecified countries	MANUFACTURAS SUMAPAZ S.A.	Furniture	39,457.68
Unspecified countries	Mapeley STEPS Limited	Management and admin services	125,933.29
Unspecified countries	Mara Elisabeth PEREIRA LOPES	Management and admin services	48,000.00
Unspecified countries	MARIAM YASSIN HAGI YUSSUF	Management and admin services	82,800.00
Unspecified countries	MARIANA HOTEL	Travel, food and lodging	33,395.00
Unspecified countries	MARIDAD TECHNOLOGY	Motor vehicles and parts	61,129.70
Unspecified countries	MARIDAD TECHNOLOGY	Transportation, storage, mail services	2,992.88
Unspecified countries	MARILL SOMALIA FZCO	Motor vehicles and parts	150,960.00
Unspecified countries	MARIÑO ANDREA VANESA	Management and admin services	39,082.20
Unspecified countries	MARK MILLER	Management and admin services	48,240.00
Unspecified countries	MARKAZ AL MADINA	Power generation machinery	33,500.00
Unspecified countries	MARKETING SCAN	Apparel, luggage and personal care	79,125.59
Unspecified countries	MARKOS P.L.C.	Tools and general machinery	65,714.27
Unspecified countries	Maroof International Hospital	Management and admin services	127,016.00
Unspecified countries	Marshall Islands Shipping Corp.	Management and admin services	181,000.00
Unspecified countries	Marshall Islands Shipping Corp.	Transportation, storage, mail services	90,000.00
Unspecified countries	MART CASH & CARRY A.E.E.	Structures, construction components	40,288.57
Unspecified countries	MARTIN	Building and maintenance services	80,042.02
Unspecified countries	Martin Legasse	Management and admin services	33,200.00
Unspecified countries	MASARCO AUTO SERVICES INC.	Motor vehicles and parts	78,200.00
Unspecified countries	MASTER PHONE	Engineering and research services	35,940.00
Unspecified countries	Mastruzzi srl	Furniture	52,180.62
•	MATANA GROUP		
Unspecified countries		Medical equipment	35,050.00
Unspecified countries	MAXIM COMPANY	Material handling machinery	23,700.00
Unspecified countries	MAXIM COMPANY	Structures, construction components	1,484,865.00
Unspecified countries	MAYOR O PM S A	Building and maintenance services	172,092.10
Unspecified countries	MAYOREO BM S.A.	Medical equipment	33,495.50
Unspecified countries	Maysara Wisma	Management and admin services	47,256.57
Unspecified countries	Mazen George ESSHAK	Structures, construction components	31,209.49
Unspecified countries	MDF TRAINING & CONSULTANCY	Management and admin services	33,731.42
Unspecified countries	MEDIA INK	Transportation, storage, mail services	44,963.60
Unspecified countries	Media Print	Editorial, design, graphic services	58,718.86
Unspecified countries	Mediaids (Nuraz) Pte. Ltd.	Pharmaceuticals, contraceptives, vaccines	148,017.02
Unspecified countries	MegaProyectos Sociedad Anonima	Building and maintenance services	59,987.41
Unspecified countries	MEHARI TADELE MARU (DLS)	Transportation, storage, mail services	30,000.00
Unspecified countries	MEHMET AKBAS	Building and maintenance services	7,688.30
Unspecified countries	MEHMET AKBAS	Structures, construction components	42,020.03
Unspecified countries	MEHRAB NOOR CONSTRUCTION COMPANY MN	Building and maintenance services	38,608.00
Unspecified countries	Mektrin Motors shpk	Motor vehicles and parts	34,943.39
Unspecified countries	Mellow Architects	Building and maintenance services	39,467.64
Unspecified countries	Melvinah Construction, Agrig & Gen	Management and admin services	33,034.00
Unspecified countries	MERCER SWIZERLAND SA	Management and admin services	70,175.45
Unspecified countries	MERCY MALAYSIA	Management and admin services	310,862.57
Unspecified countries	MERSIN SEKER TARIM URUNLERI	Apparel, luggage and personal care	28,680.00
Unspecified countries	MERSIN SEKER TARIM URUNLERI	Material handling machinery	19,200.00
Unspecified countries	MERSIN SEKER TARIM URUNLERI	Structures, construction components	55,040.00
Unspecified countries	MERVE HALI MOBILYA	Management and admin services	34,747.93
Unspecified countries	Mess Sandhy Putra	Management and admin services	33,085.21
Unspecified countries	MetalSyco sal	Sports and recreational equipment	38,368.00
Unspecified countries	Meteor	Domestic appliances and electronics	29,596.88
Unspecified countries	Meteor	Furniture	50,352.39
Unspecified countries	METI DAWIT GOBENA	Management and admin services	45,120.00
Unspecified countries	MGASIN HARERIMANA	Office equipment	31,450.97
,			2.,.20.01



Location of supplier IOM continued	Supplier name	Category description	PO value (USD)
Unspecified countries	Mhammad Sameer Mohammad Anwar Atasi	Apparel, luggage and personal care	42,065.87
Unspecified countries	MHD ALTAYIEH(ALGHADEER)	Apparel, luggage and personal care	94,850.30
Unspecified countries	MHD ALTAYIEH(ALGHADEER)	Furniture	93,930.27
Unspecified countries	MHD ALTAYIEH(ALGHADEER)	Structures, construction components	110,228.39
Unspecified countries	Microsoft Iroland Operations Ltd	Structures, construction components Engineering and research services	35,471.02
Unspecified countries Unspecified countries	Microsoft Ireland Operations Ltd Microsoft Philippines Inc.	Building and maintenance services	69,110.04 85,437.60
Unspecified countries	MIDUCOM PERU S.A.	Education and training services	197,958.27
Unspecified countries	Migrant Working Group	Management and admin services	64,489.45
Unspecified countries	MIGRATION RESPONSE CENTRE (MRC) -BO	Management and admin services	34,885.00
Unspecified countries	MIGRATION RESPONSE CENTRE, HARGEISA	Management and admin services	46,223.00
Unspecified countries	Million Arega General importer	Structures, construction components	36,671.17
Unspecified countries	Mills Gregory	Management and admin services	32,389.58
Unspecified countries	MINISTRY OF HEALTH JUBALAND ST. OF	Management and admin services	252,214.90
Unspecified countries	MINISTRY OF HEALTH PUNTLAND GOVERNM	Management and admin services	97,600.00
Unspecified countries Unspecified countries	MINISTRY OF TRADE Ministry of Transportation and	Medical equipment Management and admin services	292,030.23 39,203.52
Unspecified countries	MINISTRY OF WATER RESOURCES	Management and admin services	152,130.00
Unspecified countries	MINOS INFORMATION TECHNOLOGIES	Healthcare services	67,646.14
Unspecified countries	MIROGLU ASFALTLAMA	Building and maintenance services	37,344.90
Unspecified countries	MISS KARLESKIND MARIE	Management and admin services	36,000.00
Unspecified countries	Mitra Nusantara CV / Ida Guest Hous	Management and admin services	121,397.37
Unspecified countries	MLE S J NYARWAYA	Management and admin services	96,465.21
Unspecified countries	Moana Marine LLC	Distribution equipment	59,200.00
Unspecified countries	Moana Marine LLC	Domestic appliances and electronics	48,006.00
Unspecified countries	Moana Marine LLC	Manufacturing components	104,424.08
Unspecified countries	Moana Marine LLC	Transportation, storage, mail services	8,991.00
Unspecified countries	MOENCO	Electrical systems components	45,210.78
Unspecified countries	MOFAT INTERNATIONAL NIGERIA LIMITED	Building and maintenance services	78,146.21
Unspecified countries	MOHAMAD ATOUT GALLARY FOR CLOTHES MOHAMED JIBRELL	Structures, construction components	1,061,016.94 49,200.00
Unspecified countries Unspecified countries	MOHAMED KEYNAN	Management and admin services Management and admin services	30,600.00
Unspecified countries	MOHAMED O MOALIM	Management and admin services	53,000.00
Unspecified countries	MOHAMMAD IJAZ	Management and admin services	30,000.00
Unspecified countries	MOHAMMAD OMAR PATAN	Management and admin services	72,000.00
Unspecified countries	MOHAMMAD ZAMEER	Management and admin services	152,000.00
Unspecified countries	MOHAMMED ABDALLA	Management and admin services	47,380.65
Unspecified countries	MOJO BERRY CRYSTAL LTD.	Domestic appliances and electronics	14,694.80
Unspecified countries	MOJO BERRY CRYSTAL LTD.	Industrial cleaning services	2,612.41
Unspecified countries	MOJO BERRY CRYSTAL LTD.	Material handling machinery	8,359.71
Unspecified countries	MOJO BERRY CRYSTAL LTD.	Structures, construction components	24,870.12
Unspecified countries	MOMIN ROYAL LOGISTIC SERVICE COMPAN	Structures, construction components	234,942.31
Unspecified countries	Moris Slovakia s.r.o.	Organizations and clubs	1,485,050.00
Unspecified countries	Mostafah Said Mohammed Fath	Apparel, luggage and personal care	87,511.34
Unspecified countries	Mostafah Said Mohammed Fath Mostafah Said Mohammed Fath	Cleaning equipment	2,324.77
Unspecified countries Unspecified countries	Mostafah Said Mohammed Fath	Domestic appliances and electronics Furniture	27,793.39 143,589.30
Unspecified countries	Mostafah Said Mohammed Fath	Material handling machinery	6,015.71
Unspecified countries	Mostafah Said Mohammed Fath	Services industry equipment	24,795.82
Unspecified countries	Mostafah Said Mohammed Fath	Structures, construction components	150,241.64
Unspecified countries	MOTOR VEHICLE TRADING CO	Transportation, storage, mail services	63,559.32
Unspecified countries	MS GAYRIMENKUL	Management and admin services	60,000.00
Unspecified countries	MTN GUINEA	Engineering and research services	54,582.48
Unspecified countries	Muhammad Karim	Building and maintenance services	70,572.64
Unspecified countries	Muhammad Naeem Khan	Building and maintenance services	53,284.42
Unspecified countries	Muhammad Rafiqullah - C	Building and maintenance services	72,156.33
Unspecified countries	Muhammad Shaheen Orakzai	Building and maintenance services	52,855.02
Unspecified countries	MUKHTAR ABDI ISMAIL	Management and admin services	51,000.00
Unspecified countries	MUKWANO INDUSTRIES (U) LIMITED	Apparel, luggage and personal care	78,274.00
Unspecified countries	Mumtaz and Brothers PTI C MUMTAZ INTEGRATED SERVICES LTD	Building and maintenance services	31,332.52
Unspecified countries Unspecified countries	MUROMBO PASCAL	Building and maintenance services Structures, construction components	73,234.29 222,565.77
Unspecified countries	MURUQMAAL GENERAL CONTRACTORS LIMIT	Building and maintenance services	343,370.00
Unspecified countries	Muslim Khan-C-PTI-21302-9973746-5	Building and maintenance services	34,902.94
Unspecified countries	Mustafa Said Mohammed Fath	Domestic appliances and electronics	270,862.50
Unspecified countries	Mustafa Said Mohammed Fath	Furniture	701,820.00
Unspecified countries	Mustafa Said Mohammed Fath	Material handling machinery	10,865.00
Unspecified countries	Mustafa Said Mohammed Fath	Services industry equipment	164,500.00
Unspecified countries	Mustafa Said Mohammed Fath	Structures, construction components	375,255.50
Unspecified countries	Muzaffar Khan Mehsood	Building and maintenance services	119,171.23
Unspecified countries	My Mansion UD	Management and admin services	79,946.09
Unspecified countries	MYSTIC TOURS PVT.LTD	Transportation, storage, mail services	286,772.47
Unspecified countries	N&B PROJEKT	Building and maintenance services	75,992.67
Unspecified countries	Nabaa Ardh Al Salam	Building and maintenance services	43,230.00
Unspecified countries	NADA ELAZHAR FOR DISASTER PREVENTIO	Management and admin services	226,324.00
Unspecified countries	NAIROBI X RAY SUPPLIES LTD	Medical equipment	75,750.00
Unspecified countries	National Center for Agricultural Me	Management and admin services	48,652.00
Unspecified countries	NATIONAL COMMISSION FOR REFUGEES &	Management and admin services	1,078,818.00
Unspecified countries Unspecified countries	National Planning Organization National Planning Organization	Management and admin services Transportation, storage, mail services	191,792.55 97,385.97
Unspecified countries	NAVANTI GROUP LLC	Management and admin services	99,867.16
Unspecified countries	Nawa Company	Management and admin services	33,529.00
Unspecified countries	NAWI IBRAHIMKHIL LTD	Domestic appliances and electronics	637,965.60
Unspecified countries	NAWI IBRAHIMKHIL LTD	Structures, construction components	575,166.62



Location of supplier IOM continued	Supplier name	Category description	PO value (USD)
Unspecified countries	NAWI IBRAHIMKHIL LTD	Transportation, storage, mail services	30,310.44
Unspecified countries	Nayab Khokar Construction CO	Building and maintenance services	30,487.86
Unspecified countries	NAYMOTE PARTNERS FOR DEMOCRATIC	Management and admin services	71,137.00
Unspecified countries	NAZWALA INTEGRATED SERVICES	Domestic appliances and electronics	22,607.39
Unspecified countries	NAZWALA INTEGRATED SERVICES NAZWALA INTEGRATED SERVICES	Industrial cleaning services	12,057.27
Unspecified countries Unspecified countries	NAZWALA INTEGRATED SERVICES NAZWALA INTEGRATED SERVICES	Material handling machinery Structures, construction components	10,047.72 32,554.64
Unspecified countries	NEGORSKI BANJI	Transportation, storage, mail services	359,127.66
Unspecified countries	NEHBAN CONSTRUCTION & GEN SER	Management and admin services	33,312.00
Unspecified countries	Neuro Technology	IT and communications equipment	31,720.32
Unspecified countries	New Pharm Com	Pharmaceuticals, contraceptives, vaccines	31,415.55
Unspecified countries	New Ratna Motor, PT.	Transportation, storage, mail services	40,112.40
Unspecified countries	NEW SAHAK CONST.COMPANY	Building and maintenance services	237,782.00
Unspecified countries	New Sudan Insurance Company (NESICO	Financial and insurance services	168,530.62
Unspecified countries	NEWE IBRAHIM KHAIL TRADING CO	Structures, construction components	53,750.00
Unspecified countries Unspecified countries	NEWLINK COMUNICACIONES ESTRATEGICAS Nexus Technologies, Inc.	Management and admin services Building and maintenance services	57,316.56 8,478.66
Unspecified countries	Nexus Technologies, Inc.	Engineering and research services	68,734.69
Unspecified countries	Nexus Technologies, Inc.	IT and communications equipment	101,583.94
Unspecified countries	NGA ENTREPRISE	Structures, construction components	152,592.00
Unspecified countries	NGHE AN WU	Management and admin services	33,753.42
Unspecified countries	Ngo MAHOP épouse MBEI Julienne	Motor vehicles and parts	58,674.61
Unspecified countries	NGT Group Ltd.,	Building and maintenance services	43,890.71
Unspecified countries	NGT Group Ltd.,	IT and communications equipment	492,385.79
Unspecified countries	NGURNO INVESTMENT NIG.LTD	Building and maintenance services	36,411.86
Unspecified countries	NIDAA	Management and admin services	55,000.00
Unspecified countries	NIKOLA MILINA	Management and admin services	117,913.84
Unspecified countries	NIMO	Motor vehicles and parts	253,716.74
Unspecified countries Unspecified countries	Noble Enterprises	Electrical systems components	1,815.57 127,007.98
•	Noble Enterprises	Medical equipment	373.96
Unspecified countries Unspecified countries	Noble Enterprises Noor Alam - C	Office equipment Building and maintenance services	60,816.99
Unspecified countries	NOOR MUSTAFA AHMADI CO.LTD	Electrical systems components	54,000.00
Unspecified countries	NOOR MUSTAFA AHMADI CO.LTD	Structures, construction components	1,800.00
Unspecified countries	Noor Shahzodin and Brothers-PTI	Building and maintenance services	149,281.11
Unspecified countries	Nordea Life Assurance Finland Ltd	Management and admin services	176,256.60
Unspecified countries	NORTHERN FRONTIER YOUTH LEAGUE	Medical equipment	44,868.00
Unspecified countries	NORWEGIAN REFUGEE COUNCIL	Transportation, storage, mail services	72,000.00
Unspecified countries	NOUVEAU BUREAU DE TECHNIQUE ET DE C	Building and maintenance services	254,685.69
Unspecified countries	Novi Sad Humanitarian Center	Management and admin services	78,728.00
Unspecified countries	NRS INTERNATIONAL	Material handling machinery	292,000.00
Unspecified countries	NRS INTERNATIONAL	Sports and recreational equipment	153,408.00
Unspecified countries	Nyandwi Pierre -Claver	Management and admin services	32,800.00
Unspecified countries Unspecified countries	Nzou Group of Companies Limited O.K.I GENERAL TRADING LLC	Structures, construction components	48,000.00 33,750.00
Unspecified countries	O.K.I. GENERAL TRADING LLC.	Motor vehicles and parts Structures, construction components	162,566.39
Unspecified countries	O.K.I. General Trading LLC	Motor vehicles and parts	57,755.00
Unspecified countries	O.K.I. General Trading LLC	Transportation, storage, mail services	4,650.00
Unspecified countries	O.K.I. GENERAL TRADING LLC	IT and communications equipment	39,978.00
Unspecified countries	O.K.I. GENERAL TRADING LLC	Structures, construction components	258,400.00
Unspecified countries	O.K.I. GENERAL TRADING LLC	Transportation, storage, mail services	207,801.00
Unspecified countries	OBNOVA INZINERING	Building and maintenance services	69,865.83
Unspecified countries	ODA CONSTRUCTION	Building and maintenance services	41,215.82
Unspecified countries	ODA CONSTRUCTION	Structures, construction components	31,532.51
Unspecified countries	ODYSSEY MIGRATION CONTROL INC.	Management and admin services	48,330.00
Unspecified countries	Okdeh and Hafez Company	Medical equipment	42,120.65
Unspecified countries	Okdeh and Hafez Company	Organizations and clubs	21,490.13
Unspecified countries Unspecified countries	OKI General Trading LLC OKI General Trading LLC	Domestic appliances and electronics Furniture	144,582.59 78,302.72
Unspecified countries	OKI General Trading LLC OKI General Trading LLC		9.60
Unspecified countries	OKI General Trading LLC OKI General Trading LLC	Manufacturing components Office equipment	14,431.55
Unspecified countries	OKI General Trading LLC	Structures, construction components	88,000.00
Unspecified countries	OKI General Trading LLC	Transportation, storage, mail services	57,923.04
Unspecified countries	OKI GENERAL TRADING LLC	IT and communications equipment	13,060.00
Unspecified countries	OKI GENERAL TRADING LLC	Office equipment	21,354.00
Unspecified countries	OKI GERNARAL TRADING LLC	Material handling machinery	283,377.50
Unspecified countries	OKS POLY CO., LTD	Material handling machinery	1,044,510.00
Unspecified countries	OLD FRIENDS IT SERVICES CO	IT and communications equipment	220,993.00
Unspecified countries	OLD FRIENDS IT SERVICES CO	Office equipment	1,275.00
Unspecified countries	OLD FRIENDS IT SERVICES CO	Transportation, storage, mail services	2,000.00
Unspecified countries	Olive International (Pvt) Ltd	Building and maintenance services	28,972.25
Unspecified countries	Olive International (Pvt) Ltd	Public order and security services	27,377.36
Unspecified countries	Omaski Sai Infra Co. Ltd.	Building and maintenance services	505,261.03
Unspecified countries	Omaski Sai Infra Co. Ltd.	Transportation, storage, mail services	100.00 72,000.00
Unspecified countries Unspecified countries	OMER ELFAROUG HASSAN SHUMEINA ONDIEKI, Janet	Management and admin services Building and maintenance services	72,000.00 31,564.52
Unspecified countries	ONDIEKI, Janet	Management and admin services	213.90
Unspecified countries	ONG-YIRWERE	Transportation, storage, mail services	32,816.34
Unspecified countries	ONG ADED	Management and admin services	40,426.61
Unspecified countries	ONG ADPP	Healthcare services	121,500.00
Unspecified countries	ONG COOPI	Management and admin services	98,121.26
Unspecified countries	ONG LA LUMIERE	Transportation, storage, mail services	101,152.28
Unspecified countries	ONG NADEL	Healthcare services	94,500.00
Unspecified countries	ONG RADEL	Transportation, storage, mail services	56,815.39





Location of supplier IOM continued	Supplier name	Category description	PO value (USD)
Unspecified countries	ONG SADEVE	Transportation, storage, mail services	58,916.18
Unspecified countries	ONUR MUHENDISLIK	Management and admin services	156,000.00
Unspecified countries	Orange Technologies LTD	Domestic appliances and electronics	345.00
Unspecified countries	Orange Technologies LTD	IT and communications equipment	30,645.00
Unspecified countries	Orbis Trading & Technical Center S.	Motor vehicles and parts	223,664.23
Unspecified countries Unspecified countries	ORG OF FAST RELIEF & DEVELOPMENT (F ORION PHARMA LIMITED	Management and admin services	157,252.00 796.00
Unspecified countries	ORION PHARMA LIMITED	Medical equipment Pharmaceuticals, contraceptives, vaccines	31,487.37
Unspecified countries	OSCAR NOEL MAYOR POSSO	Building and maintenance services	113,699.99
Unspecified countries	OSMAN KASSIM	Management and admin services	59,500.00
Unspecified countries	OTTOBOCK	Medical equipment	144,419.05
Unspecified countries	OTTOBOCK	Organizations and clubs	57,079.93
Unspecified countries	OUBUNTU CONSULTING LTD	Management and admin services	32,200.00
Unspecified countries	OUSMANE ALI	Published products	36,703.50
Unspecified countries	OUTSOURCE, SA DE CV	Management and admin services	30,000.00
Unspecified countries	Overseas Development Institute	Management and admin services	274,685.75
Unspecified countries	OYE Arup & Partners Intl. Ltd.	Management and admin services	437,763.34
Unspecified countries	P and F Transport Lda	Transportation, storage, mail services	178,010.64
Unspecified countries	P.TE Construction and Supply	Structures, construction components	31,470.98
Unspecified countries	Pacific Basin Payless Supermarket	Medical equipment	205,941.80
Unspecified countries	Pacific Central Asia, PT.	Management and admin services	36,873.16
Unspecified countries	PADMINI RATHNAYAKA	Management and admin services	42,225.20
Unspecified countries	PALANJIAN ABEE	Structures, construction components	94,425.86
Unspecified countries	Pamela Sayah (Pascale Sayah)	Management and admin services	72,000.00
Unspecified countries	PARADISE SAFARI PARK LTD	Travel, food and lodging	39,595.66
Unspecified countries	PARALEGAL ALLIANCE NETWORK	Transportation, storage, mail services	49,853.56
Unspecified countries	Paramount II Dormitory A18-21	Management and admin services	127,056.07
Unspecified countries	Paramount II Dormitory Block B6-7	Management and admin services	59,722.02
Unspecified countries	PARTALIDIS E PARTALIDOU A OE	Structures, construction components	43,713.66
Unspecified countries	PASAM TASIMACILIK SERVIS	Management and admin services	933,543.12
Unspecified countries	Pasar Raya Mahligai (PT)	Medical equipment	209,390.48
Unspecified countries	PAUL MELVIN HOHNSON	Management and admin services	42,000.00
Unspecified countries	PAUL WILLIAM DONEGAN	Building and maintenance services	45,333.33
Unspecified countries	PAUL WILLIAM DONEGAN	Management and admin services	213.07
Unspecified countries	PAX PAYAM SHOP	Management and admin services	309,733.55
Unspecified countries	PC Mall	Services industry equipment	232,000.00 31,637.47
Unspecified countries Unspecified countries	PC World-computers	IT and communications equipment Domestic appliances and electronics	125.00
Unspecified countries	PC World-computers PC World-computers	Electrical systems components	3,255.00
Unspecified countries	PC World-computers	Engineering and research services	900.00
Unspecified countries	PC World-computers	IT and communications equipment	49,500.00
Unspecified countries	PDD	Transportation, storage, mail services	47,700.36
Unspecified countries	Peace & Conflict resolution center	Education and training services	52,658.00
Unspecified countries	PEACE LINK LIBERIA	Management and admin services	157,381.00
Unspecified countries	Pedro Miguel S. de Jesus Garcia	Management and admin services	41,129.00
Unspecified countries	Penginapan Budi	Management and admin services	91,573.74
Unspecified countries	Peter Maylen Munro	Management and admin services	96,451.20
Unspecified countries	PETRERA JAVIER	Building and maintenance services	51,785.28
Unspecified countries	PHARMACIE DE L'INDEPENDANCE	Pharmaceuticals, contraceptives, vaccines	96,558.00
Unspecified countries	PHELISANANG BOPHELONG	Management and admin services	90,000.00
Unspecified countries	PHOENIX TRADING & CONSULTING PVT LT	Structures, construction components	46,400.00
Unspecified countries	PHYTOSEM	Manufacturing components	40,954.93
Unspecified countries	PIDE	Management and admin services	59,996.61
Unspecified countries	Pir Muhammad & Co-PTI -C	Building and maintenance services	85,759.21
Unspecified countries	Plan International sudan	Management and admin services	209,595.00
Unspecified countries	Plan Nepal International	Management and admin services	30,046.00
Unspecified countries	PLANES FOR AFRICA LTD	Transportation, storage, mail services	43,800.00
Unspecified countries	Planson International Corporation	Electrical systems components	7,355.00
Unspecified countries	Planson International Corporation	IT and communications equipment	36,366.00
Unspecified countries	Planson International Corporation	Transportation, storage, mail services	13,326.00
Unspecified countries	Plastex Lda	Industrial manufacturing machinery	60,125.00
Unspecified countries	Plastex Lda	Material handling machinery	45,093.75
Unspecified countries	Plastex Lda	Structures, construction components	34,836.56
Unspecified countries	PLUMB Hannah	Politics and civic affairs services	30,000.00
Unspecified countries	Porsche inter auto s doo	Motor vehicles and parts	67,205.01
Unspecified countries	Porsche Wien-Simmering	Motor vehicles and parts	38,334.51
Unspecified countries	PORTERS CONSTRUCTION COMPANY LTD	Building and maintenance services	30,841.91
Unspecified countries	POWER Men Company	Management and admin services	359,504.00
Unspecified countries	Power Tone Sendana, PT.	Building and maintenance services	42,540.55
Unspecified countries	Powermet Company Limited	Electrical systems components	32,000.00
Unspecified countries	PP Ekipazh	Building and maintenance services	125,697.75
Unspecified countries	Prabhu Management P Ltd	Manufacturing components	157,605.15
Unspecified countries	PRADET Timor-Leste	Transportation, storage, mail services	52,568.00 30,816.67
Unspecified countries	PRECISE DIAGNOSTIC AND MEDICAL	Medical equipment	39,816.67
Unspecified countries	PREMIERE URGENCE-AIDE M.I	Management and admin services	374,164.00
Unspecified countries	PREMIUM AUTO ZENTRUM Prikladnyay radiofizika LLC	Transportation, storage, mail services	115,992.69
Unspecified countries	Prikladnyay radiofizika LLC	Security and safety equipment	337,500.00
Unspecified countries	Priority Solutions LLC	Travel, food and lodging	37,730.00
Unspecified countries	Prisca Stores	Structures, construction components	101,055.76
Unspecified countries	PRODESARROLLO LTDA	Management and admin services	208,665.43
Unspecified countries Unspecified countries	PRODESO PROGAD	Management and admin services	36,000.00 325,000.00
Unspecified countries	Projectina AG	Management and admin services	10,524.49
Unspecified countries	Projectina AG Projectina AG	Engineering and research services IT and communications equipment	
orispecified countries	r rojecima AG	i and communications equipment	173,260.94



Location of supplier IOM continued	Supplier name	Category description	PO value (USD)
Unspecified countries	Projectina AG	Transportation, storage, mail services	5,491.86
Unspecified countries	PROMOCIENCIA, S.A.	Management and admin services	30,580.36
Unspecified countries	Propac, Inc.	Medical equipment	32,115.60
Unspecified countries	Propac, Inc.	Transportation, storage, mail services	4,758.40
Unspecified countries	Protection	Public order and security services	140,682.96
Unspecified countries	PROVIDER CIA LTDA	Furniture	59,003.23
Unspecified countries	PROVIDER CIA LTDA		13,146.85
· ·	PROYECTAR INGENIERIA COLOMBIANA LTD	Manufacturing components	
Unspecified countries		Building and maintenance services	220,026.62
Unspecified countries	PT Multipolar Technology	Building and maintenance services	4,917.42
Unspecified countries	PT Multipolar Technology	Engineering and research services	14,810.71
Unspecified countries	PT Multipolar Technology	IT and communications equipment	30,427.54
Unspecified countries	PT Multipolar Technology	Office equipment	624.89
Unspecified countries	Pulsar Expo s.r.o	Motor vehicles and parts	261,000.00
Unspecified countries	Pulsar Expo s.r.o.	Motor vehicles and parts	52,800.00
Unspecified countries	Pulsar Expo s.r.o.	Organizations and clubs	488,000.00
Unspecified countries	PUNTLAND STATE AUTHORITY FOR WATER	Management and admin services	146,515.00
Unspecified countries	PUSAT PAKAR TAWAKAL SDN.BHD.	Management and admin services	334,202.76
Unspecified countries	Putera Mataram Indah Wisata, PT.	Management and admin services	39,467.67
Unspecified countries	Putera Mataram Indah Wisata, PT.	Transportation, storage, mail services	1,091.90
Unspecified countries	Putra Mas	Medical equipment	275,787.91
Unspecified countries	Putri Tonyamang CV	Food and beverage products	43,045.31
Unspecified countries	Putri Tonyamang CV	Medical equipment	452,632.02
Unspecified countries	Puyat Steel Corporation	Structures, construction components	530,987.91
Unspecified countries	PVM ADVERTISING	Editorial, design, graphic services	8,163.95
Unspecified countries	PVM ADVERTISING	Management and admin services	145,834.11
Unspecified countries	PVM ADVERTISING	Musical instruments and arts and crafts	5,715.22
Unspecified countries	PVM ADVERTISING	Transportation, storage, mail services	34,259.51
Unspecified countries	Qasioun Drug Store	Medical equipment	100,314.19
	QATAR RED CRESCENT SOCIETY		153,231.00
Unspecified countries		Management and admin services	
Unspecified countries	QED BUILDING LIMITED	Building and maintenance services	85,075.62
Unspecified countries	Qingdao Gather Trade Co., Ltd.	Manufacturing components	1,000.00
Unspecified countries	Qingdao Gather Trade Co., Ltd.	Motor vehicles and parts	148,020.00
Unspecified countries	Qingdao Gyoha En-Tech Co. Ltd	Structures, construction components	147,592.00
Unspecified countries	Quality Automotive & Mechanization	Motor vehicles and parts	238,000.00
Unspecified countries	QUINCAILLERIE NATIONALE	Structures, construction components	35,179.14
Unspecified countries	R.I.S.K. Georgia Ltd.,	IT and communications equipment	53,873.68
Unspecified countries	Rabiullah-C	Building and maintenance services	58,953.47
Unspecified countries	Radboud Universiteit	Management and admin services	44,530.81
Unspecified countries	Rafif Alkhairat Co.	Building and maintenance services	330,169.50
Unspecified countries	RAFIULLAH	Management and admin services	380,000.00
Unspecified countries	Rahimafrooz Distribution Limited	Building and maintenance services	70,839.65
Unspecified countries	RAHMO DEVELOPMENT ORGANIZATION	Management and admin services	39,989.20
Unspecified countries	Rakhi Ghimire	Management and admin services	30,881.95
Unspecified countries	Raouabit Assadaka	Management and admin services	94,586.88
Unspecified countries	Rapid Asia Co., Ltd.	•	58,850.00
Unspecified countries		Management and admin services	
Unspecified countries	RASHAAD STATIONARY & BOOKSHOP RASHAAD STATIONARY & BOOKSHOP	Furniture	11,165.00
'		IT and communications equipment	15,470.00
Unspecified countries	RASHAAD STATIONARY & BOOKSHOP	Office equipment	6,995.00
Unspecified countries	RASHID SHOP	Domestic appliances and electronics	7,650.00
Unspecified countries	RASHID SHOP	Industrial manufacturing machinery	10,570.00
Unspecified countries	RASHID SHOP	Structures, construction components	21,760.00
Unspecified countries	RASHID SHOP	Tools and general machinery	60.00
Unspecified countries	Rasimgradnja doo	Building and maintenance services	66,244.29
Unspecified countries	Rasool Khan	Building and maintenance services	92,057.33
Unspecified countries	Rasya Andhika Pratama, CV.	Transportation, storage, mail services	33,628.32
Unspecified countries	RAWASANI & SONS ENTERPRISES	Structures, construction components	149,612.86
Unspecified countries	RAWAT AL SHAMS COMPANY	Building and maintenance services	35,370.00
Unspecified countries	Rayan Ismail Mohamad	Building and maintenance services	42,388.37
Unspecified countries	RCN TELEVISION S.A.	Management and admin services	249,957.50
Unspecified countries	RCN TELEVISION S.A.	Transportation, storage, mail services	559,247.42
Unspecified countries	RCS - Radio & Sat.Communication	Engineering and research services	32,800.00
Unspecified countries	REALISTIC BUILDER COMPANY RBC	Structures, construction components	45,923.50
Unspecified countries	REALISTIC BUILDER COMPANY RBC	Transportation, storage, mail services	973.40
· ·			
Unspecified countries	RED ROSE ODEME SISTEMLERI	Management and admin services	48,389.33
Unspecified countries	Redi Gul - C	Building and maintenance services	106,863.74
Unspecified countries	RedR International Netwrok, India	Manufacturing components	38,477.00
Unspecified countries	REGULA BALTIJA LTD.	IT and communications equipment	103,569.82
Unspecified countries	Regula Forensics, Inc.	IT and communications equipment	59,620.00
Unspecified countries	Regula Forensics, Inc.	Transportation, storage, mail services	600.00
Unspecified countries	Regula LTD	IT and communications equipment	57,079.15
Unspecified countries	Rekanan Abadi, CV.	Food and beverage products	9,584.31
Unspecified countries	Rekanan Abadi, CV.	Medical equipment	124,886.41
Unspecified countries	RELIEF INTERNATIONAL	Management and admin services	70,500.00
Unspecified countries	RELIEFLINE AFRICA LTD	Apparel, luggage and personal care	47,300.00
Unspecified countries	RELIEFLINE AFRICA LTD	Domestic appliances and electronics	71,025.00
Unspecified countries	RELIEFLINE AFRICA LTD	Services industry equipment	130,000.00
Unspecified countries	RELIEFLINE AFRICA LTD	Structures, construction components	98,320.00
Unspecified countries	Reltex Relief Supplies Ltd.	Structures, construction components	125,400.00
Unspecified countries	REMESS	Transportation, storage, mail services	42,476.60
Unspecified countries	RENNO, SA DE CV	Building and maintenance services	49,765.50
Unspecified countries	REPTIL DOOEL	Management and admin services	20,937.95
Unspecified countries	REPTIL DOOEL	Medical equipment	41,957.54
Unspecified countries	RESOLVE	Management and admin services	200,000.00
Unspecified countries	RESPECT CAMEROUN	Management and admin services	59,072.21



Location of supplier IOM continued	Supplier name	Category description	PO value (USD)
Unspecified countries	RIARA CONSTRUCTION & ENGINEERING LT	Building and maintenance services	167,818.66
Unspecified countries	Riau Jaya Propertindo, PT.	Management and admin services	43,539.72
Unspecified countries	RICARDO ARIEL CANEVARI	Management and admin services	35,000.00
Unspecified countries	Richardson Supply Company Ltd.	Domestic appliances and electronics	7,427.68
Unspecified countries	Richardson Supply Company Ltd.	Electrical systems components	22,892.37
Unspecified countries	Richardson Supply Company Ltd.	Engineering and research services	4,927.08
Unspecified countries	Richardson Supply Company Ltd.	IT and communications equipment	478,164.75
Unspecified countries	Richardson Supply Company Ltd.	Office equipment	12,148.91
Unspecified countries	Richardson Supply Company Ltd.	Transportation, storage, mail services	39,728.66
Unspecified countries	Ries Engineering S.C	Electrical systems components	35,056.18
Unspecified countries	Ries Engineering S.C	Transportation, storage, mail services	977.04
Unspecified countries	RIVIERA HOTEL	Management and admin services	582.96
Unspecified countries	RIVIERA HOTEL	Medical equipment	71,986.55
Unspecified countries	RIVIERA HOTEL	Public sector related services	2,438.57
Unspecified countries	RIVIERA HOTEL	Transportation, storage, mail services	82,618.83
Unspecified countries	RIVIERA HOTEL	Travel, food and lodging	5,829.60
Unspecified countries	Rixos Seagate Hotel	Travel, food and lodging	48,157.55
Unspecified countries	RM Simpang Ampek	Food and beverage products	6,935.48
Unspecified countries	RM Simpang Ampek	Medical equipment	79,758.08
Unspecified countries	RMA Automotive Company Limited	Motor vehicles and parts	45,690.00
Unspecified countries	RMC Hardware and Electrical Supply	Structures, construction components	515,893.14
Unspecified countries	RMC Hardware and Electrical Supply	Tools and general machinery	95,849.59
Unspecified countries	RMVX GmbH	Management and admin services	140,363.70
•	RMVX GmbH	Public sector related services	30,034.90
Unspecified countries			
Unspecified countries	ROBERT LEE JONES	Management and admin services	63,296.10
Unspecified countries	Robertus H / Paramount II Dormitory	Management and admin services	70,410.12
Unspecified countries	Rohu Branding & Design	Management and admin services	47,946.73
Unspecified countries	Roma Community Centar RKC	Management and admin services	100,000.00
Unspecified countries	ROSSET AND CIE	Building and maintenance services	35,590.24
Unspecified countries	ROSSET AND CIE	Management and admin services	403,023.49
Unspecified countries	ROYAL UNITED SERVICES INSTITUTE	Transportation, storage, mail services	213,050.50
Unspecified countries	RRF Construction	Building and maintenance services	432,344.57
Unspecified countries	Rubén Zamora Loor	Building and maintenance services	167,386.10
Unspecified countries	Rumah Kita	Management and admin services	31,642.24
Unspecified countries	RURAL COMMUNITY EMPOWERMENT PROG	Management and admin services	124,196.00
Unspecified countries	RURAL EDUCATION & AGRICULTURE	Management and admin services	305,900.00
Unspecified countries	RURAL WATER AND SANITATION	Management and admin services	37,419.00
Unspecified countries	Ruuemau's Import & Export	Motor vehicles and parts	49,400.00
Unspecified countries	RYCE EAST AFRICA LIMITED	Motor vehicles and parts	226,217.20
Unspecified countries	S. Builders-Mehdi Hussain-PTI	Building and maintenance services	55,474.36
Unspecified countries	S.D. INTERNATIONAL	Material handling machinery	520,290.00
Unspecified countries	S3 WIRELESS COLOMBIA SAS	Management and admin services	77,523.48
Unspecified countries	Saadi Office	Structures, construction components	264,000.00
Unspecified countries	SACODEV-SARL	Apparel, luggage and personal care	51,943.01
Unspecified countries	SACODEV-SARL	Domestic appliances and electronics	20,322.25
Unspecified countries	SACODEV-SARL	Services industry equipment	26,267.27
Unspecified countries	SACODEV-SARL	Sports and recreational equipment	2,992.73
Unspecified countries	SACODEV-SARL	Structures, construction components	62,855.43
Unspecified countries	Sadeq Abdullah Al-Haj		102,600.00
	, ,	Medical equipment	
Unspecified countries	SADI sari	Building and maintenance services	346,920.00
Unspecified countries	Saeed Rehman - C	Building and maintenance services	73,232.41
Unspecified countries	Safe and Secure Guarding (PT)	Public order and security services	279,509.21
Unspecified countries	SAFINTRA RWANDA LIMITED	Structures, construction components	164,731.85
Unspecified countries	SAFINTRA RWANDA LIMITED	Transportation, storage, mail services	1,538.04
Unspecified countries	SAGMA STANDARD VISION LTD	Services industry equipment	47,953.84
Unspecified countries	SAGMA STANDARD VISION LTD	Structures, construction components	146,008.96
Unspecified countries	SAHELI	Management and admin services	110,718.57
Unspecified countries	SAICO srl	Building and maintenance services	76,240.08
Unspecified countries	SAIDA AHMED ALI	Management and admin services	48,800.00
Unspecified countries	SALAMA SHOP CONSTRUCTION (SALSCO)	Building and maintenance services	74,177.00
Unspecified countries	Saleh Naser Muthanna Haimed	Building and maintenance services	67,360.44
Unspecified countries	SALSAL ABRISHUM CONSTURCTION COMPAN	Structures, construction components	27,285.88
Unspecified countries	SALSAL ABRISHUM CONSTURCTION COMPAN	Transportation, storage, mail services	3,990.71
Unspecified countries	SAM-KING SERVICES LIMITED	IT and communications equipment	32,250.21
Unspecified countries	SAM-KING SERVICES LIMITED	Office equipment	4,162.16
Unspecified countries	SAMA AL JEBAL	Building and maintenance services	36,586.00
Unspecified countries	Sama Allraq for engineering test	Building and maintenance services	961,445.00
•		Furniture	
Inspecified countries	SAMAHER AND EMAN GALLERY FOR FURNIT		522,245.76
Jnspecified countries	SAMAHER AND EMAN GALLERY FOR FURNIT	Structures, construction components	180,084.75
Jnspecified countries	SAMARITAN'S PURSE INTERNATIONAL REL	Building and maintenance services	60,000.00
Jnspecified countries	Sampoerna Land PT	Management and admin services	207,091.31
Unspecified countries	SAMUEL HALL FZE	Management and admin services	357,282.50
Inspecified countries	SANDATA EDV-Systemhaus GmbH	IT and communications equipment	80,530.44
Unspecified countries	SANDRE GROUP TRADING HELLAS AETE	Apparel, luggage and personal care	609,093.43
Unspecified countries	Sanitation and Hygiene Company	Management and admin services	68,744.18
Unspecified countries	SANON FENDY	Management and admin services	30,433.33
Unspecified countries	SANTECH PRODUCCIONES SAS	Travel, food and lodging	175,863.23
Unspecified countries	SAP (SCHWEIZ) AG	Building and maintenance services	331,530.60
Unspecified countries	SAP (SCHWEIZ) AG	Engineering and research services	338,589.10
Inspecified countries	SAPIENT VENDORS	Building and maintenance services	71,598.21
Unspecified countries	Sarchil Scale For Livestock	Live plant and animal material	33,425.00
Unspecified countries	SARDAR AUTOMOBILE AND MACHINERY	·	
•		Motor vehicles and parts	82,000.00
Jnspecified countries	Sardar Mohammad Samir Khan	Management and admin services	138,000.00
Inspecified countries	SARITA ALAM	Management and admin services	96,000.00



Location of supplier IOM continued	Supplier name	Category description	PO value (USD)
Unspecified countries	SARROUNIA PUBLIC HEALTH TRUST	Management and admin services	63,641.66
Unspecified countries	SAS AUTOMOTIVE SERVICES	Motor vehicles and parts	572,000.00
Unspecified countries	SAS Institute Inc.	Manufacturing components	54,000.00
Unspecified countries	Sathorn Supsin Co., Ltd.	Management and admin services	61,147.90
Unspecified countries	Save the Children	Management and admin services	325,000.00
•	SAVE THE CHILDREN FEDERATION, INC.	Ţ.	277,719.00
Unspecified countries	- , -	Management and admin services	,
Unspecified countries	Save the Children Italia Onlus	Management and admin services	50,000.00
Unspecified countries	Savia Company	Management and admin services	73,249.00
Unspecified countries	Sayd Farhad Co	Material handling machinery	12,600.00
Unspecified countries	Sayd Farhad Co	Structures, construction components	1,009,200.00
Unspecified countries	Sbei Co.	Furniture	343,650.19
Unspecified countries	Sbei Co.	Structures, construction components	137,456.06
Unspecified countries	Scania East Africa Ltd	Motor vehicles and parts	254,830.00
Unspecified countries	SCHATS MARJAN NIGERIA KIMITED	Public sector related services	282.59
Unspecified countries	SCHATS MARJAN NIGERIA KIMITED	Sports and recreational equipment	3,730.22
Unspecified countries	SCHATS MARJAN NIGERIA KIMITED	Structures, construction components	49,544.58
Unspecified countries	SCHNEIDER ELECTRIC (SUISSE) SA	Engineering and research services	6,969.96
Unspecified countries	SCHNEIDER ELECTRIC (SUISSE) SA	IT and communications equipment	28,171.08
Unspecified countries	SCHNEIDER ELECTRIC (SUISSE) SA	Transportation, storage, mail services	10,386.96
Unspecified countries	SCI DJOKO KETCHATENG	Management and admin services	34,881.34
Unspecified countries	SCI LA CASAMANCE/ GABRIEL E.D.A. FA	Building and maintenance services	145,700.09
Unspecified countries	SCIENCESCOPE	Medical equipment	37,129.37
Unspecified countries	SEARCH FOR COMMON GROUND	Management and admin services	59,989.39
Unspecified countries	Search for Common Grounds PAKISTAN	Management and admin services	65,145.99
Unspecified countries	Seas Consultant	Management and admin services	43,363.83
Unspecified countries	SEASON GENERAL TRADING LIMITED	Structures, construction components	239,914.00
Unspecified countries	SECHABA CONSULTANTS	Management and admin services	150,000.00
Unspecified countries Unspecified countries	SECURITAS SECURITAS	IT and communications equipment	30,278.40
•			
Unspecified countries	SECURITAS	Security and safety equipment	10,606.75
Unspecified countries	Security Engineering	Security and safety equipment	27,289.35
Unspecified countries	Security Engineering	Transportation, storage, mail services	15,246.00
Unspecified countries	SEDIMA	Transportation, storage, mail services	51,479.20
Unspecified countries	Seena Gul Asir	Building and maintenance services	87,362.42
Unspecified countries	Seina Gen. Trade & Agencies	Building and maintenance services	350.00
Unspecified countries	Seina Gen. Trade & Agencies	Electrical systems components	28,700.00
Unspecified countries	Seina Gen. Trade & Agencies	Industrial manufacturing machinery	1,450.00
Unspecified countries	Seina Gen. Trade & Agencies	Office equipment	400.00
Unspecified countries	Selera Nusantara, CV.	Food and beverage products	56,131.79
Unspecified countries	Selera Nusantara, CV.	Medical equipment	915,618.89
Unspecified countries	SEMED MEDICALS LIMITED	Electrical systems components	78,372.27
Unspecified countries	SEMED MEDICALS LIMITED	Healthcare services	105,414.50
Unspecified countries	SEMED MEDICALS LIMITED	IT and communications equipment	71,690.95
•			
Unspecified countries Unspecified countries	SENKARDES - ETI SED DOO SKOPJE SENKARDES - ETI SED DOO SKOPJE	Building and maintenance services	52,721.01
		Furniture	78,228.43
Unspecified countries	SENKARDES GIDA SANAYI TIC LTD STI	Structures, construction components	281,260.00
Unspecified countries	Sennay International for Investment	Apparel, luggage and personal care	84,000.00
Unspecified countries	Serasi Autoraya, PT. (MDN)	Transportation, storage, mail services	52,875.72
Unspecified countries	Serasi Mitra Lestari, PT.	Medical equipment	396,519.31
Unspecified countries	SERVE WOMEN & CHILDREN EMPOWERMNET	Management and admin services	37,450.00
Unspecified countries	Service d'Ingénierie Conseils	Building and maintenance services	53,747.57
Unspecified countries	SERVICE DRIVERS SAS	Management and admin services	90,534.95
Unspecified countries	SES TechCom S.A.	Management and admin services	148,113.70
Unspecified countries	SEVERIN KAMBAYEKO	Management and admin services	48,126.92
Unspecified countries	SEVGI TUR	Management and admin services	450,948.80
Unspecified countries	SEVINCLER SAGLIK URUNLERI	Published products	66,063.20
Unspecified countries	SEVINCLER SAGLIK URUNLERI	Structures, construction components	43,199.30
Unspecified countries	SFAKIANAKIS AEBE	Motor vehicles and parts	33,206.77
Unspecified countries	SGOURAKIS VASILEIOS	Transportation, storage, mail services	50,870.37
Unspecified countries	SGT ARAC KIRALAMA	Transportation, storage, mail services	40,712.82
·			
Unspecified countries	Shad Amin 1110125040019	Building and maintenance services	105,559.63
Unspecified countries	Shah Aminullah - C	Building and maintenance services	68,462.64
Unspecified countries	Shah Jehan	Building and maintenance services	77,654.07
Unspecified countries	SHAHAD AL-HADARA CO.	Building and maintenance services	139,044.00
Unspecified countries	Shaheena Sajjad	Management and admin services	164,826.96
Unspecified countries	Shahid Ali	Building and maintenance services	57,751.71
Unspecified countries	Shahzad Poultry & live stock servic	Structures, construction components	46,862.98
Unspecified countries	SHAMS STEEL STRUCTUIRES CO.	Building and maintenance services	171,891.71
Unspecified countries	SHAMS STEEL STRUCTUIRES CO.	Transportation, storage, mail services	302,607.34
Unspecified countries	SHAMSUDDIN	Management and admin services	126,000.00
Unspecified countries	Shani Travels	Transportation, storage, mail services	333,953.24
Unspecified countries	SHAREGOLD LMITED	Engineering and research services	790.00
Unspecified countries	SHAREGOLD LMITED	IT and communications equipment	30,800.00
Unspecified countries	SHARIF ULLAH KHAN	Building and maintenance services	257,784.25
Unspecified countries	SHARMARKE MOHAMED FARAH	-	61,200.00
		Management and admin services	
Unspecified countries	Sharq Alawsat Al Hadeeth	Structures, construction components	660,000.00
Unspecified countries	Sheargold Ltd.	Domestic appliances and electronics	7,782.50
Unspecified countries	Sheargold Ltd.	Electrical systems components	5,155.00
Unspecified countries	Sheargold Ltd.	Engineering and research services	13,087.00
Unspecified countries	Sheargold Ltd.	IT and communications equipment	214,583.90
Unspecified countries	Sheargold Ltd.	Office equipment	11,471.10
Unspecified countries	Sheargold Ltd.	Transportation, storage, mail services	16,140.00
Unspecified countries	Sher Usman - C	Building and maintenance services	47,802.69
Unspecified countries	SHIRDOON BUSINESS CENTER	Public sector related services	60,000.00
Unspecified countries	SHISHUPAL SINGH PARIHAR	Management and admin services	43,354.84
			70,004.04



Location of supplier IOM continued	Supplier name	Category description	PO value (USD)
Unspecified countries	Siak Pekanbaru Indonesia, PT.	Management and admin services	175,767.64
Unspecified countries	Silatech	Transportation, storage, mail services	48,245.61
Unspecified countries	SILVERIT SAS	Management and admin services	37,283.29
·			
Unspecified countries Unspecified countries	Silverstana Logistica Ltd	Engineering and research services	64,509.97
	Silverstone Logistics Ltd	Apparel, luggage and personal care	631,500.00
Unspecified countries	Silverstone Logistics Ltd	Domestic appliances and electronics	31,640.60
Unspecified countries	Silverstone Logistics Ltd	Structures, construction components	541,782.80
Unspecified countries	SIMBA COLT MOTORS LTD	Motor vehicles and parts	30,601.71
Unspecified countries	SIME INFORMATIQUE	IT and communications equipment	26,621.90
Unspecified countries	SIME INFORMATIQUE	Manufacturing components	3,989.82
Unspecified countries	Sinar Indahco	Medical equipment	77,663.45
Unspecified countries	SINCO MEDICAL EQUIPMENT	Domestic appliances and electronics	8,480.00
Unspecified countries	SINCO MEDICAL EQUIPMENT	Medical equipment	48,141.00
Unspecified countries	SINCO MEDICAL EQUIPMENT	Structures, construction components	7,600.00
Unspecified countries	Sitara Engineering and Construction	Building and maintenance services	143,950.93
Unspecified countries	Sjef BROEKHAAR	Management and admin services	53,000.00
Unspecified countries	Sky Trade Operations Limited	Apparel, luggage and personal care	223,717.60
·	SKYMAX ITEGRATED NETWROK LTD.		30,564.57
Unspecified countries		Building and maintenance services	
Unspecified countries	SMARTECH	Electrical systems components	11,200.00
Unspecified countries	SMARTECH	Engineering and research services	700.00
Unspecified countries	SMARTECH	IT and communications equipment	9,100.00
Unspecified countries	SMARTECH	Medical equipment	29,750.00
Unspecified countries	SMARTECH	Office equipment	6,500.00
Unspecified countries	SMARTECH IT-SOLUTIONS	Transportation, storage, mail services	30,502.00
Unspecified countries	SO NGOAL VU TP HCM	Management and admin services	144,892.33
Unspecified countries	SOCICON LTDA	Building and maintenance services	327,479.00
Unspecified countries	SOCIEDAD DE AGRICULTORES Y GANADERO	Management and admin services	242,435.47
Unspecified countries	Société BISMILAH	Management and admin services	571,193.00
Unspecified countries	SOCIETE D'INVES. ET DE DEVLP TOURIS	Travel, food and lodging	34,991.00
Unspecified countries	Society For Human Envir Deve(SHED)	Management and admin services	53,292.46
Unspecified countries	SOCOH LTD	Structures, construction components	116,642.81
Unspecified countries	SOCOH LTD		18,591.64
		Transportation, storage, mail services	
Unspecified countries	SOCOPROSA/AVIS	Transportation, storage, mail services	99,960.00
Unspecified countries	SOFTECH FACTORY	Transportation, storage, mail services	36,500.00
Unspecified countries	SOGECI SARL	Building and maintenance services	158,326.14
Unspecified countries	Sokhtmonchi 2010	Management and admin services	31,625.52
Unspecified countries	SOLAR NET	Management and admin services	85,200.00
Unspecified countries	SOLIDARITES INTERNATIONAL	Management and admin services	160,000.00
Unspecified countries	SOLIDARITES INTERNATIONAL (SI)	Management and admin services	255,000.00
Unspecified countries	SOLIDARITY GROUP OF JUBBALAND	<u> </u>	373,191.20
		Management and admin services	
Unspecified countries	SOLUCIONES INTEGRALES GOLSERNEVI	Furniture	29,108.95
Unspecified countries	SOLUCIONES INTEGRALES GOLSERNEVI	Office equipment	1,635.87
Unspecified countries	SOMALI AID	Management and admin services	120,000.00
Unspecified countries	SOMALI DEVELOPMENT & REHAB. ORGANIZ	Management and admin services	68,250.00
Unspecified countries	SOMALI FAMILY SERVICES (SFS)	Management and admin services	97,285.00
Unspecified countries	SOMALI RELIEF AND DEVELOPMENT ACTIO	Management and admin services	235,750.00
Unspecified countries	SOMALILAND SKILLS & TRAINING ASSOCI	Management and admin services	90,000.00
·		-	
Unspecified countries	SOMALILAND YOUTH DEV & VOL ORG(SOYD	Management and admin services	97,006.50
Unspecified countries	SONIKS DOOEL	Medical equipment	52,963.31
Unspecified countries	SONKOR JAMA GEYRE	Management and admin services	32,800.00
Unspecified countries	SOS ASSITANCE	Financial and insurance services	73,130.86
Unspecified countries	SOUTH EASTERN WOMEN DEVELOPMENT	Management and admin services	53,185.00
Unspecified countries	SOUTHWEST BETTER LIFE ASSOCIATION	Transportation, storage, mail services	62,450.00
Unspecified countries	SOYLU TAAHHUT	Building and maintenance services	107,173.84
Unspecified countries	Spacio 55, Inc	Furniture	80,255.52
•			
Unspecified countries	Spacio 55, Inc	Material handling machinery	5,319.19
Unspecified countries	Spacio 55, Inc	Office equipment	218.74
Unspecified countries	Spartan Relief Supplies Limited	Domestic appliances and electronics	11,875.50
Unspecified countries	Spartan Relief Supplies Limited	Services industry equipment	26,276.25
Unspecified countries	Spartan Relief Supplies Limited	Sports and recreational equipment	8,599.50
Unspecified countries	Spartan Relief Supplies Limited	Structures, construction components	137,129.75
Unspecified countries	SPARTAN RELIEF SUPPLIES LIMITED	Domestic appliances and electronics	70,200.00
Unspecified countries			198,960.70
	SPEAK, SAIDE CV	Editorial, design, graphic services	
Unspecified countries	SPECIAL EMERGENCY ACTIVITY TO RESTO	Management and admin services	128,040.00
Unspecified countries	SPECIALIZED ALUMINIUM RENOVATORS LI	Building and maintenance services	231,103.55
Unspecified countries	SPEKTR LK	Management and admin services	261,146.56
Unspecified countries	SPL BUSINESS SOLUTION NIGERIA LTD.	Transportation, storage, mail services	48,325.11
Unspecified countries	Springwood General Merchandise	Structures, construction components	44,968.68
Unspecified countries	STANDARD GAS PETROLEUM LTD	Fuels and lubricants etc.	685,641.40
Unspecified countries	STANDARD GAS PETROLEUM LTD	Industrial manufacturing machinery	30,200.00
•		•	
Unspecified countries	STANDARD GAS PETROLEUM LTD	Transportation, storage, mail services	695,047.00
Unspecified countries	STAR MOTORS, SA DE CV	Motor vehicles and parts	145,000.00
Unspecified countries	STAR PHARMACEUTICALS COMPANY LIMITE	Medical equipment	3,850.00
Unspecified countries	STAR PHARMACEUTICALS COMPANY LIMITE	Pharmaceuticals, contraceptives, vaccines	44,113.15
Unspecified countries	Stewart General Supplies	Furniture	53,769.89
Unspecified countries	Stewart General Supplies	Sports and recreational equipment	10,612.48
•	**		
Unspecified countries	Stewart General Supplies	Structures, construction components	50,830.00
Unspecified countries	SU-KAM ENERGY	Engineering and research services	44,165.02
Unspecified countries	SU-KAM ENERGY	IT and communications equipment	94,177.10
Unspecified countries	SU-KAM ENERGY	Office equipment	40,004.98
Unspecified countries	SU-KAM ENERGY	Transportation, storage, mail services	7,741.53
Unspecified countries	Subidar & Sons	Building and maintenance services	75,643.58
Unspecified countries	Success Publication Co., Ltd.	Editorial, design, graphic services	40,817.78
Unspecified countries	Sudan for Peace and Development Org	Management and admin services	60,000.00





Location of supplier IOM continued	Supplier name	Category description	PO value (USD)
Unspecified countries	SUDAN LOGISTICS SOLUTIONS	Cleaning equipment	374.00
Unspecified countries	SUDAN LOGISTICS SOLUTIONS	Distribution equipment	42,830.10
Unspecified countries	Sudiang Rental Car	Transportation, storage, mail services	34,165.56
Unspecified countries	SUESKUN AGENCIA DE CREATIVIDAD SAS		100,942.97
Unspecified countries		Musical instruments and arts and crafts	66,433.38
•	Sumber Medicca, CV.	Medical equipment	
Unspecified countries	SUNDUS BUSINESS & CONSTRUCTION COMP	Building and maintenance services	219,080.55
Unspecified countries	SUPERIOR ENTERPRISES LTD	Transportation, storage, mail services	46,500.00
Unspecified countries	SUPERIOR SECURITY SERVICE (SSS)	Public order and security services	47,600.00
Unspecified countries	SUPERMET BUILDING SOLUTIONS LTD	Structures, construction components	53,124.20
Unspecified countries	Surangel and Sons Construction	Management and admin services	156,080.00
Unspecified countries	Surangel and Sons Construction	Transportation, storage, mail services	109,607.50
Unspecified countries	Sustainable Energy Associates	Building and maintenance services	266,278.51
Unspecified countries	Sustainable Energy Associates	Distribution equipment	18,125.88
Unspecified countries	Sustainable Energy Associates	Electrical systems components	20,033.86
Unspecified countries	Sustainable Energy Associates	Management and admin services	13,246.20
Unspecified countries	Swadharma Kerry Satya, PT.	Editorial, design, graphic services	572.61
Unspecified countries	Swadharma Kerry Satya, PT.	Management and admin services	20,766.53
Unspecified countries	Swadharma Kerry Satya, PT.	Travel, food and lodging	10,315.28
Unspecified countries	SWANNEPHA	Management and admin services	90,000.00
Unspecified countries	SWEDISH ACADEMY FOR TRAINING	Education and training services	95,000.00
Unspecified countries	SWEDISH ACADEMY FOR TRAINING	Transportation, storage, mail services	95,710.14
Unspecified countries	SWISSCOM SOLUTIONS SA (041902261000	Engineering and research services	33,148.33
Unspecified countries	SWORD	Management and admin services	34,700.00
Unspecified countries	Syed Natiq Husnain & Syed Tasaddaq	Management and admin services	45,600.00
Unspecified countries	SYMPOSIA CONSULT SARL	Editorial, design, graphic services	30,367.28
Unspecified countries	Tabib Construction Co	Building and maintenance services	66,717.16
Unspecified countries	Talal Homsani Establishment for Tra	Domestic appliances and electronics	83,282.19
Unspecified countries	TAMENE GASHAW GOSHE	Structures, construction components	129,905.88
Unspecified countries	TAMENE GASHAW GOSHE	Transportation, storage, mail services	15,873.09
Unspecified countries	Tanios Youssef Habis	Management and admin services	94,000.00
Unspecified countries	Tanzania Red Cross Society	Management and admin services	72,424.96
Unspecified countries	TAREEQ AL-MITHAQ	Building and maintenance services	41,434.00
		· ·	
Unspecified countries	Tarek Sayegh Est for contracting an	Apparel, luggage and personal care	83,499.55
Unspecified countries	Tarek Sayegh Est for contracting an	Building and maintenance services	432,309.24
Unspecified countries	Tarek Sayegh Est for contracting an	Structures, construction components	89,053.37
Unspecified countries	TARIK CARNEY	Management and admin services	45,000.00
Unspecified countries	TATAS, Nikolaos	Transportation, storage, mail services	31,483.58
Unspecified countries	TAVOLAI Mario	Management and admin services	159,500.00
Unspecified countries	TD KA-DIS DOO	Motor vehicles and parts	76,323.77
Unspecified countries	Team of Three Construction Comp	Building and maintenance services	33,646.00
Unspecified countries	TECHNAGER	Building and maintenance services	89,578.72
Unspecified countries	TECHNICAL DISTRIBUTION AGENCY	IT and communications equipment	57,733.05
Unspecified countries	TECHNO RELIEF SERVICES LTD	Cleaning equipment	23,123.10
Unspecified countries	TECHNO RELIEF SERVICES LTD	Domestic appliances and electronics	122,838.70
Unspecified countries	TECHNO RELIEF SERVICES LTD	Manufacturing components	37,300.00
Unspecified countries	TECHNO RELIEF SERVICES LTD	Material handling machinery	19,400.00
Unspecified countries	TECHNO RELIEF SERVICES LTD	Sports and recreational equipment	51,551.50
Unspecified countries	Techno Relief Sudan Ltd	Domestic appliances and electronics	243,800.00
Unspecified countries	Techno Relief Sudan Ltd	Material handling machinery	755,860.00
Unspecified countries	Techno Relief Sudan Ltd	Services industry equipment	892,230.00
Unspecified countries	Techno Relief Sudan Ltd	Sports and recreational equipment	216,300.00
Unspecified countries	Techno Relief Sudan Ltd	Structures, construction components	396,012.00
Unspecified countries	TECHNO TARP & POLYMERS PVT LTD.	Material handling machinery	534,622.00
Unspecified countries	Technoplast SLC	Motor vehicles and parts	699,600.00
Unspecified countries	TECHPLUS	Engineering and research services	57,600.00
Unspecified countries	TEEBAH OFFICE GENERAL TRADING &	Management and admin services	64,725.00
Unspecified countries	TEKYILDIZ ALUMINYUM	Building and maintenance services	117,792.43
Unspecified countries	TELNET TECHNOLOGIES	IT and communications equipment	227,105.50
Unspecified countries	TEMA AUTOMOTORES S.A.	Motor vehicles and parts	43,276.00
Unspecified countries	TERMIKA	Building and maintenance services	30,041.83
Unspecified countries	TERRANET SAL	Engineering and research services	40,260.00
Unspecified countries	TERRE SOLIDALI	Transportation, storage, mail services	39,820.13
Unspecified countries	THE ARMORED GROUP LLC		382,000.00
•		Motor vehicles and parts	
Unspecified countries	THE ARMORED GROUP LLC	Security and safety equipment	20,450.00
Unspecified countries	THE ARMORED CROUP, LLC	Motor vehicles and parts	97,650.00
Unspecified countries	THE ARMORED GROUP, LLC	Transportation, storage, mail services	38,118.50
Unspecified countries	The College Constitution Ltd.	Management and admin services	140,183.74
Unspecified countries	The Gallup Organisation Ltd	Engineering and research services	145,000.00
Unspecified countries	THE HALLO TRUST	Motor vehicles and parts	89,686.10
Unspecified countries	THE HALO TRUST	Management and admin services	57,186.77
Unspecified countries	The international Institution for t	Motor vehicles and parts	47,575.00
Unspecified countries	THE MENTOR INITIATIVE	Management and admin services	93,177.00
Unspecified countries	The Middle East Insurance	Financial and insurance services	48,542.04
Unspecified countries	The Recovery Team Limited	Transportation, storage, mail services	44,251.20
Unspecified countries	THE SMITHSONIAN INSTITUTION	Transportation, storage, mail services	67,482.00
Unspecified countries	THE SONS OF WAR	Management and admin services	330,160.00
Unspecified countries	The Square	Furniture	209,471.15
Unspecified countries	THERMOTEQ COOLING SERVICES LTD.	Structures, construction components	71,421.52
Unspecified countries	THHMID INTEGRATED RESOURCES LTD	Services industry equipment	92,215.85
Unspecified countries	THHMID INTEGRATED RESOURCES LTD	Structures, construction components	146,008.96
Unspecified countries	Three A Builders, INC	Structures, construction components	451,164.16
Unspecified countries	THURAYA AL KHALEEJ COMPANY	Building and maintenance services	5,425,319.00
Unspecified countries	THURAYA AL KHALEEJ COMPANY	Sports and recreational equipment	71,300.00
Unspecified countries	Tihraga Engineering for Building Co	Building and maintenance services	67,344.09
5spoomed oddinges	Thraga Engineering for building 60	Saliding and maintenance services	01,544.09



Location of supplier IOM continued	Supplier name	Category description	PO value (USD)
Unspecified countries	TIM GREEN COMMERCIAL	Management and admin services	32,036.76
Unspecified countries	TINTAZUL	Apparel, luggage and personal care	7,272.71
Unspecified countries	TINTAZUL	Domestic appliances and electronics	22,573.02
Unspecified countries	TINTAZUL	IT and communications equipment	462.41
Unspecified countries	TITANIC HOTEL	Medical equipment	20,400.00
Unspecified countries	TITANIC HOTEL	Transportation, storage, mail services	66,409.00
Unspecified countries	TNT EXPRESS WORLDWIDE (PHILS.),	Transportation, storage, mail services	315,000.00
Unspecified countries	Tobolar Copra Processing Authority	Transportation, storage, mail services	33,837.90
Unspecified countries	TODAY'S SUPER STORE'S	Structures, construction components	146,008.96
Unspecified countries	TORRE BLANCA AGENCIAS GRAFICAS	Transportation, storage, mail services	33,399.61
Unspecified countries	Torwada for Trading	Electrical systems components	36,450.00
Unspecified countries	Torwada for Trading	IT and communications equipment	1,085.00
Unspecified countries	Torwada for Trading	Manufacturing components	210.00 2.100.00
Unspecified countries	Torwada for Trading	Material handling machinery Medical equipment	910.00
Unspecified countries	Torwada for Trading Torwada for Trading		210.00
Unspecified countries Unspecified countries	TOTAL MANAGEMENT LTDA	Office equipment Transportation, storage, mail services	71,765.13
Unspecified countries	TOTAL MANAGEMENT LTDA	Travel, food and lodging	71,965.48
Unspecified countries	TOV "Logistychniy Consulting Center	Apparel, luggage and personal care	720,665.75
Unspecified countries	TOV "Logistychniy Consulting Center	Manufacturing components	10,680.08
Unspecified countries	TOV Agat Avto	Motor vehicles and parts	93,614.65
Unspecified countries	TOV AK Art-bud	Building and maintenance services	111,288.56
Unspecified countries	TOV AVTOMYR	Motor vehicles and parts	38,958.65
Unspecified countries	TOV Budartel CX 65	Building and maintenance services	130,202.25
Unspecified countries	TOV Datastream	Engineering and research services	77,100.00
Unspecified countries	TOV Datastream	Organizations and clubs	1,096.00
Unspecified countries	TOV Dyvykom	Building and maintenance services	259,146.38
Unspecified countries	TOV Eurobud	Building and maintenance services	272,633.86
Unspecified countries	TOV Healthy and Happy	Transportation, storage, mail services	214,039.03
Unspecified countries	TOV KLC	Cleaning equipment	97,986.50
Unspecified countries	TOV KLC-1	Apparel, luggage and personal care	114,640.00
Unspecified countries	TOV KLC-10	Cleaning equipment	97,986.50
Unspecified countries	TOV KLC-11	Cleaning equipment	97,986.50
Unspecified countries	TOV KLC-12	Cleaning equipment	90,190.76
Unspecified countries	TOV KLC-2	Apparel, luggage and personal care	81,760.00
Unspecified countries	TOV KLC-3	Apparel, luggage and personal care	163,520.00
Unspecified countries	TOV KLC-9	Cleaning equipment	97,986.50
Unspecified countries	TOV Logist. konsalting tsentr-2	Apparel, luggage and personal care	174,746.00
Unspecified countries	TOV Logist. konsalting tsentr-3	Apparel, luggage and personal care	174,746.00
Unspecified countries	TOV Logist.konsalting tsentr-1	Apparel, luggage and personal care	187,440.44
Unspecified countries	TOV Medgarant	Medical equipment	137,681.16
Unspecified countries	TOV Miranda	Organizations and clubs	257,558.48
Unspecified countries	TOV Multi Trade Group	Building and maintenance services	66,028.89
Unspecified countries	TOV RESPECT SPETSGROUP	Building and maintenance services	81,458.22
Unspecified countries	TOV Severodonetskhimbud	Building and maintenance services	45,730.22
Unspecified countries	TOV Smart Defence	Organizations and clubs	681,750.00
Unspecified countries	TOV Softline Group Ukraina	Engineering and research services	26,330.62
Unspecified countries	TOV Softline Group Ukraina	Organizations and clubs	134,729.40
Unspecified countries	TOV Winncom-Brain	Organizations and clubs	37,380.78
Unspecified countries	TOWER COST CONSULTANTS	Building and maintenance services	34,574.73
Unspecified countries	TOYOP RELIEF PVT.LTD.	Structures, construction components	109,200.00
Unspecified countries	TOYOP RELIF PVT LTD .	Material handling machinery	88,977.90
Unspecified countries	Toyota Center TEGETA Ltd.	Manufacturing components	1,475.41 74,754.09
Unspecified countries	Toyota Center TEGETA Ltd.,	Motor vehicles and parts	,
Unspecified countries	TOYOTA CIRRALTAR STOCKHOLDINGS	Motor vehicles and parts	252,762.01
Unspecified countries	TOYOTA GIBRALTAR STOCKHOLDINGS	Motor vehicles and parts	427,108.36
Unspecified countries Unspecified countries	Toyota Gibraltar Stockholdings Ltd Toyota Gibraltar Stockholdings Ltd	Motor vehicles and parts Transportation, storage, mail services	634,711.46 3,097.92
Unspecified countries	TOYOTA GIBRALTAR STOCKHOLDINGS LTD	Motor vehicles and parts	150,864.89
Unspecified countries	TOYOTA KENYA LIMITED	IT and communications equipment	48,250.00
Unspecified countries	TOYOTA KENYA LIMITED	Manufacturing components	16,830.00
Unspecified countries	TOYOTA KENYA LIMITED	Motor vehicles and parts	500,940.00
Unspecified countries	Toyota Motor Thailand Co., Ltd	Motor vehicles and parts	50,495.79
Unspecified countries	Toyota Tsusho (Asco Motors)	Motor vehicles and parts	39,870.81
Unspecified countries	TOYOTA UGANDA LTD	Motor vehicles and parts	128,070.00
Unspecified countries	TOYOTA UGANDA LTD	Transportation, storage, mail services	36,263.00
Unspecified countries	TPAC SUPPLY	Distribution equipment	6,857.32
Unspecified countries	TPAC SUPPLY	Domestic appliances and electronics	830.64
Unspecified countries	TPAC SUPPLY	Industrial manufacturing machinery	17,534.54
Unspecified countries	TPAC SUPPLY	Structures, construction components	4,794,997.42
Unspecified countries	TRADE HELLAS COMMERCIAL & TECHNICAL	Structures, construction components	279,254.88
Unspecified countries	TRADINT LIMITED	Building and maintenance services	111,322.38
Unspecified countries	TRAEEQ AL-SHOROQ CO.	Building and maintenance services	36,545.00
Unspecified countries	Training Adult Center in Farkhor d	Management and admin services	63,449.13
Unspecified countries	TRANSEICO SAS - TRANSPORTE ESPECIAL	Management and admin services	135,802.48
Unspecified countries	TRANSITION INTERNATIONAL	Management and admin services	44,985.00
Unspecified countries	TRANSPORTES CSC	Management and admin services	57,454.87
Unspecified countries	TRANSPORTES ESPECIALES ACAR LTDA	Management and admin services	225,571.39
Unspecified countries	TRANSPORTES NUEVO MILENIO LTDA	Management and admin services	128,810.44
Unspecified countries	TRAORE Amadou	Management and admin services	80,000.00
Unspecified countries	Triangle Generation HUmanitaire	Management and admin services	447,322.15
Unspecified countries	Tribal News Network	Musical instruments and arts and crafts	141,704.08
Unspecified countries	TRIDENT ENGINEERING PLC	Transportation, storage, mail services	86,921.43
Unspecified countries	TRINITY SISTEMI DOOEL	IT and communications equipment	30,316.81



Location of supplier IOM continued	Supplier name	Category description	PO value (USD)
Unspecified countries	TRIPLE "B" FORWARDERS (GUAM), INC.	Management and admin services	38,000.00
Unspecified countries	TRISTAR TRANSPORT LLC	Fuels and lubricants etc.	382,270.00
Unspecified countries	TRISTAR TRANSPORT LLC	Transportation, storage, mail services	15,480.00
Unspecified countries	TRUBELL MARKETING & TRADING LLC	Financial and insurance services	690.00
Unspecified countries	TRUBELL MARKETING & TRADING LLC	Power generation machinery	60,096.00
Unspecified countries	TRUEBELL MARKETING & TRADING LLC	Material handling machinery	474,500.00
Unspecified countries	TRUESOFTS COMPANY	Transportation, storage, mail services	35,280.00
Unspecified countries	TSOURTOS RIGAS & SIA EE	Industrial cleaning services	69,031.80
Unspecified countries	TURATH AL WATAN	Building and maintenance services	704,114.00
Unspecified countries	TURATH AL WATAN	Electrical systems components	21,600.00
Unspecified countries Unspecified countries	TURATH AL WATAN TURATH AL WATAN	Fuels and lubricants etc. IT and communications equipment	2,700.00 18,300.00
Unspecified countries	TURATH AL WATAN	Management and admin services	12,720.00
Unspecified countries	TURATH AL WATAN	Office equipment	3,625.20
Unspecified countries	TURATH AL WATAN	Paper materials and products	112.80
Unspecified countries	TURATH AL WATAN	Public sector related services	8,700.00
Unspecified countries	TURATH AL WATAN	Structures, construction components	331,767.00
Unspecified countries	TURATH AL WATAN	Transportation, storage, mail services	6,000.00
Unspecified countries	TURK KIZILAYI	Structures, construction components	545,778.41
Unspecified countries	TUSMO General Trading Co. Ltd.	Transportation, storage, mail services	339,000.00
Unspecified countries	TWO WAY COMMUNICATIONS LTD	IT and communications equipment	32,665.00
Unspecified countries	UAC	Furniture	93,510.00
Unspecified countries	UAVES	Transportation, storage, mail services	187,827.69
Unspecified countries	UGANDA CO-OPERATIVE ALLIANCE LTD	Management and admin services	132,000.00
Unspecified countries	ULFET PAZARLAMA VE TICARET LTD STI	Published products	315,333.00
Unspecified countries	ULFET PAZARLAMA VE TICARET LTD STI	Sports and recreational equipment	4,372,500.00
Unspecified countries	ULFET PAZARLAMA VE TICARET LTD STI	Structures, construction components	659,700.00
Unspecified countries	Ulithi Falalop Community Action Pro	Building and maintenance services	611,000.00
Unspecified countries	Ulithi Falalop Community Action Pro	Management and admin services	30,000.00
Unspecified countries Unspecified countries	Ulithi Falalop Community Action Pro Ultimate Engineering	Manufacturing components Distribution equipment	25,380.00 22,416.18
Unspecified countries	Ultimate Engineering	Electrical systems components	37,201.32
Unspecified countries	Ultimate Engineering	Management and admin services	21,271.52
Unspecified countries	Ultra Care	Distribution equipment	15,763.99
Unspecified countries	Ultra Care	Furniture	225.20
Unspecified countries	Ultra Care	Medical equipment	16,363.02
Unspecified countries	ULTRA TEC U LTD	Electrical systems components	10,400.00
Unspecified countries	ULTRA TEC U LTD	Transportation, storage, mail services	20,660.00
Unspecified countries	UN Voluntarios	Management and admin services	32,565.00
Unspecified countries	UNDP in Viet Nam	Management and admin services	35,168.42
Unspecified countries	UNDP REPRESENTATIVE-PAK	Public order and security services	39,270.00
Unspecified countries	UNICEF	Management and admin services	30,580.19
Unspecified countries	UNION TEMPORAL DELFOS ARQUIND	Building and maintenance services	217,110.14
Unspecified countries	UNITED NATIONS	Public order and security services	6,305,447.29
Unspecified countries	UNITED NATIONS CHILDREN'S FUND	Financial and insurance services	3,942.49
Unspecified countries	UNITED NATIONS CHILDREN'S FUND	Pharmaceuticals, contraceptives, vaccines	117,269.77
Unspecified countries Unspecified countries	UNITED NATIONS CHILDREN'S FUND United Nations Development Programe	Transportation, storage, mail services Public order and security services	4,785.82 108,876.46
Unspecified countries	United Shipping and Logistics (USL)	Structures, construction components	47,925.00
Unspecified countries	UNITRANSFER	Management and admin services	48,425.84
Unspecified countries	Universal for car trade	Motor vehicles and parts	55,400.00
Unspecified countries	UNIVERSAL GENERAL CONSTRUCTION	Structures, construction components	273,400.00
Unspecified countries	UNIVERSAL GENERAL CONSTRUCTION	Transportation, storage, mail services	451,800.00
Unspecified countries	UNIVERSIDAD DE ANTIOQUIA	Education and training services	174,454.82
Unspecified countries	UNIVERSIDAD DE SAN BUENAVENTURA	Healthcare services	120,138.14
Unspecified countries	UNIVERSIDAD EAFIT	Transportation, storage, mail services	272,851.30
Unspecified countries	Université Catholique de	Management and admin services	54,670.00
Unspecified countries	University of Sussex	Management and admin services	311,041.00
Unspecified countries	University of Sussex	Transportation, storage, mail services	23,898.00
Unspecified countries	UNMERC International General	Domestic appliances and electronics	236.60
Unspecified countries	UNMERC International General	Motor vehicles and parts	35,550.00
Unspecified countries	UNMERC International General	Structures, construction components	3,330.00
Unspecified countries	UNMERC International General Tradin	Motor vehicles and parts	84,000.00
Unspecified countries	UNMERC International Genral Trading UNODC	IT and communications equipment	53,956.00
Unspecified countries Unspecified countries	UNOPS	Management and admin services Medical equipment	34,624.00 196,451.58
Unspecified countries	UNOPS	Transportation, storage, mail services	9,622.34
Unspecified countries	UPTOWN GARAGE AND AUTO PARTS	Transportation, storage, mail services Transportation, storage, mail services	30,188.82
Unspecified countries	URANIUM	Engineering and research services	68,579.95
Unspecified countries	URS-CIRPS-SGI	Management and admin services	363,945.58
Unspecified countries	USCT sarl	Furniture	58,730.00
Unspecified countries	UTOPIA	Management and admin services	89,620.00
Unspecified countries	UTP SRBIJA - TIS ad	Transportation, storage, mail services	42,558.18
Unspecified countries	UZMANLAR IC VE DIS TICARET LTD	Domestic appliances and electronics	1,237,751.00
Unspecified countries	UZMANLAR IC VE DIS TICARET LTD	Furniture	1,222,853.60
Unspecified countries	UZMANLAR IC VE DIS TICARET LTD	Published products	1,484,612.20
Unspecified countries	UZMANLAR IC VE DIS TICARET LTD	Structures, construction components	321,804.00
Unspecified countries	Valenz Holding Ltd	IT and communications equipment	70,334.04
Unspecified countries	Vargas Silva Carlos Ivan	Management and admin services	31,803.28
Unspecified countries	VAROLD CONCEPTS LIMITED	Structures, construction components	146,008.96
Unspecified countries	VBV CONSTRUCTION	Building and maintenance services	252,431.38
Unspecified countries	Vector Engineering & Services	Building and maintenance services	89,302.72
Unspecified countries	VEGA JARAMILLO & ASOCIADOS SAS	Editorial, design, graphic services	173,370.32
Unspecified countries	VEGA JARAMILLO & ASOCIADOS SAS	Healthcare services	127,343.43



Location of supplier IOM continued	Supplier name	Category description	PO value (USD)
Unspecified countries	VEGA JARAMILLO & ASOCIADOS SAS	Transportation, storage, mail services	94,774.04
Unspecified countries	VEGGA SPORT EPE	Structures, construction components	36,263.43
Unspecified countries	VEINTIUN CARACTERES SAS	Travel, food and lodging	56,185.93
Unspecified countries	Vertex Computers SA	Engineering and research services	344,599.73
Unspecified countries	Vestergaard Group S.A.	Medical equipment	31,605.00
Unspecified countries	VESTERGAARD GROUP S.A.	Sports and recreational equipment	52,640.00
Unspecified countries	Vet Care Organization	Management and admin services	74,626.75
Unspecified countries	VIAJES COLEGIOS Y TURISMO S.A.	Management and admin services	211,799.61
Unspecified countries	VIAJES COLEGIOS Y TURISMO S.A.	Transportation, storage, mail services	46,238.66
Unspecified countries	VICTORIA FURNITURES LIMITED	Furniture	60,736.42
Unspecified countries	Vila DeLux Negotin doo	Transportation, storage, mail services	43,844.69
Unspecified countries	VIOLET ORGANIZATION	Management and admin services	183,730.00
Unspecified countries	Vision Box SA	IT and communications equipment	37,904.12
Unspecified countries	VISKA GENERAL SERVICE LIMITED	Material handling machinery	13,447.98
Unspecified countries	VISKA GENERAL SERVICE LIMITED	Services industry equipment	163,640.80
Unspecified countries	VISKA GENERAL SERVICE LIMITED	Structures, construction components	336,851.87
Unspecified countries	VIZOCOM (FZE)	IT and communications equipment	7,860.00
Unspecified countries	VIZOCOM (FZE)	Transportation, storage, mail services	52,800.00
Unspecified countries	VNG INTERNATIONAL	Management and admin services	205,816.89
Unspecified countries Unspecified countries	Wadan Engineering Services	Structures, construction components	247,256.75
•	Wadan Engineering Services	Building and maintenance services	228,756.95
Unspecified countries Unspecified countries	Wady Al-Abyadh Co. WARDI RELIEF AND DEVELOPMENT INITIA	Management and admin services	39,829.00
•	WANDI RELIEF AND DEVELOPMENT INITIA WASDA	Management and admin services	457,162.00 508,208.00
Unspecified countries Unspecified countries	Wassim Fehmi ALSAMMAN	Management and admin services Structures, construction components	36,096.26
Unspecified countries	Water & Environmental Sanitation-SD	Building and maintenance services	36,096.26 446,619.29
Unspecified countries	Water & Environmental Sanitation-SD	Management and admin services	446,619.29
Unspecified countries	Water & Environmental Sanitation-SD	Transportation, storage, mail services	49,457.03 37,547.31
Unspecified countries	Water Africa Services Limited	Domestic appliances and electronics	30,965.00
Unspecified countries	Water Africa Services Limited Water Africa Services Limited	Tools and general machinery	45,990.00
Unspecified countries	Water Environment & Sanitation- N D	Building and maintenance services	531,337.29
Unspecified countries	Water House International	Structures, construction components	73,914.08
Unspecified countries	WED AL EMAN CO.	Building and maintenance services	2,031,705.72
Unspecified countries	WEITZ CARLOS EDUARDO	Management and admin services	34,687.92
Unspecified countries	WELTHUNGERHILFE	Management and admin services	186,756.00
Unspecified countries	WES Eldein	Building and maintenance services	63,605.34
Unspecified countries	West African Rescue Association	Healthcare services	39,075.00
Unspecified countries	West Beocar doo - Beoauto	Motor vehicles and parts	33,130.53
Unspecified countries	WFP Afghanistan	Transportation, storage, mail services	30,400.00
Unspecified countries	WIHDAT AL-BINAA	Building and maintenance services	35,725.00
Unspecified countries	Wisma D'Cops	Management and admin services	50,557.73
Unspecified countries	Wisma Keluarga CV	Management and admin services	94,107.94
Unspecified countries	WITU TECH LIMITED	Manufacturing components	50,700.00
Unspecified countries	WITU TECH LIMITED	Transportation, storage, mail services	2,550.00
Unspecified countries	WOMEN AND CHILD CARE ORGANIZATION	Management and admin services	271,613.00
Unspecified countries	WOMEN AND CHILDREN DEVELOPMENT	Management and admin services	100,750.00
Unspecified countries	WORLD COACH COLOMBIA	Management and admin services	204,318.64
Unspecified countries	World Food Programme-blocked	Structures, construction components	390,496.14
Unspecified countries	WORLD VISION LANKA	Building and maintenance services	128,145.83
Unspecified countries	World Vision South Sudan	Management and admin services	397,935.00
Unspecified countries	WUTMI	Management and admin services	54,929.75
Unspecified countries	WWDC GROUP 1976 (CAYTHORPE UK LTD)	Security and safety equipment	58,464.00
Unspecified countries	X INFOTECH SIA	IT and communications equipment	58,307.02
Unspecified countries	XEROX AG	Editorial, design, graphic services	31,134.81
Unspecified countries	YA.ALI SHEHU GENERAL ENTERPRISES	Building and maintenance services	32,661.55
Unspecified countries	Yap Cooperative Association	Building and maintenance services	6,175.00
Unspecified countries	Yap Cooperative Association	Structures, construction components	68,791.60
Unspecified countries	YASSER HASSAN SWILEM	Structures, construction components	106,471.05
Unspecified countries	YAVUZER TICARET	Structures, construction components	70,825.68
Unspecified countries	Yayasan Kazeto Putra Perkasa	Education and training services	30,595.34
Unspecified countries	Yayasan Quantum Khatulistiwa	Medical equipment	174,593.88
Unspecified countries	YENAT FANETA IMPORTER	Structures, construction components	45,553.64
Unspecified countries	YESHU INVESTMENT SIERRA LEONE	Building and maintenance services	32,984.00
Unspecified countries	YOMTRAC LIMITED	Structures, construction components	149,408.51
Unspecified countries	YONASANI B. KANYOMOZI	Management and admin services	70,000.00
Unspecified countries	YOUSEF RAJAB TRADING EST.	Manufacturing components	211,864.41
Unspecified countries	YOUSEF RAJAB TRADING EST.	Structures, construction components	542,375.70
Unspecified countries	YOUTH IN ACTION FOR PREVENTION OF	Management and admin services	168,945.00
Unspecified countries	Yugma Malla	Management and admin services	32,327.28
Unspecified countries	YUVA DERNEGI	Management and admin services	162,110.60
Unspecified countries	ZAB COMPANY	Management and admin services	84,371.00
Unspecified countries	Zafari Samir	Building and maintenance services	53,923.93
Unspecified countries	Zahid Gul - C	Building and maintenance services	34,960.51
Unspecified countries	ZAHRA ALI HASSAN	Management and admin services	70,800.00
Unspecified countries	Zain Ullah Khan Wazir and Brothers	Building and maintenance services	88,545.46
Unspecified countries	ZAMBIA DISABILITY HIV/AIDS HUMAN RI	Transportation, storage, mail services	30,598.54
Unspecified countries	ZAZA MATIKASHVILI	Management and admin services	63,700.00
Inspecified countries	Zee Logistics	Domestic appliances and electronics	141,901.58
Unspecified countries	ZEL-DARA GLOBAL RESOURCES LTD	Material handling machinery	40,693.29
Unspecified countries	ZEL-DARA GLOBAL RESOURCES LTD	Structures, construction components	65,188.40
Inspecified countries	Zendesk Inc	Education and training services	9,560.00
Unspecified countries	Zendesk Inc	Engineering and research services	211,500.00
Unspecified countries	Zeraki Enterprises	Building and maintenance services	111,173.62
Unspecified countries	ZEREGABER GENERAL TRADING	Distribution equipment	35,500.00



Location of supplier	Supplier name	Category description	PO value (USD)
IOM continued			
Unspecified countries	ZEREGABER GENERAL TRADING	Domestic appliances and electronics	72,020.00
Unspecified countries	ZEWEDENEH GETACHEW GC	Transportation, storage, mail services	191,941.93
Unspecified countries	ZHA Construction CO	Building and maintenance services	59,992.73
Unspecified countries	ZIAKAS P. IKE	Management and admin services	76,254.18
Unspecified countries	ZIAKAS P. IKE	Transportation, storage, mail services	50,202.65
Unspecified countries	ZIMBABABWE HUMAN RIGHTS NGO FORUM	Management and admin services	55,652.87
Unspecified countries	ZIMBABWE COMMUNITY DEVELOPMENT	Management and admin services	42,850.31
Unspecified countries	ZIMBABWE LAWYERS FOR HUMAN RIGHTS	Management and admin services	76,884.29
Unspecified countries	ZIMBABWE PEACE PROJECT	Management and admin services	40,578.55
Unspecified countries	ZOLATAYA COM PAVLEEN CO	Transportation, storage, mail services	75,900.00
ITC			
Austria	Amex Export-Import GmbH	Laboratory and testing equipment	158,969.22
Austria	VWR International GmbH	Laboratory and testing equipment	100,516.80
China	CROWNE PLAZA GUANGZHOU CITY CENTRE	Travel, food and lodging	86,692.92
Ethiopia	UNDP-ETHIOPIA	Management and admin services	31,500.00
Fiji	UNDP-FIJI	Farming, fishing equipment	79,646.35
France	CIRAD PERSYST	Management and admin services	58,320.18
France	EBSCO INFORMATION SERVICES	Public sector related services	52,055.51
Germany	LABSCOLaboratorySupplyCompanyGmbH&C	Laboratory and testing equipment	61,407.65
Haiti	DOT SA	Education and training services	31,750.00
India	Euclid Infotech Private Limited	· ·	59,326.00
		Public sector related services	
India	IL&FS Cluster Development Initiativ	Management and admin services	33,300.00
Ireland	Microsoft Ireland Operations Limited	IT and communications equipment	214,448.53
Italy	EUROPEAN UNIVERSITY INTITUTE	Education and training services	30,317.98
Kenya	Amiran Kenya Ltd	Farming, fishing equipment	54,544.40
Madagascar	WILDLIFE CONSERVATION SOCIETY	Education and training services	58,644.00
Mauritius	DN Chamroo Investment and Trade Con	Management and admin services	65,000.00
Mauritius	Imani Development (International) L	Management and admin services	41,250.00
Namibia	Vision Africa Research Services Nam	Engineering and research services	39,506.58
Netherlands	STICHTING DIENST LANDBOUWKUNDIG ONDERZOE	Management and admin services	134,439.11
Peru	Key Management Resources SAC	Financial and insurance services	37,638.00
Russian Federation	Textilexpo JSC	Travel, food and lodging	39,023.90
Saudi Arabia	TRADE KEY CO	Engineering and research services	99,000.00
South Africa	Chemetrix (Pty) Limited	Laboratory and testing equipment	89,834.79
South Africa	JG REFRIGERATION PTY (LTD)	Building and maintenance services	319,494.88
Sri Lanka	Asian Hotels and Properties PLC	Travel, food and lodging	51,060.00
Switzerland	Canon (Schwiez) AG	Management and admin services	247,087.64
Switzerland	FONDATION DES IMMEUBLES POUR LES	Management and admin services	1,071,245.80
Switzerland		•	
	FORSCHUNGSINSTITUT FUR BIOLOGISCHEN	Management and admin services	76,938.57
Switzerland	Hitachi Data Systems (Switzerland)	Engineering and research services	35,693.29
Switzerland	INTERNATIONAL COMPUTING CENTRE	Engineering and research services	283,323.00
Switzerland	INTERTRADE INTERNATIONALSERVICESSA	Laboratory and testing equipment	46,114.65
Switzerland	R. Mazzoli SA	Building and maintenance services	33,812.50
Switzerland	Romande Energie Commerce SA	Public sector related services	57,927.57
Switzerland	SAS Institute AG	IT and communications equipment	30,162.60
Switzerland	Services Industriels de Genève	Public sector related services	140,177.69
Switzerland	SOFIES SA	Education and training services	69,160.00
Switzerland	SoftwareONE AG	Published products	32,308.53
Switzerland	Sogeti Suisse SA	Engineering and research services	92,425.02
Switzerland	Sunrise Communications SA	IT and communications equipment	32,354.59
Switzerland	Sunrise Communications SA	Public sector related services	45,109.46
Switzerland	Swisscom (Switzerland) Ltd	Public sector related services	108,847.65
Switzerland	TOPNET SA	Industrial cleaning services	269,607.14
Switzerland	Xerox AG	Management and admin services	116,334.76
Tajikistan	UNDP-TAJIKISTAN	•	47,100.00
Trinidad and Tobago	CARIBBEAN AGRICULTURAL RESEARCH AND	Travel, food and lodging Education and training services	859,835.00
ŭ		· ·	
Turkey	Bomonti Uluslararasi Kongre ve Turi	Travel, food and lodging	73,445.95
Uganda	AFRICAN FINE COFFEES ASSOCIATION	Travel, food and lodging	30,260.00
Uganda	SPEKE RESORT MUNYONYO	Travel, food and lodging	72,254.00
United Arab Emirates	Alpha Tours L.L.C.	Travel, food and lodging	42,065.00
United Arab Emirates	Nihalani Events management Ltd	Travel, food and lodging	30,712.50
United Republic of Tanzania	UNDP-TANZANIA	Management and admin services	55,490.98
United States of America	Advanstar Communication inc.	Travel, food and lodging	99,522.00
United States of America	ServerSide, Inc.	Engineering and research services	93,131.00
United States of America	Sourcemap Inc.	Engineering and research services	49,000.00
United States of America	TranslateMedia	Editorial, design, graphic services	33,339.13
United States of America	UNDP-HQ	Management and admin services	46,176.00
ITU			
Australia	Tipefy Systems	Engineering and research services	37,539.29
Austria	UNITED NATIONS OFFICE	Management and admin services	35,225.43
Austria	UNITED NATIONS OFFICE	Unspecified services	38,873.40
Belgium	Cigna International Health Services	Financial and insurance services	20,554,543.94
Belgium	FTI Consulting Belgium SA	Management and admin services	98,301.70
Brazil	Advisia Consultoria de Gestao	Unspecified services	2,180,592.97
	BANQUE DE DEVELOPPEMENT DES COMORES	Unspecified goods	134,098.60
Comoros	DUINGOF DE DEVELOFFEINIEIN I DES COINIORES	Unspecified goods	
Comoros	RILIETOWN And		784,841.74
Denmark	BLUETOWN APS	. •	407 700 00
Denmark France	AGENIUM INFORMATIQUE & SYSTEMES	Management and admin services	
Denmark France France	AGENIUM INFORMATIQUE & SYSTEMES Arkhenum	Management and admin services Unspecified services	50,979.37
Denmark France France France	AGENIUM INFORMATIQUE & SYSTEMES Arkhenum NETAPSYS RHONE-ALPES	Management and admin services Unspecified services Unspecified services	49,200.00
Denmark France France	AGENIUM INFORMATIQUE & SYSTEMES Arkhenum	Management and admin services Unspecified services	50,979.37
Denmark France France France	AGENIUM INFORMATIQUE & SYSTEMES Arkhenum NETAPSYS RHONE-ALPES	Management and admin services Unspecified services Unspecified services	50,979.37 49,200.00
Denmark France France France France France	AGENIUM INFORMATIQUE & SYSTEMES Arkhenum NETAPSYS RHONE-ALPES PREZIOSO LINJEBYGG SAS	Management and admin services Unspecified services Unspecified services Building and maintenance services	50,979.37 49,200.00 32,743.58
Denmark France France France France France France	AGENIUM INFORMATIQUE & SYSTEMES Arkhenum NETAPSYS RHONE-ALPES PREZIOSO LINJEBYGG SAS SUFFIXE SAS	Management and admin services Unspecified services Unspecified services Building and maintenance services Structures, construction components	50,979.37 49,200.00 32,743.58 44,949.10



Location of supplier ITU continued	Supplier name	Category description	PO value (USD)
	SYCOR GmbH	Management and admin services	45,756.00
Ireland		Education and training services	34,405.59
Ireland		<u> </u>	
		IT and communications equipment	313,704.29 178,940.40
Malaysia Netherlands	INTERNATIONAL MULTILATERAL PARTNERS (IMPACT	•	
	,	Unspecified services Unspecified services	3,075,149.78
Portugal		•	88,560.00
South Africa	• • •	Unspecified goods	31,566.64
Spain	CODIUM TETRAGEN S.L.	Unspecified goods	284,258.39
Spain	EVERIS SPAIN SLU	Unspecified services	33,849.60
Spain	MARE NOSTRUM SERVICIOS GRAFICOS SL	Editorial, design, graphic services	30,075.96
Spain		Unspecified goods	70,274.97
Switzerland		Building and maintenance services	112,592.43
Switzerland	•	Financial and insurance services	108,895.15
Switzerland		Financial and insurance services	76,752.00
Switzerland	BECHTLE SUISSE SA	Education and training services	32,598.33
Switzerland	BECHTLE SUISSE SA	Engineering and research services	44,038.29
Switzerland	BECHTLE SUISSE SA	Unspecified services	22,638.28
Switzerland	BELL SWITZERLAND SA	Education and training services	98,400.00
Switzerland	BMU Access	Building and maintenance services	55,596.00
Switzerland		Furniture	30,919.54
Switzerland		IT and communications equipment	42,508.80
Switzerland		Unspecified goods	136,625.05
Switzerland		Building and maintenance services	37,783.78
Switzerland		Management and admin services	306,653.86
Switzerland	E-SECURE SARL	-	120,754.46
Switzerland Switzerland		Engineering and research services	
		IT and communications equipment	155,873.53
Switzerland		IT and communications equipment	45,714.62
Switzerland		IT and communications equipment	37,200.53
Switzerland		Unspecified services	42,449.76
Switzerland	•	Travel, food and lodging	1,513,981.42
Switzerland	FIPOI	Public sector related services	196,800.00
Switzerland	FONDATION DES PARKING	Transportation, storage, mail services	642,670.08
Switzerland	GARAGE DE L'ATHÉNÉE	Motor vehicles and parts	82,626.48
Switzerland	INTERNATIONAL LABOUR ORGANIZATION	Unspecified services	114,453.84
Switzerland	JACQUET SA	Building and maintenance services	86,464.08
Switzerland		Management and admin services	30,100.76
Switzerland		Building and maintenance services	42,312.00
Switzerland	, ,	Paper materials and products	36,162.00
Switzerland		Public sector related services	472,452.79
Switzerland	-	IT and communications equipment	388,353.31
Switzerland			
		IT and communications equipment	100,726.02
Switzerland	SPIE ICS AG (SPIE ICS SA, SPIE ICS	Engineering and research services	61,565.93
Switzerland	SUNRISE	Engineering and research services	35,030.40
Switzerland	SUNRISE COMMUNICATIONS AG	Engineering and research services	30,305.82
Switzerland	Swisscom (Suisse) SA	Engineering and research services	10,963.73
Switzerland	, ,	IT and communications equipment	218,947.87
Switzerland	SWISSCOM MOBILE SA	Engineering and research services	35,424.00
Switzerland	TELEGENEVE SA	Unspecified services	38,128.88
Switzerland	TOPNET SA (GE)	Industrial cleaning services	858,048.00
Switzerland	United Nations	Unspecified services	74,241.91
Switzerland	UNITY WEB Sarl	Unspecified services	78,720.00
Switzerland	World Health Organisation	Engineering and research services	291,066.86
Switzerland	WORLD HEALTH ORGANISATION	Engineering and research services	1,598,421.00
Switzerland	Xerox	Management and admin services	68,442.61
Switzerland	XEROX AG	Management and admin services	314,880.00
Thailand		Unspecified services	65,503.16
		•	•
Thailand		Unspecified services	43,020.34
Thailand		Building and maintenance services	65,674.13
Thailand		Unspecified services	52,987.22
Thailand		Unspecified services	30,297.25
United Kingdom of Great Britain and Northern Ire	. ,	Financial and insurance services	366,591.17
United Kingdom of Great Britain and Northern Ire		Management and admin services	137,760.00
United States of America	LYNDA.COM	Education and training services	34,405.59
United States of America	MUSIC FIRST PRODUCTIONS, LLC	Management and admin services	38,013.27
United States of America	Sat Corporation	Unspecified services	241,272.69
United States of America	·	Unspecified services	81,233.45
United States of America	<u> </u>	Education and training services	173,183.16
United States of America		Published products	58,069.70
United States of America		Management and admin services	82,405.52
OPCW			02,100.02
	FABASOFT AUSTRIA GMBH	IT and communications equipment	143,703.31
Denmark	UNITED NATIONS OFFICE FOR PROJECT SERV(UNOF		30,436,498.40
India		IT and communications equipment	170,173.96
Netherlands		Financial and insurance services	187,157.65
Netherlands		Industrial manufacturing services	71,651.01
Netherlands		Motor vehicles and parts	91,990.39
Netherlands		Laboratory and testing equipment	451,606.19
Netherlands		Electrical systems components	42,529.35
Netherlands	Cigna	Financial and insurance services	1,188,158.54
Netherlands	CLINGENDAEL-NETHERLANDS INST.INT'L REALTIONS	Politics and civic affairs services	64,034.15
Netherlands	CLINGENDAEL-NETHERLANDS INST.INT'L REALTIONS		138,740.66
Netherlands		Medical equipment	38,420.45
Netherlands		Travel, food and lodging	4,145,092.57
Netherlands		Engineering and research services	36,500.84
			00,000.04



Location of supplier OPCW continued	Supplier name	Category description	PO value (USD)
Netherlands	DG PROJECTS B.V.	Transportation, storage, mail services	287,086.45
	E-TEC POWER MANAGEMENT		
Netherlands		Power generation machinery	32,147.01
Netherlands	ENECO SERVICES BV	Public sector related services	106,723.59
Netherlands	F.C. DE NES	Management and admin services	110,118.63
Netherlands	GARTNER NEDERLAND BV	Management and admin services	215,368.20
Netherlands	HAGUE OFFICE INVESTMENT I - CBRE BV	Management and admin services	3,084,231.59
Netherlands	HOLLAND SYSTEMEN ELEKTRONISCHE BEVEILIGING	Security and safety equipment	53,141.94
Netherlands	ILIONX SOFTWARE SOLUTIONS BV	Management and admin services	37,352.19
Netherlands	INFOR (VEENENDAAL) BV	Engineering and research services	85,089.40
Netherlands	ISS NEDERLAND B.V ISS CLEANING SERVICES	Industrial cleaning services	248,665.96
Netherlands	JSB NEDERLAND (JOINT ANALYTICAL SYSTEMS BEN	•	173,602.99
Netherlands	KOERS GROEP B. V.	Editorial, design, graphic services	45,690.73
Netherlands	MAISON VAN DEN BOER	Travel, food and lodging	
		, , , , , , , , , , , , , , , , , , , ,	49,092.85
Netherlands	NETWORK INNOVATIONS(2CONNECT-SATELLITE CO	•	35,218.78
Netherlands	QUINTIQ APPLICATIONS BV	Engineering and research services	79,929.15
Netherlands	RICOH NEDERLAND BV	Management and admin services	200,688.04
Netherlands	SCHOONDERBEEK INSTALLATIE BV	Building and maintenance services	92,849.52
Netherlands	SPECIAL CONTINGENCY RISKS LIMITED	Financial and insurance services	85,378.87
Netherlands	STANLEY SECURITY BV	Security and safety equipment	99,374.72
Netherlands	STEDIN NETBEHEER B. V. (ENECO MDDS B. V.)	Public sector related services	58,697.97
Netherlands	TELINDUS-ISIT BV	Industrial manufacturing services	32,361.26
Netherlands	UNIT4 BUSINESS SOFTWARE B.V	IT and communications equipment	2,088,443.97
Netherlands	WORLD FORUM - HOSTING THE WORLD (GL EVENTS		318,890.07
Netherlands	WORLD FORUM - HOSTING THE WORLD (GLEVENTS		
	•		125,307.36
Spain	GCON4 SPAIN S.L.	IT and communications equipment	46,104.59
Switzerland	INTERNATIONAL LABOUR OFFICE - GENEVA	Management and admin services	98,797.23
Switzerland	UNITED NATIONS INTERNATIONAL COMPUTING CEN		98,768.41
Syrian Arab Republic	AL-ZEIN COMPANY TRADING & BUILDING	Building and maintenance services	192,102.45
United Kingdom of Great Britain and Northern I	reDSTL (MINISTRY OF DEFENSE - UK)	Healthcare services	48,025.61
United Kingdom of Great Britain and Northern I	reTITAN AIRWAYS LTD	Transportation, storage, mail services	75,291.66
United States of America	UNITED NATIONS DEPARTMENT OF SAFETY & SECU	Public order and security services	40,021.34
PAHO			
Argentina	Unspecified	Engineering and research services	32,103.47
Argentina	Unspecified	Financial and insurance services	1,511.30
Argentina	Unspecified	Industrial cleaning services	41,810.50
~	·	Ţ.	
Argentina	Unspecified	Management and admin services	33,342.62
Argentina	Unspecified	Office equipment	9,465.93
Argentina	Unspecified	Pharmaceuticals, contraceptives, vaccines	696,608.65
Argentina	Unspecified	Published products	597,285.65
Argentina	Unspecified	Transportation, storage, mail services	143,852.47
Austria	Unspecified	Pharmaceuticals, contraceptives, vaccines	56,850.00
Austria	Unspecified	Transportation, storage, mail services	3,745.40
Barbados	Unspecified	Electrical systems components	34,600.00
Barbados	Unspecified	Engineering and research services	40,320.00
Barbados	Unspecified	Financial instruments products	48,343.09
Barbados	Unspecified	Healthcare services	32,753.03
Barbados	Unspecified	Public order and security services	
	•	•	104,791.50
Barbados	Unspecified	Public sector related services	76,675.00
Barbados	Unspecified	Transportation, storage, mail services	3,200.00
Barbados	Unspecified	Travel, food and lodging	130,057.00
Belgium	Unspecified	Financial and insurance services	66,578.30
Belgium	Unspecified	Pharmaceuticals, contraceptives, vaccines	143,542,375.90
Belgium	Unspecified	Transportation, storage, mail services	2,018,778.20
Belize	Unspecified	Electrical systems components	35,773.50
Belize	Unspecified	Transportation, storage, mail services	375.00
Bolivia (Plurinational State of)	Unspecified	Engineering and research services	54,525.14
Bolivia (Plurinational State of)	Unspecified	Management and admin services	112,177.20
Brazil	Unspecified		114,507.99
Brazil	Unspecified	Building and maintenance services	
	·	Editorial, design, graphic services	1,146,990.14
Brazil	Unspecified	Education and training services	311,661.05
Brazil	Unspecified	Engineering and research services	162,343.82
Brazil	Unspecified	Financial and insurance services	155,830.36
Brazil	Unspecified	Healthcare services	1,396,919.82
Brazil	Unspecified	Industrial cleaning services	179,957.58
Brazil	Unspecified	IT and communications equipment	104,033.06
Brazil	Unspecified	Management and admin services	143,151.39
Brazil	Unspecified	Musical instruments and arts and crafts	77,114.66
Brazil	Unspecified	Office equipment	82,871.53
Brazil	Unspecified	Paper materials and products	56,620.81
Brazil	Unspecified	Pharmaceuticals, contraceptives, vaccines	3,930,897.44
	Unspecified		
Brazil	·	Published products	35,537.40
Brazil	Unspecified	Transportation, storage, mail services	81,481.25
Brazil	Unspecified	Travel, food and lodging	3,000,462.20
Canada	Unspecified	Financial and insurance services	12,973.00
Canada	Unspecified	Management and admin services	40,271.00
Canada	Unspecified	Pharmaceuticals, contraceptives, vaccines	930,026.90
Canada	Unspecified	Transportation, storage, mail services	44,019.00
Chile	Unspecified	Engineering and research services	2,853.44
Chile	Unspecified	Financial and insurance services	260.00
Chile	Unspecified	Healthcare services	49,155.15
	,		
Chile	Unspecified	IT and communications equipment	31,294.50
Chile	Unspecified	Material handling machinery	35,100.00
Chile	Unspecified	Transportation, storage, mail services	4,160.00
Chile	Unspecified	Travel, food and lodging	177,183.43



Location of supplier PAHO continued	Supplier name	Category description	PO value (USD)
China	Unspecified	Financial and insurance services	50.00
China	Unspecified	Pharmaceuticals, contraceptives, vaccines	35,145.00
China	Unspecified	Transportation, storage, mail services	6,200.00
Colombia	•		
Colombia	Unspecified	Financial instruments products	335,662.95
Colombia	Unspecified	Management and admin services	7,767,205.07
	Unspecified	Pharmaceuticals, contraceptives, vaccines	1,221,500.36
Colombia	Unspecified	Published products	38,796.00
Colombia	Unspecified	Transportation, storage, mail services	131,726.50
Colombia	Unspecified	Travel, food and lodging	350,128.97
Costa Rica	Unspecified	Engineering and research services	133,856.55
Costa Rica	Unspecified	Financial instruments products	104,803.94
Costa Rica	Unspecified	Pharmaceuticals, contraceptives, vaccines	101,750.00
Costa Rica	Unspecified	Transportation, storage, mail services	2,035.00
Cuba	Unspecified	Education and training services	50,000.00
Cuba	Unspecified	Financial and insurance services	464.74
Cuba	Unspecified	Financial instruments products	44,200.00
Cuba	Unspecified	Furniture	39,750.00
Cuba	Unspecified	Material handling machinery	350.00
Cuba	•	g ,	
	Unspecified	Office equipment	39,948.75
Cuba	Unspecified	Transportation, storage, mail services	17,325.00
Cuba	Unspecified	Travel, food and lodging	41,170.00
Denmark	Unspecified	Financial and insurance services	5,380.12
Denmark	Unspecified	Material handling machinery	424,662.40
Denmark	Unspecified	Office equipment	302,901.09
Denmark	Unspecified	Pharmaceuticals, contraceptives, vaccines	4,394,775.00
Denmark	Unspecified	Transportation, storage, mail services	467,999.21
Dominica	Unspecified	Building and maintenance services	50,831.61
Dominican Republic	Unspecified	Building and maintenance services	234.87
•	·	· ·	50,000.00
Dominican Republic	Unspecified	Education and training services	
Dominican Republic	Unspecified	Engineering and research services	326.21
Dominican Republic	Unspecified	Financial instruments products	30,084.88
Dominican Republic	Unspecified	IT and communications equipment	47,439.75
Dominican Republic	Unspecified	Travel, food and lodging	37,751.76
Ecuador	Unspecified	Building and maintenance services	209,899.48
Ecuador	Unspecified	Editorial, design, graphic services	31,803.61
Ecuador	Unspecified	Financial instruments products	138,980.96
Ecuador	Unspecified	Healthcare services	76,721.56
Ecuador	·		66,450.00
	Unspecified	Medical equipment	
Ecuador	Unspecified	Pharmaceuticals, contraceptives, vaccines	66,600.01
Ecuador	Unspecified	Transportation, storage, mail services	30,780.00
El Salvador	Unspecified	Office equipment	35,373.44
Finland	Unspecified	Financial and insurance services	1,774.50
Finland	Unspecified	Medical equipment	67,437.55
Finland	Unspecified	Office equipment	4,405.89
Finland	Unspecified	Transportation, storage, mail services	131,479.97
France	Unspecified	Building and maintenance services	6,840.00
France	Unspecified	Chemicals	160,237.00
	•		
France	Unspecified	Financial and insurance services	259,225.27
France	Unspecified	Healthcare services	1,627,934.00
France	Unspecified	IT and communications equipment	227,630.00
France	Unspecified	Laboratory and testing equipment	29,940.00
France	Unspecified	Live plant and animal material	15,710,433.82
France	Unspecified	Pharmaceuticals, contraceptives, vaccines	84,149,665.10
France	Unspecified	Transportation, storage, mail services	2,599,757.22
Germany	Unspecified	Chemicals	46,200.00
Germany	Unspecified	Financial and insurance services	7,164.65
Germany	Unspecified	Laboratory and testing equipment	42,277.35
Germany	Unspecified	Medical equipment	1,447,618.80
Germany	•		4,227.74
	Unspecified	Office equipment	
Germany	Unspecified	Transportation, storage, mail services	354,085.77
Guatemala	Unspecified	Apparel, luggage and personal care	39,189.87
Guatemala	Unspecified	Chemicals	298,859.13
Guatemala	Unspecified	Editorial, design, graphic services	45,895.79
Guatemala	Unspecified	Medical equipment	294,308.79
Guatemala	Unspecified	Security and safety equipment	33,877.72
Guatemala	Unspecified	Transportation, storage, mail services	80,886.54
Guyana	Unspecified	Motor vehicles and parts	51,574.25
Haiti	Unspecified	Cleaning equipment	30,213.59
Haiti	Unspecified	Editorial, design, graphic services	121,625.00
Haiti	Unspecified	Management and admin services	165,000.00
Haiti	Unspecified	Medical equipment	105,928.11
Haiti	Unspecified	Public order and security services	357,500.00
Haiti	Unspecified	Transportation, storage, mail services	62,750.00
Honduras	Unspecified	Building and maintenance services	82,140.00
Honduras	Unspecified	Editorial, design, graphic services	32,522.82
Honduras	Unspecified	Financial and insurance services	900.72
	•		
Honduras	Unspecified	IT and communications equipment	227,053.77
Honduras	Unspecified	Live plant and animal material	78,662.88
Honduras	Unspecified	Management and admin services	142,853.21
Honduras	Unspecified	Office equipment	38,600.66
Honduras	Unspecified	Pharmaceuticals, contraceptives, vaccines	31,466.22
Honduras	Unspecified	Power generation machinery	46,408.44
Honduras	Unspecified	Transportation, storage, mail services	4,503.60
India	Unspecified	Financial and insurance services	617,214.53
	O. Option of	anoidi dila insulanoo soi viocs	017,214.00



Location of supplier PAHO continued	Supplier name	Category description	PO value (USD)
	Unspecified	Pharmaceuticals, contraceptives, vaccines	102,455,409.63
	Unspecified	Transportation, storage, mail services	6,789,115.40
	Unspecified	Financial and insurance services	1,398.27
	Unspecified	Pharmaceuticals, contraceptives, vaccines	759,108.00
	Unspecified	Transportation, storage, mail services	213,673.00
	Unspecified	Chemicals	339,547.04
	Unspecified	Transportation, storage, mail services	7,033.18
	Unspecified	Financial and insurance services	25.00
•	Unspecified		184,700.00
·	·	Pharmaceuticals, contraceptives, vaccines	
Italy	Unspecified	Transportation, storage, mail services	5,000.00
	Unspecified	Building and maintenance services	167,315.00
	Unspecified	Engineering and research services	1,021.90
	Unspecified	Travel, food and lodging	45,956.03
Luxembourg	Unspecified	Financial and insurance services	837.68
Luxembourg	Unspecified	Material handling machinery	335,666.18
Luxembourg	Unspecified	Office equipment	33,578.01
Luxembourg	Unspecified	Transportation, storage, mail services	37,025.12
Mexico	Unspecified	Chemicals	185,639.00
	Unspecified	Engineering and research services	74,349.80
	Unspecified	Financial and insurance services	755.55
	Unspecified	Financial instruments products	63,486.24
	Unspecified	Management and admin services	184,855.44
	Unspecified	Published products	290,860.32
	•	·	
	Unspecified	Transportation, storage, mail services	4,658.07
	Unspecified	Chemicals	5,018.40
	Unspecified	Financial and insurance services	272,478.45
	Unspecified	IT and communications equipment	54,900.00
	Unspecified	Laboratory and testing equipment	103,757.03
	Unspecified	Medical equipment	26,300.00
Netherlands	Unspecified	Pharmaceuticals, contraceptives, vaccines	78,924,281.03
Netherlands	Unspecified	Transportation, storage, mail services	1,148,949.24
Norway	Unspecified	Financial and insurance services	532.00
Norway	Unspecified	Medical equipment	119,034.00
·	Unspecified	Transportation, storage, mail services	13,868.00
•	Unspecified	Financial and insurance services	33,138.12
	Unspecified	Financial instruments products	45,700.00
	Unspecified	Motor vehicles and parts	44,500.00
	Unspecified	Pharmaceuticals, contraceptives, vaccines	4,199,602.65
	•	• •	
	Unspecified	Security and safety equipment	61,335.00
	Unspecified	Transportation, storage, mail services	148,393.92
	Unspecified	Travel, food and lodging	75,886.80
	Unspecified	Travel, food and lodging	47,461.00
Peru	Unspecified	Domestic appliances and electronics	607.75
Peru	Unspecified	Electrical systems components	67,443.69
Peru	Unspecified	Financial instruments products	101,864.31
Peru	Unspecified	Healthcare services	126,947.79
Peru	Unspecified	IT and communications equipment	189.94
Peru	Unspecified	Management and admin services	33,384.00
	Unspecified	Power generation machinery	32,440.39
	Unspecified	Travel, food and lodging	186,045.39
Puerto Rico	Unspecified	Management and admin services	15,684.93
Puerto Rico	Unspecified	Travel, food and lodging	61,758.00
	Unspecified		,
		Financial and insurance services	818.22
	Unspecified	Medical equipment	349,083.34
	Unspecified	Transportation, storage, mail services	73,191.43
	Unspecified	Chemicals	42,192.50
Republic of Korea	Unspecified	Financial and insurance services	39,393.79
Republic of Korea	Unspecified	Pharmaceuticals, contraceptives, vaccines	91,064,330.00
·	Unspecified	Transportation, storage, mail services	3,154,489.63
South Africa	Unspecified	Management and admin services	53,118.56
Spain	Unspecified	Education and training services	40,676.75
Spain	Unspecified	Financial and insurance services	190.00
	Unspecified	Motor vehicles and parts	2,012,846.07
·	Unspecified	Office equipment	178,637.47
•	Unspecified	Published products	139,229.50
	Unspecified	Transportation, storage, mail services	118,077.60
•	Unspecified	Engineering and research services	801,062.00
	Unspecified	Financial and insurance services	20,944.48
	Unspecified	Live plant and animal material	1,161,311.12
	·	·	
	Unspecified	Management and admin services	30,472.20
	Unspecified	Pharmaceuticals, contraceptives, vaccines	3,150,000.00
Switzerland	Unspecified	Transportation, storage, mail services	100,763.20
-	Unspecified	Travel, food and lodging	128,970.97
	Unspecified	Financial and insurance services	4,882.88
United Arab Emirates	Unspecified	Medical equipment	1,654,261.66
United Arab Emirates	Unspecified	Transportation, storage, mail services	1,036,125.51
United Kingdom of Great Britain and Northern In	Unspecified	Engineering and research services	74,079.36
United Kingdom of Great Britain and Northern In	·	Financial and insurance services	1,524.75
United Kingdom of Great Britain and Northern In		Laboratory and testing equipment	66,800.00
United Kingdom of Great Britain and Northern Ire	·	Material handling machinery	200,480.82
United Kingdom of Great Britain and Northern In		Office equipment	16,123.43
	·	Transportation, storage, mail services	12,846.25
United Kingdom of Great Britain and Northern In			
	Unspecified	Building and maintenance services	4,931,864.79
United States of America	Unspecified	Chemicals	436,942.00



Location of supplier	Supplier name	Category description	PO value (USD)
PAHO continued	l lean asificad	Editorial design annulus comitaes	470 400 00
United States of America	Unspecified	Editorial, design, graphic services	178,489.00
United States of America	Unspecified	Education and training services	167,205.00
United States of America United States of America	Unspecified	Engineering and research services	8,836,303.18
United States of America	Unspecified Unspecified	Financial and insurance services Financial instruments products	217,549.26 98,999.00
United States of America	Unspecified	Healthcare services	1,137,585.17
United States of America	Unspecified	IT and communications equipment	162,460.84
United States of America	Unspecified	Laboratory and testing equipment	409,594.40
United States of America	Unspecified	Live plant and animal material	3,759,600.00
United States of America	Unspecified	Management and admin services	4,150,060.67
United States of America	Unspecified	Material handling machinery	28,243.84
United States of America	Unspecified	Medical equipment	47,700.00
United States of America	Unspecified	Musical instruments and arts and crafts	1,210,443.57
United States of America	Unspecified	Office equipment	10,528.82
United States of America	Unspecified	Pharmaceuticals, contraceptives, vaccines	105,646,294.42
United States of America	Unspecified	Politics and civic affairs services	271,200.00
United States of America	Unspecified	Public sector related services	533,000.00
United States of America	Unspecified	Published products	92,578.90
United States of America	Unspecified	Security and safety equipment	658,259.00
United States of America	Unspecified	Sports and recreational equipment	59,062.73
United States of America	Unspecified	Transportation, storage, mail services	2,024,732.82
United States of America	Unspecified	Travel, food and lodging	432,634.26
	•	9 9	
Uruguay	Unspecified Unspecified	Financial and insurance services Financial instruments products	300.00 36,556.55
Uruguay	Unspecified	·	248,603.56
Uruguay Uruguay	Unspecified	Pharmaceuticals, contraceptives, vaccines Transportation, storage, mail services	3,528.28
UN-ICTY/MICT	опоробной	Transportation, Storage, mail Services	3,020.20
Canada	Viva Voce Reporting Ltd.	Editorial, design, graphic services	315,564.36
Denmark	DanOffice Aps (Denmark)	IT and communications equipment	94,970.00
Israel	Onset Systems Engineering Ltd	Printing, photo and AV equipment	136,366.95
Kenya	VICTORIA FURNITURES LIMITED	Furniture	263,475.00
Netherlands	AEG POWER SOLUTIONS B.V.	Electrical systems components	54,652.75
Netherlands	AmainSolutions BV		44,869.62
Netherlands	AmainSolutions BV AmainSolutions BV	Engineering and research services Management and admin services	38,929.76
Netherlands		=	
Netherlands	Chubb Fire & Security B.V.	Building and maintenance services	32,919.96
	De Lage Landen Vendorlease B.V. Dimension Data Communications Neder	Engineering and research services	405,920.73 39,202.76
Netherlands Netherlands	Gom Schoonhouden BV	Management and admin services	513,557.61
Netherlands		Industrial cleaning services Public sector related services	
Netherlands	MAIN Energie B.V. MERCEDES-BENZ DEN HAAG	Motor vehicles and parts	349,662.40 69,791.43
Netherlands	Microfix NV	•	
Netherlands	MINISTRY OF JUSTICE OF THE NETHERLANDS	Engineering and research services	51,020.41 1,726,124.44
Netherlands	OPCW - PREPCOM	Public order and security services	257,523.12
Netherlands	OPCW - PREPCOM	Management and admin services	
Netherlands	OPCW - PREPCOM	Politics and civic affairs services	69,922.31 70,234.08
Netherlands	PP Trophy Fund	Transportation, storage, mail services Management and admin services	2,832,090.69
Netherlands	Ricoh Nederland by	•	71,509.30
Netherlands	TaalTaal B.V.	Engineering and research services Education and training services	41,369.05
Netherlands	Technisch Buro Kaptein b.v.	Distribution equipment	42,139.06
Netherlands	Tele2 Nederland B.V	Engineering and research services	51,451.25
Netherlands	Tele2 Nederland B.V	Public sector related services	74,414.59
Netherlands	Telindus BV	Engineering and research services	324,439.44
Netherlands	Veolia Nederland BV	Building and maintenance services	33,975.08
Netherlands	VODAFONE LIBERTEL N.V.	Public sector related services	77,513.00
Netherlands			38,183.32
Rwanda	ZyLAB Distribution BV Africa Medical Supplier Ltd	Engineering and research services	39,670.00
Rwanda		Industrial manufacturing services	66,000.00
Rwanda	BLOCKED-MARC KABANDANA MTN PWANDACELL LTD	Management and admin services Engineering and research services	
Rwanda	MTN RWANDACELL LTD OTHIR COMPANY LTD	Building and maintenance services	46,905.54 44,415.14
Rwanda		ŭ	
Serbia	OTHIR COMPANY LTD UNDP-SERBIA	Industrial cleaning services Management and admin services	43,402.13 38,546.99
United Kingdom of Great Britain and Northern In		Security and safety equipment	62,299.85
United Kingdom of Great Britain and Northern In		Engineering and research services	39,700.00
<u> </u>	THOMSON REUTERS (PROFESSIONAL) LTD.	Published products	60,350.82
United Republic of Tanzania	ARUSHA INTERNATIONAL CONFERENCE CENTRE	Management and admin services	364,459.00
United Republic of Tanzania	Funguka Complex Ltd	Building and maintenance services	36,914.42
United Republic of Tanzania	Habari Node Limited	Engineering and research services	95,500.02
United Republic of Tanzania	JANDU PLUMBERS LIMITED	Building and maintenance services	398,994.38
United Republic of Tanzania	JOSHI IMPEX LTD	Office equipment	33,952.68
United Republic of Tanzania	MASU INTERTRADE LIMITED	Industrial cleaning services	87,400.28
United Republic of Tanzania	Mecky Shirima	Food and beverage products	47,004.99
United Republic of Tanzania	MOLLEL ELECTRICAL CONTRACTORS LTD	Building and maintenance services	47,300.55
United Republic of Tanzania	NAZARETH'S IMPORTS AND EXPORTS LTD	•	30,000.00
United Republic of Tanzania United Republic of Tanzania		Transportation, storage, mail services Public sector related services	33,387.53
•	New Life Trading Company (T) Limite STARTEL TANZANIA LIMITED		76,288.00
United Republic of Tanzania	TANZANIA ELECTRIC SUPPLY COMPANY	Engineering and research services Public sector related services	
United Republic of Tanzania			178,164.25
United Republic of Tanzania	TOTAL TANZANIA LTD	Fuels and lubricants etc.	178,380.42
United States of America	ASTROPHYSICS INC.	Security and safety equipment	112,404.00
United States of America	International Business Machines Cor	Engineering and research services	63,020.70
	Lenovo, Inc.	IT and communications equipment	64,995.00
United States of America	March Inc	Financial and incurrence condition	
United States of America	Marsh Inc.	Financial and insurance services	70,601.00
	Marsh Inc. Afghan Australian Research and	Financial and insurance services Management and admin services	70,601.00 186,640.00



Location of supplier UN WOMEN continued	Supplier name	Category description	PO value (USD)
Afghanistan	ARIANA TV NETWORK	Editorial, design, graphic services	29,500.00
Afghanistan	ARIANA TV NETWORK	Financial and insurance services	500.00
Afghanistan	BURAQ International Logistic Service	Fuels and lubricants etc.	58,800.00
Afghanistan	DNATA	Transportation, storage, mail services	32,500.00
Afghanistan	HAJI AHMAD HUSSAIN MSP	Financial and insurance services	5.00
Afghanistan	HAJI AHMAD HUSSAIN MSP	Management and admin services	32,697.00
Afghanistan	Khat Media Consulting Services	Financial and insurance services	10.00
Afghanistan	Khat Media Consulting Services	Travel, food and lodging	77,265.00
Afghanistan	LAPIS	Editorial, design, graphic services	54,994.70
Afghanistan	LOCAL CONSULTANT TECHNICAL	Management and admin services	84,000.00
Afghanistan	NATIONAL FUEL CORPORATION LTD	Fuels and lubricants etc.	35,280.00
Afghanistan	SAMUEL HALL CONSULTING	Financial and insurance services	15.00
Afghanistan	SAMUEL HALL CONSULTING	Management and admin services	43,280.00
Afghanistan Afghanistan	Sky Travel & Tours TELECOM DEVELOPMENT COMPANY AFGHANISTAN	Transportation, storage, mail services	36,480.00 42,031.56
Afghanistan	United Nations Assistance Mission in Afg	Management and admin services	618,899.92
Afghanistan	UNITED NATIONS DEVELOPMENT FUND FOR WOME		9,224.58
Afghanistan	UNITED NATIONS DEVELOPMENT FUND FOR WOME		24,500.08
Afghanistan	UNITED NATIONS OFFICE for PROJECT SERVIC	Engineering and research services	35,131.56
Albania	Drejtoria e Sherbimit te Trupit Diplomat	Structures, construction components	33,081.36
Albania	QZHK sot per te ardhmen	Management and admin services	37,263.95
Algeria	Centre de Recherche en anthropologie	Management and admin services	46,084.05
Algeria	IRISCO Ingenierie sociale et	Management and admin services	82,285.40
Arab countries	ALKANAR CONTRACTING COMPANY	Public sector related services	374,500.00
Arab countries	LOCAL CONSULTANT TECHNICAL	Management and admin services	288,237.50
Argentina	LOCAL CONSULTANT TECHNICAL	Management and admin services	45,600.00
Australia	HEATHER LYNN BROWN	Management and admin services	85,000.00
Australia	INT'L CONSULTANT SUPPORT	Management and admin services	174,700.00
Australia	INT'L CONSULTANT TECHNICAL	Management and admin services	329,252.48
Australia	LAW & DEVELOPMENT PARTNERS PTY LTD.	Management and admin services	32,638.60
Australia	UNIVERSITY OF SOUTH AUSTRALIA	Management and admin services	52,731.40
Bangladesh	INT'L CONSULTANT TECHNICAL	Management and admin services	180,400.00
Bangladesh	MUNAWAR SHAFIQUE	Management and admin services	150,379.18
Bangladesh	The Hunger Project-Bangladesh	Travel, food and lodging	46,126.32
Bangladesh	TRAVEL	Travel, food and lodging	200.00
Barbados	SLAM CITY PRODUCTIONS INC.	Management and admin services	47,000.00
Belgium	SEARCH FOR COMMON GROUND ASBL	Management and admin services	80,919.00
Benin	INT'L CONSULTANT TECHNICAL	Management and admin services	132,000.00
Benin	TRAVEL	Transportation, storage, mail services	3,113.64
Bolivia (Plurinational State of)	INT'L CONSULTANT TECHNICAL	Management and admin services	122,000.00
Bolivia (Plurinational State of)	UNDP REPRESENTATIVE IN BOLIVIA	Motor vehicles and parts	39,000.00
Botswana	LOCAL CONSULTANT TECHNICAL	Management and admin services	33,537.24
Brazil Brazil	CRITICAL MASS COMUNICACAO DIGITAL IN PRESS OFICINA ASSESSORIA DE	Editorial, design, graphic services Management and admin services	44,947.30
Brazil	INT'L CONSULTANT TECHNICAL	Management and admin services	87,746.65 31,500.00
Brazil	LOCAL CONSULTANT TECHNICAL	Management and admin services	39,767.52
Brazil	PEDRA DA GAVEA PRODUCOES DE VIDEOS E	Editorial, design, graphic services	45,084.12
Brazil	UNDP BRAZIL	Management and admin services	92,812.63
Burundi	UNICEF BURUNDI	Management and admin services	83,005.75
Cambodia	INT'L CONSULTANT TECHNICAL	Management and admin services	38,500.00
Cambodia	UNOPS CAMBODIA (USD) ACCOUNT	Management and admin services	47,664.00
Cameroon	CAISSE NATIONALE DE PREVOYANCE SOCIALE	Building and maintenance services	41,479.58
Cameroon	EXPRESS UNION	Financial and insurance services	36,890.99
Cameroon	EXPRESS UNION	Management and admin services	45,267.67
Cameroon	INT'L CONSULTANT SUPPORT	Management and admin services	11,000.00
Cameroon	INT'L CONSULTANT TECHNICAL	Management and admin services	84,205.00
Canada	GOSS GILROY INC	Management and admin services	78,992.00
Canada	INT'L CONSULTANT SUPPORT	Management and admin services	33,000.00
Canada	INT'L CONSULTANT TECHNICAL	Management and admin services	274,366.20
Canada	LOCAL CONSULTANT TECHNICAL	Management and admin services	48,000.00
Canada	LOWE-MARTIN COMPANY INC.	Editorial, design, graphic services	34,082.00
Canada	NETWORKED INTELLIGENCE FOR DEVELOPMENT	Management and admin services	47,520.00
Canada	TRAVEL	Travel, food and lodging	2,636.00
Central African Republic	CFAO MOTORS RCA	Motor vehicles and parts	93,912.80
China	BEIJING HOUSING SERVICE CORPORATION FOR	Management and admin services	91,852.71
Colombia	AVIATUR S.A.	Editorial, design, graphic services	57,179.52
Colombia	AVIATUR S.A.	Transportation, storage, mail services	156,937.40
Colombia	AVIATUR S.A.	Travel, food and lodging	142,925.52
Colombia	CASA EDITORIAL EL TIEMPO S.A.	Editorial, design, graphic services	73,156.20
Colombia	CENTRO DE ESTUDIOS REGIONALES CAFETEROS	Management and admin services	30,471.00
Colombia Colombia	CENTRO NACIONAL DE CONSULTORIA S.A. CONSORCIO ECHO CARACOLA	Management and admin services	47,780.82 246,148,51
		Management and admin services	246,148.51
Colombia Colombia	FIDUCIARIA BOGOTA SA FUNDACION SOCIAL COLOMBIANA CEDAVIDA	Management and admin services Management and admin services	181,992.48 34,742.42
Colombia	LOCAL CONSULTANT SUPPORT	Management and admin services	38,811.07
Colombia	LOCAL CONSULTANT SUPPORT LOCAL CONSULTANT TECHNICAL	Management and admin services Management and admin services	38,910.50
Colombia	MAXIMIZAR EQUIPO CONSULTOR LTDA	Management and admin services	44,893.95
Costa Rica	HOTELERA BONANZA, S.A.	Travel, food and lodging	74,101.60
Cyprus	CAMP OPERATING GROUP LTD	Management and admin services	135,420.00
Czechia	Pulsar Expo s.r.o.	Motor vehicles and parts	34,800.00
Czechia	SVOS, SPOL. S R.O	Motor vehicles and parts	100,023.35
Czechia	SVOS, SPOL. S R.O	Transportation, storage, mail services	9,766.45
Democratic Republic of the Congo	BEATRICE HOTEL	Travel, food and lodging	34,400.00
Democratic Republic of the Congo	CREATECH SARL	Building and maintenance services	11,071.85
-			



Location of supplier UN WOMEN continued	Supplier name	Category description	PO value (USD)
Democratic Republic of the Congo	CREATECH SARL	Public order and security services	88,574.80
Denmark	DAN OFFICE APS	IT and communications equipment	100,311.98
Denmark	DANOFFICE IT	Domestic appliances and electronics	2,930.00
Denmark	DANOFFICE IT	Financial and insurance services	368.00
Denmark	DANOFFICE IT	IT and communications equipment	163,206.25
Denmark	DANOFFICE IT	Office equipment	520.00
Denmark	DANOFFICE IT	Printing, photo and AV equipment	10,719.00
Denmark	DANOFFICE IT	Transportation, storage, mail services	10,232.00
Denmark	Franklincovey Danmark	Education and training services	182,260.00
Denmark	INT'L CONSULTANT SUPPORT	Management and admin services	71,775.00
Denmark	PHOENIX DESIGN AID A/S	Editorial, design, graphic services	36,192.00
Denmark	PHOENIX DESIGN AID A/S	Transportation, storage, mail services	1,768.00
Denmark	UNOPS	Financial and insurance services	347,786.00
Denmark	UNOPS	Motor vehicles and parts	130,443.36
Ecuador	XIMENA ALEXANDRA OLIVO AVEIGA	Politics and civic affairs services	4,188.80
Ecuador	XIMENA ALEXANDRA OLIVO AVEIGA	Power generation machinery	29,920.00
Egypt	AMERICAN EXPRESS OF FOURT LTD	Management and admin services	43,186.10
Egypt	AMERICAN EXPRESS OF EGYPT LTD	Management and admin services	3,473.61
Egypt	AMERICAN EXPRESS OF EGYPT LTD	Transportation, storage, mail services	15,668.95
Egypt	AMERICAN EXPRESS OF EGYPT LTD	Travel, food and lodging	53,417.68
Egypt	AMR MOHAMED TAMOUM MOHAMED SALEM	Management and admin services	38,250.00
Egypt	AXEER STUDIO	Editorial, design, graphic services	251,853.90
Egypt	COMTEC FOR IMPORT AND EXPORT CREMEDIA	Security and safety equipment	120,476.59 52,454.44
Egypt	CUBES CONTRACTING	Editorial, design, graphic services Management and admin services	
Egypt	DDB EGYPT	ů .	49,564.11 50,305.12
Egypt	DEVELOPMENT ARABIC COMPANY FOR TECHNICAL	Editorial, design, graphic services Management and admin services	128,188.39
Egypt Egypt	FADY AMIR DOSS HANA & HIS PARTNER	Editorial, design, graphic services	71,555.21
Egypt	FORTUNE PROMOSEVEN	Editorial, design, graphic services	116,981.57
Egypt	GLOBAL CONSOLIDATED CONTRACTORS	Management and admin services	113,034.92
Egypt	INT'L CONSULTANT SUPPORT	Management and admin services	30,187.50
Egypt	LOCAL CONSULTANT SUPPORT	Management and admin services	3,852.65
Egypt	LOCAL CONSULTANT TECHNICAL	Management and admin services	66,372.30
Egypt	MAGUED IBRAHIM OSMAN	Management and admin services	130,461.35
Egypt	MEMAC OGILVY AND MATHER EGYPT	Management and admin services	584,780.84
Egypt	MONA EISSA ISMAIL ELAYOUTY	Management and admin services	144,000.00
Egypt	Outofzbox	Management and admin services	40,000.00
Egypt	THE EGYPTIAN CENTER FOR PUBLIC OPINION	Management and admin services	260,893.40
Egypt	TOYOTA EGYPT (S.A.E)	Motor vehicles and parts	39,300.00
Egypt	WOJOOD FILMS	Management and admin services	114,561.00
Ethiopia	INT'L CONSULTANT SUPPORT	Management and admin services	122,400.00
Ethiopia	INT'L CONSULTANT TECHNICAL	Management and admin services	45,675.00
Fiji	CORAL SURF RESORT LTD.	Management and admin services	48,828.36
Fiji	Fiji Womens Rights Movement	Financial and insurance services	40,000.00
Fiji	INT'L CONSULTANT TECHNICAL	Management and admin services	161,700.00
Fiji	KADAVU HOLDINGS LTD	Management and admin services	208,501.30
Fiji	PACIFIC FEEDS LIMITED	Financial and insurance services	167,044.93
Fiji	R.C.MANUBHAI & CO. LTD	Sports and recreational equipment	77,959.52
Fiji	Sofitel Fiji Resort and Spa	Management and admin services	16,310.73
Fiji	Sofitel Fiji Resort and Spa	Travel, food and lodging	65,243.41
Fiji	SOUTH PACIFIC FERTILIZERS LIMITED	Sports and recreational equipment	54,135.88
Fiji	Tanoa International Hotel	Management and admin services	16,076.56
Fiji	Tanoa International Hotel	Travel, food and lodging	15,604.78
Fiji	UNICEF	Management and admin services	38,158.67
France	Ernst & Young et Associés	Management and admin services	31,313.00
France	UNESCO	Education and training services	95,000.00
Georgia	Women's Information Center	Management and admin services	77,656.00
Germany	BMW AG	Motor vehicles and parts	36,855.08
Germany	INFORMATION MULTIMEDIA COMMUNICATION AG	Education and training services	165,140.66
Ghana	WEST AFRICA NETWORK FOR PEACE BUILDING	Management and admin services	33,725.00
Gibraltar	Toyota Gibraltar Stockholdings Ltd	Motor vehicles and parts	724,291.63
Gibraltar	Toyota Gibraltar Stockholdings Ltd	Public sector related services	21,668.40
Gibraltar	Toyota Gibraltar Stockholdings Ltd	Transportation, storage, mail services	255.55
Gibraltar	TOYOTA GIBRALTAR STOCKHOLDINGS LTD.	Motor vehicles and parts	37,891.55
Grenada	INT'L CONSULTANT TECHNICAL	Management and admin services	33,950.00
Guatemala Guatemala	Fundación CODESPA	Management and admin services	56,247.84
Guinea Bissau	LOCAL CONSULTANT TECHNICAL ERCANO SARL	Management and admin services Building and maintenance services	69,916.50 31,042.50
Haiti	HINOTO S. A.	Motor vehicles and parts	48,370.00
Haiti	INT'L CONSULTANT TECHNICAL	Management and admin services	81,000.00
Haiti		-	38,610.48
Haiti	JEAN LAVAUD LOCAL CONSULTANT TECHNICAL	Management and admin services Management and admin services	30,000.00
Haiti	MEDIACOM	Management and admin services	64,787.00
Iceland	INT'L CONSULTANT SUPPORT	Management and admin services	126,012.00
India	DATAMATICS GLOBAL SERVICES INC.	Management and admin services	1,378,140.00
India	Deloitte Touche Tohmatsu India LLP	Management and admin services	64,956.10
India	ERNST AND YOUNG LLP	Management and admin services	75,780.00
India	FRAMETRICS CONSULTING PVT LTD	Management and admin services	36,612.04
India	Gender at Work	Management and admin services	69,348.00
India	ICRA MANAGEMENT CONSULTING SRVICES LTD	Management and admin services	30,656.33
India	ICRA MANAGEMENT CONSULTING SRVICES LTD	Travel, food and lodging	7,468.68
India	KAARAK ENTERPRISE DEV SERVICES PVT LTD	Management and admin services	154,975.96
India	SAMBODHI RESEARCH&COMMUNICATIONS PVT LTE		127,558.74
India	SANTEK CONSULTANTS PRIVATE LIMITED	Management and admin services	17,989.26
		-	,



Location of supplier UN WOMEN continued	Supplier name	Category description	PO value (USD)
India	SOTC TRAVEL SERVICES PRIVATE LIMITED	Transportation, storage, mail services	199,319.23
India	SOTC TRAVEL SERVICES PRIVATE LIMITED	Travel, food and lodging	4,115.39
India	TRAVEL	Travel, food and lodging	62,800.19
India	WORLD HEALTH ORGANIZATION	Education and training services	31,620.00
India	WORLD HEALTH ORGANIZATION	Engineering and research services	1,326,036.00
Indonesia	PT BAYU BUANA	Travel, food and lodging	33,802.08
Indonesia	PT. SWADHARMA KERRY SATYA	Travel, food and lodging	62,294.33
Iraq	NAZAR TEX Company	Sports and recreational equipment	187,418.60
Iraq	NAZAR TEX Company	Transportation, storage, mail services	2,581.40
Ireland Israel	SRI EXECUTIVE SEARCH LTD INT'L CONSULTANT TECHNICAL	Management and admin services Management and admin services	180,000.00 56,000.00
Israel	LOCAL CONSULTANT TECHNICAL	Management and admin services	40,500.00
Israel	UNITED NATIONS OFFICE FOR PROJECT	Management and admin services	57,886.17
Italy	CESPI CENTRO STUDI DI POLITICA	Management and admin services	39,585.99
Italy	INT'L CONSULTANT TECHNICAL	Management and admin services	70,000.00
Italy	Lattanzio Advisory SPA	Management and admin services	41,591.00
Italy	LATTANZIO ADVISORY SPA	Management and admin services	94,460.00
Jamaica	LOCAL CONSULTANT TECHNICAL	Management and admin services	86,600.00
Jamaica	SURREY HOTEL MANAGEMENT LTD	Travel, food and lodging	40,012.27
Japan	EVENT RANGERS,INC.	Travel, food and lodging	62,417.44
Japan	LOCAL CONSULTANT SUPPORT	Management and admin services	48,285.00
Japan	LOCAL CONSULTANT TECHNICAL	Management and admin services	180,492.00
Jordan	AGENCY FOR TECHNICAL COOPERATION AND	Management and admin services	632,974.00
Jordan	AHED ZAKI ASIR	Management and admin services	39,547.96
Jordan	AL-HAYAT CENTER FOR CIVIL SOCIETY	Management and admin services	98,897.87
Jordan	ARAB RENAISSANCE FOR DEMOC. AND DEVEL.	Management and admin services	227,492.00
Jordan	ASK FOR HUMAN CAPACITY BUILDING	Management and admin services	57,768.00
Jordan	AYA FOR CONSULTANCY AND	Management and admin services	417,725.00
Jordan	G4S SECURE SOLUTIONS INT. JORDAN	Public order and security services	37,288.13
Jordan Jordan	INJAZ FOR THE CREATION OF ECONOMIC INT'L CONSULTANT TECHNICAL	Education and training services Management and admin services	121,520.60
Jordan	JORDAN EDUCATION FOR EMPLOYMENT	Education and training services	117,952.00 189,990.00
Jordan	KAZEM SHARAF TRADING CO.	Sports and recreational equipment	37,537.91
Jordan	LOCAL CONSULTANT TECHNICAL	Management and admin services	93,267.84
Jordan	PLAZA HOLIDAYS	Editorial, design, graphic services	9,542.57
Jordan	PLAZA HOLIDAYS	Management and admin services	8,464.41
Jordan	PLAZA HOLIDAYS	Politics and civic affairs services	2,740.44
Jordan	PLAZA HOLIDAYS	Transportation, storage, mail services	105,776.20
Jordan	PLAZA HOLIDAYS	Travel, food and lodging	152,833.28
Jordan	SEAGULLS OUT OF HOME	Editorial, design, graphic services	61,958.42
Jordan	Stars Orbit Consultants and Management	Financial and insurance services	3,204.00
Kenya	AMIRAN KENYA LTD	Education and training services	27,631.14
Kenya	AMIRAN KENYA LTD	Engineering and research services	64,473.15
Kenya	DIANI REEF BEACH RESORT & SPA	Travel, food and lodging	40,498.40
Kenya	FLAMINGO BEACH RESORT & SPA	Travel, food and lodging	43,867.78
Kenya	GREEN PARK GOLF & COUNTRY COMPLEX LTD	Travel, food and lodging	78,842.03
Kenya	HOTEL STARIDGE LTD	Travel, food and lodging	36,082.98
Kenya	INT'L CONSULTANT SUPPORT	Management and admin services	90,000.00
Kenya	INT'L CONSULTANT TECHNICAL	Management and admin services	180,500.00
Kenya	IPSTC-UN WOMEN PROJECT KATUNI CONSULT	Travel, food and lodging Management and admin services	60,329.56 150,800.00
Kenya Kenya	LOCAL CONSULTANT SUPPORT	Management and admin services	800,000.00
Kenya	LOCAL CONSULTANT TECHNICAL	Management and admin services	206,124.96
Kenya	LUKENYA GETAWAY LTD	Travel, food and lodging	39,285.64
Kenya	MERICA HOTEL	Travel, food and lodging	30,533.70
Kenya	RAD CONSULT	Management and admin services	50,000.00
Kenya	SAFARI PARK HOTEL & CASINO	Travel, food and lodging	78,491.89
Kenya	SAWELA LODGE	Travel, food and lodging	33,184.35
Kenya	SILVER SPRINGS HOTEL	Travel, food and lodging	32,006.02
Kenya	THE BAOBAB LODGE	Travel, food and lodging	31,219.18
Kenya	THE CRADLE LIMITED	Travel, food and lodging	39,059.57
Kenya	UNITED NATIONS OFFICES AT NAIROBI	Management and admin services	201,628.80
Kenya	WINDSOR GOLF HOTEL & COUNTRY CLUB	Travel, food and lodging	53,809.40
Kenya	WORLD FOOD PROGRAMME SOMALIA	Transportation, storage, mail services	32,608.00
Kuwait	UNITED NATIONS ASSISTANCE MISSION FOR	Management and admin services	20,682.35
Kuwait	UNITED NATIONS ASSISTANCE MISSION FOR	Medical equipment	119.90
Kuwait	UNITED NATIONS ASSISTANCE MISSION FOR	Public order and security services	49,325.14
Kuwait	UNITED NATIONS ASSISTANCE MISSION FOR	Transportation, storage, mail services	940.89
Kyrgyzstan	Antares Creative Group LLC	Editorial, design, graphic services	60,253.30
Kyrgyzstan	INT'L CONSULTANT TECHNICAL	Management and admin services	29,250.00
Kyrgyzstan Kyrgyzstan	M_Vector ltd OsOO "Public Relations Center"	Management and admin services Travel, food and lodging	44,155.81 52,113.14
Kyrgyzstan Kyrgyzstan	TRAVEL	Transportation, storage, mail services	760.00
Lebanon	INT'L CONSULTANT TECHNICAL	Management and admin services	70,000.00
Lebanon	KNOWLEDGE DEV.CO.SARL	Management and admin services	130,642.00
Lebanon	WORLD WIDE TRAVEL	Editorial, design, graphic services	65,031.00
Lebanon	WORLD WIDE TRAVEL	Management and admin services	158,759.50
Lebanon	WORLD WIDE TRAVEL	Politics and civic affairs services	14,059.35
Lebanon	WORLD WIDE TRAVEL	Transportation, storage, mail services	679,625.00
Lebanon	WORLD WIDE TRAVEL	Travel, food and lodging	1,178,924.50
Liberia	GABRIEL C. DOE	Management and admin services	73,500.00
Liberia	INT'L CONSULTANT SUPPORT	Management and admin services	136,000.00
Liberia	INT'L CONSULTANT TECHNICAL	Management and admin services	73,795.00
Liberia	UNDP Liberia	Financial and insurance services	111,509.14



Location of supplier UN WOMEN continued	Supplier name	Category description	PO value (USD)
Mali	ABDOUL AZIZ MANGANE	Public sector related services	41,479.56
Mali	INT'L CONSULTANT TECHNICAL	Management and admin services	40,000.00
Mali	UNDP MALI	Building and maintenance services	32,674.48
Mali	UNDP MALI	Editorial, design, graphic services	169,453.14
Mali	UNDP MALI	Furniture	86,473.00
Mali	UNDP MALI	Management and admin services	46,600.00
Mauritania	INT'L CONSULTANT SUPPORT	Management and admin services	39,000.00
Mexico	CONSTRUCCION ASESORIA Y DISEÑO SA DE CV	Furniture	1,976.75
Mexico	CONSTRUCCION ASESORIA Y DISEÑO SA DE CV	Management and admin services	41,167.64
Mexico	CONSTRUCCION ASESORIA Y DISEÑO SA DE CV	Politics and civic affairs services	316.28
Mexico	EQUIDAD DE GENERO CUIDADANIA TRABAJO Y	Management and admin services	33,368.64
Mexico	INICIATIVA RESUSTENTA AC	Management and admin services	61,977.64
Mexico	LOCAL CONSULTANT TECHNICAL	Management and admin services	36,526.65
Mexico	ORGANIZACION DE ESTUDIOS DEL TERRITORIO	Management and admin services	42,248.10
Morocco	3 ANGLES ETUDES	Management and admin services	37,510.90
Morocco	ARKAYN	Management and admin services	34,548.30
Morocco	Etudes et Mesures les 5 Domaines	Management and admin services	81,546.79
Morocco	HK ART Studio SARL	Management and admin services	33,296.34
Morocco	HYDROPROTEC CONSULT	Management and admin services	47,617.68
Morocco	LOCAL CONSULTANT SUPPORT	Management and admin services	32,019.40
Morocco	LOCAL CONSULTANT TECHNICAL	Management and admin services	44,708.93
Nepal	SEARCH FOR COMMON GROUND	Management and admin services	41,911.19
Netherlands	INT'L CONSULTANT TECHNICAL	Management and admin services	96,000.00
New Zealand	INT'L CONSULTANT SUPPORT	Management and admin services	116,000.00
New Zealand	Volunteer Services Abroad Inc	Financial and insurance services	44,000.00
Niger	CFAO MOTORS NIGER	Motor vehicles and parts	46,727.94
Nigeria	GLOBE MOTORS HOLDINGS NIG LTD	Motor vehicles and parts	65,027.76
Nigeria	LOCAL CONSULTANT TECHNICAL	Management and admin services	146,951.91
Nigeria	OMUZA GLOBAL LTD	Medical equipment	43,883.20
Panama	COMPAÑIA HOTELERA DE ALBROOK MALL, S.A.	Travel, food and lodging	36,536.50
Panama	INT'L CONSULTANT SUPPORT	Management and admin services	30,400.00
Panama	INT'L CONSULTANT TECHNICAL	Management and admin services	60,000.00
Papua New Guinea	G4S SECURE SOLUTIONS (PNG) LTD	Public order and security services	32,625.71
Papua New Guinea	INT'L CONSULTANT TECHNICAL	Management and admin services	40,850.00
Papua New Guinea	THE UNITED CHURCH IN PNG	Management and admin services	103,164.20
Papua New Guinea	THE UNITED CHURCH IN PNG	Politics and civic affairs services	10,790.34
Papua New Guinea	THE UNITED CHURCH IN PNG	Public sector related services	4,739.34
Peru	INT'L CONSULTANT TECHNICAL	Management and admin services	52,749.00
Philippines	NISA UL- HAQQ FI BANGSAMORO, INC.	Management and admin services	76,915.04
Portugal	INT'L CONSULTANT TECHNICAL	Management and admin services	305,600.00
Republic of Moldova	(R) AO "Centrul de Drept al Femeilor"	Management and admin services	34,574.31
Republic of Moldova	(R) Asociatia Presei Independente	Management and admin services	78,332.15
Republic of Moldova	(R) IM Liupas-Imobil SRL	Management and admin services	55,000.00
Republic of Moldova	(R) IM Liupas-Imobil SRL	Politics and civic affairs services	11,000.00
Rwanda	INT'L CONSULTANT TECHNICAL	Management and admin services	85,750.00
Rwanda	LOCAL CONSULTANT TECHNICAL	Management and admin services	95,289.06
Senegal	INT'L CONSULTANT SUPPORT	Management and admin services	71,775.00
Senegal	LABORATOIRE IGD2P	Management and admin services	39,473.00
Senegal	LABORATOIRE IGD2P	Travel, food and lodging	16,917.00
Senegal	LOCAL CONSULTANT SUPPORT	Management and admin services	6,525.00
Senegal	PLANETE TOURS VOYAGES	Transportation, storage, mail services	3,748,900.00
Senegal	SAGAM SECURITE S.A.	Public order and security services	33,759.24
Senegal	TECHNOLOGIES CONSULTING SERVICES	Engineering and research services	23,304.92
Senegal	TECHNOLOGIES CONSULTING SERVICES	IT and communications equipment	134,003.32
Sierra Leone	AFRIMONEY SIERRA LEONE LIMITED	IT and communications equipment	4,924.24
Sierra Leone	AFRIMONEY SIERRA LEONE LIMITED	Management and admin services	104,434.81
Sierra Leone	INT'L CONSULTANT TECHNICAL	Management and admin services	165,000.00
Slovenia	INT'L CONSULTANT TECHNICAL	Management and admin services	36,000.00
Solomon Islands	UNDP SOLOMON ISLANDS	Public sector related services	45,568.00
Somalia	SOMALI INSTITUTE FOR DEV. & RESEARCH	Management and admin services	49,360.00
South Africa	Dalberg Consulting	Management and admin services	144,000.00
South Africa	INSTITUTE FOR SECURITY STUDIES	Management and admin services	100,000.00
South Africa	INT'L CONSULTANT TECHNICAL	Management and admin services	108,000.00
South Africa	LOCAL CONSULTANT TECHNICAL	Management and admin services	30,073.06
South Africa	Manepo Makena Tradind & Projects	Published products	55,687.58
South Sudan	BIG BOSS GENERAL TRADING CO. LTD	Furniture	80,000.00
South Sudan	DENHAN INTERNATIONAL	Management and admin services	384,000.00
South Sudan	GIRMA SHIFERAW CONSTRUCTION & ENGINEERIN	Public sector related services	256,921.10
South Sudan	PRISCILLA JOSEPH KUCH	Travel, food and lodging	70,400.00
South Sudan	Worrior Security LTD	Public order and security services	32,200.00
Spain	CENTRO GLOBALCAD 3.0, S.L.	Management and admin services	56,150.00
Spain	INT'L CONSULTANT SUPPORT	Management and admin services	135,750.00
Spain	INT'L CONSULTANT TECHNICAL	Management and admin services	66,800.00
Sudan	INT'L CONSULTANT TECHNICAL	Management and admin services	50,000.00
Sweden	FCG SIPU INTERNATIONAL AB	Management and admin services	186,450.00
Switzerland	INT'L CONSULTANT TECHNICAL	Management and admin services	114,393.37
Syrian Arab Republic	INT'L CONSULTANT TECHNICAL	Management and admin services	36,885.00
Thailand	DUSIT THANI BANGKOK	Travel, food and lodging	31,526.96
Thailand	GBT (THAILAND) CO.,LTD	Politics and civic affairs services	79.44
Thailand	GBT (THAILAND) CO.,LTD	Transportation, storage, mail services	95,671.06
Thailand	GBT (THAILAND) CO.,LTD	Travel, food and lodging	61.04
Thailand	INT'L CONSULTANT TECHNICAL	Management and admin services	162,735.40
Thailand	SIAM PROPERTY DEVELOPMENT CO.,LTD	Travel, food and lodging	45,897.63
Thailand	TRAVEL	Travel, food and lodging	5,863.60



Location of supplier UN WOMEN continued	Supplier name	Category description	PO value (USD)
The former Yugoslav Republic of Macedonia	CIKP-KONSALTING DOO SKOPJE	Management and admin services	61,051.83
The former Yugoslav Republic of Macedonia	GFK SKOPJE DOOEL	Management and admin services	38,155.18
Timor-Leste	ANA PAULA SEQUEIRA DA CRUZ PINA	Transportation, storage, mail services	2,300.00
Timor-Leste	CRISTINA FERNANDEZ ESCORZA	Transportation, storage, mail services	6,350.00
Timor-Leste	INT'L CONSULTANT TECHNICAL	Management and admin services	58,800.00
Timor-Leste	LOCAL CONSULTANT TECHNICAL	Management and admin services	74,000.00
Timor-Leste	MARIA DO CEU FEDERER	Transportation, storage, mail services	500.00
Trinidad and Tobago	LOCAL CONSULTANT TECHNICAL	Management and admin services	37,000.00
Tunisia	INT'L CONSULTANT TECHNICAL	Management and admin services	42,600.00
Tunisia	Technical Practical Assistance to Develo	Management and admin services	32,301.53
Turkey	ISTANBUL MARRIOTT HOTEL SISLI BERTUGBEY	Education and training services	54,820.69
Turkey	LOCAL CONSULTANT SUPPORT	Management and admin services	87,200.00
Turkey	SERENAS INTERNATIONAL TOURISM CONGRESS	Travel, food and lodging	82,059.37
Uganda	EAST AFRICAN SEEDS (U)LTD	Sports and recreational equipment	39,000.00
Uganda	EAST AFRICAN SEEDS (U)LTD	Transportation, storage, mail services	1,200.00
Uganda	IMPERIAL GOLF VIEW HOTEL (ENTEBBE) LTD	Travel, food and lodging	59,724.64
Uganda	INT'L CONSULTANT TECHNICAL	Management and admin services	66,200.00
Uganda	INTERNATIONAL INSTITUTE OF RURAL RECONST	Management and admin services	81,110.62
Uganda	SPEKE RESORT AND CONFERENCE CENTRE	Travel, food and lodging	36,698.52
Uganda	VICTORIA SEEDS LTD	Sports and recreational equipment	36,325.00
Uganda Uganda	WORLD FOOD PROGGRAMME UGANDA IMPREST WORLD FOOD PROGGRAMME UGANDA IMPREST	Building and maintenance services	53,271.28 106,090.00
Ukraine	Bureau of Gender Strategy and Budgeting	Management and admin services Management and admin services	88,270.00
Ukraine	Ukrainian Foundation of Public Health	Education and training services	53,600.00
Ukraine	Ukrainian Foundation of Public Health	Management and admin services	134,000.00
United Arab Emirates	LAPIS MIDDLE EAST & AFRICA FZ-LLC	Editorial, design, graphic services	31,175.00
United Arab Emirates United Arab Emirates	LAPIS MIDDLE EAST & AFRICA FZ-LLC LAPIS MIDDLE EAST & AFRICA FZ-LLC	Management and admin services	99,736.00
United Arab Emirates United Arab Emirates	UN WFP-DUBAI	Security and safety equipment	35,140.76
United Kingdom of Great Britain and Northern		Management and admin services	76,525.00
United Kingdom of Great Britain and Northern		Management and admin services	159,000.00
United Kingdom of Great Britain and Northern		Management and admin services	125,000.00
United Kingdom of Great Britain and Northern		Management and admin services	113,374.80
United Kingdom of Great Britain and Northern		Management and admin services	122,756.25
United Kingdom of Great Britain and Northern		Management and admin services	306,408.00
United Kingdom of Great Britain and Northern		Education and training services	74,100.00
United Kingdom of Great Britain and Northern		Management and admin services	50,000.00
United Kingdom of Great Britain and Northern		Financial and insurance services	814,266.19
United Kingdom of Great Britain and Northern		Editorial, design, graphic services	271,729.84
United Kingdom of Great Britain and Northern		Management and admin services	47,050.00
United Kingdom of Great Britain and Northern	In THE CHARTERED INSTITUTE OF PROCUREMENT	Education and training services	47,572.05
United Republic of Tanzania	DILIGENT CONSULTING LTD	Management and admin services	56,642.96
United Republic of Tanzania	DILIGENT CONSULTING LTD	Politics and civic affairs services	10,195.74
United Republic of Tanzania	UNDP TANZANIA	Management and admin services	78,291.32
United Republic of Tanzania	UNDP TANZANIA	Public order and security services	22,410.84
United States of America	AT&T MOBILITY	Public sector related services	195,623.00
United States of America	AUTOMATED GRAPHICS SYSTEMS LLC	Editorial, design, graphic services	200,094.00
United States of America	AVANT BUSINESS SERVICES CORP	Transportation, storage, mail services	37,443.78
United States of America	BLUE JEANS NEWWORK	Engineering and research services	67,382.00
United States of America	CENTRAL PARK BOATHOUSE, LLC	Travel, food and lodging	53,722.50
United States of America	COMMUNICATIONS DEVELOPMENT INC.	Management and admin services	45,220.00
United States of America	Community System Foundation	Engineering and research services	39,990.00
United States of America	COMMUNITY SYSTEM FOUNDATION	Engineering and research services	184,560.00
United States of America	DBAG STEF NY LENOVO UNITED STATES	Engineering and research services	39,000.00
United States of America	DBAG STEF NY LENOVO UNITED STATES	IT and communications equipment	209,685.00
United States of America	DipJar	IT and communications equipment	36,000.00
United States of America	E GROUP, INC	Published products	43,250.00
United States of America	Earth Thebault, Inc.	Editorial, design, graphic services	43,560.00
United States of America	EMERGING MARKETS COMMUNICATIONS	Domestic appliances and electronics	30,190.00
United States of America	GLEN COVE MANSION	Travel, food and lodging	123,390.48
United States of America	Immix Technology Inc	Management and admin services	56,490.00
United States of America	INFOSYS PUBLIC SERVICES INC.	Management and admin services	406,761.60
United States of America	INT'L CONSULTANT SUPPORT	Management and admin services	359,596.37
United States of America	INT'L CONSULTANT TECHNICAL	Management and admin services	2,000,279.95
United States of America	International Solutions Group	Management and admin services	78,430.00
United States of America	LANKLER SIFFERT & WOHL LLP	Management and admin services	80,000.00
United States of America	LEADERSHIP DEVELOPMENT SERVICES, LLC	Management and admin services	49,400.00
United States of America	LOCAL CONSULTANT SUPPORT	Management and admin services	559,021.75
United States of America United States of America	LOCAL CONSULTANT TECHNICAL MICROSOFT CORPORATION	Management and admin services Engineering and research services	395,948.13 572,224.21
United States of America	MICROSOFT CORPORATION MICROSOFT CORPORATION	IT and communications equipment	108,118.84
United States of America	MUTHAIGA TRAVEL LTD		
United States of America	NON-PO VOUCHERS	Transportation, storage, mail services Office equipment	37,080.00 10,000,000.00
United States of America	P & D CONSULTING SERVICES, INC.	Management and admin services	110,000.00
United States of America	PLANSON INTERNATIONAL CORPORATION	Engineering and research services	3,409.09
United States of America	PLANSON INTERNATIONAL CORPORATION	IT and communications equipment	63,627.34
United States of America	PRICEWATERHOUSECOOPERS PUB. SECTOR LLP	Engineering and research services	31,105.00
United States of America	PRICEWATERHOUSECOOPERS PUB. SECTOR LLP	Management and admin services	137,216.60
United States of America	PRITCHARD INDUSTRIES	Building and maintenance services	54,931.56
United States of America	Safe Horizon	Management and admin services	100,000.00
United States of America	SITECORE USA, INC	Engineering and research services	95,126.00
United States of America	SLG 220 NEWS OWNER LLC	Building and maintenance services	121,408.90
United States of America	SLG 220 NEWS OWNER LLC	Management and admin services	4,792,806.30
United States of America	SLG 220 NEWS OWNER LLC	Politics and civic affairs services	223,569.00
United States of America	SLG 220 NEWS OWNER LLC	Public sector related services	187,362.60
			.57,002.00



Location of supplier	Supplier name	Category description	PO value (USD)
UN WOMEN continued	OUDDENIE OVOTELIO		
Jnited States of America	SUPREME SYSTEMS	Management and admin services	33,444.1
Jnited States of America	SUPREME SYSTEMS	Transportation, storage, mail services	149,980.4
Inited States of America	T&G INDUSTRIES, INCD/B/A	Engineering and research services	99,594.7
Jnited States of America	TRAVEL	Transportation, storage, mail services	4,040.0
Inited States of America	TRIGYN TECHNOLOGIES INC.	Engineering and research services	92,303.4
Inited States of America	TRIGYN TECHNOLOGIES INC.	Management and admin services	1,639,426.7
Inited States of America	ULTRAMAR	Transportation, storage, mail services	2,887,007.0
nited States of America	UNDP CONTRIBUTIONS ACCOUNT	Financial and insurance services	54,000.0
nited States of America	WE CARE SOLAR	Education and training services	90,440.0
Inited States of America	WE CARE SOLAR	Management and admin services	64,600.0
nited States of America	WHAT TOOK YOU SO LONG? INC	Editorial, design, graphic services	69,040.0
Inited States of America	WHAT TOOK YOU SO LONG? INC	Transportation, storage, mail services	10,000.0
Iruguay	MARIA DEL CARMEN LOPEZ LOPEZ	Management and admin services	30,900.0
iet Nam	CONG TY CO PHAN DAU TU THUONG MAI	Transportation, storage, mail services	180,964.1
/iet Nam	CONG TY CO PHAN DUOC A CHAU	Pharmaceuticals, contraceptives, vaccines	47,098.6
/iet Nam	CONG TY CO PHAN THUONG MAI VAN TAI	Transportation, storage, mail services	124,295.9
iet Nam	CONG TY TNHH HOA CHAT DUOC PHAM	Transportation, storage, mail services	58,459.7
iet Nam	CONG TY TNHH TIEP THI TIEU DIEM	Transportation, storage, mail services	68,707.0
iet Nam	SHERATON HOTEL	Travel, food and lodging	50,010.3
Zambia	INT'L CONSULTANT SUPPORT	Management and admin services	60,000.0
Zimbabwe	Ernst and Young Advisory Services PL	Management and admin services	55,000.0
imbabwe	Golden Peacock Villa Hotel	Politics and civic affairs services	4,666.4
imbabwe	Golden Peacock Villa Hotel	Travel, food and lodging	31,733.5
		, , ,	
imbabwe	INT'L CONSULTANT SUPPORT	Management and admin services	84,825.0
imbabwe	INT'L CONSULTANT TECHNICAL	Management and admin services	89,375.0
imbabwe	Jimat Consult (Pvt) Ltd	Management and admin services	34,072.5
imbabwe	LOCAL CONSULTANT TECHNICAL	Management and admin services	45,000.0
JNAIDS			
Algeria	UNICEF	Management and admin services	65,401.0
Angola	UNDP ELECTRONIC	Building and maintenance services	41,000.0
Australia	LEITCH, MR DARREN JOHN	Politics and civic affairs services	85,000.0
Bangladesh	UNDP ELECTRONIC	Building and maintenance services	35,938.5
Belarus	BELSENS LTD.	Travel, food and lodging	40,462.5
Belgium	SDL INTERNATIONAL BELGIUM NV	Editorial, design, graphic services	37,789.2
Botswana	UNDP ELECTRONIC	Building and maintenance services	39,288.0
Brazil	UNDP ELECTRONIC	Building and maintenance services	81,374.9
Burkina Faso	INITIATIVES CONSEIL INTERNATIONAL-SANTE	Politics and civic affairs services	5,000,401.0
Cambodia	ORN, MRS SUN HEANG	Building and maintenance services	60,080.0
Canada	UNIVERSALIA MANAGEMENT GROUP LIMITED	Politics and civic affairs services	
			199,909.7
Chad	UNICEF	Building and maintenance services	32,141.2
China	BEIJING HOUSING SERVICE CORPORATION FOR D	IP Building and maintenance services	86,199.3
Côte d'Ivoire	HOTEL IVOIRE ABIDJAN	Travel, food and lodging	86,141.4
Côte d'Ivoire	MASTERCLAYS	Politics and civic affairs services	39,975.4
Democratic Republic of the Congo	KAYAMBA, MR BUNGUDI ALEXIS	Building and maintenance services	69,300.0
Denmark	UNDP JPO SERVICE CENTRE	Management and admin services	124,746.0
Djibouti	ENT VAPS (VISION ARTS PUBLICITE SIGNALISATIO	<u> </u>	33,290.9
•	,	•	
Dominican Republic	RAMIREZ MARTINEZ, MS ALINA MARIA	Politics and civic affairs services	43,772.1
Ethiopia	FLAWLESS INTERNATIONAL BUSINESS PLC	Travel, food and lodging	44,280.6
Ethiopia	UNITED NATIONS ECONOMIC COMMISSION FOR AF	FR Engineering and research services	48,849.5
rance	COLEMAN, DOCTOR ROSALIND LUCY	Management and admin services	49,101.3
rance	LIVE BY GL EVENTS	Travel, food and lodging	62,498.3
Georgia	CURATIO INTERNATIONAL FOUNDATION	Politics and civic affairs services	122,912.0
Sermany			
•	CWT BEHEERMAATSCHAPPIJ B.V. DEUTSCHLAND		183,323.6
Germany	SCENARIUM GROUP GMBH	Politics and civic affairs services	34,713.6
Shana	AMOAKO-MENSAH, MRS ALEXANDRA	Building and maintenance services	66,000.0
Guinea	UNDP ELECTRONIC	Building and maintenance services	58,193.0
łaiti	NATCOM S.A	Engineering and research services	32,299.0
ndia	EIMPREST - SEARO	Management and admin services	44,578.3
ndia	PURI, MR TARUN	Building and maintenance services	157,044.5
	·		
ndia	VARGHESE, MR MAJU MATHEW	Management and admin services	107,100.0
ndonesia	UNDP ELECTRONIC	Building and maintenance services	77,032.9
an (Islamic Republic of)	UNDP ELECTRONIC	Building and maintenance services	108,785.0
aly	TEAMDEV S.R.L.	Politics and civic affairs services	32,377.9
amaica	JAMAICA PROPERTY COMPANY LTD	Building and maintenance services	61,840.5
Cenya	UNITED NATIONS (KESC4)	Management and admin services	39,778.0
Madagascar	UNDP ELECTRONIC	Management and admin services	32,844.0
•		•	
/alawi	UMODZI PARK	Politics and civic affairs services	49,098.4
Malaysia	INTERNATIONAL PLANNED PARENTHOOD FEDERA		6,509,416.0
longolia	UNITED NATIONS DEVELOPMENT PROGRAMME (U	NI Management and admin services	32,243.0
lozambique	LÊCIO, MR FILIPE DOMINGOS FREIRES	Management and admin services	60,000.0
fyanmar	CHEUNG,MS JACQUIE **TRL116970	Politics and civic affairs services	72,000.0
fyanmar	FINLAYSON, MS STEPHANIE	Politics and civic affairs services	64,000.0
lyanmar	MITCHELL, DOCTOR JASON LEO IANE	Politics and civic affairs services	40,456.0
•			
lyanmar -	PHONG, DOCTOR NANG SAM SI	Politics and civic affairs services	37,044.0
lyanmar	THAN HTAY, MS EMILY	Management and admin services	48,353.0
lyanmar	THAN HTAY, MS EMILY	Politics and civic affairs services	104,400.
Iyanmar	UNITED NATIONS DEVELOPMENT PROGRAMME (U	NI Politics and civic affairs services	55,000.
lamibia	UNDP ELECTRONIC	Management and admin services	34,397.0
	UNDP ELECTRONIC	-	
ligeria		Building and maintenance services	72,389.3
'akistan	UNDP ELECTRONIC	Building and maintenance services	67,268.
anama	CABLE & WIRELESS PANAMA, S.A.	Management and admin services	36,614.0
anama	FUNDACION CIUDAD DEL SABER	Building and maintenance services	62,135.0
apua New Guinea	UNDP ELECTRONIC	Building and maintenance services	32,622.8
Peru	UNDP ELECTRONIC	Building and maintenance services	55,752.0
			00,702.



Location of supplier UNAIDS continued	Supplier name	Category description	PO value (USD)
Russian Federation	VOYTSEKHOVICH, MR KONSTANTIN ALEKSANDRO	OVI Politics and civic affairs services	47,532.00
Senegal	VIGASSISTANCE	Management and admin services	64,172.11
Sierra Leone	UNDP ELECTRONIC	Building and maintenance services	31,830.34
South Africa	HEALTH AND DEVELOPMENT AFRICA (PTY) LTD.	Politics and civic affairs services	2,452,108.00
South Africa	KEMPSTER SEDGWICK (PTY) LTD T/A CMH VOLVO		32,971.06
South Africa	MAIL AND GUARDIAN	Travel, food and lodging	37,645.37
South Africa	PROTEA HOTEL FIRE & ICE! MELROSE ARCH	Travel, food and lodging	32,477.58
South Africa	SADMON PROJECTS AND CONSULTANCY	Politics and civic affairs services	197,415.65
South Africa	TSHABALALA,MR JEFFREY **TRL36845	Politics and civic affairs services	31,473.89
South Africa	UNDP ELECTRONIC	Building and maintenance services	36,035.68
South Africa	UNIVERSITY OF KWAZULU-NATAL/HEARD	Politics and civic affairs services	52,071.00
South Africa	VODACOM (PTY) LTD	Building and maintenance services	53,377.09
South Africa	WORLD FOOD PROGRAMME	Building and maintenance services	254,729.00
South Sudan	UNDP ELECTRONIC	Management and admin services	69,145.73
South Sudan	UNITED NATIONS OFFICE FOR THE COORDINATIO	N (Management and admin services	67,223.00
Sudan	UNDP ELECTRONIC	Building and maintenance services	51,810.14
Switzerland	INTERNATIONAL AIDS SOCIETY	Public sector related services	31,500.00
Switzerland	INTERNATIONAL CENTRE FOR MIGRATION, HEALT	ΓH . Management and admin services	58,222.68
Switzerland	STARLING HOTEL GENEVA STRADER SA	Travel, food and lodging	33,629.05
Thailand	ASIA PACIFIC NETWORK OF PEOPLE LIVING WITH	HI Politics and civic affairs services	148,310.00
Thailand	UN ESCAP	Financial and insurance services	120,000.00
Ukraine	FOP TYMOSHENKO YULIYA	Building and maintenance services	99,360.00
United Kingdom of Great Britain and North	nern In AKINNAWO, MS YVONNE	Politics and civic affairs services	33,000.00
United Kingdom of Great Britain and North	nern In BHATT, DOCTOR SAMIR JAGDISH	Politics and civic affairs services	43,325.00
United Kingdom of Great Britain and North	nern In COMMUNICATION FOR DEVELOPMENT LTD	Politics and civic affairs services	63,920.00
United Kingdom of Great Britain and North	nern In CORNERSTONE ONDEMAND	Management and admin services	50,450.96
United Kingdom of Great Britain and North	nern In GETHING, DOCTOR PETER **TRL19541	Politics and civic affairs services	41,068.00
United Kingdom of Great Britain and North	nern In GLOBAL HEALTH RESEARCH LTD	Politics and civic affairs services	30,220.01
United Kingdom of Great Britain and North	nern In GLOBAL NETWORK OF SEX WORK PROJECTS	Politics and civic affairs services	32,138.00
United Kingdom of Great Britain and North		Politics and civic affairs services	41,071.50
United Kingdom of Great Britain and North		Politics and civic affairs services	69,992.00
United Kingdom of Great Britain and North	nern In LONDON SCHOOL OF HYGIENE AND TROPICAL ME	EDI Management and admin services	56,811.43
-	nern In LONDON SCHOOL OF HYGIENE AND TROPICAL ME	=	330,361.03
United Kingdom of Great Britain and North		Politics and civic affairs services	85,761.00
United Kingdom of Great Britain and North		Politics and civic affairs services	80,000.00
United Kingdom of Great Britain and North		Politics and civic affairs services	77,360.00
United Republic of Tanzania	EANNASO	Healthcare services	74,000.00
United Republic of Tanzania	UNDP ELECTRONIC	Management and admin services	142,260.01
United States of America	43 & 2 PROPERTY CO. LLC	Building and maintenance services	475,832.00
United States of America	AVENIR HEALTH, INC.	Politics and civic affairs services	145,122.00
United States of America	BASTANTE, MR VICTOR	Management and admin services	34,105.00
United States of America	CULINART INC	Management and admin services	66,921.00
United States of America	EAST-WEST CENTER	Politics and civic affairs services	159,975.00
United States of America	ESRT ONE GRAND CENTRAL PLACE, LLC	Management and admin services	300,000.00
United States of America	FRASE, MS MARTHA JEAN	Politics and civic affairs services	72,411.00
United States of America	GENERAL SECRETARIAT OF THE OAS	Building and maintenance services	107,028.00
United States of America	ISBELL, MR MICHAEL	Politics and civic affairs services	49,778.00
United States of America	NEUMAN'S KITCHEN	Management and admin services	45,739.50
United States of America	SADA SYSTEMS, INC.	Engineering and research services	83,994.00
United States of America	THE NEW YORK PUBLIC LIBRARY ASTOR, LENOX		32,500.00
United States of America	THE PENNSYLVANIA STATE UNIVERSITY	Politics and civic affairs services	162,491.00
United States of America	WOLTERS KLUWER HEALTH INC	Politics and civic affairs services	37,029.00
United States of America	ZAMPAS, MS CHRISTINA	Politics and civic affairs services	30,000.00
Venezuela (Bolivarian Republic of)	NGUYEN,MISS THIEN NGA**S073942	Editorial, design, graphic services	32,708.00
Venezuela (Bolivarian Republic of)	VAN, MS NGUYEN THANH	Editorial, design, graphic services	35,046.00
Zambia	UNDP ELECTRONIC	Management and admin services	82,570.00
Zimbabwe	UNDP ELECTRONIC	Building and maintenance services	153,760.59
Zimbabwe	WOMEN'S ACTION GROUP	Politics and civic affairs services	165,999.55
UNAKRT			. 50,000.00
Cambodia	Association pour la Recherche, la	Editorial, design, graphic services	192,440.90
Cambodia	TS CAMBODIA	Editorial, design, graphic services	163,036.00
Canada	International Reporting Inc.	Editorial, design, graphic services	262,434.82
Malta	International responding inc. InternationalTranslationAgencyLimit	Editorial, design, graphic services	124,070.00
Netherlands	ZyLAB Distribution BV	Engineering and research services	124,889.60
United Kingdom of Great Britain and North	•	Engineering and research services	59,945.00
United Kingdom of Great Britain and North		IT and communications equipment	41,685.00
UNDP		and seminariodicino equipment	-71,000.00
Afghanistan	ABDULLAH ALMAS CONS & ROAD BUILDING CO	Management and admin services	365,548.00
Afghanistan	AFGHAN WORLD TECHNOLOGIES	Management and admin services	3,500.00
Afghanistan	AFGHAN WORLD TECHNOLOGIES	Security and safety equipment	58,681.80
Afghanistan	AFGHANISTAN HOLDING G. CONSULTANCY SR.	Management and admin services	68,920.00
Afghanistan	AHMAD KHALID MANSOOR	Management and admin services	38,720.00
Afghanistan	AL-EMRAN SILK ROAD GROUP (Logistic)	Management and admin services	8,268.18
Afghanistan	AL-EMRAN SILK ROAD GROUP (Logistic) AL-EMRAN SILK ROAD GROUP (Logistic)	Transportation, storage, mail services	22,666.67
-	ALAMZOUY BESMIL CONSTRUCTION COMPANY		
Afghanistan	AMERICAN UNIVERSITY OF AFGHANISTAN	Security and safety equipment	31,546.02 149,520.00
Afghanistan		Management and admin services	
Afghanistan	ARAB SHAH CONSTRAUCTION COMPANY	Industrial manufacturing machinery	43,000.00
Afghanistan	ARAB SHAH CONSTRAUCTION COMPANY	IT and communications equipment	5.00
Afghanistan	ARIA TARGET LOGISTICS SERVICES	Transportation, storage, mail services	426,477.00
Afghanistan	ASSISTANCE FOR HEALTH , EDU AND DEVEL	IT and communications equipment	200.00
Afghanistan	ASSISTANCE FOR HEALTH, EDU AND DEVEL	Management and admin services	1,096,389.00
Afghanistan	BORJ-E-PAMIR LOGISTICS SERVICES CO	Electrical systems components	17,796.00
Afghanistan	BORJ-E-PAMIR LOGISTICS SERVICES CO	IT and communications equipment	3,840.00
Afghanistan	BORJ-E-PAMIR LOGISTICS SERVICES CO	Printing, photo and AV equipment	17,880.00



Location of supplier UNDP continued	Supplier name	Category description	PO value (USD)
Afghanistan	BURAQ INTERNATIONAL LOGISTIC SERVICES	Fuels and lubricants etc.	189,164.65
Afghanistan	CIVIL & LIBERAL INITITIVE FOR PEACE ORG	Management and admin services	30.00
Afghanistan	CIVIL & LIBERAL INITITIVE FOR PEACE ORG	Published products	306,770.00
Afghanistan	DANIMEX COMMUNICATION A/S	Domestic appliances and electronics	14,223.90
Afghanistan	DANIMEX COMMUNICATION A/S	IT and communications equipment	79,174.18
Afghanistan	DANIMEX COMMUNICATION A/S	Transportation, storage, mail services	564.50
Afghanistan	ERNST & YOUNG FORD RHODES SIDAT HYDER	Management and admin services	304,020.00
Afghanistan	ETEFAQ BAMYAN INT. TRANSPORT CO.	Management and admin services	30,000.00
•		•	391,550.00
Afghanistan	Etisalat Afghanistan GLOBAL ENTOURAGE SERVICES	Management and admin services	
Afghanistan		Management and admin services	46,815.00
Afghanistan	GLOBAL TRUST CONSTRUCTION COMPANY LTD	Building and maintenance services	214,051.00
Afghanistan	HEALTH PROTECTION & RESEARCH ORGANIZATIO	Management and admin services	84,981.50
Afghanistan	HUMAN RIGHTS & ERAD OF VIOLENCE ORG	Management and admin services	80,845.00
Afghanistan	IDG SECURITY AFGHANISTAN LTD	Management and admin services	162,067.00
Afghanistan	INSAF FAHIM CO LTD	Furniture	93,158.00
Afghanistan	INSAF FAHIM CO LTD	IT and communications equipment	50.00
Afghanistan	INSAF FAHIM CO LTD	Management and admin services	5.00
Afghanistan	IO GLOBAL SERVICES PRIVATE LIMITED	Management and admin services	54,740.00
Afghanistan	Izatullah Safi	Management and admin services	44,000.00
Afghanistan	JUBAILI BROS CO LTD	Sports and recreational equipment	49,349.00
Afghanistan	KHALID OMAR JAHANI LTD	Medical equipment	31,518.31
Afghanistan	LIWAL LIMITED	Management and admin services	49,305.00
Afghanistan	M. AKMAL STANEKZAI	Management and admin services	41,065.00
Afghanistan	MANSOOR HAROON LOGISTIC SERVICES CO	Distribution equipment	217.26
Afghanistan	MANSOOR HAROON LOGISTIC SERVICES CO	Management and admin services	2,590.50
Afghanistan	MANSOOR HAROON LOGISTIC SERVICES CO	Power generation machinery	56,789.33
Afghanistan	MANSOOR HAROON LOGISTIC SERVICES CO	Transportation, storage, mail services	430.18
Afghanistan	MOHAMMAD WASEEM RAHIMI	Management and admin services	64,064.00
-		-	
Afghanistan	MUKHTAR CARVING AND WOOD WORKING	Furniture	42,104.58
Afghanistan	MUKHTAR CARVING AND WOOD WORKING	IT and communications equipment	3.79
Afghanistan	MUKHTAR INFORMATION TECHNOLOGY SER CO	Electrical systems components	30,000.00
Afghanistan	MUKHTAR INFORMATION TECHNOLOGY SER CO	IT and communications equipment	163,610.00
Afghanistan	MUKHTAR INFORMATION TECHNOLOGY SER CO	Management and admin services	38,400.00
Afghanistan	MUKHTAR INFORMATION TECHNOLOGY SER CO	Printing, photo and AV equipment	3,000.00
Afghanistan	NAJIB MURSHED	Management and admin services	48,400.00
Afghanistan	NATIONAL FUEL CORPORATION LTD	Fuels and lubricants etc.	134,000.00
Afghanistan	NATIONAL FUEL CORPORATION LTD	Management and admin services	10.00
Afghanistan	NAVID SOCIAL DEVELOPMENT ORGANIZATION	Management and admin services	72,615.00
Afghanistan	NAZIFULLAH	Management and admin services	44,600.00
Afghanistan	NEDA TELECOMMUNICATION	Management and admin services	35,200.00
Afghanistan	NOOR PHARMA LTD	Medical equipment	42,605.84
Afghanistan	PIWAND EMROZ SOCIAL & CULTURAL ORG	Management and admin services	268,537.00
-	PLANSON INTERNATIONAL CORPORATION	-	812.64
Afghanistan		Domestic appliances and electronics	29,350.56
Afghanistan	PLANSON INTERNATIONAL CORPORATION	IT and communications equipment	44,000.00
Afghanistan	QIAMUDDINE SABAWOON	Management and admin services	
Afghanistan	SAFI ENGINEERING LTD	Management and admin services	35,800.00
Afghanistan	SAMSOOR SAMIM	Management and admin services	50,600.00
Afghanistan	SAYED SARTAJ SHAHIDZAI	Management and admin services	38,000.00
Afghanistan	SHABIR PRINTING COMPANY	Management and admin services	62,968.48
Afghanistan	STRATEX HOSPITALITY	Management and admin services	462,179.00
Afghanistan	UN-WFP DUBAI	Distribution equipment	11,709.00
Afghanistan	UN-WFP DUBAI	Motor vehicles and parts	55,057.66
Afghanistan	UN-WFP DUBAI	Power generation machinery	378,939.67
Afghanistan	UN-WFP DUBAI	Tools and general machinery	358,736.47
Afghanistan	UN-WFP DUBAI	Transportation, storage, mail services	16,000.00
Afghanistan	UNWFP / UNHAS	Transportation, storage, mail services	48,000.00
Afghanistan	WAHEEDULLAH PARDESS	Management and admin services	55,000.00
Afghanistan	WARASTA STORE TRADING LTD	Electrical systems components	17,000.00
Afghanistan	WARASTA STORE TRADING LTD	IT and communications equipment	164,560.00
Afghanistan	WARASTA STORE TRADING LTD	Management and admin services	10.00
Afghanistan		Printing, photo and AV equipment	10,480.00
_	WARASTA STORE TRADING LTD		
Afghanistan	WARASTA STORE TRADING LTD	Security and safety equipment	800.00
Afghanistan	WAVE TECHNOLOGY LTD	Management and admin services	30,267.50
Afghanistan	WEST MOVERS LOGISTIC AND TRADING LTD	Distribution equipment	32,858.28
Afghanistan	ZADRAN GROUP OF COMPANY	Building and maintenance services	60,714.93
Afghanistan	ZEKRIA HAMID LTD	IT and communications equipment	123,365.00
Afghanistan	ZEKRIA HAMID LTD	Management and admin services	10.00
Afghanistan	ZIAULLAH CON. ROAD BUI.& CON. MAT. PRO.C	Building and maintenance services	60,505.16
Albania	2 T SHPK	IT and communications equipment	41,534.41
Albania	AL-VEK SHPK	Furniture	182,951.18
Albania	ALBA KONSTRUKSION	Furniture	637,181.86
Albania	ALBANIAN DISABILITY RIGHTS FOUNDATION	Management and admin services	50,381.87
Albania	BAHAS SHPK	Furniture	271,031.91
Albania	BAJRAKTARI Elinor	Management and admin services	30,000.00
Albania	BEAN SHPK	Furniture	106,318.19
Albania	BEAN SHPK	IT and communications equipment	
			241,461.00
Albania	CLUB MUZIKOR SH.A.	Management and admin services	30,388.10
	D & C PARTNERS	Management and admin services	75,579.92
		Management and admin services	38,673.89
Albania	ECONOMIC SOCIAL ANALYTICS		
Albania Albania Albania	EPROFAT-V 50 SHPK	Furniture	235,309.11
Albania Albania Albania			235,309.11 110,286.78
Albania Albania	EPROFAT-V 50 SHPK	Furniture	
Albania Albania Albania	EPROFAT-V 50 SHPK ERAL CONSTRUCTION COMPANY SHPK	Furniture Furniture	110,286.78



Location of supplier UNDP continued	Supplier name	Category description	PO value (USD)
Albania	FUSHA SHPK	Furniture	1,418,852.13
Albania	GD GOVERNANCE DEVELOPMENT	Management and admin services	37,891.00
Albania	GENDER ALLIANCE FOR DEVELOPMENT CENTER	Furniture	46,282.21
Albania	Genta KONCI	Management and admin services	45,675.00
Albania	GRANT THORNTON ALBANIA SHPK	Furniture	254,583.36
Albania	GURTEN SHPK	Management and admin services	56,375.11
Albania	HASTOCI SHPK	Management and admin services	84,820.10
Albania	HUMAN DEVELOPMENT PROMOTION CENTER	Management and admin services	45,581.00
Albania	INFOSOFT SYSTEMS SH.A	Management and admin services	91,530.23
Albania	INST. PER KERKIME E ALTERNATIVA ZHVILLI	Furniture	47,784.04
Albania	INSTIT PER PROMOVIM E ZHVILLIM SOC. EKON	Furniture	21,509.79
Albania	INSTIT PER PROMOVIM E ZHVILLIM SOC. EKON	Management and admin services	6,145.65
Albania	INSTIT PER PROMOVIM E ZHVILLIM SOC. EKON	Printing, photo and AV equipment	3,072.83
Albania	KLODIODA SHPK	Furniture	39,528.17
Albania	MANIA CARD - FREE CARD PASS-PROGRAMI I ALTERNATIVAVE SOC. STIMU	Management and admin services	49,776.69
Albania Albania	PRICEWATERHOUSECOOPERS AUDIT SHPK	Management and admin services IT and communications equipment	48,313.20 43,776.60
Albania	QENDRA KOMB. SHQIPTARE PER STUDIME SOC	Management and admin services	74,894.42
Albania	QENDRA PER EDUK. EKONOMIK DHE TE BIZNESI	Management and admin services	37,266.52
Albania	ROGAT SECURITY SHPK	Management and admin services	47,912.14
Albania	SHANSI INVEST SHPK	Furniture	536,437.99
Albania	SHANSI INVEST SHPK	Printing, photo and AV equipment	58,212.40
Albania	SINA Shkelqim	Financial and insurance services	45,700.00
Albania	SPOT COMMUNICATIONS	Management and admin services	111,720.76
Albania	URBAN RESEARCH INSTITUTE	Furniture	42,749.04
Albania	URBAN RESEARCH INSTITUTE	Management and admin services	50,318.85
Algeria	BNEDER Bouchaoui	Management and admin services	80,882.16
Algeria	ERE ALGERIE EURL	Education and training services	2,254.07
Algeria	ERE ALGERIE EURL	IT and communications equipment	9,917.90
Algeria	ERE ALGERIE EURL	Public sector related services	29,302.88
Algeria	OUADAH OMAR BEN MOHAMED	Management and admin services	128,491.53
Algeria	SECUR Sarl	Public order and security services	39,833.94
Algeria	SHERATON	Travel, food and lodging	34,595.80
Algeria	SOULEF GUESSOUM	Management and admin services	38,020.00
Algeria	TAHRAOUI LALIA	Farming, fishing equipment	52,879.40
Algeria	Tifin Art Communication	Public sector related services	31,755.85
Angola	CARGO CENTER, LDA	Management and admin services	62,123.55
Angola	GUARDA SEGURA	Management and admin services	38,417.49
Angola	UNICEF DENMARK	Management and admin services	2,380,461.59
Anguilla	DAMIAN WARREN RYAN BARKER	Management and admin services	35,056.00
Anguilla	TIRA GREENE	Management and admin services	58,420.00
Arab countries	ABDALJAWAD OMAR ABDALJAWAD HAMAYEL	Management and admin services	39,000.00
Arab countries	ABDEL HAKIM CONTRACTING COMPANY	Engineering and research services	1,127,943.00
Arab countries	ABDELHADI MA'MOUN ABUSHAHLA ABEER FOAD SALAMEH MASHNI GIROUD	Management and admin services	108,000.00
Arab countries Arab countries	ABU SALAH BRO CO FOR TRADE &GENERAL CONT	Management and admin services	53,069.00 588,980.00
Arab countries Arab countries	ABU SHAMALAH COMPANY FOR TRADING	Engineering and research services Engineering and research services	201,751.88
Arab countries	ADVANCED COMPANY - GAZA	Medical equipment	677,538.84
Arab countries	AL-MANARAH INTERNATIONAL CONTRACTING CO.	Farming, fishing equipment	434,859.00
Arab countries	AL-SHAYYAH CO. FOR BUILDING & CONSTRUCTI	Engineering and research services	1.184.722.00
Arab countries	AL AHWAS CO. FOR CONTRAC.& GENER. TRADE	Engineering and research services	409,600.00
Arab countries	AL ASSBAH CO. HEAVY EQUIPMENT & TRUCKS	Motor vehicles and parts	86,200.00
Arab countries	AL ASSBAH CO. HEAVY EQUIPMENT & TRUCKS	Power generation machinery	193,000.00
Arab countries	AL MAHALLA AL WATTANIYA CO.	Medical equipment	71,678.14
Arab countries	AL YARMOUK ENGINEERING CO. FOR CONT.GAZA	Engineering and research services	122,802.00
Arab countries	ALEXANDRE NAIM ABU ATA	Management and admin services	38,400.00
Arab countries	ALGHOSAIN CO.	Medical equipment	60,595.21
Arab countries	ALI ABDEL HAMID ALI SHAAT	Management and admin services	303,600.00
Arab countries	ALI ABU SAFIEH CONTRACTING COMPANY	Engineering and research services	1,728,980.00
Arab countries	ALKANAR CONTRACTING COMPANY	Engineering and research services	121,379.70
Arab countries	ALKHAESI CO. FOR INDUSTR, GENER.TR.& CO.	Engineering and research services	666,625.64
Arab countries	AMERICA-MIDEAST EDUCAT.& TRAIN. SERVICES	Education and training services	38,924.00
Arab countries	ATELIER D'ARCH. ET D'URBANISME ANASTAS	Engineering and research services	452,376.31
Arab countries	ATLANTIC CONTRACTING COMPANY	Engineering and research services	54,051.00
Arab countries	AZEM ELIA BISHARA	Management and admin services	33,600.00
Arab countries	BADAWI INFORMATION SYSTEMS	IT and communications equipment	33,500.00
Arab countries	BASHIR ZUHAIR BASHIR RAYYES	Management and admin services	116,640.00
Arab countries	BCI COMM. & ADV. TECH.	IT and communications equipment	12,200.00
Arab countries	BCI COMM. & ADV. TECH.	Public sector related services	48,000.00
Arab countries	BROTHERS CONTRACTING COMPANY	Engineering and research services	71,694.82
Arab countries	CENTRAL DRUG STORE - GAZA	Management and admin services	394,634.56
Arab countries	DALIA ADLI ADEL NAMMARI	Management and admin services	31,680.00
Arab countries	DAR AL HANDASA CONSULTING ENGINEERS DARA CONTRACTING COMPANY	Engineering and research services	47,080.00 10,273.60
Arab countries Arab countries	DARA CONTRACTING COMPANY DARA CONTRACTING COMPANY	Building and maintenance services	10,273.60
Arab countries Arab countries	DARWISH ABU MUAILEQ COMPANY	Structures, construction components Engineering and research services	63,769.00 220,310.00
Arab countries Arab countries	EASTWARD PALESTINIANS CO. LTD	Engineering and research services	224,555.00
Arab countries Arab countries	EI-ESSI CO. FOR GEN. TRADING & CONT.	Engineering and research services	842,214.20
Arab countries Arab countries	EL FARRA BROS.CO FOR ENGINEERING & CONTR	Engineering and research services	498,705.00
Arab countries Arab countries	EL KAFA'A CO. FOR GENERAL TRADING	Engineering and research services	171,156.59
Arab countries	ELECTRICAL INDUSTRIES COMPANY	Engineering and research services	85,253.10
Arab countries	ELECTRICAL INDUSTRIES COMPANY	Public sector related services	220,554.00
Arab countries	ENAS IBRAHIM RA'FAT AL MUTHAFFAR	Management and admin services	47,000.00
Arab countries	ENAS NA'IM KHAMIS MASRI	Management and admin services	112,200.00
		<u> </u>	,



Location of supplier UNDP continued	Supplier name	Category description	PO value (USD)
Arab countries	FATINA MAZEN MOHAMMAD JAOUNI	Management and admin services	48,000.00
Arab countries	FERAS ABD ALRAHIM HAMDAN MILHEM	Management and admin services	132,000.00
Arab countries	FIRST TRADING AND CONTRACTING CO.	Engineering and research services	515,037.50
Arab countries	GHANEM SONS FOR GENERAL TRADE CO.	Medical equipment	30,283.99
Arab countries	HAMDEE ABDALLAH ZAQOT CO.	Medical equipment	319,145.19
Arab countries	HANDALA COMPANY FOR ENGINEERING CONTRAC	•	852,151.11
Arab countries	HANNA MICHAEL ANDREA YOUNAN	Management and admin services	32,000.00
Arab countries	HATEM YOUSEF AHMAD YOUSEF	Management and admin services	108,000.00
Arab countries	HI MOUDCO COMPANY	Medical equipment	401,683.15
Arab countries	HITTAWY CO. & COUSINS FOR TRADING & CONT	Engineering and research services	495,823.61
Arab countries	HUDA FARID JAMAL IMAM	Management and admin services	30,500.00
Arab countries	IMAD MOHAMAD SAEED HAMMAD	Management and admin services	36,000.00
Arab countries	INTERFARM DRUG STORE ISMAIL HASSAN SHRAIM	Medical equipment	761,969.80
Arab countries Arab countries	JAMAL SONS TELECOM COMPUTER SYSTEMS LTD.	Medical equipment IT and communications equipment	46,214.57 189,500.00
Arab countries	JAMEL SONS CO.	Medical equipment	30,719.61
Arab countries Arab countries	JAMIL IBRAHIM AYOUB RABAH	Management and admin services	50,000.00
Arab countries	JOUDA SON'S COMPANY FOR TRADING	Engineering and research services	708,665.00
Arab countries	KADRIEH SUBHI ISMAIL ABU SHEHADEH	Management and admin services	40,000.00
Arab countries	KASSER AL-ESSE FURNITURE CO.	Furniture	38,502.00
Arab countries	KHWAITER CO.FOR TRADE, INDUSTRY & GEN.CON	Engineering and research services	224,594.93
Arab countries	KIAN CO. FOR GENERAL TRADE	Engineering and research services	934,723.73
Arab countries	Labiba E. I. Shayeb Hilal	Management and admin services	92,390.00
Arab countries	MAHER BASEM RAFIQ HAMDALLAH	Management and admin services	36,000.00
Arab countries	MANSOUR SAID JAMIL ALDAQAQ	Management and admin services	36,000.00
Arab countries	MASOUD AND ALI & PARTNERS CONTR. CO.	Engineering and research services	328,000.00
Arab countries	MASROUJI COMPANY LTD	Medical equipment	143,555.03
Arab countries	MEDICAL SUPPLIES & SERVICES	Medical equipment	111,667.39
Arab countries	MIDDLE EAST PHARMAC. & COSMETICS LAB.CO.	Medical equipment	109,526.34
Arab countries	MOHAMED AHMAD ODEH QASRAWI	Management and admin services	41,604.00
Arab countries	MOHAMMAD KAMEL MAHMUD HADIEH	Management and admin services	50,000.00
Arab countries	MOHAMMAD NABIL NIMR ALMEZEINI	Medical equipment	52,659.58
Arab countries	MOVENPICK HOTEL RAMALLAH	Travel, food and lodging	37,001.00
Arab countries	MUSHTAHA & HASSOUNA CO. LTD	Engineering and research services	1,015,900.00
Arab countries	NATASHA GEORGE IBRAHIM CARMI	Management and admin services	39,200.00
Arab countries	NEW EAST SUPPLIES CO.	Public sector related services	947,369.95
Arab countries	NIVEEN ABDEL AZIZ ALI RAMIYEH	Management and admin services	38,412.00
Arab countries Arab countries	NUHA KHAMIS YOUSEF HUSARY OASIS HOTEL JERICHO	Management and admin services	130,000.00 35,000.00
Arab countries Arab countries	Osamah Daoud Ibrahim Khalili	Travel, food and lodging Management and admin services	92,204.00
Arab countries Arab countries	PALCON CONTRACTING COMPANY	Engineering and research services	138,784.00
Arab countries	PALESTINE MOTORs COMPANY	Motor vehicles and parts	44,692.00
Arab countries	PICK & CALL GENERAL TRADING COMPANY	Engineering and research services	34,364.00
Arab countries	PRICEWATERHOUSECOOPERS	Education and training services	7,700.00
Arab countries	PRICEWATERHOUSECOOPERS	Financial and insurance services	21,175.00
Arab countries	PRICEWATERHOUSECOOPERS	Management and admin services	1,925.00
Arab countries	QUICK TRADE COMPANY	Medical equipment	36,640.16
Arab countries	RABITTA CO. FOR ENGIN., TRADE & GENER. CON	Engineering and research services	662,515.30
Arab countries	RUBA ODEH SHEHADE ZAGHMOURI	Management and admin services	60,000.00
Arab countries	SAAD SONS CO. FOR TRADING & CONTR. CO.	Engineering and research services	580,528.40
Arab countries	SALAH AL DEAN CO. FOR TRADE & CONTRACTIN	Engineering and research services	103,982.80
Arab countries	SALEH ABED SALEH SALEM	Management and admin services	30,000.00
Arab countries	SAMAR ABDELRAHMAN HUSEIN SALAMEH	Management and admin services	30,000.00
Arab countries	SAMEH MARWAN HUMAID	Management and admin services	32,000.00
Arab countries	SAMI GEORGE KARAM	Management and admin services	35,200.00
Arab countries	SATARCO CO. FOR INDUSTRIAL TRADING	Management and admin services	45,180.00
Arab countries	SHANAN SON'S COMPANY	Engineering and research services	186,060.00
Arab countries	SHAWKAT SHAHIN & BROS.GENER. TRAD. & CON	Medical equipment	451,522.45
Arab countries Arab countries	SUHIL HASHIM ABDALLAH ALSAQA TARIFI CONTRACTING AND RECONSTRUCTION CO	Management and admin services	176,628.00 3 505 347 00
Arab countries Arab countries	TARIFI CONTRACTING AND RECONSTRUCTION CO	Engineering and research services Public sector related services	3,505,347.00 65,000.00
Arab countries Arab countries	THREE BROTHERS CO. FOR GENER. CONTRACTIN	Engineering and research services	1,029,060.58
Arab countries Arab countries	TOWER MECHANICAL EQUIPMENT COMPANY	Mining and well drilling equipment	71,500.00
Arab countries	TOWER MECHANICAL EQUIPMENT COMPANY	Motor vehicles and parts	101,000.00
Arab countries	TOWER MECHANICAL EQUIPMENT COMPANY	Power generation machinery	174,400.00
Arab countries	UNITED ELEVATOR CO. LTD.	Tools and general machinery	36,500.00
Arab countries	USAMA J. KUHAIL & PARTNERS	Engineering and research services	299,668.00
Arab countries	VARSEN JOHN ARTIN SHAHIN	Management and admin services	60,300.00
Arab countries	WADY ELGENEINA CO. FOR GEN. TRADE & CONT	Engineering and research services	1,264,500.84
Arab countries	WALED OMAR YOUSEF HROB	Management and admin services	40,000.00
Arab countries	WASSIM HANNA YOUSEF KHAZMO	Management and admin services	89,100.00
Arab countries	XAVIER IGNACIO ABU EID	Management and admin services	42,000.00
Arab countries	YAHYA NIDAL YAHYA KHAWASHKI	Management and admin services	36,000.00
Arab countries	ZANT CO. FOR MEDICAL SUPPLIES & LABS	Medical equipment	100,938.75
Arab countries	ZIADAH ARCHITECTS AND ENGINEERS COMPANY	Engineering and research services	312,000.00
Arab countries	ZIMMO ELECTRONIC CO.	Engineering and research services	48,706.00
Argentina	ALEJANDRO ENRIQUE RAUSCH	Management and admin services	47,248.00
Argentina	AUDITORIA GENERAL DE LA NACION	Management and admin services	92,069.66
Argentina	BEFESA ARGENTINA SA	Management and admin services	37,212.01
Argentina	BERTORA Y ASOCIADOS SRL	Management and admin services	250,000.62
Argentina	Carlos Maira CORREA	Management and admin services	57,500.00
Argentina	CONSORCIO DE PROP. ESMERALDA 114-120-130	Management and admin services	82,304.02
Argentina	DIANA ELISA DELAMERE	Management and admin services	59,400.00
Argentina	GELEC S.R.L.	Management and admin services	34,500.00



Location of supplier	Supplier name	Category description	PO value (USD)
UNDP continued			
Argentina	ISIKAWA SECURITY & BROADCAST S.A.	Management and admin services	30,814.38
Argentina	Maria Onestini	Management and admin services	96,060.00
Argentina	MENENDEZ HNOS. SA	Management and admin services	163,656.03
Argentina	RANKO S.A.	Management and admin services	52,493.44
Argentina	TAISA S.A.	Management and admin services	126,222.83
Argentina	UNION SEGURIDAD 24 SA	Management and admin services	30,565.13
Argentina	USS GUARDIA PRIVADA S.A.	Management and admin services	88,003.71
Armenia	AGRICULTURAL SUPPORT CENTER OF GEGHARKU	N Management and admin services	35,305.91
Armenia	ARTAK MELKONYAN	Management and admin services	52,562.00
Armenia	CAMP VENTURES CJSC	Management and admin services	59,000.00
Armenia	CHANAPARH LLC	Management and admin services	541,376.93
Armenia	ELECTRIC NETWORKS OF ARMENIA CJSC	Management and admin services	30,358.35
Armenia	ENERGY SAVING PROMOTION FOUNDATION NGO	Management and admin services	40,933.00
Armenia	EXCURS LLC	Management and admin services	39,008.19
Armenia	L.A.P.A. LLC	Management and admin services	30,895.63
Armenia	MAGGA PRODUCTION COOPERATIVE	Management and admin services	116,400.00
Armenia	SCIENTIFIC RESEARCH COMPANY GEORISK CJSC	Management and admin services	62,500.00
Armenia	SERVA PLUS LLC	Management and admin services	66,666.67
Armenia	SHEN TANIQ LLC	Management and admin services	114,630.73
Armenia	SOS SYSTEMS LLC	Furniture	48,206.64
Armenia	SOS SYSTEMS LLC	IT and communications equipment	43,944.57
Armenia	SOS SYSTEMS LLC	Management and admin services	95,365.93
Armenia	SOS SYSTEMS LLC	Printing, photo and AV equipment	26,247.48
Armenia	TIGRAN METS CJSC	IT and communications equipment	208.24
Armenia	TIGRAN METS CJSC	Transportation, storage, mail services	48,739.09
Armenia	VERL LLC	Management and admin services	85,755.89
Armenia	YOUNG FORESTERS UNION	Management and admin services	35,958.55
Asia not elsewhere specified	Yu-Chieh Hsu	Management and admin services	45,600.00
Australia	Abt Associates	Management and admin services	45,000.00
Australia	ADEA POWER CONSULTING PTY LTD	Engineering and research services	32,065.00
Australia	ADEA POWER CONSULTING PTY LTD	Management and admin services	508,550.06
Australia	AMEX EXPORT-IMPORT GMBH	-	200,070.47
	AMEX EXPORT-IMPORT GMBH	Farming, fishing equipment	
Australia Australia	ANN LUND	Motor vehicles and parts	3,400.00
		Management and admin services	32,760.00
Australia	Anne Veronica MARTIN	Financial and insurance services	44,265.24
Australia	Benjamin McNair	Management and admin services	124,333.44
Australia	BRENDAN THOMAS QUINN	Management and admin services	39,600.00
Australia	CATALPA INTERNATIONAL LTD	IT and communications equipment	125,179.80
Australia	CHANDU BHANDARI	Management and admin services	114,000.00
Australia	CHARMAINE RODRIGUES	Management and admin services	32,200.00
Australia	CLEAR HORIZON CONSULTING PTY LTD	Engineering and research services	83,945.00
Australia	CODAN LTD	IT and communications equipment	187,165.63
Australia	CODAN LTD	Transportation, storage, mail services	10,049.52
Australia	COWLING PHILIP MARK	Management and admin services	31,675.00
Australia	DALE YOUNG	Management and admin services	209,013.12
Australia	DAVID GOODMAN PAYNE	Management and admin services	39,000.00
Australia	David Malcolm Sargent	Management and admin services	56,000.00
Australia	DESIGNBUILDER SOFTWARE AUSTRALIA	IT and communications equipment	67,176.00
Australia	EC & V PTY LIMITED	Environmental services	51,032.85
Australia	EMMA FULU	Management and admin services	34,000.00
Australia	Fay Daoud	Management and admin services	89,000.00
Australia	Gelami PTY LTD ATF SJC TRUST	Management and admin services	41,400.00
Australia	Geoffrey John Dews	Management and admin services	55,000.00
Australia	Gordon Stanger	Management and admin services	54,077.00
Australia	IAN WALLACE MANSFIELD	Management and admin services	60,000.00
Australia	INTERNATIONAL COUNCIL FOR LOCAL ENV	Management and admin services	44,258.42
Australia	JANINE TWYMAN MILLS	Management and admin services	34,800.00
Australia	JOHN EDWARD GODWIN	Management and admin services	31,250.00
Australia	KRISTA BLAYE LEE-JONES	Management and admin services	66,625.30
Australia	LAND EQUITY INTERNATIONAL PTY LTD	Management and admin services	64,000.00
Australia	Leanne Laura Mckay	Management and admin services	35,000.00
Australia	LEIBEL NATHAN THOMAS MORGAN	Management and admin services	79,800.00
Australia	LUND ANN	Management and admin services	41,826.00
Australia	Matthew Serventy	Management and admin services	81,900.00
Australia	NATHAN THOMAS MORGAN LIEBEL	Management and admin services	36,600.00
Australia	NATIONAL SEROLOGY REFERENCE LABORATORY	Healthcare services	186,782.50
Australia	NICOLA S GLENDINING	Management and admin services	34,598.74
Australia	PETER WULF	Management and admin services	260,000.00
Australia	PETER WULF	Transportation, storage, mail services	10,000.00
Australia	PHILIP COWLING	Management and admin services	36,925.00
Australia	PHILIP MARK COWLING	Management and admin services	79,340.00
Australia	PHILLIP HAWES	Management and admin services	260,000.00
Australia	PHILLIP HAWES	Transportation, storage, mail services	13,000.00
Australia	PHILLIP HAWES PHILLIP HAWES	Transportation, storage, mail services Travel, food and lodging	5,000.00
Australia	PIERS GILLESPIE	Management and admin services	37,725.00
Australia	PONTRE Marie Jacqueline	-	39,000.00
	•	Management and admin services	
Australia	REBECCA JANE BENSON	Management and admin services	63,840.00
Australia	REED INTERNATIONAL BOOKS AUSTRALIA	Editorial, design, graphic services	109,010.96
Australia	ROBERT JAMES MURRAY OAKESHOTT	Management and admin services	46,596.84
Australia	ROMOLO TASSONE	Management and admin services	270,900.00
Australia	ROMOLO TASSONE	Transportation, storage, mail services	6,500.00
Australia	ROMOLO TASSONE	Travel, food and lodging	2,500.00
Australia	ROSAMUND GRADY	Management and admin services	105,810.55
Australia	ROSS GORDON HOPKINS	Management and admin services	146,028.00



Location of supplier UNDP continued	Supplier name	Category description	PO value (USD)
Australia	SMALL SURFACES PTY LTD	Management and admin services	200,391.07
Australia	SMALL WORLD STORIES	Management and admin services	69,300.00
Australia	THAN TUN	Management and admin services	27,600.00
Australia	THAN TUN	Transportation, storage, mail services	3,000.00
Australia	THAN TUN	Travel, food and lodging	3,620.00
Australia	The University of Queensland	Management and admin services	105,749.00
Australia	TROPICAL AGRICULTURE CONSULTANTS PTY LTD	Management and admin services	55,365.00
Australia	Vanessa Louise O'Keefe	Management and admin services	60,100.00
Australia	WATER TECHNOLOGY PTY LTD	Management and admin services	80,000.00
Australia	WOLFGANG HAAS	Management and admin services	50,642.00
Australia	WORTHING ROSS RONALD	Management and admin services	591,566.00
Austria	AMEX Export Import	Laboratory and testing equipment	84,309.51
Austria	AMEX Export Import	Medical equipment	152,218.43
Austria	AMEX Export Import	Pharmaceuticals, contraceptives, vaccines	15,806.91
Austria		Transportation, storage, mail services	
	AMEX EXPORT IMPORT CMBH		16,987.54
Austria	AMEX EXPORT IMPORT CMBH	Financial and insurance services	1,950.00
Austria	AMEX EXPORT IMPORT CARRIL	Industrial manufacturing services	1,728.00
Austria	AMEX EXPORT IMPORT GMBH	IT and communications equipment	12,648.02
Austria	AMEX EXPORT-IMPORT GMBH	Laboratory and testing equipment	1,358,761.02
Austria	AMEX EXPORT-IMPORT GMBH	Management and admin services	48,343.21
Austria	AMEX EXPORT-IMPORT GMBH	Material handling machinery	4,585.54
Austria	AMEX EXPORT-IMPORT GMBH	Medical equipment	4,035,398.38
Austria	AMEX EXPORT-IMPORT GMBH	Pharmaceuticals, contraceptives, vaccines	315,372.90
Austria	AMEX EXPORT-IMPORT GMBH	Transportation, storage, mail services	270,711.52
Austria	AMEX EXPORT IMPORT GmbH	Material handling machinery	75,546.38
Austria	AMEX EXPORT IMPORT GmbH	Medical equipment	200,888.20
Austria	AMEX EXPORT IMPORT GmbH	Motor vehicles and parts	12,919.62
Austria	AMEX EXPORT IMPORT GmbH	Pharmaceuticals, contraceptives, vaccines	199,136.09
Austria	AMEX EXPORT IMPORT GmbH	Transportation, storage, mail services	25,279.68
Austria	ANDRAS CSABA DARABANT	Management and admin services	23,553.29
Austria	ANDRAS CSABA DARABANT	Travel, food and lodging	15,873.02
Austria	ANNA MARIA LEICHTFRIED	Management and admin services	39,782.57
Austria	Christoph Samba Henrich	Management and admin services	77,000.00
Austria	CPM CONSULTING	Education and training services	87,885.00
Austria	ENERGY CHANGES PROJEKTENTWICKLUNG GMBH	Management and admin services	40,924.00
Austria	Kommunalkredit Public Consulting GmbH	Environmental services	58,025.00
Austria	MANFRED STOCKMAYER	Management and admin services	86,720.00
Austria	MarieLuise KIND	Financial and insurance services	48,760.92
Austria	Molnlycke Health Care GmbH	Medical equipment	738,219.44
Austria	OAR REGIONALBERATUNG GMBH	Politics and civic affairs services	36,230.00
Austria	SANDOZ GmbH	Medical equipment	857,200.00
Austria	Secretary General of the OSCE	Editorial, design, graphic services	2,400.00
Austria	Secretary General of the OSCE	Management and admin services	2,600.00
Austria	Secretary General of the OSCE	Paper materials and products	4,504.23
Austria	Secretary General of the OSCE	Politics and civic affairs services	25,000.00
Austria	Secretary General of the OSCE		7,200.00
Austria	Secretary General of the OSCE	Transportation, storage, mail services	17,200.00
	VWR International GmbH	Travel, food and lodging	
Austria	VWR International GmbH	Distribution equipment	72,252.98
Austria		Laboratory and testing equipment	521,236.87
Austria	VWR International GmbH	Material handling machinery	1,495.00
Austria	VWR International GmbH	Medical equipment	4,101,898.97
Austria	VWR International GmbH	Politics and civic affairs services	123,022.30
Austria	VWR International GmbH	Transportation, storage, mail services	50,235.90
Azerbaijan	"ZOOM" MMC	Engineering and research services	37,153.87
Azerbaijan	AIM Agroservis LLC	Farming, fishing, forestry services	43,737.50
Azerbaijan	AIM Aqroservis LLC	Transportation, storage, mail services	43,737.50
Azerbaijan	AKADEMKITAB MMC	Editorial, design, graphic services	39,099.00
Azerbaijan	Alfa Marine LLC	Transportation, storage, mail services	91,000.00
Azerbaijan	Alten Group LLC	Transportation, storage, mail services	120,100.00
Azerbaijan	Alyans Qrup LLC	Building and maintenance services	44,339.10
Azerbaijan	AM-M Line MMC	Building and maintenance services	30,615.38
Azerbaijan	ASES-S Ltd	Engineering and research services	344,327.37
Azerbaijan	Ata Texnologiya MMC	Transportation, storage, mail services	49,959.00
Azerbaijan	ATIS LLC	Education and training services	40,000.00
Azerbaijan	Aysel Vazirova	Management and admin services	79,306.00
Azerbaijan	Az LUT MMC	Farming, fishing, forestry services	46,000.00
Azerbaijan	AZE LEGAL SERVIS MMC	Travel, food and lodging	42,876.43
Azerbaijan	AZECOLAB Company	Environmental services	49,000.00
Azerbaijan	AZGUNTEX LLC	Transportation, storage, mail services	136,378.12
Azerbaijan	AzNetComp MMC	Transportation, storage, mail services	61,038.87
Azerbaijan	Buijs Agro-Services	Transportation, storage, mail services	33,695.00
Azerbaijan	Contrast Company	Editorial, design, graphic services	2,082.00
Azerbaijan	Contrast Company	Transportation, storage, mail services	5,645.00
Azerbaijan	Contrast Company	Travel, food and lodging	71,661.00
Azerbaijan	Datum LLC	Education and training services	48,000.00
Azerbaijan	David Malcolm	Management and admin services	62,500.00
Azerbaijan	EkoSfera Social-¿cology Centre	Education and training services	87,000.00
Azerbaijan	EMBAWOOD	Transportation, storage, mail services	146,842.05
Azerbaijan	Farman Nabiyev	Management and admin services	34,095.36
•	•	Ţ.	
Azerbaijan	Flame Towers Fairmont hotel Baku	Travel, food and lodging	48,341.30
Azerbaijan	GGP CONSULT LLC	Travel, food and lodging	35,015.28
Azerbaijan	Glorie Schapendokter	Transportation, storage, mail services	32,575.30
Azerbaijan	Ilgar-MR MMC	Politics and civic affairs services	77,625.00
Azerbaijan	Ilyas Safarli	Management and admin services	47,429.63



Location of supplier UNDP continued	Supplier name	Category description	PO value (USD)
Azerbaijan	INPEKS.N MMC	Travel, food and lodging	42,343.95
Azerbaijan	IT Solutions LLC	Transportation, storage, mail services	59,900.00
Azerbaijan	JUAN FERNANDEZ SAINZ	Management and admin services	41,280.00
Azerbaijan	KartEco Ltd	Environmental services	117,000.00
Azerbaijan	KartEco Ltd	Farming, fishing, forestry services	48,600.00
Azerbaijan	KER MMC	Engineering and research services	44,882.07
Azerbaijan	KIM Construction	Transportation, storage, mail services	59,990.00
Azerbaijan	MA Services	Transportation, storage, mail services	71,950.00
Azerbaijan	Mercan-M MMC	Building and maintenance services	40,574.92
Azerbaijan	MiltonDavid Keith	Management and admin services	76,940.00
Azerbaijan	Mir Holding LLC	Travel, food and lodging	32,321.43
Azerbaijan	My Group Cooperation MMC	Education and training services	41,000.00
Azerbaijan	Naila Hashimova	Management and admin services	37,534.21
Azerbaijan	National School of Public Administration	Education and training services	40,404.00
Azerbaijan	Olimp Muhendis Xidmetleri MMC	Engineering and research services	30,000.00
Azerbaijan	Parviz LLC	Transportation, storage, mail services	64,230.00
Azerbaijan	Pasquale Scandizzo	Management and admin services	35,000.00
Azerbaijan	Perlit LLC	Farming, fishing, forestry services	82,150.00
Azerbaijan	Rakic Severin	Management and admin services	31,790.00
Azerbaijan	SADIG Limited Liability Company	Farming, fishing, forestry services	79,400.00
Azerbaijan	Sahil Supply Plus LLC	Engineering and research services	47,323.88
Azerbaijan	SATMAN Limited Liability Company	Transportation, storage, mail services	48,000.00
Azerbaijan	SEM-AZ	Transportation, storage, mail services	143,198.76
Azerbaijan	UNUS Construction and Enginneering	Farming, fishing, forestry services	89,800.00
Azerbaijan	Vitam ADV	Editorial, design, graphic services	87,987.50
Azerbaijan	Vugar Bayramov	Management and admin services	44,503.31
Azerbaijan	Xazar Inshaat Ko LLC	Transportation, storage, mail services	72,000.00
Azerbaijan	Yeni Motor Ltd BVI	Transportation, storage, mail services	119,200.00
Bahrain	Fawaz Mohamed Rafea Shakralla	Management and admin services	73,209.60
Bahrain	INTERNATIONAL SOS (GULF) WLL	Financial and insurance services	124,117.00
Bahrain	Khalid Ahmed Burashid	Management and admin services	55,702.92
Bangladesh	ACNABIN	Engineering and research services	48,763.25
Bangladesh	Bangla Telefilm	Politics and civic affairs services	60,687.91
Bangladesh	Bangladesh Enterprise Institute	Education and training services	40,687.00
Bangladesh	Bangladesh Legal Aid and Services Trust	Education and training services	160,121.84
Bangladesh	Bangladesh Society for Enforsement of	Politics and civic affairs services	44,759.43
Bangladesh	Bitopi Advertising Ltd.	Politics and civic affairs services	123,479.77
Bangladesh	BRAC Institute of Governance and	Engineering and research services	108,727.27
Bangladesh	BRAC University	Environmental services	98,255.12
Bangladesh	Centre for Genocide Studies	Engineering and research services	78,212.54
Bangladesh	CEP - BHDC	Editorial, design, graphic services	764.95
Bangladesh	CEP - BHDC	Education and training services	229,184.84
Bangladesh	CEP - BHDC	Engineering and research services	709.83
Bangladesh	CEP - BHDC	Fuels and lubricants etc.	3,443.90
Bangladesh	CEP - BHDC	IT and communications equipment	893.14
Bangladesh	CEP - BHDC	Management and admin services	67,346.94
Bangladesh	CEP - BHDC	Motor vehicles and parts	4,338.12
Bangladesh	CEP - BHDC	Office equipment	2,602.09
Bangladesh	CEP - BHDC	Printing, photo and AV equipment	765.55
Bangladesh	CEP - BHDC	Public sector related services	2,770.43
Bangladesh	CEP - BHDC	Travel, food and lodging	9,948.99
Bangladesh	Chairman, RHDC - Community Empowerment	Editorial, design, graphic services	382.17
Bangladesh	Chairman, RHDC - Community Empowerment	Education and training services	310,110.61
Bangladesh	Chairman, RHDC - Community Empowerment	Engineering and research services	964.29
Bangladesh	Chairman, RHDC - Community Empowerment	Fuels and lubricants etc.	5,510.23
Bangladesh	Chairman, RHDC - Community Empowerment	IT and communications equipment	1,910.83
Bangladesh	Chairman, RHDC - Community Empowerment	Management and admin services	84,642.91
Bangladesh	Chairman, RHDC - Community Empowerment	Motor vehicles and parts	12,101.91
Bangladesh	Chairman, RHDC - Community Empowerment	Office equipment	3,061.26
Bangladesh	Chairman, RHDC - Community Empowerment	Public sector related services	3,260.23
Bangladesh	Chairman, RHDC - Community Empowerment	Travel, food and lodging	11,307.67
Bangladesh	CLIFFORD KEITH RODRIGUES	IT and communications equipment	33,570.00
Bangladesh	CLIFFORD KEITH RODRIGUES	Management and admin services	34,240.00
Bangladesh	DANOFFICE	IT and communications equipment	75,923.00
Bangladesh	DANOFFICE	Office equipment	6,098.00
Bangladesh	DANOFFICE	Transportation, storage, mail services	807.00
Bangladesh	Department of Public Administration, Uni	Public order and security services	56,925.14
Bangladesh	Director General Governance Innovation U	Engineering and research services	30,000.00
Bangladesh	Eco-Social Development Organization	Education and training services	172,003.45
Bangladesh	Fouzul Kabir Khan	Management and admin services	60,000.00
Bangladesh	Fouzul Kabir Khan	Transportation, storage, mail services	418.83
Bangladesh	HELAL UDDIN	Management and admin services	50,000.00
Bangladesh	Hirendra Kumar Das	Management and admin services	30,239.24
Bangladesh	IDB-Bangladesh Islamic Solidar	Public sector related services	37,182.63
Bangladesh	Institute of Forestry & Environmental	Politics and civic affairs services	115,091.66
Bangladesh	INTEGRATED SECURITY SERVICES LTD	Public order and security services	65,952.72
Bangladesh	Khagrachari Hill District Council - CEP	Editorial, design, graphic services	382.17
Bangladesh	Khagrachari Hill District Council - CEP	Education and training services	223,512.29
Bangladesh	Khagrachari Hill District Council - CEP	Engineering and research services	803.58
Bangladesh	Khagrachari Hill District Council - CEP	Fuels and lubricants etc.	6,581.63
Bangladesh	Khagrachari Hill District Council - CEP	Management and admin services	73,469.43
Bangladesh	Khagrachari Hill District Council - CEP	Office equipment	4,132.65
Bangladesh	Khagrachari Hill District Council - CEP	Public sector related services	3,214.30
Bangladesh	Khagrachari Hill District Council - CEP	Travel, food and lodging	9,948.99
-	-	* *	,



Location of supplier UNDP continued	Supplier name	Category description	PO value (USD)
Bangladesh	Madaripur Legal Aid Association	Education and training services	129,055.71
Bangladesh	Md. Monjer Hossain	Management and admin services	60,000.00
Bangladesh	Md. Saidur Rahman	Management and admin services	31,337.52
Bangladesh	NGen IT	IT and communications equipment	41,533.26
Bangladesh	NILOY MOTORS LTD.	Motor vehicles and parts	237,874.02
Bangladesh	Omega Exim Limited	Industrial manufacturing machinery	37,442.52
Bangladesh	Participatory Mgt Initiative for Dev	Education and training services	31,738.86
Bangladesh	SiS Inflexionpoint (BD) Ltd.	IT and communications equipment	71,054.00
Bangladesh	Solar E Technology Australia	Engineering and research services	91,240.84
Bangladesh	South Asian Network on Economic Modeling	Engineering and research services	39,533.02
Bangladesh	Tech Valley Solutions Limited	Electrical systems components	9,216.00
Bangladesh	Tech Valley Solutions Limited	IT and communications equipment	32,845.00
Bangladesh	Tech Valley Solutions Limited	Security and safety equipment	92,190.98
Bangladesh	UPPRNUTRITIONCHITTAGONG	Education and training services	19,250.35
Bangladesh	UPPRNUTRITIONCHITTAGONG	Engineering and research services	57.51
Bangladesh	UPPRNUTRITIONCHITTAGONG	Industrial manufacturing services	76.68
Bangladesh	UPPRNUTRITIONCHITTAGONG	Management and admin services	14,814.05
Bangladesh	UPPRNUTRITIONCHITTAGONG	Paper materials and products	210.87
Bangladesh	UPPRNUTRITIONCHITTAGONG	Public sector related services	19.17
Bangladesh	UPPRNUTRITIONCHITTAGONG	Transportation, storage, mail services	325.88
Bangladesh	WALTON Hi-Tech Industries Ltd.	Engineering and research services	500,000.00
ů.	Wave Foundation		123,942.98
Bangladesh Barbados	AMALGAMATED SECURITY SERVICES LTD.	Education and training services	
	Bibi Saudia Rahat	Public order and security services	36,207.03
Barbados		Management and admin services	79,056.00
Barbados	CARIBBEN LED LIGHTING INC	Electrical systems components	53,521.28
Barbados	GRAND HOTEL LIMITED	Education and training services	37,348.21
Barbados	J F CLARKE CONSULTING	Politics and civic affairs services	105,000.00
Barbados	Roland Clarke	Management and admin services	39,000.00
Belarus	DELTAGIDROSTROI, CHSUP	Industrial manufacturing machinery	94,137.54
Belarus	Diapal UP	Industrial manufacturing machinery	133,900.24
Belarus	Gol. spec. konstr. biuro po obor. microc	Building and maintenance services	57,382.50
Belarus	Gol. spec. konstr. biuro po obor. microc	Industrial manufacturing machinery	51,054.39
Belarus	Gol. spec. konstr. biuro po obor. microc	Transportation, storage, mail services	8,007.76
Belarus	GRODNOZHILSTROY OAO	Building and maintenance services	536,188.02
Belarus	IRYNA TSERAKHAVA	Management and admin services	45,511.20
Belarus	Mak-Trest CHPUP	Building and maintenance services	70,813.26
Belarus	Novye technologii ODO	Building and maintenance services	83,693.77
Belarus	PROFI-AGROPARK CHTPUP	Farming, fishing equipment	57,360.65
Belarus	SIARHEI TSERAKHAU	Management and admin services	50,884.20
Belarus	TATSIANA PTASHNIK	Management and admin services	90,400.00
Belarus	Upravl. kap. strioit. g. Mogilieva KUP	Building and maintenance services	414,643.91
Belarus	Volozhinskoe RSU, KUP	Engineering and research services	36,428.72
Belgium	Alana Craigen	Management and admin services	57,708.00
Belgium	AM SEVA DEPANNAGES	Public order and security services	103,417.90
Belgium	ANNE-MARIE LUTGARDE CLUCKERS	Management and admin services	58,000.00
Belgium	AXYOM SPRL	Education and training services	39,250.00
Belgium	BCD TRAVEL	Transportation, storage, mail services	30,473.80
Belgium	BD INTERNATIONAL	IT and communications equipment	120.00
Belgium	BD INTERNATIONAL	Laboratory and testing equipment	41,140.00
Belgium	BD INTERNATIONAL	Management and admin services	2,280.00
Belgium	BD INTERNATIONAL	Medical equipment	459,321.87
Belgium	BD INTERNATIONAL	Transportation, storage, mail services	1,020.00
Belgium	Becton Dickinson	Education and training services	3,270.00
Belgium	Becton Dickinson	Medical equipment	957,306.59
•	Becton Dickinson	Transportation, storage, mail services	8,550.00
Belgium			
Belgium	BECTON DICKINSON INTERNATIONAL	IT and communications equipment	911.63
Belgium	BECTON DICKINSON INTERNATIONAL	Laboratory and testing equipment	18,241.00
Belgium	BECTON DICKINSON INTERNATIONAL	Medical equipment	364,917.84
Belgium	BECTON DICKINSON INTERNATIONAL	Pharmaceuticals, contraceptives, vaccines	55,417.25
Belgium	BECTON DICKINSON INTERNATIONAL	Transportation, storage, mail services	9,012.00
Belgium	BNP PARIBAS REAL ESTATE PROPERTY MGMT BE	Management and admin services	13,417.33
Belgium	BNP PARIBAS REAL ESTATE PROPERTY MGMT BE	Public sector related services	271,647.02
Belgium	CHARLOTTE MARC DE BRUYNE	Management and admin services	35,000.00
Belgium	CIGNA International Health Services BVBA	Financial and insurance services	248,271.18
Belgium	COLLEGE OF EUROPE	Education and training services	90,400.93
Belgium	COLLEGE OF EUROPE, BRUGES	Education and training services	36,789.35
Belgium	DAVID WILLIAM SHARROCK	Management and admin services	36,550.00
Belgium	DURANT ISABELLE	Management and admin services	30,400.00
Belgium	Ecorem NV	Environmental services	63,059.00
Belgium	ETS. A. MENART SPRL	Engineering and research services	247,019.00
Belgium	FRANCESCA ARIANNA FATA	Management and admin services	30,000.00
Belgium	HOLISTIC Spr	Education and training services	199,947.00
Belgium	LE NOUVEAU PALACE SA	Travel, food and lodging	40,110.54
Belgium	LOTTE GEUNIS	Management and admin services	114,308.44
Belgium	Margaux Victoire Lecardonnel	Management and admin services	58,245.00
Belgium	MIGUEL EDDY COULIER	Management and admin services	108,040.00
Belgium	NEIF MONTOYER SPRL	Management and admin services	1,376,294.45
Belgium	NEIF MONTOYER SPRL	Travel, food and lodging	34,635.40
Belgium	PRONOVIX	Public sector related services	163,640.00
Belgium	Quentin Coolen	Management and admin services	87,000.00
Belgium	SAFEGE CONSULTING ENGINEERS	Management and admin services	857,801.46
Belgium	SEARCH FOR COMMON GROUND	Management and admin services	37,897.00
Belgium	SEARCH FOR COMMON GROUND	Politics and civic affairs services	731,042.48
Belgium	Sebastien Vauzelle	Management and admin services	42,000.00
3			12,000.00



Location of supplier UNDP continued	Supplier name	Category description	PO value (USD)
Belgium	SILVIA TOVAR JARDON	Management and admin services	48,527.50
Belgium	SITA Decontamination N.V.	Environmental services	59,876.40
Belgium	TECHNICAL SECURITY SPRL	Building and maintenance services	33,651.65
Belgium	THIERRY KAYA OUINDI	Management and admin services	34,394.88
Belgium	TRANSTEC	Management and admin services	49,772.55
Belgium	TRANSTEC S.A.	Management and admin services	457,270.04
Belgium	TRANSTEC SA	Engineering and research services	30,236.82
Belgium	TRANSTEC SA	Management and admin services	271,383.31
Belgium	VERBATIMS ASBL	Financial and insurance services	-
Belgium	VERBATIMS ASBL	Management and admin services	53,211.82
Belize	BELIZE DIESEL AND EQUIPMENT CO LTD	Motor vehicles and parts	68,000.00
Belize	BRAVO INVESTMENTS LTD.	Motor vehicles and parts	30,000.00
Benin	ACDD	Management and admin services	66,013.83
Benin	ALASTAIRE SENA ALINSATO	Management and admin services	57,093.04
Benin	ANGELO MAKPENON	Management and admin services	39,873.22
Benin	ANTOINE DEHA	Management and admin services	178,750.00
Benin	ANTOINE HOUMBOUKE YOVO	Management and admin services	32,624.60
Benin	BERTIN KOSSI ASSOGBA NONGNIDE	Management and admin services	31,982.31
Benin	BONAVENTURE BOKONON GANTA	Management and admin services	32,743.78
Benin	CETEX - CONSULT	Public sector related services	59,308.16
Benin	CLEMENT D. DOSSOU-YOVO	Management and admin services	38,741.72
Benin	CODJO CHRISTOPHE KOUGNIAZONDE	Management and admin services	52,335.28
Benin	ENAM-BENIN	Politics and civic affairs services	81,060.40
Benin	ETS ABEILLES CONSTRUCTION	Public sector related services	82,305.64
Benin	ETS Esperance 2001	Public sector related services	80,437.64
Benin	FELIX ZINSOU	Management and admin services	65,789.17
Benin	FONDATION DU RISQUE	Management and admin services	40,000.00
Benin	FORAG SA	Engineering and research services	64,468.77
Benin	FORATEC SARL	Public sector related services	94,128.61
Benin	FRANCOIS CORNEILLE KEDOWIDE	Management and admin services	65,044.28
Benin	GROUPEMENT ASEMI	Politics and civic affairs services	60,524.28
Benin	GROUPEMENT ASEMI	Public sector related services	30,579.92
Benin	KZ FILS	Engineering and research services	45,743.26
Benin	LAURENT CAMILLE GLIN	Management and admin services	42,819.80
Benin	LOUIS BERNARD CHETEU	Management and admin services	96,000.00
Benin	NET ENTREPRISE	Engineering and research services	40,930.27
Benin	SOULE ADAM ABOU BOUCARY	Management and admin services	32,021.00
Benin	SYLVAIN THEODULE DEGBE	Management and admin services	54,800.00
Benin	TOYOTA GIBRALTAR	Motor vehicles and parts	439,214.37
Bhutan	Dah Chzen Motors	Motor vehicles and parts	38,689.13
Bhutan	FRANCIS PIO SMITH	Management and admin services	40,797.00
Bhutan	Keyvan Amir Izadi	Management and admin services	46,269.30
Bhutan	Sonam Tenzin Builders	Structures, construction components	49,387.61
Bhutan	TASHI UGYEN	Management and admin services	65,745.00
Bhutan	THINLEY PENJORE	Management and admin services	102,000.00
Bhutan	THINLEY PENJORE	Transportation, storage, mail services	1,800.00
Bolivia (Plurinational State of)	DISTRIBUIDORA PUNTO SUR	Sports and recreational equipment	38,820.00
Bolivia (Plurinational State of)	EDITORIAL QUATRO HERMANOS	Editorial, design, graphic services	31,830.15
Bolivia (Plurinational State of)	GUSTAVO FERNANDEZ SAAVEDRA	Management and admin services	37,792.00
Bolivia (Plurinational State of)	JAVIER RODOLFO JAHNSEN	Financial and insurance services	
Bolivia (Plurinational State of)	JAVIER RODOLFO JAHNSEN	Management and admin services	30,250.00
Bolivia (Plurinational State of)	JIMENA SAAVEDRA GUTIERREZ	Management and admin services	439,496.00
Bolivia (Plurinational State of)	LUIS ALFONSO PARDO BARRIENTOS	Management and admin services	30,390.72
Bolivia (Plurinational State of)	MISION VERDE	Politics and civic affairs services	40,151.60
Bolivia (Plurinational State of)	NOSIGLIA SPORT LTDA	Motor vehicles and parts	102,562.00
Bolivia (Plurinational State of)	PAOLA MARCELA BALLON FERNANDEZ	Management and admin services	32,000.00
Bolivia (Plurinational State of)	PROQUIM SA	Medical equipment	45,308.00
Bolivia (Plurinational State of)	RAUL MENDOZA CALDERON	Published products	123,974.18
Bolivia (Plurinational State of)	S.G. QUALITY PUBLICIDAD Y NEGOCIOS	Editorial, design, graphic services	45,957.21
Bolivia (Plurinational State of)	SALAS ACARAPI JUAN CARLOS	Management and admin services	32,995.68
Bolivia (Plurinational State of)	SERVIRACK SRL	Material handling machinery	66,504.00
Bolivia (Plurinational State of)	SNV BOLIVIA	Education and training services	66.66
Bolivia (Plurinational State of)	SNV BOLIVIA	Financial and insurance services	3,054.26
Bolivia (Plurinational State of)	SNV BOLIVIA	Management and admin services	17,433.32
Bolivia (Plurinational State of)	SNV BOLIVIA	Transportation, storage, mail services	5,335.74
Bolivia (Plurinational State of)	SNV BOLIVIA	Travel, food and lodging	6,704.98
Bolivia (Plurinational State of)	TAIYO MOTORS S.A.	Motor vehicles and parts	31,200.00
Bolivia (Plurinational State of)	UNICEF	Management and admin services	1,880.01
Bolivia (Plurinational State of)	UNICEF	Sports and recreational equipment	175,240.01
Bolivia (Plurinational State of)	UNICEF	Transportation, storage, mail services	4,528.24
	VICAR 1961 SA	Power generation machinery	37,854.27
Bolivia (Plurinational State of)	AC KRZELJ DOO LIVNO	•	
Bosnia and Herzegovina		Motor vehicles and parts	155,438.59
Bosnia and Herzegovina	AD ZVORNIK PUTEVI	Building and maintenance services	194,006.55
Bosnia and Herzegovina	AGI DOO	Engineering and research services	240,662.41
Bosnia and Herzegovina	AGRO-STROJ DOO	Farming, fishing equipment	30,876.27
Bosnia and Herzegovina	AGROUNY DOO	Farming, fishing equipment	138,926.71
Bosnia and Herzegovina	AGROLUX DOO	Live plant and animal material	190,421.90
Bosnia and Herzegovina	AGROMEHANIKA KOMERC	Farming, fishing equipment	46,644.58
Bosnia and Herzegovina	ALEM SISTEM	Farming, fishing, forestry services	31,635.72
Bosnia and Herzegovina	ALFA THERM GRIJANJE I KLIMATIZACIJA	Engineering and research services	31,335.00
Bosnia and Herzegovina	ALMY-TRANSPORT doo	Engineering and research services	143,286.97
Bosnia and Herzegovina	ALUWOOD INZINJERING	Engineering and research services	33,555.03
Bosnia and Herzegovina	AM MEDJUGORJE DOO	Engineering and research services	584,080.38
Bosnia and Herzegovina	AMMSOL DOO	Engineering and research services	226,393.33



Location of supplier UNDP continued	Supplier name	Category description	PO value (USD)
	AMDA JASADEVIC	Management and admin convices	40 194 40
Bosnia and Herzegovina	AMRA JASAREVIC	Management and admin services	40,184.40
Bosnia and Herzegovina	ARS INZENJERING	Building and maintenance services	32,803.14
Bosnia and Herzegovina	ATTRADE DOO	Live plant and animal material	160,354.70
Bosnia and Herzegovina	BC GRADNJA DOO	Engineering and research services	212,078.26 78,914.85
Bosnia and Herzegovina	BIOS EXPORT IMPORT BIOS EXPORT IMPORT	Farming, fishing equipment	
Bosnia and Herzegovina Bosnia and Herzegovina	BORAM MARKETING	Live plant and animal material	37,758.10 34,241.18
Ţ.	BORO TERM DOO	Editorial, design, graphic services	38,535.07
Bosnia and Herzegovina		Engineering and research services	
Bosnia and Herzegovina	BOSNAPLAST DOO	Farming, fishing equipment	31,878.82
Bosnia and Herzegovina	CETEOR COSIC PROMEY DOO	Financial and insurance services	97,765.43
Bosnia and Herzegovina	COSIC PROMEX DOO	Engineering and research services	124,960.72
Bosnia and Herzegovina	DALILA JABUCAR	Management and admin services	31,500.00
Bosnia and Herzegovina	DEJOKOP DOO BOK	Engineering and research services	54,127.49
Bosnia and Herzegovina	DOO PROMAKS	Engineering and research services	42,962.07
Bosnia and Herzegovina	DZENA DOO	Engineering and research services	119,873.96
Bosnia and Herzegovina	DZENA DOO	Financial and insurance services	43,209.07
Bosnia and Herzegovina	E+E+E-ENERGY D.O.O.	Engineering and research services	148,847.98
Bosnia and Herzegovina	E+E+E-ENERGY D.O.O.	Financial and insurance services	31,263.92
Bosnia and Herzegovina	EDA AGENCIJA ZA RAZVOJ PREDUZECA	Politics and civic affairs services	38,477.76
Bosnia and Herzegovina	EMIR COMERC KURBEGOVIC	Engineering and research services	69,416.02
Bosnia and Herzegovina	ENERGO SISTEM DOO	Power generation machinery	48,605.86
Bosnia and Herzegovina	ENERGOTEHNIKA DOO	Engineering and research services	35,113.46
Bosnia and Herzegovina	FONDACIJA ZA RAZVOJ I DEMOKRATIJU	Politics and civic affairs services	44,663.24
Bosnia and Herzegovina	FOUNDATION NETWORKS	Politics and civic affairs services	99,531.87
Bosnia and Herzegovina	FOUNDATION NETWORKS	Public sector related services	14,218.84
Bosnia and Herzegovina	GD GRAZIT DOO	Engineering and research services	248,790.01
Bosnia and Herzegovina	GEO PUT MAGLAJ	Engineering and research services	104,830.72
Bosnia and Herzegovina	GLOVIS ZENICA	Engineering and research services	58,923.59
Bosnia and Herzegovina	GLOVIS ZENICA	Sports and recreational equipment	31,164.50
Bosnia and Herzegovina	GODIMERC	IT and communications equipment	32,916.28
Bosnia and Herzegovina	GRADJ PROMET DOO	Engineering and research services	40,314.47
Bosnia and Herzegovina	GRADJENJE PALE	Building and maintenance services	211,640.28
Bosnia and Herzegovina	GRADJENJE PALE	Engineering and research services	435,601.51
Bosnia and Herzegovina	GRADNJA DOO	Engineering and research services	86,373.76
Bosnia and Herzegovina	GROMEKS DOO	Engineering and research services	248,727.44
Bosnia and Herzegovina	GTR DOO MOSTAR	Engineering and research services	163,769.31
Bosnia and Herzegovina	HAJDIC GRADJEVINSKO I TRGOVACKO PREDUZCE	Engineering and research services	37,776.81
Bosnia and Herzegovina	HERING DD ZA PROJEKTOVANJE I GRADITELJST	Engineering and research services	64,900.58
Bosnia and Herzegovina	HEZO MASINE	Tools and general machinery	76,191.64
Bosnia and Herzegovina	INFOMAP DOO	Engineering and research services	67,226.90
Bosnia and Herzegovina	INSTITUT ZA HIDROTEHNIKU SARAJEVO	Politics and civic affairs services	58,893.96
Bosnia and Herzegovina	IPSOS DOO	Engineering and research services	32,291.67
Bosnia and Herzegovina	ITC DOO	Farming, fishing equipment	92,008.65
Bosnia and Herzegovina	ITC DOO	Farming, fishing, forestry services	55,270.65
Bosnia and Herzegovina	IZGRADNJA TOJAGA	Engineering and research services	276,690.33
Bosnia and Herzegovina	JOKIC INVEST DOO	Engineering and research services	52,714.80
Bosnia and Herzegovina	KESO GRADNJA DOO	Building and maintenance services	77,636.22
Bosnia and Herzegovina	KESO GRADNJA DOO	Public sector related services	44,432.44
Bosnia and Herzegovina	KESO PROM	Building and maintenance services	52,821.19
Bosnia and Herzegovina	KESO PROM	Engineering and research services	35,902.68
Bosnia and Herzegovina	KING DOO	Domestic appliances and electronics	6,639.77
Bosnia and Herzegovina	KING DOO	Printing, photo and AV equipment	41,429.39
Bosnia and Herzegovina	KING ICT DOO	Engineering and research services	5,877.31
Bosnia and Herzegovina	KING ICT DOO	IT and communications equipment	6,516.80
Bosnia and Herzegovina	KING ICT DOO	Security and safety equipment	19,648.70
Bosnia and Herzegovina	KODEKS DOO	IT and communications equipment	76,999.20
Bosnia and Herzegovina	KOLINVEST DOO	Engineering and research services	365,693.02
Bosnia and Herzegovina	MED-IMPEX DOO	Farming, fishing equipment	39,016.72
Bosnia and Herzegovina	METAL CENTAR D.O.O.	Farming, fishing equipment	31,792.16
Bosnia and Herzegovina	MIBO KOMUNIKACIJE DOO	Engineering and research services	115,533.23
Bosnia and Herzegovina	MIDDLE POINT ELECTRONICS	Engineering and research services	112,910.19
Bosnia and Herzegovina	MIPEX AUTO RS	Motor vehicles and parts	33,407.82
Bosnia and Herzegovina	NEDJING DOO	Engineering and research services	106,403.29
Bosnia and Herzegovina	NIZ DOO LAKTASI	Farming, fishing equipment	202,788.64
Bosnia and Herzegovina	ORDAGIC DOO SREBRENIK	Farming, fishing equipment	114,251.00
Bosnia and Herzegovina	PAPILON DOO	Engineering and research services	149,662.68
Bosnia and Herzegovina	PING DOO SARAJEVO	Education and training services	10,426.26
Bosnia and Herzegovina	PING DOO SARAJEVO	Management and admin services	29,614.53
Bosnia and Herzegovina	PORSCHE	Motor vehicles and parts	125,918.98
Bosnia and Herzegovina	PRODA-MONT DOO	Engineering and research services	291,348.68
Bosnia and Herzegovina	PROGRES DOO BRATUNAC	Engineering and research services	409,394.59
Bosnia and Herzegovina	PROGRES GRADNJA DOO	Engineering and research services	67,973.57
Bosnia and Herzegovina	PROMO DOO	Engineering and research services	50,843.84
Bosnia and Herzegovina	PUD ADO-TRANS DOO	Engineering and research services	31,218.44
Bosnia and Herzegovina	R&S DOO	IT and communications equipment	65,370.67
Bosnia and Herzegovina	RADIS DOO	Engineering and research services	65,981.40
Bosnia and Herzegovina	REG. SAVJETODAVNA SLUZBA	Financial and insurance services	30,739.94
Bosnia and Herzegovina	RIAL SPED DOO	Engineering and research services	41,750.61
Bosnia and Herzegovina	ROADING DOO	Engineering and research services	113,323.96
Bosnia and Herzegovina	S.E SARAJKA 2 D.O.O.	Engineering and research services	39,498.96
Bosnia and Herzegovina	SARAJ MILK	Food and beverage products	36,353.47
Bosnia and Herzegovina	SEDZAN INGENERING DOO	Medical equipment	122,512.83
Bosnia and Herzegovina	SELA DOO	Engineering and research services	255,113.60
Bosnia and Herzegovina	SEMAGRI DOO	Live plant and animal material	125,725.10
		p.a a.m.a. matorial	.20,720.10



Senia and Herzegovina SENIGOR DOO Farming, fishing equipment Senia and Herzegovina SETA INZENIERING DOO Engineering and research services Sonia and Herzegovina SLADOLE POPOVIC Management and admin services Sonia and Herzegovina SLADOLE POPOVIC Management and admin services Sonia and Herzegovina SLADOLE POPOVIC Management and admin services Sonia and Herzegovina SLOBOAN KUBURIC Management and admin services Sonia and Herzegovina SPIC BETON DOO Engineering and research services Sonia and Herzegovina START PRODUKTO D.O. Engineering and research services Sonia and Herzegovina T&A AUTO DOO Material handling machinery Sonia and Herzegovina T&A COMPANY DOO Engineering and research services Sonia and Herzegovina TENNOGRADNIA Engineering and research services Sonia and Herzegovina TENNOGRADNIA Engineering and research services Sonia and Herzegovina TIMOTHY LAWRENCE CLANCY Management and admin services Sonia and Herzegovina TIMOTHY LAWRENCE CLANCY Management and admin services Sonia and Herzegovina UDRUZENIE CENTAR ZA RAZVOJ I PODRSKU Financial and insurance services Sonia and Herzegovina UDRUZENIE CENTAR ZA RAZVOJ I PODRSKU Financial and insurance services Sonia and Herzegovina UNICONINIEST DOO Management and admin services Sonia and Herzegovina UNICONINIEST DOO Management and admin services Sonia and Herzegovina UNICONINIEST DOO Management and admin services Sonia and Herzegovina UNICONINIEST DOO Management and admin services Sonia and Herzegovina UNICONINIEST DOO Management and admin services Sonia and Herzegovina URBIS CENTAR DOO Financial and insurance services Sonia and Herzegovina URBIS CENTAR DOO Financial and insurance services Sonia and Herzegovina URBIS CENTAR DOO Financial and insurance services Sonia and Herzegovina VIA MEDIA ADVERTISING AGENCY Engineering and research services Sonia and Herzegovina VIA MEDIA ADVERTISING AGENCY Financial and insurance ser	42,992.62 215,601.29 139,716.25 40,509.27 40,509.27 152,018.99 97,994.27 38,158.48 49,282.38 360,531.74 74,515.40 65,000.00 59,782.68 35,706.31 53,899.08 575,397.27 37,653.07 47,308.36 41,232.35 229,511.61 46,192.46 535,933.05 441,684.04 30,044.24 96,389.08 185,804.55
Bosnia and Herzegovina SIMPRO DOO Engineering and research services Bosnia and Herzegovina SIADOLE POPOVIC Management and admin services Bosnia and Herzegovina SIADOLE POPOVIC Management and admin services Bosnia and Herzegovina SIADOLE POPOVIC Management and admin services Bosnia and Herzegovina SPIC BETON DOO Engineering and research services Bosnia and Herzegovina STAR TPRODUKT D.O. Engineering and research services Bosnia and Herzegovina TAO COMPANY DOO Engineering and research services Bosnia and Herzegovina TAO COMPANY DOO Engineering and research services Bosnia and Herzegovina TENNOGRADNUA Engineering and research services Bosnia and Herzegovina TENNOGRADNUA TENNOGRADNUA TENNOGRADNUA TENNOGRADNUA Engineering and research services Bosnia and Herzegovina TIMOTHY LAWRENCE CLANCY Management and research services Bosnia and Herzegovina TINO DOO Engineering and research services Bosnia and Herzegovina TINO DOO Engineering and research services Bosnia and Herzegovina TINO DOO Engineering and research services Bosnia and Herzegovina TINO DOO Engineering and research services TINO DOO Engineering and research services Bosnia and Herzegovina UNA CONSULTING Financial and insure services Bosnia and Herzegovina UNA CONSULTING Financial and insure services Bosnia and Herzegovina UNINEST DOO Management and admin services Bosnia and Herzegovina UNINEST DOO Engineering and research services Bosnia and Herzegovina URISI CENTAR DOO Engineering and research services Bosnia and Herzegovina URISI CENTAR DOO Engineering and research services Bosnia and Herzegovina URISI CENTAR DOO Engineering and research services Bosnia and Herzegovina URISI CENTAR DOO Engineering and research services Bosnia and Herzegovina URISI CENTAR DOO Engineering and research services Bosnia and Herzegovina URISI CENTAR DOO Engineering and research services Bosnia and Herzegovina URISI CENTAR DOO Engineering and research services Bosnia and Herzegovina URISI CENTAR DOO Engineering and research services Bosnia and Herzegovina URISI CENTAR DOO Engineeri	215,601.29 139,716.25 40,509.27 40,509.27 152,018.99 97,994.27 38,158.48 49,282.38 360,531.74 74,515.40 65,000.00 59,782.68 35,706.31 53,899.08 575,397.27 37,653.36 41,232.35 229,511.61 46,192.46 535,933.05 441,684.04 30,044.24 96,389.08 185,804.55
Bosnia and Herzegovina SLADOLE POPOVIC Management and admin services Bosnia and Herzegovina SLADOLE POPOVIC Management and admin services Bosnia and Herzegovina SPIC BETON DOO Engineering and research services Bosnia and Herzegovina START PRODUKT D.O.O. Engineering and research services Bosnia and Herzegovina TAD AUTO DOO Materia handling machinery TAS AUTO DOO Materia handling machinery Bosnia and Herzegovina TAD COMPANY DOO Engineering and research services Bosnia and Herzegovina TAD COMPANY DOO Bosnia and Herzegovina TERMO ENERGETSKI INZENJERING Engineering and research services Bosnia and Herzegovina TERMO ENERGETSKI INZENJERING Engineering and research services Bosnia and Herzegovina TIMO DOO Bosnia and Herzegovina URRUEELE CENTAR ZA RAZVOJ I PODRSKU Financial and insurance services Bosnia and Herzegovina UNIONINVEST DOO Bosnia and Herzegovina UNIONINVEST DOO Management and admin services Bosnia and Herzegovina UNIONINVEST DOO Management and admin services Bosnia and Herzegovina UNIONINVEST DOO Management and admin services Bosnia and Herzegovina URBIS CENTAR DOO Engineering and research services Bosnia and Herzegovina URBIS CENTAR DOO Engineering and research services Bosnia and Herzegovina URBIS CENTAR DOO Financial and insurance services Bosnia and Herzegovina URBIS CENTAR DOO Financial and insurance services Bosnia and Herzegovina URBIS CENTAR DOO Financial and insurance services Bosnia and Herzegovina URBIS CENTAR DOO Financial and insurance services Bosnia and Herzegovina URBIS CENTAR DOO Financial and research services Bosnia and Herzegovina VIA MEDIA ADVERTISING AGENCY Editoria, design, graphic services Bosnia and Herzegovina VIA MEDIA ADVERTISING AGENCY Financial and insurance services Bosnia and Herzegovina VIA MEDIA ADVERTISING AGENCY Financial and insurance services Bosnia and Herzegovina VIA MEDIA ADVERTISING AGENCY Financial and insurance services Bosnia and Herzegov	139,716.25 40,509.27 40,509.27 152,018.99 97,994.27 38,158.48 49,282.38 360,531.74 74,515.40 65,000.00 59,782.68 35,706.31 53,899.08 575,397.27 37,653.07 47,308.36 41,232.35 229,511.61 46,192.46 535,933.05 441,684.04 30,044.24 96,389.08 185,804.55
Bosnia and Herzegovina SLADOLE POPOVIC Management and admin services Bosnia and Herzegovina SPIC BETON DOO Engineering and research services Bosnia and Herzegovina SPIC BETON DOO Engineering and research services Bosnia and Herzegovina TAR AUTO DOO Material handling machinery TAR AUTO DOO Bosnia and Herzegovina TAR AUTO DOO Bosnia and Herzegovina TAR AUTO DOO Bosnia and Herzegovina TEHNOGRADNJA Engineering and research services Bosnia and Herzegovina TEHNOGRADNJA Bosnia and Herzegovina TERMO ENERGETSKI INZENJERING Bosnia and Herzegovina TERMO ENERGETSKI INZENJERING Bosnia and Herzegovina TIMOTYL LAWRENCE CLANCY Management and admin services Bosnia and Herzegovina TING DOO Bosnia and Herzegovina UNA CONSULTING Bosnia and Herzegovina UNINONINVEST DOO Bosnia and Herzegovina URBIS CENTAR DOO Engineering and research services Bosnia and Herzegovina URBIS CENTAR DOO Financial and insurance services Bosnia and Herzegovina URBIS CENTAR DOO Financial and insurance services Bosnia and Herzegovina VIA MEDIA ADVERTISING AGENCY Editorial, design, graphic services Bosnia and Herzegovina VIA MEDIA ADVERTISING AGENCY Editorial, design, graphic services Bosnia and Herzegovina VIA MEDIA ADVERTISING AGENCY Editorial, design, graphic services Bosnia and Herzegovina VIA MEDIA ADVERTISING AGENCY Editorial, design, graphic services Bosnia and Herzegovina VIA MEDIA ADVERTISING AGENCY Editorial, design, graphic services Bosnia and Herzegovina VIA MEDIA ADVERTISING AGENCY Editorial, design, graphic services Bosnia and Herzegovina VIA MEDIA ADVERTISING AGENCY Editorial, design, graphic services Bosnia and Herzegovina VIA MEDIA ADVERTISING AGENCY Editorial, design, graphic se	40,509.27 40,509.27 152,018.99 97,994.27 38,158.48 49,282.38 360,531.74 74,515.40 65,000.00 59,782.68 35,706.31 53,899.08 575,397.27 37,653.07 47,308.36 41,232.35 229,511.61 46,192.46 535,933.05 441,684.24 96,389.08 185,804.55
Bosnia and Herzegovina SPIC BETON DOO Engineering research services Bosnia and Herzegovina SPIC BETON DOO Bosnia and Herzegovina TAA AUTO DOO Bosnia and Herzegovina TAA AUTO DOO Bosnia and Herzegovina TAA AUTO DOO Bosnia and Herzegovina TAC COMPANY DOO Engineering and research services Bosnia and Herzegovina TERMO ENERGETSKI INZENJERING Bosnia and Herzegovina TERMO ENERGETSKI INZENJERING Engineering and research services Bosnia and Herzegovina TERMO ENERGETSKI INZENJERING Engineering and research services Bosnia and Herzegovina TIMOTHY LAWRENCE CLANCY Management and admin services Bosnia and Herzegovina TIMOTHY LAWRENCE CLANCY Management and admin services Bosnia and Herzegovina UNDRUZENJE CENTAR ZA RAZVOJ I PODRSKU Financial and insurance services Bosnia and Herzegovina UNDRUZENJE CENTAR ZA RAZVOJ I PODRSKU Financial and insurance services Bosnia and Herzegovina UNIPROJEKT KOMERC INZINJERING Bosnia and Herzegovina UNIPROJEKT KOMERC INZINJERING Bosnia and Herzegovina UNIPROJEKT KOMERC INZINJERING Engineering and research services Bosnia and Herzegovina URBIS CENTAR DOO Engineering and research services Bosnia and Herzegovina URBIS CENTAR DOO Financial and insurance services Bosnia and Herzegovina URBIS CENTAR DOO Financial and insurance services Bosnia and Herzegovina URBIS CENTAR DOO Financial and insurance services Bosnia and Herzegovina VIA MEDIA ADVERTISING AGENCY Public sector related services Bosnia and Herzegovina VIA MEDIA ADVERTISING AGENCY Public sector related services Bosnia and Herzegovina VISAN DOO Engineering and research services Bosnia and Herzegovina VISAN DOO Engineering and research services Bosnia and Herzegovina ZAVOD ZA VODOPRIVEEDU Financial and insurance services Bosnia and Herzegovina ZAVOD ZA VODOPRIVEEDU Financial and mercepovina ZEGRAP DOO Engineering and research services Bosnia and Herzegovina ZEGRAP DOO Engineering and research services Bosnia and Herzegovina ZEGRAP DOO Engineering and research services Bosnia and Herzegovina ZEGRAP DOO Engineering and research services Bosnia an	40,509.27 152,018.99 97,994.27 38,158.48 49,282.38 360,531.74 74,515.40 65,000.00 59,782.63 35,706.31 53,899.08 575,397.27 37,653.07 47,308.32 41,232.35 229,511.61 46,192.46 535,933.05 441,684.04 30,044.24 96,389.08 185,804.55
Bosnia and Herzegovina SFIC BETON DOO Engineering and research services Bosnia and Herzegovina T&A AUTO DOO Material handling machinery Bosnia and Herzegovina T&A DCOMPANY DOO Engineering and research services Bosnia and Herzegovina T&D COMPANY DOO Engineering and research services Bosnia and Herzegovina TEHNOGRADNJA TERMO ENERGETSKI INZENJERING Bosnia and Herzegovina TERMO ENERGETSKI INZENJERING Bosnia and Herzegovina TIMOTHY LAWRENCE CLANCY Management and admin services Bosnia and Herzegovina TIMOTHY LAWRENCE CLANCY Bosnia and Herzegovina TIMO DO Engineering and research services Bosnia and Herzegovina TIMO DO Engineering and research services Bosnia and Herzegovina UNA CONSULTING Bosnia and Herzegovina UNA CONSULTING Bosnia and Herzegovina UNA CONSULTING Bosnia and Herzegovina UNINONVEST DOO Management and admin services Bosnia and Herzegovina UNINONVEST DOO Bosnia and Herzegovina URBIS CENTAR DOO Engineering and research services Bosnia and Herzegovina URBIS CENTAR DOO Engineering and research services Bosnia and Herzegovina VIA MEDIA ADVERTISING AGENCY Editorial, design, graphic services Bosnia and Herzegovina VIA MEDIA ADVERTISING AGENCY Public sector related services Bosnia and Herzegovina VIA MEDIA ADVERTISING AGENCY Public sector related services Bosnia and Herzegovina VIA MEDIA ADVERTISING AGENCY Public sector related services Bosnia and Herzegovina VIA MEDIA ADVERTISING AGENCY Public sector related services Bosnia and Herzegovina VIA MEDIA ADVERTISING AGENCY Public sector related services Bosnia and Herzegovina VIA MEDIA ADVERTISING AGENCY Public sector related services Bosnia and Herzegovina VIA MEDIA ADVERTISING AGENCY Public sector related services Bosnia and Herzegovina VIA MEDIA ADVERTISING AGENCY Public sector related services Bosnia and Herzegovina VIA MEDIA ADVERTISING AGENCY Public sector related services Bosnia and Herzegovina VIA MEDIA ADVERTISING AGENCY Public sector related s	152,018.99 97,994.27 38,158.48 49,282.38 360,531.74 74,515.40 65,000.00 59,782.68 35,706.31 53,899.08 575,397.27 47,308.36 41,232.35 229,511.61 46,192.46 535,933.00 441,684.04 30,044.24 96,389.08 185,804.55
Bosnia and Herzegovina Bosnia and Herzegovina T&A AUTO DOO Materia and research services Bosnia and Herzegovina T&A AUTO DOO Materia and Herzegovina T&B COMPANY DOO Engineering and research services Bosnia and Herzegovina TEHNOGRADNJA Engineering and research services Bosnia and Herzegovina TEHNOGRADNJA Engineering and research services Bosnia and Herzegovina TIMOTHY LAWRENCE CLANCY Management and admin services Bosnia and Herzegovina TIMOTHY LAWRENCE CLANCY Management and admin services Bosnia and Herzegovina UDRUZERJIE CENTAR ZA RAZVOJ I PODRSKU Financial and insurance services Bosnia and Herzegovina UDRUZERJIE CENTAR ZA RAZVOJ I PODRSKU Financial and insurance services Bosnia and Herzegovina UNIONINVEST DOO Management and admin services Bosnia and Herzegovina UNIONINVEST DOO Management and admin services Bosnia and Herzegovina UNIONINVEST DOO Management and admin services Bosnia and Herzegovina URBIS CENTAR DOO Engineering and research services Bosnia and Herzegovina URBIS CENTAR DOO Financial and insurance services Bosnia and Herzegovina URBIS CENTAR DOO Financial and insurance services Bosnia and Herzegovina URBIS CENTAR DOO Financial and insurance services Bosnia and Herzegovina VIA MEDIA ADVERTISING AGENCY Public sector related services Bosnia and Herzegovina VIA MEDIA ADVERTISING AGENCY Public sector related services Bosnia and Herzegovina VIA MEDIA ADVERTISING AGENCY Public sector related services Bosnia and Herzegovina VIA ACREBINSPEKT Financial and insurance services Bosnia and Herzegovina ZACREBINSPEKT Financial and insurance services Bosnia and Herzegovina ZAVOD ZA VODOPRIVREDU Farming, fishing, forestry services Bosnia and Herzegovina ZAVOD ZA VODOPRIVREDU Farming, fishing, forestry services Bosnia and Herzegovina ZAVOD ZA VODOPRIVREDU BIJELJINA Environmental services Bosnia and Herzegovina ZEGRAP DOO Engineering and research services Bosnia and Herzegovina ZEGRAP DOO Engineering and research services Bosnia and Herzegovina ZAVOD ZA VODOPRIVREDU BIJELJINA Environmental services Bosnia and Herzegov	97,994.27 38,158.48 49,282.38 360,531.74 74,515.40 65,000.00 59,782.68 35,706.31 53,899.08 575,397.27 37,653.07 47,308.36 41,232.35 229,511.61 46,192.46 535,933.05 441,684.04 40,389.08 185,804.55
Bosnia and Herzegovina T&A DCOMPANY DOO Engineering and research services Bosnia and Herzegovina TERMO CENERGETSKI INZENJERING Engineering and research services Bosnia and Herzegovina TERMO ENERGETSKI INZENJERING Engineering and research services Bosnia and Herzegovina TIMOTHY LAWRENCE CLANCY Management and admin services Bosnia and Herzegovina TING DOO Engineering and research services Bosnia and Herzegovina TING DOO Engineering and research services Bosnia and Herzegovina UNDRUZENIE CENTAR ZA RAZVOJ I PODRSKU Financial and insurance services Bosnia and Herzegovina UNA CONSULTING Farming, fishing, forestly services Bosnia and Herzegovina UNA CONSULTING Bosnia and Herzegovina UNIONINVEST DOO Management and admin services Bosnia and Herzegovina UNIPROJEKT KOMERC INZINJERING Engineering and research services Bosnia and Herzegovina UNIPROJEKT KOMERC INZINJERING Engineering and research services Bosnia and Herzegovina URBIS CENTAR DOO Engineering and research services Bosnia and Herzegovina URBIS CENTAR DOO Financial and insurance services Bosnia and Herzegovina VIA MEDIA ADVERTISING AGENCY Editorial, design, graphic services Bosnia and Herzegovina VIA MEDIA ADVERTISING AGENCY Editorial, design, graphic services Bosnia and Herzegovina VINKOVIC D.O. Engineering and research services Bosnia and Herzegovina VINKOVIC D.O. Engineering and research services Bosnia and Herzegovina ZAGREBINSPEKT Financial and insurance services Bosnia and Herzegovina ZAGREBINSPEKT Financial and insurance services Bosnia and Herzegovina ZAVOD ZA VODOPRIVREDU Farming, fishing, forestry services Bosnia and Herzegovina ZAVOD ZA VODOPRIVREDU Farming, fishing, forestry services Bosnia and Herzegovina ZAVOD ZA VODOPRIVREDU BIJELJINA Environmental services Bosnia and Herzegovina ZAVOD ZA VODOPRIVREDU BIJELJINA Environmental services Bosnia and Herzegovina ZAVOD ZA VODOPRIVREDU BIJELJINA Environmental services Bosnia and Herzegovina ZAVOD ZA VODOPRIVREDU BIJELJINA Environmental services Bosnia and Herzegovina ZAVOD ZA VODOPRIVREDU BIJELJINA Environ	38,158.48 49,282.38 360,531.74 74,515.40 65,000.00 59,782.68 35,706.31 53,899.08 575,397.27 37,653.07 47,308.36 41,232.35 229,511.61 46,192.46 535,933.05 441,684.04 30,044.24 96,389.08 185,804.55
Bosnia and Herzegovina Bosnia and Herzegovina TEHNOGRADNUA Engineering and research services Bosnia and Herzegovina TERMO ENERGETSIKI INZENJERING Engineering and research services Bosnia and Herzegovina TIMOTHY LAWRENCE CLANCY Management and admin services Bosnia and Herzegovina TIMOTHY LAWRENCE CLANCY Management and admin services Bosnia and Herzegovina URUZENJE CENTAR ZA RAZVOJ I PODRSKU Bosnia and Herzegovina URUZENJE CENTAR ZA RAZVOJ I PODRSKU Bosnia and Herzegovina UNICA CONSULTINO Bosnia and Herzegovina UNICA U	49,282.38 360,531.74 74,515.40 65,000.00 59,782.68 35,706.31 53,899.08 575,397.27 37,653.07 47,308.36 41,232.35 229,511.61 46,192.46 535,933.05 441,684.04 30,044.24 96,389.08 185,804.55
Bosnia and Herzegovina Engineering and research services Bosnia and Herzegovina TERMO ENERGETSKI INZENJERING Engineering and research services Bosnia and Herzegovina TIMOTHY LAWRENCE CLANCY Management and admin services Bosnia and Herzegovina TING DOO TIN	360,531.74 74,515.40 65,000.00 59,782.68 35,706.31 53,899.08 575,397.27 37,653.07 47,308.36 41,232.35 229,511.61 46,192.46 535,933.05 441,684.04 30,044.24 96,389.08 185,804.55
Bosnia and Herzegovina TERMO ENERGETSKI INZENUERING Engineering and research services Bosnia and Herzegovina TIMOTHY LAWRENCE CLANCY Management and admin services Bosnia and Herzegovina URUZENJE CENTAR ZA RAZVOJ I PODRSKU Bosnia and Herzegovina URUZENJE CENTAR ZA RAZVOJ I PODRSKU Bosnia and Herzegovina UNIONINVEST DOD Sosnia and Herzegovina UNIONINVEST DOD Management and admin services Bosnia and Herzegovina UNIONINVEST DOD Management and admin services Bosnia and Herzegovina URBIS CENTAR DOO Engineering and research services Bosnia and Herzegovina URBIS CENTAR DOO Engineering and research services Bosnia and Herzegovina URBIS CENTAR DOO Engineering and research services Bosnia and Herzegovina URBIS CENTAR DOO Engineering and research services Bosnia and Herzegovina VIA MEDIA ADVERTISING AGENCY Public sector related services Bosnia and Herzegovina VIA MEDIA ADVERTISING AGENCY Public sector related services Bosnia and Herzegovina VIA MEDIA ADVERTISING AGENCY Public sector related services Bosnia and Herzegovina VISAK DOO Engineering and research services Bosnia and Herzegovina VISAK DOO Engineering and research services Bosnia and Herzegovina ZAQND ZA VODOPRIVREDU Farming, fishing, forestry services Bosnia and Herzegovina ZAVOD ZA VODOPRIVREDU Farming, fishing, forestry services Bosnia and Herzegovina ZAVOD ZA VODOPRIVREDU BIJELJINA Environmental services Bosnia and Herzegovina ZAVOD ZA VODOPRIVREDU BIJELJINA Environmental services Bosnia and Herzegovina ZAVOD ZA VODOPRIVREDU Farming, fishing, forestry services Bosnia and Herzegovina ZAVOD ZA VODOPRIVREDU Engineering and research services Bosnia and Herzegovina ZAVOD ZA VODOPRIVREDU Engineering and research services Bostawana AFRICA PROCUREMENT AGENCY Tools and general machinery Botswana AFRICA PROCUREMENT AGENCY Tools and general machinery Botswana CANON OFFICE AUTOMATION Printip, photo and X equipment Botswana CANON OFFICE AUTOMATION Printip, photo and X equipment Botswana ENSTERMENTE AUTOMATION Mana	74,515.40 65,000.00 59,782.68 35,706.31 53,899.01 575,397.27 37,653.07 47,308.36 41,232.35 229,511.61 46,192.46 535,933.04 441,684.04 30,044.24 96,389.08 185,804.55
Bosnia and Herzegovina TIMO DO URIZENJE CENTAR ZA RAZVOJ I PODRSKU Bosnia and Herzegovina UDRUZENJE CENTAR ZA RAZVOJ I PODRSKU Bosnia and Herzegovina UDRUZENJE CENTAR ZA RAZVOJ I PODRSKU Bosnia and Herzegovina UNA CONSULTING Bosnia and Herzegovina UNA CONSULTING Bosnia and Herzegovina UNICONINVEST DOO Management and admin services Bosnia and Herzegovina UNIPOLIEKT KOMERC INZINJERING Engineering and research services Bosnia and Herzegovina UNIPROJEKT KOMERC INZINJERING Engineering and research services Bosnia and Herzegovina URBIS CENTAR DOO Financial and insurance services Bosnia and Herzegovina URBIS CENTAR DOO Financial and insurance services Bosnia and Herzegovina VIA MEDIA ADVERTISING AGENCY Editorial, design, graphic services Bosnia and Herzegovina VIA MEDIA ADVERTISING AGENCY Public sector related services Bosnia and Herzegovina VINKOVIC D.O.O. Engineering and research services Bosnia and Herzegovina VINKOVIC D.O.O. Engineering and research services Bosnia and Herzegovina VINKOVIC D.O.O. Engineering and research services Bosnia and Herzegovina ZAVOD ZA VODOPRIVREDU Financial and insurance services Bosnia and Herzegovina ZAVOD ZA VODOPRIVREDU Farming, fishing, forestry services Bosnia and Herzegovina ZAVOD ZA VODOPRIVREDU BIJELJINA Environmental services Bosnia and Herzegovina ZID ART DOO Engineering and research services Bosnia and Herzegovina ZID ART DOO Engineering and research services Bosnia and Herzegovina ZID ART DOO Engineering and research services Bosnia and Herzegovina ZID ART DOO Engineering and research services Bosnia and Herzegovina ZID ART DOO Engineering and research services Bosnia and Herzegovina ZID ART DOO Engineering and research services Bosnia and Herzegovina ZID ART DOO Engineering and research services Bosnia and Herzegovina ZID ART DOO Engineering and research services Bosnia and Herzegovina ZID ART DOO Engineering and research services Bosnia and Herzegovina ZID ART DOO Engineering and research services Bosnia and Herzegovina APICLA PROCUREMENT AGENCY Tools and general machinery	65,000.00 59,782.68 35,706.31 53,899.08 575,397.27 37,653.07 47,308.36 41,232.35 229,511.61 46,192.46 535,933.04 441,684.04 30,044.24 96,389.08 185,804.55
Bosnia and Herzegovina TIMOTHY LAWRENCE CLANCY Management and admin services Bosnia and Herzegovina TING DOO Engineering and research services Bosnia and Herzegovina UNA CONSULTING Farming, fishing, forestry services Bosnia and Herzegovina UNA CONSULTING Farming, fishing, forestry services Bosnia and Herzegovina UNA CONSULTING Farming, fishing, forestry services Bosnia and Herzegovina UNIONINVEST DOO Management and admin services Bosnia and Herzegovina UNIPROJEKT KOMERC INZINJERING Engineering and research services Bosnia and Herzegovina URBIS CENTAR DOO Engineering and research services Bosnia and Herzegovina URBIS CENTAR DOO Financial and insurance services Bosnia and Herzegovina VIA MEDIA ADVERTISING AGENCY Editorial, design, graphic services Bosnia and Herzegovina VIA MEDIA ADVERTISING AGENCY Public sector related services Bosnia and Herzegovina VIX MEDIA ADVERTISING AGENCY Public sector related services Bosnia and Herzegovina VIX MEDIA ADVERTISING AGENCY Public sector related services Bosnia and Herzegovina VIX MEDIA ADVERTISING AGENCY Public sector related services Bosnia and Herzegovina VIX DOO Engineering and research services Bosnia and Herzegovina ZAGREBINSPEKT Financial and insurance services Bosnia and Herzegovina ZAGREBINSPEKT Financial and insurance services Bosnia and Herzegovina ZAGREBINSPEKT Financial and insurance services Bosnia and Herzegovina ZAGREBINSPEKT Financial and research services Bosnia and Herzegovina ZAGREBINSPEKT Financial and research services Bosnia and Herzegovina ZAVOD ZA VODOPRIVREDU BJELJINA Environmental services Bosnia and Herzegovina ZAGREBINSPEKT FINANCIA Environmental services Bosnia and Herzegovina ZEGRAP DOO Engineering and research services Bosnia and Herzegovina ZEGRAP DOO Engineering and research services Bosnia and Herzegovina ZEGRAP DOO Engineering and research services Bosnia and Herzegovina AQUALOGIC (PTY) LTD Farning, fishing, forestry services Bosnia and Herzegovina AQUALOGIC (PTY) LTD Farning, fishing forestry services Bosnia and Herzegovina AQUALOGIC (PTY)	59,782.68 35,706.31 53,899.08 575,397.27 37,653.07 47,308.36 41,232.35 229,511.61 46,192.46 535,933.05 441,684.04 30,044.24 96,389.08 185,804.55
Bosnia and Herzegovina URZENJE CENTAR ZA RAZVOJ I PODRSKU Financial and insurance services Bosnia and Herzegovina UDRUZENJE CENTAR ZA RAZVOJ I PODRSKU Financial and insurance services Bosnia and Herzegovina UNA CONSULTING Farming, fishing, forestry services Bosnia and Herzegovina UNIONINVEST DOO Management and admin services Bosnia and Herzegovina UNIPROJEKT KOMERC INZINJERING Engineering and research services Bosnia and Herzegovina URBIS CENTAR DOO Financial and insurance services Bosnia and Herzegovina URBIS CENTAR DOO Financial and insurance services Bosnia and Herzegovina URBIS CENTAR DOO Financial and insurance services Bosnia and Herzegovina VIA MEDIA ADVERTISING AGENCY Editorial, design, graphic services Bosnia and Herzegovina VIA MEDIA ADVERTISING AGENCY Public sector related services Bosnia and Herzegovina VIA MEDIA ADVERTISING AGENCY Public sector related services Bosnia and Herzegovina VIA MEDIA ADVERTISING AGENCY Public sector related services Bosnia and Herzegovina VIA KDOO Engineering and research services Bosnia and Herzegovina ZAGREBINSPEKT Financial and insurance services Bosnia and Herzegovina ZAGREBINSPEKT Financial and insurance services Bosnia and Herzegovina ZAVOD ZA VODOPRIVREDU Farming, fishing, forestry services Bosnia and Herzegovina ZAVOD ZA VODOPRIVREDU BIJELJINA Environmental services Bosnia and Herzegovina ZEGRAP DOO Engineering and research services Bosnia and Herzegovina ZID ART DOO Engineering and research services Bosnia and Herzegovina ZID ART DOO Engineering and research services Bosnia and Herzegovina ZID ART DOO Engineering and research services Botswana AFRICA PROCUREMENT AGENCY Material handling machinery Botswana AFRICA PROCUREMENT AGENCY Tools and general machinery Botswana AFRICA PROCUREMENT AGENCY Material handling machinery Botswana CANON OFFICE AUTOMATION Printing, fishing, forestry services Botswana ECOSYSTEM SOLUTIONS FOR AFRICA Management and admin services Botswana ECOSYSTEM SOLUTIONS FOR AFRICA Management and admin services Botswana SENIVE MASIKE Management and	59,782.68 35,706.31 53,899.08 575,397.27 37,653.07 47,308.36 41,232.35 229,511.61 46,192.46 535,933.05 441,684.04 30,044.24 96,389.08 185,804.55
Bosnia and Herzegovina UNA CONSULTING Financial and insurance services Bosnia and Herzegovina UNA CONSULTING Farming, fishing, forestry services Bosnia and Herzegovina UNIPROJEKT KOMERC INZINJERING Engineering and research services Bosnia and Herzegovina UNIPROJEKT KOMERC INZINJERING Engineering and research services Bosnia and Herzegovina UNIPROJEKT KOMERC INZINJERING Engineering and research services Bosnia and Herzegovina URBIS CENTAR DOO Engineering and research services Bosnia and Herzegovina URBIS CENTAR DOO Financial and insurance services Bosnia and Herzegovina URBIS CENTAR DOO Financial and insurance services Bosnia and Herzegovina VIA MEDIA ADVERTISING AGENCY Public sector related services Bosnia and Herzegovina VIA MEDIA ADVERTISING AGENCY Public sector related services Bosnia and Herzegovina VINKOVIC D.O.O. Engineering and research services Bosnia and Herzegovina VINKOVIC D.O.O. Engineering and research services Bosnia and Herzegovina ZAGREBINSPEKT Financial and insurance services Bosnia and Herzegovina ZAGREBINSPEKT Financial and insurance services Bosnia and Herzegovina ZAVOD ZA VODOPRIVREDU Farming, fishing, forestry services Bosnia and Herzegovina ZAVOD ZA VODOPRIVREDU BIJELJINA Environmental services Bosnia and Herzegovina ZEGRAP DOO Engineering and research services Bosnia and Herzegovina ZID ART DOO Engineering and research services Bosnia and Herzegovina ZID ART DOO Engineering and research services Botswana AFRICA PROCUREMENT AGENCY Material handling machinery Botswana APRICA PROCUREMENT AGENCY Material handling machinery Botswana ACOLALOGIC (PTY) LTD Farming, fishing, forestry services Botswana CANON OFFICE AUTOMATION Printing, fishing, forestry services Botswana EDS INTERNATIONAL Management and admin services Botswana ECOSYSTEM SOLUTIONS FOR AFRICA Management and admin services Botswana BOSNIA MASIRE LEGAL CONSULTANTS Financial and insurance services Botswana SENYE MASIKE Management and admin services Brazil ALEXANDRE DO CIVILTANTO Management and admin services Brazil ALEXANDRE DO CIVILTA	35,706.31 53,899.08 575,397.27 37,653.07 47,308.36 41,232.35 229,511.61 46,192.46 535,933.05 441,684.04 30,044.24 96,389.08 185,804.55
Bosnia and Herzegovina Bosnia and Herzegovina UNIONINVEST DOO Management and admin services Bosnia and Herzegovina UNIPROJEKT KOMERC INZINJERING Engineering and research services Bosnia and Herzegovina URBIS CENTAR DOO Engineering and research services Bosnia and Herzegovina URBIS CENTAR DOO Engineering and research services Bosnia and Herzegovina URBIS CENTAR DOO Engineering and research services Bosnia and Herzegovina URBIS CENTAR DOO Engineering and research services Bosnia and Herzegovina VIA MEDIA ADVERTISING AGENCY Editorial, design, graphic services Bosnia and Herzegovina VIA MEDIA ADVERTISING AGENCY Public sector related services Bosnia and Herzegovina VIA MEDIA ADVERTISING AGENCY Public sector related services Bosnia and Herzegovina VIA MEDIA ADVERTISING AGENCY Public sector related services Bosnia and Herzegovina VIA MEDIA ADVERTISING AGENCY Public sector related services Bosnia and Herzegovina VIA MEDIA ADVERTISING AGENCY Public sector related services Bosnia and Herzegovina VIA MEDIA ADVERTISING AGENCY Public sector related services Bosnia and Herzegovina VIA MEDIA ADVERTISING AGENCY Public sector related services Bosnia and Herzegovina VIA MEDIA ADVERTISING AGENCY Public sector related services Bosnia and Herzegovina VIA MEDIA ADVERTISING AGENCY Farming, fishing, forestry services Bosnia and Herzegovina VIA VODOPRIVREDU Farming, fishing, forestry services Bosnia and Herzegovina VIA VODOPRIVREDU Farming, fishing, forestry services Bosnia and Herzegovina VIA VODOPRIVREDU Farming, fishing, forestry services Bossia and Herzegovina VIA VODOPRIVREDU Farming, fishing, forestry services Botswana AFRICA PROCUREMENT AGENCY Material handling machinery Botswana AFRICA PROCUREMENT AGENCY Tools and general machinery Botswana AFRICA PROCUREMENT AGENCY Tools and general machinery Botswana ACHORITORY LTD Farming, fishing, forestry services Botswana CHRISTOPHER JOHN BOOKS Management and admin services Botswana CHRISTOPHER JOHN BOOKS Management and admin services Botswana ACHORITORY ACHORITORY ACHORI	53,899.08 575,397.27 37,653.07 47,308.36 41,232.35 229,511.61 46,192.46 535,933.05 441,684.04 30,044.24 96,389.08 185,804.55
Bosnia and Herzegovina Bosnia and Herzegovina UNIPROJEKT KOMERC INZINJERING Engineering and research services Bosnia and Herzegovina URBIS CENTAR DOO Engineering and research services Bosnia and Herzegovina URBIS CENTAR DOO Engineering and research services Bosnia and Herzegovina URBIS CENTAR DOO Engineering and research services Bosnia and Herzegovina UVIA MEDIA ADVERTISING AGENCY Editorial, design, graphic services Bosnia and Herzegovina VIA MEDIA ADVERTISING AGENCY Public sector related services Bosnia and Herzegovina VINKOVIC D.O. Engineering and research services Bosnia and Herzegovina VINKOVIC D.O. Engineering and research services Bosnia and Herzegovina VISAK DOO Engineering and research services Bosnia and Herzegovina ZAVOD ZA VODOPRIVREDU Farming, fishing, forestry services Bosnia and Herzegovina ZAVOD ZA VODOPRIVREDU Farming, fishing, forestry services Bosnia and Herzegovina ZEGRAP DOO Engineering and research services Bosnia and Herzegovina ZEGRAP DOO Engineering and research services Bosnia and Herzegovina ZEGRAP DOO Engineering and research services Bosnia and Herzegovina ZEGRAP DOO Engineering and research services Botswana AFRICA PROCUREMENT AGENCY Material handling machinery Botswana AFRICA PROCUREMENT AGENCY Tools and general machinery Botswana AQUALOGIC (PTY) LTD Farming, fishing, forestry services Botswana CANON OFFICE AUTOMATION Printing, photo and AV equipment Botswana CANON OFFICE AUTOMATION Printing, photo and AV equipment Botswana ECOSYSTEM SOLUTIONS FOR AFRICA Management and admin services Botswana EOS INTERNATIONAL Management and admin services Botswana EOS INTERNATIONAL Management and admin services Botswana SARO AGRO INDUSTRIAL LTD Farming, fishing, forestry services Botswana SARO AGRO INDUSTRIAL LTD Farming, fishing quipment Botswana SARO AGRO INDUSTRIAL LTD Farming, fishing quipment ADRICA CONSULTANTS Financial and insurance services Brazil ABNER EGRALDO PICINATTO Management and admin services Brazil ABNER GERALDO PICINATTO Management and admin services Brazil ALEXANDRE OLDPES GOLL	575,397.27 37,653.07 47,308.36 41,232.35 229,511.61 46,192.46 535,933.05 441,684.04 30,044.24 96,389.08 185,804.55
Bosnia and Herzegovina UNIPROJEKT KOMERC INZINJERING Engineering and research services Bosnia and Herzegovina URBIS CENTAR DOO Engineering and research services Bosnia and Herzegovina URBIS CENTAR DOO Financial and insurance services Bosnia and Herzegovina VIA MEDIA ADVERTISING AGENCY Editorial, design, graphic services Bosnia and Herzegovina VIA MEDIA ADVERTISING AGENCY Public sector related services Bosnia and Herzegovina VINKOVIC D.O.O. Engineering and research services Bosnia and Herzegovina VINKOVIC D.O.O. Engineering and research services Bosnia and Herzegovina VISAK DOO Engineering and research services Bosnia and Herzegovina ZAGREBINSPEKT Financial and insurance services Bosnia and Herzegovina ZAVOD ZA VODOPRIVREDU Farming, fishing, forestry services Bosnia and Herzegovina ZAVOD ZA VODOPRIVREDU Farming, fishing, forestry services Bosnia and Herzegovina ZAVOD ZA VODOPRIVREDU BIJELJINA Environmental services Bosnia and Herzegovina ZEGRAP DOO Engineering and research services Bosnia and Herzegovina ZEGRAP DOO Engineering and research services Bosnia and Herzegovina ZEGRAP DOO Engineering and research services Bosnia and Herzegovina ZID ART DOO Engineering and research services Botswana AFRICA PROCUREMENT AGENCY Material handling machinery Botswana AFRICA PROCUREMENT AGENCY Tools and general machinery Botswana AQUALOGIC (PTY) LTD Farming, fishing, forestry services Botswana CANNO OFFICE AUTOMATION Printing, photo and AV equipment Botswana ECOSYSTEM SOLUTIONS FOR AFRICA Management and admin services Botswana ECOSYSTEM SOLUTIONS FOR AFRICA Management and admin services Botswana BASARO AGRO INDUSTRIAL LTD Farming, fishing equipment Botswana SARO AGRO INDUSTRIAL LTD Farming, fishing equipment Botswana SARO AGRO INDUSTRIAL LTD Farming, fishing equipment Botswana SARO AGRO INDUSTRIAL LTD Farming, fishing equipment Management and admin services Botswana SENNYE MASIKE Management and admin services Botswana SENNYE MASIKE Management and admin services Brazil ALEXANDRE DA SILVA SANTOS Management and admin services Bra	37,653.07 47,308.36 41,232.35 229,511.61 46,192.46 535,933.05 441,684.04 30,044.24 96,389.08 185,804.55
Bosnia and Herzegovina URBIS CENTAR DOO Financial and insurance services Bosnia and Herzegovina URBIS CENTAR DOO Financial and insurance services Bosnia and Herzegovina VIA MEDIA ADVERTISING AGENCY Editorial, design, graphic services Bosnia and Herzegovina VIA MEDIA ADVERTISING AGENCY Public sector related services Bosnia and Herzegovina VINKOVIC D.O.O. Engineering and research services Bosnia and Herzegovina VINKOVIC D.O.O. Engineering and research services Bosnia and Herzegovina VISAK DOO Engineering and research services Bosnia and Herzegovina ZAGREBINSPEKT Financial and insurance services Bosnia and Herzegovina ZAVOD ZA VODOPRIVREDU Farming, fishing, forestry services Bosnia and Herzegovina ZAVOD ZA VODOPRIVREDU BIJELJINA Environmental services Bosnia and Herzegovina ZAVOD ZA VODOPRIVREDU BIJELJINA Environmental services Bosnia and Herzegovina ZEGRAP DOO Engineering and research services Bosnia and Herzegovina ZID ART DOO Engineering and research services Bosnia and Herzegovina ZID ART DOO Engineering and research services Botswana AFRICA PROCUREMENT AGENCY Material handling machinery Botswana AFRICA PROCUREMENT AGENCY Tools and general machinery Botswana AFRICA PROCUREMENT AGENCY Tools and general machinery Botswana CANON OFFICE AUTOMATION Printing, photo and AV equipment Botswana CANON OFFICE AUTOMATION Printing, photo and AV equipment Botswana CHRISTOPHER JOHN BOOKS Management and admin services Botswana EDS INTERNATIONAL Management and admin services Botswana EDS INTERNATIONAL Management and admin services Botswana BARD AGRO INDUSTRIAL LTD Farming, fishing equipment Botswana SARO AGRO INDUSTRIAL LTD Farming, fishing equipment Botswana SARO AGRO INDUSTRIAL LTD Farming, fishing equipment Botswana SARO AGRO INDUSTRIAL LTD Farming, fishing equipment Botswana SENNYE MASIKE Management and admin services Botswana SENNYE MASIKE Management and admin services Brazil ALEXANDRE DA SILVA SANTOS Management and admin services Brazil ALEXANDRE DA SILVA SANTOS Management and admin services Brazil ALEXANDRE DA SILVA SANT	47,308.36 41,232.35 229,511.61 46,192.46 535,933.05 441,684.04 30,044.24 96,389.08 185,804.55
Bosnia and Herzegovina URBIS CENTAR DOO Financial and insurance services Bosnia and Herzegovina VIA MEDIA ADVERTISING AGENCY Editorial, design, graphic services Bosnia and Herzegovina VIA MEDIA ADVERTISING AGENCY Public sector related services Bosnia and Herzegovina VINKOVIC D.O.O. Engineering and research services Bosnia and Herzegovina VISAK DOO Engineering and research services Bosnia and Herzegovina ZAGNEBINSPEKT Financial and insurance services Bosnia and Herzegovina ZAGNEBINSPEKT Financial and insurance services Bosnia and Herzegovina ZAVOD ZA VODOPRIVREDU Farming, fishing, forestry services Bosnia and Herzegovina ZAVOD ZA VODOPRIVREDU BIJELJINA Environmental services Bosnia and Herzegovina ZAGNEBINSPEKT Engineering and research services Bosnia and Herzegovina ZID ART DOO Engineering and research services Bosnia and Herzegovina ZID ART DOO Engineering and research services Bosnia and Herzegovina ZID ART DOO Engineering and research services Botswana AFRICA PROCUREMENT AGENCY Material handling machinery Botswana AFRICA PROCUREMENT AGENCY Material handling machinery Botswana AGUALOGIC (PTY) LTD Farming, fishing, forestry services Botswana CANON OFFICE AUTOMATION Printing, photo and AV equipment Botswana CHRISTOPHER JOHN BOOKS Management and admin services Botswana ECOSYSTEM SOLUTIONS FOR AFRICA Management and admin services Botswana EDS INTERNATIONAL Management and admin services Botswana LAPOLOGANG MAGOLE Management and admin services Botswana SARO AGRO INDUSTRIAL LTD Farming, fishing equipment Botswana SARO AGRO INDUSTRIAL LTD Farming, fishing equipment Botswana SENNYE MASIKE MAGOLE Management and admin services Brazil ALEXANDRE DALIVA MUTHUI Management and admin services Brazil ALEXANDRE DALIVA SANTOS Manageme	41,232.35 229,511.61 46,192.46 535,933.05 441,684.04 30,044.24 96,389.08 185,804.55
Bosnia and Herzegovina VIA MEDIA ADVERTISING AGENCY Editorial, design, graphic services Bosnia and Herzegovina VIA MEDIA ADVERTISING AGENCY Public sector related services Bosnia and Herzegovina VINKOVIC D.O.O. Engineering and research services Bosnia and Herzegovina VISAK DOO Engineering and research services Bosnia and Herzegovina ZAGREBINSPEKT Financial and insurance services Bosnia and Herzegovina ZAVOD ZA VODOPRIVREDU Farming, fishing, forestry services Bosnia and Herzegovina ZAVOD ZA VODOPRIVREDU BIJELJINA Environmental services Bosnia and Herzegovina ZEGRAP DOO Engineering and research services Bosnia and Herzegovina ZEGRAP DOO Engineering and research services Bosnia and Herzegovina ZEGRAP DOO Engineering and research services Bosnia and Herzegovina ZID ART DOO Engineering and research services Bosnia and Herzegovina AFRICA PROCUREMENT AGENCY Material handling machinery Botswana AFRICA PROCUREMENT AGENCY Tools and general machinery Botswana AFRICA PROCUREMENT AGENCY Tools and general machinery Botswana ACUALOGIC (PTY) LTD Farming, fishing, forestry services Botswana CANON OFFICE AUTOMATION Printing, photo and AV equipment Botswana CHRISTOPHER JOHN BOOKS Management and admin services Botswana ECOSYSTEM SOLUTIONS FOR AFRICA Management and admin services Botswana EDS INTERNATIONAL Management and admin services Botswana EDS INTERNATIONAL Management and admin services Botswana MASIRE LEGAL CONSULTANTS Financial and insurance services Botswana SARO AGRO INDUSTRIAL LTD Farming, fishing equipment Botswana SENNYE MASIKE MANAGENE MANAGENE MANAGEMENT AMAGEMENT AMA	229,511.61 46,192.46 535,933.05 441,684.04 30,044.24 96,389.08 185,804.55
Bosnia and Herzegovina VIA MEDIA ADVERTISING AGENCY Public sector related services Bosnia and Herzegovina VINKOVIC D.O. Engineering and research services Bosnia and Herzegovina VISAK DOO Engineering and research services Bosnia and Herzegovina ZAGREBINSPEKT Financial and insurance services Bosnia and Herzegovina ZAVOD ZA VODOPRIVREDU Farming, fishing, forestry services Bosnia and Herzegovina ZAVOD ZA VODOPRIVREDU Farming, fishing, forestry services Bosnia and Herzegovina ZAVOD ZA VODOPRIVREDU BIJELJINA Environmental services Bosnia and Herzegovina ZEGRAP DOO Engineering and research services Bosnia and Herzegovina ZID ART DOO Engineering and research services Bosnia and Herzegovina ZID ART DOO Engineering and research services Bostwana AFRICA PROCUREMENT AGENCY Material handling machinery Botswana AFRICA PROCUREMENT AGENCY Tools and general machinery Botswana AFRICA PROCUREMENT AGENCY Tools and general machinery Botswana ACHICA PROCUREMENT AGENCY Tools and general machinery Botswana ACHICA PROCUREMENT AGENCY Tools and general machinery Botswana CANON OFFICE AUTOMATION Printing, fishing, forestry services Botswana CHRISTOPHER JOHN BOOKS Management and admin services Botswana ECOSYSTEM SOLUTIONS FOR AFRICA Management and admin services Botswana EDS INTERNATIONAL Management and admin services Botswana LAPOLOGANG MAGOLE Management and admin services Botswana LAPOLOGANG MAGOLE Management and admin services Botswana SARO AGRO INDUSTRIAL LTD Farming, fishing equipment Botswana SENNYE MASIKE Management and admin services Botswana SENNYE MASIKE Management and admin services Botswana SENNYE MASIKE MANAGEMENTO Management and admin services Botswana VERONICA NYAWIRA MUTHUI Management and admin services Brazil ALEXANDRE DE SILVA SANTOS Management and admin services Brazil ALEXANDRE MAGOLOPES GOLLO Management and admin services Brazil ALEXANDRE MAGOLOPES GOLLO Management and admin services Brazil ALEXANDRE OLIVEIRA SILVA Management and admin services Brazil ALEXANDRE OLIVEIRA SILVA Management and admin services	46,192.46 535,933.05 441,684.04 30,044.24 96,389.08 185,804.55
Bosnia and Herzegovina VINKOVIC D.O.O. Engineering and research services Bosnia and Herzegovina VISAK DOO Engineering and research services Bosnia and Herzegovina ZAGREBINSPEKT Financial and insurance services Bosnia and Herzegovina ZAVOD ZA VODOPRIVREDU Farming, fishing, forestry services Bosnia and Herzegovina ZAVOD ZA VODOPRIVREDU Farming, fishing, forestry services Bosnia and Herzegovina ZAVOD ZA VODOPRIVREDU BIJELJINA Environmental services Bosnia and Herzegovina ZEGRAP DOO Engineering and research services Bosnia and Herzegovina ZID ART DOO Engineering and research services Bosnia and Herzegovina AFRICA PROCUREMENT AGENCY Material handling machinery Botswana AFRICA PROCUREMENT AGENCY Material handling machinery Botswana AFRICA PROCUREMENT AGENCY Tools and general machinery Botswana ACQUALOGIC (PTY) LTD Farming, fishing, forestry services Botswana CANON OFFICE AUTOMATION Printing, photo and AV equipment Botswana CANON OFFICE AUTOMATION Printing, photo and AV equipment Botswana EDS INTERNATIONAL Management and admin services Botswana EDS INTERNATIONAL Management and admin services Botswana EDS INTERNATIONAL Management and admin services Botswana LAPOLOGANG MAGOLE Management and admin services Botswana MASIRE LEGAL CONSULTANTS Financial and insurance services Botswana SARO AGRO INDUSTRIAL LTD Farming, fishing equipment Botswana SENNYE MASIKE Management and admin services Botswana SENNYE MASIKE Management and admin services Botswana ST. DLO ALTERRA Management and admin services Botswana ST. DLO ALTERRA Management and admin services Brazil ACS Automacao controles e sistemas Engineering and research services Brazil ALEXANDRE DA SILVA SANTOS Management and admin services Brazil ALEXANDRE BOA SILVA SANTOS Management and admin services Brazil ALEXANDRE BOA SILVA SANTOS Management and admin services Brazil ALEXANDRE DA SILVA SANTOS Management and admin services Brazil ALEXANDRE COLONE COLONE SILVA SANTOS Management and admin services Brazil ALEXANDRE COLONE SILVA SANTOS Management and admin services Brazil ALEXANDR	535,933.05 441,684.04 30,044.24 96,389.08 185,804.55
Bosnia and Herzegovina VISAK DOO Engineering and research services Bosnia and Herzegovina ZAGREBINSPEKT Financial and insurance services Bosnia and Herzegovina ZAVOD ZA VODOPRIVREDU Farming, fishing, forestry services Bosnia and Herzegovina ZAVOD ZA VODOPRIVREDU BIJELJINA Environmental services Bosnia and Herzegovina ZEGRAP DOO Engineering and research services Bosnia and Herzegovina ZID ART DOO Engineering and research services Bosnia and Herzegovina AFRICA PROCUREMENT AGENCY Material handling machinery Botswana AFRICA PROCUREMENT AGENCY Material handling machinery Botswana AFRICA PROCUREMENT AGENCY Tools and general machinery Botswana AFRICA PROCUREMENT AGENCY Tools and general machinery Botswana ACAUALOGIC (PTY) LTD Farming, fishing, forestry services Botswana CANON OFFICE AUTOMATION Printing, photo and AV equipment Botswana CHRISTOPHER JOHN BOOKS Management and admin services Botswana ECOSYSTEM SOLUTIONS FOR AFRICA Management and admin services Botswana EDS INTERNATIONAL Management and admin services Botswana LAPOLOGANG MAGOLE Management and admin services Botswana LAPOLOGANG MAGOLE Management and admin services Botswana MASIRE LEGAL CONSULTANTS Financial and insurance services Botswana SARO AGRO INDUSTRIAL LTD Farming, fishing equipment Botswana SENNYE MASIKE Management and admin services Botswana ST. DLO ALTERRA Management and admin services Botswana ST. DLO ALTERRA Management and admin services Brazil ABNER GERALDO PICINATTO Management and admin services Brazil ALEXANDRE AUGUSTO BARBOSA Management and admin services Brazil ALEXANDRE AUGUSTO BARBOSA Management and admin services Brazil ALEXANDRE DA SILVA SANTOS Management and admin services Brazil ALEXANDRE EULOSG GUIMARAES Management and ad	441,684.04 30,044.24 96,389.08 185,804.55
Bosnia and Herzegovina ZAGREBINSPEKT Financial and insurance services Bosnia and Herzegovina ZAVOD ZA VODOPRIVREDU Farming, fishing, forestry services Bosnia and Herzegovina ZAVOD ZA VODOPRIVREDU BIJELJINA Environmental services Bosnia and Herzegovina ZEGRAP DOO Engineering and research services Bosnia and Herzegovina ZID ART DOO Engineering and research services Bosnia and Herzegovina ZID ART DOO Engineering and research services Botswana AFRICA PROCUREMENT AGENCY Material handling machinery Botswana AFRICA PROCUREMENT AGENCY Tools and general machinery Botswana AFRICA PROCUREMENT AGENCY Tools and general machinery Botswana AGUALOGIC (PTY) LTD Farming, fishing, forestry services Botswana CANON OFFICE AUTOMATION Printing, photo and AV equipment Botswana CHRISTOPHER JOHN BOOKS Management and admin services Botswana ECOSYSTEM SOLUTIONS FOR AFRICA Management and admin services Botswana EDS INTERNATIONAL Management and admin services Botswana EDS INTERNATIONAL Management and admin services Botswana LAPOLOGANG MAGOLE Management and admin services Botswana MASIRE LEGAL CONSULTANTS Financial and insurance services Botswana SARO AGRO INDUSTRIAL LTD Farming, fishing equipment Botswana SENNYE MASIKE Management and admin services Brazil ABNER GERALDO PICINATTO Management and admin services Brazil ALEXANDRE DA SILVA SANTOS Management and admin services Brazil ALEXANDRE DA SILVA SANTOS Management and admin services Brazil ALEXANDRE DA SILVA SANTOS Management and admin services Brazil ALEXANDRE DA SILVA SANTOS Management and admin services Brazil ALEXANDRE PUELOSO GUIMARAES Brazil ALEXANDRE MAGNO LOPES GOLLO Management and admin services Brazil ALEXANDRE PUELOSO GUIMARAES Brazil ALEXANDRE MAGNO LOPES GOLLO Management and admin services Brazil ALEXANDRE PUELOSO GUIMARAES Brazil ALEXANDRE MAGNO LOPES GOLLO Management and admin services	30,044.24 96,389.08 185,804.55
Bosnia and Herzegovina ZEGRAP DOO Engineering and research services Bosnia and Herzegovina ZID ART DOO Engineering and research services Bosnia and Herzegovina ZID ART DOO Bosniering and research services Botswana AFRICA PROCUREMENT AGENCY Material handling machinery Botswana AFRICA PROCUREMENT AGENCY Tools and general machinery Botswana ACQUALOGIC (PTY) LTD Farming, fishing, forestry services Botswana CANON OFFICE AUTOMATION Printing, photo and AV equipment Botswana CHRISTOPHER JOHN BOOKS Management and admin services Botswana ECOSYSTEM SOLUTIONS FOR AFRICA Management and admin services Botswana EDS INTERNATIONAL Management and admin services Botswana LAPOLOGANG MAGOLE Management and admin services Botswana MASIRE LEGAL CONSULTANTS Financial and insurance services Botswana SARO AGRO INDUSTRIAL LTD Farming, fishing equipment Botswana SENNYE MASIKE Management and admin services Brazil ABNER GERALDO PICINATTO Management and admin services Brazil ALEXANDRE AUGUSTO BARBOSA Management and admin services Brazil ALEXANDRE AUGUSTO BARBOSA Management and admin services Brazil ALEXANDRE MAGON LOPES GOLLO Management and admin services Brazil ALEXANDRE MAGON LOPES GOLLO Management and admin services Brazil ALEXANDRE VELLOSO GUIMARAES Management and admin services Brazil ALEXANDRE VELLOSO GUIMARAES Management and admin services	96,389.08 185,804.55
Bosnia and Herzegovina ZEGRAP DOO Engineering and research services Bosnia and Herzegovina ZID ART DOO Engineering and research services Bosnia and Herzegovina ZID ART DOO Bosniering and research services Botswana AFRICA PROCUREMENT AGENCY Material handling machinery Botswana AFRICA PROCUREMENT AGENCY Tools and general machinery Botswana ACQUALOGIC (PTY) LTD Farming, fishing, forestry services Botswana CANON OFFICE AUTOMATION Printing, photo and AV equipment Botswana CHRISTOPHER JOHN BOOKS Management and admin services Botswana ECOSYSTEM SOLUTIONS FOR AFRICA Management and admin services Botswana EDS INTERNATIONAL Management and admin services Botswana LAPOLOGANG MAGOLE Management and admin services Botswana MASIRE LEGAL CONSULTANTS Financial and insurance services Botswana SARO AGRO INDUSTRIAL LTD Farming, fishing equipment Botswana SENNYE MASIKE Management and admin services Brazil ABNER GERALDO PICINATTO Management and admin services Brazil ALEXANDRE AUGUSTO BARBOSA Management and admin services Brazil ALEXANDRE AUGUSTO BARBOSA Management and admin services Brazil ALEXANDRE MAGON LOPES GOLLO Management and admin services Brazil ALEXANDRE MAGON LOPES GOLLO Management and admin services Brazil ALEXANDRE VELLOSO GUIMARAES Management and admin services Brazil ALEXANDRE VELLOSO GUIMARAES Management and admin services	96,389.08 185,804.55
Bosnia and Herzegovina ZAVOD ZA VODOPRIVREDU BIJELJINA Environmental services Bosnia and Herzegovina ZEGRAP DOO Engineering and research services Bostia and Herzegovina ZID ART DOO Engineering and research services Botswana AFRICA PROCUREMENT AGENCY Material handling machinery Botswana AFRICA PROCUREMENT AGENCY Tools and general machinery Botswana AGUALOGIC (PTY) LTD Farming, fishing, forestry services Botswana CANON OFFICE AUTOMATION Printing, photo and AV equipment Botswana CHRISTOPHER JOHN BOOKS Management and admin services Botswana ECOSYSTEM SOLUTIONS FOR AFRICA Management and admin services Botswana EDS INTERNATIONAL Management and admin services Botswana LAPOLOGANG MAGOLE Management and admin services Botswana MASIRE LEGAL CONSULTANTS Financial and insurance services Botswana SARO AGRO INDUSTRIAL LTD Farming, fishing equipment Botswana SARO AGRO INDUSTRIAL LTD Farming, fishing equipment Botswana SENNYE MASIKE Management and admin services Botswana SENNYE MASIKE Management and admin services Botswana VERONICA NYAWIRA MUTHUI Management and admin services Brazil ABNER GERALDO PICINATTO Management and admin services Brazil ALEXANDRE AUGUSTO BARBOSA Management and admin services Brazil ALEXANDRE DA SILVA SANTOS Management and admin services Brazil ALEXANDRE MAGNO LOPES GOLLO Management and admin services Brazil ALEXANDRE MAGNO LOPES GOLLO Management and admin services Brazil ALEXANDRE MAGNO LOPES GOLLO Management and admin services Brazil ALEXANDRE VELLOSO GUIMARAES Management and admin services Brazil ALEXANDRE VELLOSO GUIMARAES Management and admin services Brazil ALEXANDRE VELLOSO GUIMARAES Management and admin services	185,804.55
Bosnia and Herzegovina ZEGRAP DOO Engineering and research services Bosnia and Herzegovina ZID ART DOO Engineering and research services Botswana AFRICA PROCUREMENT AGENCY Material handling machinery Botswana AFRICA PROCUREMENT AGENCY Tools and general machinery Botswana AQUALOGIC (PTY) LTD Farming, fishing, forestry services Botswana CANON OFFICE AUTOMATION Printing, photo and AV equipment Botswana CHRISTOPHER JOHN BOOKS Management and admin services Botswana ECOSYSTEM SOLUTIONS FOR AFRICA Management and admin services Botswana EDS INTERNATIONAL Management and admin services Botswana LAPOLOGANG MAGOLE Management and admin services Botswana MASIRE LEGAL CONSULTANTS Financial and insurance services Botswana SARO AGRO INDUSTRIAL LTD Farming, fishing equipment Botswana SENNYE MASIKE Management and admin services Botswana SENNYE MASIKE Management and admin services Botswana ST. DLO ALTERRA Management and admin services Brazil ABNER GERALDO PICINATTO Management and admin services Brazil ALEXANDRE AUGUSTO BARBOSA Management and admin services Brazil ALEXANDRE DA SILVA SANTOS Management and admin services Brazil ALEXANDRE DA SILVA SANTOS Management and admin services Brazil ALEXANDRE MASINC LOPES GOLLO Management and admin services Brazil ALEXANDRE MASINC LOPES GOLLO Management and admin services Brazil ALEXANDRE DLIVEIRA SILVA Management and admin services Brazil ALEXANDRE OLIVEIRA SILVA Management and admin services	
Bosnia and Herzegovina ZID ART DOO Botswana AFRICA PROCUREMENT AGENCY Material handling machinery Botswana AFRICA PROCUREMENT AGENCY Tools and general machinery Botswana AQUALOGIC (PTY) LTD Farming, fishing, forestry services Botswana CANON OFFICE AUTOMATION Printing, photo and AV equipment Botswana CHRISTOPHER JOHN BOOKS Management and admin services Botswana ECOSYSTEM SOLUTIONS FOR AFRICA Management and admin services Botswana EDS INTERNATIONAL Management and admin services Botswana LAPOLOGANG MAGOLE MASIRE LEGAL CONSULTANTS Botswana MASIRE LEGAL CONSULTANTS Botswana SARO AGRO INDUSTRIAL LTD Farming, fishing equipment Botswana SENNYE MASIKE Management and admin services Botswana SENNYE MASIKE Management and admin services Botswana ST. DLO ALTERRA Management and admin services Botswana VERONICA NYAWIRA MUTHUI Management and admin services Brazil ACS Automacao controles e sistemas Brazil ALEXANDRE AUGUSTO BARBOSA Management and admin services Brazil ALEXANDRE AUGUSTO BARBOSA Management and admin services Brazil ALEXANDRE MAGNO LOPES GOLLO Management and admin services Brazil ALEXANDRE MAGNO LOPES GOLLO Management and admin services Brazil ALEXANDRE MAGNO LOPES GOLLO Management and admin services Brazil ALEXANDRE VELLOSO GUIMARAES Management and admin services Brazil ALEXANDRE VELLOSO GUIMARAES Management and admin services Brazil ALEXANDRE VELLOSO GUIMARAES Management and admin services	89,345.14
Botswana AFRICA PROCUREMENT AGENCY Material handling machinery Botswana AFRICA PROCUREMENT AGENCY Tools and general machinery Botswana AQUALOGIC (PTY) LTD Farming, fishing, forestry services Botswana CANON OFFICE AUTOMATION Printing, photo and AV equipment Botswana CHRISTOPHER JOHN BOOKS Management and admin services Botswana ECOSYSTEM SOLUTIONS FOR AFRICA Management and admin services Botswana EDS INTERNATIONAL Management and admin services Botswana LAPOLOGANG MAGOLE Management and admin services Botswana MASIRE LEGAL CONSULTANTS Financial and insurance services Botswana SARO AGRO INDUSTRIAL LTD Farming, fishing equipment Botswana SENNYE MASIKE Management and admin services Botswana ST. DLO ALTERRA Management and admin services Botswana ST. DLO ALTERRA Management and admin services Botswana VERONICA NYAWIRA MUTHUI Management and admin services Brazil ADS ALTOP CINATTO Management and admin services Brazil ACS Automacao controles e sistemas Engineering and research services Brazil ALEXANDRE AUGUSTO BARBOSA Management and admin services Brazil ALEXANDRE DA SILVA SANTOS Management and admin services Brazil ALEXANDRE MAGNO LOPES GOLLO Management and admin services Brazil ALEXANDRE VELLOSO GUIMARAES Management and admin services Brazil ALEXANDRE VELLOSO GUIMARAES Management and admin services Brazil ALEXANDRE VELLOSO GUIMARAES Management and admin services	122,092.57
Botswana AFRICA PROCUREMENT AGENCY Tools and general machinery Botswana AQUALOGIC (PTY) LTD Farming, fishing, forestry services Botswana CANON OFFICE AUTOMATION Printing, photo and AV equipment Botswana CHRISTOPHER JOHN BOOKS Management and admin services Botswana ECOSYSTEM SOLUTIONS FOR AFRICA Management and admin services Botswana EDS INTERNATIONAL Management and admin services Botswana LAPOLOGANG MAGOLE Management and admin services Botswana MASIRE LEGAL CONSULTANTS Financial and insurance services Botswana SARO AGRO INDUSTRIAL LTD Farming, fishing equipment Botswana SENNYE MASIKE Management and admin services Botswana ST. DLO ALTERRA Management and admin services Botswana VERONICA NYAWIRA MUTHUI Management and admin services Brazil ABNER GERALDO PICINATTO Management and admin services Brazil ALEXANDRE AUGUSTO BARBOSA Management and admin services Brazil ALEXANDRE DA SILVA SANTOS Management and admin services Brazil ALEXANDRE MAGNO LOPES GOLLO Management and admin services Brazil ALEXANDRE MAGNO LOPES GOLLO Management and admin services Brazil ALEXANDRE MAGNO LOPES GOLLO Management and admin services Brazil ALEXANDRE VELLOSO GUIMARAES Management and admin services Brazil ALEXANDRE VELLOSO GUIMARAES Management and admin services Brazil ALEXANDRE VELLOSO GUIMARAES Management and admin services	
Botswana AQUALOGIC (PTY) LTD Farming, fishing, forestry services Botswana CANON OFFICE AUTOMATION Printing, photo and AV equipment Botswana CHRISTOPHER JOHN BOOKS Management and admin services Botswana ECOSYSTEM SOLUTIONS FOR AFRICA Management and admin services Botswana EDS INTERNATIONAL Management and admin services Botswana LAPOLOGANG MAGOLE Management and admin services Botswana MASIRE LEGAL CONSULTANTS Financial and insurance services Botswana SARO AGRO INDUSTRIAL LTD Farming, fishing equipment Botswana SENNYE MASIKE Management and admin services Botswana SENNYE MASIKE Management and admin services Botswana ST. DLO ALTERRA Management and admin services Botswana VERONICA NYAWIRA MUTHUI Management and admin services Brazil ABNER GERALDO PICINATTO Management and admin services Brazil ACS Automacao controles e sistemas Engineering and research services Brazil ALEXANDRE AUGUSTO BARBOSA Management and admin services Brazil ALEXANDRE DA SILVA SANTOS Management and admin services Brazil ALEXANDRE MAGNO LOPES GOLLO Management and admin services Brazil ALEXANDRE MAGNO LOPES GOLLO Management and admin services Brazil ALEXANDRE VELLOSO GUIMARAES Management and admin services Brazil ALEXANDRE VELLOSO GUIMARAES Management and admin services Brazil ALEXANDRE VELLOSO GUIMARAES Management and admin services	2,970.00
Botswana CANON OFFICE AUTOMATION Printing, photo and AV equipment Botswana CHRISTOPHER JOHN BOOKS Management and admin services Botswana ECOSYSTEM SOLUTIONS FOR AFRICA Management and admin services Botswana EDS INTERNATIONAL Management and admin services Botswana LAPOLOGANG MAGOLE Management and admin services Botswana MASIRE LEGAL CONSULTANTS Financial and insurance services Botswana SARO AGRO INDUSTRIAL LTD Farming, fishing equipment Botswana SENNYE MASIKE Management and admin services Botswana ST. DLO ALTERRA Management and admin services Botswana VERONICA NYAWIRA MUTHUI Management and admin services Brazil ABNER GERALDO PICINATTO Management and admin services Brazil ACS Automacao controles e sistemas Engineering and research services Brazil ALEXANDRE AUGUSTO BARBOSA Management and admin services Brazil ALEXANDRE MAGNO LOPES GOLLO Management and admin services Brazil ALEXANDRE MAGNO LOPES GOLLO Management and admin services Brazil ALEXANDRE OLIVEIRA SILVA Management and admin services Brazil ALEXANDRE VELLOSO GUIMARAES Management and admin services	30,180.00
Botswana CHRISTOPHER JOHN BOOKS Management and admin services Botswana ECOSYSTEM SOLUTIONS FOR AFRICA Management and admin services Botswana EDS INTERNATIONAL Management and admin services Botswana LAPOLOGANG MAGOLE Management and admin services Botswana MASIRE LEGAL CONSULTANTS Financial and insurance services Botswana SARO AGRO INDUSTRIAL LTD Farming, fishing equipment Botswana SENNYE MASIKE Management and admin services Botswana ST. DLO ALTERRA Management and admin services Botswana ST. DLO ALTERRA Management and admin services Botswana VERONICA NYAWIRA MUTHUI Management and admin services Brazil ABNER GERALDO PICINATTO Management and admin services Brazil ACS Automacao controles e sistemas Engineering and research services Brazil ALEXANDRE AUGUSTO BARBOSA Management and admin services Brazil ALEXANDRE MAGNO LOPES GOLLO Management and admin services Brazil ALEXANDRE MAGNO LOPES GOLLO Management and admin services Brazil ALEXANDRE OLIVEIRA SILVA Management and admin services Brazil ALEXANDRE VELLOSO GUIMARAES Management and admin services	103,125.98
Botswana ECOSYSTEM SOLUTIONS FOR AFRICA Management and admin services Botswana EDS INTERNATIONAL Management and admin services Botswana LAPOLOGANG MAGOLE Management and admin services Botswana MASIRE LEGAL CONSULTANTS Financial and insurance services Botswana SARO AGRO INDUSTRIAL LTD Farming, fishing equipment Botswana SENNYE MASIKE Management and admin services Botswana ST. DLO ALTERRA Management and admin services Botswana VERONICA NYAWIRA MUTHUI Management and admin services Brazil ABNER GERALDO PICINATTO Management and admin services Brazil ACS Automacao controles e sistemas Engineering and research services Brazil ALEXANDRE AUGUSTO BARBOSA Management and admin services Brazil ALEXANDRE DA SILVA SANTOS Management and admin services Brazil ALEXANDRE MAGNO LOPES GOLLO Management and admin services Brazil ALEXANDRE OLIVEIRA SILVA Management and admin services Brazil ALEXANDRE OLIVEIRA SILVA Management and admin services Brazil ALEXANDRE VELLOSO GUIMARAES Management and admin services Brazil ALEXANDRE VELLOSO GUIMARAES Management and admin services Brazil ALEXANDRE VELLOSO GUIMARAES Management and admin services	61,520.70
Botswana EDS INTERNATIONAL Management and admin services Botswana LAPOLOGANG MAGOLE Management and admin services Botswana MASIRE LEGAL CONSULTANTS Financial and insurance services Botswana SARO AGRO INDUSTRIAL LTD Farming, fishing equipment Botswana SENNYE MASIKE Management and admin services Botswana ST. DLO ALTERRA Management and admin services Botswana VERONICA NYAWIRA MUTHUI Management and admin services Brazil ABNER GERALDO PICINATTO Management and admin services Brazil ACS Automacao controles e sistemas Engineering and research services Brazil ALEXANDRE AUGUSTO BARBOSA Management and admin services Brazil ALEXANDRE DA SILVA SANTOS Management and admin services Brazil ALEXANDRE MAGNO LOPES GOLLO Management and admin services Brazil ALEXANDRE OLIVEIRA SILVA Management and admin services Brazil ALEXANDRE VELLOSO GUIMARAES Management and admin services Brazil ALEXANDRE VELLOSO GUIMARAES Management and admin services Brazil ALEXANDRE VELLOSO GUIMARAES Management and admin services	106,962.06
Botswana LAPOLOGANG MAGOLE Management and admin services Botswana MASIRE LEGAL CONSULTANTS Financial and insurance services Botswana SARO AGRO INDUSTRIAL LTD Farming, fishing equipment Botswana SENNYE MASIKE Management and admin services Botswana ST. DLO ALTERRA Management and admin services Botswana VERONICA NYAWIRA MUTHUI Management and admin services Brazil ABNER GERALDO PICINATTO Management and admin services Brazil ACS Automacao controles e sistemas Engineering and research services Brazil ALEXANDRE AUGUSTO BARBOSA Management and admin services Brazil ALEXANDRE DA SILVA SANTOS Management and admin services Brazil ALEXANDRE MAGNO LOPES GOLLO Management and admin services Brazil ALEXANDRE OLIVEIRA SILVA Management and admin services Brazil ALEXANDRE OLIVEIRA SILVA Management and admin services Brazil ALEXANDRE VELLOSO GUIMARAES Management and admin services Brazil ALEXANDRE VELLOSO GUIMARAES Management and admin services Brazil ALINE MACEDO DE OLIVEIRA FLORIANI Management and admin services	103,068.10
Botswana MASIRE LEGAL CONSULTANTS Financial and insurance services Botswana SARO AGRO INDUSTRIAL LTD Farming, fishing equipment Botswana SENNYE MASIKE Management and admin services Botswana ST. DLO ALTERRA Management and admin services Botswana VERONICA NYAWIRA MUTHUI Management and admin services Brazil ABNER GERALDO PICINATTO Management and admin services Brazil ACS Automacao controles e sistemas Engineering and research services Brazil ALEXANDRE AUGUSTO BARBOSA Management and admin services Brazil ALEXANDRE DA SILVA SANTOS Management and admin services Brazil ALEXANDRE MAGNO LOPES GOLLO Management and admin services Brazil ALEXANDRE OLIVEIRA SILVA Management and admin services Brazil ALEXANDRE OLIVEIRA SILVA Management and admin services Brazil ALEXANDRE VELLOSO GUIMARAES Management and admin services Brazil ALEXANDRE VELLOSO GUIMARAES Management and admin services Brazil ALEXANDRE VELLOSO GUIMARAES Management and admin services	35,640.00
Botswana SARO AGRO INDUSTRIAL LTD Farming, fishing equipment Botswana SENNYE MASIKE Management and admin services Botswana ST. DLO ALTERRA Management and admin services Botswana VERONICA NYAWIRA MUTHUI Management and admin services Brazil ABNER GERALDO PICINATTO Management and admin services Brazil ACS Automacao controles e sistemas Engineering and research services Brazil ALEXANDRE AUGUSTO BARBOSA Management and admin services Brazil ALEXANDRE DA SILVA SANTOS Management and admin services Brazil ALEXANDRE MAGNO LOPES GOLLO Management and admin services Brazil ALEXANDRE OLIVEIRA SILVA Management and admin services Brazil ALEXANDRE OLIVEIRA SILVA Management and admin services Brazil ALEXANDRE VELLOSO GUIMARAES Management and admin services Brazil ALEXANDRE VELLOSO GUIMARAES Management and admin services Brazil ALINE MACEDO DE OLIVEIRA FLORIANI Management and admin services	30,886.63
Botswana SENNYE MASIKE Management and admin services Botswana ST. DLO ALTERRA Management and admin services Botswana VERONICA NYAWIRA MUTHUI Management and admin services Brazil ABNER GERALDO PICINATTO Management and admin services Brazil ACS Automacao controles e sistemas Engineering and research services Brazil ALEXANDRE AUGUSTO BARBOSA Management and admin services Brazil ALEXANDRE DA SILVA SANTOS Management and admin services Brazil ALEXANDRE MAGNO LOPES GOLLO Management and admin services Brazil ALEXANDRE MAGNO LOPES GOLLO Management and admin services Brazil ALEXANDRE OLIVEIRA SILVA Management and admin services Brazil ALEXANDRE VELLOSO GUIMARAES Management and admin services Brazil ALEXANDRE VELLOSO GUIMARAES Management and admin services Brazil ALINE MACEDO DE OLIVEIRA FLORIANI Management and admin services	186,463.22
Botswana SENNYE MASIKE Management and admin services Botswana ST. DLO ALTERRA Management and admin services Botswana VERONICA NYAWIRA MUTHUI Management and admin services Brazil ABNER GERALDO PICINATTO Management and admin services Brazil ACS Automacao controles e sistemas Engineering and research services Brazil ALEXANDRE AUGUSTO BARBOSA Management and admin services Brazil ALEXANDRE DA SILVA SANTOS Management and admin services Brazil ALEXANDRE MAGNO LOPES GOLLO Management and admin services Brazil ALEXANDRE OLIVEIRA SILVA Management and admin services Brazil ALEXANDRE OLIVEIRA SILVA Management and admin services Brazil ALEXANDRE VELLOSO GUIMARAES Management and admin services Brazil ALEXANDRE VELLOSO GUIMARAES Management and admin services Brazil ALINE MACEDO DE OLIVEIRA FLORIANI Management and admin services	187,669.01
Botswana ST. DLO ALTERRA Management and admin services Botswana VERONICA NYAWIRA MUTHUI Management and admin services Brazil ABNER GERALDO PICINATTO Management and admin services Brazil ACS Automacao controles e sistemas Engineering and research services Brazil ALEXANDRE AUGUSTO BARBOSA Management and admin services Brazil ALEXANDRE DA SILVA SANTOS Management and admin services Brazil ALEXANDRE MAGNO LOPES GOLLO Management and admin services Brazil ALEXANDRE OLIVEIRA SILVA Management and admin services Brazil ALEXANDRE OLIVEIRA SILVA Management and admin services Brazil ALEXANDRE VELLOSO GUIMARAES Management and admin services Brazil ALEXANDRE VELLOSO GUIMARAES Management and admin services Brazil ALINE MACEDO DE OLIVEIRA FLORIANI Management and admin services	39,045.82
Botswana VERONICA NYAWIRA MUTHUI Management and admin services Brazil ABNER GERALDO PICINATTO Management and admin services Brazil ACS Automacao controles e sistemas Engineering and research services Brazil ALEXANDRE AUGUSTO BARBOSA Management and admin services Brazil ALEXANDRE DA SILVA SANTOS Management and admin services Brazil ALEXANDRE MAGNO LOPES GOLLO Management and admin services Brazil ALEXANDRE OLIVEIRA SILVA Management and admin services Brazil ALEXANDRE OLIVEIRA SILVA Management and admin services Brazil ALEXANDRE VELLOSO GUIMARAES Management and admin services Brazil ALINE MACEDO DE OLIVEIRA FLORIANI Management and admin services	84,913.00
Brazil ABNER GERALDO PICINATTO Management and admin services Brazil ACS Automacao controles e sistemas Engineering and research services Brazil ALEXANDRE AUGUSTO BARBOSA Management and admin services Brazil ALEXANDRE DA SILVA SANTOS Management and admin services Brazil ALEXANDRE MAGNO LOPES GOLLO Management and admin services Brazil ALEXANDRE OLIVEIRA SILVA Management and admin services Brazil ALEXANDRE VELLOSO GUIMARAES Management and admin services Brazil ALEXANDRE VELLOSO GUIMARAES Management and admin services Brazil ALINE MACEDO DE OLIVEIRA FLORIANI Management and admin services	38,376.00
Brazil ACS Automacao controles e sistemas Engineering and research services Brazil ALEXANDRE AUGUSTO BARBOSA Management and admin services Brazil ALEXANDRE DA SILVA SANTOS Management and admin services Brazil ALEXANDRE MAGNO LOPES GOLLO Management and admin services Brazil ALEXANDRE OLIVEIRA SILVA Management and admin services Brazil ALEXANDRE VELLOSO GUIMARAES Management and admin services Brazil ALINE MACEDO DE OLIVEIRA FLORIANI Management and admin services	48,474.48
Brazil ALEXANDRE AUGUSTO BARBOSA Management and admin services Brazil ALEXANDRE DA SILVA SANTOS Management and admin services Brazil ALEXANDRE MAGNO LOPES GOLLO Management and admin services Brazil ALEXANDRE OLIVEIRA SILVA Management and admin services Brazil ALEXANDRE VELLOSO GUIMARAES Management and admin services Brazil ALINE MACEDO DE OLIVEIRA FLORIANI Management and admin services	
Brazil ALEXANDRE DA SILVA SANTOS Management and admin services Brazil ALEXANDRE MAGNO LOPES GOLLO Management and admin services Brazil ALEXANDRE OLIVEIRA SILVA Management and admin services Brazil ALEXANDRE VELLOSO GUIMARAES Management and admin services Brazil ALINE MACEDO DE OLIVEIRA FLORIANI Management and admin services	52,491.87
Brazil ALEXANDRE MAGNO LOPES GOLLO Management and admin services Brazil ALEXANDRE OLIVEIRA SILVA Management and admin services Brazil ALEXANDRE VELLOSO GUIMARAES Management and admin services Brazil ALINE MACEDO DE OLIVEIRA FLORIANI Management and admin services	30,909.60
Brazil ALEXANDRE OLIVEIRA SILVA Management and admin services Brazil ALEXANDRE VELLOSO GUIMARAES Management and admin services Brazil ALINE MACEDO DE OLIVEIRA FLORIANI Management and admin services	37,447.57
Brazil ALEXANDRE VELLOSO GUIMARAES Management and admin services Brazil ALINE MACEDO DE OLIVEIRA FLORIANI Management and admin services	38,390.67
Brazil ALINE MACEDO DE OLIVEIRA FLORIANI Management and admin services	34,640.87
, and the second se	80,110.48
Rrazil Allan Oliveira Tacito MEI Education and training convices	39,544.65
Brazil Allan Oliveira Tacito MEI Education and training services	45,583.16
Brazil ALVANI OLIVEIRA DOMIENSE Management and admin services	36,083.76
Brazil AMINO QUIMICA LTDA Engineering and research services	1,097,185.55
Brazil ANA CAROLINA DE ALMEIDA KOBE Management and admin services	44,600.00
Brazil ANCELMO AUGUSTO FERREIRA DOS SANTOS Management and admin services	37,737.50
Brazil ANDRE REGO MACIEIRA Management and admin services	82,691.76
Brazil ANSELMO VITAL MATOS Management and admin services	30,795.54
	72,342.41
· · · · · · · · · · · · · · · · · · ·	
Brazil ASSIST CARD DO BRASIL LTDA Financial and insurance services	88,712.14
Brazil ASSOC COMUNITARIA INDIGENA DA ALDEIA NOV Food and beverage products	36,855.04
Brazil ASSOC VYTY CATI COM TIMBIRA DO MAR E TOC Food and beverage products	36,848.90
Brazil ASSOCIACAO BRASILEIRA DE SAUDE COLETIVA Politics and civic affairs services	66,220.00
Brazil ASSOCIACAO DESENV LOCAL COPRODUZIDO Environmental services	35,071.92
Brazil ASSOCIAÇÃO INDIGENA COMUNITARIA WIRAZU Food and beverage products	36,302.21
Brazil Associacao Indigena Xavante Norotsura Environmental services	36,966.94
Brazil Associação Nacional de Ação Indigenista Environmental services	56,085.65
Brazil Associação Nacional de Ação Indigenista Farming, fishing, forestry services	33,298.34
Brazil Associacao Parque Dois Irmaos Environmental services	35,993.33
Brazil ASSOCIACAO PLANTAS DO NORDESTE Environmental services	187,858.57
Brazil ASSOCIACAO YLANTAO DO NORDESTE ETIVIDITIENTAI SETVICES Food and beverage products	36,733.73
Brazil Augusto Valencia Rodriguez Management and admin services National Property Control of the Control of th	57,264.72
Brazil BALLARD POWER SYSTEMS Motor vehicles and parts	217,732.80
Brazil BELGO CERCAS E CIA LOGOTELA Security and safety equipment	50,769.23
Brazil Bruno Barros VIO Management and admin services	
Brazil Bruno renato nascimento teixeira Management and admin services	77,962.59
Brazil Carlos Roberto Serea Management and admin services	
Brazil CASA DO FUTURO COMERCIO TECNOLOGIA LTDA Environmental services	77,962.59
Brazil CEB DISTRIBUIÇÃO Public sector related services	77,962.59 35,104.41 51,975.08
Brazil CENARIOS E CENAS CONSULTORIA ASSESSORIA Travel, food and lodging	77,962.59 35,104.41 51,975.08 48,129.64
	77,962.59 35,104.41 51,975.08 48,129.64 88,648.12
Brazil CENTRO COMUNITARIO DE FORMACAO Environmental services	77,962.59 35,104.41 51,975.08 48,129.64 88,648.12 264,643.24
Brazil Centro de Cultura Professor Luiz Freire Environmental services	77,962.59 35,104.41 51,975.08 48,129.64 88,648.12 264,643.24 174,708.29
Brazil CITY SERVICE SEGURANCA LTDA Public order and security services	77,962.59 35,104.41 51,975.08 48,129.64 88,648.12 264,643.24 174,708.29 35,011.36
Brazil COLD AIR INDUSTRIA E COMERCIO DE SISTEMA Engineering and research services	77,962.59 35,104.41 51,975.08 48,129.64 88,648.12 264,643.24 174,708.29
Brazil Conam Consultoria Ambiental Ltda Engineering and research services	77,962.59 35,104.41 51,975.08 48,129.64 88,648.12 264,643.24 174,708.29 35,011.36
	77,962.59 35,104.41 51,975.08 48,129.64 88,648.12 264,643.24 174,708.29 35,011.36 34,791.88



Location of supplier UNDP continued	Supplier name	Category description	PO value (USD)
Brazil	CONSELHO DOS INDIOS TREMEMBE DO CORREGO	Environmental services	43,097.20
Brazil	COOPERATIVA DE ENERGIA E DESENVOLVIMENTO	Environmental services	187,858.57
Brazil	CRISTINA ANDREA VELOSO	Management and admin services	45,911.31
Brazil	CUSTOMIZE IND E COM. PROMOCIONAIS LTDA	Industrial manufacturing services	75,165.28
Brazil	DAN OFFICE	Engineering and research services	530.04
Brazil	DAN OFFICE	IT and communications equipment	129,855.93
Brazil	DAN OFFICE	Management and admin services	9,690.72
Brazil	DAN OFFICE	Motor vehicles and parts	2,600.00
Brazil Brazil	DAN OFFICE DAN OFFICE	Public order and security services	770.00 30.00
Brazil	DANIEL DANIELEWICZ SCHIAVON	Transportation, storage, mail services Management and admin services	30,522.32
Brazil	DANIEL KARRER DA CRUZ	Management and admin services	83,882.56
Brazil	DANIELA DE ARRUDA CAVALCANTI	Management and admin services	46,961.34
Brazil	DANIELLE BASTOS	Management and admin services	47,067.56
Brazil	DANILO CESAR MAGANHOTO DONEDA	Management and admin services	30,093.55
Brazil	DENISE VALERIA DE LIMA	Management and admin services	108,780.00
Brazil	DENVER AMBIENTE E ENERGIA LTDA	Engineering and research services	540,388.19
Brazil	DNV GL BUSINESS ASSURANCE AVALIACOES	Engineering and research services	30,386.74
Brazil	DVANDRO PEDRO DE OLIVEIRA	Management and admin services	42,334.81
Brazil	EBD GLOBAL OPTIMUM EIRELI	Management and admin services	120,600.00
Brazil	ECO BLASTER IND COM DE RESINAS LTDA	Engineering and research services	651,006.67
Brazil	EDINEI BERNARDES LEITE	Management and admin services	30,197.50
Brazil	Eduardo Garces Viana	Management and admin services	50,480.20
Brazil Brazil	ELLITE COMERCIO E SERVICOS GRAFICOS LTDA EMBRA EMBRA SERVICOS EM TECNOLOGIA LTDA	Published products	129,569.81 39,674.03
Brazil	EMBRAPA	Engineering and research services Healthcare services	128,077.96
Brazil	EPRI INTERNATIONAL	Motor vehicles and parts	131,038.08
Brazil	ERIBERTO BUCHMANN	Management and admin services	51,012.60
Brazil	Ernst e Young Terco Ass Empresarial	Politics and civic affairs services	787,161.94
Brazil	EXPRESSÃO SOCIOAMBIENTAL PESQUISA	Politics and civic affairs services	56,129.72
Brazil	Fabio Veras Soares	Management and admin services	68,544.00
Brazil	FACULDADE LATINO-AMER CIEN SOC - FLACSO	Politics and civic affairs services	137,745.78
Brazil	FAST ENGENHARIA E MONTAGENS SA	Travel, food and lodging	105,452.71
Brazil	FEESC - FUNDAÇÃO DE ENSINO E	Healthcare services	799,659.05
Brazil	FERNANDA MATOS TAVORA	Management and admin services	39,295.81
Brazil	FERNANDO A. REZENDE DA SILVA	Management and admin services	53,442.31
Brazil	Fernando Jaime Gonzalez	Management and admin services	36,936.69
Brazil	FERNANDO LUIZ C AMBROZIO	Management and admin services	46,961.32
Brazil	FLAVIANE DE CARVALHO CANAVESI	Management and admin services	30,332.54
Brazil Brazil	FLAVIANE DE CARVALHO CANAVESI FLYTOUR BUSINESS TRAVEL VIAG E TUR LTDA	Management and admin services	40,373.48 3,560,781.10
Brazil	FRED NEWTON DA SILVA SOUZA	Transportation, storage, mail services Management and admin services	32,506.40
Brazil	FUND EST DE PRODUCAO PESQUISA EM SAUDE	Healthcare services	79,659.34
Brazil	FUNDACAO COORD DE PROJ PESQ E ESTUDOS	Environmental services	38,484.99
Brazil	FUNDACAO DE AMPARO E DESENVOLVIMENTO	Environmental services	99,160.29
Brazil	Fundação de Apoio à Pesquisa	Environmental services	68,828.91
Brazil	FUNDACAO DE APOIO A PESQUISA CIENTIFICA	Healthcare services	121,360.25
Brazil	FUNDACAO DE APOIO AO ENSINO PESQUISA	Politics and civic affairs services	47,529.64
Brazil	FUNDACAO DE APOIO DA UNIV FED DO RGS	Politics and civic affairs services	32,271.30
Brazil	FUNDACAO DE DES SUSTENTAVEL DO ARARIPE	Environmental services	196,772.16
Brazil	FUNDACAO DE DESENVOLVIMENTO DA PESQUISA	Politics and civic affairs services	55,042.54
Brazil	FUNDAÇÃO EZEQUIEL DIAS	Healthcare services	48,212.53
Brazil	FUNDACAO GUIMARAES ROSA	Politics and civic affairs services	66,220.06
Brazil Brazil	FUNDACAO PARA DESENV CIENT TEC FIOTEC FUNDO BRASILEIRO PARA A BIODIVERSIDADE	Healthcare services Politics and civic affairs services	373,057.49 123,079.49
Brazil	FUNDO DE SAUDE DO DISTRITO FEDERAL	Healthcare services	130,916.72
Brazil	FUNDO ESP. DESPESAS	Healthcare services	172,595.25
Brazil	FUNDO ESTADUAL DE SAUDE	Healthcare services	142,999.70
Brazil	FUNDO ESTADUAL DE SAUDE - ES	Healthcare services	53,106.23
Brazil	GABINETE ASS JURI ORGANIZACOES POPULARES	Politics and civic affairs services	58,786.38
Brazil	GABRIEL DE LIMA FERREIRA	Management and admin services	40,376.38
Brazil	GABRIEL VINICIUS LAVAGNINI	Management and admin services	35,949.67
Brazil	GAZZOLA & ASOCIADOS CONSULTORIA	Education and training services	38,000.00
Brazil	GERLANIA RIBEIRO MORAES	Management and admin services	37,345.45
Brazil	Gessilda da Silva Viana	Management and admin services	46,961.33
Brazil	GLADIS MARIA BACKES	Management and admin services	38,412.65
Brazil	GREENTEC CONS E PLAN AGRO FLORESTAL	Environmental services	253,974.27
Brazil Brazil	GREENTEC CONS E PLAN AGRO FLORESTAL	Management and admin services	83,013.02
Brazil Brazil	GUILHERME CERQUEIRA MARTINS E SOUZA HANS PETER PFEIFFER	Management and admin services	34,191.27 64,449.06
Brazil	Haroldo César Bezerra de Oliveira	Management and admin services Management and admin services	42,541.43
Brazil	HC2 HOLAMBRA CAPTURING CARBON	Environmental services	46,663.34
Brazil	HENRIQUE DE ABREU E SILVA	Management and admin services	50,928.72
Brazil	HYDROGENICS CORPORATION	Motor vehicles and parts	208,053.10
Brazil	19 PRODUCOES E EVENTOS LTDA	Travel, food and lodging	32,506.42
Brazil	IARA RABELO DE SOUZA	Management and admin services	30,998.14
Brazil	Instituto Bras de Desenvolvimento e Sus	Environmental services	191,046.47
Brazil	Instituto Innovare Pesquisa de Mercado	Engineering and research services	45,506.04
Brazil	INSTITUTO YUKAMANIRU DE APOIO AS MULHERE	Environmental services	32,979.43
Brazil	ISABEL SANTANA SALIONI	Management and admin services	37,639.00
Brazil	IVERTON JOSE FERNANDES	Management and admin services	46,880.40
Brazil	JACKSONVILLIAM NAGORNNI	Management and admin services	41,916.35
Brazil	JANETE MONTEIRO DE SOUZA	Management and admin services	38,216.04
Brazil	JB PROPAGANDA E MARKETING EIRELI	Travel, food and lodging	69,857.64



Location of supplier UNDP continued	Supplier name	Category description	PO value (USD)
Brazil	JEAN PIERRE PASSOS MEDAETS	Management and admin services	39,064.73
Brazil	JOAO CARLOS VILHENA	Management and admin services	55,089.81
Brazil	JOAO FELIPE SCARPELINI	Management and admin services	48,000.00
Brazil	JOHN SNOW DO BRASIL LTDA	Engineering and research services	59,586.58
Brazil	JORGE LUIZ GOUVEA	Management and admin services	92,899.93
Brazil	JOSE CARLOS A MERCES JUNIOR	Management and admin services	32,954.87
Brazil	JOSE DE ARIMATEA SILVA	Management and admin services	37,068.72
Brazil	JOSÉ PERES VIEIRA	Management and admin services	45,580.11
Brazil	JUDITH ZUQUIM	Management and admin services	32,853.90
Brazil	JULIO PAUPITZ	Management and admin services	37,850.11
Brazil	LACEN DR MILTON BEZERRA SOBRAL PE	Healthcare services	117,640.16
Brazil	LEANDRO DOS SANTOS DE JESUS	Management and admin services	73,397.24
Brazil	LEILA ADESSE	Management and admin services	50,928.68
Brazil	LENE DA SILVA ANDRADE	Management and admin services	36,083.76
Brazil	LEOCIR JORGE ZORTEA	Management and admin services	34,806.64
Brazil	Leomar Luiz Prezotto	Management and admin services	39,544.64
Brazil	LEOPOLDO OLIVEIRA DE LIMA	Management and admin services	38,167.91
Brazil	LIMA BARRETO CONSULT TI E PUB LTDA	Public sector related services	36,756.70
Brazil	LIVIO SANTOS LEITE RIBEIRO	Management and admin services	56,920.31
Brazil	LUCIA TEREZA ROSARIO	Management and admin services	38,238.00
Brazil	LUCIANO NASCIMENTO DE AQUINO E MOURA	Management and admin services	45,693.72
Brazil	LUIS FERNANDO TIVIDINI DE OLIVEIRA	Management and admin services	50,689.04
Brazil	LUIZ HUMBERTO DA SILVA	Management and admin services	48,474.47
Brazil	MARCELO JOSE MAGLIA	Management and admin services	46,491.72
Brazil	Marcia Larangeira Jacome	Management and admin services	107,661.00
Brazil	MARCOPOLO S.A.	Motor vehicles and parts	83,339.48
Brazil Brozil	MARCOS VINICIUS MOURA SILVA	Management and admin services	31,288.84
Brazil	MARIA BOSANCELA DA CUNHA	Management and admin services	34,942.14
Brazil Brazil	MARIA ROSANGELA DA CUNHA	Management and admin services	32,242.59
	MARIANA MONTEIRO FARIAS	Management and admin services	30,670.59
Brazil Brazil	MARIANA MONTEIRO FARIAS MARISE MACHADO CARIBÉ DE ARAÚJO PINHO	Management and admin services	37,639.00 37,747.16
Brazil	MATHEUS BORATTO N. CAMPOS	Management and admin services	,
Brazil	Mauri Jose de Andrade	Management and admin services Management and admin services	46,961.32 41,833.02
Brazil	MAURÍLIO CANUT	Management and admin services	47,078.37
Brazil	MIDILINE CONSTRUCOES E COMERCIO LTDA	Travel, food and lodging	294,232.09
Brazil	MOACIR CHAVES BORGES	Management and admin services	46,961.31
Brazil	MONICA BATISTA DE SOUZA	Management and admin services	34,339.53
Brazil	MRL CONCESSIONARIA LTDA EPP	Motor vehicles and parts	32,224.53
Brazil	NADIELLA DE SOUZA MONTEIRO	Management and admin services	52,211.30
Brazil	NALFRA MARIA DE QUEIROZ SATIRO BATISTA	Management and admin services	39,295.81
Brazil	NATALIA D AVILA DE CASTRO BORGES	Management and admin services	36,554.97
Brazil	NEJAKSON ALVES VIDAL	Management and admin services	48,474.47
Brazil	NELSON MARCONI	Management and admin services	37,863.83
Brazil	NTConsult Tecnologia e Consultoria Ltda.	Engineering and research services	290,184.20
Brazil	NYAMIEN YAHAUT SEBASTIEN	Management and admin services	95,994.82
Brazil	Org. Indigena Tronco Velho Pankararu	Environmental services	31,487.44
Brazil	OTAVIO DIEL DEVES	Management and admin services	45,441.96
Brazil	OW INTERACTIVE LTDA ME	Engineering and research services	60,614.65
Brazil	PAULO ESTEVAO TAVARES CAVALCANTI	Management and admin services	37,639.00
Brazil	PAULO PENNA DE NEULAENDER JUNIOR	Management and admin services	33,890.00
Brazil	PAULO SERGIO DE CASTRO SIQUEIRA	Management and admin services	52,400.00
Brazil	PETROBRAS DISTRIBUIDORA S.A.	Motor vehicles and parts	36,500.00
Brazil	PLAN CONSULT E PESQ CIENCIAS SOCIAIS LTD	Engineering and research services	206,845.60
Brazil	POLIGEMAS LTDA	Industrial manufacturing machinery	46,979.57
Brazil	POLY URETHANE INDUSTRIA E COM LTDA	Engineering and research services	98,000.00
Brazil	PROJETO PNUD BRA 04 44 CFPPSB	Education and training services	142,056.00
Brazil	PROJETO PNUD BRA 04 44 CFPPSB	Industrial manufacturing services	234,788.79
Brazil	PURCOM QUIMICA LTDA	Engineering and research services	1,461,021.27
Brazil	Quali A conforto Ambiental e	Education and training services	63,997.15
Brazil	RAFAEL PIZZATO VIER	Management and admin services	45,580.10
Brazil	RAFAELA LISBOA COSTA	Management and admin services	32,248.15
Brazil	RAFFAELLA DA PORCIUNCULA PALLAMOLLA	Management and admin services	30,712.52
Brazil	REDE WINDSOR DE HOTEIS LTDA	Travel, food and lodging	37,658.17
Brazil	Regis Andre Bassetto	Management and admin services	30,650.73
Brazil	RENATA LEITE M DE JESUS	Management and admin services	35,326.78
Brazil	RICARDO DE GOUVEA CORREA	Management and admin services	84,361.88
Brazil	RITA MARCIA DA SILVA PINTO	Management and admin services	59,355.97
Brazil	ROBERTA MAÇADA LANGE KUTSCHER	Management and admin services	41,861.60
Brazil	RODRIGO FACCIONI	Management and admin services	41,461.92
Brazil	SANDRA MAGALY DE ASSIS FONSECA	Management and admin services	47,078.38
Brazil	SEC. ESTADO DE SAUDE DO ESTADO DO PARA	Healthcare services	51,257.38
Brazil	SECRET EST SAUDE DO RIO GRANDE DO NORTE	Healthcare services	65,458.36
Brazil	SECRETARIA DA SAUDE DO ESTADO DO CEARA	Healthcare services	260,909.01
Brazil	SECRETARIA DE ESTADO DA SALIDE	Healthcare services	53,106.23
Brazil	SECRETARIA DE ESTADO DA SAUDE	Healthcare services	132,765.57
Brazil	SECRETARIA DE ESTADO DE SAUDE DA BAHIA	Healthcare services	64,608.75
Brazil	SECRETARIA DE ESTADO DE SAUDE PARANA	Healthcare services	51,257.38
Brazil Brozil	SEMAR ANTONIO BONAVIGO	Management and admin services	46,961.31
Brazil Brozil	SENAL SP	Education and training services	35,400.00
Brazil Brazil	SENAL SP	Management and admin services	251,912.00
Brazil Brozil	Sheyla Gomes de Almeida	Management and admin services	34,720.54
Brazil Brazil	SHIMTEK INDUSTRIA E COMERCIO DE RESINAS SILVIA WRONKA MAYA SHIROTA	Engineering and research services	33,976.40 30,600.00
Diazil	OLVIA WINDINA WATA OFFICETA	Management and admin services	50,000.00



Location of supplier UNDP continued	Supplier name	Category description	PO value (USD)
Brazil	SILVIO ROCHA SANTANA	Management and admin services	35,911.60
Brazil	SOMAR ENGENHARIA LTDA	Engineering and research services	378,460.88
Brazil	SR PROMOCOES CULTURAIS LTDA	Travel, food and lodging	1,379,537.28
Brazil	STERIS BRASIL SERVIÇOS ADMINISTRATIVOS	Laboratory and testing equipment	46,251.15
Brazil	SUN E TOUR VIAGENS E EVENTOS LTDA EPP	Travel, food and lodging	36,799.75
Brazil	TAURUS CONSULTORIA EM INFORMATICA LTDA	Engineering and research services	33,777.43
Brazil	Thays de Souza Nogueira	Management and admin services	108,000.00
Brazil	Tulio Jardim Raad	Management and admin services	33,783.79
Brazil	TUTTO IND DE VEICULOS E IMPL RODOVIARIOS	Motor vehicles and parts	259,273.06
Brazil	UNIAO BRASILIENSE DE EDUCACAO E CULTURA	Politics and civic affairs services	49,656.96
Brazil	UNIVAR BRASIL LTDA	Engineering and research services	824,446.40
Brazil	Universidade do Estado do Rio de Janeiro	Environmental services	111,257.77
Brazil	UNIVERSIDADE FED DO PARA UFPA	Politics and civic affairs services	33,058.48
Brazil	Universidade Federal do Ceará	Politics and civic affairs services	59,220.45
Brazil	UTECH TECNOLOGIA DE POLIURETANOS LTDA	Engineering and research services	199,292.93
Brazil	UZTECH SERVICOS E INFORMATICA LTDA	Engineering and research services	207,864.87
Brazil	VALTER MARIANO	Management and admin services	42,896.79
Brazil	VANESSA BRANCO	Management and admin services	46,773.48
Brazil	VERA LUCIA SILVIERI	Management and admin services	54,411.76
Brazil	VINICIUS DE OLIVEIRA BOTELHO	Management and admin services	54,177.36
Brazil	Vinicius Francisco de Carvalho Porto	Management and admin services	43,397.41
Brazil	VISAO ADMINISTRACAO E CONSTRUCAO LTDA	Building and maintenance services	381,214.93
Brazil	VITOR DE ABREU CORREA	Management and admin services	41,861.60
Brazil	Vk Consultoria e projetos Ltda	Engineering and research services	71,509.47
Brazil	VOLNEI PORFÍRIO DA SILVA	Management and admin services	41,861.60
British Virgin Islands	Circ MedTech Limited	Medical equipment	2,550,240.00
British Virgin Islands	Circ MedTech Limited	Transportation, storage, mail services	61,026.00
Brunei Darussalam	Department of Environment Parks and Rec	Management and admin services	34,600.00
Bulgaria	Composity Ltd.	Engineering and research services	38,001.50
Bulgaria	Expal Bulgaria Expal Systems S A Madrid	Engineering and research services	71,203.55
Bulgaria	EXPAL BULGARIA JSC	Engineering and research services	109,461.27
Bulgaria	HRISTOV HRISTO KONSTANTINOV	Management and admin services	35,900.00
Bulgaria	Milena Minkova	Management and admin services	32,000.00
Bulgaria	VIOLETA HRISTOVA	Management and admin services	35,000.00
Bulgaria	Yane Vasilev FRENSKI	Management and admin services	37,760.00
Burkina Faso	ACID SA	Management and admin services	83,410.22
Burkina Faso	AFRICA PERFORMANCE SARL	Management and admin services	31,697.32
Burkina Faso	CEFOR	Education and training services	69,903.30
Burkina Faso	CENTRE POUR LA GOUVERNANCE DEMOCRATIQUE	Management and admin services	40,093.14
Burkina Faso	COMPAORE ERIC / TECHNICOM	Engineering and research services	118,447.31
Burkina Faso	EBTM SARL	Engineering and research services	70,833.68
Burkina Faso	ESPACE GEOMATIQUE SARL	Management and admin services	148,791.28
Burkina Faso	EXPERIENS	Management and admin services	180,891.26
Burkina Faso	IMCG SARL	Management and admin services	37,518.16
Burkina Faso	Juste Sibiri Nitiema	Management and admin services	34,000.00
Burkina Faso	NIKIEMA ALBERT RATAYALONGO	Management and admin services	36,803.62
Burkina Faso	SEG-NA BTP	Engineering and research services	31,855.74
Burkina Faso	SIRIMA YAYA	Management and admin services	90,842.84
Burkina Faso	TELIA INFORMATIQUE	Management and admin services	46,577.48
Burkina Faso	ZERBO ADAMA	Management and admin services	39,420.00
Burkina Faso	ZERBO ADAMA	Travel, food and lodging	4,860.00
Burundi	BNUB	Laboratory and testing equipment	7,452.92
Burundi	BNUB	Medical equipment	34,458.76
Burundi	BOLLORE AFRICA LOGISTICS BURUNDI	Transportation, storage, mail services	33,989.81
Burundi	Burundi Cleaning Company	Building and maintenance services	90,197.76
Burundi	FAKOUO ZAKARIE	Management and admin services	30,000.00
Burundi	LES VIGILES BURUNDAIS	Public order and security services	41,551.06
Burundi	LOVECO - TOUR	Transportation, storage, mail services	30,641.83
Burundi	MATTEO FRONTINI	Management and admin services	54,600.00
Burundi	MOUBAMBA MOUBAMBA	Management and admin services	72,598.00
Burundi	ORINUX BURUNDI SA	Engineering and research services	50,135.33
Burundi	SYMPHONY BURUNDI	Engineering and research services	225,102.66
Burundi	SYMPHONY BURUNDI	Transportation, storage, mail services	7,329.38
Burundi	UNOPS Headquarters	Motor vehicles and parts	119,435.82
Burundi	UNOPS Headquarters	Public order and security services	114,130.49
Burundi	VAN RIJN NATASHA MURIEL	Management and admin services	60,000.00
Cabo Verde	ELECTRIC, LDA	Building and maintenance services	65,151.19
Cabo Verde	IRIA TOUZON CALLE	Management and admin services	43,265.00
Cabo Verde	JOSE JULIO MONTEIRO SANCHES	Management and admin services	60,000.00
Cabo Verde	LOBOSOLAR CV - ENERGIAS RENOVÁVEIS, SA	Building and maintenance services	87,290.05
Cambodia	JEFFREY BRETT SILVERMAN	Management and admin services	57,200.00
Cambodia	MARIA MUTYA LABADAN FRIO	Management and admin services	73,445.00
Cambodia	PTC COMPUTER CO., LTD	IT and communications equipment	35,420.00
Cambodia	RUNSINARITH PHIM	Management and admin services	26,398.00
Cambodia	RUNSINARITH PHIM	Travel, food and lodging	4,708.00
Cambodia	SILAKA	Management and admin services	75,350.00
Cambodia	TOYOTA TSUSHO ASIA PACIFIC PTE. LTD.	Motor vehicles and parts	32,000.00
Cambodia	VISHNU LAW GROUP (VS)	Environmental services	559,621.50
Cameroon	ACHMEN CORPORATION	Building and maintenance services	35,087.73
Cameroon	AGORA CONSULTING SARL	Management and admin services	51,443.07
Cameroon	AMAHO & COMPAGNIE	Building and maintenance services	42,110.66
Cameroon	BORDE ALEXANDRE FREDERIC	Management and admin services	42,780.00
Cameroon	DANIMEX COMMUNICATION A/S	IT and communications equipment	72,344.72
Cameroon	DANIMEX COMMUNICATION A/S	Power generation machinery	9,496.94



Location of supplier UNDP continued	Supplier name	Category description	PO value (USD)
Cameroon	DANIMEX COMMUNICATION A/S	Printing, photo and AV equipment	33,568.00
Cameroon	ETS ASALAMA	Building and maintenance services	37,295.91
Cameroon	HONORE JUSTIN MONDOMOBE	Management and admin services	36,846.14
Cameroon	HONORE JUSTIN MONDOMOBE	Transportation, storage, mail services	2,000.00
Cameroon	HOTEL RESIDENCE LA FALAISE	Travel, food and lodging	45,729.85
Cameroon	MERCURY	Office equipment	42,769.06
Cameroon	MOUNA AMIDOU	Management and admin services	115,200.00
Cameroon	SOCIETE CIVILE IMMOBILIERE FOULASSI	Management and admin services	170,200.91
Cameroon	SOCIETE FLISES SARL	Building and maintenance services	44,656.12
Canada	7956363 CANADA INC. (INTERNATIONAL INST)	Management and admin services	34,200.00
Canada	ALEXANDRE GOMIS	Management and admin services	60,000.00
Canada	Aminata Ly	Management and admin services	123,600.00
Canada	Antoine Nouvet	Management and admin services	70,980.00
Canada	Astrid Alexandra Fischer	Management and admin services	62,274.00
Canada	BECKY LIHON SOLANGE SYLVIE	Management and admin services	30,000.00
Canada	BECKY LIHON SOLANGE SYLVIE	Transportation, storage, mail services	9,000.00
Canada	BECKY LIHON SOLANGE SYLVIE	Travel, food and lodging	7,065.00
Canada	bioLytical Laboratories	Medical equipment	72,000.00
Canada	Bowser Donald Willard	Management and admin services	149,688.00
Canada	BRUNET LOUISE	Management and admin services	38,441.50
Canada	Canadian Leaders for Inter. Consulting I	Management and admin services	89,630.00
Canada	CARL DEFARIA	Management and admin services	35,088.00
Canada	CATHERINE HILL	Management and admin services	30,680.00
Canada	Ciara Delia LEE	Management and admin services	72,000.00
Canada	Claudia B. Marcondes	Management and admin services	30,000.00
Canada	COOKE RICH JOSEPH OF MAN-WEST ENV GR LTD	Management and admin services	40,000.00
Canada	COOKE RICH JOSEPH OF MAN-WEST ENV GR LTD	Transportation, storage, mail services	4,000.00
Canada	COOKE RICH JOSEPH OF MAN-WEST ENV GR LTD	Travel, food and lodging	3,510.00
Canada	David Annandale	Management and admin services	49,580.00
Canada	DAVID PAYNE	Management and admin services	136,800.00
Canada	DEVEAUX INTERNATIONAL GOVERNANCE CONSULT	-	138,345.91
Canada	Dilnoor PANJWANI	Management and admin services	46,980.00
Canada	DOMINIQUE ROBY	Management and admin services	58,100.00
Canada	DOUGLAS ARMOUR	Management and admin services	30,835.00
Canada	DUNDEX	Engineering and research services	44,570.00
Canada	DUNDEX	Financial and insurance services	3,075.00
Canada	DUNDEX	Furniture	30,848.66
Canada	DUNDEX	Management and admin services	940,165.50
Canada	DUNDEX	Politics and civic affairs services	106,926.00
Canada	DUNDEX	Public sector related services	150.00
Canada	DUNDEX	Transportation, storage, mail services	8,915.00
Canada	DUNDEX	Travel, food and lodging	18,043.00
Canada	DUNDEX Co.	Management and admin services	89,250.00
Canada	Dundex Company	Management and admin services	35,307.00
Canada	Dundex Company	Politics and civic affairs services	56,427.00
Canada	DUNDEX NETWORK	Management and admin services	499,444.00
Canada	DUNDEX NETWORK	Politics and civic affairs services	304.00
Canada	DUNDEX NETWORK	Transportation, storage, mail services	3,850.00
Canada	DUNDEX NETWORK	Travel, food and lodging	58,390.00
Canada	ECONOLER	Engineering and research services	294,617.14
Canada	ECONOLER INC.	Management and admin services	56,400.00
Canada	GELILA TERREFE	Management and admin services	116,600.00
Canada	GENTILE LOUIS JAMES	Management and admin services	140,000.00
Canada	GEOFF DUBROW GOVERNANCE CONSULTING INC	Management and admin services	34,673.00
Canada	Godwin Hlatywayo	Management and admin services	50,000.00
Canada	Golam Mahmud	Management and admin services	108,781.00
Canada	Harold Coulombe	Management and admin services	33,000.00
Canada	HARVEY MARTIN	Management and admin services	35,574.67
Canada	HELOISA CORTELLA MARONE	Management and admin services	104,748.00
Canada	lan Grubb	Management and admin services	72,000.00
Canada	IBRAHIMA SAKHO	Management and admin services	59,800.00
Canada	IBRAHIMA SAKHO	Transportation, storage, mail services	1,500.00
Canada	JEAN-BENOIT FOURNIER	Management and admin services	48,339.00
Canada	JOANA TALAFRE	Management and admin services	48,303.00
Canada	KALIM U SHAH	Management and admin services	37,200.00
Canada	KENT JINGFORS	Management and admin services	106,970.00
Canada	KEVIN DEVEAUX	Management and admin services	30,783.00
Canada	Kran Marcia Vaune Jocelyn	Management and admin services	35,140.00
Canada	Le Groupe-conseil baastel Itée	Management and admin services	119,912.53
Canada	LESLEY WRIGHT	Management and admin services	40,000.00
Canada	LUC COTE	Management and admin services	30,385.00
Canada	LUC RENÉ CÔTÉ	Management and admin services	83,640.00
Canada	MACKENZIE DEVELOPMENT CONSULTING LTD.	Management and admin services	36,817.00
Canada	MARC CHARLES GAGE	Management and admin services	31,855.48
Canada	Mazen Chouaib	Management and admin services	31,200.00
Canada	MCGUIRE ASSOCIATES	Engineering and research services	67,871.00
Canada	Michel VERGE	Management and admin services	32,250.00
Canada	MOHAMED EL SIOUFI	Management and admin services	44,000.00
Canada	NIGHTINGALE James	Management and admin services	19,500.00
Canada	NIGHTINGALE James	Travel, food and lodging	13,776.99
Canada	OKAPI ENVIRONMENTAL CONSULTING	Management and admin services	78,824.30
Canada	OKAPI ENVIRONMENTAL CONSULTING	Politics and civic affairs services	165.00
Canada	OKAPI ENVIRONMENTAL CONSULTING	Transportation, storage, mail services	5,000.00
Canada	OKAPI ENVIRONMENTAL CONSULTING	Travel, food and lodging	169.00
-		, · y···y	.55.00



Location of supplier UNDP continued	Supplier name	Category description	PO value (USD)
Canada	OPHELIE KERCKHOVE	Management and admin services	32,865.00
Canada	PATRICK MACLACHLAN FERGUSSON	Electronic components	28,798.00
Canada	PATRICK MACLACHLAN FERGUSSON	Management and admin services	103,776.00
Canada	PHILLIP MICHAEL RAWKINS	Management and admin services	135,296.00
Canada	RANOJOY BASU-RAY	Management and admin services	87,732.00
Canada	RANOJOY BASU RAY	Financial and insurance services	11,269.70
Canada	RANOJOY BASU RAY	Management and admin services	19,755.83
Canada	REDLINE COMMUNICATION INC	IT and communications equipment	43,665.75
Canada	REGIONAL CONSULTING LTD.	Management and admin services	44,450.00
Canada	REZAUL KARIM	Management and admin services	56,300.00
Canada	RHONDA ELIZABETH GOSSEN	Management and admin services	60,000.00
Canada	RHONDA ELIZABETH GOSSEN	Transportation, storage, mail services	2,000.00
Canada	Rhonda Gossen	Management and admin services	92,500.00
Canada	Rhonda Gossen	Transportation, storage, mail services	3,000.00
Canada	ROLAND EVAN WONG	Management and admin services	49,000.00
Canada	RUTH ERNA MONTGOMERY	Management and admin services	40,620.00
Canada	SALEH AKRAM SALEH ABOUKAMIL	Management and admin services	145,200.00
Canada	SARMITE DROSMA BULTE	Education and training services	62,000.00
Canada	SARMITE DROSMA BULTE	Management and admin services	33,007.14
Canada	SARMITE DROSMA BULTE	Travel, food and lodging	35,520.00
Canada	Saville & Holdsworth (SHL) Canada, Inc.	Management and admin services	154,327.68
Canada	Saville & Holdsworth (SHL) Canada, Inc.	Travel, food and lodging	33,250.00
Canada	SecDev Cyber Corp.	Engineering and research services	74,995.00
Canada	SHAKESPEARE VAIDYA	Furniture	42,664.00
Canada	SHAKESPEARE VAIDYA	Management and admin services	59,400.00
Canada	SHARMEEN IMTIAZ HUSSAIN	Management and admin services	83,781.00
Canada	Sherif Rushdy	Management and admin services	76,325.00
Canada	Sherif Rushdy	Politics and civic affairs services	200.00
Canada	Sherif Rushdy	Transportation, storage, mail services	2,304.00
Canada	Sherif Rushdy	Travel, food and lodging	4,896.00
Canada	SOHINEE MAZUMDAR	Management and admin services	35,075.00
Canada	Sonja Shirdan	Financial and insurance services	35,686.48
Canada	STRATEGIC GOVERNANCE GROUP Inc.	Management and admin services	212,200.00
Canada	ULTRA ELECTRONICS FORENSIC TECHNOLOGY	Security and safety equipment	341,933.00
Canada	Vaidya Shakespeare	Management and admin services	38,020.00
Canada	WESNER DODARD	Management and admin services	65,735.00
Canada	YAZID DISSOU	Management and admin services	66,137.00
Canada	YONA INTERNATIONAL PARTNERSHIP Inc.	Electrical systems components	364,220.00
Canada	ZHAOXI LI	Management and admin services	51,000.00
Central African Republic	ANNE-MARIE CLUCKERS	Management and admin services	42,000.00
Central African Republic	BEAUTE D'ART	Furniture	37,914.80
Central African Republic	CASH AND CARRY AUTOMOBILE	Motor vehicles and parts	133,515.15
Central African Republic	CCB(LA CENTRAF.DE CONST.BATIM)	Industrial manufacturing services	40,756.88
Central African Republic	CFAO CENTRAFRIQUE	Motor vehicles and parts	104,381.49
Central African Republic	DIALLO Souleymane	Management and admin services	146,015.00
Central African Republic	ESPACE MULTIMEDIA SEVICE	Domestic appliances and electronics	13,852.35
Central African Republic	ESPACE MULTIMEDIA SEVICE	IT and communications equipment	11,206.40
Central African Republic	ESPACE MULTIMEDIA SEVICE	Office equipment	9,701.84
Central African Republic	ESPACE MULTIMEDIA SEVICE	Power generation machinery	5,162.21
Central African Republic	ESPACE MULTIMEDIA SEVICE	Printing, photo and AV equipment	8,439.39
Central African Republic	ETS KBS LA REFERENCE	Paper materials and products	47,699.85
Central African Republic	ETS S - NRS	Editorial, design, graphic services	39,559.65
Central African Republic	FOFUNG CHRISANTUS SABUM	Furniture	40,485.49
Central African Republic	G.E.V	Management and admin services	52,323.50
Central African Republic	L.T. SERVICES	Editorial, design, graphic services	43,545.86
Central African Republic	PABUISCO	Electrical systems components	1,891.08
Central African Republic	PABUISCO	IT and communications equipment	5,793.60
Central African Republic	PABUISCO	Office equipment	1,891.08
Central African Republic	PABUISCO	Paper materials and products	5,829.35
Central African Republic	PABUISCO	Power generation machinery	17,105.71
Central African Republic	PABUISCO	Printing, photo and AV equipment	1,203.42
Central African Republic	RODRIGUE VOLTAIRE BANGARA	Management and admin services	61,435.00
Central African Republic	S.C.A.R	Motor vehicles and parts	31,954.52
Central African Republic	SERVICE GLOBAL DE COMMUNICATION AGORA	Published products	46,014.16
Central African Republic	SOCED EXTRA MAGASIN	Power generation machinery	51,296.08
Central African Republic	SOCED HOME CONFORT	Power generation machinery	71,269.34
Central African Republic	T.O.T.A.L-CENTRAFRIQUE UNIVERSAL CONSULTING	Fuels and lubricants etc. Management and admin services	44,094.18
Central African Republic Central African Republic	VAN RIJN NATASHA	Management and admin services Management and admin services	91,029.90 82,500.00
·		<u> </u>	
Central African Republic	VAN RIJN NATASHA	Transportation, storage, mail services	4,400.00
Chad	AHMAT ANNAM YOUSSOUF	Management and admin services	59,541.12
Chad	BIGEC Sarl	Engineering and research services	39,761.23
Chad	CaSe Clean & Services	Building and maintenance services	38,722.68
Chad	CENTRALE PHARMACEUTIQUE D'ACHAT	Management and admin services	126,351.39
Chad	CENTRALE PHARMACEUTIQUE D'ACHAT	Material handling machinery	54,150.60
Chad	CHEIKH MAROUBA GUEYE	Management and admin services	69,540.00
Chad	Cop Gard	Public order and security services	79,213.68
Chad	COSSOCIM	Management and admin services	38,996.60
Chad	EP. CONSEIL	Engineering and research services	41,603.84
Chad	Ets ETOILE	Furniture	14,889.26
Chad	Ets ETOILE	Power generation machinery	75,741.02
Chad	Ets GRAND LOGONE	Electrical systems components	30,496.65
Chad	ETS SAL SABIL	Furniture	31,514.05
Chad	Groupement Agro-Pastoral AL-MASSIL	Building and maintenance services	25,898.03



Location of supplier UNDP continued	Supplier name	Category description	PO value (USD)
Chad	Groupement Agro-Pastoral AL-MASSIL	Live plant and animal material	15,079.33
Chad	Logistics International	Transportation, storage, mail services	81,392.93
Chad	NOUHOU YAHAYA	Management and admin services	94,343.00
Chad	NOUHOU YAHAYA	Transportation, storage, mail services	2,200.00
Chad	Pierre Yves Monette	Management and admin services	59,956.00
Chad	PRA Zone N'Djamena	Management and admin services	42,570.75
Chad	PRA Zone N'Djamena	Material handling machinery	18,244.61
Chad	PRA ZONE GUERA	Management and admin services	25,952.28
Chad	PRA ZONE LOCONE OCCIDENTAL	Material handling machinery	11,122.41
Chad Chad	PRA ZONE LOGONE OCCIDENTAL	Management and admin services	26,733.90
Chad	PRA ZONE LOGONE OCCIDENTAL PRESTA-BIST	Material handling machinery Engineering and research services	11,457.38 34,659.24
Chad	SOCIETE CHUTO & FRERE	Transportation, storage, mail services	30,600.28
Chad	YOUSSOUF ISSA TOM	Management and admin services	71,449.32
Chile	ACE SEGUROS SA	Financial and insurance services	32,611.17
Chile	ARRIAGADA Y COMPAÑIA LIMITADA	Editorial, design, graphic services	60,173.27
Chile	ASIMOV CONSULTORES SPA	Editorial, design, graphic services	58,896.23
Chile	BALBONTIN Y FERNANDEZ LTDA	Industrial manufacturing services	35,259.00
Chile	BALBONTIN Y FERNANDEZ LTDA	Security and safety equipment	46.38
Chile	BALBONTIN Y FERNANDEZ LTDA	Sports and recreational equipment	10,183.68
Chile	CEDEP LTDA	Education and training services	30,697.33
Chile	CENTRO DE ESTUDIOS DE LA PRIMERA INFANCI	Politics and civic affairs services	142,603.32
Chile	CENTRO DE GESTION AMBIENTAL Y SERVICIOS	Engineering and research services	151,516.13
Chile	CINE HOYTS SPA	Editorial, design, graphic services	73,250.00
Chile	CINE STAR LTDA	Editorial, design, graphic services	32,486.65
Chile	CINEMARK CHILE SA	Editorial, design, graphic services	54,757.89
Chile	CLAUDIO ANDRES ACEVEDO ESPINOLA	Management and admin services	37,148.14
Chile Chile	CLIODINAMICA ASESORÍAS, CONSULTORÍA E ING CORPORACION DE DERECHO PRIVADO RIMISP	Engineering and research services Engineering and research services	58,923.52 35,465.12
Chile	ELGUETA OYANADEL Y CIA. LTDA.	Travel, food and lodging	107,427.87
Chile	ESTUDIOS Y CONSULTORIAS FOCUS LTDA.	Education and training services	161,632.85
Chile	GFK ADIMARK CHILE S.A.	Engineering and research services	68,895.34
Chile	GRUPO DE ESTUDIOS ECONOMICOS Y TERRITORI	Education and training services	79,361.96
Chile	GUILLERMO ARNALDO ESPINOSA GONZALEZ	Management and admin services	70,000.00
Chile	Instituto Asuntos Públicos U.de Chile	Education and training services	78,097.19
Chile	KV Consultores de Ingeniería, Proyectos	Laboratory and testing equipment	218,309.49
Chile	LEONEL EDMUNDO VIVALLOS MEDINA	Management and admin services	30,617.60
Chile	LUCAS ISMAEL SILVA JOHNSON	Management and admin services	36,571.06
Chile	LUCIA DAMMERT GUARDIA	Management and admin services	60,000.00
Chile	LUIS ALBERTO VERGARA CISTERNA	Management and admin services	49,160.00
Chile	LUIS ERNESTO MALUENDA ORELLANA	Management and admin services	63,157.88
Chile	MARIA SEVERINO Y ASOSCIADOS SPA	Editorial, design, graphic services	41,157.89
Chile	MOLGAARD Y DURAN ARQUITECTOS LTDA	Politics and civic affairs services	110,608.28
Chile	Nelson Gonzalez Loguercio	Management and admin services	38,851.48
Chile	NICOLAS JAVIER ROMERO ALVAREZ	Management and admin services	36,000.00
Chile	POCH Ambiental S.A.	Education and training services	126,085.14
Chile	POCH Ambiental S.A.	Environmental services	172,197.00
Chile Chile	PONTIFICIA U. CATOLICA DE VALPARAISO PONTIFICIA UNIVERSIDAD CATOLICA DE CHILE	Education and training services Environmental services	71,560.77 38,829.23
Chile	PONTIFICIA UNIVERSIDAD CATOLICA DE CHILE	Politics and civic affairs services	306,718.67
Chile	PRODUCCIONES FENIX'S LIMITADA	Editorial, design, graphic services	34,242.20
Chile	PRODUCCIONES MAPA LTDA.	Editorial, design, graphic services	33,082.72
Chile	PRODUCCIONES MUNDO LTDA	Travel, food and lodging	44,437.50
Chile	PROSPECTIVA LOCAL CONSULTORES LIMITADA	Politics and civic affairs services	37,598.73
Chile	RODRIGO ROMERO MALDONADO	Management and admin services	43,124.00
Chile	SERVICIO Y GESTION CREATIVA LIMITADA	Travel, food and lodging	40,250.78
Chile	STATCOM ESTADISTICOS CONSULTORES S.A.	Engineering and research services	91,251.00
Chile	STATCOM ESTADISTICOS CONSULTORES S.A.	Politics and civic affairs services	74,353.32
Chile	SUD-AUSTRAL CONSULTING SPA	Education and training services	258,523.34
Chile	SUR ASISTENCIA S.A.	Management and admin services	79,296.55
Chile	SUR PLAN LIMITADA	Politics and civic affairs services	78,026.71
Chile	TECNOLOGIAS DEL CONOCIMIENTO S.A.	Education and training services	108,062.23
Chile	TECO NATURAL RESOURCE GROUP CHILE SPA	Environmental services	83,923.30
Chile	UNIVERSIDAD ALBERTO HURTADO	Education and training services	62,165.70
Chile	UNIVERSIDAD DE CHILE	Education and training services	1,020,518.94
Chile	UNIVERSIDAD DE CHILE	Engineering and research services	130,397.59
Chile	UNIVERSIDAD DE CHILE	Environmental services	387,879.10
Chile Chile	UNIVERSIDAD DE CHILE UNIVERSIDAD DE CONCEPCION	Politics and civic affairs services Education and training services	350,939.63 50,798.25
Chile	UNIVERSIDAD DE CONCEPCION UNIVERSIDAD DE CONCEPCION	Farming, fishing, forestry services	50,796.25
Chile	UNIVERSIDAD DE LA FRONTERA	Education and training services	629,002.84
Chile	Universidad Diego Portales	Education and training services Education and training services	88,497.12
Chile	VAAR ARQUITECTOS LTDA.	Politics and civic affairs services	73,909.78
Chile	VICTOR VILCHE DIAZ	Management and admin services	33,419.89
Chile	VICTOR VILCHE DIAZ	Travel, food and lodging	5,118.69
China	Achievement Marketing International	Sports and recreational equipment	583,399.90
China	BBR Cultural Communications (Beijing)	Travel, food and lodging	34,323.82
China	Beijing Chengjia Guanhui	Building and maintenance services	31,498.91
China	BEIJING HOUSING SERVICE CORP.	Management and admin services	1,206,740.42
China	Beijing Yuxianghongtai Guanggao Chuanmei	Travel, food and lodging	32,139.75
China	BOOSUNG KANG	Management and admin services	192,500.00
China	Carbon Partners Asiatica (HK) Co. Ltd.	Environmental services	274,573.96
China	CHINA NEW ERA GROUP CORPORATION	Building and maintenance services	316,247.41
China	Creative Interconnection Agency	Editorial, design, graphic services	44,623.29



Location of supplier UNDP continued	Supplier name	Category description	PO value (USD)
China	Dandong JinSanYuan Trading Company	Live plant and animal material	63,842.06
China	EMPTOR INTERNATIONAL AS	Management and admin services	64,025.00
China	EMPTOR INTERNATIONAL AS (as a subsidiary	Transportation, storage, mail services	32,100.00
China	FOSHAN WIDE-SPREAD MEDICAL INSTRUMENT	Management and admin services	48.00
China	FOSHAN WIDE-SPREAD MEDICAL INSTRUMENT	Medical equipment	41,185.84
China	FOSHAN WIDE-SPREAD MEDICAL INSTRUMENT	Transportation, storage, mail services	18,232.00
China	GREEN ENERGY TECHNOLOGIES LIMITED	Cleaning equipment	77,492.00
China	GREEN ENERGY TECHNOLOGIES LIMITED	Power generation machinery	57,690.00
China	HUAXIAZHONGZE BEIJING TECHNOLOGY CO,.LTD	Engineering and research services	47,259.59
China	HUDSONHK	Distribution equipment	128,989.00
China	HUDSONHK	Industrial manufacturing services	73,188.00
China	HUDSONHK	Transportation, storage, mail services	26,684.50
China	Kang Daehyun	Management and admin services	167,296.00
China	KVN TRADE Co. LTD	Management and admin services	129,043.20
China	KVN TRADE Co. LTD	Transportation, storage, mail services	1,200.00
China	MA JINXIN	Management and admin services	46,800.00
China	MAZARS CPA	Financial and insurance services	75,163.28
China China	Peak International Trade Rim Choe	Sports and recreational equipment	763,843.73 40,500.00
		Management and admin services	
China China	Samantha Anderson Joan SERGEY KHIDIROV	Management and admin services Management and admin services	35,000.00 42,000.00
China	Shanghai-Koyo-Anp Import & Export LtD	Sports and recreational equipment	38,378.50
China	Shanghai-Koyo-Anp Import & Export LtD Shanghai-Koyo-Anp Import & Export LtD	Transportation, storage, mail services	17,071.55
China	Shanghai Koyo-Anp Import & Export Co., Ltd	Domestic appliances and electronics	37,000.00
China	TCL Aobo (Tianjin) Huanbaofazhan Co.,Ltd	Education and training services	46,843.65
China	The Economist Group (Asia/Pacific) Ltd	Engineering and research services	74,800.00
China	URUMQI AJIER IMPORT AND EXPORT TRADE CO.	Industrial manufacturing machinery	30,624.00
China	URUMQI AJIER IMPORT AND EXPORT TRADE CO.	Transportation, storage, mail services	5,730.00
China	Wang Wei	Management and admin services	36,000.00
China	WANG WEINA	Management and admin services	99,000.00
China	XINPENG MU	Management and admin services	50,000.00
China	Yixing Huhua Stationery Co. Limited	Financial and insurance services	8,690.00
China	Yixing Huhua Stationery Co. Limited	Transportation, storage, mail services	1,025,831.50
China	YUMENG YAO	IT and communications equipment	68,000.00
China	YUMENG YAO	Management and admin services	47,305.00
China	ZHANG LANYING	Management and admin services	30,000.00
Colombia	AEXPRESS S A	Transportation, storage, mail services	60,785.54
Colombia	AGENCIA DE DLLO ECONOMICO LOCAL NARIÑO	Education and training services	183,683.13
Colombia	AGRICULTURAL ASSESSMENTS INTERNATIONAL	Engineering and research services	66,381.36
Colombia	AGRICULTURAL ASSESSMENTS INTERNATIONAL	Farming, fishing, forestry services	156,033.29
Colombia	AGRICULTURAL ASSESSMENTS INTERNATIONAL	Management and admin services	13,240.65
Colombia	Alexander Valencia Cruz	Management and admin services	42,000.00
Colombia	ANZELLINI GARCIA REYES SAS	Engineering and research services	114,886.14
Colombia	ARIA INTERAMERICANA SAS	Politics and civic affairs services	353,331.30
Colombia	ARTEINOX SAS	Industrial manufacturing machinery	43,514.92
Colombia	AVIATUR	Education and training services	63,447.15
Colombia	AVIATUR	Transportation, storage, mail services	626,145.20
Colombia	AVIATUR	Travel, food and lodging	632,212.30
Colombia	BIG PASS	Public sector related services	44,999.12
Colombia	CARLOS M VALENZUELA	Management and admin services	132,659.64
Colombia	CENTRO DE EVENTOS VALLE DEL PACIFICO SA	Travel, food and lodging	81,098.07
Colombia	CENTRO DE INNOVACION LTDA	Engineering and research services	45,707.71
Colombia	CENTRO NACIONAL DE CONSULTORIA	Management and admin services	105,941.17
Colombia	COLOMBIANA DE COMERCIO SA	Motor vehicles and parts	107,585.56
Colombia	COMERCIALIZADORA Y DISTRIBUIDORA DE	Farming, fishing equipment	136,517.32
Colombia	COMUNICAN S A	Editorial, design, graphic services	70,053.46
Colombia	CONSORCIO SUBESTACIONES	Farming, fishing equipment	55,410.60
Colombia	CONSORCIO TC 16	Engineering and research services	10,541.63
Colombia	CONSORCIO TC 16	Politics and civic affairs services	111,290.65
Colombia	CORPORACION DE FERIAS Y EXPOSICIONES SA	Editorial, design, graphic services	49,950.00
Colombia	CORPORACION DE FERIAS Y EXPOSICIONES SA	Travel, food and lodging	101,707.95
Colombia	CORPORACION NUEVO ARCO IRIS	Engineering and research services	46,557.03
Colombia	CORPORACION DARA EL CORTALECIMIENTO	Politics and civic affairs services	15,519.01
Colombia	CORPORACION SISMA MILIER	Politics and civic affairs services	231,260.77
Colombia Colombia	CORPORACION SISMA MUJER DAVID DOUGLAS HUEY	Politics and civic affairs services Management and admin services	38,728.89 38,247.00
		· ·	647.40
Colombia	DAVID DOUGLAS HUEY	Transportation, storage, mail services	
Colombia Colombia	DAVID DOUGLAS HUEY DEICY BRAVO JOJOA	Travel, food and lodging Farming, fishing equipment	747.00 34,088.90
Colombia	DEICY BRAVO JOJOA DEICY BRAVO JOJOA	Live plant and animal material	56,176.82
Colombia	DIANA ALEXANDRA GUTIERREZ POMAR	Management and admin services	49,342.96
Colombia	Diego Andres Ochoa	Management and admin services	65,015.00
Colombia	DOMINIO ESTUDIO DE DISENO EU	Education and training services	36,255.00
Colombia	ECOSIMPLE S.A.S	Environmental services	61,732.60
Colombia	EDIFICIO PROTECCION SA	Management and admin services	147,385.76
Colombia	ENVITECK SA	Industrial manufacturing machinery	61,428.76
Colombia	ENVITECK SA	Power generation machinery	15,357.19
Colombia	ESRI COLOMBIA SAS	Engineering and research services	36,736.82
Colombia	ESRI COLOMBIA SAS	IT and communications equipment	39,148.88
Colombia	EXPRESO VIAJES Y TURISMO	Travel, food and lodging	66,339.65
Colombia	FABIAN ALEXANDER CONTRERAS BASTOS	Management and admin services	33,229.49
Colombia	FERNANDO HERRERA ARAUJO	Management and admin services	44,000.00
Colombia	FUNDACION CIRCULO DE ESTUDIOS CULTURALES	Management and admin services	38,134.44
Colombia	FUNDACION LABRIEGOS POR LA PAZ	Farming, fishing, forestry services	8,881.12
		J, J,, -5111888	0,002



Location of supplier UNDP continued	Supplier name	Category description	PO value (USD)
Colombia	FUNDACION LABRIEGOS POR LA PAZ	Live plant and animal material	79,930.11
Colombia	FUNDACION NATURA COLOMBIA	Engineering and research services	51,331.31
Colombia	GIRALDO RINCON, MARCO ANTONIO	Management and admin services	72,320.00
Colombia	GRUPO INDUSTRIAL ZINGAL SAS	Industrial manufacturing machinery	52,911.99
Colombia	GYE GRUPO Y ESTRATEGIA SAS	Building and maintenance services	125,814.02
Colombia	HERNANDO JOSE GOMEZ RESTREPO	Management and admin services	55,478.50
Colombia	HERNANDO TORO PARRA	Management and admin services	34,614.06
Colombia	HOUDING SAS	Engineering and research services	55,917.94
Colombia	IBM DE COLOMBIA Y CIA SCA	IT and communications equipment	199,250.81
Colombia	INGENIERIA EN LIMPIEZA Y MANTENIMIENTO	Building and maintenance services	70,875.72
Colombia	INGENIERIA Y CONSTRUCCIONES TECNICAS SAS	Engineering and research services	3,513.67
Colombia	INGENIERIA Y CONSTRUCCIONES TECNICAS SAS	Politics and civic affairs services	72,221.08
Colombia	INGRID CAROLINA DUQUE NUNEZ	Management and admin services	35,000.00
Colombia	INSTITUTO DE INVESTIGACIONES MARINAS Y	Environmental services	106,437.93
Colombia	JARGU S A CORREDORES DE SEGUROS	Financial and insurance services	96,159.68
Colombia	JAVAR SAS	Industrial manufacturing machinery	40,954.56
Colombia	JUAN ALBERTO ROA PEÑA	Management and admin services	34,614.06
Colombia	JUAN CARLOS BOTERO OSPINA	Management and admin services	34,614.06
Colombia	JUAN PABLO GAMBOA GOMEZ	Management and admin services	38,412.60
Colombia	LA PRIMAVERA DESARROLLO Y CONSTRUCCION S	Management and admin services	32,856.34
Colombia	LAVOLA SUCURSAL COLOMBIA	Engineering and research services	57,443.40
Colombia	LAVOLA SUCURSAL COLOMBIA	Management and admin services	59,854.62
Colombia	LITO SAS	Environmental services	113,535.36
Colombia	MABC INGENIERIA SAS	Engineering and research services	18,944.93
Colombia	MABC INGENIERIA SAS	Politics and civic affairs services	202,835.86
Colombia	MANUEL ANTONIO MUÑOZ LEDEZMA	Engineering and research services	21,441.61
Colombia	MANUEL ANTONIO MUÑOZ LEDEZMA	Politics and civic affairs services	225,189.38
Colombia	MAQUINAS DE COSER MLS SAS	Industrial manufacturing machinery	64,411.78
Colombia	MARIA VICTORIA DUQUE LOPEZ	Management and admin services	34,063.26
Colombia	MARIANELLA PEÑARANDA VILLAMIZAR	Management and admin services	32,439.60
Colombia	MAYU OF NEW ENGLAND	Politics and civic affairs services	68,482.49
Colombia	MICHAEL JOHN REED HURTADO	Management and admin services	50,000.00
Colombia	MIGUEL WENCESLAO QUITERO GUZMAN	Management and admin services	115,182.18
Colombia	MULTI IMPRESOS SAS	Editorial, design, graphic services	31,622.75
Colombia	Oscar Ernesto Huertas Diaz	Management and admin services	54,775.00
Colombia	PAVCOL SAS	Management and admin services	398,116.44
Colombia	RAUL ZAMBRANO	Management and admin services	55,180.00
Colombia	REPRESENTACIONES GANADERAS LTDA	Farming, fishing equipment	111,436.60
Colombia	RICARDO JOSE HERRERA RODRIGUEZ	Management and admin services	59,445.00
Colombia	RM Y CIA SAS	Building and maintenance services	136,966.89
Colombia	SANDRA PATRICIA DUQUE MEJIA	Management and admin services	61,645.63
Colombia	SEGURIDAD ONCOR LTDA	Building and maintenance services	267,554.28
Colombia	SICCSE SAS	Engineering and research services	68,629.33
Colombia	SISTETRONICS LTDA	IT and communications equipment	44,494.98
Colombia	SISTOLE S.A.S.	Travel, food and lodging	252,437.62
Colombia	SOCIEDAD HOTELERA TEQUENDAMA SA	Travel, food and lodging	161,230.81
Colombia	SOCIEDAD TIOTELLINA TEQUENDAMA SA SOCIEDAD TECNICA SOTA LTDA	Politics and civic affairs services	90,563.04
Colombia	SUMIMAS S.A.S.	Editorial, design, graphic services	82,610.26
Colombia	TERRASOS SAS	Environmental services	10,772.87
Colombia	TERRASOS SAS	Farming, fishing, forestry services	36,240.29
Colombia	TOYONORTE LTDA	Motor vehicles and parts	225,090.42
Colombia	UNIION TEMPORAL CIUDAD ECOSISTEMA	Environmental services	290,825.24
Colombia	UNION TEMPORAL CIUDAD ECOSISTEMA UNION TEMPORAL AVITURISMO SOSTENIBLE	Politics and civic affairs services	36,169.59
Colombia	UNION TEMPORAL TAROA	Management and admin services	3,066,281.98
Colombia	UNION TEMPORAL TAROA UNIVERSIDAD CES	Building and construction machinery	59,644.83
Colombia Colombia		Politics and civic affairs services	46,905.44 89,624.87
	UNIVERSIDAD INDUSTRIAL DE SANTANDER	Public sector related services	·
Colombia	UNIVERSIDAD PONTIFICIA BOLIVARIANA	Environmental services	38,919.40 76,570,68
Comoros	YANHAAS S A	Engineering and research services	76,570.68
Comoros	HISAB LASANTECH	Services industry equipment	81,003.52
Comoros	MAGASIN MOHAMED CHAMSIDDINE	Services industry equipment	77,840.50
Comoros	MAGASIN MOHAMED CHAMSIDDINE	Material handling machinery	48,675.81
Comoros	MAGASIN MOHAMED CHAMSIDDINE	Mining and well drilling equipment	56,607.54
Comoros	RAJAONSON ANDRIANTSOA GUY	Management and admin services	98,193.98
Comoros	RESEAU NATIONAL DES JEUNES LEADERS PAIX	Management and admin services	33,780.59
Comoros	RIFFAUD BENOIT	Management and admin services	30,229.65
Comoros	SOCIETE COMORIENNE DE LOISIR	Motor vehicles and parts	30,928.54
Congo	CABINET MANAGEMENT & ETUDES	Management and admin services	76,141.53
Congo	MIKHAEL'S HOTEL	Travel, food and lodging	35,822.70
Congo	RESIDENCE ELONDA DE KINTELE	Travel, food and lodging	77,329.30
Congo	Société Virtual Investment Group	Electrical systems components	12,607.97
Congo	Société Virtual Investment Group	Engineering and research services	45,868.20
Congo	Société Virtual Investment Group	Public sector related services	33,919.98
Costa Rica	ALLAN MICHAEL LAVELL	Management and admin services	38,000.00
Costa Rica	ANA MARIA CARCEDO CABAÑAS	Management and admin services	37,000.00
Costa Rica	Antonio Carlos Javier Arenas Romero	Management and admin services	38,000.00
Costa Rica	CAMPBELL SCIENTIFIC CENTRO CARIBE S.A.	Environmental services	82,819.44
Costa Rica	CASTRO & DE LA TORRE S.A.	Engineering and research services	76,742.37
Costa Rica	CASTRO & DE LA TORRE S.A.	Environmental services	95,927.96
Costa Rica	CASTRO & DE LA TORRE S.A.	Farming, fishing, forestry services	153,484.75
Costa Rica	CHRYSINASA SA	Politics and civic affairs services	32,600.00
Costa Rica	CONSULTORA COSTARRIC.P/PROG D/DESARROLLO) Chemicals	599,430.00
Costa Rica	FLECHA ROJA TECHNOLOGIES S.A.	Farming, fishing, forestry services	874,492.79
Costa Rica	FUNDACION ARIAS PARA LA PAZ Y	Management and admin services	63,400.00



Location of supplier UNDP continued	Supplier name	Category description	PO value (USD)
Costa Rica	FUNDACION RURAL DEVELOPMENT CONSULT	Environmental services	87,499.95
Costa Rica	GEINER ACEVEDO MAIRENA	Management and admin services	38,816.12
Costa Rica	GEOTECNOLOGIAS S.A.	Domestic appliances and electronics	106,000.00
Costa Rica	INVOTOR S.A.	Material handling machinery	41,591.13
Costa Rica	Jose Maria Blanco Rodriguez	Management and admin services	91,800.00
Costa Rica	LEIF KOCK PEDERSEN	Management and admin services	67,650.00
Costa Rica	MONRERI S.A.	Environmental services	39,000.00
Costa Rica	NUNEZ FERRERA MARGARITA	Management and admin services	39,000.00
Costa Rica	NUNEZ FERRERA MARGARITA	•	1,500.00
		Transportation, storage, mail services	
Costa Rica	PURDY MOTOR SA	Management and admin services	500.00
Costa Rica	PURDY MOTOR SA	Motor vehicles and parts	109,758.00
Costa Rica	SONDEL S.A.	Material handling machinery	48,232.92
Côte d'Ivoire	AFRICAN FUTURES INSTITUTE	Financial and insurance services	-
Côte d'Ivoire	AFRICAN FUTURES INSTITUTE	Management and admin services	44,200.00
Côte d'Ivoire	ASSALE TINGBO GERMAIN PHILIPPE	Financial and insurance services	-
Côte d'Ivoire	ASSALE TINGBO GERMAIN PHILIPPE	Management and admin services	30,459.30
Côte d'Ivoire	CECOM	Building and maintenance services	43,182.43
Côte d'Ivoire	CECOM	Financial and insurance services	-
Côte d'Ivoire	CIRES	Financial and insurance services	-
Côte d'Ivoire	CIRES	Management and admin services	49,081.76
Côte d'Ivoire	COBATS	Building and maintenance services	40,136.27
Côte d'Ivoire	ETS GNANKAN	Building and maintenance services	71,641.12
Côte d'Ivoire	ETS GNANKAN	· ·	71,041.12
		Financial and insurance services	120 002 05
Côte d'Ivoire	ETS NES	Building and maintenance services	130,092.95
Côte d'Ivoire	ETS NES	Engineering and research services	31,056.25
Côte d'Ivoire	ETS NES	Financial and insurance services	-
Côte d'Ivoire	HOTEL DES PARLEMENTAIRES	Financial and insurance services	-
Côte d'Ivoire	HOTEL DES PARLEMENTAIRES	Travel, food and lodging	31,437.90
Côte d'Ivoire	IVOIRE CARTES SYSTEMES	Education and training services	6,675.00
Côte d'Ivoire	IVOIRE CARTES SYSTEMES	Engineering and research services	12,000.00
Côte d'Ivoire	IVOIRE CARTES SYSTEMES	Financial and insurance services	-
Côte d'Ivoire	IVOIRE CARTES SYSTEMES	Printing, photo and AV equipment	27,005.00
Côte d'Ivoire	KEGBE SARL	Building and maintenance services	142,858.59
Côte d'Ivoire	KEGBE SARL	Financial and insurance services	_
Côte d'Ivoire	Lihon solonge Sylvie Becky	Management and admin services	45,410.40
Côte d'Ivoire	N'CHO AGBARTH AIME GHISLAIN	Management and admin services	151,030.00
Côte d'Ivoire	NOA TRADING	Power generation machinery	67,557.57
Côte d'Ivoire	S.I.T.E.R.M.	•	124,028.28
		Engineering and research services	124,026.26
Côte d'Ivoire	S.I.T.E.R.M.	Financial and insurance services	-
Côte d'Ivoire	S.I.T.E.R.M.	Management and admin services	59,770.00
Côte d'Ivoire	SHL NOVOTEL ABIDJAN	Travel, food and lodging	67,165.08
Côte d'Ivoire	TOYOTA GIBRALTAR STOCKHOLDINGS LTD	Financial and insurance services	-
Côte d'Ivoire	TOYOTA GIBRALTAR STOCKHOLDINGS LTD	Motor vehicles and parts	97,544.77
Côte d'Ivoire	TOYOTA GIBRALTAR STOCKHOLDINGS LTD	Transportation, storage, mail services	2,629.03
Côte d'Ivoire	TRACTAFRIC MOTORS COTE D'IVOIRE	Financial and insurance services	-
Côte d'Ivoire	TRACTAFRIC MOTORS COTE D'IVOIRE	Motor vehicles and parts	30,143.77
Croatia	Adriatic Workboats d.o.o	Motor vehicles and parts	64,858.00
Croatia	DAMIR JAKSIC	Management and admin services	36,000.00
Croatia	DVOKUT ECRO LTD	Management and admin services	79,042.40
Croatia	EKONERG - Energy Research and	Management and admin services	97,200.00
Croatia	EKONERG Energy Research and Environmenta	Engineering and research services	34,850.00
Croatia	Filip Dragovic	Management and admin services	31,500.00
Croatia	GDI GISDATA DOO	Management and admin services	33,444.82
		ŭ .	168,285.46
Croatia	GORAN CACIC	Management and admin services	,
Croatia	IVICA TRUMBIC	Management and admin services	48,472.00
Croatia	Miroslav Lesjak	Management and admin services	64,900.00
Croatia	OPTIMIT	Engineering and research services	212,400.00
Croatia	OPTIMIT D.O.O.	Public sector related services	50,569.86
Croatia	PLANET 4 PEOPLE ENTERPRISES INC.	Management and admin services	50,120.00
Croatia	PRESOFLEX GRADNJA LTD	Engineering and research services	324,702.95
Croatia	SPREEWERK ISL	Engineering and research services	204,624.07
Croatia	TRGOVACKI OBRT BOBICA	Engineering and research services	117,988.23
Cyprus	ACTION GLOBAL COMMUNICATIONS LTD	Public sector related services	54,297.00
Cyprus	CAMP OPERATING GROUP LTD	Management and admin services	934,950.00
Cyprus	CEM TANERI	Management and admin services	39,909.30
Cyprus	D and K E.P.S Ltd	Management and admin services	54,381.78
Cyprus	DERINOK INSAAT LTD.	Building and maintenance services	189,672.37
Cyprus	DERINOK INSAAT LTD.		6,472.69
		Engineering and research services	
Cyprus	Ergastiri Antigoni Christofi LTD	Management and admin services	93,311.04
Cyprus	m-tas Ltd	Management and admin services	41,360.09
Cyprus	MEDOCHEMIE LTD	Medical equipment	464,916.20
Cyprus	MUSTAFA TAHSIN	Engineering and research services	118,163.80
Cyprus	MUSTAFA TAHSIN	Farming, fishing, forestry services	389,081.17
Cyprus	OFFICE OF THE GREEK CYPRIOT MEMBER	Healthcare services	68,934.25
Cyprus	OFFICE OF THE GREEK CYPRIOT MEMBER	Management and admin services	651,340.18
Cyprus	Office of Turkish Cypriot Member of CMP	Management and admin services	692,540.61
Cyprus	Office of Turkish Cypriot Member of CMP	Motor vehicles and parts	79,617.84
Cyprus	Osmanlizade Otomotiv Ltd	Motor vehicles and parts	55,865.92
Cyprus	Platonas Stylianou	Management and admin services	48,806.94
		-	
Cyprus	Tarmac Asfalt Beton Insaat Ltd.	Engineering and research services	53,303.28
Cyprus	Tarmac Asfalt Beton Insaat Ltd.	Management and admin services	227,142.08
Cyprus	TELZA CONST. & P. HADJIPIERIS FIXICO JV	Engineering and research services	109,289.62
Cyprus	TELZA CONST. & P. HADJIPIERIS FIXICO JV	Management and admin services	63,859.02
Cyprus	TELZA CONSTRUCTION LTD	Building and maintenance services	360,710.33



Location of supplier UNDP continued	Supplier name	Category description	PO value (USD)
Cyprus	TELZA CONSTRUCTION LTD	Engineering and research services	84,974.52
Cyprus	UCANOK EMLAK ve INSAAT STI LTD	Building and maintenance services	352,297.45
Cyprus	UCANOK EMLAK ve INSAAT STI LTD	Engineering and research services	106,033.96
Cyprus	UNICARS LTD	Motor vehicles and parts	45,450.11
Czechia	ATACO spol. s.r.o.	IT and communications equipment	42,038.22
Czechia	Clovek v tisni, o.p.s.	Management and admin services	368,000.00
Czechia	CzechINVENT	Education and training services	72,920.00
Czechia	ELKOPLAST CZ, SRO	Motor vehicles and parts	245,145.00
Czechia	ENVIROS SRO	Education and training services	62,985.00
Czechia	GEOtest, a.s.	Education and training services	71,333.00
Czechia	Integra Consulting Services Ltd.	Education and training services	58,495.00
Czechia	IVAN LUKAS	Travel, food and lodging	50,600.00
Czechia	Pulsar Expo, s.r.o.	Motor vehicles and parts	217,600.00
Czechia	Pulsar Expo, s.r.o.	Transportation, storage, mail services	15,200.00
Czechia	SVOS SPOL S R O	Motor vehicles and parts	476,649.67
Czechia	SVOS SPOL. S.R.O	Motor vehicles and parts	480,057.34
Czechia	Transitions	Travel, food and lodging	31,266.30
Democratic People's Republic of Korea	Korea Eurasia Trade Corporation	Mineral and textile materials	98,432.22
Democratic Republic of the Congo	AGB TECHNOPRINT SARL	Editorial, design, graphic services	33,971.25
Democratic Republic of the Congo	AIDES - ACTIONS ET INTERVENTIONS POUR	Travel, food and lodging	83,471.07
Democratic Republic of the Congo	BUROKAPA	Office equipment	33,920.00
Democratic Republic of the Congo	CHRISTINE META MPINDA	Management and admin services	59,916.00
Democratic Republic of the Congo	DAN OFFICE	Domestic appliances and electronics	12,273.00
Democratic Republic of the Congo	DAN OFFICE	Electrical systems components	2,650.00
-		• •	
Democratic Republic of the Congo	DAN OFFICE DAN OFFICE	Financial and insurance services	1,053.00 88,474.00
Democratic Republic of the Congo Democratic Republic of the Congo		IT and communications equipment	
·	DAN OFFICE	Printing, photo and AV equipment	47,115.00
Democratic Republic of the Congo	ETS EAU BENITE SUPER PABLO	Domestic appliances and electronics	3,640.00
Democratic Republic of the Congo	ETS EAU BENITE SUPER PABLO	Furniture	31,334.00
Democratic Republic of the Congo	ETS EAU BENITE SUPER PABLO	Power generation machinery	4,360.00
Democratic Republic of the Congo	ETS K.M NEW LA CONGOLAISE	Electrical systems components	22,108.75
Democratic Republic of the Congo	ETS K.M NEW LA CONGOLAISE	Industrial manufacturing services	20,466.85
Democratic Republic of the Congo	FLEUVE CONGO HOTEL	Management and admin services	44,510.00
Democratic Republic of the Congo	FLEUVE CONGO HOTEL	Transportation, storage, mail services	47,770.00
Democratic Republic of the Congo	FLEUVE CONGO HOTEL	Travel, food and lodging	70,479.65
Democratic Republic of the Congo	FONDATION HIRONDELLE KINSHASA- RDC	Management and admin services	59,367.00
Democratic Republic of the Congo	GROUPE SERVICES SPRL	Building and maintenance services	333,137.10
Democratic Republic of the Congo	GROUPEMENT INFERENCE-SIT-BETEC	Public sector related services	34,675.00
Democratic Republic of the Congo	GUARDING AND SERVICES FOR AFRICA	Public order and security services	85,050.00
Democratic Republic of the Congo	ICREDES	Management and admin services	96,000.00
Democratic Republic of the Congo	INFERENCE SPRL	Engineering and research services	73,957.56
Democratic Republic of the Congo	INFERENCE SPRL	Public order and security services	41,132.54
Democratic Republic of the Congo	JULES IMPRESS	Editorial, design, graphic services	36,000.00
Democratic Republic of the Congo	KINPRESS	Published products	42,261.00
Democratic Republic of the Congo	LAGIMMO	Management and admin services	1,056,000.00
Democratic Republic of the Congo	LAV BUSINESS - SERVICES	IT and communications equipment	36,010.00
Democratic Republic of the Congo	MAGENYA PROTECTION	Public order and security services	38,820.00
Democratic Republic of the Congo	MANGU WA KANIKA	Management and admin services	40,310.00
Democratic Republic of the Congo	Marie-France Desjardins	Management and admin services	64,600.00
Democratic Republic of the Congo	MISONI MBAYAHE FLAVIEN	Management and admin services	81,296.00
Democratic Republic of the Congo	MOORE STEPHENS LLP	Financial and insurance services	35,575.00
Democratic Republic of the Congo	PARKLAND SPRL	Management and admin services	396,000.00
Democratic Republic of the Congo	PLANSON INTERNATIONAL CORPORATION	IT and communications equipment	105,900.00
Democratic Republic of the Congo	PLANSON INTERNATIONAL CORPORATION	Printing, photo and AV equipment	6,549.00
Democratic Republic of the Congo	PRICE WATER HOUSE COOPERS	Financial and insurance services	39,749.00
Democratic Republic of the Congo	SECOFIC	Financial and insurance services	47,230.00
Democratic Republic of the Congo	SOLIDARITE POUR LA PROMOTION SOCIALE	Education and training services	84,001.57
Democratic Republic of the Congo	Strong NKV	Financial and insurance services	31,681.00
Denmark	Advizing IT	IT and communications equipment	70,468.00
Denmark	Advizing IT	Management and admin services	2,295.00
Denmark	Advizing IT	Transportation, storage, mail services	3,365.00
Denmark	ADVIZING IT LTD	IT and communications equipment	64,481.40
Denmark	ADVIZING IT LTD	Transportation, storage, mail services	5,095.00
Denmark	AmetaComputer A/S	IT and communications equipment	38,380.00
Denmark	ATEA A/S	Building and maintenance services	590.93
Denmark	ATEA A/S	Domestic appliances and electronics	133.02
Denmark	ATEA A/S	Education and training services	3,735.00
Denmark	ATEA A/S	Electrical systems components	32,670.00
Denmark	ATEA A/S	Engineering and research services	16,888.00
Denmark	ATEA A/S	IT and communications equipment	1,305,007.24
Denmark	ATEA A/S	Material handling machinery	7,250.00
Denmark	ATEA A/S	Office equipment	7,250.00 82,928.00
Denmark		Politics and civic affairs services	
	ATEA A/S		9,866.00
Denmark	ATEA A/S	Printing, photo and AV equipment	241,281.31
Denmark	ATEA AS	Transportation, storage, mail services	21,840.00
Denmark	ATEA AS	IT and communications equipment	88,417.00
Denmark	ATEA AS	Printing, photo and AV equipment	149,250.00
Denmark	ATEA AS	Transportation, storage, mail services	16,770.00
Denmark	Axcess A/S	Engineering and research services	34,306.83
Denmark	Axcess A/S	IT and communications equipment	17,735.74
Denmark	COPENHAGEN GLOBAL A/S	Management and admin services	821.04
Denmark	COPENHAGEN GLOBAL A/S	Motor vehicles and parts	116,154.01
Denmark	COPENHAGEN GLOBAL A/S	Transportation, storage, mail services	8,408.89
Denmark	DAN OFFICE	Domestic appliances and electronics	14,679.45



Location of supplier UNDP continued	Supplier name	Category description	PO value (USD)
Denmark	DAN OFFICE	Financial and insurance services	2,924.00
Denmark	DAN OFFICE	IT and communications equipment	857.227.99
Denmark	DAN OFFICE	Material handling machinery	200.00
Denmark	DAN OFFICE	Office equipment	51,042.00
Denmark	DAN OFFICE	Printing, photo and AV equipment	15,509.00
Denmark	DAN OFFICE	Transportation, storage, mail services	34,380.60
Denmark	DAN: OFFICE	Electrical systems components	8,419.00
Denmark	DAN: OFFICE	Engineering and research services	5,556.94
Denmark	DAN: OFFICE	IT and communications equipment	258,459.85
Denmark	DAN: OFFICE	Motor vehicles and parts	6,845.00
Denmark	DAN: OFFICE	Office equipment	17,606.65
Denmark	DAN: OFFICE	Printing, photo and AV equipment	19,336.10
Denmark	DAN: OFFICE	Public sector related services	37,358.00
Denmark	DAN: OFFICE	Transportation, storage, mail services	2,228.00
Denmark	DAN:OFFICE	Domestic appliances and electronics	2,790.00
Denmark	DAN:OFFICE	Electrical systems components	78,000.00
Denmark	DAN:OFFICE	Engineering and research services	5,122.80
Denmark	DAN:OFFICE	Financial and insurance services	1,526.00
Denmark	DAN:OFFICE	IT and communications equipment	513,887.55
Denmark	DAN:OFFICE	Material handling machinery	427.50
Denmark	DAN:OFFICE	Motor vehicles and parts	1,255.00
Denmark	DAN:OFFICE	Office equipment	33,000.00
Denmark	DAN:OFFICE	Printing, photo and AV equipment	37,018.00
Denmark	DAN:OFFICE	Security and safety equipment	32,440.00
Denmark	DAN:OFFICE	Transportation, storage, mail services	22,047.00
Denmark	DAN:OFFICE IT	IT and communications equipment	17,442.00
Denmark	DAN:OFFICE IT	Management and admin services	501,212.00
Denmark	DANIMEX	Domestic appliances and electronics	54,967.00
Denmark	DANIMEX	Education and training services	13,325.00
Denmark	DANIMEX	Engineering and research services	197,772.28
Denmark	DANIMEX	IT and communications equipment	275,827.88
Denmark	DANIMEX	Management and admin services	12,600.00
Denmark	DANIMEX	Material handling machinery	2,275.00
Denmark	DANIMEX	Power generation machinery	3,652.00
Denmark	DANIMEX	Public sector related services	10,151.00
Denmark	DANIMEX COMMUNICATION LTD	Financial and insurance services	465.00
Denmark	DANIMEX COMMUNICATION LTD	IT and communications equipment	326,590.65
Denmark	DANIMEX COMMUNICATION LTD	Public sector related services	246,247.75
Denmark	DANIMEX COMMUNICATION LTD	Transportation, storage, mail services	11,795.00
Denmark	Danish Refugee Council	Politics and civic affairs services	711,412.00
Denmark	DANOFFICE	Domestic appliances and electronics	5,206.00
Denmark	DANOFFICE	Electrical systems components	6,021.20
Denmark	DANOFFICE	IT and communications equipment	81,422.56
Denmark	DANOFFICE	Office equipment	5,345.00
Denmark	DANOFFICE	Transportation, storage, mail services	12,389.00
Denmark	DANOFFICE PLC	IT and communications equipment	2,949.00
Denmark	DANOFFICE PLC	Management and admin services	86,802.00
Denmark	DanOffice Aps	Electrical systems components	13,190.00
Denmark	DanOffice Aps		34,210.00
	·	Engineering and research services	665.00
Denmark	DanOffice Aps DanOffice Aps	Financial and insurance services	
Denmark	•	IT and communications equipment	689,587.57
Denmark	DanOffice Aps	Office equipment	54,905.52
Denmark	DanOffice Aps	Printing, photo and AV equipment	18,992.39
Denmark	DanOffice Aps	Transportation, storage, mail services	49,530.00
Denmark	DanOffice Aps	Travel, food and lodging	4,480.50
Denmark	DANOFFICE IT	Electrical systems components	10,880.00
Denmark	DANOFFICE IT	Engineering and research services	97,525.50
Denmark	DANOFFICE IT	IT and communications equipment	940,620.31
Denmark	DANOFFICE IT	Office equipment	4,108.00
Denmark	DANOFFICE IT	Public sector related services	59,960.12
Denmark	DANOFFICE IT	Transportation, storage, mail services	14,081.20
Denmark	Danoffice IT ApS	Electrical systems components	3,188.00
Denmark	Danoffice IT ApS	Financial and insurance services	3,942.00
Denmark	Danoffice IT ApS	IT and communications equipment	294,332.24
Denmark	Danoffice IT ApS	Material handling machinery	100.00
Denmark	Danoffice IT ApS	Office equipment	6,681.00
Denmark	Danoffice IT ApS	Printing, photo and AV equipment	107,177.20
Denmark	Danoffice IT ApS	Transportation, storage, mail services	16,476.00
Denmark	DanofficeIT	Domestic appliances and electronics	228.00
Denmark	DanofficeIT	Electrical systems components	220.00
Denmark	DanofficeIT	IT and communications equipment	62,860.00
Denmark	DanofficeIT	Transportation, storage, mail services	4,036.00
Denmark	Diego Federico Villaverde	Management and admin services	32,000.00
Denmark	EIR Soccer	Transportation, storage, mail services	33,700.00
Denmark	FLICKER FACTORY	Editorial, design, graphic services	52,505.30
Denmark	Freya Ingrid Morales Albala	Management and admin services	66,600.00
Denmark	Grue + Hornstrup A/S	Environmental services	634,723.00
Denmark	Grue + Hornstrup A/S	Management and admin services	223,162.22
Denmark	GSOL A/S	Medical equipment	73,200.00
Denmark	GSOL A/S	Transportation, storage, mail services	11,436.00
Denmark	GSOL ENERGY	Public sector related services	513,988.00
Denmark	GSOL Energy A/S	Power generation machinery	272,165.00
Denmark	GSOL Energy A/S	Transportation, storage, mail services	40,917.00
Denmark	GSOL ENERGY GLOBAL	Electrical systems components	27,227.50
			١٠,٧٢١.٥٥



Location of supplier UNDP continued	Supplier name	Category description	PO value (USD)
Denmark	GSOL ENERGY GLOBAL	Engineering and research services	60,896.37
Denmark	GSOL ENERGY GLOBAL	Power generation machinery	56,700.00
Denmark	GSOL ENERGY GLOBAL	Transportation, storage, mail services	37,490.00
Denmark	GSOL ENERGY GLOBAL A/S	Public sector related services	1,641,561.00
Denmark	Henrik KOLSTRUP	Financial and insurance services	52,077.06
Denmark	Johs Gram-Hanssen	Power generation machinery	93,870.51
Denmark	Johs Gram-Hanssen	Sports and recreational equipment	105,736.20
Denmark	JOHS GRAM-HANSSEN A/S	Motor vehicles and parts	87,000.00
Denmark	JOHS. GRAM-HANSSEN A/S	Engineering and research services	8,947.00
Denmark	JOHS. GRAM-HANSSEN A/S	Power generation machinery	504,310.28
Denmark	JOHS. GRAM-HANSSEN A/S	Transportation, storage, mail services	77,184.81
Denmark	Johs. Gram-Hassen A/S	Engineering and research services	53,219.44
Denmark	Johs. Gram-Hassen A/S	Power generation machinery	226,944.16
Denmark	Johs. Gram-Hassen A/S	Transportation, storage, mail services	12,614.31
Denmark	KARLSEN, Andreas Wallin	Management and admin services	40,050.00
Denmark	KEMP and LAURITZEN	Engineering and research services	31,240.93
Denmark	KJAER & KJAER A/S	Motor vehicles and parts	320,432.00
Denmark	KJAER & KJAER A/S	Transportation, storage, mail services	76,360.00
Denmark	KRISTOFFER NILAUS TARP	Management and admin services	49,000.00
Denmark	KRISTOFFER NILAUS TARP	Transportation, storage, mail services	1,512.00
Denmark	Kuehne & Nagel (K&N)	Financial and insurance services	2,411.00
Denmark	Kuehne & Nagel (K&N)	Management and admin services	88,432.00
Denmark	Kuehne & Nagel (K&N)	Motor vehicles and parts	62,293.00
Denmark	Kuehne & Nagel (K&N)	Transportation, storage, mail services	101,840.00
Denmark	KUEHNE + NAGEL	Pharmaceuticals, contraceptives, vaccines	50,150.00
Denmark	KUEHNE + NAGEL A/S	Financial and insurance services	331,445.12
Denmark	KUEHNE + NAGEL A/S	IT and communications equipment	30,531.00
Denmark	KUEHNE + NAGEL A/S	Management and admin services	578,306.53
Denmark	KUEHNE + NAGEL A/S	Medical equipment	38,000.00
Denmark	KUEHNE + NAGEL A/S	Motor vehicles and parts	202,978.00
Denmark	KUEHNE + NAGEL A/S	Public sector related services	250,025.00
Denmark	KUEHNE + NAGEL A/S	Transportation, storage, mail services	1,150,003.52
Denmark	LTA Danoffice Aps	IT and communications equipment	580,616.38
Denmark	Mirjana Milic	Management and admin services	46,000.00
Denmark	NetDesign A/S		16,223.99
Denmark	Ţ.	Domestic appliances and electronics	54,963.66
	NetDesign A/S	Electrical systems components	
Denmark	NetDesign A/S	IT and communications equipment	2,125,525.15
Denmark	NetDesign A/S	Material handling machinery	3,045.00
Denmark	NetDesign A/S	Security and safety equipment	221,841.30
Denmark	NetDesign A/S	Transportation, storage, mail services	4,379.00
Denmark	NICOLA I CONDERBYE	Management and admin services	29,250.00
Denmark	NICOLAJ SONDERBYE	Travel, food and lodging	3,374.00
Denmark	NIKOLAJ BOJGAARD	Management and admin services	41,436.44
Denmark	NIRAS A/S	Engineering and research services	129,141.25
Denmark	NIRAS A/S	Environmental services	86,066.00
Denmark	NIRAS A/S	Management and admin services	154,969.20
Denmark	Novicell ApS	Engineering and research services	39,825.00
Denmark	PETER AARUP IVERSEN	Management and admin services	35,252.00
Denmark	Peter Justesen Company	Management and admin services	41,428.00
Denmark	PETER WOLFF REEH	Management and admin services	41,826.00
Denmark	PHOENIX DESIGN AID	Editorial, design, graphic services	69,154.00
Denmark	PHOENIX DESIGN AID A/S	Editorial, design, graphic services	253,975.00
Denmark	PHOENIX DESIGN AID A/S	Financial and insurance services	-
Denmark	PHOENIX DESIGN AID A/S	Public sector related services	34,370.00
Denmark	POUL ERIK KRISTENSEN	Management and admin services	78,554.00
Denmark	POUL MULLER	Management and admin services	30,357.00
Denmark	PRANISHA BAJRACHARYA	Management and admin services	33,800.00
Denmark	Rodolfo Smidth Buschle	Management and admin services	34,182.91
Denmark	SCAN GLOBAL LOGISTICS	Transportation, storage, mail services	47,610.60
Denmark	SCAN GLOBAL LOGISTICS A/S	Transportation, storage, mail services	54,142.50
Denmark	Sonia TARDAJOS FERNANDEZ	Management and admin services	74,750.00
Denmark	SuperOffice Danmark A/S	Engineering and research services	40,449.83
Denmark	UNFPA	Management and admin services	10,253.31
Denmark	UNFPA	Medical equipment	102,845.00
Denmark	UNFPA	Transportation, storage, mail services	11,370.00
Denmark	UNFPA (UNITED NATIONS POPULATION FUND)	Financial and insurance services	48,189.34
Denmark	UNFPA (UNITED NATIONS POPULATION FUND)	Medical equipment	179,508.25
Denmark	UNFPA PROCUREMENT SERVICES BRANCH	Medical equipment	396,800.90
Denmark	UNFPA PROCUREMENT SERVICES BRANCH	Transportation, storage, mail services	129,467.81
Denmark	UNFPA PROCUREMENT SUPPLY UNIT	Management and admin services	11,601.79
Denmark	UNFPA PROCUREMENT SUPPLY UNIT	Medical equipment	529,872.10
Denmark	UNFPA PROCUREMENT SUPPLY UNIT	Transportation, storage, mail services	181,597.63
Denmark	UNFPA PSB Copenhagen	Financial and insurance services	59.71
Denmark	UNFPA PSB Copenhagen	Medical equipment	46,265.04
Denmark	UNFPA PSB Copenhagen	Transportation, storage, mail services	11,886.74
Denmark	UNICEF	Financial and insurance services	2,884,200.00
Denmark	UNICEF	Industrial manufacturing services	54,923.00
Denmark	UNICEF	Management and admin services	29,050.54
Denmark	UNICEF	Medical equipment	68,250.00
Denmark	UNICEF	Motor vehicles and parts	31,900.00
Denmark	UNICEF	Pharmaceuticals, contraceptives, vaccines	9,209,927.60
Denmark	UNICEF	Sports and recreational equipment	14,230,021.29
Denmark	UNICEF	Transportation, storage, mail services	1,197,568.32
Denmark	UNICEF-Supply Division	Medical equipment	41,692.27
		4	,002.27



Location of supplier UNDP continued	Supplier name	Category description	PO value (USD)
Denmark	UNICEF-Supply Division	Transportation, storage, mail services	4,669.51
Denmark	UNICEF-UNITED NATIONS CHILDREN'S FUND	Management and admin services	1,638.00
Denmark	UNICEF-UNITED NATIONS CHILDREN'S FUND	Pharmaceuticals, contraceptives, vaccines	38,633.73
Denmark	UNICEF-UNITED NATIONS CHILDREN'S FUND	Sports and recreational equipment	67,288.00
Denmark Denmark	UNICEF-UNITED NATIONS CHILDREN'S FUND UNICEF - COPENHGEN	Transportation, storage, mail services	17,153.14 732,416.00
Denmark	UNICEF - COPENHGEN	Motor vehicles and parts Pharmaceuticals, contraceptives, vaccines	632,801.46
Denmark	UNICEF - COPENHGEN	Sports and recreational equipment	11,400,380.00
Denmark	UNICEF - COPENHGEN	Transportation, storage, mail services	881,407.46
Denmark	UNICEF COPENHAGEN	Medical equipment	199,012.69
Denmark	UNICEF COPENHAGEN	Pharmaceuticals, contraceptives, vaccines	2,366,581.63
Denmark	UNICEF COPENHAGEN	Services industry equipment	28,212.21
Denmark	UNICEF COPENHAGEN	Sports and recreational equipment	3,308,489.80
Denmark	UNICEF COPENHAGEN	Transportation, storage, mail services	141,265.85
Denmark	UNICEF DENMARK	Financial and insurance services	13,902.64
Denmark Denmark	UNICEF DENMARK UNICEF DENMARK	Laboratory and testing equipment Management and admin services	110,066.00 17,434.31
Denmark	UNICEF DENMARK	Medical equipment	324,594.60
Denmark	UNICEF DENMARK	Pharmaceuticals, contraceptives, vaccines	1,389,137.11
Denmark	UNICEF DENMARK	Transportation, storage, mail services	341,129.31
Denmark	UNICEF DINAMARCA	Medical equipment	36,827.50
Denmark	UNICEF DINAMARCA	Pharmaceuticals, contraceptives, vaccines	294,204.79
Denmark	UNICEF NATIONS CHILDREN'S FUND	Pharmaceuticals, contraceptives, vaccines	431,612.70
Denmark	UNICEF NATIONS CHILDREN'S FUND	Sports and recreational equipment	203,685.70
Denmark	UNICEF NATIONS CHILDREN'S FUND	Transportation, storage, mail services	57,303.25
Denmark	UNICEF Plads	Financial and insurance services	257,425.44
Denmark Denmark	UNICEF Plads UNICEF Plads	Pharmaceuticals, contraceptives, vaccines	21,010,425.98
Denmark	UNICEF FIGUS UNICEF SUPPLY DIVISION	Transportation, storage, mail services Financial and insurance services	2,288,275.58 205,494.50
Denmark	UNICEF SUPPLY DIVISION	Management and admin services	29,506.32
Denmark	UNICEF SUPPLY DIVISION	Medical equipment	120,623.77
Denmark	UNICEF SUPPLY DIVISION	Motor vehicles and parts	83,990.10
Denmark	UNICEF SUPPLY DIVISION	Pharmaceuticals, contraceptives, vaccines	5,848,116.03
Denmark	UNICEF SUPPLY DIVISION	Transportation, storage, mail services	251,895.55
Denmark	UNITED NATIONS CHILDRENS FUND	Sports and recreational equipment	175,973.80
Denmark	UNITED NATIONS CHILDRENS FUND	Transportation, storage, mail services	23,159.09
Denmark	UNITED NATIONS OFFICE FOR PROJECT SERVIC	Management and admin services	11,150.17
Denmark	UNITED NATIONS OFFICE FOR PROJECT SERVIC	Motor vehicles and parts	311,787.56
Denmark Denmark	UNOPS UNOPS	Distribution equipment Electronic components	1,130.98 1,910,011.00
Denmark	UNOPS	Industrial manufacturing services	32,290.50
Denmark	UNOPS	Management and admin services	68,958.42
Denmark	UNOPS	Motor vehicles and parts	672,656.57
Denmark	UNOPS	Power generation machinery	4,595,602.53
Denmark	UNOPS	Transportation, storage, mail services	432,996.34
Denmark	Voluntas Advisory	Engineering and research services	127,855.00
Denmark	Voluntas Advisory	Transportation, storage, mail services	982.00
Djibouti	AGENCE GENERALE DE SERVICE ENTRETIEN	Public order and security services	82,595.27
Djibouti Diibouti	AGENCE NATIONLE EMPLOI FORMATION INSERTI	Travel, food and lodging	65,898.30
Djibouti Djibouti	AICHA MOHAMED COCHINE AICHA MOHAMED COCHINE	Financial and insurance services Management and admin services	607.50 45,000.00
Djibouti	KEMPINSKI HOTEL PALACE	Travel, food and lodging	30,651.29
Djibouti	LUPINLIMIT	Pharmaceuticals, contraceptives, vaccines	230,077.10
Djibouti	MARILL AUTOMOTIVE SARL	Financial and insurance services	142.38
Djibouti	MARILL AUTOMOTIVE SARL	Motor vehicles and parts	68,983.05
Djibouti	MARILL AUTOMOTIVE SARL	Published products	135.60
Djibouti	SAID MOKBEL SAID	Management and admin services	115,254.24
Djibouti	SELECT SECURITY SERVICES	Public order and security services	43,875.42
Djibouti	SOCIETE TRANSIT MARILL	Transportation, storage, mail services	85,096.00
Djibouti	UNITED NATIONS WORLD PROGRAMME DUBAI	Motor vehicles and parts	86,808.06
Dominica Dominican Republic	CLAUDINE C ROBERTS ADVANTAGE CARO ARTICULOS PROMOCIONALES	Management and admin services Editorial, design, graphic services	31,670.85 47,766.60
Dominican Republic	ARISTY ESCUDER, JAIME	Management and admin services	34,140.62
Dominican Republic	AXON, E.I.R.L.	Editorial, design, graphic services	30,476.76
Dominican Republic	BDC SERRALLES, S.A	Laboratory and testing equipment	48,880.25
Dominican Republic	BEN GIL & ASOCIADOS ARQ. E ING. SRL	Engineering and research services	63,855.55
Dominican Republic	BERNARDO, ALFIO	Management and admin services	34,950.00
Dominican Republic	CAMPUSANO & ASOCIADOS	Engineering and research services	42,731.50
Dominican Republic	CAMPUSANO & ASOCIADOS	Financial and insurance services	48,616.52
Dominican Republic	CAMPUSANO & ASOCIADOS	Management and admin services	551.11
Dominican Republic	CARLOT & ASOCIADOS SRL	Management and admin services	212,215.60
Dominican Republic	CECOMSA COMERCIAL FIGUEROA SPI	Public sector related services	71,448.68
Dominican Republic	COMERCIAL FIGUEROA SRL CONSTRUCCION Y TRASNPORTE E.E.C.	Industrial manufacturing services	35,162.05 66,645.03
Dominican Republic Dominican Republic	CONSTRUCCION Y TRASNPORTE E.E.C. CONSTRUCTORA E INMOBILIARIA CAMAR SRL	Engineering and research services Engineering and research services	69,797.68
Dominican Republic	CONSTRUCTORA E INMOBILIARIA CAMAR SRL CONSTRUCTORA GONZALEZ CALVENTI, SRL	Engineering and research services Engineering and research services	165,257.53
Dominican Republic	CONSTRUCTORA YUNES, SRL	Engineering and research services	148,810.36
Dominican Republic	DANNA CONSULTING SRL	Education and training services	5,919.52
Dominican Republic	DANNA CONSULTING SRL	Environmental services	33,543.93
Dominican Republic	DELTA COMERCIAL C. POR A.	Motor vehicles and parts	35,440.59
Dominican Republic	DISLA CORDERO, JUAN BAUTISTA	Management and admin services	44,480.20
Dominican Republic	DISTRIBUIDORA ESCOLAR, S.A	Laboratory and testing equipment	38,279.57
Dominican Republic	EFECTIVA GROUP SRL	Editorial, design, graphic services	53,392.83
Dominican Republic	GESTION ENERG. E IND. SUAPORT GEISA SRL	Laboratory and testing equipment	51,719.69



Demons Regulate	Location of supplier UNDP continued	Supplier name	Category description	PO value (USD)
Demons Republic Common Rep		GRUPO TECNOLOGICO ADEXSUS SRL	Public sector related services	39,042.43
Deminisch Republic Deminisch Re	Dominican Republic	ILOP DESIGN SRL	Furniture	
Doministan Regulatio	Dominican Republic	INGENIUM SOLUTIONS, SRL	Engineering and research services	114,788.12
Deministra Republic	Dominican Republic	INST. DE FORMACION TECNICA PROFESIONAL	Education and training services	31,723.53
Deminiscan Republic MADISON IMPORTS S.R.L. Laboratory and sensing equirment 87.816.50 Deminiscan Republic MARIAN MOTORIS, S.R.L. Most vertices and gaster. 118.595.20 Deminiscan Republic CANANDA A, SCIOCANOS. Franciscant registration of the control of the	Dominican Republic	IPSOS DOMINICANA, S.A	Politics and civic affairs services	36,409.92
Dommona Republic	Dominican Republic		Engineering and research services	
### Domminan Ripublic	·			
Dominisch Ripsbild OLIVARES HIDALOS, ALEXANDRA Financial and imarranes services 47,768-62 Dominisch Ripsbild OLIVARES HIDALOS, ALEXANDRA Framiporistics, sidrage, and services 3,843-83 Dominisch Ripsbild OLIVARES HIDALOS, ALEXANDRA Transportations, sidrage, and services 3,243-83 Dominisch Ripsbild PROLLAN, SERL Public secretor relative services 3,22,058-80 Dominisch Ripsbild REPRESENTACIONES TECNICAS LATIONADIREZICA Public secretor relative services 7,20,58-80 Dominisch Ripsbild REPRESENTACIONES TECNICAS LATIONADIREZICA Public secretor relative services 7,58-81-80 Dominisch Ripsbild RENEROLI SA Dominisch Ripsbild SR-75-82-81-80 Dominisch Ripsbild SINERGIT SA Dominisch Ripsbild SINERGIT SA Dominisch Ripsbild SINERGIT SA Minisch Sach SA Figure service and an adminisch sequenter 4,92-223 Dominisch Ripsbild SINERGIT SA Minisch SA Figure service and adminisch sequenter 4,92-223 Dominisch Ripsbild TOSA Public sector vicilate services 4,92-223 Dominisch Ripsbild TOSA Public sector vicilate s	·		·	
Deminister Republic OLIVARES HIDMACO, ALEXANDRA Furniture 47,766.25 Committee Republic OLIVARES HIDMACO, ALEXANDRA Tensportation, foreign, and services 36,70.27 Septimizer Republic PERFORA PEREZ, HAME FET ROLLVAR Management and admin services 36,70.27 Management and admin services 36,70.28 Management and admin services 7,80.81 Management and admin services 1,70.80 Management and admin services 1,70.70 Management and admin services 1,70.7	·			
Deminiscan Republic EPERSTAPA PERSE; JAMILLET BOLIVAR Amargement and active services 30.12.04 7 Deminiscan Republic EPERSTAPA PERSE; JAMILLET BOLIVAR Amargement and activities services 31.20.47 Deminiscan Republic EPERSTAPA PERSE; JAMILLET BOLIVAR EPERSTAPA PERSE; JAMILLET BOLIVAR EPERSENTA PERSE; JAMILLET BOLIVAR EPISCHENI TAGINGOS SERVICES EPISCHENI TAGINGOS SER		,		
Deminstan Republic	·			
Deminisan Republic		,		
Demniscan Republic PUJOL SULANTEE & ASOCIADOS S R LL Empirecenty and research services POSABLO S PICLARDO S R LL FEMELY TOURS Travel, lood and belging 37.96.81.00 Demniscan Republic ROSANDO PICLARDO S R LL FEMELY TOURS Travel, lood and belging 37.96.81.00 PUBLICAN SULANDO PICLARDO S R LL FEMELY TOURS Travel, lood and belging 37.96.81.00 PUBLICAN SULANDO PICLARDO S R LL FEMELY TOURS Travel, lood and belging 37.96.81.00 PUBLICAN SULANDO PICLARDO S R LL FEMELY TOURS PUBLICAN SULANDO PICLARDO S R LL FEMELY TOURS PUBLICAN SULANDO PICLARDO S R LL FEMELY S LL FEMEL	·		ŭ .	
Demnisten Republic NoSARUS INCANADO S.R.L.P. Effect. 1 URIS 1 Tender demonstrate of the property of the		,		
Dominican Republic ROSARO & PICHARDO S.R.L. JEMELY TOURS Travel, food and lodging 37,968-20 Dominican Republic SINERGIT S.A Engrateming and diseased services 8,932-25 Dominican Republic SINERGIT S.A Engrateming and diseased services 5,807-20 Dominican Republic SINERGIT S.A In and communications equipment 5,807-20 Dominican Republic SOLUTONAS BOUND INTERLES SULSA SEL Eligibility of the properties	·			
Dominican Republic SINERGIT S.A Competing appliances and electromics 7,554.01 Dominican Republic SINERGIT S.A Engineering and research services 8,502.55 Dominican Republic SINERGIT S.A IT and communications equipment 8,502.55 Dominican Republic SINERGIT S.A IT and communications equipment 15,730.00 Dominican Republic SOLUCIONES INDUSTRIALES SOLUSA SRIL Engineering and research services 3,927.12 Dominican Republic TECHNET SOLUCIONES DE REDES S.A Engineering and research services 3,927.12 Dominican Republic TECHNET SOLUCIONES DE REDES S.A Engineering and research services 3,927.12 Dominican Republic TECHNETA, S.A.A Engineering and research services 4,153.73 Dominican Republic TEOREMA, S.A.A Engineering and research services 4,153.73 Dominican Republic TURI COMMINICAN SERVICIA Public sector related services 4,153.73 Dominican Republic TURI COMMINICAN SERVICIA IT and communications equipment 1,350.07.3 Dominican Republic TURI COMMINICAN SERVICIA Management and admin services 1,550.07.2	·			
Dominican Republic SINERGIT S.A Engineering and research services 58,756,90 Dominican Republic SINERGIT S.A It and communications equipment 58,776,90 Dominican Republic SINERGIT S.A It and communications equipment 42,725,73 Dominican Republic SINERGIT S.B. SUNTIVARIZORIS S.M. Engineering and research services 42,725,73 Dominican Republic TECHNET S.C. SULCIONES DE REDES, S.A. Engineering and research services 42,735,73 Dominican Republic TECHNET S.C. SULCIONES DE REDES, S.A. Engineering and research services 41,537,30 Dominican Republic TECHNET S.C. SULCIONES S.R. Public sector related services 41,537,30 Dominican Republic TRIN COMINICACIONES SRI. Public sector related services 41,537,30 Dominican Republic TRIN COMINICACIONES SRI. Indicated services 15,838,33 Dominican Republic TRIN COMINICACIONES SRI. Indicated services 15,838,33 Dominican Republic TRIN COMINICACIONES SRI. Indicated services 10,838,33 Dominican Republic TRIN COMINICACIONES SRI. Indicated services 10,722,52 Equation ALARCON SILVA, JOSE ENROUGH	·			
Dominican Republic SINERGIT S.A If and communications equipment SINERGIT S.A Dominican Republic SINERGIT S.A Dominican Republic SINERGIT S.A Dominican Republic SINERGIT S.A Dominican Republic SINERGIT S.A SOLUCIONES MULSITRALES SULES STL If and communications equipment 4,24263 Dominican Republic TECHNET SULUCIONES DE REDES, S.A. Engineering and research services (2.6,754,654) Dominican Republic TECHNET SULUCIONES DE REDES, S.A. Engineering and research services (4.15,77,38) Dominican Republic TECHNETA, S.A. TECHNETA, S.A. TECHNETA, S.A. Dominican Republic TECHNETA, S.A. TEC	·			
Dominican Republic SOFTWAREONE SWI DOMINICAN REPUBLIC SRL Dominican Republic SOLUCIONES MULSTRAILES SOLUSA SRL Engineering and research services 24,756.45 Dominican Republic TARGETIPIO SRL TARGETIPIO SRL TEOREMA S.A. Public sector related services 48,242.63 Dominican Republic TEOREMA S.A. Public sector related services 41,537.36 Dominican Republic TEOREMA S.A. Public sector related services 41,537.30 Dominican Republic TEOREMA S.A. Public sector related services 41,537.30 Dominican Republic TRONCOSO A ASOCIADOS SRL Dominican Republic TRONCOSO A ASOCIADOS SRL Dominican Republic TRONCOSO A ASOCIADOS SRL Public sector related services 41,637.30 Dominican Republic TRONCOSO A ASOCIADOS SRL Public sector related services 41,637.30 Dominican Republic TRI COMMINICACIONES SRL Indicated and a comminican republic TRI COMMINICACIONES SRL TRI COMMINICAN COMMINICANA SRL TRI and communicatione equipment 13,600.73 Dominican Republic LINICAD TEOREMA SRL TRI COMMINICAN COMMINICANA SRL TRI and communicatione equipment 13,600.73 Dominican Republic LINICAD TEOREMA SRL TRI and communicatione equipment 13,600.73 LINICAD TEOREMA SRL TRI and communication equipment 13,600.73 LINICAD TEOREMA SRL LINICAD TEOREMA SRL TRI and communication equipment 13,600.73 LINICAD TEOREMA SRL LINICAD TEOREMA SRL TRI and communication equipment 14,600.73 LINICAD TEOREMA SRL LINICAD TEOREMA SRL LINICAD TEOREMA SRL LINI	·		-	
Deminiscan Republic SOFTWAREONE SWI DOMINICAN REPUBLIC SRL. If and communications equipment 44,876,83 Dominiscan Republic SOLUCIONES DIQUETALISES SOLUS SRL. Engineering and research services 248,76,85 Dominiscan Republic TECHNET SOLUCIONES DE REDES, S.A. Engineering and research services 579,71,22 Dominiscan Republic TECHNET SOLUCIONES DE REDES, S.A. Engineering and research services 41,837,83 Dominiscan Republic TECHNET SOLUCIONES SRL. Engineering and research services 41,837,83 Dominiscan Republic TURI COMUNICACIONES SRL. Industrial manufacturing services 16,883,87 Dominiscan Republic TURI COMUNICACIONES SRL. If and communications equipment 18,003,53 Dominiscan Republic VILOZA RAPIA JOSE ENROUSE If and communications equipment 18,003,53 Equation ALARCON SILVA JOSE ENROUSE Financial and insurance services 31,886,60 Equation ALARCON SILVA JOSE ENROUSE Financial and insurance services 19,809,80 Equation BUSTAMANTE PATINO BERNARDO ROBERTO Financial and insurance services 4,909,80 Equation CASABACA S.A. Financial and in				
Deministan Republic	·		-	
Deministan Republic TACHET STR. Editions.d. design.graphic services 50,815 20	·			
Deminican Republic TECNEETS OLUCIONES DE REDES, S.A. Engineering and research services 41,537,38 Dominican Republic TECREMA, S.A. Public sector related services 41,537,38 Dominican Republic TECREMA, S.A. Public sector related services 41,537,38 Dominican Republic TURI COMMINICACIONES SRL Public sector related services 18,838,38 Dominican Republic TURI COMMINICACIONES SRL TURI COMMINICACIONES S				
Deminican Republic TEOREMA, S.A. Engineering and research services 41,537,38				
Deminican Republic TORCEMOS & ASOCIADOS SR. Public sector related services 83,833.61	·			·
Dembinican Republic TRONCOSO & ASOCIADOS SRL Dembinican Republic TURI COMUNICACIONES SRL Industrial manufacturing services 15,833.67 Dominican Republic UNIDAD TECNOLOGICA DOMINICACIONES SRL IT and communications equipment 13,800,73 Dominican Republic UNIDAD TECNOLOGICA DOMINICACA SRL IT and communications equipment 17,121.00 Dominican Republic VELOZ, RAFAEL Management and admin services 13,888.60 Caudor ALARCON SILVA JOSE ENRIQUE Financial and insurance services 14,902.00 Ecuador BADALIO MUNIOZ, CARLOS BORNICO BADALIO MUNIOZ, CARLOS BORNICO BADALIO MUNIOZ, CARLOS BORNICO BADALIO MUNIOZ, CARLOS BORNICO BUSTAMANTE PATINO BERNARDO ROBERTO Financial and insurance services 4,903.00 BUSTAMANTE PATINO BERNARDO ROBERTO Financial and insurance services 4,903.00 BUSTAMANTE PATINO BERNARDO ROBERTO Financial and insurance services 4,903.00 BUSTAMANTE PATINO BERNARDO ROBERTO Financial and insurance services 4,903.00 BUSTAMANTE PATINO BERNARDO ROBERTO Financial and insurance services 5,745.31 BUSTAMANTE PATINO BERNARDO ROBERTO Financial and insurance services 5,745.32 BUSTAMANTE PATINO BERNARDO ROBERTO Financial and insurance services 5,745.32 BUSTAMANTE PATINO BERNARDO ROBERTO Financial and insurance services 5,745.32 BUSTAMANTE PATINO BERNARDO ROBERTO Financial and insurance services 4,200.00 BUSTAMANTE PATINO BERNARDO ROBERTO BUSTAMANTE PATINO BERNARDO ROBERTO CENTRO DE EDUCACION Y PROMOCION SOCIAL Equador CENTRO DE EDUCACION Y PROMOCION SOCIAL Equador CENTRO DE EDUCACION Y PROMOCION SOCIAL Equador DURAN CABRERA DANNY DANIEL Financial and insurance services 10,743.51 BUSTAMANTE PATINO SOCIAL Equador DURAN CABRERA DANNY DANIEL Financial and insurance services 10,743.51 BUSTAMANTE PATINO SOCIAL PATINO PROMOCION SOCIAL Equador ECUADAT EQUADOR PATINO SOCIAL PATINO PROMOCION SOCIAL Equador ECUADAT FINANCIA SOCIAL PATINO PROMOCION SOCIAL EQUADOR PATINO SOCIAL PATINO PROMOCION SOCIAL EQUADOR PATINO SOCIAL PATINO PROMOCION SOCIAL FINANCIA SOCIAL PATINO PROMOCION SOCIAL FINANCIA SOCIAL PATINO PROMOCION SOCIAL FINANCIA SOCIAL PATIN				· · · · · · · · · · · · · · · · · · ·
Deminican Republic TURI COMUNICACIONES SRL Industrial manufacturing services 16,583,75 Dominican Republic UNIDAD TECNICLOGICA DOMINICANA SRL IT and communications equipment 70,121,00 Dominican Republic VELOZ, RAFAEL IT and communications equipment 70,121,00 Ecuador ALARCON SILVA, JOSE ENRIQUE Financial and insurance services 10,820,44 Ecuador BADILLO MUNICZ, CARLOS DANIEL Management and admin services 34,276,00 Ecuador BADILLO MUNICZ, CARLOS DANIEL Management and admin services 34,276,00 Ecuador BUSTAMANTE PATRO BERRHARDO ROBERTO Financial and insurance services 3,999,80 Ecuador BUSTAMANTE PATRO BERRHARDO ROBERTO Financial and insurance services 3,970,70 Ecuador CARBACA S.A. Management and admin services 3,974,33 Ecuador CARBACA S.A. Management and admin services 3,974,33 Ecuador CARBACA S.A. Management and admin services 3,974,30 Ecuador CARBACA S.A. Management and admin services 3,974,30 Ecuador CARBACA S.A. Management and admin	·			
Deminican Republic UNIDAD TECNOLOGIGA DONINCANA SPIL IT and communications equipment 70,121.00 Dominican Republic VELOZ, RAFAEL Management and admin services 31,888.60 Caudor ALARCON SILVA JOSE ENRIQUE Financial and insurance services 10,820.04 Caudor ALARCON SILVA JOSE ENRIQUE Management and admin services 77,291.75 Caudor BADILLO MUNICA, CARLOS DANIEL Management and admin services 34,998.20 Caudor BADILLO MUNICA, CARLOS DANIEL Management and admin services 4,998.20 Caudor BUSTAMANTE PATRIO BERNARDO ROBERTO Financial and insurance services 4,998.20 Caudor BUSTAMANTE PATRIO BERNARDO ROBERTO Financial and insurance services 4,998.20 Caudor Carlos	•			
Deminican Republic UNIDAD TECNOLOGICA DONINICANA SRI. If and communications equipment 70,121.00 Dominican Republic VELOZ, RAFAEL Management and admin services 31,888.60 Equator ALARCON SILVA JOSE ENRIQUE Financial and insurance services 17,291.75 Equator BADILLO MUNOZ, CARLOS DANIEL Management and admin services 34,276.00 Equator BUST TAMANTE PATINO BERNARDO ROBERTO Management and admin services 36,070.00 Equator CASABACA S.A Financial and insurance services 36,070.00 Equator CASABACA S.A Financial and insurance services 36,070.00 Equator CASABACA S.A Financial and insurance services 30,000.00 Equator CENTRO DE EDUCACION Y PROMOCION SOCIAL Educator EQUATOR PROMOCION SOCIAL Educator EQUATOR PROMOCION SOCIAL Educator EQUATOR PROMOCION SOCIAL Financial and insurance services 4,263.00 5,000.00 1,000.00 1,000.00 1,000.00 1,000.00 1,000.00 1,000.00 1,000.00 1,000.00 1,000.00 1,000.00 1,000.00 1,000.00 1,000.00 1	·		<u> </u>	-,
Deminican Republic VELOZ, RAFAEL Management and admin services 31,888.00 Ecuador ALARCON SILVA JOSE ENRIQUE Financial and insurance services 77,281.75 Ecuador BADILLO MUNOZ, CARI, SO SANNEL Management and admin services 37,271.75 Ecuador BUSTAMANTE PATINO BERNARDO ROBERTO Management and admin services 3,907.00 Ecuador CASABACA S.A. Montre Periode and parts 5,5170.00 Ecuador CASABACA S.A. Motor vehicles and parts 5,185.47 Ecuador CENTRO DE EDUCACION Y PROMOCION SOCIAL Education and training services 30,000.00 Ecuador CENTRO DE EDUCACION Y PROMOCION SOCIAL Education and training services 4,200.00 Ecuador CENTRO DE EDUCACION Y PROMOCION SOCIAL Education and training services 17,285.79 Ecuador DURAN CABRERA DANNY DANIEL Financial and insurance services 17,285.79 Ecuador ECOEARTH CONSULTING CAL TIDA Financial and insurance services 3,054.70 Ecuador ECOEARTH CONSULTING CAL TIDA Financial and insurance services 3,054.70 Ecuador GEORART CONSULTING CAL TIDA	Dominican Republic	TURI COMUNICACIONES SRL		13,600.73
Equador	Dominican Republic		IT and communications equipment	
Equador ALARCON SILVA JOSE ENRIQUE Management and admin services 7,291.75	Dominican Republic	VELOZ, RAFAEL	Management and admin services	31,898.60
Ecuador BADILLO MUNOZ. CARLOS DANIEL Management and admin services 4,909.00 Ecuador BUSTAMANTE PATINO BERNARDO ROBERTO Management and admin services 3,907.00 Ecuador CASABACA S.A. Financial and insurance services 394.33 Ecuador CASABACA S.A. Motor vehicles and parts 65,185.47 Ecuador CENTRO DE EDUCACION Y PROMOCION SOCIAL Financial and insurance services 4,200.00 Ecuador DURAN CABRERA DANNY DANIEL Financial and insurance services 17,295.79 Ecuador DURAN CABRERA DANNY DANIEL Financial and insurance services 10,764.51 Ecuador ECOEARTH CONSULTING CIA LTDA Financial and insurance services 4,283.80 Ecuador ECOEARTH CONSULTING CIA LTDA Politics and civic affairs services 30,547.00 Ecuador ECOPAR Environmental services 55,090 Ecuador Galo Rosero y Asociados Ingeniera y Financial and insurance services 7,327.40 Ecuador Galo Rosero y Asociados Ingeniera y IT and communications equipment 31,735.00 Ecuador HIDROGEOCOL ECUADOR CIA LTDA Enjanei	Ecuador	ALARCON SILVA JOSE ENRIQUE	Financial and insurance services	10,820.84
BUSTAMANTE PATINO BERNARDO ROBERTO Financial and insurance services 9,070.00	Ecuador	ALARCON SILVA JOSE ENRIQUE	Management and admin services	77,291.75
Ecuador BUSTAMANTE PATINO BERNARDO ROBERTO Management and and min services 39,470,00 Ecuador CASABACA S.A. Motor vehicles and parts 65,185,47 Ecuador CASABACA S.A. Motor vehicles and parts 65,185,47 Ecuador CENTRO DE EDUCACION Y PROMOCION SOCIAL Financial and insurance services 4,200,00 Ecuador DURAN CABRERA DANNY DANIEL Financial and insurance services 17,295,00 Ecuador DURAN CABRERA DANNY DANIEL Financial and insurance services 1,764,51 Ecuador ECOEARTH CONSULTING CIA LTDA Financial and insurance services 4,229,30 Ecuador ECOPAR Environmental services 30,547,00 Ecuador ECOPAR Environmental services 5,090,00 Ecuador Galo Rosero y Asociados Ingenieria y Financial and insurance services 7,327,04 Ecuador Galo Rosero y Asociados Ingenieria y If and communications equipment 31,735,00 Ecuador HIDROGEOCOL ECUADOR CIA LTDA Financial and insurance services 27,768,25 Ecuador HIDROGEOCOL ECUADOR CIA LTDA Financial and insurance services	Ecuador	BADILLO MUÑOZ, CARLOS DANIEL	Management and admin services	34,276.00
Ecuador CASABACA S.A. Financial and insurance services (19.18.5) 45.18.54.7 Ecuador CENTRO DE EDUCACION Y PROMOCION SOCIAL Education and training services (30,000.00 country of the count	Ecuador	BUSTAMANTE PATINO BERNARDO ROBERTO	Financial and insurance services	4,909.80
Ecuador CASABACA S.A. Motor vehicles and parts (5.185.47 ecuador CENTRO DE EDUCACION Y PROMOCION SOCIAL Education and training services (3.000.00 of Ceuador DURAN CABRERA DANNY DANIEL Education and training services (1.7295.79 ecuador DURAN CABRERA DANNY DANIEL Elimanoial and insurance services (1.7295.79 ecuador DURAN CABRERA DANNY DANIEL Elimanoial and insurance services (1.764.51 ecuador ECOEARTH CONSULTING CIA LTDA Financial and insurance services (3.054.70 of Ceuador ECOEARTH CONSULTING CIA LTDA Politics and civic affairs services (3.054.70 of Ceuador ECOPAR Environmental services (3.054.70 of Ceuador Galo Rosero y Asociados Ingenieria y Financial and insurance services (7.327.04 of Ceuador Galo Rosero y Asociados Ingenieria y Financial and insurance services (3.345.34 of Ceuador HIDROGEOCOL ECUADOR CIA LTDA Engineering and reservices (3.345.34 of Ceuador HIDROGEOCOL ECUADOR CIA LTDA Engineering and reservices (3.345.34 of Ceuador HIDROGEOCOL ECUADOR CIA LTDA Engineering and reservices (3.3829.19 of Ceuador INFORMATICA Y SISTEMAS DIGITALES Financial and insurance services (3.3829.19 of Ceuador INFORMATICA Y SISTEMAS DIGITALES Financial and insurance services (3.3829.19 of Ceuador INFORMATICA Y SISTEMAS DIGITALES Financial and insurance services (3.3829.19 of Ceuador OPTIMS SERVICIOS PROFESIONALES FINANCIA CONTROLLA SISTEMAS DIGITALES	Ecuador	BUSTAMANTE PATINO BERNARDO ROBERTO	Management and admin services	35,070.00
Equador CENTRO DE EDUCACION Y PROMOCION SOCIAL Education 4,200,00 Equador DURAN CABRERA DANNY DANIEL Financial and training services 177,295,79 Equador DURAN CABRERA DANNY DANIEL Financial and training services 177,295,79 Equador ECOEARTH CONSULTING CIA LTDA Pinancial and insurance services 4,283,80 Ecuador ECOEARTH CONSULTING CIA LTDA Politics and cividarias services 3,047,00 Ecuador ECOPAR Environmental services 58,090,00 Ecuador ECOPAR Environmental services 8,090,00 Ecuador GOR Rosero y Asociados Ingenieria y Financial and insurance services 4,442,90 Ecuador Galo Rosero y Asociados Ingenieria y Financial and misurance services 4,442,90 Ecuador HIDROGEOCOL ECUADOR CIA LTDA Engineering and research services 13,735,00 Ecuador HIDROGEOCOL ECUADOR CIA LTDA Enjaneering and research services 3,829,19 Ecuador INCRANATICA Y SISTEMAS DIGITALES Financial and misurance services 3,756,26 Ecuador MARIA DOLORES ALIEDA SINTELECIANES Financiala	Ecuador	CASABACA S.A.	Financial and insurance services	794.53
Ecuador CENTRO DE EDUCACION Y PROMOCION SOCIAL Financial and insurance services 4.20.00 Ecuador DURAN CABRERA DANHY DANIEL Floated and training services 10.764.51 Ecuador DURAN CABRERA DANHY DANIEL Financial and insurance services 10.764.51 Ecuador ECOEARTH CONSULTING CIA LTDA Politics and civic affairs services 30.547.00 Ecuador ECOEARTH CONSULTING CIA LTDA Politics and civic affairs services 30.547.00 Ecuador ECOPAR Environmental services 7.327.04 Ecuador Galo Rosero y Asociados Ingenieria y Financial and insurance services 4.442.90 Ecuador Galo Rosero y Asociados Ingenieria y Financial and insurance services 18.344.64 Ecuador HIDROGECOCL ECUADOR CIA LTDA Enjamering and research services 18.344.64 Ecuador HIDROGECOCL ECUADOR CIA LTDA Financial and insurance services 3.829.19 Ecuador INFORMATICA Y SISTEMAS DIGITALES Financial and insurance services 3.829.19 Ecuador MARIA DOLORES ALMEIDA SANCHEZ Management and admin services 65.250.00 Ecuador PROYE	Ecuador	CASABACA S.A.	Motor vehicles and parts	65,185.47
Equador DURAN CABRERA DANNY DANIEL Education and training services 177,295.79	Ecuador	CENTRO DE EDUCACION Y PROMOCION SOCIAL	Education and training services	30,000.00
Ecuador ECDEARTH CONSULTING CIA LTDA Financial and insurance services (10,764.51 Ecuador ECDEARTH CONSULTING CIA LTDA Financial and insurance services (20,547.00 Ecuador ECOPAR Educator ECOPAR Environmental services (30,547.00 Ecuador Galo Rosero y Asociados ingenieria y Financial and insurance services (4,442.90 Ecuador Galo Rosero y Asociados ingenieria y Financial and insurance services (4,442.90 Ecuador HIDROGECOL ECUADOR CIA LTDA Engineering and research services (18,344.64 Ecuador HIDROGECOL ECUADOR CIA LTDA Engineering and research services (27,77612.52 Ecuador INFORMATICA Y SISTEMAS DIGITALES Financial and insurance services (3,289.19 Ecuador INFORMATICA Y SISTEMAS DIGITALES Financial and insurance services (3,289.19 Ecuador INFORMATICA Y SISTEMAS DIGITALES Financial and insurance services (3,289.19 Ecuador INFORMATICA Y SISTEMAS DIGITALES Financial and insurance services (3,280.00 Ecuador OPTIME SERVICIOS PROFESIONALES Y Dublic sector related services (5,260.00 Ecuador PROYECTOS Y CONSTRUCCIONES HIDROENER Engineering and research services (3,280.00 Ecuador PROYECTOS Y CONSTRUCCIONES HIDROENER Engineering and research services (3,280.00 Ecuador OUENCO CIA LTDA Financial and insurance services (3,280.00 Ecuador OUENCO CIA LTDA Financial and insurance services (3,280.00 Ecuador OUENCO CIA LTDA Financial and insurance services (3,280.00 Ecuador OUENCO CIA LTDA Financial and insurance services (3,280.00 Ecuador OUENCO CIA LTDA Financial and insurance services (3,280.00 Ecuador OUENCO CIA LTDA Financial and insurance services (3,280.00 Ecuador OUENCO CIA LTDA Financial and insurance services (3,280.00 Ecuador OUENCO CIA LTDA Financial and insurance services (3,280.00 Ecuador OUENCO CIA LTDA Financial and insurance services (3,290.00 Ecuador OUENCO CIA LTDA Financial and insurance services (3,290.00 Ecuador OUENCO CIA LTDA Financial and insurance services (3,290.00	Ecuador	CENTRO DE EDUCACION Y PROMOCION SOCIAL	Financial and insurance services	4,200.00
ECUADOR ECIDARTH CONSULTING CIA LTDA Financial and insurance services 30,547 or Ecuador ECOPART CONSULTING CIA LTDA Politics and civic affairs services 30,547 or Ecuador ECOPAR Environmental services 58,000 or Ecuador ECOPAR Environmental services 7,327 of Ecuador Galo Rosero y Asociados Ingenieria y Financial and Insurance services 4,442,90 Ecuador Galo Rosero y Asociados Ingenieria y Financial and insurance services 4,442,90 Ecuador Galo Rosero y Asociados Ingenieria y IT and communications equipment 31,735.00 ecuador HIDROGEOCOL ECUADOR CIA LTDA Engineering and research services 198,344,64 Ecuador HIDROGEOCOL ECUADOR CIA LTDA Financial and insurance services 27,768,25 Ecuador INFORMATICA y SISTEMAS DIGITALES Financial and insurance services 3,882,97 Ecuador INFORMATICA y SISTEMAS DIGITALES IT and communications equipment 27,351,34 Ecuador MARIA DOLORES ALMEIDA SANCHEZ Management and admin services 66,250 or Ecuador PROYECTOS Y CONSTRUCCIONES HIDROGES HERDOGES PROYECTOS Y CONSTRUCCIONES HIDROGES EN Engineering and research services 153,620 or Ecuador PROYECTOS Y CONSTRUCCIONES HIDROENER Engineering and research services 153,620 or Ecuador QUEMCO CIA, LTDA. Financial and insurance services 20,855,08 Ecuador QUEMCO CIA, LTDA. Financial and insurance services 30,300,00 or Ecuador QUEMCO CIA, LTDA. Financial and insurance services 30,900,00 or Ecuador QUEMCO CIA, LTDA. Power generation machinery 69,379,00 or Ecuador Rodney Hernadez Alfonso Management and admin services 30,000,00 or Ecuador SEGUNDO MIGUEL COELLO CISNEROS Management and admin services 55,042,00 or Ecuador SMART RESEARCH S.A. Education and training services 154,926,40 or Ecuador SMART RESEARCH S.A. Education and training services 154,926,40 or Ecuador VALLEJO ARAJUS S.A. Financial and insurance services 9,7976,00 or Ecuador VALLEJO ARAJUS S.A. Financial and insurance services 9,7976,00 or Ecuador VALLEJO ARAJUS S.A. Financial and insurance services 9,7976,00 or Ecuador VALLEJO ARAJUS S.A. Financial and insurance services 9,7976,00 or Ecuador VALLEJO	Ecuador	DURAN CABRERA DANNY DANIEL	Education and training services	177,295.79
Ecuador ECOPAR Environmenta services 39,547.00 Ecuador ECOPAR Environmenta services 58,000.00 Ecuador ECOPAR Financial and Insurance services 7,327.04 Ecuador Galo Rosero y Asociados Ingenieria y Financial and Insurance services 4,442.80 Ecuador HIDROGEOCOL ECUADOR CIA LTDA Engineering and research services 187,786.25 Ecuador INFORMATICA Y SISTEMAS DIGITALES Financial and insurance services 27,786.25 Ecuador INFORMATICA Y SISTEMAS DIGITALES Financial and insurance services 3,289.19 Ecuador INFORMATICA Y SISTEMAS DIGITALES Financial and insurance services 3,289.19 Ecuador MARIA DOLORES ALMEIDA SANCHEZ Management and admin services 56,250.00 Ecuador OPTIME SERVICIOS PROFESIONALES Y Public sector related services 78,036.00 Ecuador PROYECTOS Y CONSTRUCCIONES HIDROENER Engineering and research services 153,862.00 Ecuador PROYECTOS Y CONSTRUCCIONES HIDROENER Engineering and research services 153,862.00 Ecuador PROYECTOS Y CONSTRUCCIONES HIDROENER	Ecuador	DURAN CABRERA DANNY DANIEL	Financial and insurance services	10,764.51
Ecuador ECOPAR Environmental services 58,090.00 Ecuador ECOPAR Financial and insurance services 7,327 04 Ecuador Galo Rosero y Asociados Ingenieria y Financial and insurance services 4,442.20 Ecuador HIRROGEOCOL ECUADOR CIA LTDA Enjanering and research services 198,344.64 Ecuador HIRROGEOCOL ECUADOR CIA LTDA Financial and insurance services 27,768.25 Ecuador INFORMATICA Y SISTEMAS DIGITALES Financial and insurance services 3,829.19 Ecuador INFORMATICA Y SISTEMAS DIGITALES IT and communications equipment 27,351.34 Ecuador OPTIME SERVICIOS PROFESIONALES Y Public sector related services 56,250.00 Ecuador OPTIME SERVICIOS PROFESIONALES Y Public sector related services 78,036.00 Ecuador PROYECTOS Y CONSTRUCCIONES HIDROENER Eigneeing and research services 153,620.00 Ecuador QUEMCO CIA LTDA. Financial and insurance services 20,850.80 Ecuador QUEMCO CIA LTDA. Prover generation machinery 69,379.00 Ecuador QUEMCO CIA LTDA. Management and adm	Ecuador	ECOEARTH CONSULTING CIA LTDA	Financial and insurance services	4,263.98
Ecuador ECOPAR Galo Rosero y Asociados Ingenieria y Ecuador HIDROGECCOL ECUADOR CIA LTDA Engineering and research services 198,344,64 Ecuador HIDROGECCOL ECUADOR CIA LTDA Engineering and research services 198,344,64 Ecuador HIDROGECCOL ECUADOR CIA LTDA Engineering and research services 27,768,25 Ecuador INFORMATICA Y SISTEMAS DIGITALES Ecuador INFORMATICA Y SISTEMAS DIGITALES Ecuador INFORMATICA Y SISTEMAS DIGITALES Ecuador MARIA DOLORES ALMEIDA SANCHEZ Management and admin services 78,036,00 Ecuador OPTIM SERVICIOS PROFESIONALES Y Public services 78,036,00 Ecuador PROYECTOS Y CONSTRUCCIONES HIDROENER Ecuador PROYECTOS Y CONSTRUCCIONES HIDROENER Ecuador QUEMCO CIA LTDA. Ecuador QUEMCO CIA LTDA. Power generation machinery 69,379,00 Ecuador QUEMCO CIA LTDA. Power generation machinery 69,379,00 Ecuador QUEMCO CIA LTDA. Power generation machinery 69,379,00 Ecuador Rodney Hermadez Alfonso Ecuador Rodney Hermadez Alfonso Ecuador SEGUNDO MIGUEL COELLO CISNEROS Management and admin services 15,042,00 Ecuador SAMART RESEARCH S.A. Education dartin services 16,1213 Ecuador VALLEJO ARALJO S.A. Educador SAMART RESEARCH S.A. Education dartin services 16,1213 Ecuador VALLEJO ARALJO S.A. Ecuador VALLEJO RAGUN S.A. Ecuador VALL	Ecuador	ECOEARTH CONSULTING CIA LTDA	Politics and civic affairs services	30,547.00
Ecuador Galo Rosero y Asociados Ingenieria y Financial and insurance services (198,344,64) Galo Rosero y Asociados Ingenieria y II and communications equipment (197,350,00) Ecuador HIDROGECOL ECUADOR CIA LTDA Engineering and research services (198,344,64) Ecuador HIDROGECOL ECUADOR CIA LTDA Financial and insurance services (198,344,64) Ecuador INFORMATICA Y SISTEMAS DIGITALES Financial and insurance services (198,344,64) Ecuador INFORMATICA Y SISTEMAS DIGITALES Financial and insurance services (198,344,64) Ecuador MARIA DOLORES ALMEIDA SANCHEZ Management and admin service (198,250,00) Ecuador OPTIME SERVICIOS PROFESIONALES Y Public sector related services (198,00,00) Ecuador PROYECTOS Y CONSTRUCCIONES HIDROENE Engineering and research services (198,00,00) Ecuador PROYECTOS Y CONSTRUCCIONES HIDROENE Engineering and research services (198,00,00) Ecuador PROYECTOS Y CONSTRUCCIONES HIDROENE Financial and insurance services (198,00,00) Ecuador QUEMOO CIA LTDA. Power generation machinery (198,79) Galoria (198,00) Ecuador QUEMOO CIA LTDA. Power generation machinery (198,79) Galoria (198,00) Ecuador SEGUNDO MIGUEL COELLO CISNEROS Management and admin services (198,00) Ecuador SEGUNDO MIGUEL COELLO CISNEROS Management and admin services (198,00) Ecuador SEGUNDO MIGUEL COELLO CISNEROS Management and admin services (198,00) Ecuador SMART RESEARCH S.A. Education and training services (198,00) Ecuador SMART RESEARCH S.A. Education and training services (198,00) Ecuador VALLEJO ARAJJO S.A. Financial and insurance services (198,00,00) Egypt Almed Moustafa Management and admin services (198,00) Egypt Almed Moustafa Management and admin services (198,00) Egypt Black Smildoon Herbital Systems components (199,00) Egypt Black Smildoon Herbital Systems components (199,00) Egypt Black Smildoon Financial Ambital Management and admin services (198,00) Egypt Espace Technologies Engineering and research services (198,00) Egypt Espace Technologies Engineering and research services (198,00) Egypt Espace Technologies Engineering and resear	Ecuador	ECOPAR	Environmental services	58,090.00
Ecuador HIDROGEOCOL ECUADOR CIA LTDA Enginering and research services 19.8,344.64. Ecuador HIDROGEOCOL ECUADOR CIA LTDA Financial and insurance services 27,768.25. Ecuador INFORMATICA Y SISTEMAS DIGITALES Financial and insurance services 3,229.19. Ecuador INFORMATICA Y SISTEMAS DIGITALES Financial and insurance services 3,229.19. Ecuador MARIA DOLORES ALMEIDA SANCHEZ Management and admin services 56,250.00. Ecuador OPTIME SERVICIOS PROFESIONALES PUBLICATOR PROVINCIOS PUBLICATOR PUBLICATOR PROVINCIOS PUBLICATOR PUBLICA	Ecuador	ECOPAR	Financial and insurance services	7,327.04
Ecuador HIDROGEOCOL ECUADOR CIA LTDA Engineering and research services 27,768.25 Ecuador HIDROGEOCOL ECUADOR CIA LTDA Financial and insurance services 27,768.25 Ecuador INFORMATICA Y SISTEMAS DIGITALES Financial and insurance services 3,829.19 Ecuador INFORMATICA Y SISTEMAS DIGITALES IT and communications equipment 27,351.34 Ecuador MARIA DOLORES ALMEIDA SANCHEZ Management and admin services 56,250.00 Ecuador OPTIME SERVICIOS PROFESIONALES Y Public sector related services 78,036.00 Ecuador PROYECTOS Y CONSTRUCCIONES HIDROENER Engineering and research services 153,620.00 Ecuador PROYECTOS Y CONSTRUCCIONES HIDROENER Financial and insurance services 20,585.08 Ecuador QUEMCO CIA LTDA. Financial and insurance services 9,911.28 Ecuador QUEMCO CIA LTDA. Power generation machinery 69,379.00 Ecuador Rodrey Hernadez Alfonso Management and admin services 33,000.00 Ecuador SEGUNDO MIQUEL COELLO CISNEROS Management and admin services 33,000.00 Ecuador SEGUNDO MIQUEL COELLO CISNEROS Management and admin services 55,042.00 Ecuador SEGUNDO MIQUEL COELLO CISNEROS Management and admin services 124,966.40 Ecuador SMART RESEARCH S.A. Education and training services 124,966.40 Ecuador VALLEJO ARAUJO S.A. Financial and insurance services 9,922.76 Ecuador VALLEJO ARAUJO S.A. Financial and insurance services 9,922.76 Ecuador VALLEJO ARAUJO S.A. Financial and insurance services 9,922.76 Ecuador VALLEJO ARAUJO S.A. Motor vehicles and parts 70,905.54 Ecuador VELASCUEZ YAĞUANA JORGE GEOVANNY Farmig, fishing, forestry services 42,220.00 Egypt Alia Sayed Ahmed Elsawi Management and admin services 97,976.00 Egypt Black Smilodon Finting, photo and X-equipment 9,500.00 Egypt Black Smilodon Finting, photo and X-equipment 9,500.00 Egypt Changed-Good Finting, photo and X-equipment 9,500.00 Egypt Egyptian Automotive & Trading Co. Motor vehicles and parts 9,500.00 Egypt Espace Technologies Engineering and research services 43,173.85 Egypt Hesham Rafat Othman Al Naggar Management and admin services 9,537,705.45 Egypt Hesham Rafat Othman Al Naggar Ma	Ecuador	Galo Rosero y Asociados Ingenieria y	Financial and insurance services	4,442.90
Ecuador INFORMATICA Y SISTEMAS DIGITALES Financial and insurance services 3,828,19 Ecuador INFORMATICA Y SISTEMAS DIGITALES Financial and insurance services 3,828,19 Ecuador MARIA DOLORES ALMEIDA SANCHEZ Management and admin services 56,250,00 MARIA DOLORES ALMEIDA SANCHEZ Management and admin services 56,250,00 Ceuador PROYECTOS Y CONSTRUCCIONES HIDROENER Engineering and research services 153,620,00 Ecuador PROYECTOS Y CONSTRUCCIONES HIDROENER Engineering and research services 153,620,00 Ecuador PROYECTOS Y CONSTRUCCIONES HIDROENER Financial and insurance services 9,611,28 Ecuador QUEMCO CIA, LTDA. Financial and insurance services 9,611,28 Ecuador QUEMCO CIA, LTDA. Power generation machinery 69,379,00 Ecuador Rodney Hemadez Alfonso Management and admin services 33,000,00 Ecuador Rodney Hemadez Alfonso Management and admin services 33,000,00 Ecuador SIGUNDO MIGUEL COELLO CISNEROS Management and admin services 55,042,00 Ecuador SIMART RESEARCH S.A. Education and training services 6,121,39 Ecuador VALLEJO ARAUJO S.A. Education and training services 6,121,39 Ecuador VALLEJO ARAUJO S.A. Financial and insurance services 9,926,76 Ecuador VALLEJO ARAUJO S.A. Motor vehicles and parts 7,905,76 Ecuador VALLEJO ARAUJO S.A. Motor vehicles and parts 7,905,76 Ecuador VELASQUEZ YAGUANA JORGE GEOVANNY Farming, fishing, forestly services 34,000,00 Egypt Black Smilodon Electrical systems components 9,976,00 Egypt Black Smilodon Electrical systems components 9,900,00 Egypt Black Smilodon Financial and communications equipment 48,400,00 Egypt Black Smilodon Financial more communications equipment 48,400,00 Egypt EcoCONSERV Fanage Financial and parts services 33,843,68 Egypt EcoCONSERV Financial Research services 33,843,68 Egypt EcoCONSERV Financial Research services 33,643,68 Egypt EcoCONSERV Financial Research services 34,173,85 Egypt EcoCONSERV Financial Research services 34,000,00 Egypt Hesham Rafat Othman Al Naggar Financial Research services 34,000,00 Egypt Hesham Rafat Othman Al Naggar Financial Research services 34,000,00 E	Ecuador	Galo Rosero y Asociados Ingenieria y	IT and communications equipment	31,735.00
Ecuador INFORMATICA Y SISTEMAS DIGITALES Financial and insurance services 3,829,19 Ecuador INFORMATICA Y SISTEMAS DIGITALES IT and communications equipment 27,351,34 Ecuador MARIA DOLORES ALMEIDA SANCHEZ Management and admin services 56,250,00 Ecuador PROYECTOS Y CONSTRUCCIONES HIDROENER Enjenering and research services 153,860,00 Ecuador PROYECTOS Y CONSTRUCCIONES HIDROENER Financial and insurance services 153,860,00 Ecuador QUEMCO CIA, LTDA. Financial and insurance services 9,611,28 Ecuador QUEMCO CIA, LTDA. Power generation machinery 69,379,00 Ecuador Rodney Hernadez Alfonso Management and admin services 33,000,00 Ecuador SEGUNDO MIGUEL COELLO CISNEROS Management and admin services 155,042,00 Ecuador SMART RESEARCH S.A. Efloation and training services 124,926,40 Ecuador SMART RESEARCH S.A. Financial and insurance services 1,123,92 Ecuador VALLEJO ARAJUO S.A. Financial and insurance services 9,256,66 Ecuador VALLEJO ARAJUO S.A. M	Ecuador	HIDROGEOCOL ECUADOR CIA LTDA	Engineering and research services	198,344.64
Ecuador INFORMATICA Y SISTEMAS DIGITALES IT and communications equipment 27.351.34 (Ecuador MARIA DOLORES ALMEIDA SANCHEZ Management and admin services 56.250.00 (Ecuador OPTIME SERVICIOS PROFESIONALES Y Public sector related services 78.036.00 (Ecuador PROYECTOS Y CONSTRUCCIONES HIDROENER Enjineering and research services 153,820.00 (Ecuador PROYECTOS Y CONSTRUCCIONES HIDROENER Enjineering and research services 20,586.08 (Ecuador QUEMCO CIA. LTDA. Financial and insurance services 9,861.128 (Ecuador QUEMCO CIA. LTDA. Financial and insurance services 9,811.28 (Ecuador QUEMCO CIA. LTDA. Power generation machinery 69,379.00.00 (Ecuador Rodney Hernadez Alfonso Management and admin services 33,000.00 (Ecuador SEGUNDO MIGUEL COELLO CISNEROS Management and admin services 15,042.00 (Ecuador SMART RESEARCH S.A. Education and training services 124,926.40 (Ecuador SMART RESEARCH S.A. Financial and insurance services 124,926.40 (Ecuador ARAUJO S.A. Financial and insurance services 124,926.40 (Ecuador VALLEJO ARAUJO S.A. Financial and insurance services 39,967.60 (Ecuador VALLEJO ARAUJO S.A. Financial and insurance services 34,000.00 (Egypt Ahmed Moustafa Moustafa Management and admin services 34,000.00 (Egypt Ahmed Moustafa Management and admin services 42,220.00 (Egypt Black Smildoon Finance) (Electrical systems components 9,907.976.00 (Egypt Black Smildoon Finance) (Electrical systems components 9,907.00 (Egypt Black Smildoon Finance) (Electrical systems components 9,900.00 (Egypt Black Smildoon Finance) (Electrical systems components 49,400.00 (Egypt ECOCONSERV Finance) (Electrical systems components 49,400.00 (Egypt ECOCONSERV Finance) (Electrical systems components 49,800.00 (Egypt EcoCOCONSERV Finance) (Electrical systems components 49,800.00 (Egypt	Ecuador	HIDROGEOCOL ECUADOR CIA LTDA	Financial and insurance services	27,768.25
Ecuador MARIA DOLORES ALMEIDA SANCHEZ Management and admin services 56.250.00 Ecuador OPTIME SERVICIOS PROFESIONALES Y Public sector related services 78,036.00 Ecuador PROYECTOS Y CONSTRUCCIONES HIDROENER Engineering and research services 153,620.00 Ecuador QUEMCO CIA, LTDA. Financial and insurance services 9,611.28 Ecuador QUEMCO CIA, LTDA. Power generation machinery 69,379.00 Ecuador Rodney Hernadez Alfonso Management and admin services 33,000.00 Ecuador SEGUNDO MIGUEL COELLO CISNEROS Management and admin services 30,000.00 Ecuador SMART RESEARCH S.A. Education and training services 124,926.40 Ecuador SMART RESEARCH S.A. Financial and insurance services 6,121.39 Ecuador VALLEJO ARAJJO S.A. Financial and insurance services 6,121.39 Ecuador VALLEJO ARAJJO S.A. Financial and insurance services 6,121.39 Ecuador VALLEJO ARAJJO S.A. Financial and insurance services 6,121.39 Ecuador VALLEJO ARAJJO S.A. Financial and insurance services </td <td>Ecuador</td> <td>INFORMATICA Y SISTEMAS DIGITALES</td> <td>Financial and insurance services</td> <td>3,829.19</td>	Ecuador	INFORMATICA Y SISTEMAS DIGITALES	Financial and insurance services	3,829.19
Ecuador OPTIME SERVICIOS PROFESIONALES Y Public sector related services 78,036.00 Ecuador PROYECTOS Y CONSTRUCCIONES HIDROENER Enjenering and research services 153,620.00 Ecuador PROYECTOS Y CONSTRUCCIONES HIDROENER Financial and insurance services 20,585.08 Ecuador QUEMCO CIA LTDA. Prower generation machinery 69,379.00 Ecuador Rodney Hernadez Alfonso Management and admin services 33,000.00 Ecuador SEGUNDO MIGUEL COELLO CISNEROS Management and admin services 55,042.00 Ecuador SMART RESEARCH S.A. Education and training services 124,926.40 Ecuador SMART RESEARCH S.A. Financial and insurance services 6,121.39 Ecuador VALLEJO ARAUJO S.A. Financial and insurance services 9,926.76 Ecuador VALLEJO ARAUJO S.A. Motor verbicles and parts 70,905.54 Ecuador VALLEJO ARAUJO S.A. Motor verbicles and parts 70,905.54 Ecuador VALLEJO ARAUJO S.A. Motor verbicles and parts 70,905.54 Egypt Ahmed Moustafa Management and admin services 4	Ecuador	INFORMATICA Y SISTEMAS DIGITALES	IT and communications equipment	27,351.34
Ecuador PROYECTOS Y CONSTRUCCIONES HIDROENER Engineering and research services 153,620.00 Ecuador PROYECTOS Y CONSTRUCCIONES HIDROENER Financial and insurance services 20,585.08 Ecuador QUEMCO CIA, LTDA. Financial and insurance services 9,611.28 Ecuador Rodney Hernadez Alfonso Management and admin services 33,000.00 Ecuador SEGUNDO MIGUEL COELLO CISNEROS Management and admin services 55,042.00 Ecuador SMART RESEARCH S.A. Education and training services 124,926.40 Ecuador SMART RESEARCH S.A. Education and training services 124,926.40 Ecuador VALLEJO ARAUJO S.A. Financial and insurance services 6,121.30 Ecuador VALLEJO ARAUJO S.A. Financial and insurance services 9,926.76 Ecuador VALLEJO ARAUJO S.A. Motor vehicles and parts 70,905.54 Ecuador VELASQUEZ YAGUNA JORGE GEOVANNY Farming, fishing, forestry services 34,000.00 Egypt Almed Moustafa Management and admin services 42,220.00 Egypt Black Smillodon Electrical systems components	Ecuador	MARIA DOLORES ALMEIDA SANCHEZ	Management and admin services	56,250.00
Ecuador PROYECTOS Y CONSTRUCCIONES HIDROENER Financial and insurance services 20,585.08 Ecuador QUEMCO CIA, LTDA. Financial and insurance services 9,611.28 Ecuador QUEMCO CIA, LTDA. Power generation machinery 69,379.00 Ecuador Rodney Hernadez Alfonso Management and admin services 33,000.00 Ecuador SMART RESEARCH S.A. Education and training services 152,4026.40 Ecuador SMART RESEARCH S.A. Financial and insurance services 6,121.39 Ecuador VALLEJO ARAUJO S.A. Financial and insurance services 9,926.76 Ecuador VALLEJO ARAUJO S.A. Motor vehicles and parts 70,905.54 Ecuador VALLEJO ARAUJO S.A. Motor vehicles and parts 70,905.54 Ecuador VELASQUEZ YAGUANA JORGE GEOVANNY Farming, fishing, forestry services 34,000.00 Egypt Almed Moustafa Management and admin services 97,976.00 Egypt Black Smilodon Electrical systems components 9,500.00 Egypt Black Smilodon IT and communications equipment 48,400.00	Ecuador	OPTIME SERVICIOS PROFESIONALES Y	Public sector related services	78,036.00
Ecuador PROYECTOS Y CONSTRUCCIONES HIDROENER Financial and insurance services 20,585.08 Ecuador QUEMCO CIA. LTDA. Financial and insurance services 9,611.28 Ecuador QUEMCO CIA. LTDA. Power generation machinery 69,379.00 Ecuador Rodney Hernadez Alfonso Management and admin services 33,000.00 Ecuador SEGUNDO MIGUEL COELLO CISNEROS Management and admin services 124,926.40 Ecuador SMART RESEARCH S.A. Education and training services 124,926.40 Ecuador VALLEJO ARAUJO S.A. Financial and insurance services 6,121.39 Ecuador VALLEJO ARAUJO S.A. Motor vehicles and parts 70,905.54 Ecuador VALLEJO ARAUJO S.A. Motor vehicles and parts 70,905.54 Ecuador VELASQUEZ YAGUANA JORGE GEOVANNY Farming, fishing, forestry services 34,000.00 Egypt Ali Sayed Ahmed Elsawi Management and admin services 97,976.00 Egypt Black Smilodon Electrical systems components 9,500.00 Egypt Black Smilodon Firating, photo and AV equipment 9,600.00 </td <td>Ecuador</td> <td></td> <td>Engineering and research services</td> <td>153,620.00</td>	Ecuador		Engineering and research services	153,620.00
Ecuador QUEMCO CIA. LTDA. Power generation machinery 69,379.00 Ecuador Rodrney Hernadez Alfonso Management and admin services 33,000.00 Ecuador SEGUNDO MIGUEL COELLO CISNEROS Management and admin services 55,042.00 Ecuador SMART RESEARCH S.A. Education and training services 124,926.40 Ecuador SMART RESEARCH S.A. Financial and insurance services 6,121.39 Ecuador VALLEJO ARAUJO S.A. Financial and insurance services 9,926.76 Ecuador VALLEJO ARAUJO S.A. Motor vehicles and parts 70,905.54 Ecuador VELASQUEZ YAGUANA JORGE GEOVANNY Farming, fishing, forestry services 34,000.00 Egypt Almed Moustafa Management and admin services 42,220.00 Egypt Black Smilodon Electrical systems components 9,500.00 Egypt Black Smilodon IT and communications equipment 48,400.00 Egypt Black Smilodon Printing, photo and AV equipment 9,600.00 Egypt Change4Good Editorial, design, graphic services 43,505.50 Egypt	Ecuador	PROYECTOS Y CONSTRUCCIONES HIDROENER	Financial and insurance services	20,585.08
EcuadorRodney Hernadez AlfonsoManagement and admin services33,000.00EcuadorSEGUNDO MIGUEL COELLO CISNEROSManagement and admin services55,042.00EcuadorSMART RESEARCH S.A.Education and training services124,926.00EcuadorSMART RESEARCH S.A.Financial and insurance services6,121.39EcuadorVALLEJO ARAUJO S.A.Financial and insurance services9,926.76EcuadorVALLEJO ARAUJO S.A.Motor vehicles and parts70,905.54EcuadorVELASQUEZ YAGUANA JORGE GEOVANNYFarming, fishing, forestry services34,000.00EgyptAhmed MoustafaManagement and admin services42,220.00EgyptAli Sayed Ahmed ElsawiManagement and admin services97,976.00EgyptBlack SmilodonElectrical systems components9,500.00EgyptBlack SmilodonElectrical systems components9,500.00EgyptBlack SmilodonIT and communications equipment48,400.00EgyptBlack SmilodonPrinting, photo and AV equipment9,600.00EgyptCONTRADE ENGINEERS& CONTRACTORSEngineering and research services33,643.68EgyptECOCONSERVHealthcare services33,643.68EgyptEspace TechnologiesEngineering and research services43,173.85EgyptEspace TechnologiesEngineering and research services43,173.85EgyptHesham Rafat Othman Al NaggarManagement and admin services40,000.00EgyptHesham Rafat Othman Al NaggarTravel,	Ecuador	QUEMCO CIA. LTDA.	Financial and insurance services	9,611.28
Ecuador Rodney Hernadez Alfonso Management and admin services 33,000.00 Ecuador SEGUNDO MIGUEL COELLO CISNEROS Management and admin services 55,042.00 Ecuador SMART RESEARCH S.A. Education and training services 124,926.00 Ecuador VALLEJO ARAUJO S.A. Financial and insurance services 9,926.76 Ecuador VALLEJO ARAUJO S.A. Motor vehicles and parts 70,905.54 Ecuador VELASQUEZ YAGUANA JORGE GEOVANNY Farming, fishing, forestry services 34,000.00 Egypt Ahmed Moustafa Management and admin services 42,220.00 Egypt Ali Sayed Ahmed Elsawi Management and admin services 9,970.00 Egypt Black Smilodon Electrical systems components 9,500.00 Egypt Black Smilodon IT and communications equipment 48,400.00 Egypt Black Smilodon Printing, photo and AV equipment 9,600.00 Egypt CONTRADE ENGINEERS& CONTRACTORS Engineering and research services 33,643.68 Egypt ECOCONSERV Healthcare services 38,600.00 Egypt<	Ecuador	QUEMCO CIA. LTDA.	Power generation machinery	69,379.00
EcuadorSEGUNDO MIGUEL COELLO CISNEROSManagement and admin services55,042.00EcuadorSMART RESEARCH S.A.Education and training services124,926.40EcuadorSMART RESEARCH S.A.Financial and insurance services6,121.39EcuadorVALLEJO ARAUJO S.A.Financial and insurance services9,926.76EcuadorVALLEJO ARAUJO S.A.Motor vehicles and parts70,905.54EcuadorVELASQUEZ YAGUANA JORGE GEOVANNYFarming, fishing, forestry services34,000.00EgyptAhmed MoustafaManagement and admin services42,220.00EgyptAli Sayed Ahmed ElsawiManagement and admin services97,976.00EgyptBlack SmilodonElectrical systems components9,500.00EgyptBlack SmilodonIT and communications equipment48,400.00EgyptBlack SmilodonPrinting, photo and AV equipment9,600.00EgyptChange4GoodEditorial, design, graphic services48,505.50EgyptCONTRADE ENGINEERS& CONTRACTORSEngineering and research services573,705.45EgyptECOCONSERVHealthcare services33,643.68EgyptEspace TechnologiesEngineering and research services43,173.85EgyptEspace TechnologiesEngineering and research services43,173.85EgyptHesham Rafat Othman Al NaggarTravel, food and lodging23,341.00EgyptHesham Rafat Othman Al NaggarTravel, food and lodging23,341.00EgyptIMAGE HOUSEManagement and admin servi	Ecuador	Rodney Hernadez Alfonso	Management and admin services	33,000.00
EcuadorSMART RESEARCH S.A.Education and training services124,926.40EcuadorSMART RESEARCH S.A.Financial and insurance services6,121.39EcuadorVALLEJO ARAUJO S.A.Financial and insurance services9,926.76EcuadorVALLEJO ARAUJO S.A.Motor vehicles and parts70,905.54EcuadorVELASQUEZ YAGUANA JORGE GEOVANNYFarming, fishing, forestry services34,000.00EgyptAhmed MoustafaManagement and admin services42,220.00EgyptAli Sayed Ahmed ElsawiManagement and admin services97,976.00EgyptBlack SmilodonElectrical systems components9,500.00EgyptBlack SmilodonIT and communications equipment48,400.00EgyptBlack SmilodonPrinting, photo and AV equipment9,600.00EgyptChange4GoodEditorial, design, graphic services48,505.50EgyptCONTRADE ENGINEERS& CONTRACTORSEngineering and research services573,705.45EgyptECOCONSERVHealthcare services33,643.68EgyptEgyptian Automotive & Trading Co.Motor vehicles and parts38,000.00EgyptEspace TechnologiesEngineering and research services43,173.85EgyptFRANCE METALStructures, construction components61,537.54EgyptHesham Rafat Othman Al NaggarTravel, food and lodging23,341.00EgyptHesham Rafat Othman Al NaggarTravel, food and lodging23,341.00EgyptINTERCOM ENTENPEISESEngineering and research s	Ecuador		=	55,042.00
EcuadorVALLEJO ARAUJO S.A.Financial and insurance services9,926.76EcuadorVALLEJO ARAUJO S.A.Motor vehicles and parts70,905.54EcuadorVELASQUEZ YAGUANA JORGE GEOVANNYFarming, fishing, forestry services34,000.00EgyptAhmed MoustafaManagement and admin services42,220.00EgyptAli Sayed Ahmed ElsawiManagement and admin services97,976.00EgyptBlack SmilodonElectrical systems components9,500.00EgyptBlack SmilodonIT and communications equipment48,400.00EgyptBlack SmilodonPrinting, photo and AV equipment9,600.00EgyptChange4GoodEditorial, design, graphic services48,505.50EgyptCONTRADE ENGINEERS& CONTRACTORSEngineering and research services573,705.45EgyptECOCONSERVHealthcare services33,643.68EgyptEspace TechnologiesEngineering and research services43,173.85EgyptEspace TechnologiesEngineering and research services43,173.85EgyptFRANCE METALStructures, construction components61,537.54EgyptHesham Rafat Othman Al NaggarManagement and admin services12,000.00EgyptHesham Rafat Othman Al NaggarTravel, food and lodging23,341.00EgyptIMAGE HOUSEManagement and admin services80,531.77EgyptINTERCOM ENTERPRISESEngineering and research services34,200.00EgyptKANOO TRAVEL LTD.Education and training services4	Ecuador	SMART RESEARCH S.A.	Education and training services	124,926.40
EcuadorVALLEJO ARAUJO S.A.Motor vehicles and parts70,905.54EcuadorVELASQUEZ YAGUANA JORGE GEOVANNYFarming, fishing, forestry services34,000.00EgyptAhmed MoustafaManagement and admin services42,220.00EgyptAli Sayed Ahmed ElsawiManagement and admin services97,976.00EgyptBlack SmilodonElectrical systems components9,500.00EgyptBlack SmilodonIT and communications equipment48,400.00EgyptBlack SmilodonPrinting, photo and AV equipment9,600.00EgyptChange4GoodEditorial, design, graphic services48,505.50EgyptCONTRADE ENGINEERS& CONTRACTORSEngineering and research services33,643.68EgyptECOCONSERVHealthcare services33,643.68EgyptEgyptian Automotive & Trading Co.Motor vehicles and parts38,000.00EgyptEspace TechnologiesEngineering and research services43,173.85EgyptFRANCE METALStructures, construction components61,537.54EgyptHesham Rafat Othman Al NaggarManagement and admin services12,000.00EgyptHesham Rafat Othman Al NaggarTravel, food and lodging23,341.00EgyptIMAGE HOUSEManagement and admin services80,531.77EgyptINTERCOM ENTERPRISESEngineering and research services34,200.00EgyptKANOO TRAVEL LTD.Education and training services34,200.00EgyptMarie Ramona CanaanManagement and admin services3	Ecuador	SMART RESEARCH S.A.	Financial and insurance services	6,121.39
EcuadorVELASQUEZ YAGUANA JORGE GEOVANNYFarming, fishing, forestry services34,000.00EgyptAhmed MoustafaManagement and admin services42,220.00EgyptAli Sayed Ahmed ElsawiManagement and admin services97,976.00EgyptBlack SmilodonElectrical systems components9,500.00EgyptBlack SmilodonIT and communications equipment48,400.00EgyptBlack SmilodonPrinting, photo and AV equipment9,600.00EgyptChange4GoodEditorial, design, graphic services48,505.50EgyptCONTRADE ENGINEERS& CONTRACTORSEngineering and research services573,705.45EgyptECOCONSERVHealthcare services33,643.68EgyptEgyptian Automotive & Trading Co.Motor vehicles and parts38,000.00EgyptEspace TechnologiesEngineering and research services43,173.85EgyptFRANCE METALStructures, construction components61,537.54EgyptHesham Rafat Othman Al NaggarManagement and admin services12,000.00EgyptHesham Rafat Othman Al NaggarTravel, food and lodging23,341.00EgyptIMAGE HOUSEManagement and admin services34,200.00EgyptINTERCOM ENTERPRISESEngineering and research services34,200.00EgyptKANOO TRAVEL LTD.Education and training services40,000.00EgyptMarie Ramona CanaanManagement and admin services38,744.00	Ecuador	VALLEJO ARAUJO S.A.	Financial and insurance services	9,926.76
Egypt Almed Moustafa Management and admin services 42,220.00 Egypt Ali Sayed Ahmed Elsawi Management and admin services 97,976.00 Egypt Black Smilodon Electrical systems components 9,500.00 Egypt Black Smilodon IT and communications equipment 48,400.00 Egypt Black Smilodon Printing, photo and AV equipment 9,600.00 Egypt Change4Good Editorial, design, graphic services 48,505.50 Egypt CONTRADE ENGINEERS& CONTRACTORS Engineering and research services 573,705.45 Egypt ECOCONSERV Healthcare services 33,643.68 Egypt Egyptian Automotive & Trading Co. Motor vehicles and parts Espypt Esypt Espypt FRANCE METAL Structures, construction components 61,537.54 Egypt Bespace Technologies Engineering and research services 43,173.85 Egypt Hesham Rafat Othman Al Naggar Management and admin services 12,000.00 Egypt Mage House Management and admin services 34,200.00 Egypt Hesham Rafat Othman Al Naggar Fravel, food and lodging 23,341.00 Egypt MAGE HOUSE Management and admin services 34,200.00 Egypt KANOO TRAVEL LTD. Education and training services 40,000.00 Egypt Marie Ramona Canaan Management and admin services 38,744.00	Ecuador	VALLEJO ARAUJO S.A.	Motor vehicles and parts	70,905.54
EgyptAli Sayed Ahmed ElsawiManagement and admin services97,976.00EgyptBlack SmilodonElectrical systems components9,500.00EgyptBlack SmilodonIT and communications equipment48,400.00EgyptBlack SmilodonPrinting, photo and AV equipment9,600.00EgyptChange4GoodEditorial, design, gratic services48,505.50EgyptCONTRADE ENGINEERS& CONTRACTORSEngineering and research services573,705.45EgyptECOCONSERVHealthcare services33,643.68EgyptEgyptian Automotive & Trading Co.Motor vehicles and parts38,000.00EgyptEspace TechnologiesEngineering and research services43,173.85EgyptFRANCE METALStructures, construction components61,537.54EgyptHesham Rafat Othman Al NaggarManagement and admin services12,000.00EgyptHesham Rafat Othman Al NaggarTravel, food and lodging23,341.00EgyptIMAGE HOUSEManagement and admin services80,531.77EgyptINTERCOM ENTERPRISESEngineering and research services34,200.00EgyptKANOO TRAVEL LTD.Education and training services40,000.00EgyptMarie Ramona CanaanManagement and admin services38,744.00	Ecuador	VELASQUEZ YAGUANA JORGE GEOVANNY	Farming, fishing, forestry services	34,000.00
EgyptAli Sayed Ahmed ElsawiManagement and admin services97,976.00EgyptBlack SmilodonElectrical systems components9,500.00EgyptBlack SmilodonIT and communications equipment48,400.00EgyptBlack SmilodonPrinting, photo and AV equipment9,600.00EgyptChange4GoodEditorial, design, gratic services48,505.50EgyptCONTRADE ENGINEERS& CONTRACTORSEngineering and research services573,705.45EgyptECOCONSERVHealthcare services33,643.68EgyptEgyptian Automotive & Trading Co.Motor vehicles and parts38,000.00EgyptEspace TechnologiesEngineering and research services43,173.85EgyptFRANCE METALStructures, construction components61,537.54EgyptHesham Rafat Othman Al NaggarManagement and admin services12,000.00EgyptHesham Rafat Othman Al NaggarTravel, food and lodging23,341.00EgyptIMAGE HOUSEManagement and admin services80,531.77EgyptINTERCOM ENTERPRISESEngineering and research services34,200.00EgyptKANOO TRAVEL LTD.Education and training services40,000.00EgyptMarie Ramona CanaanManagement and admin services38,744.00	Egypt	Ahmed Moustafa	Management and admin services	42,220.00
EgyptBlack SmilodonElectrical systems components9,500.00EgyptBlack SmilodonIT and communications equipment48,400.00EgyptBlack SmilodonPrinting, photo and AV equipment9,600.00EgyptChange4GoodEditorial, design, graphic services48,505.50EgyptCONTRADE ENGINEERS& CONTRACTORSEngineering and research services573,705.45EgyptECOCONSERVHealthcare services33,643.68EgyptEgyptian Automotive & Trading Co.Motor vehicles and parts38,000.00EgyptEspace TechnologiesEngineering and research services43,173.85EgyptFRANCE METALStructures, construction components61,537.54EgyptHesham Rafat Othman Al NaggarManagement and admin services12,000.00EgyptHesham Rafat Othman Al NaggarTravel, food and lodging23,341.00EgyptIMAGE HOUSEManagement and admin services80,531.77EgyptINTERCOM ENTERPRISESEngineering and research services34,200.00EgyptKANOO TRAVEL LTD.Education and training services40,000.00EgyptMarie Ramona CanaanManagement and admin services38,744.00			-	
EgyptBlack SmilodonIT and communications equipment48,400.00EgyptBlack SmilodonPrinting, photo and AV equipment9,600.00EgyptChange4GoodEditorial, design, graphic services48,505.50EgyptCONTRADE ENGINEERS& CONTRACTORSEngineering and research services573,705.45EgyptECOCONSERVHealthcare services33,643.68EgyptEgyptian Automotive & Trading Co.Motor vehicles and parts38,000.00EgyptEspace TechnologiesEngineering and research services43,173.85EgyptFRANCE METALStructures, construction components61,537.54EgyptHesham Rafat Othman Al NaggarManagement and admin services12,000.00EgyptHesham Rafat Othman Al NaggarTravel, food and lodging23,341.00EgyptIMAGE HOUSEManagement and admin services80,531.77EgyptINTERCOM ENTERPRISESEngineering and research services34,200.00EgyptKANOO TRAVEL LTD.Education and training services40,000.00EgyptMarie Ramona CanaanManagement and admin services38,744.00		·	-	9,500.00
EgyptBlack SmilodonPrinting, photo and AV equipment9,600.00EgyptChange4GoodEditorial, design, graphic services48,505.50EgyptCONTRADE ENGINEERS& CONTRACTORSEngineering and research services573,705.45EgyptECOCONSERVHealthcare services33,643.68EgyptEgyptian Automotive & Trading Co.Motor vehicles and parts38,000.00EgyptEspace TechnologiesEngineering and research services43,173.85EgyptFRANCE METALStructures, construction components61,537.54EgyptHesham Rafat Othman Al NaggarManagement and admin services12,000.00EgyptHesham Rafat Othman Al NaggarTravel, food and lodging23,341.00EgyptIMAGE HOUSEManagement and admin services30,531.77EgyptINTERCOM ENTERPRISESEngineering and research services34,200.00EgyptKANOO TRAVEL LTD.Education and training services40,000.00EgyptMarie Ramona CanaanManagement and admin services38,744.00			,	
Egypt Change4Good Editorial, design, graphic services 48,505.50 Egypt CONTRADE ENGINEERS& CONTRACTORS Engineering and research services 573,705.45 Egypt ECOCONSERV Healthcare services 33,643.68 Egypt Egyptian Automotive & Trading Co. Motor vehicles and parts 38,000.00 Egypt Espace Technologies Engineering and research services 43,173.85 Egypt FRANCE METAL Structures, construction components 61,537.54 Egypt Hesham Rafat Othman Al Naggar Management and admin services 12,000.00 Egypt Hesham Rafat Othman Al Naggar Travel, food and lodging 23,341.00 Egypt IMAGE HOUSE Management and admin services 30,531.77 Egypt INTERCOM ENTERPRISES Engineering and research services 34,200.00 Egypt KANOO TRAVEL LTD. Education and training services 40,000.00 Egypt Marie Ramona Canaan Management and admin services 38,744.00		Black Smilodon		
EgyptCONTRADE ENGINEERS& CONTRACTORSEngineering and research services573,705.45EgyptECOCONSERVHealthcare services33,643.68EgyptEgyptian Automotive & Trading Co.Motor vehicles and parts38,000.00EgyptEspace TechnologiesEngineering and research services43,173.85EgyptFRANCE METALStructures, construction components61,537.54EgyptHesham Rafat Othman Al NaggarManagement and admin services12,000.00EgyptHesham Rafat Othman Al NaggarTravel, food and lodging23,341.00EgyptIMAGE HOUSEManagement and admin services80,531.77EgyptINTERCOM ENTERPRISESEngineering and research services34,200.00EgyptKANOO TRAVEL LTD.Education and training services40,000.00EgyptMarie Ramona CanaanManagement and admin services38,744.00				
EgyptECOCONSERVHealthcare services33,643.68EgyptEgyptian Automotive & Trading Co.Motor vehicles and parts38,000.00EgyptEspace TechnologiesEngineering and research services43,173.85EgyptFRANCE METALStructures, construction components61,537.54EgyptHesham Rafat Othman Al NaggarManagement and admin services12,000.00EgyptHesham Rafat Othman Al NaggarTravel, food and lodging23,341.00EgyptIMAGE HOUSEManagement and admin services80,531.77EgyptINTERCOM ENTERPRISESEngineering and research services34,200.00EgyptKANOO TRAVEL LTD.Education and training services40,000.00EgyptMarie Ramona CanaanManagement and admin services38,744.00		•		
Egypt Egyptian Automotive & Trading Co. Motor vehicles and parts 38,000.00 Egypt Espace Technologies Engineering and research services 43,173.85 Egypt FRANCE METAL Structures, construction components 61,537.54 Egypt Hesham Rafat Othman Al Naggar Management and admin services 12,000.00 Egypt Hesham Rafat Othman Al Naggar Travel, food and lodging 23,341.00 Egypt IMAGE HOUSE Management and admin services 80,531.77 Egypt INTERCOM ENTERPRISES Engineering and research services 34,200.00 Egypt KANOO TRAVEL LTD. Education and training services 40,000.00 Egypt Marie Ramona Canaan Management and admin services 38,744.00				
Egypt Espace Technologies Engineering and research services 43,173.85 Egypt FRANCE METAL Structures, construction components 61,537.54 Egypt Hesham Rafat Othman Al Naggar Management and admin services 12,000.00 Egypt Hesham Rafat Othman Al Naggar Travel, food and lodging 23,341.00 Egypt IMAGE HOUSE Management and admin services 80,531.77 Egypt INTERCOM ENTERPRISES Engineering and research services 34,200.00 Egypt KANOO TRAVEL LTD. Education and training services 40,000.00 Egypt Marie Ramona Canaan Management and admin services 38,744.00				
EgyptFRANCE METALStructures, construction components61,537.54EgyptHesham Rafat Othman Al NaggarManagement and admin services12,000.00EgyptHesham Rafat Othman Al NaggarTravel, food and lodging23,341.00EgyptIMAGE HOUSEManagement and admin services80,531.77EgyptINTERCOM ENTERPRISESEngineering and research services34,200.00EgyptKANOO TRAVEL LTD.Education and training services40,000.00EgyptMarie Ramona CanaanManagement and admin services38,744.00			·	
EgyptHesham Rafat Othman Al NaggarManagement and admin services12,000.00EgyptHesham Rafat Othman Al NaggarTravel, food and lodging23,341.00EgyptIMAGE HOUSEManagement and admin services80,531.77EgyptINTERCOM ENTERPRISESEngineering and research services34,200.00EgyptKANOO TRAVEL LTD.Education and training services40,000.00EgyptMarie Ramona CanaanManagement and admin services38,744.00				
EgyptHesham Rafat Othman Al NaggarTravel, food and lodging23,341.00EgyptIMAGE HOUSEManagement and admin services80,531.77EgyptINTERCOM ENTERPRISESEngineering and research services34,200.00EgyptKANOO TRAVEL LTD.Education and training services40,000.00EgyptMarie Ramona CanaanManagement and admin services38,744.00				
Egypt IMAGE HOUSE Management and admin services 80,531.77 Egypt INTERCOM ENTERPRISES Engineering and research services 34,200.00 Egypt KANOO TRAVEL LTD. Education and training services 40,000.00 Egypt Marie Ramona Canaan Management and admin services 38,744.00			-	
Egypt INTERCOM ENTERPRISES Engineering and research services 34,200.00 Egypt KANOO TRAVEL LTD. Education and training services 40,000.00 Egypt Marie Ramona Canaan Management and admin services 38,744.00				
Egypt KANOO TRAVEL LTD. Education and training services 40,000.00 Egypt Marie Ramona Canaan Management and admin services 38,744.00			-	
Egypt Marie Ramona Canaan Management and admin services 38,744.00				
			<u> </u>	
	Egypt	MOHAMED ROSHDY HASSAN	Management and admin services	66,138.78



Location of supplier	Supplier name	Category description	PO value (USD)
UNDP continued			
Egypt	Mona Ibrahim El Mosethiy Shady	Management and admin services	54,892.00
Egypt	MOTAZ HOSNY KHORSHID	Management and admin services	30,000.00
Egypt	OMER HISHAM ALI ROUSHDY ANAN	Management and admin services	35,000.00
Egypt	Professional	Engineering and research services	816.20
Egypt	Professional	IT and communications equipment	51,741.00
Egypt	Professional	Transportation, storage, mail services	6,800.00
Egypt	RABAB MOHAMED ALI BALDO	Management and admin services	39,150.00
Egypt	RABAB MOHAMED ALI BALDO	Politics and civic affairs services	152.00
Egypt	RABAB MOHAMED ALI BALDO	Transportation, storage, mail services	500.00
Egypt	RABAB MOHAMED ALI BALDO	Travel, food and lodging	12,140.00
Egypt	Safaa Abdelmonem HABIB	Management and admin services	36,096.00
Egypt	TOYOTA EGYPT	Motor vehicles and parts	87,500.00
Egypt	WALEED EL NOZAHY	Management and admin services	50,400.00
Egypt	World Trade Center Co.	Management and admin services	395,138.10
Egypt	YOUSRY SABER HUSSEIN ELGAMAL	Management and admin services	30,000.00
El Salvador	AENOR CENTROAMERICA S.A. DE C.V.	Management and admin services	39,900.00
El Salvador	ALFARO G. S.A. DE C.V.	Medical equipment	47,145.95
El Salvador	ALFARO G. S.A. DE C.V.	Pharmaceuticals, contraceptives, vaccines	59,621.68
El Salvador	C. IMBERTON, S.A. DE C.V.	Medical equipment	65,006.20
El Salvador	CASAMED, S.A. DE C.V.	Pharmaceuticals, contraceptives, vaccines	65,149.60
El Salvador	CONSULTORES EN INVESTIGACION Y DESARROLL	Engineering and research services	47,390.40
El Salvador	D QUISA, S.A. DE C.V.	Domestic appliances and electronics	2,155.14
El Salvador	D QUISA, S.A. DE C.V.	IT and communications equipment	30,812.48
El Salvador	D QUISA, S.A. DE C.V.	Printing, photo and AV equipment	10,791.00
	•		
El Salvador El Salvador	DROGUERIA AMERICANA, S.A. DE C.V.	Pharmaceuticals, contraceptives, vaccines	1,071,609.70
	DROGUERIA MASTERS, S.A. DE C.V.	Pharmaceuticals, contraceptives, vaccines	265,680.00
El Salvador	DROGUERIA SANTA LUCIA SA DE C.V.	Pharmaceuticals, contraceptives, vaccines	40,487.40
El Salvador	DROGUERIA SANTA LUCIA, S.A. DE C.V.	Pharmaceuticals, contraceptives, vaccines	1,424,902.69
El Salvador	DRUNINTER, S.A. DE C.V.	Pharmaceuticals, contraceptives, vaccines	45,447.50
El Salvador	DURECO DE EL SALVADOR S.A. DE C.V.	Sports and recreational equipment	151,350.00
El Salvador	ELECTROLAB MEDIC, S.A. DE C.V.	Medical equipment	238,433.75
El Salvador	ELECTROLAB MEDIC, S.A. DE C.V.	Pharmaceuticals, contraceptives, vaccines	36,681.48
El Salvador	GAMMA LABORATORIES, S.A. DE C.V.	Pharmaceuticals, contraceptives, vaccines	43,270.76
El Salvador	GENERAL DE VEHICULOS, S.A. DE C.V.	Motor vehicles and parts	143,267.50
El Salvador	GLOBAL MOTORS, S.A. DE C.V.	Financial and insurance services	5,097.40
El Salvador	GLOBAL MOTORS, S.A. DE C.V.	Management and admin services	1,532.80
El Salvador	GLOBAL MOTORS, S.A. DE C.V.	Motor vehicles and parts	35,458.40
El Salvador	GLOBAL MOTORS, S.A. DE C.V.	Transportation, storage, mail services	2,123.80
El Salvador	GOLDWILL, S.A. DE C.V.	Published products	85,425.00
El Salvador	GRUPO AGUILERA, S.A. DE C.V.	Management and admin services	41,200.00
El Salvador	GRUPO PAILL S.A. DE C.V.	Pharmaceuticals, contraceptives, vaccines	109,541.40
El Salvador	HOSPIMEDIC, S.A. DE C.V.	Medical equipment	31,876.50
El Salvador	INFRA DE EL SALVADOR S.A. DE C.V.	Material handling machinery	91,626.22
El Salvador	INVERSIONES MARTINEZ CORDERO,S.A. DE C.V	Published products	48,949.29
El Salvador	LTC S.A. DE C.V.	Medical equipment	133,221.19
El Salvador	LUMINARIAS BOREAL, S.A. DE C.V.	Structures, construction components	40,822.67
El Salvador	LUXOR, S.A. DE C.V.	Management and admin services	276,023.16
El Salvador	NOE ALBERTO GUILLEN	Paper materials and products	63,806.99
El Salvador	NORVANDA HEALTHCARE, SA SUC. EL SALVADOR	Pharmaceuticals, contraceptives, vaccines	77,478.50
El Salvador	OSMIN CASTILLO GONZALEZ	Management and admin services	34,000.00
El Salvador	OVIDIO J. VIDES, S.A. DE C.V.	Pharmaceuticals, contraceptives, vaccines	201,348.08
El Salvador	PROARCA, S.A. DE C.V.	Sports and recreational equipment	39,241.00
El Salvador	PROQUIFA S.A. DE C.V.	Pharmaceuticals, contraceptives, vaccines	361,480.71
El Salvador	PROVEEDORES DE INSUMOS DIVERSOS SA DE CV	Medical equipment	130,211.25
El Salvador	SCREENCHECK EL SALVADOR S.A. DE C.V.	Printing, photo and AV equipment	36,952.47
El Salvador	SERVICIOS TECNICOS MEDICOS, S.A. DE C.V.	Medical equipment	107,823.22
El Salvador	_	• •	35,000.00
	UNIV. CENTROAMERICANA JOSE SIMEON CANAS	Education and training services	
El Salvador	UNIVERSIDAD CENTROAMERICANA EL SALVADOR	Education and training services	135,272.03
El Salvador	VACUNA S.A. DE C.V.	Pharmaceuticals, contraceptives, vaccines	113,749.10
Equatorial Guinea	ASOCIACION DE DESARROLLO LOCAL	Education and training services	138,222.14
Equatorial Guinea	E.G.T.C.	Medical equipment	35,479.79
Equatorial Guinea	E.G.T.C.	Pharmaceuticals, contraceptives, vaccines	34,669.95
Equatorial Guinea	INDEFOR PICO BASILE ECOG	Education and training services	34,612.58
Equatorial Guinea	IPRO SL	IT and communications equipment	57,832.44
Eritrea	RED CROSS SOCIETY OF ERI	Management and admin services	198,293.92
Eritrea	SALHADIN YUSUF MAHMUD	Management and admin services	31,609.76
Eritrea	WARSA ENTERPRISES P.L.C.	Public order and security services	47,227.05
Estonia	CIVITTA EESTI AS	Education and training services	65,134.00
Ethiopia	AIR LINK TRAVEL AGENCY PLC	Transportation, storage, mail services	125,310.87
Ethiopia	ARINA PLC	Farming, fishing equipment	45,796.63
Ethiopia	Awetu Simesso Denga	Management and admin services	37,450.00
Ethiopia	COMMERCIAL BANK OF ETHIOPIA ECA BRANCH	Travel, food and lodging	335,461.54
Ethiopia	Dynamic Institute for Consultancy	Environmental services	31,935.06
Ethiopia	Ethio Telecom Head Office	Engineering and research services	101,227.18
Ethiopia	Lydia Abate Garede	Management and admin services	60,000.00
Ethiopia	MESERET KASSAHUN DESTA	Management and admin services	39,481.20
Ethiopia	Netsa PLC	Management and admin services	55,074.35
Ethiopia	Oliver S. Saasa	Management and admin services	34,875.00
Ethiopia	Oliver Saasa Saasa	Management and admin services	104,143.20
Ethiopia	Seth Vordzorgbe, Viktor Kwadz	Management and admin services	31,200.00
Ethiopia	SHANGHAI SHENLONG BUS CO.LTD.	Motor vehicles and parts	167,674.34
Ethiopia Ethiopia		Transportation, storage, mail services	45,198.82
•	SHANGHAI SHENLONG BUS CO.LTD. SIMBA PLC		
Ethiopia Ethiopia	STEPHEN STEPHANOS CHIPIKA	Building and maintenance services	46,577.28 39,060.00
Ethiopia	STEFFIEN STEFFIANUS UNIFINA	Management and admin services	39,000.00



Location of supplier UNDP continued	Supplier name	Category description	PO value (USD)
Ethiopia	STUART DAVID WILLIAMS	Management and admin services	52,713.00
Ethiopia		<u> </u>	
•	Toyota Gibraltar Stockholdings Ltd.	Motor vehicles and parts	160,486.21
Ethiopia	Trust Protection & Personnel Servcies	Public order and security services	47,546.28
Ethiopia	UNECA UNECA	Management and admin services	32,724.12
Ethiopia		Travel, food and lodging	46,088.78
Europe not elsewhere specified	Appropries	Management and admin services	32,426.24
Europe not elsewhere specified	APPDEC SH.P.K	Engineering and research services	53,061.22
Europe not elsewhere specified	Arch Ndertimi ShPK	Engineering and research services	31,007.98
Europe not elsewhere specified	BAKI AUTOMOBILE L.L.C.	Motor vehicles and parts	109,588.28
Europe not elsewhere specified	Center for Entrepreneurship and Executiv	Education and training services	49,996.62
Europe not elsewhere specified	Dafina BUCAJ	Management and admin services	32,426.24
Europe not elsewhere specified	DEJAN RADIVOJEVIC	Management and admin services	37,712.34
Europe not elsewhere specified	Dimitrios MOSCHOPOULOS	Management and admin services	43,383.94
Europe not elsewhere specified	GLOBAL CONSULTING&DEVELOPMENT ASSOCIATES		31,189.69
Europe not elsewhere specified	HAZBI HASANI	Management and admin services	70,295.14
Europe not elsewhere specified	Management & Development Associates	Politics and civic affairs services	121,995.46
Europe not elsewhere specified	MF SYSTEMS	Security and safety equipment	95,530.54
Europe not elsewhere specified	N P INET	Security and safety equipment	75,845.01
Europe not elsewhere specified	NGO IADK	Farming, fishing equipment	30,688.84
Europe not elsewhere specified	NGO IADK	Live plant and animal material	26,368.66
Europe not elsewhere specified	NNP Arhiko.ing	Engineering and research services	46,460.09
Europe not elsewhere specified	NNT "EING COM"	Engineering and research services	89,356.50
Europe not elsewhere specified	RELOAD SH.P.K	Security and safety equipment	36,307.02
Europe not elsewhere specified	RESEARCH INSTITUTE OF DEVELOPMENT AND EU	Education and training services	77,433.62
Europe not elsewhere specified	Shellie Anne VITESKIC	Management and admin services	38,319.00
Europe not elsewhere specified	Tea BLAKAJ	Management and admin services	32,426.24
Europe not elsewhere specified	UBO CONSULTING	Education and training services	44,039.74
Fiji	3SA CARPETS LTD	Structures, construction components	32,850.24
Fiji	BRAD KEVIN CARTE	Management and admin services	35,556.86
Fiji	BTW COMPANY LTD	Management and admin services	34,807.68
Fiji	CEMA ADI BEVU BOLABOLA	Management and admin services	46,568.44
Fiji	ELIALA CHRISTINA FIHAKI	Management and admin services	42,556.35
•		•	
Fiji	ERNST & YOUNG	Financial and insurance services	38,314.49
Fiji	FIJI AIRWAYS	Transportation, storage, mail services	82,924.86
Fiji	GARRY WISEMAN	Management and admin services	54,424.22
Fiji 	Gilbert Veisamasama	Management and admin services	34,152.27
Fiji	Jessica Troni	Management and admin services	47,224.22
Fiji	Kadavu Holdings Limited	Management and admin services	58,372.86
Fiji	MACQUARIE TRAVELWORLD SERVICES LTD	Transportation, storage, mail services	48,980.67
Fiji	MANFRED HAN STAAB	Management and admin services	60,028.40
Fiji	MR PETER WULF	Management and admin services	37,847.82
Fiji	PACIFIC GREEN INDUSTRIES(FIJI) LTD	Furniture	41,660.11
Fiji	PASIFIKA COMMUNICATIONS	Editorial, design, graphic services	68,069.20
Fiji	RADISSON RESORT FIJI DENARAU ISLAND	Travel, food and lodging	73,168.22
Fiji	RANADI LEVULA	Management and admin services	47,303.94
Fiji	RATU TEVITA GONELEVU	Management and admin services	41,128.57
Fiji	REMINGTON BUSINESS SYTEMS	Office equipment	30,151.72
Fiji	RICHMOND LIMITED	Travel, food and lodging	36,541.10
Fiji	SHANICK BUILDING CONTRACTORS	Building and maintenance services	62,105.27
Fiji	THE PEARL SOUTH PACIFIC	Travel, food and lodging	31,989.48
Finland	NAPS SYSTEMS OY	Industrial manufacturing services	666,140.12
Finland	SIMO VAATAINEN	Management and admin services	33,600.00
Finland	SIMO VAATAINEN	Transportation, storage, mail services	8,400.00
Finland	SIMO VAATAINEN	Travel, food and lodging	7,065.00
Finland	VERSEIDAG BALLISTIC PROTECTION OY	Security and safety equipment	34,922.74
Finland	VERSEIDAG BALLISTIC PROTECTION OY	Transportation, storage, mail services	2,735.10
Finland	VESA ANTERO RUTANEN	Management and admin services	37,750.00
Finland	Vesa RUTANEN	Management and admin services	37,500.00
France	ADVENTIEL SAS	Public sector related services	39,420.00
France	AFP SERVICES	Editorial, design, graphic services	45,380.00
France	ALEXANDRE BORDE	Management and admin services	33,230.00
France	ALEXANDRE FREDERIC BORDE	Management and admin services	83,207.00
France	ANGELIQUE CARRER	Management and admin services	34,400.00
France	ARTELIA EAU & ENVIRONNEMENT SAS	Politics and civic affairs services	637,337.00
France	ARTELIA VILLE & TRANSPORT	Farming, fishing, forestry services	38,689.34
France	ATELIER D	Engineering and research services	59,200.00
France	B S A BUREAUTIQUE	Editorial, design, graphic services	36,284.50
France	Babelium traduction		30,715.00
		Editorial, design, graphic services	
France	BAUSSARD MICHELINE	Management and admin services	22,174.58
France	BAUSSARD MICHELINE	Politics and civic affairs services	152.86
France	BAUSSARD MICHELINE	Travel, food and lodging	8,870.11
France	BAYER SAS	Farming, fishing, forestry services	25,028.18
France	BAYER SAS	Industrial manufacturing services	4,952,202.68
France	BAYER SAS	Laboratory and testing equipment	50,671.92
France	BAYER SAS	Medical equipment	24,557.52
France	BAYER SAS	Transportation, storage, mail services	275,044.38
France	BAZABANA MAGLOIRE JEAN JACQUES	Management and admin services	32,389.25
France	Betterfly Tourism	Environmental services	112,005.58
France	BIO-RAD LABORATORIES	Medical equipment	34,078.95
France	Bio-Rad SNC	Medical equipment	507,749.73
France	BIOMERIEUX SA	IT and communications equipment	535.03
France	BIOMERIEUX SA	Laboratory and testing equipment	534,693.83
France	BIOMERIEUX SA	Management and admin services	49,069.43
France	BIOMERIEUX SA	Transportation, storage, mail services	23,656.64
			,



Location of supplier UNDP continued	Supplier name	Category description	PO value (USD)
France	BIOTOPE SAS	Management and admin services	38,175.00
France	BORDE ALEXANDRE FREDERIC	Management and admin services	60,500.00
France	BORDE ALEXANDRE FREDERIC	Transportation, storage, mail services	2,800.00
France	BORDE ALEXANDRE FREDERIC	Travel, food and lodging	2,710.00
France	BRGM	Politics and civic affairs services	363,580.00
France	Carbone 4	Environmental services	67,500.00
France	Carine Pionetti	Management and admin services	39,600.00
France	CARROSSERIE BEHM	Motor vehicles and parts	189,059.56
France	Cepheid HBDC SAS	Chemicals	600.00
France	Cepheid HBDC SAS	Electrical systems components	11,850.00
France	Cepheid HBDC SAS	Engineering and research services	6,840.00
France	Cepheid HBDC SAS	Furniture	2,370.00
France	Cepheid HBDC SAS	Industrial manufacturing services	31,538.50
France	Cepheid HBDC SAS	Laboratory and testing equipment	692,223.00
France	Cepheid HBDC SAS	Medical equipment	2,575,611.50
France	Cepheid HBDC SAS	Transportation, storage, mail services	114,272.50
France	CHRISTIAN HENRI HUGUES	Management and admin services	30,000.00
France	CITEPA	Environmental services	101,285.52
France	CIVI.POL Conseil	Live plant and animal material	133,157.54
France	DAVID MATTHEW MEYERS	Management and admin services	150,749.99
France	DHI	Mining and well drilling equipment	166,390.66
France	DMI Associates	Politics and civic affairs services	203,700.00
France	EnviroEarth	Power generation machinery	151,468.23
France	EnviroEarth	Transportation, storage, mail services	13,926.25
France	Eric Loubaud	Management and admin services	40,320.00
France	EVA FAYE	Financial and insurance services	50.00
France	EVA FAYE	Management and admin services	55,000.00
France	EVA FAYE	Politics and civic affairs services	20.00
France	EVA FAYE	Public sector related services	300.00
France	EVA FAYE	Transportation, storage, mail services	3,390.00
France	EVA FAYE	Travel, food and lodging	17,010.00
France	Fatoumata Balima epouse Kacouchia	Financial and insurance services	44,259.84
France	GRANDVAUX EDITIONS	Editorial, design, graphic services	295,708.25
France	GRANDVAUX EDITIONS	Financial and insurance services	-
France	GRET	Management and admin services	49,200.00
France	GROUPE ENERGIES REN. ENV.ET SOLIDARITES	Management and admin services	30,000.00
France	Hugo Picard	Management and admin services	33,860.00
France	HYDROCONSEIL	Farming, fishing, forestry services	75,597.60
France	IGAO	Financial and insurance services	399.35
France	IGAO	Management and admin services	37,904.12
France	IGN FRANCE INTERNATIONAL SA	Engineering and research services	644,933.73
France	IGN FRANCE INTERNATIONAL SA	Politics and civic affairs services	81,391.60
France	JABA DEVDARIANI	Management and admin services	33,500.00
France	JABA DEVDARIANI	Transportation, storage, mail services	672.00
France	JABA DEVDARIANI	Travel, food and lodging	6,000.00
France	JACQUES EMILLE MARCEL ZAHLES	IT and communications equipment	36,733.46
France	Jean-Sébastien PEILLET	Management and admin services	52,846.14
France	Johanna PIATON DE TURCKHEIM	Management and admin services	43,500.00
France	Josie Lianna Kaye	Management and admin services	36,000.00
France	Josie Lianna Kaye	Travel, food and lodging	-
France	KOUIDHI MONCEF	Management and admin services	54,800.00
France	KOUIDHI MONCEF	Transportation, storage, mail services	6,300.00
France	KOUIDHI MONCEF	Travel, food and lodging	15,421.00
France	KUHN DAMIEN	Management and admin services	71,997.00
France	LABORATOIRE RENAUDIN	Medical equipment	473,534.00
France	LAURENCE RIBLET	Financial and insurance services	-
France	LAURENCE RIBLET	Management and admin services	34,782.60
France	LEGRAND THOMAS	Management and admin services	44,232.00
France	LINPICO (SARL)	Management and admin services	32,500.00
France	LISA BONNET	Management and admin services	38,000.00
France	MANELLI AUTOMOBILES	Motor vehicles and parts	37,185.43
France	Marco Arlaud	Management and admin services	33,350.00
France	MARIE-NOELLE CHRISTIANE	Management and admin services	35,280.00
France	MARJOLAINE NICOD	Management and admin services	141,626.00
France	MARK AIKEN	Management and admin services	127,500.00
France	MAYASSI ROCH	Management and admin services	187,770.00
France	MLLE CLOTILDE GOEMAN	Management and admin services	45,000.00
France	MODEM	Engineering and research services	5,020.00
France	MODEM	Industrial manufacturing machinery	500.00
France	MODEM	Power generation machinery	5,360.00
France	MODEM	Tools and general machinery	54,400.00
France	MODEM	Transportation, storage, mail services	6,000.00
France	MOHAMED CHAHINE HAMILA	Management and admin services	149,198.80
France	MONCEF KOUIDHI	Management and admin services	56,320.00
France	NADINE C. J. RAVAUD	Management and admin services	42,000.00
France	Nicolas Garrigue	Management and admin services	85,200.00
France	OHAYON SABINE ANAH	Management and admin services	77,526.00
France	OLGA CHEPELIANSKAIA	Management and admin services	55,250.00
France	OLGA CHEPELIANSKAIA	Travel, food and lodging	23,259.00
France	OTT FRANCE SARL	Industrial manufacturing services	215,963.21
France	PARL&SENS	Financial and insurance services	-
France	PARL&SENS	Management and admin services	34,013.60
France	PHILIPPE COVA	Management and admin services	63,720.00
France	PHILIPPE COVA	Management and admin services	101,850.00



Location of supplier UNDP continued	Supplier name	Category description	PO value (USD)
France	RESEDA CONSULTING	Financial and insurance services	399.35
France	RESEDA CONSULTING	Management and admin services	35,674.47
France	RODRIGUEZ MARC	Management and admin services	130,650.00
France	ROMAIN EMMANUEL DESCLOUS	Management and admin services	36,000.00
France	SADE CGTH SA	Management and admin services	4,724,865.02
France	SAS ECOACT	Engineering and research services	78,824.00
France	SHAHRBANOU TADJBAKHSH	Management and admin services	46,508.00
France	SIGNALERT SARL	Management and admin services	33,940.68
France	SIGNALERT SARL	Politics and civic affairs services	305.72
France	SIGNALERT SARL	Travel, food and lodging	4,820.35
France	SOCIETE MARCK	Security and safety equipment	49,806.11
France	Sophie Crozet	Management and admin services	30,000.00
France	Tchegnikin Messede Karl HOUNMENOU	Management and admin services	84,150.00
France	Tchegnikin Messede Karl HOUNMENOU	Transportation, storage, mail services	10,000.00
France	The International UNION Against TB	Education and training services	100,215.75
France	TOM DELRUE	Management and admin services	95,500.00
France	TOM DELRUE	Transportation, storage, mail services	3,023.00
France	TOURISME, TRANSPORTS, TERRITOIRES, ENVIR	Management and admin services	558,700.00
France	Valérie Maugy	Management and admin services	43,660.00
France	Valérie Maugy	Transportation, storage, mail services	5,100.00
France	Valérie Maugy	Travel, food and lodging	3,898.87
France	WILLIS MARK	Management and admin services	55,849.50
France	ZHENDRE	Motor vehicles and parts	81,583.05
Gambia	ALIEU MOMODOU NYANG	Management and admin services	79,916.00
Gambia	AMADOU SAMBA	Management and admin services	145,000.00
Gambia	Annette Louise ITTIG	Management and admin services	20,925.00
Gambia	Annette Louise ITTIG	Travel, food and lodging	9,255.00
Gambia	COMRENES	IT and communications equipment	98,823.38
Gambia	GAI ENTERPRISE	Farming, fishing, forestry services	559,036.61
Gambia	GENERAL PROCUREMENT SERVICES LTD	Motor vehicles and parts	49,217.04
Gambia	IYKE CHRIS COMPUTER	Domestic appliances and electronics	69,749.63
Gambia	LASTING SOLUTIONS	Electrical systems components	39,979.36
Gambia	NEBRASKA TRADING	Domestic appliances and electronics	42,515.22
Gambia	PETER GAKUNU	Management and admin services	180,000.00
Gambia	PTS INDUSTRIAL SUPPLIES	Cleaning equipment	8,130.65
Gambia	PTS INDUSTRIAL SUPPLIES	Editorial, design, graphic services	11,531.15
Gambia	PTS INDUSTRIAL SUPPLIES	Industrial manufacturing machinery	48,940.56
Gambia	PTS INDUSTRIAL SUPPLIES	Industrial manufacturing services	13,195.44
Gambia	PTS INDUSTRIAL SUPPLIES	Tools and general machinery	111,279.78
Gambia	SUNUHUNG ENTERPRISE	IT and communications equipment	157,615.06
Georgia	ACT LTD	Engineering and research services	129,688.00
Georgia	ASATIANI & ATTORNEYS AT LAW	Engineering and research services	48,900.00
Georgia	ASSOCIATION OF YOUNG ECONOMISTS OF GEOR	G Politics and civic affairs services	85,166.00
Georgia	BUSINESS FOR SPIECES RECOVERY LTD	Environmental services	30,481.50
Georgia	CENTRE FOR BIODIVERS. CONSERVAT&RESEARC	CH Environmental services	48,104.00
Georgia	GEO-INFORM. ANALYSIS LABORATORY GIS-LAB	Environmental services	31,090.00
Georgia	GEOGRAPHIC LTD	Environmental services	40,079.19
Georgia	I/E TSUGURYAN LEVON ASHOTOVICH	Electrical systems components	116.00
Georgia	I/E TSUGURYAN LEVON ASHOTOVICH	Furniture	1,130.00
Georgia	I/E TSUGURYAN LEVON ASHOTOVICH	IT and communications equipment	38,492.50
Georgia	I/E TSUGURYAN LEVON ASHOTOVICH	Printing, photo and AV equipment	6,204.75
Georgia	ICES LTD	Building and maintenance services	696,255.30
Georgia	INNOVATIONS AND REFORMS CENTER	Education and training services	131,771.40
Georgia	JSC SPETSHYDROMSHENI	Building and maintenance services	136,165.69
Georgia	KRISTALI LTD	Building and maintenance services	353,640.43
Georgia	LEPL DATA EXCHANGE AGENCY	Management and admin services	30,450.00
Georgia	Lika Gamgebeli	Management and admin services	34,925.00
Georgia	LTD GIKO	Building and maintenance services	203,119.81
Georgia	LTD GLOBAL SERVICE +	Building and maintenance services	117,021.35
Georgia	LTD GTR	Travel, food and lodging	47,110.00
Georgia	LTD MSHENEBELI L.M 2009	Building and maintenance services	56,141.01
Georgia	MICHAEL JAMES SAUNDERS	Management and admin services	37,800.00
Georgia	National Environmental Agency	Chemicals	800.00
Georgia	National Environmental Agency	Environmental services	2,171.00
Georgia	National Environmental Agency	Farming, fishing, forestry services	8,000.00
Georgia	National Environmental Agency	Management and admin services	12,448.00
Georgia	National Environmental Agency	Travel, food and lodging	9,760.00
Georgia	POLICY AND MANAGEMENT CONSULTING GROUP		262,440.40
Georgia	REMMSHENI BORJOMI LTD	Building and maintenance services	61,190.87
Georgia	REZO ZANTARIA	Management and admin services	37,264.00
Georgia	SHALVA TSKHAKAYA	Financial and insurance services	-
Georgia	SHALVA TSKHAKAYA	Management and admin services	96,400.00
Georgia	THE BRANCH OF THE LTD COCA-COLA BOTTLERS	•	119,251.00
Georgia	Toyota Caucasus	Transportation, storage, mail services	34,500.00
Georgia	TOYOTA CENTER TBILISI LTD	Motor vehicles and parts	75,400.00
Georgia	TOYOTA CENTER TEGETA LTD	Motor vehicles and parts	124,800.00
Georgia	UGT	IT and communications equipment	40,656.00
Georgia	UGT	Transportation, storage, mail services	1,400.00
Germany	A+S CONSULT GMBH FORSCHUNG UND ENTWICK		51,272.00
Germany	AFS CONSOLT GMBH FORSCHONG OND ENTWICK ABBOTT GmbH & Co KG	Medical equipment	768,001.50
-			5,376,010.50
Germany Germany	ABBOTT GmbH & Co KG ABBOTT GmbH & Co. KG	Pharmaceuticals, contraceptives, vaccines	
•		Laboratory and testing equipment	79,402.00
Germany	ABBOTT GmbH & Co. KG	Medical equipment Environmental services	2,839,650.87
Germany	ADELPHI RESEARCH GEMEINNUTZIGE GmbH	LITALIOHILICHIAI SELVICES	108,115.14



Location of supplier UNDP continued	Supplier name	Category description	PO value (USD)
Germany	AUDI AG INGOLSTADT GERMANY	Motor vehicles and parts	35,914.01
Germany	Autohaus HELMUT OESTERHELWEG e.K.	Transportation, storage, mail services	145,600.00
Germany	CANCOM On line Gmbh	Education and training services	40,000.00
Germany	CANCOM On line Gmbh	Electrical systems components	147,428.00
Germany	CANCOM On line Gmbh	Engineering and research services	270,000.00
Germany	CANCOM On line Gmbh	IT and communications equipment	2,257,015.00
Germany	CANCOM On line Gmbh	Office equipment	101,009.00
Germany	CANCOM On line Gmbh	Printing, photo and AV equipment	179,584.00
Germany	CANCOM On line Gmbh	Transportation, storage, mail services	52,400.00
Germany	DAIMLER AG STUTTGART	Motor vehicles and parts	49,972.46
Germany	DETECON INTERNATIONAL GmbH	Management and admin services	524,800.00
Germany	DIETRICH ROOS	Management and admin services	53,631.00
Germany	EBINGER GMBH	Mining and well drilling equipment	34,290.00
Germany	Endeva UG EPOS HEALTH MANAGEMENT GMBH	Management and admin services	122,762.50
Germany	Esther WERLING	Engineering and research services	242,385.00
Germany Germany	European Forum for International	Management and admin services Education and training services	30,147.50 108,000.00
Germany	European Forum for International	Engineering and research services	35,000.00
Germany	FARMINGTONS AUTOMOTIVE GmbH	Motor vehicles and parts	546,330.00
Germany	Fleischhacker GmbH & Co.	Financial and insurance services	040,000.00
Germany	Fleischhacker GmbH & Co.	Medical equipment	33,094.74
Germany	Fleischhacker GmbH & Co.	Pharmaceuticals, contraceptives, vaccines	32,932.81
Germany	Fleischhacker GmbH & Co.	Transportation, storage, mail services	2,689.76
Germany	FLEXIM FLEXIBLE INDUSTRIEMESSTECHNIK GMB	Power generation machinery	70,504.80
Germany	FLEXIM FLEXIBLE INDUSTRIEMESSTECHNIK GMB	Transportation, storage, mail services	2,820.19
Germany	GFA CONSULTING GROUP GmbH	Management and admin services	360,537.60
Germany	GIANCARLO RASCHIO	Management and admin services	82,156.00
Germany	Hain Lifescience GmbH	Management and admin services	170.07
Germany	Hain Lifescience GmbH	Medical equipment	158,607.48
Germany	Hain Lifescience GmbH	Transportation, storage, mail services	326.46
Germany	HEAT GmbH / Jürgen Usinger	Education and training services	43,314.61
Germany	Heinrich Wyes	Management and admin services	50,000.00
Germany	HYDROC GMBH	Environmental services	88,570.00
Germany	llena Sophie Paltzer	Management and admin services	89,818.00
Germany	ILF BUSINESS CONSULT GMBH	Engineering and research services	219,409.00
Germany	Julia WITTIG	Management and admin services	30,450.00
Germany	KARL-LUDWIG ZILS	Management and admin services	55,000.00
Germany	MARK B HUTTON	Printing, photo and AV equipment	69,474.00
Germany	Mark Christopher Brough	Management and admin services	38,311.20
Germany	MYRIAM FERNANDO	Management and admin services	34,750.00
Germany	OBERMEYER PLANEN + BERATEN GMBH	Engineering and research services	60,502.00
Germany	OBERMEYER PLANEN + BERATEN GMBH	Structures, construction components	70,103.00
Germany	OTT HYDROMET GmbH	Engineering and research services	243,553.19
Germany	OTT HYDROMET GmbH	Financial and insurance services	121.32
Germany	OTT HYDROMET GmbH	Sports and recreational equipment	30,076.87
Germany	OTT HYDROMET GmbH	Transportation, storage, mail services	12,151.27
Germany	QIAGEN GmbH	Education and training services	8,375.70
Germany	QIAGEN GmbH	Management and admin services	11,148.27
Germany	QIAGEN GmbH	Medical equipment	211,328.61
Germany	Roche Diagnostics Deutcschland GMBH	Laboratory and testing equipment	919,183.65
Germany	Roche Diagnostics Deutcschland GMBH	Medical equipment	357,334.47
Germany	SAELZER GMBH	Structures, construction components	31,085.00
Germany	SEBA	Electrical systems components	86,742.90
Germany	SEBA HYDROMATRIE GmBH & Co. KG	IT and communications equipment	222,352.00
Germany	SEBA HYDROMETRIE GMBH & CO. KG	Engineering and research services	99,607.07
Germany	SEBASTIAN BOLL	Management and admin services	74,400.00
Germany	Susanne Olbrisch	Management and admin services	36,736.00
Germany	Sysmex Europe GmbH Sysmex Europe GmbH	Electrical systems components	76.50 475.68
Germany Germany	Sysmex Europe GmbH	IT and communications equipment	
Germany	Sysmex Europe GmbH	Laboratory and testing equipment Medical equipment	776,031.85 223,557.01
Germany	Tamara N. D. Tschentscher	Management and admin services	92,960.00
Germany	TRAEGER UDO HERMANN	Financial and insurance services	400.00
Germany	TRAEGER UDO HERMANN	Management and admin services	24,570.00
Germany	TRAEGER UDO HERMANN	Politics and civic affairs services	38.00
Germany	TRAEGER UDO HERMANN	Public sector related services	300.00
Germany	TRAEGER UDO HERMANN	Transportation, storage, mail services	1,300.00
Germany	TRAEGER UDO HERMANN	Travel, food and lodging	7,232.00
Germany	UNIQUE forestry and land use GmbH	Management and admin services	147,046.00
Germany	United Nation Climate Change Secretariat	Politics and civic affairs services	38,642.45
Germany	WTE Wassertechnik GmbH	Management and admin services	706,278.23
Ghana	Andrews Nii Ofoli Tetteh	Management and admin services	33,660.71
Ghana	BARCLAYS BANK GHANA LTD	Financial and insurance services	75.57
Ghana	BARCLAYS BANK GHANA LTD	Transportation, storage, mail services	24,685.14
Ghana	BARCLAYS BANK GHANA LTD	Travel, food and lodging	89,500.13
Ghana	BETTY NANOR ARTHUR	Management and admin services	47,724.11
Ghana	CALL PRINT LIMITED	Published products	202,241.58
Ghana	CALWALL LTD. T/A FIESTA ROYALE HOTEL	Travel, food and lodging	33,165.00
Ghana	COME CLOSE COMPANY LIMITED	Editorial, design, graphic services	49,496.22
Ghana	DANIEL KOFI ANDOH	Management and admin services	30,019.70
Ghana	DZIGBODI ADZO DOKE	Management and admin services	54,210.00
Ghana	EMMANUEL OBLITEIFIO AKWETEY	Financial and insurance services	-
Ghana	EMMANUEL OBLITEIFIO AKWETEY	Management and admin services	21,000.00
Ghana	EMMANUEL OBLITEIFIO AKWETEY	Travel, food and lodging	10,600.00



Location of supplier UNDP continued	Supplier name	Category description	PO value (USD)
Ghana	EMPRETEC GHANA FOUNDATION	Education and training services	154,425.00
Ghana	EMPRETEC GHANA FOUNDATION	Management and admin services	244,164.70
Ghana	EMPRETEC GHANA FOUNDATION	Transportation, storage, mail services	8,017.00
Ghana	EMPRETEC GHANA FOUNDATION	Travel, food and lodging	15,028.00
Ghana	GLORIOUS BAY COMPANY LTD	Electrical systems components	16,851.19
Ghana	GLORIOUS BAY COMPANY LTD	IT and communications equipment	183,613.75
Ghana	GLORIOUS BAY COMPANY LTD	Security and safety equipment	38,204.23
Ghana	GODWIN KOJO AYENOR	Management and admin services	57,012.24
Ghana	MUSDAMS SERVICES LIMITED	Published products	46,895.51
Ghana	OWUSU-SEKYERE YAW OSEI	Management and admin services	45,275.01
Ghana	PEARL DARKO	Management and admin services	147,900.00
Ghana	PERFORMANCE IMPROVING CONSULTING	Management and admin services	94,864.00
Ghana	SEIDU MAHAMA ALIDU	Management and admin services	30,775.26
Ghana	SHAWBELL CONSULTING LIMITED	Public order and security services	37,186.18
Ghana	SOLIDARIDAD NETWORK WEST AFRICA	Management and admin services	102,536.00
Ghana	TBL RESOURCES	Engineering and research services	44,025.74
Ghana	UNICELL LIMITED	Editorial, design, graphic services	40,066.51
Ghana	WFP GH.IMPREST ACCOUNT	Management and admin services	70,440.00
Ghana	WILLIFAAT COMPANY LIMITED	Engineering and research services	35,371.03
Gibraltar	TOYOTA-GIBRALTAR	Motor vehicles and parts	289,225.98
Gibraltar	TOYOTA - GIBRALTAR	Motor vehicles and parts	63,860.70
Gibraltar	Toyota Giblratar Stockholing Ltd	Motor vehicles and parts	467,318.12
Gibraltar	TOYOTA GIBRALTAR	Motor vehicles and parts	276,962.59
Gibraltar	TOYOTA GIBRALTAR STOCKHOLD LTD	Motor vehicles and parts	562,647.59
Gibraltar	TOYOTA GIBRALTAR STOCKHOLD LTD	Transportation, storage, mail services	176,801.84
Gibraltar	TOYOTA GIBRALTAR STOCKHOLDING	Motor vehicles and parts	230,686.95
Gibraltar	TOYOTA GIBRALTAR STOCKHOLDING LTD	Motor vehicles and parts	1,054,484.37
Gibraltar	TOYOTA GIBRALTAR STOCKHOLDINGS	Financial and insurance services	3,116.15
Gibraltar	TOYOTA GIBRALTAR STOCKHOLDINGS	Motor vehicles and parts	651,299.38
Gibraltar	TOYOTA GIBRALTAR STOCKHOLDINGS	Transportation, storage, mail services	75,007.04
Gibraltar	Toyota Gibraltar Stockholdings (TGS) Ltd	Motor vehicles and parts	75,778.98
Gibraltar	TOYOTA GIBRALTAR STOCKHOLDINGS LTD	Financial and insurance services	1,546.81
Gibraltar	TOYOTA GIBRALTAR STOCKHOLDINGS LTD	Management and admin services	687,540.46
Gibraltar	TOYOTA GIBRALTAR STOCKHOLDINGS LTD	Motor vehicles and parts	1,474,166.96
Gibraltar	TOYOTA GIBRALTAR STOCKHOLDINGS LTD	Transportation, storage, mail services	59,119.07
Gibraltar	TOYOTA GIBRALTAR STOCKOLDINGS LTD		314,133.62
Greece	EPEM SA	Motor vehicles and parts	
	MARATHON DATA SYSTEMS	Engineering and research services	532,022.90
Greece		IT and communications equipment	33,577.48
Greece	Planet SA Societe Anonyme	Management and admin services	2,900,761.14
Greece	POLYECO SA	Environmental services	39,500.00
Grenada	MARTIN BARRITEAU	Management and admin services	46,854.84
Guatemala	ALTERNATIVAS DE DESARROLLO	Environmental services	31,630.86
Guatemala	ARCON LITOGRAFIA	Editorial, design, graphic services	31,422.88
Guatemala	CAMILO DUPLAT GUERRERO	Management and admin services	91,666.63
Guatemala	COFIÑO STAHL Y COMPAÑIA, S.A.	Motor vehicles and parts	111,808.27
Guatemala	DEFENSORES DE LA NATURALEZA	Environmental services	34,846.40
Guatemala	ESTUARDO VELASQUEZ VASQUEZ	Management and admin services	37,791.47
Guatemala	FUNCED	Environmental services	39,177.32
Guatemala	FUNDACION SOLAR	Environmental services	74,623.91
Guatemala	ICC	Environmental services	36,775.65
Guatemala	MULTISERVICIOS SOSA	Building and maintenance services	75,166.74
Guatemala	NESTOR JOSE WINDEVOXHEL LORA	Management and admin services	197,146.36
Guatemala	OSCAR ESTUARDO VILLAGRAN GARCIA	Management and admin services	37,546.64
Guatemala	RAINFOREST ALLIANCE, INC.	Environmental services	38,420.25
Guinea	Africa Label Groupe	Education and training services	179,388.00
Guinea	Africa Label Groupe	Management and admin services	73,827.00
Guinea	Africa Label Groupe	Public sector related services	185,944.50
Guinea	Alioune Tamchir Thiam	Management and admin services	64,000.00
Guinea	AMADOU DIALLO	Management and admin services	36,000.00
Guinea	Auditeurs associés	Management and admin services	44,781.71
Guinea	BAH ELH MAMADOU HABIB	Management and admin services	238,000.00
Guinea	COULIBALY MALICK	Management and admin services	112,000.00
Guinea	DEGBE SYLVAIN THEODULE	Management and admin services	60,000.00
Guinea	DEGBE SYLVAIN THEODULE	Travel, food and lodging	21,000.00
Guinea	DIANKA MAMADOU	Management and admin services	31,830.00
Guinea	DIARRA OUSMANE	Management and admin services	52,000.00
Guinea	ELECTRONIQUE COMMUNICATION TECHNOLOGY	Engineering and research services	38,978.30
Guinea	ELECTRONIQUE COMMUNICATION TECHNOLOGY	Public sector related services	6,582.60
Guinea	ELHADJ HABIB BAH	Management and admin services	138,833.00
Guinea	FINANCE CONSULT	Education and training services	139,827.20
Guinea	HASSTOU MULTISERVICES	Medical equipment	49,271.73
Guinea	JEAN BAPTISTE BRUNET	Management and admin services	27,300.00
Guinea	JEAN BAPTISTE BRUNET	Travel, food and lodging	10,080.00
Guinea	KEITA MOUSSA	Management and admin services	39,000.00
Guinea	MAMOUDOU NAGNALEN BARRY	Management and admin services	39,215.69
Guinea	MYAD SERVICE (M.S)	Sports and recreational equipment	36,134.42
Guinea	SAREF INTERNATIONAL	Medical equipment	72,845.19
Guinea	SISTI-GUINEE SARL	Education and training services	75,850.00
Guinea	SOCIETE DRAFIL-SARL	Building and maintenance services	31,553.69
Guinea	SOTRAPRES	Education and training services	56,597.36
Guinea	TOTAL GUINEE SA	Fuels and lubricants etc.	42,421.11
Guinea Bissau	AMOR CONSTRUCAO LDA.	Building and maintenance services	88,310.74
Guinea Bissau	FUROS GALEGO-GUINEANOS	Public sector related services	53,374.87
Guinea Bissau	TOYOTA GIBRALTAR STOCKHOLDINGS LTD	Motor vehicles and parts	152,987.48



Location of supplier UNDP continued	Supplier name	Category description	PO value (USD)
Guyana	ATLANTIC HOTEL INC	Education and training services	33,659.14
•	CONSULTANCY GROUP - GUYANA	Environmental services	36,265.73
Guyana Guyana	ENVIRONMENTAL MANAGEMENT CONSULTANTS	Environmental services	43,150.00
•	GUYANA GEOLOGY & MINES COMMISION		
Guyana		Editorial, design, graphic services	11,200.00 900.33
Guyana	GUYANA GEOLOGY & MINES COMMISION	Education and training services	
Guyana	GUYANA GEOLOGY & MINES COMMISION	Financial and insurance services	1,000.00
Guyana	GUYANA GEOLOGY & MINES COMMISION	Management and admin services	179.00
Guyana	GUYANA GEOLOGY & MINES COMMISION	Transportation, storage, mail services	25,604.59
Guyana	GUYANA GEOLOGY & MINES COMMISION	Travel, food and lodging	6,222.97
Guyana	SWATANTRA GOOLSARRAN	Education and training services	44,681.47
Haiti	AFC SA	Engineering and research services	31,488.28
Haiti	AGENCE CITADELLE, S. A.	Transportation, storage, mail services	51,285.34
Haiti	Astrophysics Inc	Security and safety equipment	32,573.00
Haiti	ATLANTIC DOORS & WINDOWS MANUFACTURING	Engineering and research services	129,149.05
Haiti	BAUMUNG ELIZABETH LEANNE	Management and admin services	40,800.00
Haiti	BECAG Bureau d etudes, de construction,	Engineering and research services	33,687.98
Haiti	CHEVELIN ILLUSTRATION	Published products	46,500.00
Haiti	E TELINC CORPORATION	IT and communications equipment	48,441.75
Haiti	EMILE BEALY DORCE	Management and admin services	50,000.00
Haiti	ETE ENGINEERING & CONSTRUCTION SA	Engineering and research services	138,965.10
Haiti	FEDERICO LO GIUDICE	Management and admin services	29,920.00
Haiti	FEDERICO LO GIUDICE	Transportation, storage, mail services	2,000.00
Haiti	FRANCK LANOIX	Management and admin services	208,000.00
Haiti	Geo SOCIETY	Education and training services	45,788.95
		<u> </u>	
Haiti	GROUPE D'APPUI AU RENFORCEMENT	Education and training services	75,495.00
Haiti	HAITI SOLAR SOLUTION	Electrical systems components	41,500.00
Haiti	HAITI SOLAR SOLUTION	Engineering and research services	8,000.00
Haiti	HAITI SOLAR SOLUTION	Power generation machinery	20,000.00
Haiti	HAITI SOLAR SOLUTION	Tools and general machinery	8,000.00
Haiti	INDERCO S.A	Farming, fishing equipment	35,000.00
Haiti	IRAGE	Education and training services	47,089.64
Haiti	JUMANIX	Building and maintenance services	97,300.00
Haiti	MARRIOTT Port au Prince Hotel	Travel, food and lodging	42,168.48
Haiti	MSC PLUS	Farming, fishing equipment	42,039.00
Haiti	NATCOM S.A	Engineering and research services	33,134.07
Haiti	NATCOM S.A	Public sector related services	66,498.84
Haiti	POUMA SERVICES	Apparel, luggage and personal care	268,106.00
Haiti	PVC Investments LLC	Management and admin services	42,000.00
Haiti	SACOFOOD	Food and beverage products	33,792.97
Haiti	SAMIR HANDAL	Management and admin services	72,000.00
Haiti	SHQIPE HEBIBI	•	
		Management and admin services	39,000.00
Haiti	SMART SERVICES	Apparel, luggage and personal care	466,538.00
Haiti	SMART SERVICES	Editorial, design, graphic services	34,694.61
Haiti	SMART SERVICES	IT and communications equipment	2,388.99
Haiti	SOCIETE D EXECUTION DES TRAVAUX DE GENIE	Engineering and research services	148,742.47
Haiti	SOCIETE NATIONALE DES PARCS INDUSTRIELS	Management and admin services	31,500.00
Haiti	SOGEBANK	Financial and insurance services	937,080.00
Haiti	TELEMATICA S.A	Public order and security services	33,417.31
Haiti	TRANSVERSAL	Public sector related services	97,990.50
Haiti	UNICEF SUPPLY DIVISION	Pharmaceuticals, contraceptives, vaccines	528,299.44
Haiti	UNICEF SUPPLY DIVISION	Transportation, storage, mail services	6,000.00
Haiti	UNIGESTION HOLDING S.A.	Engineering and research services	45,877.94
Haiti	UNIGESTION HOLDING S.A.	IT and communications equipment	122,767.10
Haiti	UNIGESTION HOLDING S.A.	Public sector related services	92,075.32
Honduras	CENTROMATIC S.A.	IT and communications equipment	104,250.38
Honduras	CESA DE HONDURAS, S.A.	IT and communications equipment	494,900.00
			·
Honduras	DESCA HONDURAS SA DE CF	IT and communications equipment	516,440.35
Honduras	HUAWEI TECHNOLOGIES HONDURAS, S.A.	IT and communications equipment	497,000.00
Honduras	HUAWEI TECHNOLOGIES HONDURAS, S.A.	Public sector related services	123,494.56
Honduras	HUGO ZACARIAS SALAMANCA KACIC	Management and admin services	81,546.46
Honduras	JETSTEREO SA DE CV	IT and communications equipment	38,364.39
Honduras	MIGDONIA NOHEMY AYESTAS CERNA	Management and admin services	43,902.42
Honduras	RAYNELL HORACIO PINEDA TORRES	Management and admin services	33,555.84
Honduras	RD ACCESS S DE R L	IT and communications equipment	886,200.00
Honduras	RENE MARTINEZ WONG	Building and maintenance services	39,557.07
Honduras	SERVICIOS DE INGENIERIA EN SEGURIDAD ELE	Distribution equipment	133,048.80
Honduras	SERVICIOS DE INGENIERIA EN SEGURIDAD ELE	Electrical systems components	48,704.68
Honduras	Soluciones en Conectividad, S.A. de C.V.	Material handling machinery	89,550.00
Honduras	TELECOMUNICACIONES Y POTENCIA S. DE R. L	IT and communications equipment	33,998.79
Hungary	CHARLES VERN HUFF	Management and admin services	175,566.40
Hungary	International Labour Organization	Politics and civic affairs services	221,975.58
Hungary	JAMES FRANCIS LENOCI	Management and admin services	33,023.70
Iceland	PALL ASGEIR DAVIDSSON	•	46,626.00
		Management and admin services	
Iceland	RAINRACE EHF	Management and admin services	103,329.00
India	AAR ESS EXIM PVT LTD	Financial and insurance services	454.00
India	AAR ESS EXIM PVT LTD	Sports and recreational equipment	101,510.00
India	AAR ESS EXIM PVT LTD	Transportation, storage, mail services	15,600.00
India	ACKTRON SECURITY SYSTEM (P) LTD	Security and safety equipment	61,214.68
India	AGRIBUSINESS SYSTEMS INTERNATIONAL (ASI)	Management and admin services	76,156.71
India	ALL INDIA DISASTER MITIGATION INSTITUTE	Environmental services	87,779.47
India	ALTERNATIVES	Editorial, design, graphic services	56,027.52
India	ARCADIS INDIA PRIVATE LIMITED	Engineering and research services	102,454.00
India	ArindamKumarBasu	Management and admin services	47,500.00
India	ASHIRBAD INFR.SER. & FAC. MAN. PVT. LTD.	Building and maintenance services	44,119.53
		5	. ,,



Location of supplier UNDP continued	Supplier name	Category description	PO value (USD)
India	ASHIRBAD INFR.SER. & FAC. MAN. PVT. LTD.	Management and admin services	5,880.50
India	ASSOCIATION OF LADY ENTREPRENEURS OF IND	Politics and civic affairs services	41,065.49
India	AUROBINDO PHARMA LIMITED	Management and admin services	2,412,689.45
India	AUROBINDO PHARMA LIMITED	Pharmaceuticals, contraceptives, vaccines	14,778,017.75
India	Aurobindo Pharma Ltd	Pharmaceuticals, contraceptives, vaccines	4,728,294.00
India	BACE MARKETING PVT. LTD.	Travel, food and lodging	108,839.77
India	BELLSTONE HI-TECH INTERNATIONAL	Medical equipment	50,000.00
India	BELLSTONE HI-TECH INTERNATIONAL	Transportation, storage, mail services	10,000.00
India	Bharti Airtel Ltd A/c No. 004605000509	Engineering and research services	63,579.95
India	C&K Management Ltd.	Politics and civic affairs services	106,050.26
India	CENTRE FOR GOOD GOVERNANCE	Education and training services	56,800.72
India	CENTRE FOR GOOD GOVERNANCE	Engineering and research services	49,044.74
India	CIPLA LIMITED	Pharmaceuticals, contraceptives, vaccines	1,963,528.50 3,399.56
India India	CITIZENS FOUNDATION CITIZENS FOUNDATION	Engineering and research services	31,699.78
India	CO-OPERATION FOR RURAL EXCELLENCE (CORE)	Organizations and clubs Organizations and clubs	83,630.31
India	COIGN CONSULTANTS PVT. LTD.	Education and training services	104,709.49
India	CONFEDERATION OF INDIAN INDUSTRY	Management and admin services	56,042.46
India	COVIDIEN HEALTHCARE INDIA PVT. LTD.	Medical equipment	66,215.17
India	CRUX MANAGEMENT SERVICES PVT. LTD.	Education and training services	46,506.09
India	CSIR-CENTRAL BLDG. RESEARCH INST. ROORKE	Engineering and research services	72,822.60
India	DELL INTERNATIONAL SERVICES INDIA PV LTD	IT and communications equipment	42,448.22
India	DELOITTE HASKINS & SELFS LLP	Management and admin services	42,114.00
India	Deloitte Haskins & Sells LLP	Financial and insurance services	245,609.00
India	DELOITTE TOUCHE TOHMATSU INDIA LLP	Financial and insurance services	74,643.17
India	DINESH AGGARWAL	Management and admin services	32,100.00
India	DIPAK SAH	IT and communications equipment	103,550.00
India	DIPAK SAH	Management and admin services	85,790.00
India	DISHA EDUCATION SOCIETY	Management and admin services	39,324.21
India	DOORDARSHAN KENDRA, SHIMLA	Public sector related services	46,383.56
India	DYNA AIRCON PVT. LIMITED	Distribution equipment	32,482.95
India	E-Zest Solutions Limited	Public sector related services	30,160.00
India	Empower School of Health' LLP	Education and training services	67,000.00
India	ENVIRONMENTAL DESIGN SOLUTIONS PVT. LTD.	Engineering and research services	50,000.00
India	ERNST & YOUNG LLP	Education and training services	4,000.00
India	ERNST & YOUNG LLP	Engineering and research services	51,300.00
India	ERNST & YOUNG LLP	Management and admin services	7,106,446.20
India	FFC INFORMATION SOLUTION PVT. LTD.	Public sector related services	45,878.24
India	FOUNDATION FOR ECOLOGICAL SECURITY	Politics and civic affairs services	73,929.51
India	FRIENDS UNION FOR ENERGISING LIVES	Management and admin services	65,965.77
India	G4S SECURE SOLUTIONS (INDIA) PVT.LTD.DEL	Public order and security services	145,923.37
India	Gram Jyoti	Engineering and research services	42,639.18
India	Gram Jyoti	Organizations and clubs	30,441.50
India	GUMBI SOFTWARE PRIVATE LIMITED	Management and admin services	31,446.54
India	H Q LAMPS MANUFACTURING CO. PVT. LTD.	Engineering and research services	40,533.07
India	HAVELLS INDIA LTD.	Engineering and research services	192,724.20
India	HAY CONSULTANTS INDIA PVT LTD	Engineering and research services	100,018.08
India	HAY CONSULTANTS INDIA PVT LTD Heena AHMED	Management and admin services Management and admin services	49,663.48
India India	HETERO LABS LIMITED		78,075.00
		Management and admin services	297,124.15
India India	HETERO LABS LIMITED HETERO LABS LIMITED	Pharmaceuticals, contraceptives, vaccines	6,301,240.44 1,405,597.00
India	HIT AND RUN FILMS	Transportation, storage, mail services Editorial, design, graphic services	34,411.81
India	HUMANA PEOPLE TO PEOPLE INDIA	Education and training services	36,840.21
India	ICF CONSULTING INDIA PVT. LTD.	Engineering and research services	69,707.63
India	IMAGE INDIA	Editorial, design, graphic services	39,889.95
India	IMAGE INDIA	Transportation, storage, mail services	5,608.73
India	INDIA DEVELOPMENT FOUNDATION	Politics and civic affairs services	218,636.23
India	INDIAN ENVIRONMENT LAW ORGANIZATION	Education and training services	34,890.07
India	INDIAN INST. OF HEALTH MGMT. RESEARCH	Engineering and research services	42,654.02
India	INRM CONSULTANTS PRIVATE LIMITED	Engineering and research services	39,288.71
India	INSPIRE NETWORK FOR ENVIRONMENT	Engineering and research services	108,482.52
India	INTACH (GENERAL)	Management and admin services	328,203.76
India	INTEGRATED MOUNTAIN INITIATIVE	Environmental services	49,082.44
India	INTELLECAP ADVISORY SERVICES PRIVATE LTD	Public sector related services	94,830.00
India	IORA ECOLOGICAL SOLUTIONS PRIVATE LTD	Farming, fishing, forestry services	32,770.90
India	Ipsita Sarkar	Management and admin services	36,000.00
India	IT POWER PRIVATE LIMITED	Furniture	126,570.00
India	Kajal Bhardwaj	Management and admin services	73,061.00
India	KHUSHI CREATION	Editorial, design, graphic services	27,670.05
India	KHUSHI CREATION	Transportation, storage, mail services	7,458.23
India	KPMG	Management and admin services	39,872.61
India	KPMG India	Management and admin services	49,447.00
India	KULDIP SHARMA	Management and admin services	79,944.00
India	KUMAR MANGALAM TIKU	Management and admin services	58,363.16
India	LAKSHMI RANI DASIKA	Furniture	79,726.00
India	LOGISTIMO INDIA PVT. LTD.	Engineering and research services	582,580.83
India	LOGISTIMO INDIA PVT. LTD.	Management and admin services	530,184.13
India	LOGISTIMO INDIA PVT. LTD.	Public sector related services	378,677.54
India	LUCKY EXPORTS	Engineering and research services	1,388,465.80
India	Lupin Limited	Pharmaceuticals, contraceptives, vaccines	261,661.55
India	Lupin Limited	Transportation, storage, mail services	18,312.42
India	Lupin Pharma LTD.	Pharmaceuticals, contraceptives, vaccines	1,048,485.55
India	Lupin Pharma LTD.	Transportation, storage, mail services	14,643.51



Location of supplier UNDP continued	Supplier name	Category description	PO value (USD)
India	M & M EXPRESS COURIER SERVICE	Transportation, storage, mail services	36,404.63
India	Macleods Pharmaceutical LTD	Pharmaceuticals, contraceptives, vaccines	5,910,092.75
India	MACLEODS PHARMACEUTICALS LIMITED	Pharmaceuticals, contraceptives, vaccines	333,860.00
India	MACLEODS PHARMACEUTICALS LTD	Medical equipment	480.00
India	MACLEODS PHARMACEUTICALS LTD	Pharmaceuticals, contraceptives, vaccines	1,467,559.75
India	MAHINDRA & MAHINDRA LTD.	Motor vehicles and parts	59,800.00
India	MICRO LABS LIMITED	Pharmaceuticals, contraceptives, vaccines	414,329.58
India	MICRO LABS LTD	Management and admin services	496,770.24
India	MODITECH INTERNATIONAL	Medical equipment	131,098.53
India	MYLAN LABORATORIES LIMITED	Management and admin services	1,073,946.00
India	MYLAN LABORATORIES LIMITED	Pharmaceuticals, contraceptives, vaccines	15,161,953.15
India	N C SAXENA	Management and admin services	100,036.64
India	NATIONAL INSTITUTE OF EPIDEMIOLOGY	Engineering and research services	666,183.37
India	NATIONAL PRODUCTIVITY COUNCIL, NEW DELHI	Engineering and research services	37,157.01
India	NETWORK FOR ENTERPRISE ENHANCEMENT AND	Engineering and research services	3,399.56
India	NETWORK FOR ENTERPRISE ENHANCEMENT AND	Organizations and clubs	34,172.19
India	Nice Neotech Medical Systems Pvt.Ltd.	Medical equipment	41,099.15
India	NIELSEN (INDIA) PRIVATE LIMITED	Politics and civic affairs services	434,195.22
India	NIKHIL OFFSET NIKHIL OFFSET	Editorial, design, graphic services	54,506.26
India India		Transportation, storage, mail services	22,374.70
India	NTP INTERIORS	Building and maintenance services Management and admin services	132,500.09 74,250.00
India	PAAVANI REDDY PLANNER INDIA PRIVATE LIMITED	Engineering and research services	37,489.08
India	PRATHAM EDUCATION FOUNDATION	Management and admin services	95,427.42
India	PREMIER MEDICAL CORPORATION LTD	Medical equipment	245,292.50
India	PREMIER MEDICAL CORPORATION LTD	Transportation, storage, mail services	16,327.50
India	PRICEWATERHOUSECOOPERS INDIA PRIVATE LTD		87,280.00
India	PricewaterhouseCoopers Private Limited	Engineering and research services	41,265.18
India	PricewaterhouseCoopers Private Limited	Management and admin services	46,029.92
India	PUBLIC HEALTH FOUNDATION OF INDIA	Engineering and research services	33,567.06
India	PUNJAB STATE COUNCIL FOR SCIENCE & TECH.	Engineering and research services	45,588.45
India	QUEST ALLIANCE	Management and admin services	81,775.56
India	RAHUL PANDIT	Management and admin services	33,000.00
India	RAHUL PANDIT	Transportation, storage, mail services	2,500.00
India	RMSI PRIVATE LIMITED	Management and admin services	62,820.00
India	S.P.CHOPRA & CO.	Management and admin services	54,280.00
India	SAMAY	Published products	49,845.25
India	SARB & ASSOCIATES	Management and admin services	88,000.00
India	SATPAL&SONS	Building and maintenance services	65,584.80
India	SEWA BHARAT	Education and training services	39,461.58
India	SHARAD SINGH	Furniture	34,054.00
India	SHIPRA SURI	Management and admin services	39,233.33
India	SIEMENS LIMITED	Management and admin services	42,867.28
India	SIFY TECHNOLOGIES LIMITED	Travel, food and lodging	34,108.00
India	SKYMAP GLOBAL INDIA PVT. LTD.	Engineering and research services	40,155.13
India	SMITHSTREET CONSULTING	Management and admin services	31,728.11
India	SOCIETY FOR DEVELOPMENT ALTERNATIVES	Management and admin services	30,585.49
India	SOCIETY FOR TECH.AND ACTION FOR RURALAD.	Management and admin services	42,120.61
India	SOCIETY FOR TECH.AND ACTION FOR RURALAD.	Politics and civic affairs services	113,495.25
India	SOTC TRAVEL SERVICES PVT LTD	Transportation, storage, mail services	30,572.11
India	SOTC TRAVEL SERVICES PVT LTD	Travel, food and lodging	378.83
India	SRINIVASA RAO	Management and admin services	24,706.50
India	SRINIVASA RAO	Travel, food and lodging	11,700.00
India	STRATEGIC ALLIANCE MGMT SERVICES PVT LTD	Management and admin services	908,458.12
India	STRIDES SHASUN LIMITED	Management and admin services	445,450.00
India	STRIDES SHASUN LIMITED	Pharmaceuticals, contraceptives, vaccines	293,129.00
India	STUDENT PARTNERSHIP WORLDWIDE INDIA PROJ	Management and admin services	67,020.64
India	SUDIP CHAUDHURI	Management and admin services	32,500.00
India	SUNCRAFT ENERGY PRIVATE LIMITED	Engineering and research services	105,927.12
India	SUTRA CONSULTING PRIVATE LIMITED	Management and admin services	39,386.93
India	Tagros Chemicals India Ltd	Pharmaceuticals, contraceptives, vaccines	101,465.61
India	Tagros Chemicals India Ltd	Transportation, storage, mail services	1,972.94
India	TARU LEADING EDGE PVT LTD	Engineering and research services	87,836.25
India	TARU LEADING EDGE PVT LTD	Environmental services	39,421.23
India	TARU LEADING EDGE PVT LTD TEAM COMPLITERS PRIVATE LIMITED	Politics and civic affairs services	56,146.23
India	TEAM COMPUTERS PRIVATE LIMITED	IT and communications equipment	198,853.82
India India	TEAMLEASE EDUCATION FOUNDATION	Management and admin services	147,400.23 379,304,26
India	THE FORD FOUNDATION THE FORD FOUNDATION	Building and maintenance services Distribution equipment	379,304.26 65,540.34
India	THE FORD FOUNDATION THE INCLEN TRUST INTERNATIONAL	Distribution equipment Engineering and research services	419,161.66
India	THE LALIT NEW DELHI	Travel, food and lodging	34,516.15
India	TRIGYN TECHNOLOGIES LIMITED	Public sector related services	92,883.34
India	V.THIRUPPUGAZH	Management and admin services	67,000.00
India	VITAINUPPUGAZA VIKAS KANUNGO	Management and admin services Management and admin services	54,154.86
India	VIVEK RAWAL	Management and admin services	165,321.00
India	WASSAN FOUNDATION	Politics and civic affairs services	32,177.83
India	Wipro GE Healthcare Pvt.Ltd.	Medical equipment	50,469.87
India	XEAM VENTURES PVT. LTD	Management and admin services	1,441,887.56
India	ZONES CORPORATE SOLUTIONS PVT. LTD.	IT and communications equipment	86,098.61
Indonesia	ALLIUM HOTEL BATAM	Education and training services	30,016.60
Indonesia	ALPHASAINS DINAMIKA. PT	Laboratory and testing equipment	44,556.97
Indonesia	BALAI BESAR BAHAN DAN BARANG TEKNIK	Engineering and research services	120,413.20
Indonesia	BALAI PENDIDIKAN DAN PELATIHAN KEHUTANAN	Education and training services	138,001.05
Indonesia	BALAI TEKNOLOGI POLIMER-BPPT	Engineering and research services	35,908.11
		5 5	13,000



Location of supplier UNDP continued	Supplier name	Category description	PO value (USD)
Indonesia	BAYU BUANA TBK, PT	Education and training services	383,921.84
Indonesia	BAYU BUANA TBK, PT	Transportation, storage, mail services	264.93
Indonesia	BAYU BUANA TBK, PT	Travel, food and lodging	103,581.01
Indonesia	BUMI DAYA PLAZA, PT	Management and admin services	164,960.83
Indonesia	CCROM-SEAP	Management and admin services	33,030.00
Indonesia	CENTER FOR CLIMATE RISK & OPPORTUNITY	Education and training services	335,721.83
Indonesia	CITYNEON PRIMA MANDIRI, PT	Travel, food and lodging	41,239.60
Indonesia	CLIMATE POLICY INITIATIVE	Environmental services	56,210.00
Indonesia	COURTYARD BY MARRIOTT BALI, NUSA DUA	Education and training services	82,645.97
Indonesia	DAMIA TIGA INDONESIA, PT	Travel, food and lodging	45,835.66
Indonesia	DAYA DIMENSI INDONESIA, PT	Management and admin services	33,119.89
Indonesia	DWI CIPTA PRATAMA,PT	Industrial manufacturing services	3,269.64
Indonesia	DWI CIPTA PRATAMA,PT	Management and admin services	909.92
Indonesia	DWI CIPTA PRATAMA,PT	Medical equipment	6,687.90
Indonesia	DWI CIPTA PRATAMA,PT	Security and safety equipment	139,071.13
Indonesia	FACULTY OF MATHEMATICS AND NATURAL SCIEN	Engineering and research services	30,189.25
Indonesia	FAKULTAS TEKNIK - UNTIRTA	Engineering and research services	65,581.18
Indonesia	FAKULTAS TEKNIK UNIVERSITAS SURABAYA.	Engineering and research services	34,355.30
Indonesia	FORUM HARIMAUKITA	Education and training services	134,325.85
Indonesia	G4S SECURITY SERVICES PT	Public order and security services	157,013.48
Indonesia	GRAHA SIDANG PRATAMA PT (JCC)	Education and training services	136,295.80
Indonesia	GRAHA SIDANG PRATAMA PT (JCC)	Engineering and research services	3,650.17
Indonesia	Hillman Benjamin Todd	Management and admin services	44,998.00
Indonesia	HOTEL BOROBUDUR (IDR ACCOUNT)	Education and training services	76,210.79
Indonesia	IBNU SOFIAN	Management and admin services	32,031.82
Indonesia	JOSE MIGUEL RUIZ VERONA	Management and admin services	33,746.00
Indonesia Indonesia	JW MARRIOTT MEDAN	Education and training services	38,517.33
	KARYAGUNA TIRTA MANDIRI, PT	Distribution equipment	11,685.24
Indonesia Indonesia	KARYAGUNA TIRTA MANDIRI, PT KARYAGUNA TIRTA MANDIRI, PT	Industrial manufacturing services Management and admin services	19,216.55 12,511.37
Indonesia	KARYAGUNA TIRTA MANDIRI, PT	Tools and general machinery	4,421.44
Indonesia	·	Engineering and research services	41,628.13
Indonesia	LANDMEGA TEKINDO PT	Electrical systems components	867.25
Indonesia	LANDMEGA TEKINDO PT	Engineering and research services	1,927.23
Indonesia	LANDMEGA TEKINDO PT	IT and communications equipment	41,385.28
Indonesia	LEMBAGA PENILITIAN UIR	Environmental services	31,142.41
Indonesia	LPPM-ITS	Engineering and research services	37,928.14
Indonesia	MANDARIN ORIENTAL HOTEL	Travel, food and lodging	47,086.35
Indonesia	MENARA THAMRIN, PT	Management and admin services	1,094,671.42
Indonesia	NURINA WIDAGDO	Management and admin services	158,640.00
Indonesia	PERKUMPULAN KELUARGA BERENCANA INDONESIA	•	48,565.10
Indonesia	PT PURA BARUTAMA	Office equipment	88,791.01
Indonesia	PT PURA BARUTAMA	Paper materials and products	783,125.00
Indonesia	PT PURA BARUTAMA	Transportation, storage, mail services	6,500.00
Indonesia	PT. MULTI TARUNA SEJATI	Travel, food and lodging	32,659.32
Indonesia	PUSDIKLAT SDM KEMENTERIAN LHK	Education and training services	117,478.70
Indonesia	RIFKA ANNISA	Education and training services	151,127.90
Indonesia	RUANG ASRI UNTUKMU, PT (RAUM)	Management and admin services	49,513.01
Indonesia	Sejahtera Alam Property PT	Management and admin services	182,289.25
Indonesia	SHERATON MUSTIKA YOGYAKARTA	Education and training services	39,485.88
Indonesia	SINERGY MEDIA KREASI, PT	Education and training services	32,293.42
Indonesia	SMAILING TOURS & TRAVEL SERVICE PT	Education and training services	28,877.43
Indonesia	SMAILING TOURS & TRAVEL SERVICE PT	Travel, food and lodging	16,032.63
Indonesia	SURVEYOR INDONESIA, PT	Public order and security services	67,928.65
Indonesia	SUSTAINABILITY AND RESILIENCE, PT	Engineering and research services	44,516.00
Indonesia	SWISS BEL HOTEL AMBON	Education and training services	33,002.27
Indonesia	ZOOLOGICAL SOCIETY OF LONDON (ZSL)	Education and training services	1,048,608.00
Iran (Islamic Republic of)	Afraye Sabz	Healthcare services	31,216.78
Iran (Islamic Republic of)	Anjoman Hemayat az Zendanian Markaz	Healthcare services	384,611.79
Iran (Islamic Republic of)	Arta Bafekr	Management and admin services	34,555.96
Iran (Islamic Republic of)	AryakeshtMalkan(DFakour,SadeghKMoghadam)	Education and training services	31,863.85
Iran (Islamic Republic of)	Diesel Saz Co.	Power generation machinery	36,603.01
Iran (Islamic Republic of)	Diesel Saz Co.	Transportation, storage, mail services	3,719.89
Iran (Islamic Republic of)	Kazem Satari Tezeh Shahri	Education and training services	30,480.92
Iran (Islamic Republic of)	Life Board Parseh Company	IT and communications equipment	42,028.13
Iran (Islamic Republic of)	Novin Gostar Mahabad co.(Ghahraman Abdi)	Education and training services	32,400.09
Iran (Islamic Republic of)	PARSIAN KOHAN NIROO PARSIAN KOHAN NIROO	Building and maintenance services	7,688.90 4,616.39
Iran (Islamic Republic of) Iran (Islamic Republic of)	PARSIAN KOHAN NIROO	Engineering and research services	112,593.61
Iran (Islamic Republic of)	Razi Teb Clinic (Hooman Narenjiha)	Public order and security services Healthcare services	38,095.87
Iran (Islamic Republic of)	Sazman Nezam Mohandesi East Azarbayejan	Education and training services	33,519.92
Iran (Islamic Republic of)	Shafa Sorang Co.	Medical equipment	46,498.74
Iran (Islamic Republic of)	Shafa Sorang Co.	Transportation, storage, mail services	743.01
Iran (Islamic Republic of)	Shahid Ghazi Co.	Medical equipment	51,806.51
Iran (Islamic Republic of)	Shahid Ghazi Co.	Transportation, storage, mail services	581.49
Iran (Islamic Republic of)	Tose-eh Afarinan Farda Company	Transportation, storage, mail services Travel, food and lodging	40,188.42
Iraq	Abbas Naji Balasem	Management and admin services	56,347.00
Iraq	Abd Alrazaq Alkhirbit Company for Gen	Building and maintenance services	385,000.00
Iraq	ABDULKHALEK SADAM MEFTAN	Management and admin services	552,500.00
Iraq	Abeer Al Shamal Company for Construction	Building and maintenance services	48,800.00
Iraq	Abeer Al Shamal Company for Construction	Farming, fishing, forestry services	1,099,200.00
Iraq	Academy of Emergency Medicine	Politics and civic affairs services	325,000.00
Iraq	ACF INTERNATIONAL	Politics and civic affairs services	500,000.00
Iraq	ADVANCED SCIENTIFIC COMPANY	Laboratory and testing equipment	39,000.00
		• • •	



Location of supplier UNDP continued	Supplier name	Category description	PO value (USD)
Iraq	AFQ-MENA ENGINEERING CONTRACTING	Building and maintenance services	184,795.00
Iraq	AGREEN COMPANY	Politics and civic affairs services	123,034.00
Iraq	Ain Alsayad for General Contract LTD	Building and maintenance services	661,725.00
Iraq	Ajnhat Alrames	Building and maintenance services	559,841.00
Iraq	Aksa Kablo San Ve Tic LTD STI	Power generation machinery	60,930.00
Iraq	Al-ateed Co. for general contracting	Building and maintenance services	999,100.00
Iraq	AL-BARQAA COMPANY	Building and maintenance services	591,545.00
Iraq	AL-BARQAA COMPANY	Engineering and research services	465,895.00
Iraq	Al-Ghalib Co. for Commercial Agencies	Distribution equipment	357,328.00
Iraq	Al-Ghalib Co. for Commercial Agencies	Engineering and research services	61,200.00
Iraq	Al-Sald Company for General Contracts	Building and maintenance services	676,798.00
Iraq	AL-Ula for Engineering	Electronic components	22,219.87
Iraq	AL-Ula for Engineering	Engineering and research services	32,134.50
Iraq	AL-Ula for Engineering	Power generation machinery	931,432.00
Iraq	Al Etaq for General Contracting company	Building and maintenance services	116,060.00
Iraq	AL FOAD Co.	Building and maintenance services	282,390.00
Iraq	Al Handal International for General Trad	Power generation machinery	1,171,600.00
Iraq	Al Nawaer Company for General Contract	Public sector related services	2,211,000.00
Iraq	Al Nawaer Company for General Contract	Transportation, storage, mail services	6,000.00
Iraq	Alaotaar Alftheah	Building and maintenance services	1,236,090.00
Iraq	Alaotaar Alftheah	Engineering and research services	538,718.00
Iraq	Albaraka International Co. for General C	Engineering and research services	281,120.00
Iraq	Albaraka International Co. for General C	Transportation, storage, mail services	217,200.00
Iraq	Albir Company for General Contracting	Building and maintenance services	142,170.00
Iraq	Alfityan company for contracting LTD	Building and maintenance services	222,123.00
Iraq	alkhatab almutahida	Building and maintenance services	265,341.00
Iraq	ALTORATH AI-IRAQI COMPANY	Building and maintenance services	1,940,681.00
Iraq	Alturath Al-areeq	Building and maintenance services	519,490.00
Iraq	ANN J. WARD	Management and admin services	42,180.00
Iraq	ANN J. WARD	Travel, food and lodging	193.00
Iraq	Ard Al-Takarub for General Contracting	Building and maintenance services	303,872.00
Iraq	Ardh albashaair Almotahida Co.	Building and maintenance services	487,680.00
Iraq	Ardh AlMakka Company-RoyalTulipAlrasheed	Management and admin services	3,429,723.31
Iraq	Ardh AlMakka Company-RoyalTulipAlrasheed	Public order and security services	43,752.00
Iraq	Asawer Al-Iraq Co.	Building and maintenance services	721,185.00
Iraq	Aween Company	Public sector related services	1,439,500.00
Iraq	Barakat AlTasneem General Contracting	Building and maintenance services	150,890.00
Iraq	Belad Al Naser For General Trade and Con	Building and maintenance services	56,115.00
Iraq	Canadian Aid Organization For Iraqi So.	Building and maintenance services	379,760.00
Iraq	Canadian Aid Organization For Iraqi So.	Engineering and research services	372,513.00
Iraq	Chamber of Commerce and Industry Erbil	Politics and civic affairs services	375,000.00
Iraq	Control Risks Group Limited	Management and admin services	30,000.00
Iraq	Dana Sirwan Jamil Ahmed	Management and admin services	32,250.00
Iraq	Danish Refugee Council	Politics and civic affairs services	768,000.00
Iraq	David Sossu	Management and admin services	81,188.00
Iraq	Earthalburhan company	Building and maintenance services	37,940.00
Iraq	Earthalburhan company	Engineering and research services	203,041.00
Iraq	FRENCH RED CROSS	Politics and civic affairs services	799,000.00
Iraq	GOLDEN SKY LINKS CO FOR INTERNET	Engineering and research services	30,240.00
Iraq	GULF SHIELD COMPANY FOR SECURITY SERVICE	Public order and security services	172.161.00
	Harun Group	Building and maintenance services	38,374.00
Iraq			
Iraq	Hassan Al Kazzaz	Management and admin services	41,550.00
Iraq	International Relief & Development	Politics and civic affairs services	625,623.00
Iraq	Investore Solution	Domestic appliances and electronics	31,488.00
Iraq	IRAQI AL-AMAL ASSOCIATION	Politics and civic affairs services	716,504.48
Iraq	Jiyan Tourism Limited Company	Management and admin services	37,000.00
Iraq	JWANI SHAAR COMPANY	Building and maintenance services	97,850.00
Iraq	JWANI SHAAR COMPANY	Distribution equipment	6,770.00
Iraq	JWANI SHAAR COMPANY	Domestic appliances and electronics	105.00
Iraq	JWANI SHAAR COMPANY	Electronic components	675.00
Iraq	JWANI SHAAR COMPANY	Engineering and research services	136,817.00
Iraq	JWANI SHAAR COMPANY	Furniture	24,765.00
Iraq	JWANI SHAAR COMPANY	Healthcare services	400.00
Iraq	JWANI SHAAR COMPANY	Structures, construction components	2,630.00
Iraq	KAF AL-NAMER COMPANY	IT and communications equipment	31,000.00
Iraq	Kahy Company	Furniture	9,048.00
Iraq	Kahy Company	IT and communications equipment	11,640.00
Iraq	Kahy Company	Power generation machinery	13,630.00
Iraq	Kahy Company	Printing, photo and AV equipment	840.00
Iraq	Khalid Nabris	Management and admin services	34,431.40
Iraq	Kurani Ankawa Multi Purpose Center	Politics and civic affairs services	64,950.00
Iraq	Masar Al Abraj	Building and maintenance services	2,670,000.00
Iraq	Masar Al Abraj	Engineering and research services	638,710.00
Iraq	MAZI LAND COMPANY FOR CONSTRUCTION	Management and admin services	42,000.00
Iraq	MM. Tamer Levant LTD	Medical equipment	71,990.00
Iraq	Mohammed Jamil Abozaid	Engineering and research services	55,330.00
Iraq	Nadheer Abood Fazaa	Management and admin services	47,810.00
Iraq	Nahreen Ahmed	Management and admin services	48,947.00
Iraq	Nasem Al-Nakhell	Building and maintenance services	2,118,090.00
Iraq	New Vision Company for Computer and	Engineering and research services	261,100.00
Iraq	Norel Developmental Organization	Management and admin services	45,390.00
Iraq	OXFAM GB	Politics and civic affairs services	3,672,371.14
Iraq	Power Men Company	Public sector related services	198,794.00
Iraq	Raad Jasem Mohammed Hasan	Management and admin services	31,500.00
		-	



Location of supplier UNDP continued	Supplier name	Category description	PO value (USD)
Iraq	RAAD KHAMMAT QASAR	Management and admin services	31,500.00
Iraq	Rafeef Alkhairat for general trading	Building and maintenance services	953,185.00
Iraq	Rawat Al Diyar	Distribution equipment	11,000.00
Iraq	Rawat Al Diyar	Public sector related services	25,600.00
Iraq	SALAHALDEEN CO. FOR GEN. CONT	Building and maintenance services	1,599,125.00
Iraq	Sagar Al Fahal Company	Politics and civic affairs services	998,270.00
Iraq	SARA ELIASI	Management and admin services	137,951.20
Iraq	SAS Automotive Services	Motor vehicles and parts	256,500.00
Iraq	SAS Automotive Services	Public order and security services	46,431.65
Iraq	SAS Automotive Services	Transportation, storage, mail services	173,469.76
Iraq	SHAMS AL-HUMAM CO.	Building and maintenance services	796,250.00
Iraq	SHAMS AL-HUMAM CO.	Engineering and research services	396,450.00
Iraq	SHAMS AL-HUMAM CO.	Mining and well drilling equipment	190,000.00
Iraq	STEP NGO	Education and training services	62,528.00
Iraq	Toor Seena General Contracting Co. Ltd.	Building and maintenance services	292,534.00
Iraq	Ummet Al Salam Co.	Building and maintenance services	575,250.00
Iraq	WADI AL ZAITOON COMPANY	Medical equipment	100,650.00
Iraq	WADI AL ZAITOON COMPANY	Motor vehicles and parts	232,500.00
Iraq	Wadi AlBarari Company	Public sector related services	385,986.00
Iraq	WHITEHAND GROUP LLC	Building and maintenance services	646,329.00
Iraq	Wihdat Al-Iraq Company		210,159.00
·	ZAKHO SMALL VILLAGES PROJECTS	Building and maintenance services	932,412.00
Iraq	Zinat Sinjar	Politics and civic affairs services	
Iraq	Alere International Limited	Building and maintenance services	165,718.00
Ireland		IT and communications equipment	500.00
Ireland	Alere International Limited	Management and admin services	243,044.10
Ireland	Alere International Limited	Medical equipment	8,441,520.36
Ireland	Alere International Limited	Pharmaceuticals, contraceptives, vaccines	733,653.26
Ireland	Alere International Limited	Transportation, storage, mail services	229,774.93
Ireland	BioMarin International Limited	Pharmaceuticals, contraceptives, vaccines	143,694.90
Ireland	Joseph Feeney	Management and admin services	30,655.00
Ireland	KEITH AND BRENDA MURRAY	Management and admin services	99,970.00
Ireland	SEXTON, GERARD	Management and admin services	95,700.00
Ireland	Shire Pharmaceuticals Ireland Ltd	Pharmaceuticals, contraceptives, vaccines	3,899,420.00
Ireland	Shire Pharmaceuticals Ireland Ltd	Transportation, storage, mail services	17,000.00
Ireland	STEPHEN ANTHONY LISTON	Management and admin services	40,909.00
Ireland	Trinity Biotech PLC	Medical equipment	50,449.81
Israel	Alere International Limited	Laboratory and testing equipment	200.00
Israel	Alere International Limited	Medical equipment	61,020.00
Israel	Alere International Limited	Transportation, storage, mail services	2,000.00
Israel	Alere Orgenics LTD	Medical equipment	925,400.00
Israel	ALMO PETRA (KIA AGENCY)	Motor vehicles and parts	87,799.42
Israel	ALMO PETRA (KIA AGENCY)	Transportation, storage, mail services	30,571.73
Israel	ARIEL M. EZRAHI	Management and admin services	158,400.00
Israel	AUDIO VISUAL CONTROL SOLUTIONS	Domestic appliances and electronics	43,581.00
Israel	AUDIO VISUAL CONTROL SOLUTIONS	IT and communications equipment	1,415.00
Israel	AYMAN SALAH EDDIN MOHAMMAD TIRHI	Management and admin services	73,920.00
Israel	BARAK GREENAPPLE	Management and admin services	81,000.00
Israel	CASPI CUSTOMS AGENTS & INT FORWARDING LT	Transportation, storage, mail services	42,695.46
Israel	COMPUTER MEDIA CENTER	Electrical systems components	5,061.46
Israel	COMPUTER MEDIA CENTER	Engineering and research services	12,927.00
Israel	COMPUTER MEDIA CENTER	IT and communications equipment	83,421.00
Israel	COMPUTER MEDIA CENTER	Printing, photo and AV equipment	4,950.00
Israel	COMPUTER MEDIA CENTER	Public order and security services	8,275.00
Israel	EITHAR INSURANCE AGENCY(2010) CO.LTD	Financial and insurance services	30,402.09
Israel	JERUSALEM DESIGN CENTER	Engineering and research services	254,926.00
Israel	JERUSALEM DISTRICT ELECTRICITY CO	Engineering and research services	55,364.44
Israel	Julie Pudlowski Consulting	Editorial, design, graphic services	34,350.00
Israel	Julie Pudlowski Consulting	Politics and civic affairs services	10,000.00
Israel	Julie Pudlowski Consulting	Public sector related services	45,000.00
Israel	KHALED ABDIL RAZAK AL KALOTI	Management and admin services	81,250.00
Israel	LADM AGENCIES LTD	Public order and security services	145,320.00
Israel	Max Security Solutions LTD	Public order and security services	35,000.00
Israel	MAYA LORCH KORNBERG	Management and admin services	35,000.00
Israel	MER Security and Communication Systems L	Financial and insurance services	34.00
Israel	MER Security and Communication Systems L	Sports and recreational equipment	37,804.00
Israel	MER Security and Communication Systems L		958.00
		Transportation, storage, mail services	
Israel Israel	MIRNA GEORGE IBRAHIM MARDINI	Management and admin services	68,200.00
	NAYROUZ IBRAHIM MOHAMMAD KHATER	Management and admin services	79,200.00
Israel	OLD CITY BROTHERS LTD.	Engineering and research services	400,000.00
Israel	Orad Control Solutions LTD	Security and safety equipment	258,183.76
Israel	RANAN IBRAHIM RAFAT MUTHAFFAR	Management and admin services	105,000.00
Israel	SAMER KALOTI	Management and admin services	243,750.00
Israel	SB HANDLING SOLUTIONS Ltd	Medical equipment	83,850.00
Israel	SB HANDLING SOLUTIONS Ltd	Transportation, storage, mail services	17,400.00
Israel	SIAN CATHERINE EVANS	Management and admin services	43,448.35
Israel	STANDARD DIAGNOSTICS INC.	Pharmaceuticals, contraceptives, vaccines	109,023.75
Israel	STANDARD DIAGNOSTICS INC.	Transportation, storage, mail services	20,573.00
Israel	TMNG LTD - TAHAL GROUP BV	Farming, fishing, forestry services	90,247.00
Israel	VICKY ANN DILLON	Management and admin services	31,500.00
Italy	ALMAVIVA SpA	Engineering and research services	78,316.44
Italy	Andrea Agostinucci	Management and admin services	83,600.00
Italy	ANDREA ENRICO ALDO MANGIAGALLI	Management and admin services	152,880.00
Italy	BARBARA ORLANDINI	Management and admin services	36,745.00
Italy	CARLO LUPI	Management and admin services	38,500.00



Location of supplier UNDP continued	Supplier name	Category description	PO value (USD)
Italy	COELMO SPA	Power generation machinery	55,606.13
Italy	COSTANZA LUCANGELI	Printing, photo and AV equipment	36,000.00
Italy	EMILIO BUGLI INNOCENTI	Electronic components	81,740.00
Italy	EMILIO BUGLI INNOCENTI	Management and admin services	185,900.00
Italy Italy	Federica Dispenza FERRARI FLORENCE ALBERTA	Management and admin services Management and admin services	34,200.00 31,314.28
Italy	FERRARI FLORENCE ALBERTA	Transportation, storage, mail services	2,750.00
Italy	FERRARI FLORENCE ALBERTA	Travel, food and lodging	9,459.00
Italy	Food and Agriculture Organization of the	Education and training services	55,340.00
Italy	FORMEC SRL	Building and construction machinery	221,657.50
Italy	FRANCESCO LEOPOLDO RINDI	Management and admin services	131,349.56
Italy	Giuseppe H. MATTRAVERS MESSANA	Management and admin services	34,800.00
Italy	IDROFOGLIA SRL	Farming, fishing equipment	4,208,182.82
Italy	IDROFOGLIA SRL	Management and admin services	35,418.09
Italy	IDROFOGLIA SRL	Transportation, storage, mail services	70,106.62
Italy Italy	InternationalDevelopmentLaw Organization IRD ENGINEERING S.R.L.	Education and training services Engineering and research services	374,511.00 60,400.00
Italy	Jeffrey Bernard TSCHIRLEY	Management and admin services	52,500.00
Italy	Jeffrey Bernard TSCHIRLEY	Transportation, storage, mail services	2,000.00
Italy	Khan Nasrin	Management and admin services	91,650.00
Italy	Khan Nasrin	Politics and civic affairs services	400.00
Italy	Khan Nasrin	Public sector related services	310.00
Italy	Khan Nasrin	Transportation, storage, mail services	3,000.00
Italy	Khan Nasrin	Travel, food and lodging	42,280.00
Italy	Laura Ferretti	Management and admin services	30,562.47
Italy	Laura Ferretti	Transportation, storage, mail services	14,671.53
Italy	LAURA GAGLIARDONE	Management and admin services	35,750.00
Italy	Luongo.Patrizia	Management and admin services	50,941.00
Italy	MENGESHA, Yohannes	Management and admin services	35,900.00
Italy Italy	MENGESHA, Yohannes NESA S.R.L.	Travel, food and lodging IT and communications equipment	20,464.00 70,826.09
Italy	NESA S.R.L.	Transportation, storage, mail services	3,871.00
Italy	NEW TRONIC SRL	Power generation machinery	57,602.82
Italy	ODIA GODFREY AROPET	Travel, food and lodging	37,800.00
Italy	RETIFICIO PADANO SRL	Management and admin services	74,382.82
Italy	S.T. Macchine SPA	Engineering and research services	182,426.31
Italy	S.T. Macchine SPA	Industrial manufacturing machinery	487,414.98
Italy	S.T. Macchine SPA	Material handling machinery	97,108.84
Italy	SEA MARCONI TECHNOLOGIES SAS	Engineering and research services	401,120.81
Italy	SIAP+MICROS S.R.L.	Engineering and research services	22,296.54
Italy	SIAP+MICROS S.R.L.	IT and communications equipment	137,012.26
Italy	SIAP+MICROS S.R.L.	Tools and general machinery	6,243.03
Italy	STAINO SARA	Management and admin services	50,000.00
Italy Italy	STEGET S.R.L. UN World Food Programme	Engineering and research services Management and admin services	149,000.00 119,946.81
Italy	UNITED NATIONS SYSTEM STAFF COLLEGE	Education and training services	184,500.00
Italy	UNOG GENERAL FUND	Travel, food and lodging	33,000.00
Italy	VENEFIR s.r.l.	Financial and insurance services	350.00
Italy	VENEFIR s.r.l.	Furniture	16,359.84
Italy	VENEFIR s.r.l.	Transportation, storage, mail services	15,500.00
Italy	VIRGINIA ARNECHI	Management and admin services	84,000.00
Italy	WORLD FOOD PROGRAMME	Management and admin services	69,721.22
Jamaica	HILTON ROSEHALL RESORT & SPA	Travel, food and lodging	52,013.52
Jamaica	UNIVERSITY OF THE WEST INDIES	Travel, food and lodging	60,000.00
Japan	Ai Ohara	Management and admin services	47,948.86
Japan	CONVENTION LINKAGE INC. DELOITTE TOHMATSU FINANCIAL ADVISORY LLC	Travel, food and lodging	40,119.60 98,300.00
Japan Japan	INTER GROUP CORP	Management and admin services Editorial, design, graphic services	39,212.72
Japan	J. GERBER & CO., (JAPAN) LTD.	Motor vehicles and parts	36,233.69
Japan	J. GERBER & CO., (JAPAN) LTD.	Transportation, storage, mail services	4,495.38
Japan	Japan International Coorperation System	Management and admin services	490,977.16
Japan	KEIKO TSUJI	Management and admin services	266,208.00
Japan	Kyoko Tokuda	Management and admin services	75,696.00
Japan	Mitsubishi Fuso Trucks and Bus	Transportation, storage, mail services	5,904,788.00
Japan	MITSUBISHI HITACHI POWER SYSTEMS	Power generation machinery	8,610,899.00
Japan	MITSUBISHI HITACHI POWER SYSTEMS	Transportation, storage, mail services	103,449.00
Japan	Nikkei Business Publications, Inc.	Editorial, design, graphic services	43,868.20
Japan	NISSAN TRADING CO. LTD	Motor vehicles and parts	62,331.03
Japan	NISSAN TRADING CO., LTD.	Motor vehicles and parts	526,995.00
Japan Japan	SHIN-EL INTERNATIONAL CO., LTD. TMLINK CO., LTD.	Power generation machinery Management and admin services	39,624.00 139,872.00
Japan	Tomomi Ishida	Management and admin services Management and admin services	66,990.00
Japan	TOYOTA MOTOR CORPORATION	Management and admin services	44,057.12
Japan	TOYOTA MOTOR CORPORATION	Motor vehicles and parts	398,132.63
Japan	TOYOTA MOTOR CORPORATION	Transportation, storage, mail services	29,102.49
Japan	UNITED NATIONS UNIVERSITY	Building and maintenance services	8,573.72
Japan	UNITED NATIONS UNIVERSITY	Management and admin services	140,765.82
Japan	UNITED NATIONS UNIVERSITY	Public sector related services	3,546.88
Japan	Yasuhito Murakami	Management and admin services	118,076.00
Jordan	ABDEL BASET ABDALLAH ATHAMNEH	Management and admin services	30,000.00
Jordan	AL- MAJMOU'A LIL-ISTISHARAT AL-TASWEEQIA	Education and training services	30,734.47
Jordan	AL-EQAB FOR CARS	Motor vehicles and parts	49,500.00
Jordan	AL-Munshed Trade Co.	Financial and insurance services	496,860.00
Jordan	AL QUDS EDUCATION TRAINING & CONSULTANCY	Education and training services	550,485.50



Location of supplier UNDP continued	Supplier name	Category description	PO value (USD)
Jordan	Al Wisam Management Consulting Ltd	Politics and civic affairs services	92,714.00
Jordan	AlWasita for Support Services	Building and maintenance services	33,368.63
Jordan	AMJAD AND MAJDI SALAMEH COMPANY	Public sector related services	45,084.75
Jordan	Amman Marriott Hotel	Education and training services	59,802.40
Jordan	AMMAR MAHMOUD AHMAD ABU DRAIS	Management and admin services	91,891.00
Jordan	AOUS ABDELFATTAH ABDULLAH ALQUTAISHAT	Management and admin services	43,952.18
Jordan	Basma Al-Tayar	Management and admin services	65,943.00
Jordan	BUSINESS DEVELOPMENT PROJECT CENTER	Education and training services	1,240,343.46
Jordan	CONSOLIDATED CONSULTANTS	Environmental services	37,962.00
Jordan	DAR AL-OMRAN INFRASTRUCTURE & ENVIRONMEN	Environmental services	104,276.20
Jordan	EMAD KAMEL MOHAMMED ALKARABLIEH	Management and admin services	36,000.00
Jordan	ENGICON	Environmental services	89,220.00
Jordan	Engicon-Al Mustashar Lil Handasa Company	Building and maintenance services	400,500.00
Jordan	Engicon-Al Mustashar Lil Handasa Company	Engineering and research services	70,200.00
Jordan	ESTIDAMA FOR ENVIRONMENT	Management and admin services	41,086.90
Jordan	EVRARD KOUADIO	Management and admin services	170,417.50
Jordan	G4S SECURE SOLUTIONS INT.	Public order and security services	105,169.44
Jordan	Ghazwan Faisal AbdulGhafoor	·	
		Management and admin services	81,668.00
Jordan	Infinity Construction Contracting Compan	Education and training services	39,600.00
Jordan	Infinity Construction Contracting Compan	Management and admin services	692,062.75
Jordan	Intercontinental Hotel Jordan	Travel, food and lodging	66,419.58
Jordan	ISSA JARARD TARAWNEH AND PARTNER COMPANY		2,813,598.00
Jordan	JORDAN BIVER FOUNDATION	Education and training services	102,058.00
Jordan	JORDAN RIVER FOUNDATION	Education and training services	391,073.00
Jordan	KAWAR ENERGY CO.	Public sector related services	89,292.00
Jordan	KHALID W. AL-WAZANI	Management and admin services	30,000.00
Jordan	Kuehne & Nagel Jordan Ltd. Co.	Transportation, storage, mail services	32,657.00
Jordan	LE MERIDIEN AMMAN HOTEL	Travel, food and lodging	149,046.70
Jordan	Lubna Ali Hussein AL-Nuaimi	Management and admin services	31,082.08
Jordan	MDS ARABIA LTD	Motor vehicles and parts	363,157.00
Jordan	MIDDLE EAST MARKETING & RESEARCH CONSULT	Education and training services	111,121.47
Jordan	MIDDLE EAST MARKETING & RESEARCH CONSULT	Engineering and research services	57,769.77
Jordan	MIGRATE BUSINESS SERVICE	Education and training services	592,959.65
Jordan	Mohammed Yasin Abed Attun	Management and admin services	44,631.00
Jordan	MOHD MUSTAFA MOHD KHASAWNEH	Management and admin services	42,000.00
Jordan	MUIN AFIF YOUSEF EL KHOURY	Management and admin services	45,000.00
Jordan	Nahil Mohammad Alami	Management and admin services	338,983.05
Jordan	NOORA KHALED MOUSA EL-WER	Management and admin services	44,420.89
Jordan	NOUR MOUHAMED SHAHER ABDALLAH AL EMAM	Management and admin services	38,347.46
Jordan	PLAZA HOLIDAYS	Editorial, design, graphic services	88,291.30
Jordan	PLAZA HOLIDAYS	Education and training services	49,419.68
Jordan	PLAZA HOLIDAYS	IT and communications equipment	210.00
Jordan	PLAZA HOLIDAYS	Motor vehicles and parts	9,914.00
Jordan	PLAZA HOLIDAYS	Politics and civic affairs services	1,400.00
Jordan	PLAZA HOLIDAYS	Printing, photo and AV equipment	1,050.00
Jordan	PLAZA HOLIDAYS	Transportation, storage, mail services	249,604.66
Jordan	PLAZA HOLIDAYS	Travel, food and lodging	1,776,956.65
Jordan	PRINCESS TAGHRID INSTITUTE DEVELOPMENT	Education and training services	305,710.00
Jordan	RAGHDA ALBERT BUTROS	Management and admin services	55,550.00
Jordan	Rana Hani Al Taher	Management and admin services	68,696.00
Jordan	Rania Tarazi	Management and admin services	47,000.00
Jordan	RBK FOR TRAINING	Education and training services	179,610.00
Jordan	ROYAL SCIENTIFIC SOCIETY	Engineering and research services	3,145.92
Jordan	ROYAL SCIENTIFIC SOCIETY	Environmental services	31,808.78
Jordan	SAMI HASHEM MAHMUD EL-HOURANI	Management and admin services	45,169.50
Jordan	Samir Salim Mohammed Raouf	Management and admin services	72,972.00
Jordan	SAMMAN & CO (BDO Jordan)	Education and training services	102,000.00
Jordan	SEAGULL TECHNOLOGY	Public sector related services	156,549.44
Jordan	Shakhshir Rent A Car - Hertz	Transportation, storage, mail services	35,593.24
Jordan	SPACE SAVER INTL	Material handling machinery	97,457.63
Jordan	STARS ORBIT CONSULTANTS AND MANAGEMENT	Engineering and research services	336.00
Jordan	STARS ORBIT CONSULTANTS AND MANAGEMENT	Financial and insurance services	3,220.00
Jordan	STARS ORBIT CONSULTANTS AND MANAGEMENT	Furniture	71,650.00
Jordan	STARS ORBIT CONSULTANTS AND MANAGEMENT	Management and admin services	529,486.70
Jordan	STARS ORBIT CONSULTANTS AND MANAGEMENT	Paper materials and products	8,360.00
Jordan	STARS ORBIT CONSULTANTS AND MANAGEMENT	Public sector related services	9,444.00
Jordan	STARS ORBIT CONSULTANTS AND MANAGEMENT	Transportation, storage, mail services	25,478.00
Jordan	STARS ORBIT CONSULTANTS AND MANAGEMENT	Travel, food and lodging	141,120.00
Jordan	Stars Orbit Consultants and Managment De	Editorial, design, graphic services	11,924.00
Jordan	Stars Orbit Consultants and Managment De	Education and training services	27,257.00
Jordan	Stars Orbit Consultants and Managment De	Engineering and research services	84,892.92
Jordan	Stars Orbit Consultants and Managment De Stars Orbit Consultants and Managment De	Management and admin services	954,853.70
Jordan	Stars Orbit Consultants and Managment De Stars Orbit Consultants and Managment De	Politics and civic affairs services	100,000.00
Jordan Jordan	Stars Orbit Consultants and Managment De Stars Orbit Consultants and Managment De		49,406.00
	•	Transportation, storage, mail services	
Jordan	Stars Orbit Consultants and Managment De	Travel, food and lodging	1,115,362.52
Jordan	THE WORLD ISLAMIC SCIENCE & EDUCATION UN	Education and training services	50,423.73
Jordan	THE WORLD ISLAMIC SCIENCE & EDUCATION UN	Management and admin services	33,615.82
Jordan	Virginia M. Martinez	Management and admin services	33,229.00
Jordan	WIDAD KHALED MOHAMMAD QUTAISHAT	Management and admin services	45,169.50
Jordan	YASAR ABDALLAH SALAMEH AL QATARNEH	Management and admin services	45,000.00
Kazakhstan	"Dolce" LLP	Medical equipment	43,539.23
Kazakhstan	"Golden Information Technologies" LTD	Environmental services	34,305.22
Kazakhstan	"Human Health Institute" PA	Environmental services	40,212.68
Kazakhstan	"Ost-Farm" LLP	Environmental services	290,000.00



Location of supplier UNDP continued	Supplier name	Category description	PO value (USD)
Kazakhstan	"Satory KZ" LLP	Environmental services	125,950.00
Kazakhstan	"Scientific Research Center "Bilim"LLP	Politics and civic affairs services	40,411.79
Kazakhstan	"Sapa Professionals & Technologies" LLP	Environmental services	40,884.80
Kazakhstan	"Taraz Zhana Alem" LLP	Environmental services	32,840.00
	«BISAM - Central Asia»		
Kazakhstan		Engineering and research services	35,390.40
Kazakhstan	A-Projekt Ltd	Building and maintenance services	42,070.66
Kazakhstan	AINUR BAIMYRZA	Management and admin services	89,680.00
Kazakhstan	AINUR BAIMYRZA	Transportation, storage, mail services	10,000.00
Kazakhstan	ARIAN Firm LLP	Engineering and research services	86,070.54
Kazakhstan	ARTIDEA LTD.	Environmental services	52,503.35
Kazakhstan	Economic Research Institute JSC	Politics and civic affairs services	74,954.00
Kazakhstan	Ernst&Young Advisory LLP	Management and admin services	62,482.20
Kazakhstan	Ibrohimov Firuz	Management and admin services	31,878.00
Kazakhstan	IE "SembinFree"	Engineering and research services	57,783.42
Kazakhstan	Intralight LLP	Engineering and research services	73,990.73
Kazakhstan	Kazakh Research Institute of Water Resou	Engineering and research services	127,335.52
Kazakhstan	Kazakhstan Agency GIS and DSLLP	Environmental services	46,672.53
Kazakhstan	Led System media LLP	Engineering and research services	88,480.02
Kazakhstan	LLP "Project Construction Firm Taza Su"	Engineering and research services	50,551.73
	LTD "Dastan 4"	<u> </u>	
Kazakhstan		Food and beverage products	32,122.95
Kazakhstan	LTD "UralskMazservice"	Motor vehicles and parts	59,172.30
Kazakhstan	National Analytical Center JSC	Politics and civic affairs services	58,640.88
Kazakhstan	National Center for Space Research and T	Management and admin services	32,083.04
Kazakhstan	Nauchno-Technicheski Centr Standartizac	Engineering and research services	56,399.50
Kazakhstan	Okhotproject Hunting Management Planning	Environmental services	45,091.35
Kazakhstan	PC "Institute of Kazgiprovodhoz"	Engineering and research services	137,208.65
Kazakhstan	PLATINUM 21 LLC	Laboratory and testing equipment	50,370.00
Kazakhstan	Public Union "Association Bolashak"	Education and training services	47,807.63
Kazakhstan	Resolution Ltd.	Engineering and research services	278,000.41
Kazakhstan	Term-Engineering-NT LLP	Engineering and research services	30,465.16
Kenya	ABAGI OKWACH	Management and admin services	49,600.00
Kenya	ABEDNEGO OMINDE	Management and admin services	31,555.80
Kenya	AFRICAN CENTRE FOR TECHNOLOGY STUDIES	Environmental services	59,932.00
Kenya	ANNE DALITZ	Management and admin services	38,081.25
Kenya	ANTHONY BRYAN HOWIE		144,100.00
•		Management and admin services	47,700.00
Kenya	ARON KECHA AGWA	Management and admin services	
Kenya	CAMCO ADVISORY SERVICES (KENYA) LIMITED	Management and admin services	32,100.00
Kenya	CAPTAIN ANDY'S FISHING SUPPLY LTD.	Farming, fishing equipment	1,518.00
Kenya	CAPTAIN ANDY'S FISHING SUPPLY LTD.	Sports and recreational equipment	20,272.00
Kenya	CAPTAIN ANDY'S FISHING SUPPLY LTD.	Transportation, storage, mail services	10,598.83
Kenya	Charles Marube Getanda	Management and admin services	33,750.00
Kenya	CHARLES ST GEORGE	Management and admin services	38,062.50
Kenya	CHRISTOPHER JAMES DABORN	Management and admin services	35,908.00
Kenya	CIRCUIT BUSINESS SYSTEMS LTD	Printing, photo and AV equipment	42,072.00
Kenya	DAVID BARASA MAKALI	Management and admin services	41,253.10
Kenya	DICKSON LIYAYI MAGOTSI	Management and admin services	56,709.49
Kenya	ENASHIPAI RESORT & SPA	Education and training services	95,288.66
Kenya	ENASHIPAI RESORT AND SPA	Travel, food and lodging	124,367.12
Kenya	ENGLISH PRESS LTD.	Editorial, design, graphic services	125,698.91
•	ERIC MWANIA KIVAVI		26.200.00
Kenya		Management and admin services Travel, food and lodging	-,
Kenya	ERIC MWANIA KIVAVI		16,370.00
Kenya	ERNST & YOUNG	Engineering and research services	25,446.39
Kenya	ERNST & YOUNG	Financial and insurance services	13,808.77
Kenya	FAIZA ABDALLA MOHAMED	Management and admin services	446,892.59
Kenya	FLORA MUGURE KANGA	Management and admin services	33,672.80
Kenya	FREDRICK OGORO MOKUA	Management and admin services	35,468.00
Kenya	FREEDOM AIRLINE EXPRESS LTD	Travel, food and lodging	36,400.00
Kenya	GEO-ENVIAGRO SOLUTIONS INTERNATIONAL LTD	Management and admin services	141,310.76
Kenya	GLOBAL SCIENTIFIC AND RESEARCH COY. LTD	Farming, fishing equipment	177,300.00
Kenya	GLOBALTRAUMA PROJECT(GTP)	Management and admin services	147,556.71
Kenya	GREEN PARK GOLF & COUNTRY COMPLEX	Education and training services	97,926.54
Kenya	GREEN PARK GOLF & COUNTRY COMPLEX	Travel, food and lodging	92,718.12
Kenya	HILTON NAIROBI LIMITED	Travel, food and lodging	37,128.96
Kenya	INFORKOMM MEDIA SERVICES LIMITED	Editorial, design, graphic services	41,623.67
Kenya	INFOTRAK RESEARCH & CONSULTING LIMITED	Engineering and research services	75,544.40
•		0 0	44,472.44
Kenya	INTERCONTINENTAL NAIROBI	Travel, food and lodging	
Kenya	IPE GLOBAL (AFRICA) LIMITED	Education and training services	53,699.87
Kenya	Jerotich Seii Houlding	Management and admin services	31,377.01
Kenya	JOHANNES CORNELIS BERNARDUS HOEDJES	Management and admin services	30,000.00
Kenya	JOHANNES CORNELIS BERNARDUS HOEDJES	Transportation, storage, mail services	9,000.00
Kenya	JOSEPH MUTHAMI NGEWA	Management and admin services	127,720.92
Kenya	JOSEPH MUTHAMI NGEWA	Paper materials and products	372.30
Kenya	KATHARINA ROCHELL	Management and admin services	71,750.00
Kenya	KENAFRIC DIARIES MANUFACTURES LTD	Education and training services	121,794.87
Kenya	KENTICE L.TIKOLO	Management and admin services	36,749.34
Kenya	KENYA INSTITUTE OFCURRICULUM DEVELOPMENT	Education and training services	9,773.92
Kenya	KENYA INSTITUTE OFCURRICULUM DEVELOPMENT	Management and admin services	39,095.68
Kenya	LABAN ADERO MACOPIYO	Management and admin services	30,000.00
-		-	
Kenya	Laico Regency Hotel	Education and training services	64,019.24
Kenya	Laico Regency Hotel	Transportation, storage, mail services	200.57
Kenya	Laico Regency Hotel	Travel, food and lodging	119,831.84
Kenya	LAKE NAIVASHA SIMBA LODGE	Travel, food and lodging	42,285.75
Kenya	LEGAL ACTION WORLDWIDE	Politics and civic affairs services	30,000.00
Kenya	LESLIE KATHERINE RICHER	Management and admin services	43,483.97



Location of supplier UNDP continued	Supplier name	Category description	PO value (USD)
Kenya	MANCHESTER OUTFITTERS (EA) LIMITED	Apparel, luggage and personal care	182,809.90
Kenya	MATENGO GITHAE AND ASSOCIATES	Management and admin services	53,951.89
Kenya	MEHTA ELECTRICALS LTD	Electronic components	127,108.30
Kenya	MFI DOCUMENT SOLUTIONS LIMITED	IT and communications equipment	67,097.63
Kenya	MFI DOCUMENT SOLUTIONS LIMITED	Printing, photo and AV equipment	13,395.61
Kenya	MOHAMED FAOZI ABDULRAHMAN HUSSEIN	Management and admin services	102,300.00
Kenya	NEDY MATSHALAGA	Management and admin services	36,000.00
Kenya	NYALI INTERNATIONAL BEACH HOTEL	Education and training services	44,759.11
Kenya	PARADISE SAFARI PARK LIMITED PARTEC EAST AFRICA LTD	Travel, food and lodging	35,548.39 129,346.16
Kenya Kenya	PAUL MARTIN SIMKIN	Public sector related services Management and admin services	112,000.00
Kenya	PEAK PERFORMANCE INTERNATIONAL LIMITED	Education and training services	43,032.04
Kenya	Peter Mwangi Kagwanja	Management and admin services	78,400.00
Kenya	PHAROS ARCHITECTS	Electronic components	56,900.00
Kenya	PKF CONSULTING LIMITED	Management and admin services	72,564.00
Kenya	PLANSON INTERNATIONAL CORPORATION	Electrical systems components	17,775.00
Kenya	PLANSON INTERNATIONAL CORPORATION	IT and communications equipment	200,758.99
Kenya	PLANSON INTERNATIONAL CORPORATION	Management and admin services	8,998.00
Kenya	PRICEWATERHOUSECOOPERS	Financial and insurance services	191,140.00
Kenya	RHOEM CONSULTING LIMITED	Editorial, design, graphic services	700.00
Kenya	RHOEM CONSULTING LIMITED	Financial and insurance services	61,375.00
Kenya	RHOEM CONSULTING LIMITED	Public sector related services	300.00
Kenya	RHOEM CONSULTING LIMITED	Transportation, storage, mail services	4,600.00
Kenya	RHOEM CONSULTING LIMITED	Travel, food and lodging	28,300.00
Kenya	SAFARI PARK HOTEL LTD	Education and training services	94,739.44
Kenya	SAROVA STANLEY HOTEL	Travel, food and lodging	44,192.40
Kenya	SAROVA WHITESANDS HOTEL	Education and training services	108,501.88
Kenya	SAWELA LODGE	Travel, food and lodging	54,611.68
Kenya	SCHOLASTICA A.MARENYA SECUTECH EAST AFRICA LIMITED	Management and admin services	61,779.42
Kenya		Electrical systems components	3,584.69
Kenya Kenya	SECUTECH EAST AFRICA LIMITED SECUTECH EAST AFRICA LIMITED	IT and communications equipment Office equipment	33,539.30 5,352.07
Kenya	SECUTECH EAST AFRICA LIMITED	Printing, photo and AV equipment	1,897.19
Kenya	SENTRIM KENYA LIMITED	Education and training services	45,501.91
Kenya	SIRIKWA ELDORET HOTEL LTD	Education and training services	30,328.91
Kenya	SKETCHERS DESIGN PROMOTERS LTD	Paper materials and products	1,812.98
Kenya	SKETCHERS DESIGN PROMOTERS LTD	Published products	34,227.02
Kenya	SOMALI AGRICULTURAL TECHNICAL GROUP	Farming, fishing, forestry services	91,064.00
Kenya	SOMALI AGRICULTURAL TECHNICAL GROUP	Financial and insurance services	1,866.80
Kenya	SPACE ENGINEERING LTD	Engineering and research services	86,800.00
Kenya	TOYOTA KENYA LIMITED	Motor vehicles and parts	35,300.00
Kenya	TOYOTA KENYA LTD	Motor vehicles and parts	120,801.00
Kenya	UNIVERSITY OF NAIROBI RESEARCH GRANT	Engineering and research services	35,637.66
Kenya	UNON	Transportation, storage, mail services	40,163.52
Kenya	WASHINGTON OSUTA AYIEMBA	Management and admin services	36,076.74
Kenya	WFP SOMALIA - UNHAS	Financial and insurance services	971.71
Kenya	WFP SOMALIA - UNHAS	Transportation, storage, mail services	1,197,488.58
Kenya	WFP SOMALIA - UNHAS	Travel, food and lodging	1,080.00
Kiribati	IANNANG TEAIORO	Management and admin services	39,376.48
Kuwait	AALAA TRANSLATION COMPANY	Education and training services	45,847.18 36,146.18
Kuwait Kuwait	Adlink For Advertising Al Mulla Security Co W.L.L	Editorial, design, graphic services Public order and security services	142,127.53
Kuwait	Al Raisi Group Regional Gen. Trad. Co.	Editorial, design, graphic services	5,573.77
Kuwait	Al Raisi Group Regional Gen. Trad. Co.	Travel, food and lodging	32,131.15
Kuwait	Ali Ahmad Salem Khashan	Management and admin services	39,830.00
Kuwait	G5 General Trading & Contracting Co.	Building and maintenance services	73,366.28
Kuwait	KHALED A SATTAR ABU SHADY	Management and admin services	46,750.00
Kuwait	KUWAIT PLAZA HOTEL	Travel, food and lodging	31,893.68
Kuwait	Moataz AlSayed Ahmed Mohamad	Management and admin services	112,956.80
Kuwait	PWC Advisory Services Co.	Politics and civic affairs services	246,770.00
Kuwait	Sameer Al Gharabaly General Trading &Con	Engineering and research services	134,570.95
Kuwait	Sheraton Hotel Kuwait	Travel, food and lodging	181,288.02
Kuwait	Tri International Consulting Group	Politics and civic affairs services	1,364,999.95
Kuwait	VIVA ENTERTAINMENT, LLC d/b/a CREATIVE	Editorial, design, graphic services	1,490,930.00
Kyrgyzstan	AINURA BEKKOENOVA	Management and admin services	66,550.00
Kyrgyzstan	ALVENTA LLC	Services industry equipment	41,400.00
Kyrgyzstan	ALVENTA LLC	Transportation, storage, mail services	1,500.00
Kyrgyzstan	AMAN-TAI LTD	Management and admin services	45,360.00
Kyrgyzstan	ATT CONCEPTS	Engineering and research services	55,585.52
Kyrgyzstan	AUTOCENTER PEREKRESTOK LLC	Motor vehicles and parts	69,672.00
Kyrgyzstan	AVTOMASH RADIATOR LTD	Education and training services	200.00
Kyrgyzstan	AVTOMASH RADIATOR LTD	Engineering and research services	300.00
Kyrgyzstan	AVTOMASH PADIATOR LTD	Farming, fishing equipment	49,200.00
Kyrgyzetan	AVTOMASH PADIATOR LTD	Financial and insurance services	400.00
Kyrgyzstan Kyrgyzstan	AVTOMASH RADIATOR LTD	Motor vehicles and parts Transportation, storage, mail services	57,300.00 1,250.00
Kyrgyzstan Kyrgyzstan	AVTOMASH RADIATOR LTD AVTOSNAB LLC	Transportation, storage, mail services	73,163.32
Kyrgyzstan Kyrgyzstan	BIOM MOLODEZHNOE EKOLOGICHESKOE DVIZHE	Transportation, storage, mail services N Education and training services	68,914.00
Kyrgyzstan	CENTER FOR PUBLIC POLICY	Politics and civic affairs services	49,994.28
Kyrgyzstan	CJSC COMPANY MANAS MANAGEMENT	Material handling machinery	36,064.96
Kyrgyzstan	ELMIRNUR OSOO	Education and training services	32,640.00
Kyrgyzstan	ELMIRNUR OSOO ELMIRNUR OSOO	Transportation, storage, mail services	5,085.00
Kyrgyzstan	ERBI LTD	Industrial manufacturing machinery	33,237.00
Kyrgyzstan	ERMEX GROUP LTD	IT and communications equipment	87,000.00
		' '	,,,,,,,



Location of supplier UNDP continued	Supplier name	Category description	PO value (USD)
Kyrgyzstan	FERMER ASSOTSIATSIYA FERMERSKIH I KRESTI	Education and training services	1,900.00
Kyrgyzstan	FERMER ASSOTSIATSIYA FERMERSKIH I KRESTI	Engineering and research services	11,500.00
Kyrgyzstan	FERMER ASSOTSIATSIYA FERMERSKIH I KRESTI	Farming, fishing equipment	21,200.00
Kyrgyzstan	FERMER ASSOTSIATSIYA FERMERSKIH I KRESTI	Transportation, storage, mail services	7,800.00
Kyrgyzstan	GALIEV TAALAIBEK IDRISOVICH	Management and admin services	42,000.00
Kyrgyzstan	IAANA LLC	Engineering and research services	48,802.22
Kyrgyzstan	IBRAIMOV AIBEK SULTANOVICH	Management and admin services	90,000.00
Kyrgyzstan	IMPRESSO LTD	Public sector related services	37,500.00
Kyrgyzstan	INSTITUTE OF PUBLIC ANALYSIS PUBLIC ASSO	Public order and security services	41,352.00
Kyrgyzstan	Kanagat ALYSHBAEV	Management and admin services	35,640.00
Kyrgyzstan	KYRGYZSKAYA ASSOTSIATSIYA JENSHIN SUDEI	Engineering and research services	69,778.05
Kyrgyzstan	LEGAL AND BUSINESS DEVELOPMENT FOUNDATIO	Organizations and clubs	160,351.99
Kyrgyzstan	LITECH LTD	Electrical systems components	1,272.00
Kyrgyzstan	LITECH LTD	IT and communications equipment	38,176.00
Kyrgyzstan	LOILLC	Building and maintenance services	147,397.17
Kyrgyzstan	MANEJ LTD	Domestic appliances and electronics	35,200.00
Kyrgyzstan	PRAVOVAIIA PERSPEKTIVA OBSHESTVENNYI FON	Organizations and clubs	32,120.00
Kyrgyzstan	PRIMEVARA LTD	Distribution equipment	755.00
Kyrgyzstan	PRIMEVARA LTD	Engineering and research services	5,900.00
Kyrgyzstan	PRIMEVARA LTD	Financial and insurance services	1,660.92
Kyrgyzstan	PRIMEVARA LTD	Industrial manufacturing machinery	218,600.00
Kyrgyzstan	PRIMEVARA LTD	Transportation, storage, mail services	21,900.00
Kyrgyzstan	PRODJEK LLC	Engineering and research services	628,883.76
Kyrgyzstan	PROGRESS STROY LLC	Engineering and research services	132,924.96
Kyrgyzstan	PU TSENTR POMOSHI JENSHINAM	Education and training services	79,906.20
Kyrgyzstan	Rava NENAD	Management and admin services	39,420.00
Kyrgyzstan	RINEK UPRAVLYAUISHAYA COMPANIYA	Management and admin services	122,475.92
Kyrgyzstan	RINEK UPRAVLYAUISHAYA COMPANIYA	Public sector related services	5,640.29
Kyrgyzstan	ROSLOGIST LLC	Material handling machinery	35,100.00
Kyrgyzstan	RURAL DEVELOPMENT FUND PF	Farming, fishing, forestry services	111,568.00
Kyrgyzstan	SANJAR MASADYKOV	Management and admin services	105,551.00
Kyrgyzstan	SOYZ ASOTSIATSII VODOPOLZOVATELEI KR	Environmental services	65,432.00
Kyrgyzstan	TOOASHKAN LLC	Engineering and research services	6,500.00
Kyrgyzstan	TOOASHKAN LLC	Industrial manufacturing machinery	114,850.00
Kyrgyzstan	TOOASHKAN LLC	Industrial manufacturing services	50,758.40
Kyrgyzstan	TOOASHKAN LLC	Transportation, storage, mail services	11,350.00
Kyrgyzstan	TORGOVYI DOM KIRESHE LLC	Industrial manufacturing services	79,151.25
Kyrgyzstan	UCHEBNYI TSENTR ADVOKATOV OF	Organizations and clubs	44,450.00
Kyrgyzstan	UKM LLC	Public sector related services	44,000.00
Kyrgyzstan	UNIVERSAL ELEKTRO TORGOVAIA KOMPANIIA LL	Engineering and research services	47,146.55
Kyrgyzstan	VISHNIAKOV VALERY GENNADIEVICH PE	Engineering and research services	1,100.00
Kyrgyzstan	VISHNIAKOV VALERY GENNADIEVICH PE	Industrial manufacturing machinery	32,338.00
Kyrgyzstan	VISHNIAKOV VALERY GENNADIEVICH PE	Travel, food and lodging	109.00 74,000.00
Kyrgyzstan	VODNOE PARTNERSTVO V SOKHRANENII W JACOBS AUDIT CJSC	Farming, fishing, forestry services	38,120.00
Kyrgyzeten	YOUTH OF OSH PUBLIC ASSOCIATION	Financial and insurance services	195,971.00
Kyrgyzstan Kyrgyzstan	ZA MEZHDUNARODNUIU TOLERANTNOST	Management and admin services Education and training services	199,167.00
Kyrgyzstan	ZA MEZHDUNARODNUIU TOLERANTNOST PF	Education and training services	60,755.00
Kyrgyzstan	ZHENISHEVICH KUBANYCHBEK MAMBETKULOV	Management and admin services	129,113.00
Kyrgyzstan	ZHUMGALSUUKURULUSH OJSC	Building and maintenance services	85,438.30
Kyrgyzstan	ZHUMGALSUUKURULUSH OJSC	Engineering and research services	65,648.14
Lao People's Democratic Republic	INLAO INTERNATIONAL SOLE CO., LTD	Engineering and research services	6,968.74
Lao People's Democratic Republic	INLAO INTERNATIONAL SOLE CO., LTD	Mining and well drilling equipment	260,568.00
Lao People's Democratic Republic	INLAO INTERNATIONAL SOLE CO., LTD	Power generation machinery	27,000.00
Lao People's Democratic Republic	INLAO INTERNATIONAL SOLE CO., LTD	Transportation, storage, mail services	19,909.56
Lao People's Democratic Republic	JENNIFER NAVARRO BAYANG	Management and admin services	99,900.00
Lao People's Democratic Republic	KHAMSY CHANSAMAI	Management and admin services	57,750.00
Lao People's Democratic Republic	LAO TOYOTA SERVICE CO., LTD.	Motor vehicles and parts	32,500.00
Lao People's Democratic Republic	PHANTHANOUSONE KHENNAVONG	Management and admin services	115,000.00
Lao People's Democratic Republic	TOYOTA LAO THANI CO.,LTD	Motor vehicles and parts	139,000.00
Latvia	LLC "Magnipharma"	Pharmaceuticals, contraceptives, vaccines	2,522,180.00
Latvia	SIA ERNST AND YOUNG BALTIC	Engineering and research services	100,021.25
Latvia	Silvija Kalnins	Management and admin services	45,500.00
Latvia	VIZULO SOLUTIONS LTD	Management and admin services	32,652.14
Latvia	VIZULO SOLUTIONS LTD	Structures, construction components	11,486.98
Lebanon	ABDEL MASSIH TRADING COMPANY S.A.R.L.	Motor vehicles and parts	297,500.00
Lebanon	ABDEL RAOUF CHBARO CO ARCC SARL	Engineering and research services	1,377,805.23
Lebanon	ABDUL SATTAR ELLAZ	Management and admin services	76,030.00
Lebanon	ABOU SAADA BROTHERS	Engineering and research services	253,666.00
Lebanon	ACCROPOD SARL	Engineering and research services	1,097,371.69
Lebanon	ACRLI	Politics and civic affairs services	99,400.00
Lebanon	AEMS ADVANCE ENG. & MNGT SERVICES SAL	Environmental services	105,350.00
Lebanon	AKKAR NETWORK FOR DEVELOPMENT	Politics and civic affairs services	59,815.00
Lebanon	AL-JIHAD FOR COMMERCE & CONTRACTING SAL	Engineering and research services	5,967,683.58
Lebanon	AL BONYAN COMPANY FOR ENG.&CONTRACTING	Engineering and research services	70,585.00
Lebanon	AL ITTIHAD FOR ENGINEERING & CONTR. SARL	Engineering and research services	123,198.58
Lebanon	AL MAHRAN GROUP INTL	Building and maintenance services	105,275.00
Lebanon	AL MAHRAN GROUP INTL	Healthcare services	44,500.00
Lebanon	AL ZAHRAA TRADING & CONTRACTING	Live plant and animal material	112,500.00
Lebanon	AL ZAHRAA TRADING & CONTRACTING	Transportation, storage, mail services	10,500.00
Lebanon	AL ZAHRAA TRADING AND CONTRACTING SARL	Engineering and research services	608,827.20
Lebanon	AL ZAHRAA TRADING AND CONTRACTING SARL	Farming, fishing, forestry services	59,800.00
Lebanon	ALBINA SAL	Electrical systems components	45,236.82
Lebanon	ALBINA SAL	Engineering and research services	1,850,801.55



Location of supplier UNDP continued	Supplier name	Category description	PO value (USD)
Lebanon	ALBINA SAL	Power generation machinery	306,950.40
Lebanon	ALEXANDER SHOEBRIDGE	Management and admin services	33,150.00
Lebanon	ALMOUSTAFA FOR TRADING & CONTRACTING CO.	Engineering and research services	349,533.86
Lebanon	ALMOUSTAFA FOR TRADING & CONTRACTING CO.	Farming, fishing, forestry services	152,890.00
Lebanon	AMERICAN UNIVERSITY OF BEIRUT	Engineering and research services	70,378.00
Lebanon	ARAB AFRICAN INTERNATIONAL BANK	Management and admin services	754,648.77
Lebanon	ARABIA GIS SAL	Public sector related services	44,500.00
Lebanon	ASACO GENERAL TRADE & CONTRACTING	Engineering and research services	515,739.20
Lebanon	ASD INTERNATIONAL FOR TRANS. &GEN. CONTR	Engineering and research services	124,250.00
Lebanon	ASS. FOR FOREST DEV. & CONSERVATION	Farming, fishing, forestry services	200,850.00
Lebanon	ASS. OF LOCAL ECO. DEV. AGENCY OF BSS	Management and admin services	190,650.00
Lebanon	ASSOCIATION NABAD FOR DEVELOPMENT	Ţ.	52,787.20
Lebanon	ATAYEB AL-RIF MARKETING COOPERATIVE	Politics and civic affairs services Management and admin services	32,400.00
		<u> </u>	
Lebanon	AWKAL AND SAIDAH FOR STEEL AND GENE TRAD	Management and admin services	73,070.00
Lebanon	BALADI FRERES SAL	Motor vehicles and parts	35,500.00
Lebanon	BALADI FRERES SAL	Transportation, storage, mail services	1,050.00
Lebanon	BAZERJI MOTORS SAL	Motor vehicles and parts	344,960.00
Lebanon	BERYTECH FOUNDATION	Education and training services	45,000.00
Lebanon	BERYTECH FOUNDATION	Management and admin services	57,050.00
Lebanon	BETA FOR ENGINEERING AND CONTRACTING	Engineering and research services	168,710.26
Lebanon	BIAT	Management and admin services	609,191.60
Lebanon	BISCO SARL	Motor vehicles and parts	201,066.00
Lebanon	BOU CHALHOUB IND. & COMM. EST.	Material handling machinery	153,000.00
Lebanon	BOUSTANY UNITED MACHINERIES CO.S.A.L	Motor vehicles and parts	43,000.00
Lebanon	BUREAU TECHNIQUE POUR LE DEVELOPPEMENT	Engineering and research services	63,846.01
Lebanon	BUREAU VERITAS LIBAN S.A.L.	Engineering and research services	38,074.96
Lebanon	CARETEK SAL	Medical equipment	32,300.00
Lebanon	CARROSSERIE ASSAD SALIBA SARL	Motor vehicles and parts	34,100.00
Lebanon	CHAAR FOR CONTRACTING SARL	Engineering and research services	317,256.69
Lebanon	CHAMBER OF COM. IND.&AGR.OF ZAHLE&BEKAA	Education and training services	244,000.00
Lebanon	CHAMRA FOR ENGINEERING & CONSTRUCTION	Engineering and research services	122,533.20
Lebanon	CHARBEL MANSOUR	Management and admin services	42,000.00
Lebanon	CITY FURNITURE SAL	Furniture	111,917.30
Lebanon	CITY FURNITURE SAL	Politics and civic affairs services	26,817.00
Lebanon	COMPASS CONTRACTING S.A.L	Engineering and research services	32,955.00
Lebanon	CONSUL.MANAG&CONTRAC SAL OFFSHORE	Farming, fishing equipment	79,500.00
Lebanon	CONSULTATION AND RESEARCH INSTITUTE	Management and admin services	36,500.00
Lebanon		Ţ.	38,746.00
	CONTRACTING & WATERPROOFING COMPANY CWO		
Lebanon	DANASH CONTRACTING & TRADING COMPANY	Engineering and research services	175,278.30
Lebanon	DEVELOPMENT FOR PEOPLE AND NATURE ASSOC	Engineering and research services	290,765.40
Lebanon	EARTH LINK & ADV. RESOURCES DEV. SAL	Engineering and research services	74,804.55
Lebanon	EARTH LINK & ADV. RESOURCES DEV. SAL	Environmental services	195,343.50
Lebanon	ELIA GEORGES ABDO	Management and admin services	78,000.00
Lebanon	ELIAS CHARBEL	Management and admin services	37,500.00
Lebanon	EMCO ENGINEERING LTD	Engineering and research services	357,502.18
Lebanon	ENG. & BUILDING CO. EBCO (BITAR) SARL	Engineering and research services	257,674.40
Lebanon	ENGIN. CHARLES SAAD EST. FOR CONTRACTING	Engineering and research services	55,916.50
Lebanon	ENGINEER ELIE MAALOUF CO. SAL (EMC)	Engineering and research services	416,900.83
Lebanon	ESRI LEBANON	Education and training services	4,800.00
Lebanon	ESRI LEBANON	IT and communications equipment	43,500.00
Lebanon	ETS AHLCO ABOU HALLOUN CONSTRUCTION	Engineering and research services	243,979.60
Lebanon	FABCO TRADING Co. SARL	Electrical systems components	63,160.00
Lebanon	FABCO TRADING Co. SARL	Engineering and research services	7,000.00
Lebanon	FABCO TRADING Co. SARL	Live plant and animal material	35,125.00
Lebanon	FADI DOUMANI	Management and admin services	42,750.00
Lebanon	FADI HUSSEIN HAMDAN	Management and admin services	33,000.00
Lebanon	FAST AND ASSOCIATES	Engineering and research services	40,000.00
Lebanon	FOLIC AUTOMOTIVE SAL	Motor vehicles and parts	33,400.00
Lebanon	FOR DEVELOPMENT C.C.	Education and training services	78,043.00
Lebanon	FRIGOLIBAN SAL	Management and admin services	59,746.00
Lebanon	FRIGOLIBAN SAL	Material handling machinery	40,090.00
Lebanon	FRIGOLIBAN SAL	Transportation, storage, mail services	1,800.00
Lebanon	FUTURE POWER	Power generation machinery	
		,	120,398.00
Lebanon	GEORGE NASSIF EL-KHOURY	Management and admin services	44,000.00
Lebanon	GHASSAN GHOSN	Management and admin services	34,500.00
Lebanon	GROUP 4 SECURITY SERVICES LEBANON SAL	Public order and security services	31,500.00
Lebanon	HAMIDI BUS SERV FOR TRAIN AND CERTI SARL	Education and training services	42,090.00
Lebanon	HANA HAMADEH	Management and admin services	48,000.00
Lebanon	HANI DAHER TRADING & CONTRACTING	Engineering and research services	669,624.49
Lebanon	HANI MOCHAWRAB EST	Engineering and research services	33,480.00
Lebanon	HANY AHMAD TORKY	Management and admin services	96,000.00
Lebanon	HASSAN MNEYMNEH	Management and admin services	123,200.00
Lebanon	HICON SARL	Engineering and research services	909,834.83
Lebanon	ICEBERG SARL	Management and admin services	69,970.00
Lebanon	IIMAR GENERAL CONTRACTING	Engineering and research services	369,887.71
Lebanon	IMPEX TRADING CO. (LEBANON) S.A.L	Motor vehicles and parts	50,000.00
Lebanon	INTEGRATED DIGITAL SYSTEMS (IDS)	Engineering and research services	180,000.00
Lebanon	INTERACTIVE EDUCATION TECHNOLOGY	Domestic appliances and electronics	11,000.00
Lebanon	INTERACTIVE EDUCATION TECHNOLOGY	Printing, photo and AV equipment	25,500.00
Lebanon	INTERNATIONAL LOGISTICS SERVICES S.A.L	Furniture	40,815.00
Lebanon	INTERNATIONAL LOGISTICS SERVICES S.A.L	Medical equipment	1,004,397.00
Lebanon	INTERNATIONAL LOGISTICS SERVICES S.A.L. INTEROFFICE OFFICE FURNITURE S.A.R.L.	Furniture	96,346.00
Lebanon	INTEROFFICE OFFICE FORNITURE 3.A.R.L.	Motor vehicles and parts	308,240.00
Lebanon Lebanon	IRENE BEUCLER	Management and admin services	31,980.00
LODGITOT	II COTE DECOLET	managomoni and admin services	31,900.00



Location of supplier UNDP continued	Supplier name	Category description	PO value (USD)
Lebanon	ISMAT MIKDASHI	Management and admin services	65,000.00
Lebanon	JAWAD ENGINEERING, CONTR & GEN.TRADIN.CO	Engineering and research services	182,175.00
Lebanon	K.FLEIFEL IND. CO. S.A.R.L.	Furniture	318,000.00
Lebanon	KAIN GROUP EST.	Motor vehicles and parts	2,050,481.25
Lebanon	KAIN GROUP EST.	Sports and recreational equipment	35,550.00
Lebanon	KAIN GROUP EST.	Transportation, storage, mail services	200.00
Lebanon	KASSEM KASSAK	Management and admin services	50,250.00
Lebanon	KAWTHAR DARA	Management and admin services	101,790.00
Lebanon	KILZI & CO SAL	Management and admin services	56,400.00
Lebanon	KNOWLEDGE DEV. CO.	Education and training services	34,700.00
Lebanon	Knowledge Dev. CoJean Dib Hajj	Management and admin services	121,452.94
Lebanon	KURBAN TRAVEL SERVICES	Transportation, storage, mail services	205,167.95
Lebanon	LACECO SAL	Engineering and research services	37,069.50
Lebanon	Lamia Mansour	Management and admin services	38,500.00
Lebanon	LEBANESE ENGINEERING & CONTRACTING (LEC)	Engineering and research services	161,316.60
Lebanon	LEBANESE ENGINEERING MASONRY COMPANY	Engineering and research services	177,663.60
Lebanon	LEBANON REFORESTATION INITIATIVE	Education and training services	110,626.80
Lebanon	LEBANON REFORESTATION INITIATIVE	Management and admin services	73,751.20
Lebanon	LEBANON SUPPORT	Engineering and research services	73,722.00
Lebanon	M.EZZAT JALLAD & FILS	Motor vehicles and parts	236,000.00
Lebanon	M.M. FOR COMMERCE & CONTRACTING SARL	Engineering and research services	311,271.30
Lebanon	MAHARAT FOUNDATION	Public sector related services	72,000.00
Lebanon	MARCO MARIO PASQUINI	Management and admin services	124,100.00
Lebanon	MARIOS AZZAM	Management and admin services	78,000.00
Lebanon	MARWA HALWANI	Management and admin services	92,036.00
Lebanon	MAXIMO HALTY VEGH	Management and admin services	30,600.00
Lebanon	MEAMAR FOR ENGINEERING & DEVELOPMENT	Engineering and research services	1,728,407.25
Lebanon	MEDCONSUL MIDDLE EAST S.A.R.L.	Furniture	142,058.00
Lebanon	MEDCONSUL MIDDLE EAST S.A.R.L.	Medical equipment	292,500.00
Lebanon	MEDICAP	Medical equipment	103,080.00
Lebanon	MEDILAB S.A.R.L.	Engineering and research services	119,180.00
Lebanon	MEDILAB S.A.R.L.	Motor vehicles and parts	1,054,127.00
Lebanon	MEDILAB S.A.R.L.	Power generation machinery	86,778.00
Lebanon	MEEM CREATIVE HUB	Public sector related services	43,000.00
Lebanon	MEMAC OGILVY & MATHER S.A.L.	Public sector related services	114,600.00
Lebanon	METS ENERGY SAL	Power generation machinery	30,045.00
Lebanon	MEZHER STEEL STRUCTURE SARL	Management and admin services	102,320.00
Lebanon	MICHEL KHOURY GERGES NASR	Management and admin services	40,400.00
Lebanon	MIDDLE EAST DEVELOPMENT CO. SAL	Motor vehicles and parts	367,000.00
Lebanon	MIDWARE DATA SYSTEMS SAL	Engineering and research services	375,500.00
Lebanon	Mona Khechen	Management and admin services	77,150.00
Lebanon	MULTITECH S.A.R.L	Engineering and research services	210,915.00
Lebanon	MUZNA AL-MASRI	Management and admin services	51,476.00
Lebanon	NABIL ZOGHBI	Management and admin services	59,500.00
Lebanon	NADINE RABIH MAKAREM	Management and admin services	30,000.00
Lebanon	Najwa Faris Kusayfi	Management and admin services	34,124.00
Lebanon	NASIMCO EST FOR GEN.TRAD.&CONT.	Engineering and research services	168,428.03
Lebanon	NATASSICO SAL OFFSHORE	Healthcare services	162,500.00
Lebanon	NEW TRADING & CONTRACTING COMPANY (NTCC)	Sports and recreational equipment	30,000.00
Lebanon	NEW TRADING & CONTRACTING COMPANY (NTCC)	Transportation, storage, mail services	1,500.00
Lebanon	OAKSAND SARL	Engineering and research services	53,990.40
Lebanon	OMAR & FARES & FADI & NAIM FOUAD TAKLA	Management and admin services	70,000.00
Lebanon	ONE SIXTEEN SARL	Editorial, design, graphic services	33,137.00
Lebanon	PARALLEL CONTRACTING SAL	Engineering and research services	123,024.99
Lebanon	PAULINE HELOU	Management and admin services	44,000.00
Lebanon	Peter SALLOUM	Management and admin services	53,600.00
Lebanon	PHOENIX ENERGY S.A.L	Engineering and research services	390,449.85
Lebanon	PRO-FOAM PACK SAL	Management and admin services	77,736.00
Lebanon	PROJECT 104 SAL	Motor vehicles and parts	199,798.00
Lebanon	RANIA GEORGES KHALIL	Management and admin services	40,500.00
Lebanon	ROAD 2 FILMS SARL	Public sector related services	38,507.80
Lebanon	ROBERT GERGY SFAIRY	Management and admin services	45,039.72
Lebanon	ROUBA EL KIK	Management and admin services	50,000.00
Lebanon	SETS SAL	IT and communications equipment	42,800.00
Lebanon	SHEILD	Education and training services	63,572.73
Lebanon	SIMA FOR CONSTRUCTION S.A.R.L.	Engineering and research services	1,365,534.79
Lebanon	SOCIETE LIBANSOL S.A.R.L.	Motor vehicles and parts	40,650.00
Lebanon	SOLARNET	Engineering and research services	99,961.40
Lebanon	SOLARNET	Power generation machinery	333,791.00
Lebanon	SONIC COMPUTER SYSTEMS	IT and communications equipment	803,600.00
Lebanon	SONIC COMPUTER SYSTEMS	Power generation machinery	140,000.00
Lebanon	STE ARABIAN COMPANY FOR TRADING & CONT.	Engineering and research services	781,019.77
Lebanon	STE SABA MAKHLOUF POUR LE COM. ET L'ENT.	Engineering and research services	45,402.00
Lebanon	STE SABA MAKHLOUF POUR LE COM. ET L'ENT.	Power generation machinery	47,250.00
Lebanon	STE.AL HALABI & CO. FOR CONTRACTING SARL	Engineering and research services	104,574.50
Lebanon	SUSTAINABLE ENVIRONMENTAL SOLUTIONS	Environmental services	42,480.00
Lebanon	TAREK TAWFIQ ABDELHADI	Management and admin services	72,000.00
Lebanon	TECHNO METAL CONSTRUCTION TMC SAL	Building and maintenance services	44,592.00
Lebanon	TRACKSPARCO BACHALANY	Motor vehicles and parts	825,700.00
Lebanon	UNSCOL	Financial and insurance services	1,347.00
Lebanon	UNSCOL	Management and admin services	36,010.00
Lebanon	VATCHE BOYAJIAN	Management and admin services	108,956.76
Lebanon	WAKANDA FILMS SARL	Public sector related services	156,000.00
Lebanon	WATER & POWER ENGINEERING SAL	Engineering and research services	133,353.26
		J	,



Location of supplier UNDP continued	Supplier name	Category description	PO value (USD)
Lebanon	YOUNG MENS CHRISTIAN ASSOCIATION OF LEB	Environmental services	167,983.20
Lebanon	YOURS ASSOCIATION	Engineering and research services	49,892.00
Lesotho	Christoph Oberlack	Management and admin services	60,000.00
Lesotho	ENERCON GROUP (PTY) LTD	Building and maintenance services	48,736.48
Lesotho	Maseru Toyota	Motor vehicles and parts	82,827.18
Lesotho	MJK CONSULTING SERVICES	Management and admin services	33,360.00
Liberia	ANTHONY W. DELINE II	Financial and insurance services	-
Liberia	ANTHONY W. DELINE II	Management and admin services	30,000.00
Liberia	Beever Communications	Building and maintenance services	48,924.00
Liberia	CAPITAL LEASING & SECURITIES	Management and admin services	86,000.00
Liberia	Clarence L. Simpson, Jr	Financial and insurance services	-
Liberia	Clarence L. Simpson, Jr	Management and admin services	86,000.00
Liberia	CrossWords LTD	Engineering and research services	775.00
Liberia	CrossWords LTD	Financial and insurance services	-
Liberia	CrossWords LTD	IT and communications equipment	31,203.00
Liberia	CrossWords LTD	Public sector related services	94,795.00
Liberia	D&G Office Depot	Apparel, luggage and personal care	1,983.00
Liberia	D&G Office Depot	Cleaning equipment	475.00
Liberia	D&G Office Depot	Editorial, design, graphic services	20,050.00
Liberia	D&G Office Depot	Financial and insurance services	-
Liberia	D&G Office Depot	Fuels and lubricants etc.	28.00
Liberia	D&G Office Depot	Industrial manufacturing services	6,396.00
Liberia	D&G Office Depot	IT and communications equipment	1,475.00
Liberia	D&G Office Depot	Office equipment	1,730.25
Liberia	D&G Office Depot	Paper materials and products	3,674.70
Liberia	D&G Office Depot	Power generation machinery	770.00
Liberia	D&G Office Depot	Printing, photo and AV equipment	1,944.00
Liberia	E.N. Enterprises	Electrical systems components	14,000.00
Liberia	E.N. Enterprises	Financial and insurance services	-
Liberia	E.N. Enterprises	Furniture	38,500.00
Liberia	E.N. Enterprises	Power generation machinery	35,500.00
Liberia	Earth Tech Inc.	Environmental services	50,957.00
Liberia	Earth Tech Inc.	Financial and insurance services	· -
Liberia	ECO BANK	Editorial, design, graphic services	6,400.00
Liberia	ECO BANK	Financial and insurance services	-,
Liberia	ECO BANK	Travel, food and lodging	221,532.00
Liberia	GLOBAL GENERAL SPARE PARTS	Building and maintenance services	45,000.00
Liberia	GLOBAL GENERAL SPARE PARTS	Financial and insurance services	-
Liberia	GREYHOUND GROUP	Editorial, design, graphic services	115,456.25
Liberia	GREYHOUND GROUP	Financial and insurance services	-
Liberia	HAMMER INC.	Financial and insurance services	_
Liberia	HAMMER INC.	Industrial manufacturing services	49,000.00
Liberia	LIBERIA ISLAMIC UNION FOR RECONS. & DEVE	Building and maintenance services	47,059.60
Liberia	LIBERIA ISLAMIC UNION FOR RECONS. & DEVE	Financial and insurance services	47,039.00
Liberia	LIBERIA ISLAMIC UNION FOR RECONS. & DEVE	Security and safety equipment	11,764.90
Liberia	LIBERTY LINK INC.	Financial and insurance services	11,704.30
Liberia	LIBERTY LINK INC.	Sports and recreational equipment	62,000.00
Liberia	MATELCO INC.	Apparel, luggage and personal care	434,484.00
Liberia	MATELCO INC.	Financial and insurance services	434,464.00
Liberia	MATELCO INC.	Industrial manufacturing services	23,622.00
Liberia	MATELEO INC.	Mineral and textile materials	25,000.00
Liberia	MATELEO INC.	Security and safety equipment	51,940.00
Liberia	MATELCO INC.	Sports and recreational equipment	63,896.00
Liberia			03,890.00
Liberia	McAnthony Kornah Keah McAnthony Kornah Keah	Financial and insurance services Management and admin services	102,000.00
	•	<u> </u>	
Liberia Liberia	MOABELING	Engineering and research services Financial and insurance services	76,219.00
	MOABEL INC.		-
Liberia Liberia	MUTARJA INC. MUTARJA INC.	Financial and insurance services Material handling machinery	46,621.00
		ğ ,	
Liberia	PRICEWATERHOUSECOOPERS LIBERIA LLC	Financial and insurance services	86,883.00
Liberia	PRICEWATERHOUSECOOPERS LIBERIA LLC	Management and admin services	30,400.00
Liberia	SECURITY EXPERT GUARD AGENCY OF LIBERIA	Financial and insurance services	5,400.00
Liberia	SECURITY EXPERT GUARD AGENCY OF LIBERIA	Public order and security services	101,578.00
Liberia	SORIYA FUGUMBA CONSTRUCTION	Building and maintenance services	59,900.86
Liberia	SORIYA FUGUMBA CONSTRUCTION	Financial and insurance services	-
Liberia	Total Liberia Inc.	Financial and insurance services	- 221.60
Liberia	Total Liberia Inc.	Fuels and lubricants etc.	78,790.01
Liberia	TRUST ENT.	Financial and insurance services	-
Liberia	TRUST ENT.	Sports and recreational equipment	40,000.00
Liberia	UNIT EXPORT LIMITED	Financial and insurance services	
Liberia	UNIT EXPORT LIMITED	Motor vehicles and parts	219,900.00
Liberia	VISHNU TRADING INC	Engineering and research services	56,677.00
Liberia	VISHNU TRADING INC	Financial and insurance services	-
Liberia	WEST AFRICAN CATERING & HOSPITALITY LTD	Financial and insurance services	-
Liberia	WEST AFRICAN CATERING & HOSPITALITY LTD	Travel, food and lodging	49,989.33
Libya	ALMAJMOA ALMANA LIMTED	Public order and security services	91,680.00
Libya	EL Kasaba El Aalya Lel Moukawa.	Public order and security services	42,066.15
Libya	Engineer for Safety and Security LTD	Building and maintenance services	41,385.87
Libya	Mohamed Abdulhamid EL BESHTI	Management and admin services	60,000.00
Libya	Mustafa Attir	Management and admin services	30,390.74
Libya	National Investment&Development Co.	Building and maintenance services	31,442.00
Libya	Osama Mohamed Matri	Management and admin services	49,535.20
Libya	Radwan Taher Ali	Management and admin services	44,471.59
Libya	SCAN GLOBAL LOGISTICS A/S	Transportation, storage, mail services	47,506.00



Location of supplier UNDP continued	Supplier name	Category description	PO value (USD)
Libya	Tripoli Sail Travel	Transportation, storage, mail services	59,389.86
Lithuania	ANTANAS MAZILIAUSKAS	Management and admin services	42,000.00
Lithuania	ANTANAS MAZILIAUSKAS	Politics and civic affairs services	40.08
Lithuania	ANTANAS MAZILIAUSKAS	Public sector related services	210.00
Lithuania	ANTANAS MAZILIAUSKAS	Transportation, storage, mail services	2,100.00
Lithuania	ANTANAS MAZILIAUSKAS	Travel, food and lodging	3,029.88
Lithuania	BARANOVAS TOMAS	Management and admin services	38,990.00
Lithuania	DAIVA JAKUBAUSKIENE	Management and admin services	90,095.00
Lithuania	Raminora UAB	Travel, food and lodging	36,491.10
Lithuania	VILLON UAB	Travel, food and lodging	37,349.26
Luxembourg	GLOBAL EOD EXPERTS Sàrl	Education and training services	34,800.00
Luxembourg	Nathalie El Chaaby Brans	Management and admin services	56,160.00
Madagascar	AKOWO TAPONDJOU JANVIER LEDOUX	Management and admin services	137,400.00
Madagascar	CHEIKH MAROUBA GUEYE	Management and admin services	63,900.00
Madagascar	CONTINENTAL AUTO S.A.	Motor vehicles and parts	227,114.59
Madagascar	FIRST IMMO	Management and admin services	633,616.74
Madagascar	HK MEDIA	Engineering and research services	36,071.80
Madagascar	JEREMIE TOUSSAINT	Management and admin services	56,750.00
Madagascar	JEREMIE TOUSSAINT	Transportation, storage, mail services	4,000.00
Madagascar	JIRO SY RANO MALAGASY	Public sector related services	62,545.54
Madagascar	TOYOTA BARRETA	Motor vehicles and parts	649,476.82
Madagascar	TOYOTA RASSETA	Motor vehicles and parts	83,000.00
Madagascar	VESTA SARL	Public order and security services	37,264.63
Malawi	AGRONOMY TECHNOLOGY LIMITED	Financial and insurance services	103,600.00
Malawi	ALOISIOUS NTHENDA	Management and admin services	72,328.46
Malawi	ARKAY PLASTICS INDUSTRY LIMITED	Management and admin services	104,000.00
Malawi	CENTRE FOR DEVELOPMENT MANAGEMENT	Environmental services	34,554.93
Malawi	CHARLES STEWART DAY OLD CHICKS LIMITED	Engineering and research services	95,600.00
Malawi	CHARLES STEWART DAY OLD CHICKS LIMITED	Management and admin services	343,189.00
Malawi	DAIRIBORD MALAWI LIMITED	Management and admin services	98,540.00
Malawi	ELLIAS NGALANDE	Management and admin services	57,720.00
Malawi	EXAGRIS AFRICA-MICF PROJECT	Management and admin services	40,000.00
Malawi	EXAGRIS AFRICA-MICF PROJECT	Politics and civic affairs services	30,000.00
Malawi	HTD LIMITED	Motor vehicles and parts	57,000.00
Malawi	KWITHU PRODUCERS AND MARKETING CO-OPERA	<u> </u>	54,238.00
Malawi	NISSAN MALAWI	Motor vehicles and parts	178,046.24
Malawi	PRICEWATERHOUSECOOPERS	Management and admin services	86,960.00
Malawi	SATEMWA TEA ESTATES LTD	Management and admin services	279,107.00
Malawi	STANSFIELD MOTORS LIMITED	Motor vehicles and parts	49,000.00
Malawi	SUNSEED OIL LTD	Management and admin services	187,500.00
Malaysia	Ahmad Zairin Bin Ismail	Management and admin services	131,750.00
Malaysia	CHANG YII TAN	Management and admin services	63,542.00
Malaysia	Cooltech Solution Sdn Bhd	Industrial manufacturing services	115,743.51
Malaysia	Cooltech Solution Sdn Bhd	Power generation machinery	84,573.53
Malaysia	Dell Global Business Center Sdn Bhd	Domestic appliances and electronics	7,854.90
Malaysia	Dell Global Business Center Sdn Bhd	IT and communications equipment	97,554.86
Malaysia	Elaine Pui Yi Chan	Management and admin services	37,394.00
Malaysia	Hi-Res Graphic & Peripherals Sdn Bhd	IT and communications equipment	48,990.37
Malaysia	Inrich Associates (M) Sdn Bhd	Management and admin services	41,175.42
Malaysia	Lam Sing Yew	Management and admin services	30,000.00
Malaysia	Leong Siew Meng	Management and admin services	30,000.00
Malaysia	MARK WILLIAM GIBSON	Management and admin services	47,000.00
Malaysia	MARK WILLIAM GIBSON	Transportation, storage, mail services	14,481.00
Malaysia	MARK WILLIAM GIBSON	Travel, food and lodging	9,200.00
Malaysia	Minna Liisa Kristiina Saneri	Management and admin services	89,200.00
Malaysia	Richard Crawford Prentice	Management and admin services Management and admin services	32,405.00
Malaysia	Sivananthan T. Elagupillay	Printing, photo and AV equipment	68,470.00
Malaysia Malaysia	Specialised Projects (M) Sdn Bhd Tan Ching Tiong	Management and admin services	188,887.00 31,200.00
-			
Malaysia Malaysia	TEKNION FURNITURE SYSTEMS (M) SDN BHD	Structures, construction components Motor vehicles and parts	30,424.00 36,324.88
Maldives	UMW Toyota Motor Sdn Bhd Blak Private Limited	Motor vehicles and parts	60,000.00
Maldives	FJS CONSULTING PVT LTD	Management and admin services Management and admin services	47,491.68
Maldives	Hussein Zahir	Management and admin services Management and admin services	35,440.00
Maldives	Ismail Hilmy	Management and admin services Management and admin services	41,025.00
Maldives	Land/Marine R.G	Environmental services	260,820.00
Maldives	Maldives Energy and Environmental	Politics and civic affairs services	57,960.00
Maldives	MarComms	Management and admin services	42,627.93
Maldives	Mohamed Rasheed	Management and admin services	199,248.52
Maldives	Stabisys	Management and admin services	73,007.14
Maldives	WATER SOLUTIONS PVT	Environmental services	33,157.68
Mali	B.S.C. CONSTRUCTION	Building and maintenance services	49,829.06
Mali		-	
Mali	BAMSO SERVICES BUILDERS - MALI SARL	Domestic appliances and electronics Building and maintenance services	63,095.93 2,168,392.95
Mali	CIRA SA	-	449,437.11
Mali	COMPUMALI SARL	Engineering and research services IT and communications equipment	30,710.18
Mali	CONVERGENCES SARL		43,008.93
Mali		Financial and insurance services Management and admin services	
	DUNDEX ERATRAR II COM	Management and admin services	43,785.00
Mali	EBATRAP II COM	Building and maintenance services	227,377.80
Mali Mali	EBATRAP II COM	Management and admin services	45,607.88
Mali	EMACI SARL ENREPRISE TUIDO ETUDES BATIMEN	Medical equipment	33,396.32
Mali		Engineering and research services	98,403.95 181,724.60
Mali	ENTREPRISE-CONSTRUCTION MOBILE AU SAHEL ENTREPRISE DARHAMANE TRAORE	Building and maintenance services	628,140.48
IVIGII	LIVINGE DANHAMANE INMORE	Building and maintenance services	020, 140.40



Location of supplier UNDP continued	Supplier name	Category description	PO value (USD)
Mali	ENTREPRISE DARHAMANE TRAORE	Management and admin services	119,347.02
Mali	ENTREPRISE DE CONSTRUCTION N'TIOBALA	Building and maintenance services	368,632.88
Mali	ENTREPRISE DE CONSTRUCTION N'TIOBALA	Management and admin services	86,082.78
Mali	ENTREPRISE EAU CAIMAN	Tools and general machinery	46,503.04
Mali	ENTREPRISE LAC TELE	Building and maintenance services	83,109.72
Mali	ENTREPRISE LAC TELE	Healthcare services	336,384.55
Mali	ENTREPRISE LAC TELE	Management and admin services	82,837.97
Mali	ENTREPRISE MADI CONSTRUCTION E.M.C	Building and maintenance services	174,199.88
Mali	ENTREPRISE MADI CONSTRUCTION E.M.C	Management and admin services	42,703.42
Mali Mali	ENTREPRISE NOUHOU IDRISSA MAIGA	Building and maintenance services	192,702.24
Mali	ENTREPRISE SEKOU KONATE BTP CG ENTREPRISE SOURGOUMA	Tools and general machinery	30,273.47 85,012.66
Mali	ENTREPRISE SOURGOUMA ENTREPRISE SOURGOUMA	Building and maintenance services Management and admin services	40,485.08
Mali	FALL MADIOR	Financial and insurance services	-0,400.00
Mali	FALL MADIOR	Management and admin services	15,887.00
Mali	FALL MADIOR	Travel, food and lodging	15,650.00
Mali	GAOUSSOU SYMPARA	Distribution equipment	30,165.16
Mali	NIENTA IBRAHIM	Management and admin services	74,880.00
Mali	NIENTA IBRAHIM	Transportation, storage, mail services	640.00
Mali	Saandi ASSOUMANI	Management and admin services	32,500.00
Mali	SECURITE PLUS	Public order and security services	40,011.65
Mali	SONING BAC SARL	Building and maintenance services	85,749.06
Mali	Ste COMMERCIALE D'EQUIPEMENT et SERVICES	Tools and general machinery	43,001.14
Mali	THOMAS JAMES GILCHRIST	Management and admin services	27,000.00
Mali	THOMAS JAMES GILCHRIST	Travel, food and lodging	16,944.00
Mali	TOYOTA GIBRALTAR	Motor vehicles and parts	917,122.49
Malta	InterContinental Malta	Editorial, design, graphic services	7,085.14
Malta	InterContinental Malta	Education and training services	120.22
Malta	InterContinental Malta	Travel, food and lodging	32,551.91
Malta	Noel Martin Matthews	Management and admin services	36,000.00
Malta	Palm City Limited	Management and admin services	49,180.33
Malta	TOYOTA GIBRALTAR	Motor vehicles and parts	374,897.82
Mauritania	Abdou Latif Imam	Management and admin services	79,200.00
Mauritania	APAUS	Financial and insurance services	89,526.85
Mauritania Mauritania	BUREAU INFORMATIQUE ET ORGANISATION BUREAU INFORMATIQUE ET ORGANISATION	Management and admin services	34,337.54
Mauritania	COTRAM sarl	Public sector related services Engineering and research services	53,974.09 989.37
Mauritania	COTRAM sarl	Industrial manufacturing machinery	57,590.08
Mauritania	COTRAM sarl	Transportation, storage, mail services	1,343.77
Mauritania	DHIRIM DARL	Security and safety equipment	33,218.52
Mauritania	ESMB	Food and beverage products	29,609.10
Mauritania	ESMB	Transportation, storage, mail services	5,091.36
Mauritania	Etablissement TUNIGUI	Politics and civic affairs services	128,348.58
Mauritania	ETAS	Domestic appliances and electronics	422.69
Mauritania	ETAS	Motor vehicles and parts	28.18
Mauritania	ETAS	Politics and civic affairs services	140.90
Mauritania	ETAS	Power generation machinery	7,044.83
Mauritania	ETAS	Sports and recreational equipment	11,483.07
Mauritania	ETAS	Transportation, storage, mail services	28,376.59
Mauritania	ETS MOHAMED EL HAFED O AHMED NOUH	Building and maintenance services	37,662.00
Mauritania	ETS MOHAMED EL HAFED O AHMED NOUH	Farming, fishing equipment	47,522.66
Mauritania	ETS MOHAMED EL HAFED O AHMED NOUH	Transportation, storage, mail services	2,112.12
Mauritania	ETS MOHAMED OULD SALECK	Distribution equipment	30,377.14
Mauritania	ETS MOHAMED OULD SALECK	Electrical systems components	2,256.63
Mauritania	ETS MOHAMED OULD SALECK	Power generation machinery	4,654.31
Mauritania	ETS MOHAMED OULD SALECK	Public sector related services	5,782.63
Mauritania	ETS MOHAMED OULD SALECK	Transportation, storage, mail services	3,190.32
Mauritania Mauritania	Ets Universel de Services Généraux INFOLOG	Laboratory and testing equipment IT and communications equipment	147,000.00 31,900.00
Mauritania	INFORMATIQUE BUREATIQUE SYSTEME	Security and safety equipment	30,776.86
Mauritania	MINISTERE DE LA JEUNESSE ET DES SPORTS	Politics and civic affairs services	187,000.00
Mauritania	ONG AFRES	Politics and civic affairs services Politics and civic affairs services	38,426.01
Mauritania	ONG AFRES	Politics and civic affairs services	32,421.64
Mauritania	ONG ARDE	Politics and civic affairs services	39,550.50
Mauritania	ONG GLOBE	Politics and civic affairs services	46,582.36
Mauritania	ONG GNAP ASSABA	Politics and civic affairs services	38,528.87
Mauritania	ONG SAHEL VERT	Politics and civic affairs services	46,875.23
Mauritius	BDO & CO	Financial and insurance services	53,000.00
Mauritius	INTERCONTINENTAL MAURITIUS RESORT LTD	Travel, food and lodging	37,542.37
Mauritius	ISC MAURITIUS	Management and admin services	43,838.00
Mexico	Barcelo Grand Faro Los Cabos	Education and training services	128,978.26
Mexico	CARLOS OMAR CRUZ GAISTARDO	Management and admin services	30,049.53
Mexico	CARPOL SA DE CV	Engineering and research services	60,256.00
Mexico	COLECTIVO PARA EL DESARROLLO EDUCATIVO A	Education and training services	52,912.92
Mexico	COMFORT SOLUTIONS, S.A. DE C.V.	Engineering and research services	36,023.13
Mexico	CONSORCIO LOGISTICO AGROINDUSTRIAL	Apparel, luggage and personal care	47,323.26
Mexico	CORPORATIVO BD DE MEXICO, S. DE R.L. DE	Pharmaceuticals, contraceptives, vaccines	370,661.20
Mexico	DATA FOUR SA DE CV	Public sector related services	46,588.00
Mexico	GARCIA RANGEL JORGE ARTURO	Management and admin services	36,000.00
Mexico	GARCIA RANGEL JORGE ARTURO	Transportation, storage, mail services	700.00
Mexico	Guillermo Julio ROMAN MOGUEL	Management and admin services	30,000.00
Mexico	HUFLEX SAPI SA DE CV	Engineering and research services	105,227.87
Mexico	INDUSTRIAL DE URETANOS SA DE CV	Engineering and research services	37,917.62
Mexico	KOCH OVERSEAS DE MEXICO, S.A. DE C.V.	Transportation, storage, mail services	60,168.13



Location of supplier UNDP continued	Supplier name	Category description	PO value (USD)
Mexico	KOCH OVERSEAS DE MEXICO, S.A. DE C.V.	Travel, food and lodging	275,590.32
Mexico	PRODUCTOS EIFFEL SA DE CV	Engineering and research services	116,000.00
Mexico	QUIMICA PUMEX SA DE CV	Engineering and research services	116,000.00
Mexico	SIMO CONSULTING SC	Engineering and research services	95,202.59
Mexico	SISTEMAS DE INFORMACION GEOGRAFICA SA DI	E Engineering and research services	54,589.98
Mexico	SUELAS ITALIA SA DE CV	Engineering and research services	139,711.73
Mexico	TECHNOLOGY HEALTH SERVICES AND DEVELOP	PME Public sector related services	132,883.27
Mexico	TERRACON INGENIERIA S.A. DE C.V.	Education and training services	74,610.00
Mexico	TERRACON INGENIERIA S.A. DE C.V.	Environmental services	117,745.00
Mexico	VINCENT DA CRUZ	Management and admin services	38,802.00
Mongolia	Batkhuyag Baldangombo	Management and admin services	36,000.00
Mongolia	PETER BLUNT	Engineering and research services	34,924.00
Mongolia	TAVAN BOGD LLC	Motor vehicles and parts	34,719.98
Mongolia	THE NATURE CONSERVANCY-MONGOLIA PROGR		56,735.47
Mongolia	UGUUMUR TRADE LLC	Public order and security services	31,873.91
Montenegro	Congress Travel	Travel, food and lodging	44,806.46
Montenegro	Digit Montenegro d.o.o.	IT and communications equipment	34,858.27
Montenegro	ITANA LABOVIC	Management and admin services	44,707.00
Montenegro	KimTec CG	Domestic appliances and electronics	32,312.02
Montenegro	Kruso d.o.o.	Building and maintenance services	32,145.61
Montenegro	LD GRADNJA d.o.o.	Building and maintenance services	244,931.71
Montenegro	Novi Volvox doo	Engineering and research services	1,015,732.34
Montenegro	S&T Crna Gora	Electrical systems components	1,660.31
Montenegro	S&T Crna Gora	IT and communications equipment	97,215.84
Montenegro	S&T Crna Gora	Management and admin services	156,174.31
Montenegro	S&T Crna Gora	Printing, photo and AV equipment	4,838.29
Montenegro	SAGA CG doo	Electrical systems components	7,239.02
Montenegro	SAGA CG doo	Engineering and research services	13,114.75
Montenegro	SAGA CG doo	Furniture	3,516.87
Montenegro	SAGA CG doo	IT and communications equipment	97,458.09
Montenegro	T Com	Engineering and research services	57,459.92
Montenegro	TEHNO-GRADNJA d.o.o.	Engineering and research services	109,845.37
Montenegro	Telemont d.o.o.	Public sector related services	39,554.86
Montenegro	V Projekt doo	Building and maintenance services	33,149.30
Morocco	Abdeslam LAAMAMRI	Financial and insurance services	- 242.86
Morocco	Abdeslam LAAMAMRI	Management and admin services	59,242.86
Morocco	Association des Oeuvres Sociales des	Management and admin services	43,216.17
Morocco	Athena Communication	Management and admin services	75,779.76
Morocco	Bearing Point Maroc Sarl	Politics and civic affairs services	54,401.89
Morocco	CAPITAL EVENTS	Travel, food and lodging	127,868.74
Morocco	Centre de Recherche et d etudes Applique	Politics and civic affairs services	34,674.77
Morocco	Dhl Express	Transportation, storage, mail services	140,261.51
Morocco	Equipement scientifique et Industriel du	Industrial manufacturing machinery	37,301.89
Morocco	Esaltra Sarl	Material handling machinery	32,732.64
Morocco	Farah Rabat Hotel	Travel, food and lodging	37,278.42
Morocco Morocco	Four Seasons Resort Hotel Marrakech Hotel Golden Tulip Farah Casablanca	Travel, food and lodging	31,533.61 44,591.50
	·	Travel, food and lodging	
Morocco Morocco	La Ste Enviro Consulting International	Education and training services	78,913.88
Morocco	Meryem Meddoun Oumatravaux Sarl	Management and admin services Industrial manufacturing machinery	123,229.80 54,368.96
Morocco	SNTL Supply Chain	Education and training services	124,498.92
Morocco	Societe Reijes	Engineering and research services	49,310.68
Morocco	Societe Rejjes Societe Rejjes	Politics and civic affairs services	79,168.01
Morocco	STours Voyages Sarl	Travel, food and lodging	33,744.67
Mozambique	ALBERTO IVAN ARIZCURINAGA VASQUEZ	Management and admin services	50,385.00
Mozambique	ARCUS CONSULTORES LDA	Engineering and research services	30,185.80
Mozambique	ATANASIO JOAO MANHIQUE	Management and admin services	56,250.00
Mozambique	AVENIDA - E. TURISTICOS E HOTELEIROS,LDA	Building and maintenance services	361.11
Mozambique	AVENIDA - E. TURISTICOS E HOTELEIROS,LDA AVENIDA - E. TURISTICOS E HOTELEIROS,LDA	Education and training services	28,264.44
Mozambique	AVENIDA - E. TURISTICOS E HOTELEIROS, LDA AVENIDA - E. TURISTICOS E HOTELEIROS, LDA	Engineering and research services	500.00
Mozambique	AVENIDA - E. TURISTICOS E HOTELEIROS,LDA AVENIDA - E. TURISTICOS E HOTELEIROS,LDA	Travel, food and lodging	8,666.67
Mozambique	BAPTISTA SALOMAO & CA., LDA.	Sports and recreational equipment	30,367.64
Mozambique	BOAVENTURA ALFREDO HUÓ	Management and admin services	172,500.00
Mozambique	CAMILLE LAUDE	Management and admin services Management and admin services	40,230.00
Mozambique	Celso Americo Pedro Mutadiua	Management and admin services	70,800.00
Mozambique	EDVALDO SEBASTIÃO ZIMBA	Financial and insurance services	2,100.00
Mozambique	EDVALDO SEBASTIÃO ZIMBA	Management and admin services	48,165.00
Mozambique	FELICIANO RAIMUNDO MATAVEIA	Transportation, storage, mail services	40,331.73
Mozambique	GISELA MARISA VEIGA BOAVIDA	Management and admin services	46,192.00
Mozambique	HAUTE ECOLE DU PAYSAGE D' ÍNGENIERIE ET	Management and admin services	43,887.11
Mozambique	HIDRO CONSTRUCOES LDA	Building and maintenance services	128,360.93
Mozambique	JULIANE ZEIDLER	Management and admin services	42,040.00
Mozambique	KPMG MOCAMBIQUE SARL	Financial and insurance services	134,915.63
Mozambique	MARBACOR LDA	Building and maintenance services	39,031.20
Mozambique	MEGABYTE	Office equipment	40,488.35
Mozambique	NELSON STRATTA	Management and admin services	53,815.00
Mozambique	REAL BUSINESS , LDA	Domestic appliances and electronics	57,911.25
Mozambique	SYDNEY SILVESTRE MACHAFA	Management and admin services	34,428.00
Mozambique	TECNIL CONSTRUCOES LDA	Engineering and research services	470,533.01
Mozambique	TOYOTA GIBRALTAR STOCKHOLDINGS LTD	Motor vehicles and parts	33,451.91
Mozambique	UEM_Fac. Agro. Eng. Flor_Dep. Eng. Flore	Environmental services	124,610.20
Mozambique	UN WOMEN	Education and training services	200,000.00
Myanmar	ACTED Myanmar	Politics and civic affairs services	558,156.60
Myanmar	Actied Myaliffal Aung Than Wai Industry	Farming, fishing equipment	195,781.51
	Many Than Wallindadiy	. arming, norming equipment	133,701.31



Location of supplier UNDP continued	Supplier name	Category description	PO value (USD)
Myanmar	Aung Zay Yar Social Compassioners Asso.	Farming, fishing, forestry services	50,000.00
Myanmar	CESVI	Education and training services	251,990.10
Myanmar	Community Development Action (CDA)	Farming, fishing, forestry services	64,504.25
Myanmar	Community Development Association(CDA)	Farming, fishing, forestry services	279,864.00
Myanmar	Community Driven Development and	Farming, fishing, forestry services	279,864.00
Myanmar	Dry Zone Greening Department	Live plant and animal material	48,603.00
Myanmar	Enlightened Myanmar Research	Politics and civic affairs services	132,615.00
Myanmar	Farm Business Development Technical Grou	Environmental services	157,855.00
Myanmar	HOTEL MAX	Education and training services	72,307.00
Myanmar	IDG Myanmar Co.,Ltd.	Public order and security services	46,200.00
Myanmar	International Alert (Myanmar Branch)	Politics and civic affairs services	88,083.68 54,860.06
Myanmar Myanmar	Inya Land Co., Ltd Inya Land Co., Ltd	Engineering and research services Public sector related services	407,020.00
Myanmar	KMD COMPANY LIMITED	Education and training services	44,762.83
Myanmar	Knowledge Space Co., Ltd	Environmental services	34,688.00
Myanmar	Mercy Corps	Politics and civic affairs services	281,235.00
Myanmar	Myanmar Survey Research	Engineering and research services	42,335.00
Myanmar	Myat Min Co., Ltd	Live plant and animal material	58,627.99
Myanmar	Myat Min Co., Ltd	Transportation, storage, mail services	30,332.11
Myanmar	Network Activities Group	Farming, fishing, forestry services	34,896.95
Myanmar	The Hotel Amara - Nay Pyi Taw	Education and training services	48,769.00
Myanmar	U Ko Lay	Management and admin services	81,600.00
Myanmar	White Oyster Company Ltd., (SB plastic)	Farming, fishing, forestry services	75,836.30
Myanmar	World Food Programme, Myanmar	Management and admin services	175,817.00
Myanmar	Zabu Paing Construction Co., Ltd	Building and maintenance services	38,117.66
Myanmar	Zaw Tun Oo	Management and admin services	282,051.24
Namibia	EMPRETEC GHANA	Management and admin services	30,766.00
Namibia	JULIANE ZEIDLER	Management and admin services	69,100.00
Namibia	KADZATSA, MACDONALD	Management and admin services	38,000.00
Nepal	ADHIKARI SUDIP PRAKASH	Management and admin services	56,000.00
Nepal	BHATTARAI, RAM CHANDRA	Management and admin services	31,049.90
Nepal	BINOD BHATTARAI	Management and admin services	30,000.00
Nepal	DEVELOPMENT CONSULTANCY CENTER (DECC)	Management and admin services	56,341.60
Nepal	DEVELOPMENT SUPPORT CONSULT PVT. LTD.	Management and admin services	120,247.85
Nepal	DHRUBA PRASAD DAHAL	Management and admin services	50,814.92
Nepal	EMPLOYMENT SKILLS PVT. LTD.	Education and training services	37,082.64
Nepal	EVERESTLINE PVT. LTD.	Medical equipment	51,456.70
Nepal	FORUM FOR WOMEN, LAW AND DEVELOPMENT	Engineering and research services	35,344.17
Nepal	Jitendra Prasad Jaiswal	Management and admin services	56,800.00
Nepal	JOSEPH MARK POWER	Management and admin services	90,000.00
Nepal	KALIKA DEVI SUPPLIERS	Mineral and textile materials	42,050.22
Nepal	KEY ADVERTISING SERVICE PVT. LTD.	Editorial, design, graphic services	34,714.40
Nepal	KHATIWADA SUPPLIERS	Mineral and textile materials	41,427.47
Nepal	MADHUKAR UPADHYA	Management and admin services	117,500.00
Nepal	MADHUKAR UPADHYA	Transportation, storage, mail services	13,736.00
Nepal	MEETING POINT PVT. LTD.	Editorial, design, graphic services	46,255.83
Nepal	NATIONAL DISASTER RISK REDUCTION CENTER	Environmental services	37,474.79
Nepal	NEPAL DEVELOPMENT RESEARCH INSTITUTE	Politics and civic affairs services	114,207.81
Nepal	RAJBHANDARI SUPPLIERS	Industrial manufacturing services	38,867.15
Nepal	SALINA JOSHI	Financial and insurance services	- 04 400 00
Nepal	SALINA JOSHI	Management and admin services	61,426.00
Nepal	SHREE RADHAKRISHNA SUPPLIERS	Mineral and textile materials	41,300.76
Nepal	SURYODAYA URJA PVT. LTD.	Engineering and research services	43,847.19
Nepal	SURYODAYA URJA PVT. LTD.	Power generation machinery	58,080.87
Nepal	YAK & YETI HOTEL LTD.	Education and training services	42,094.06
Nepal Nepal	YoungInnovations P Ltd Yuba Raj Khatiwada	Management and admin services Management and admin services	31,200.00 100,000.00
	· · · · · · · · · · · · · · · · · · ·		
Nepal Netherlands	Yuba Raj Khatiwada Abbvie Logistics B.V.	Transportation, storage, mail services Pharmaceuticals, contraceptives, vaccines	5,000.00 474,677.74
Netherlands	BSS Holland B.V.	Security and safety equipment	460,402.10
Netherlands	Delft Imaging System	IT and communications equipment	53,250.00
Netherlands	Delft Imaging System	Material handling machinery	65,000.00
Netherlands	Delft Imaging System	Medical equipment	191,000.00
Netherlands	Delft Imaging System	Motor vehicles and parts	95,500.00
Netherlands	Delft Imaging System Delft Imaging System	Power generation machinery	20,000.00
Netherlands	Delft Imaging System	Transportation, storage, mail services	18,000.00
Netherlands	DoubleDutch EMEA B.V.	Engineering and research services	100,000.00
Netherlands	ELSEVIER B.V.	Public sector related services	46,285.87
Netherlands	FEI Europe BV	Security and safety equipment	334,448.16
Netherlands	Genzyme Europe B.V. PLLC	Pharmaceuticals, contraceptives, vaccines	4,223,861.70
Netherlands	GRAIDCO BV	Industrial manufacturing services	81,703.84
Netherlands	IDA FOUNDATION	Engineering and research services	1,904.59
Netherlands	IDA FOUNDATION	Financial and insurance services	630.50
Netherlands	IDA FOUNDATION	Healthcare services	25,813.48
Netherlands	IDA FOUNDATION	Management and admin services	55,390.88
Netherlands	IDA FOUNDATION	Pharmaceuticals, contraceptives, vaccines	6,306,366.56
Netherlands	IDA FOUNDATION	Transportation, storage, mail services	538,014.73
Netherlands	IDA FUNDATION	Engineering and research services	1,587.37
Netherlands	IDA FUNDATION	Financial and insurance services	116.90
Netherlands	IDA FUNDATION	Management and admin services	- 5,572.80
Netherlands	IDA FUNDATION	Pharmaceuticals, contraceptives, vaccines	187,050.06
Netherlands	IDA FUNDATION	Transportation, storage, mail services	16,482.48
Netherlands	IMRES	Management and admin services	59,736.80
Netherlands	IMRES	Pharmaceuticals, contraceptives, vaccines	94,144.04



Location of supplier UNDP continued	Supplier name	Category description	PO value (USD)
Netherlands	IMRES B. V.	Medical equipment	27,600.00
Netherlands	IMRES B. V.	Pharmaceuticals, contraceptives, vaccines	32,296.00
Netherlands	IMRES B. V.	Transportation, storage, mail services	31,694.68
Netherlands	IMRES BV	Engineering and research services	96.00
Netherlands	IMRES BV	Pharmaceuticals, contraceptives, vaccines	24,992.82
Netherlands	IMRES BV	Transportation, storage, mail services	5,889.18
Netherlands	JAWAD MOHAMMED NASSIM	Management and admin services	90,004.00
Netherlands	Jelmer Hoogzaad	Management and admin services	34,276.50
Netherlands	Jelmer Hoogzaad	Transportation, storage, mail services	3,808.50
Netherlands	JOZEF DE BEUS	Management and admin services	56,000.00
Netherlands	JOZEF DE BEUS	Transportation, storage, mail services	2,300.00
	Maastricht University		
Netherlands Netherlands	•	Management and admin services	35,082.60
	MAGDA SEDRAK STEPANYAN	Furniture	30,252.00
Netherlands	Magda Stepanyan	Management and admin services	38,500.00
Netherlands	META META RESEARCH B.V.	Engineering and research services	5,300.00
Netherlands	META META RESEARCH B.V.	Public sector related services	26,360.00
Netherlands	MOUIN MAHMUD SALIM RABBANI	Management and admin services	36,000.00
Netherlands	Netherlands Organisation for Applied Sci	Management and admin services	30,000.00
Netherlands	NISSAN TRADING EUROPE LTD.	Motor vehicles and parts	526,995.00
Netherlands	REBELGROUP INTERNATIONAL BV	Management and admin services	127,514.40
Netherlands	REMEDIUS PIERRE PETRA RIJS	Management and admin services	36,000.00
Netherlands	ROBERTUS MARIA JOHANNES DUIJS	Management and admin services	61,946.23
Netherlands	Shipside Tax Free Cars B.V.	Motor vehicles and parts	31,936.17
Netherlands	SMARTMATIC INTERNATIONAL HOLDING B.V	Distribution equipment	652,667.76
Netherlands	SMARTMATIC INTERNATIONAL HOLDING B.V	IT and communications equipment	607,680.00
Netherlands	SMARTMATIC INTERNATIONAL HOLDING B.V	Management and admin services	10,741,797.13
Netherlands	SMARTMATIC INTERNATIONAL HOLDING B.V	Transportation, storage, mail services	65,149.32
Netherlands	STICHTING INTER DISPENSARY ASSOCIATION	Pharmaceuticals, contraceptives, vaccines	78,672.00
Netherlands	STICHTING INTER DISPENSARY ASSOCIATION	Transportation, storage, mail services	27,162.98
Netherlands	Stichting Spark	Management and admin services	266,113.07
Netherlands	Svizera Europe BV	Pharmaceuticals, contraceptives, vaccines	347,900.00
Netherlands	Svizera Europe BV	Transportation, storage, mail services	39,789.95
Netherlands	TAUW B.V.	Management and admin services	359,216.00
Netherlands	THE MEDICAL EXPORT GROUP B.V	Industrial manufacturing machinery	695,091.35
		•	
Netherlands	THE MEDICAL EXPORT GROUP B.V	Laboratory and testing equipment	1,096,035.89
Netherlands	THE MEDICAL EXPORT GROUP B.V	Live plant and animal material	556,182.53
Netherlands	THE MEDICAL EXPORT GROUP B.V	Medical equipment	2,081,237.74
Netherlands	THE MEDICAL EXPORT GROUP B.V	Pharmaceuticals, contraceptives, vaccines	109,002.73
Netherlands	THE MEDICAL EXPORT GROUP B.V	Transportation, storage, mail services	18,992.25
Netherlands	The Medical Export Group BV	Education and training services	46,755.00
Netherlands	The Medical Export Group BV	Medical equipment	994,843.97
Netherlands	TRIMBLE EUROPE B.V.	IT and communications equipment	43,275.00
Netherlands	TRIMBLE EUROPE B.V.	Management and admin services	43,275.00
Netherlands	WOMY EQUIPMENT SUPPLY BV.	Motor vehicles and parts	64,630.36
New Zealand	ANDREA EGAN	Management and admin services	97,750.00
New Zealand	Claudia Esther ELLIOTT	Management and admin services	32,146.00
New Zealand	David Ryan Orange	Management and admin services	30,140.00
New Zealand	IAN HOLLINS AND ASSOCIATES LIMITED	Office equipment	41,884.91
New Zealand	LANDCARE RESEARCH NEW ZEALAND LTD	Education and training services	33,475.00
New Zealand	Lesley Elaine Williams	Management and admin services	40,115.00
New Zealand	Microbyte Systems Ltd	Motor vehicles and parts	38,886.64
New Zealand	Microbyte Systems Ltd	Transportation, storage, mail services	2,918.41
New Zealand	NATIONAL INSTITUTE OF WATER & ATMOSPHERI	Engineering and research services	208,669.57
New Zealand	PACIFIC PARAMEDICAL TRAINING CENTRE	Healthcare services	87,300.56
New Zealand	PHILIP TORTELL	Management and admin services	42,649.50
New Zealand	QING GONG YANG	Management and admin services	40,168.56
New Zealand	THOMAS GRAEME WOODS	Management and admin services	42,857.14
New Zealand	VIDAK LTD	Furniture	156,124.37
New Zealand	VIDAK LTD	Transportation, storage, mail services	3,589.29
	MAURICIO JOSE RODRIGUEZ ROJAS	Management and admin services	69,800.00
Nicaragua Nicaragua		•	
S .	VANESSA ALEJANDRA PICHARDO ROJAS	Management and admin services	37,000.00
Niger	ATC Services (Analovi Top Com ATC)	Management and admin services	33,744.58
Niger	EGO PRESSE S.A	Editorial, design, graphic services	83,040.78
Niger	ENTREPRISE ABASS DAN BOUZOUA	Building and maintenance services	66,484.52
Niger	ENTREPRISE ALFILALY	Building and maintenance services	48,620.93
Niger	ENTREPRISE BEN CHERIF ABDINE	Building and maintenance services	104,606.76
Niger	ENTREPRISE CBTP/H	Building and maintenance services	39,533.27
Niger	ENTREPRISE HAMANI YACOUBA	Engineering and research services	216,724.16
Niger	ENTREPRISE MAHAMAN GARBA	Building and maintenance services	93,885.42
Niger	GAMMA INFORMATIQUES	Electrical systems components	11,772.45
Niger	GAMMA INFORMATIQUES	IT and communications equipment	4,116.51
Niger	GAMMA INFORMATIQUES	Office equipment	69,568.17
Niger	GROUPE MAGOR	Furniture	10,780.00
Niger	GROUPE MAGOR	IT and communications equipment	35,793.34
Niger	GROUPE MAGOR	Office equipment	432.06
Niger	GROUPE MAGOR	Printing, photo and AV equipment	898.72
Niger	GROUPE MAGOR	Tools and general machinery	23,764.00
Niger	IMPRIMERIE ALBARKA	Editorial, design, graphic services	76,968.13
Niger	INTER-HYDRO CONSULTANCY SERVICES	Farming, fishing, forestry services	79,750.00
-			
Niger	MAI MOUSSA BOUKAR GARBA	Tools and general machinery	44,026.05
Niger	NOUVELLE IMPRIMERIE DU NIGER	Editorial, design, graphic services	55,843.68
Niger	SEYNI SALOU	Management and admin services	41,348.00
Niger	TOYOTA GIBRALTAR STOCKHOLDINGS LTD	Motor vehicles and parts	160,941.34
Nigeria	ABUJA SHERATON HOTEL & TOWERS	Travel, food and lodging	124,622.96



Location of supplier UNDP continued	Supplier name	Category description	PO value (USD)
Nigeria	BBC PROFESSIONALS	Financial and insurance services	22,665.16
Nigeria	BBC PROFESSIONALS	Management and admin services	14,066.82
Nigeria	CENTRE FOR RES & INFO ON SUBSTANCE ABUSE	Education and training services	101,934.19
Nigeria	CENTRE FOR RES & INFO ON SUBSTANCE ABUSE	Organizations and clubs	241,420.67
Nigeria	CENTRE FOR THE RIGHT TO HEALTH	Education and training services	97,842.27
Nigeria	DISASTER WASTE RECOVERY LTD	Management and admin services	38,700.00
Nigeria	ECNIRP OIL & GAS LTD	Fuels and lubricants etc.	4,455,000.00
Nigeria	FREEDOM FOUNDATION FOR SOCIAL	Education and training services	98,985.19
Nigeria	GBADE SMITH	Management and admin services Travel, food and lodging	37,500.00
Nigeria Nigeria	GRAND HOTEL CONVENTION CENTRE & RESORT GRAND PARKVIEW ASTORIA LTD	Education and training services	34,651.94 16,278.26
Nigeria	GRAND PARKVIEW ASTORIA LTD	Travel, food and lodging	58,724.51
Nigeria	KENECHUKWU C.D. Esom	Management and admin services	55,250.00
Nigeria	KINGS GUARDS NIGERIA LIMITED	Public order and security services	297,084.36
Nigeria	KLEENOL NIGERIA LIMITED	Building and maintenance services	95,054.30
Nigeria	MOBILE MANNA FOUNDATION	Education and training services	99,397.12
Nigeria	ORA EGBUNIKE & ASSOCIATES	Building and maintenance services	42,381.85
Nigeria	OXFAM	Management and admin services	107,966.93
Nigeria	OXFAM NOVIB NIGERIA	Management and admin services	766,201.17
Nigeria	PAN LEARNING CENTRE LTD	Education and training services	538,384.83
Nigeria	SOCIETY FOR THE IMPROVEMENT OF RURAL	Education and training services	64,155.02
Nigeria	TRANSCORP HILTON HOTEL ABUJA	Travel, food and lodging	124,576.88
Norway	ANSA MASAUD	Management and admin services	150,000.00
Norway	Astrid SCHNITZER-SKJONSBERG	Management and admin services	29,850.00
Norway	Astrid SCHNITZER-SKJONSBERG	Transportation, storage, mail services	2,500.00
Norway	Carbon Limits AS	Engineering and research services	91,070.00
Norway	Cathrine Tranberg Haarsaker	Management and admin services	44,965.00
Norway	Claudia de Andrade Melim-McLeod	Management and admin services	99,000.00
Norway	DAG ERLEND NORDBY	Management and admin services	50,722.00
Norway	ELTEK AS	Building and maintenance services	2,686,528.00
Norway	ELTEK AS	Transportation, storage, mail services	93,447.25
Norway	EMPTOR INTERNATIONAL AS	Sports and recreational equipment	228,000.00
Norway	EMPTOR INTERNATIONAL AS	Transportation, storage, mail services	1,156,000.00
Norway	Jon Martin Trondalen	Management and admin services	170,150.00
Norway	KARE VOLLAN	Management and admin services	34,650.00
Norway	Kongensgate 12 AS	Management and admin services	54,526.87
Norway	Marlink Enterprise AS	Domestic appliances and electronics	27,050.00
Norway	Marlink Enterprise AS	Engineering and research services	3,907,604.00
Norway	NORSK ENERGI	Education and training services	83,614.00
Norway	Norwegian Refugee Council	Management and admin services	59,802.00
Norway	QUALITY HOTEL EXPO	Travel, food and lodging	39,389.74
Norway	SYSLAB INTERNATIONAL AS	Education and training services	110,443.00
Norway	W. Giertsen Energy Solutions AS	Distribution equipment	477,364.00
Norway	W. Giertsen Elellaurten	Transportation, storage, mail services	61,916.00 79,334.44
Norway	W.Giertsen Hallsystem	Electrical systems components	·
Norway Norway	W.Giertsen Hallsystem W.Giertsen Hallsystem	Engineering and research services	46,457.00 204,000.42
Pakistan	Abdul Wajid Usmani	Power generation machinery Management and admin services	57,372.35
Pakistan	Aiming Change for Tomorrow (ACT) Interna	Politics and civic affairs services	34,077.20
Pakistan	AKHUNZADA FAZAL JAMIL & CO	Building and maintenance services	88,628.49
Pakistan	AKHUNZADA FAZAL JAMIL & CO	Engineering and research services	137,294.60
Pakistan	Almurtaza Garment Machinery Co.	Education and training services	1,336.24
Pakistan	Almurtaza Garment Machinery Co.	Engineering and research services	1,603.49
Pakistan	Almurtaza Garment Machinery Co.	Financial and insurance services	268.87
Pakistan	Almurtaza Garment Machinery Co.	Industrial manufacturing machinery	85,457.24
Pakistan	Almurtaza Garment Machinery Co.	Transportation, storage, mail services	251.98
Pakistan	ALTERNATE ENERGY SYSTEMS	Electrical systems components	4,770.54
Pakistan	ALTERNATE ENERGY SYSTEMS	Engineering and research services	6,129.41
Pakistan	ALTERNATE ENERGY SYSTEMS	Industrial manufacturing services	5,324.48
Pakistan	ALTERNATE ENERGY SYSTEMS	Power generation machinery	84,581.08
Pakistan	ALTERNATE ENERGY SYSTEMS	Transportation, storage, mail services	524.70
Pakistan	APEX CONSULTING PAKISTAN	Engineering and research services	76,478.20
Pakistan	APEX CONSULTING PAKISTAN	Politics and civic affairs services	43,216.86
Pakistan	Arabian Sea Enterprises Ltd	Management and admin services	92,879.76
Pakistan	ASAD ABBAS MAKEN	Management and admin services	132,924.00
Pakistan	ASAD ABBAS MAKEN	Transportation, storage, mail services	5,093.00
Pakistan	Asian Trading Company	Furniture	238,735.09
Pakistan	ASSOCIATES IN DEVELOPMENT (PVT) LTD	Engineering and research services	35,633.69
Pakistan	Azmat Ali and Brothers	Engineering and research services	502,158.66
Pakistan	Bajaur Construction Company	Engineering and research services	104,226.52
Pakistan	CENTRE OF EXCELLENCE FOR RURAL DEV.	Organizations and clubs	181,458.37
Pakistan	CHANNEL-7 COMMUNICATIONS	Printing, photo and AV equipment	35,870.16
Pakistan	Collective for Scoial Science Research	Politics and civic affairs services	32,204.56
Pakistan	COMMUNITY HEALTHY ADVOCACY NETWORK AT	Politics and civic affairs services	88,756.38
Pakistan	COMSATS Internet Services	Engineering and research services	57,954.58
Pakistan	Dir Area Development Organization	Organizations and clubs	209,315.64
Pakistan	ECI PRIVATE LIMITED	Education and training services	63,927.09
Pakistan	Education Health Social Awareness & Reha	Organizations and clubs	61,151.96
Pakistan	FARAKH SAEED	Management and admin services	31,930.00
Pakistan	FARAKH SAEED	Transportation, storage, mail services	4,200.00
Pakistan	Foundation for Rural Development	Organizations and clubs	61,871.51
Pakistan	Geo Engineering & Construction Services	Engineering and research services	471,337.33
Pakistan	HADAF INTERNATIONAL	Building and maintenance services	57,617.53
Pakistan	HADAF INTERNATIONAL	Engineering and research services	339,183.60



Location of supplier UNDP continued	Supplier name	Category description	PO value (USD)
Pakistan	Haji Aurangzeb Khan Gandapur & Sons	Engineering and research services	330,869.85
Pakistan	Haji Iqbal Khan	Management and admin services	58,556.13
Pakistan	HAMID RAZA AFRIDI	Management and admin services	31,851.00
Pakistan	Hammad Yunus	Management and admin services	41,923.16
Pakistan	HAQ NAWAZ & BROTHERS	Engineering and research services	230,442.20
Pakistan	Haris Enterprises Pvt Ltd	Public order and security services	296,402.83
Pakistan	Haris Enterprises Pvt Ltd	Security and safety equipment	224,342.37
Pakistan	HASAAN KHAWAR	Management and admin services	144,709.10
Pakistan	HUJRA VILLAGE SUPPORT ORGANIZATION	Organizations and clubs	211,152.90
Pakistan	INSAF NETWORK PAKISTAN	Organizations and clubs	109,159.84
Pakistan	Islamabad Law Book House	Published products	73,001.08
Pakistan	KHALID AZIZ	Management and admin services	55,786.80
Pakistan Pakistan	LAHORE UNIVERSITY OF MANAGEMENT SCIENCE LEAD Pakistan	Education and training services	50,236.84 159,299.37
Pakistan	M/s Kamran Khan Kundi	Engineering and research services Engineering and research services	1,031,549.27
Pakistan	M/s Umar Rahman & Co	Engineering and research services	157,013.01
Pakistan	Maliha Hamid Hussein	Management and admin services	34,000.00
Pakistan	Management & Development Centre	Politics and civic affairs services	40,308.87
Pakistan	MARGALLA TRAVELS	Transportation, storage, mail services	41,012.25
Pakistan	MicroMerger Private Limited	Public sector related services	94,082.51
Pakistan	Mohmand Developer	Engineering and research services	526,927.59
Pakistan	Movenpick Hotel Karachi	Travel, food and lodging	32,992.63
Pakistan	MUHAMMED USMAN QAZI	Management and admin services	80,520.00
Pakistan	Mustehkam Construction	Building and maintenance services	32,400.90
Pakistan	Nadja Wuensche	Management and admin services	39,600.00
Pakistan	Noor Private Ltd	Laboratory and testing equipment	346,031.62
Pakistan	Noor Private Ltd	Security and safety equipment	590,227.29
Pakistan	Pearl Continental Hotel, Peshawar	Travel, food and lodging	33,895.75
Pakistan	PREMIER FURNITURE	Furniture	38,297.92
Pakistan	PREMIER FURNITURE	Transportation, storage, mail services	2,147.53
Pakistan	Rehman Construction Company	Engineering and research services	140,155.75
Pakistan	Rehman Construction Company	Management and admin services	42,502.29
Pakistan	Rehman Construction Company	Structures, construction components	140,808.76
Pakistan	School of Leadership Foundation	Education and training services	142,633.65
Pakistan	SERENA HOTEL QUETTA	Travel, food and lodging	49,706.91
Pakistan	Shaan International	Furniture	99,376.80
Pakistan Pakistan	SHAHID HAFIZ KARDAR SK ENTERPRISES	Management and admin services	32,442.65 34,906.31
Pakistan	SK ENTERPRISES SK ENTERPRISES	IT and communications equipment Office equipment	420.10
Pakistan	SK ENTERPRISES	Printing, photo and AV equipment	9,328.08
Pakistan	Spectra Engineering Solutions (Pvt) Ltd.	Engineering and research services	97,551.48
Pakistan	SUSTAINABLE DEVELOPMENT POLICY INSTITUTE	Engineering and research services	49,130.67
Pakistan	Syed Aftab Alam	Management and admin services	40,428.54
Pakistan	Syed Ali Hasan	Management and admin services	37,800.00
Pakistan	Syed Ali Hasan	Politics and civic affairs services	600.00
Pakistan	Syed Ali Hasan	Travel, food and lodging	1,400.00
Pakistan	TAIMUR KHILJI	Management and admin services	54,810.00
Pakistan	TARAQEE FOUNDATION	Politics and civic affairs services	39,412.81
Pakistan	TELENOR PAKISTAN PRIVATE (LTD)	IT and communications equipment	50,236.83
Pakistan	TOURISM PROMOTION SERVICES PAKISTAN) LTD	Management and admin services	1,081,233.45
Pakistan	TOYOTA ISLAMABAD MOTORS	Motor vehicles and parts	32,150.95
Pakistan	Umar Nadeem	Management and admin services	38,632.13
Pakistan	United Bank Limited	Politics and civic affairs services	515,095.15
Pakistan	WFP PAKISTAN IMPREST ACCOUNT	Management and admin services	241,995.96
Pakistan	Zeb Trading Corporation	Furniture	641,025.69
Pakistan	Zoheb Qasiml	Management and admin services	38,903.40
Panama	ALFREDO ALBERTO CASTILLERO CALVO	Management and admin services	60,000.00
Panama Panama	ANN LINNARSSON	Management and admin services	50,000.00
Panama Panama	ASOC DE HOMBRES Y MUJERES NVOS DE PANAMA ASOCIACION VIVIENDO POSITIVAMENTE	Healthcare services	48,754.67 61,823.55
Panama Panama	ASOCIACION VIVIENDO POSITIVAMENTE ASOCIACION VIVIENDO POSITIVAMENTE	Management and admin services	200,717.46
Panama Panama	B&S CONTRATISTAS, S.A.	Building and maintenance services	44,597.40
Panama	CATHALAC	Environmental services	588,855.40
Panama	CENTRO INTERACTIVO DE CAPACITACION SA	Education and training services	194,062.50
Panama	CGP CONSTRUCCION Y GESTION DE PROYECTOS	Environmental services	164,000.00
Panama	DATA SERVE, S.A.	IT and communications equipment	30,241.89
Panama	DELLOITTE,INC.	Financial and insurance services	75,810.00
Panama	DELOITTE, INC.	Financial and insurance services	33,100.00
Panama	FEVOS, S.A.	Management and admin services	46,500.00
Panama	FUNDACION CIUDAD DEL SABER	Management and admin services	636,312.04
Panama	FURSYS, S.A.	Furniture	34,958.59
Panama	GEOSOLUTIONS CONSULTING INC.	IT and communications equipment	43,680.00
Panama	GETECA PANAMA CORP., S.A.	Furniture	37,276.46
Panama	GIANLUCA MERLO	Management and admin services	50,575.00
Panama	GIRASOL OVERSEAS S.A.	Sports and recreational equipment	201,868.32
Panama	GIRASOL OVERSEAS S.A.	Structures, construction components	86,863.09
Panama	HARTIN TRADING, S.A.	Education and training services	137,552.80
Panama	IDEAL MUSIC CORP	Musical instruments and arts and crafts	2,440,000.00
Panama	IMPERIAL ZONA LIBRE, S.A	Domestic appliances and electronics	45,024.16
Panama	INSUMOS DE MAYAB S.A.	Industrial manufacturing services	188,125.83
Panama	INTEL LABORATORY INVESTMENT S.A	Office equipment	32,957.25
Panama	INTEL LABORATORY INVESTMENT S.A	Paper materials and products	19,355.85
Panama	IPSOS TMG PANAMA, S.A.	Management and admin services	58,500.00
Panama	JORGE ERNESTO ENRIQUEZ	Management and admin services	45,000.00



Location of supplier UNDP continued	Supplier name	Category description	PO value (USD)
Panama	LOGIC STUDIO, S.A.	Public sector related services	70,000.00
Panama	LUCIANA GABRIELA ESTEVE	Management and admin services	36,000.00
Panama	MARIA AMELIA DE LOURDES LANDAU RUIZ	Management and admin services	31,750.00
Panama	NELIDA E. GOMEZ QUINTERO	Management and admin services	35,000.00
Panama	OFFICE GALLERY S.A.	Furniture	31,622.76
Panama	OLGA LIDIA T. DE MURILLO	Management and admin services	36,000.00
Panama	OSSIA MUSIC CORP	Musical instruments and arts and crafts	90,428.92
Panama Panama	PANAMENA DE MOTORES, S.A.	Motor vehicles and parts	526,995.00
	PAULA ALEJANDRA ISTURIZ CAVERO	Management and admin services	86,896.00
Panama	PEDRO JOSE MENDEZ MORA	Management and admin services	48,000.00
Panama	PRIMER GRUPO DE SEGURIDAD TOTAL S A	Public order and security services	59,605.52
Panama	PROYECTOS, EJECUCION Y CONTROL DE OBRAS,	Management and admin services	742,000.70
Panama	PRYSMA SOCIAL CONSULTORES SA	Environmental services	37,225.00
Panama	QUATTROEFFE S.R.L.	Mineral and textile materials	33,364.67
Panama	Robert Andrew Rohlin	Management and admin services	38,100.00
Panama	ROBERTO EMILIO BACA PLAZAOLA	Management and admin services	30,000.00
Panama	RUBEN DARIO VARGAS FRANCO	Management and admin services	42,856.80
Panama	S. P. DEVELOPMENT GROUP INC.	Furniture	74,355.11
Panama	S. P. DEVELOPMENT GROUP INC.	Transportation, storage, mail services	2,520.50
Panama	SUPLIDORES ZONA LIBRE S.A	Structures, construction components	112,504.80
Panama	UNIMER, S.A.	Public sector related services	91,500.00
Panama	UNIVERSAL TRAVEL S.A.	Education and training services	405,497.74
Panama	UNIVERSAL TRAVEL S.A.	Management and admin services	438,145.87
Panama	UNIVERSAL TRAVEL S.A.	Travel, food and lodging	77,916.51
Panama	WILMER LEANDRO CASTAÑEDA CARRILLO	Management and admin services	62,920.00
Panama	ZUZANA TOLLRIANOVA	Management and admin services	51,100.00
Papua New Guinea	ALAMVILLE COMPANY LIMITED	Management and admin services	62,171.05
Papua New Guinea			148,335.00
·	Alice Brittain Plate	Management and admin services	,
Papua New Guinea	Anglo Pacific Research & Strategy Ltd	Politics and civic affairs services	31,500.00
Papua New Guinea	Anne Borrey	Management and admin services	44,000.00
Papua New Guinea	ASSEL TLEOF	Management and admin services	66,000.00
Papua New Guinea	BEMOBILE LIMITED	Editorial, design, graphic services	30,824.96
Papua New Guinea	Ben Ngava	Management and admin services	36,162.07
Papua New Guinea	Center for Climate Change & Sustainable	Travel, food and lodging	106,735.00
Papua New Guinea	CORAL SEA HOTELS	Education and training services	34,994.23
Papua New Guinea	DAVID MITCHELL	Management and admin services	30,197.37
Papua New Guinea	DIGICEL (PNG) LTD	Engineering and research services	82,198.89
Papua New Guinea	Ela Motors, Port Moresby, Pty Ltd	Motor vehicles and parts	63,501.37
Papua New Guinea	Ela Motors, Port Moresby, Pty Ltd	Transportation, storage, mail services	56,376.51
Papua New Guinea	ENERGY POWER SYSTEMS (PNG) LTD	Industrial manufacturing services	5,799.48
Papua New Guinea	ENERGY POWER SYSTEMS (PNG) LTD	Power generation machinery	48,709.99
Papua New Guinea	ESSJAY HIRE CARS	Travel, food and lodging	90,000.00
Papua New Guinea	G4S SECURE SOLUTIONS PNG LTD	Public order and security services	160,495.43
Papua New Guinea	GAZELLE INTERNATIONAL HOTEL	Travel, food and lodging	30,799.04
Papua New Guinea	GERARD NG KWANG HAN	Management and admin services	90,000.00
Papua New Guinea	HUDSON RAMATLAP	Management and admin services	78,988.95
Papua New Guinea	JOSEPHINE HAREPA	Management and admin services	41,780.54
Papua New Guinea	LAMANA HOTEL	Travel, food and lodging	42,243.30
Papua New Guinea	LIAMO REEF RESORT	Education and training services	37,900.99
Papua New Guinea	MEDIA NIUGINI LIMITED	Editorial, design, graphic services	30,000.00
Papua New Guinea	NASFUND PROPERTIES	Management and admin services	567,941.79
Papua New Guinea	NASFUND PROPERTIES	Public sector related services	90,529.35
Papua New Guinea	RUTH TURIA	Management and admin services	32,600.00
Paraguay	ADRA PARAGUAY	Politics and civic affairs services	73,529.37
Paraguay	ALFREDO SILVIO MOLINAS MALDONADO	Management and admin services	39,426.52
Paraguay	AZAR INTERNACIONAL SA	Travel, food and lodging	33,850.76
Paraguay	BARCOS Y RODADOS S.A.	Fuels and lubricants etc.	71,684.59
Paraguay	CONDOMINIO EDIFICIO FINANSUD	Management and admin services	109,350.37
Paraguay	CUEVAS HERMANOS S.A.	Motor vehicles and parts	36,818.00
Paraguay	DESARROLLO, PARTICIPACION Y CIUDADANIA	Management and admin services	132,816.45
Paraguay	MARCELO ADDARIO PAVON	IT and communications equipment	61,231.12
Paraguay	OMAR HUGO CASTORINO OTTO	Management and admin services	105,000.00
Paraguay	SAMBARIE SRL COMERCIAL E INDUSTRIAL	Motor vehicles and parts	
• •		•	70,000.00
Peru	ABS GROUP DEL PERU SOCIEDAD ANONIMA	Engineering and research services	45,090.00
Peru	BIOAQUAL S A C	Environmental services	74,921.38
Peru	CONSULTORES ASOC EN NATU Y DESARR SAC	Environmental services	42,958.51
Peru	DIAZ DE CERIO SAC	Editorial, design, graphic services	53,945.74
Peru	EL PACIFICO PERUANO-SUIZA CIA SEG Y REAG	Transportation, storage, mail services	38,232.00
Peru	EMILIO ALDO ROJAS RIMACHI	Management and admin services	32,518.10
Peru	FABRICA DE MALLAS CONDORITO SAC	Tools and general machinery	34,389.69
Peru	FEDERICO FERNANDO YEPES ALZA	Management and admin services	35,727.10
Peru	FRIONOX SAC	Furniture	7,176,000.00
Peru	FULL COLOR CREATIVE Y MARKETING SAC	Editorial, design, graphic services	316,658.83
Peru	HUMBERTO HERNAN CHIRINOS NUNEZ	Management and admin services	43,200.00
Peru	INDUSTRIAS SURCO SRL	Furniture	1,733,400.00
Peru	LUIS ANTONIO SANCHEZ PERALES	Management and admin services	74,989.32
Peru	LUIS LIMACHI HUALLPA	Management and admin services	49,290.56
Peru	MANUEL FRANCISCO MAVILA LOLI	Management and admin services	
		<u> </u>	43,896.88
Peru	MAQUINARIAS S.A.	Motor vehicles and parts	63,560.02
Peru	MARIA ROXANA PELAEZ GARMENDIA	Financial and insurance services	1,683.00
Peru	MARIA ROXANA PELAEZ GARMENDIA	Management and admin services	59,850.00
Peru	MERCADO CUSSIANOVICH OSCAR EDUARDO	Management and admin services	99,600.00
Peru	METAX INDUSTRIA Y COMERCIO S.A.C.	Furniture	3,281,400.00
Peru	NEGRAPATA S A C	Editorial, design, graphic services	37,665.10



Location of supplier UNDP continued	Supplier name	Category description	PO value (USD)
Peru	NELSON EDUARDO SHACK YALTA	Management and admin services	30,800.00
Peru	PONTIFICIA UNIVERSIDAD CATOLICA DEL PERU	Environmental services	66,789.83
Peru	PROYECTO DELTA S.A.C.	Engineering and research services	23,670,769.32
Peru	PROYECTOS Y CONTROL S.A.C.	Engineering and research services	34,935.32
Peru	QUAD/GRAPHICS PERU SA	Editorial, design, graphic services	418,957.34
Peru	TECNICAS METALICAS INGENIEROS SAC	Building and maintenance services	1,228,712.92
Peru	TOP SPORT INTERNATIONAL S.A.	Building and maintenance services	81,597.06
Peru	TOP SPORT INTERNATIONAL S.A.	Sports and recreational equipment	5,922.18
Peru	TRANSPORTES GIRASOLES SAC	Management and admin services	6,237,259.85
Peru	TRES COMUNICACIONES SAC	Education and training services	34,215.33
Peru	UNOPS	Engineering and research services	422,445.90
Peru	UNOPS	Management and admin services	140,815.10
Philippines	A.M.RAMOS TRADING INC A.M.RAMOS TRADING INC	Material handling machinery Musical instruments and arts and crafts	11,712.56
Philippines Philippines	A.M.RAMOS TRADING INC A.M.RAMOS TRADING INC		10,707.33 751.71
Philippines Philippines	A.M.RAMOS TRADING INC A.M.RAMOS TRADING INC	Paper materials and products	15,403.61
Philippines Philippines	A.M.RAMOS TRADING INC A.M.RAMOS TRADING INC	Published products Tools and general machinery	10,226.02
Philippines	ALLIANCE FOR IMPROVING HEALTH OUTCOMES,	Management and admin services	333.14
Philippines	ALLIANCE FOR IMPROVING HEALTH OUTCOMES,	Politics and civic affairs services	35,263.80
Philippines	Annabelle Cruz Trinidad	Management and admin services	116,568.02
Philippines	ATENEO DE DAVAO UNIVERSITY	Education and training services	49,869.61
Philippines	B VICENCIO CONSTRUCTION	Engineering and research services	675,343.30
Philippines	BANGSAMORO STUDY GROUP INC.	Organizations and clubs	41,242.35
Philippines	BASEY GENERAL MERCHANDISE	Electronic components	2,153.41
Philippines	BASEY GENERAL MERCHANDISE	Industrial manufacturing services	9,112.51
Philippines	BASEY GENERAL MERCHANDISE	Mineral and textile materials	34,686.33
Philippines	BASEY GENERAL MERCHANDISE	Tools and general machinery	301.34
Philippines	BRGY. 61 YOLANDA SURVIVORS AND	Politics and civic affairs services	42,493.96
Philippines	CENON BOTE PADOLINA	Management and admin services	73,875.82
Philippines	CPRM CONSULTANTS, INC.	Management and admin services	334.14
Philippines	CPRM CONSULTANTS, INC.	Politics and civic affairs services	87,052.50
Philippines	DAAN BOOM	Management and admin services	60,144.00
Philippines	DAKILA TRADING CORPORATION	Farming, fishing equipment	78,343.13
Philippines	DAKILA TRADING CORPORATION	Management and admin services	2,350.29
Philippines	DAVID F ABBOTT	Management and admin services	30,773.00
Philippines	DAVID FRANK ABBOTT	Management and admin services	94,500.00
Philippines	DAVID FRANK ABBOTT	Transportation, storage, mail services	22,336.86
Philippines	DYD REFRIGERATION SYSTEMS, INC	Engineering and research services	44,989.75
Philippines	EASTERN PLASTIC	Farming, fishing equipment	36,166.37
Philippines	Elvira Genoguin Ramos	Management and admin services	38,464.97
Philippines	EMBASSY OF SWITZERLAND - TJRC	Organizations and clubs	191,016.74
Philippines	EMERGENT VENTURES INTERNATIONAL PTE LTD	Environmental services	30,050.00
Philippines	EMERGENT VENTURES INTERNATIONAL PTE LTD	Management and admin services	901.50
Philippines	FOUNDATION FOR THE PHILIPPINE	Management and admin services	57,931.34
Philippines	GEMORA ELECTRONIC MARKETING AND SERVICES		37,659.76
Philippines	GOETZ MOVING AND STORAGE, INC.	Transportation, storage, mail services	1,593,727.64
Philippines	GRAHAM JOHNSON-JONES	Management and admin services	75,000.00
Philippines	HP PPS PHILIPPINES INC	IT and communications equipment	4,744,543.00
Philippines	HP PPS PHILIPPINES INC	Management and admin services	81,026.22
Philippines	HP PPS PHILIPPINES INC	Transportation, storage, mail services	18,553.00
Philippines	INFRATEX ENVIRONMENTAL SERVICES INC	Engineering and research services	133,749.53
Philippines	INSTITUTE FOR AUTONOMY AND GOVERNANCE,	Organizations and clubs	48,119.60
Philippines	JEROME AGLIAM	Management and admin services	109,746.91
Philippines	JOSE IBARRA A. ANGELES	Management and admin services	38,687.60
Philippines Philippines	JUAN MAYO MELLA RAGRAGIO JUAN MAYO MELLA RAGRAGIO	Management and admin services	37,431.00 2,000.00
Philippines	LEYTE HOME DEPOT	Transportation, storage, mail services Electronic components	210.04
Philippines	LEYTE HOME DEPOT	Industrial manufacturing services	73,492.93
Philippines	LEYTE HOME DEPOT	Management and admin services	488.28
Philippines	LEYTE HOME DEPOT	Structures, construction components	184.54
Philippines	LEYTE HOME DEPOT	Tools and general machinery	933.30
Philippines	LM BALTONADO CONSTRUCTION	Engineering and research services	237,445.11
Philippines	LTZ CONSTRUCTION	Building and maintenance services	66,089.73
Philippines	MAXIMA MACHINERIES, INC.	Management and admin services	3,827.48
Philippines	MAXIMA MACHINERIES, INC.	Motor vehicles and parts	280,755.79
Philippines	MINDANAO ACTION FOR PEACE AND DEVT	Management and admin services	104.07
Philippines	MINDANAO ACTION FOR PEACE AND DEVT	Organizations and clubs	44,104.73
Philippines	MINDANAO NEWS AND INFORMATION CENTER	Public sector related services	45,342.46
Philippines	MOTHERS FOR PEACE SOCIAL ENTERPRISE INC.	Organizations and clubs	30,926.56
Philippines	MYRNA E. CALAG	Management and admin services	30,161.85
Philippines	NAGA CITY PEOPLE'S COUNCIL, INC.	Organizations and clubs	120,518.24
Philippines	NEW HOMEWORKERS ASSOCIATION	Politics and civic affairs services	68,643.70
Philippines	NEXTGEN COMMERCIAL	Musical instruments and arts and crafts	10,150.64
Philippines	NEXTGEN COMMERCIAL	Office equipment	10,263.43
Philippines	NEXTGEN COMMERCIAL	Paper materials and products	1,122.33
Philippines	NEXTGEN COMMERCIAL	Published products	24,000.31
Philippines	NEXTGEN COMMERCIAL	Tools and general machinery	1,571.16
Philippines	NISA UL HAQQ FI BANGSAMORO, INC.	Organizations and clubs	40,649.86
Philippines	Noel Arguelles Puno	Management and admin services	96,346.29
Philippines	ORIENT INTEGRATED DEVT CONSULTANTS INC.	Management and admin services	44.85
Philippines	ORIENT INTEGRATED DEVT CONSULTANTS INC.	Politics and civic affairs services	71,219.59
Philippines	ORMOC MACMERCURY HARDWARE	Electrical systems components	610.25
Philippines	ORMOC MACMERCURY HARDWARE	Electronic components	4,480.09
Philippines	ORMOC MACMERCURY HARDWARE	Structures, construction components	59,519.38



Location of supplier UNDP continued	Supplier name	Category description	PO value (USD)
Philippines	PATRICIA DIEGO AGUAYO	Management and admin services	129,450.00
Philippines	PHIL MARITIME RESERACH STUDIES AND	Management and admin services	49,455.57
Philippines	PHILIPPINE COOPERATIVE CENTRAL FUND	Education and training services	50,260.91
Philippines	PHILIPPINE RURAL RECONSTRUCTION MOVEMENT	Education and training services	52,231.34
Philippines	PROPMECH CORPORATION	Power generation machinery	180,815.25
Philippines	PTG TRANSPORT	Transportation, storage, mail services	86,721.00
Philippines	R U FOUNDRY	Farming, fishing equipment	37,603.57
Philippines	R U FOUNDRY	Management and admin services	637.35
Philippines	RCBC REALTY CORPORATION	Management and admin services	1,177,779.26
Philippines	REGINALD MANAL PASTRANA	Management and admin services	55,200.00
Philippines	ROBBIE'S BIO-ORGANIC PRODUCTS	Live plant and animal material	67,490.21
Philippines	RODOLFO JR. JUAN	Management and admin services	87,490.00
Philippines	RUHIYYA BAGHIROVA	Management and admin services	41,107.50
Philippines	SCAN GLOBAL LOGISTICS (PHILIPPINES),INC.	Transportation, storage, mail services	169,032.69
Philippines	TAAL VISTA HOTEL	Education and training services	32,415.96
Philippines	TACLOBAN ACME HARDWARE CO., INC.	Industrial manufacturing services	37,759.75
Philippines	THE COUNTRY CLUB AT TAGAYTAY HIGHLANDS,	Education and training services	32,473.38
Philippines	THE COUNTRY CLUB AT TAGAYTAY HIGHLANDS,	Management and admin services	487.10
Philippines	TOYOTA OTIS,INC.	Motor vehicles and parts	33,856.04
Philippines	UNITED YOUTH FOR PEACE AND DEVELOMENT,	Organizations and clubs	37,438.32
Philippines	V.T. LAGUYO CONSTRUCTION, INC.	Engineering and research services	614,840.60
Poland	AGNIESKA ANNA BROCKA	Management and admin services	60,869.62
Poland	ECORYS POLSKA SP ZOO	•	44,975.00
Poland	ECORYS POLSKA SP ZOO	Education and training services Public sector related services	35,980.00
			35,980.00
Poland	Jagoda WALOREK	Management and admin services	
Poland	Korporacja Wschód Sp z o.o.	Transportation, storage, mail services	196,713.09
Poland	Mondecom SP z.o.o.	Transportation, storage, mail services	48,600.00
Poland	Zgrzywa Ewa	Management and admin services	48,750.00
Portugal	CARLOS ALBERTO MARCELINO DE ALBUQUERQUE	Management and admin services	69,760.00
Portugal	EDP INTERNACIONAL SA	Farming, fishing, forestry services	94,760.31
Portugal	EDUARDO M VAL MENDES CARQUEIJEIRO	Management and admin services	30,190.00
Portugal	GALUCHO INDUSTRIAS METALOMECANICAS SA	Farming, fishing equipment	31,973.00
Portugal	GALUCHO INDUSTRIAS METALOMECANICAS SA	Transportation, storage, mail services	12,402.00
Portugal	GESTO ENERGIA, S.A.	Engineering and research services	49,923.28
Portugal	HELGA MARIA MAGALHAES MARQUES PINTO	Management and admin services	134,068.70
Portugal	ILC-INST LAB E CIENTIF LDA	Farming, fishing equipment	80,374.80
Portugal	ISCTE-INSTITUTO UNIVERSITÁRIO DE LISBOA	Management and admin services	107,329.58
Portugal	Jeremy Julian Sarkin	Management and admin services	56,926.00
Portugal	JOSE PEDRO MARTINS BARATA	Management and admin services	99,185.00
Portugal	Mark Willis	Management and admin services	44,000.00
Portugal	QUIDGEST CONSULTORES GESTAO, S.A.	Public sector related services	44,172.00
Portugal	TIMOTEO CAETANO FERREIRA	Management and admin services	57,270.20
Portugal	VANINA CHANTAL DE OLIVEIRA M.M MARCELINO	Management and admin services	79,972.00
Republic of Korea	APACK, INC.	Management and admin services	61,392.00
Republic of Korea	HOTEL LOTTE	Travel, food and lodging	48,782.57
Republic of Korea	Hotel President	Travel, food and lodging	39,375.06
Republic of Korea	Korea Institute of Public Adminstration	Education and training services	436,792.40
Republic of Korea	Sheraton Seoul Palace Hotel	Travel, food and lodging	37,000.03
Republic of Korea	Standard Diagnostics	Laboratory and testing equipment	560,354.75
Republic of Korea	Standard Diagnostics	Medical equipment	294,223.68
Republic of Korea	Standard Diagnostics	Motor vehicles and parts	5,400.00
Republic of Korea	Standard Diagnostics	Sports and recreational equipment	34,858.50
Republic of Korea	Standard Diagnostics	Transportation, storage, mail services	141,790.59
Republic of Korea	STANDARD DIAGNOSTICS INC	Medical equipment	555,106.50
Republic of Korea	STANDARD DIAGNOSTICS INC	Transportation, storage, mail services	62,600.00
Republic of Korea	STANDARD DIAGNOSTICS INC.	Medical equipment	2,737,850.50
Republic of Korea	STANDARD DIAGNOSTICS INC.	Transportation, storage, mail services	48,382.00
·			39,393.63
Republic of Moldova Republic of Moldova	(R) ANODILIA SRL (R) AO ALTERNATIVE INTERNATIONALE DE	Education and training services Education and training services	206,444.00
·			54,980.00
Republic of Moldova Republic of Moldova	(R) AO EXPERT GRUP (R) AO EXPERT GRUP	Engineering and research services Politics and civic affairs services	71,199.00
·	(R) AUTOCONCORD SRL		
Republic of Moldova	· /	Domestic appliances and electronics	910.00
Republic of Moldova	(R) AUTOCONCORD SRL	Motor vehicles and parts	204,400.00
Republic of Moldova	(R) AUTOCONCORD SRL	Security and safety equipment	14,490.00
Republic of Moldova	(R) BASADORO AGROTEH SRL	Farming, fishing equipment	93,170.00
Republic of Moldova	(R) BASADORO AGROTEH SRL	Motor vehicles and parts	529,330.00
Republic of Moldova	(R) BCI BUSINESS CONSULTING INSTITUTE	Management and admin services	71,331.00
Republic of Moldova	(R) BCI BUSINESS CONSULTING INSTITUTE	Politics and civic affairs services	170,010.00
Republic of Moldova	(R) BDR ASSOCIATES	Public sector related services	31,200.00
Republic of Moldova	(R) CANDISGAZ SRL	Engineering and research services	80,400.00
Republic of Moldova	(R) CENTRUL NAT DE ASISTENTA CONTACT	Education and training services	100,632.51
Republic of Moldova	(R) COMITEK SRL	Printing, photo and AV equipment	31,191.00
Republic of Moldova	(R) CONSTANTA PRIM SRL	Engineering and research services	45,000.00
Republic of Moldova	(R) CONTINENT SRL	Motor vehicles and parts	30,430.00
Republic of Moldova	(R) ESEMPLA SYSTEMS SRL	Public sector related services	42,886.00
Republic of Moldova	(R) FCPC DATA CONTROL SRL	Medical equipment	110,824.61
Republic of Moldova	(R) FORS COMPUTER SRL	Electrical systems components	6,802.00
Republic of Moldova	(R) FORS COMPUTER SRL	IT and communications equipment	137,623.00
Republic of Moldova	(R) FORS COMPUTER SRL	Management and admin services	480.00
Republic of Moldova	(R) GIESENA SRL	Engineering and research services	576,089.27
Republic of Moldova	(R) ICS LAND SUPPORT SYSTEMS SRL	Farming, fishing, forestry services	60,000.00
Republic of Moldova	(R) ICS SOFTLINE INTERNATIONAL SRL	IT and communications equipment	39,150.00
Republic of Moldova	(R) ICS SOFTLINE INTERNATIONAL SRL	Security and safety equipment	3,390.00
	• •	, , ,	
Republic of Moldova	(R) IDIS VIITORUL	Education and training services	50,682.50



Location of supplier UNDP continued	Supplier name	Category description	PO value (USD)
Republic of Moldova	(R) IDIS VIITORUL	Engineering and research services	44,680.00
Republic of Moldova	(R) IDIS VIITORUL	Politics and civic affairs services	51,928.75
Republic of Moldova	(R) IGC CONSTRUCT SRL	Engineering and research services	65,663.00
Republic of Moldova	(R) II PADURET ALEXANDRU	Engineering and research services	267,647.90
Republic of Moldova	(R) IM LIUPAS IMOBIL SRL	Management and admin services	170,869.27
Republic of Moldova	(R) INSTITUTUL DE DEZVOLTARE URBANA	Politics and civic affairs services	214,455.00
Republic of Moldova	(R) INSTITUTUL DE REFORME PENALE	Financial and insurance services	90,000.00
Republic of Moldova	(R) IZODROMGAZ SRL	Engineering and research services	120,000.00
Republic of Moldova	(R) IZODROMGAZ SRL	Public sector related services	143,517.59
Republic of Moldova	(R) LINIA AND CO SRL	Engineering and research services	366,177.66
Republic of Moldova	(R) MARCONEX PRIM SRL	Engineering and research services	216,276.36
Republic of Moldova	(R) MONCOMTEX SRL	Engineering and research services	82,335.27
Republic of Moldova	(R) NP TORGOVO PROMYSHLENNAYA PALATA PI	MR Management and admin services	74,091.00
Republic of Moldova	(R) NRG INTERACTIV SRL	Management and admin services	44,785.00
Republic of Moldova	(R) OOO IATI	Engineering and research services	321,994.41
Republic of Moldova	(R) PRESTIGIU AZ SRL	Building and maintenance services	90,211.07
Republic of Moldova	(R) PRESTIGIU AZ SRL	Engineering and research services	30,000.00
Republic of Moldova	(R) PROCONSULTING SRL	Politics and civic affairs services	427,170.20
Republic of Moldova	(R) PROIMAGINE SRL	Education and training services	31,317.12
Republic of Moldova	(R) PROIMAGINE SRL	Travel, food and lodging	2,806.59
Republic of Moldova	(R) SA DARNIC GAZ	Engineering and research services	1,268,857.24
Republic of Moldova	(R) SC ALEXDAN SRL	Engineering and research services	52,300.00
Republic of Moldova	(R) SC INFO TRUST CONSULTING SRL	Financial and insurance services	158,400.00
Republic of Moldova	(R) SC LEVPROCONS SRL	Engineering and research services	162,414.43
Republic of Moldova	(R) SC OWH STUDIO SRL	Public sector related services	77,600.00
Republic of Moldova	(R) SC PROVALENTA GRUP SRL	Engineering and research services	258,013.51
Republic of Moldova	(R) SOFT TEHNICA SRL	Management and admin services	38,889.00
Republic of Moldova	(R) STAGOR SRL	Engineering and research services	239,493.60
Republic of Moldova	(R) VOIAJ INTERNATIONAL SRL	Travel, food and lodging	30,549.74
Republic of Moldova	FUNDACJA SOLIDARNOSCI MIEDZYNARODOWEJ	RM Education and training services	35,320.00
Republic of Moldova	Irina Tisacova	Management and admin services	38,130.00
Republic of Moldova	Irina Tisacova	Travel, food and lodging	2,930.00
Réunion	GIE MAREX	Environmental services	49,744.73
Romania	ADARA MEDIA SRL	Management and admin services	60,000.00
Romania	ADARA MEDIA SRL	Transportation, storage, mail services	3,000.00
Romania	ARABESQUE srl	Politics and civic affairs services	166,306.53
Romania	CAMELIA GHEORGHE	Management and admin services	38,928.00
Romania	DELIA MARIA OPREA	Management and admin services	30,000.00
Romania	Florin-Eduard Marin	Management and admin services	34,500.00
Romania	INSTITUTUL NATIONAL DE CERCETARE	Engineering and research services	288,858.00
Romania	INTERNATIONAL CONSULTING EXPERTISE SRL	Education and training services	66,500.00
Romania	IOT SOLUTIONS AND CONSULTING SRL	Education and training services	35,735.00
Romania	MONICA MOLDOVAN	Management and admin services	32,460.00
Romania	SC ADWISE CONNECTION SRL	Editorial, design, graphic services	41,425.58
Romania	SC GREENSOFT SRL	Education and training services	38,194.00
Romania	SC GREENSOFT SRL	Engineering and research services	103,800.00
Romania	SC IELLO DEV SRL	Engineering and research services	34,000.00
Russian Federation	GAZ GROUP COMMERCIAL VEHICLES, LLC	Building and construction machinery	426,000.00
Russian Federation	GAZ GROUP COMMERCIAL VEHICLES, LLC	Management and admin services	44,000.00
Russian Federation	Hay Group LLC	Politics and civic affairs services	830,874.73
Russian Federation	HIGHER SCHOOL OF ECONOMICS NRU	Education and training services	38,823.46
Russian Federation	N.N. Zubov's State Oceanographic Institu	Chemicals	12,000.00
Russian Federation	N.N. Zubov's State Oceanographic Institu	Environmental services	6,333.00
Russian Federation	N.N. Zubov's State Oceanographic Institu	Farming, fishing, forestry services	19,600.00
Russian Federation	N.N. Zubov's State Oceanographic Institu	Management and admin services	46,760.00
Russian Federation	N.N. Zubov's State Oceanographic Institu	Transportation, storage, mail services	12,100.00
Russian Federation	OOO TD DONSKOY AGROKHIM TSENTR	Management and admin services	44,469.00
Russian Federation	OOO TD DONSKOY AGROKHIM TSENTR	Transportation, storage, mail services	577.00
Russian Federation	P.P.Shirshov institute of oceanologyRAS	Chemicals	9,741.00
Russian Federation	P.P.Shirshov institute of oceanologyRAS	Environmental services	11,534.00
Russian Federation	P.P.Shirshov institute of oceanologyRAS	Farming, fishing, forestry services	8,399.00
Russian Federation	P.P.Shirshov institute of oceanologyRAS	Management and admin services	88,880.00
Russian Federation	P.P.Shirshov institute of oceanologyRAS	Transportation, storage, mail services	57,740.00
Russian Federation	Smart Systems	Engineering and research services	147,892.00
Russian Federation	VSEROSSIISKII NAUCHNO ISSLEDOVATELSKII	Environmental services	74,964.00
Russian Federation	WORLD HEALTH ORGANIZATION IN RF	Management and admin services	291,879.11
Rwanda	ALEXIS SIXELA NIMBONA	Management and admin services	55,000.00
Rwanda	GREEN WORLD CONSULT LTD	Farming, fishing, forestry services	49,762.00
Rwanda	PRICEWATERHOUSECOOPERS	Management and admin services	43,200.00
Rwanda	RUTAGYENGWA CHARLES	Management and admin services	42,000.00
Rwanda	YOON KYUNG LEE	Management and admin services	157,500.00
Saint Kitts and Nevis	CLAUDIA AMELIA DREW	Management and admin services	35,533.98
Saint Kitts and Nevis	ST. KITTS-NEVIS-ANGUILLA TDC	Motor vehicles and parts	125,100.00
Saint Lucia	JULIE VANESSA XAVIER	Management and admin services	47,051.80
Saint Lucia	KURT DENZIL PROSPERE	Management and admin services	34,449.36
Saint Lucia	TECLA ARMOR FONTENARD	Management and admin services	60,360.00
Samoa	ANZ Bank	Travel, food and lodging	46,365.00
Samoa	ASCO Motors	Motor vehicles and parts	69,845.83
Samoa	Cedric Milton Schuster	Management and admin services	217,750.00
Samoa	CONSERVATION INTERNATIONAL FOUNDATION	Management and admin services	161,570.00
Samoa	Francesca Mondello	Management and admin services	36,000.00
Samoa	Hyundai Automotive Samoa	Motor vehicles and parts	36,588.80
Samoa	Island Rock Company Limited	Electrical systems components	8,505.14
Samoa	Island Rock Company Limited	IT and communications equipment	22,111.55
	iolana i took oompany Ellillou	a coaca.cono oquipinoni	22,111.00



Location of supplier UNDP continued	Supplier name	Category description	PO value (USD)
Samoa	Kramer Ausenco Samoa Limited	Management and admin services	80,000.00
Samoa	Matagialofi Lua'iufi	Management and admin services	53,680.36
Samoa	Satui Dorothy Bentin	Management and admin services	94,050.00
Samoa	TEPA SUAESI	Management and admin services	55,050.42
Samoa	Tusani losefatu (Joe) Reti	Management and admin services	77,650.30
Samoa	USP ALAFUA CAMPUS	Management and admin services	32,000.00
Sao Tome and Principe	CIEM LDA	Laboratory and testing equipment	110,326.95
Sao Tome and Principe	EGECON	Engineering and research services	305,249.24
Sao Tome and Principe	MSC FABRICAS AGRICOLAS	Farming, fishing, forestry services	445,937.79
Sao Tome and Principe	VWR International	Medical equipment	36,553.80
Sao Tome and Principe	VWR International	Transportation, storage, mail services	17,500.00
Saudi Arabia	Bait Anmar Est	Building and maintenance services	117,531.32
Saudi Arabia	Enterprise Integrated Solution Est.	Management and admin services	111,000.00
Saudi Arabia	Mohamed Zaar Ayed AlAjmi	Motor vehicles and parts	56,784.86
Saudi Arabia	Saudi Xerox Agencies Company	Office equipment	32,791.26
Senegal	ADAMA LY	Management and admin services	27,000.00
Senegal	ADAMA LY	Transportation, storage, mail services	1,430.00
Senegal	ADAMA LY	Travel, food and lodging	7,678.00
Senegal	AGRIPRO TV	Farming, fishing equipment	1,927,480.34
Senegal	Amadou Sada Sarr	Management and admin services	37,525.35
Senegal	Babacar NDOYE	Management and admin services	38,551.00
Senegal	BUREAU VERITAS SAU	Engineering and research services	31,588.27
Senegal	CARITAS KAOLACK	Politics and civic affairs services	98,829.70
Senegal	CGC INTL SENEGAL	Engineering and research services	1,924,058.48
Senegal	CHEIKH AMADOU BAMBA THIOYE	Management and admin services	40,860.89
Senegal	CHEIKH DIENE	Management and admin services	35,023.62
Senegal	CHEIKH FAYE	Management and admin services	32,400.00
Senegal	COMPAGNIE SAHELIENNE D'ENTREPRISES	Engineering and research services	2,748,628.13
Senegal	CSI MATFORCE	Farming, fishing equipment	587,386.23
Senegal	DENYSE AKAYEZU	Management and admin services	48,472.31
Senegal	DIA IBRAHIMA	Management and admin services	30,600.66
Senegal	Djoume Sylla	Financial and insurance services	36.10
Senegal	Djoume Sylla	Management and admin services	37,328.00
Senegal	ECORE SA	Engineering and research services	1,259,090.21
Senegal	ELEVOLUTION ENGENHARIA SA	Engineering and research services	266,565.83
Senegal	ENTREPRISE DA ROSA SUARL	Engineering and research services	1,719,153.12
Senegal	ESRI SENEGAL SARL	IT and communications equipment	132,124.94
Senegal	FALL JEAN PIERRE YVON	Management and admin services	38,867.10
Senegal	FAYE CHEIKH	Management and admin services	35,240.00
Senegal	FORAMAT SARL	Engineering and research services	326,280.73
Senegal	GEOTOP INGENIERIE	Engineering and research services	395,956.79
Senegal	GROUPE THIAYTOU	Engineering and research services	1,148,189.95
Senegal	GROUPEMENT CSTI BDTP	Engineering and research services	2,013,905.74
Senegal	GROUPEMENT D'ENTREPRISES EAK/GCI AF	Engineering and research services	449,435.42
Senegal	GROUPEMENT SGTP EGX	Engineering and research services	170,346.80
Senegal	GROUPEMENT SLS/SBM	Engineering and research services	2,272,212.72
Senegal	HELALI THINUS BRIGITTE	Management and admin services	36,947.00
Senegal	HYDROCONSULT INTERNATIONAL	Engineering and research services	464,396.68
Senegal	I-CONS SA	Engineering and research services	2,472,401.70
Senegal	IDEV-ic/SEMIS	Engineering and research services	352,252.19
Senegal	INITIATIVE PROSPECTIVE AGRICOLE RURALE	Engineering and research services	50,318.65
Senegal	LES SPECIALISTES DE L'ENERGIE	Engineering and research services	1,391,131.34
Senegal	Lucile E. Chantal Gingembre Chevalier	Management and admin services	112,980.00
Senegal	MINTECH INTERNATIONAL	Engineering and research services	306,482.59
Senegal	MOORE STEPHENS LLP	Financial and insurance services	50,244.93
Senegal	MOORE STEPHENS LLP	Travel, food and lodging	185.53
Senegal	MOUHAMADOU MEDIOUF DIOP	Management and admin services	30,869.79
Senegal	MOUSTAPHA DIAGNE	Management and admin services	32,688.74
Senegal	NEGODIS	Farming, fishing equipment	3,809,717.38
Senegal	NGOM DJIBRIL	Management and admin services	30,210.00
Senegal	NOUVELLE SOC. DES MINES ET DES TRA. PUBL	Engineering and research services	2,445,660.00
Senegal	ODILE SIMON	Management and admin services	33,220.00
Senegal	PDI SA	Farming, fishing equipment	380,851.81
Senegal	PROSE SARL	Engineering and research services	42,408.52
Senegal	Radisson SAS Hotel	Financial and insurance services	13.98
Senegal	Radisson SAS Hotel	Travel, food and lodging	32,740.30
Senegal	SADE SENEGAL	Engineering and research services	4,081,072.29
Senegal	SAFEC SAFEC	Engineering and research services Engineering and research services	336,096.81
Senegal	SAKHO YOUSSOUF	Management and admin services	34,140.00
Senegal	SALIOU MBODJ	Engineering and research services	53,560.00
Senegal	SALL SAO MOHAMED	Management and admin services	34,070.00
Senegal	SAME DIOUF	<u> </u>	
-		Management and admin services	83,295.24
Senegal	SCI - WOLLE S.A.	Management and admin services	506,528.85
Senegal	SEMIS SARL	Engineering and research services	64,546.90
Senegal	SENTEER/PERFIBESA	Engineering and research services	1,061,785.69
Senegal	SETICO INGENIEURS CONSEILS	Engineering and research services	574,758.62
Senegal	SGS SENEGAL S.A	Engineering and research services	283,838.48
Senegal	SISMAR	Farming, fishing equipment	723,865.91
Senegal	SKY SENEGAL SUARL	Engineering and research services	1,371,946.00
Senegal	SOCIETE APAVE SAHEL SA	Engineering and research services	259,550.08
Senegal	SOCIETE CENTRALE DES TRAVAUX	Engineering and research services	367,104.91
Senegal	SOCIETE D'EQUIPEMENT ET DE CONSTRUCTION	Building and maintenance services	710,025.00
Senegal	SOCIETE D'EQUIPEMENT ET DE CONSTRUCTION	Engineering and research services	47,335.00
Senegal	SOCIETE INGENIEURS CONSULTANTS ASSOCIES	Engineering and research services	456,217.19



Location of supplier UNDP continued	Supplier name	Category description	PO value (USD)
Senegal	SOCIETE SVTP SAHE	Engineering and research services	9,840,975.91
Senegal	SOLENE AFRIQUE DE L'OUEST	Engineering and research services	523,992.01
Senegal	SOMAPHY WEST AFRICA SA	Farming, fishing equipment	2,663,445.03
Senegal	SOTRACOM SOCIETE ANONYME	Engineering and research services	2,527,041.65
Senegal	TECHNIPLAN SARL	Engineering and research services	166,678.73
Senegal	TECHNOLOGIES CONSULTING SERVICE	Financial and insurance services	-
Senegal	TECHNOLOGIES CONSULTING SERVICE	IT and communications equipment	54,216.83
Senegal	TECHNOLOGIES CONSULTING SERVICE	Office equipment	16,889.26
Senegal	TECHNOLOGIES CONSULTING SERVICE	Power generation machinery	12,182.85
Senegal	TECHNOSOL	Engineering and research services	200,795.01
Senegal Senegal	TERROU - BI TERROU - BI	Financial and insurance services	46,233.56
Senegal	THIAM ABDOU SALAM	Travel, food and lodging Management and admin services	33,940.78
Senegal	URBAINE D'ENTREPRISE	Distribution equipment	1,181,253.66
Senegal	URBAINE D'ENTREPRISE	Engineering and research services	252,272.56
Senegal	URBAINE D'ENTREPRISE	Farming, fishing equipment	721,157.69
Senegal	URBAINE D'ENTREPRISE	Mining and well drilling equipment	166,739.25
Senegal	URBAINE D'ENTREPRISE	Transportation, storage, mail services	9,056.82
Serbia	A.D. Vodoprivreda	Engineering and research services	33,096.00
Serbia	Alef Distribucija Adria doo	Engineering and research services	11,475.41
Serbia	Alef Distribucija Adria doo	IT and communications equipment	96,884.51
Serbia	Aleksandar Tomic PR Konsalting	Management and admin services	39,780.00
Serbia	Algotech	IT and communications equipment	35,475.00
Serbia	Bates d.o.o.	Structures, construction components	47,950.00
Serbia	Dejan VURUNA	Management and admin services	93,600.00
Serbia	Dekadas	Printing, photo and AV equipment	31,690.36
Serbia	Delight doo	Furniture	46,079.15
Serbia	Dragan TOMIC	Management and admin services	33,415.48
Serbia	ELEKTROVOLT DOO	Engineering and research services	212,177.36
Serbia Serbia	ELSAT DOO ENERGOPROJEKT ENTEL A.D. BEOGRAD	Engineering and research services Engineering and research services	235,841.16 103,520.00
Serbia	EVRO KALEM TRADE	Live plant and animal material	52,576.75
Serbia	GP Komgrad d.o.o.	Engineering and research services	99,823.84
Serbia	GPZ "Tehno Beograd"	Engineering and research services	87,313.91
Serbia	Gramis DOO	Building and maintenance services	710,331.76
Serbia	Gramis DOO	Management and admin services	306,829.74
Serbia	Hidrozavod DTD a.d.	Engineering and research services	65,000.00
Serbia	Instel Inzenjering doo Novi Sad	Engineering and research services	54,536.58
Serbia	Institut za javnu politiku Public Policy	Environmental services	78,057.08
Serbia	INVESTMENT PROJECT GROUP	Engineering and research services	69,485.63
Serbia	INVESTMENT PROJECT GROUP	Structures, construction components	51,360.53
Serbia	IPSOS strategic marketing	Engineering and research services	83,412.89
Serbia	Jaroslav Cerni A.D.	Engineering and research services	193,400.00
Serbia	Jaroslav Cerni A.D.	Environmental services	59,300.00
Serbia	Jugogradnja preduzece za inzenjering DOO	Engineering and research services	38,315.21
Serbia	KATARINA VUKOVIC	Management and admin services	86,127.00
Serbia	MAPSOFT DOO	Engineering and research services	49,900.10
Serbia Serbia	Masinski fakultet-Univerzitet u Beogradu	Education and training services	30,600.00
Serbia	MD SOLUTION MIROSS Travel Agency	Management and admin services Education and training services	51,254.17 39,640.37
Serbia	MIROSS Travel Agency	Travel, food and lodging	110,163.21
Serbia	MPP Jedinstvo A.D.	Engineering and research services	104,281.00
Serbia	Pejkom doo	Engineering and research services	49,944.48
Serbia	Planmontaza doo	Engineering and research services	68,337.10
Serbia	PREDRAG PERUNOVIC	Management and admin services	21,532.50
Serbia	PREDRAG PERUNOVIC	Travel, food and lodging	9,700.00
Serbia	Prva Televizija doo	Editorial, design, graphic services	49,975.01
Serbia	RDP B92 a.d.	Editorial, design, graphic services	49,975.01
Serbia	Represent communications doo	Politics and civic affairs services	55,832.23
Serbia	Resor doo	Motor vehicles and parts	166,900.00
Serbia	SAOBRACAJNI INSTITUT CIP DOO	Engineering and research services	33,114.65
Serbia	Stevan LILIC	Management and admin services	218,000.00
Serbia	Strawberry Energy LLC	Engineering and research services	40,874.31
Serbia	SZR Grading MM	Engineering and research services	141,784.77
Serbia	Tehnicki Remontni Zavod Kragujevac TRZK	Engineering and research services	49,945.99
Serbia	TRAYAL KORRORACHA AR	Engineering and research services	48,657.75
Serbia Serbia	TRAYAL KORPORACIJA AD	Engineering and research services	49,611.66
Serbia	Vladimir KRULJ VP CUPRIJA ad	Management and admin services Engineering and research services	195,800.00 60,776.00
Serbia	Wetricom d.o.o.	Engineering and research services Engineering and research services	34,525.00
Seychelles	BERTRAND MAURICE LOUIS RASSOOL	Management and admin services	47,040.00
Seychelles	Herve Jean-Pierre BAROIS	Management and admin services	30,000.00
Sierra Leone	AFRICELL MONEY	Education and training services	31,443.90
Sierra Leone	AFRICELL MONEY	Management and admin services	16,200.00
Sierra Leone	AYANI BV LIMITED	Management and admin services	72,998.00
Sierra Leone	BDO	Financial and insurance services	61,000.00
Sierra Leone	BRUNNENBAU CONRAD	Farming, fishing, forestry services	88,444.91
Sierra Leone	EBENEZAR KUTCHAMBI ASAAH	Management and admin services	73,732.00
Sierra Leone	FORESIGHT INTERNATIONAL LTD	Farming, fishing, forestry services	53,459.00
Sierra Leone	FORESIGHT INTERNATIONAL LTD	Transportation, storage, mail services	21,541.00
Sierra Leone	FREDERICK BRUCE &ASSO. ENG. CONSULTANCY	Farming, fishing, forestry services	75,400.00
Sierra Leone	GENERAL SUPPLIES & CONSTRUCTION ENT.	Building and maintenance services	58,771.06
Sierra Leone	GERMAN KOOPERATION GEKO -SL	Editorial, design, graphic services	90,128.59
Sierra Leone	GERMAN KOOPERATION GEKO -SL	Education and training services	9,768.03



Location of supplier UNDP continued	Supplier name	Category description	PO value (USD)
Sierra Leone	GERMAN KOOPERATION GEKO -SL	Travel, food and lodging	16,955.64
Sierra Leone	GRACELAND SIERRA LEONE	Education and training services	104,893.42
Sierra Leone	GRACELAND SIERRA LEONE	Motor vehicles and parts	14,242.01
Sierra Leone	HEALTH FOR ALL COALITION-SIERRA LEONE	Education and training services	1,325.39
Sierra Leone	HEALTH FOR ALL COALITION-SIERRA LEONE	Travel, food and lodging	43,454.55
Sierra Leone Sierra Leone	HINDOWA BATILO MOMOH INFINITI TRADING CO. (SL) LTD	Management and admin services Chemicals	30,849.00 53,448.34
Sierra Leone	Institute for Governance Reform	Healthcare services	32,037.60
Sierra Leone	INTEGRATED GEO-INFORMATION AND ENVIROMEN		136,280.00
Sierra Leone	INTEGRATED GEO-INFORMATION AND ENVIROMEN	IT and communications equipment	28,079.55
Sierra Leone	INTEGRATED GEO-INFORMATION AND ENVIROMEN		2,205.00
Sierra Leone	KAIFALA, KANNEH & CO	Financial and insurance services	97,969.00
Sierra Leone	MOVEMENT TOWARD PEACE&DEVELOPMENT AGE		6,239.31
Sierra Leone	MOVEMENT TOWARD PEACE&DEVELOPMENT AGE	9	90,460.19
Sierra Leone	NP(SL)LTD	Fuels and lubricants etc.	75,084.00
Sierra Leone	PEDCORMS COMPANY SL LIMITED	Environmental services	46,453.00
Sierra Leone Sierra Leone	PITAWIE INTERNATIONAL COMPANY SL LIMITED PLANNING GREEN FUTURES LIMITED	Farming, fishing, forestry services Farming, fishing, forestry services	81,300.81 184,238.09
Sierra Leone	SAMSON KABANDA	Management and admin services	34,900.00
Sierra Leone	SIAFA KPOWOR HAGE	Management and admin services	44,000.00
Sierra Leone	SIGN AFRICA(SL) LTD	Editorial, design, graphic services	75,174.52
Sierra Leone	SIGN AFRICA(SL) LTD	Transportation, storage, mail services	4,970.98
Sierra Leone	SKAITEL	IT and communications equipment	61,430.66
Sierra Leone	TEAM AND TEAM SIERRA LEONE	Farming, fishing, forestry services	101,977.88
Sierra Leone	WAGTECH INTERNATIONAL LTD	Industrial manufacturing machinery	28,848.59
Sierra Leone	WAGTECH INTERNATIONAL LTD	Laboratory and testing equipment	6,855.96
Sierra Leone	WAGTECH INTERNATIONAL LTD	Security and safety equipment	161.88
Sierra Leone	WAGTECH INTERNATIONAL LTD	Services industry equipment	1,902.09
Sierra Leone Sierra Leone	WAGTECH INTERNATIONAL LTD	Transportation, storage, mail services	2,087.35
	YOMRAH INTERNET AND GENERAL MERCHANDISE	Live plant and animal material	30,626.73
Sierra Leone	YOMRAH INTERNET AND GENERAL MERCHANDISE	Transportation, storage, mail services Management and admin services	1,034.48 55,590.00
Singapore Singapore	Aziza Umarova EQUATOR GROUP PTE LTD	Management and admin services	167,503.60
Singapore	HIA Win Kyaing	Management and admin services	48,000.00
Singapore	National University of Singapore	Education and training services	322,300.00
Singapore	NEAT TECHNOLOGY PTE LTD	Office equipment	28,490.00
Singapore	NEAT TECHNOLOGY PTE LTD	Printing, photo and AV equipment	5,475.00
Singapore	Petrus Antonius Gerardus Van De Pol	Management and admin services	128,925.00
Singapore	PROACTIVE DATA SYSTEMS PVT. LTD. SINGAPO	Engineering and research services	16,092.74
Singapore	PROACTIVE DATA SYSTEMS PVT. LTD. SINGAPO	IT and communications equipment	18,000.40
Singapore	THOMAS R HANSEN	Management and admin services	113,500.00
Singapore	TOYOTA TSUSHO ASIA PACIFIC PTE LTD	Motor vehicles and parts	31,211.68
Singapore	UNIVERSAL PROCUREMENT SYSTEM PTE. LTD.	IT and communications equipment	52,204.00
Slovakia	ALEXANDRA RIHAKOVA	Management and admin services	44,000.00
Slovakia	Aliter Technologies a.s.	IT and communications equipment	456,595.26
Slovakia Slovakia	Aspiro, a.s. AVANTGARDE ENERGY (ICO 50 331 426)	Financial and insurance services	68,786.00
Slovakia	AvantGarde Energy LLC	Management and admin services Management and admin services	40,800.00 40,438.00
Slovakia	AVANTGARDE ENERGY LLC (ICO 50 331 426)	Management and admin services	35,000.00
Slovakia	AVANTGARDE ENERGY LLC (ICO 50 331 426)	Politics and civic affairs services	160.00
Slovakia	AVANTGARDE ENERGY LLC (ICO 50 331 426)	Transportation, storage, mail services	800.00
Slovakia	AVANTGARDE ENERGY LLC (ICO 50 331 426)	Travel, food and lodging	1,344.00
Slovakia	AVANTGARDE ENERGY, s.r.o	Management and admin services	43,920.00
Slovakia	Consulting Associates, s.r.o.	Management and admin services	30,346.00
Slovakia	Consulting Associates, s.r.o.	Transportation, storage, mail services	4,269.00
Slovakia	Jaroslav Slobodnik	Management and admin services	100,000.00
Slovakia	Katarina Hadad	Management and admin services	51,700.00
Slovakia	KAWADA MAO	Management and admin services	75,250.00
Slovakia	M.E.S.A. 10	Management and admin services	36,970.00
Slovakia	M.E.S.A. 10	Transportation, storage, mail services	5,007.50
Slovakia Slovenia	Mountain Software s.r.o. Rado Bohinc - LEGE ARTIS d.o.o	Management and admin services Management and admin services	88,000.00 91,800.00
Solomon Islands	BRIAN LENGA	Management and admin services	40,786.41
Solomon Islands	CITY CENTRE LTD	Building and maintenance services	8,925.15
Solomon Islands	CITY CENTRE LTD	Management and admin services	55,879.83
Solomon Islands	CITY CENTRE LTD	Public sector related services	7,259.22
Solomon Islands	CITY CENTRE LTD	Transportation, storage, mail services	552.60
Solomon Islands	ENGINEERING ENVIRONMENT SERVICES LTD	Farming, fishing, forestry services	39,184.78
Solomon Islands	HERITAGE PARK HOTEL LIMITED	Travel, food and lodging	88,785.45
Solomon Islands	ISLAND TANKS LIMITED	Musical instruments and arts and crafts	48,761.93
Solomon Islands	KEKOSO ENTERPRISE	Musical instruments and arts and crafts	70,298.05
Solomon Islands	KENNETH BULEHITE	Management and admin services	37,107.92
Solomon Islands	PACIFIC VAIZEDS COMPANY & ASSOCIATES	Domestic appliances and electronics	96,017.90
Solomon Islands	RAD CONSTRUCTION	Structures, construction components	44,347.69
Solomon Islands	SOLOMON TELEKOM COMPANY LIMITED	Public sector related services	30,875.78
Solomon Islands	TRUNZ WATER SYSTEMS AG	Distribution equipment	1,804,605.30
Solomon Islands Solomon Islands	UNITED ENTERPRISES (PROPERTY) LTD ZENITH ENGINEERING AND ENVIROMENTAL SERV	Management and admin services Material handling machinery	88,382.52 42,912.30
Somalia	AL YUSUF TRANSPORTATION & CONSTRUCTION C	Building and maintenance services	31,183.00
Somalia	AL YUSUF TRANSPORTATION & CONSTRUCTION C	Financial and insurance services	420.97
Somalia	ALI YUSUF HERSI	Financial and insurance services	875.00
Somalia	ALI YUSUF HERSI	Management and admin services	50,000.00
Somalia	AMIN ENTERPRISES	Financial and insurance services	570.15
Somalia	AMIN ENTERPRISES	Furniture	32,580.00



Location of supplier UNDP continued	Supplier name	Category description	PO value (USD)
Somalia	BANADIR CONSTRUCTION COMPANY & GENERAL S	Ruilding and maintenance services	34,021.52
Somalia	BANADIR CONSTRUCTION COMPANY & GENERAL S		595.36
Somalia	BANADIR ELECTRIC COMPANY	Financial and insurance services	1,364.93
Somalia	BANADIR ELECTRIC COMPANY	Public sector related services	77,995.20
Somalia	BILAL CONSTRUCTION & TRADING COMPANY	Building and maintenance services	80,851.99
Somalia	BILAL CONSTRUCTION & TRADING COMPANY	Financial and insurance services	1,414.90
Somalia	CENTER FOR CONSULTANCY RESEARCH & DEVELO		1,972.66
Somalia	CENTER FOR CONSULTANCY RESEARCH & DEVELO		112,723.50
Somalia	CITY PALACE	Financial and insurance services	588.70
Somalia	CITY PALACE	Management and admin services	33,640.00
Somalia	DEEQA CONSTRUCTION & WATER WELL DRILLING	Building and maintenance services	37,037.12
Somalia	EFREM BERAKI TEKIE	Management and admin services	45,760.00
Somalia	GENERAL SERVICE AGENCY	Environmental services	80,505.00
Somalia	GENERAL SERVICE AGENCY	Financial and insurance services	1,408.83
Somalia	GOBANLE CONSTRUCTIONS AND GENERAL SERVICE		122,063.04
Somalia	GOBANLE CONSTRUCTIONS AND GENERAL SERVICE		2,136.09
Somalia	HODAN CONSTRUCTION COMPANY	Engineering and research services	70,790.60
Somalia	HODAN CONSTRUCTION COMPANY	Financial and insurance services	1,061.84
Somalia	IFTIN CONSTRUCTION AND GENERAL TRADING C	Financial and insurance services	3,015.95
Somalia	IFTIN CONSTRUCTION AND GENERAL TRADING C	Furniture	166,806.00
Somalia	IFTIN CONSTRUCTION AND GENERAL TRADING C	Public sector related services	1,690.00
Somalia	IFTIN CONSTRUCTION AND GENERAL TRADING C	Transportation, storage, mail services	3,800.00
Somalia	INTERMEDIA DEVELOPMENT CONSULTANTS LTD	Financial and insurance services	163,254.00
Somalia	KAFI BROTHERS CONTRACTING CONSTRUCTION	Building and maintenance services	59,907.88
Somalia	KAFI BROTHERS CONTRACTING CONSTRUCTION	Financial and insurance services	1,048.37
Somalia	KALKAAL CONSTRUCTION COMPANY	Financial and insurance services	687.69
Somalia	KALKAAL CONSTRUCTION COMPANY	Public order and security services	45,845.70
Somalia	MOHAMED HUSSEIN AWALE	Financial and insurance services	1,050.00
Somalia	MOHAMED HUSSEIN AWALE	Management and admin services	60,000.00
Somalia	NUR HASSAN IMAN	Financial and insurance services	576.05
Somalia	NUR HASSAN IMAN	Public order and security services	32,917.50
Somalia	PEACE BUSINESS GROUP	Education and training services	205,110.00
Somalia	PEACE BUSINESS GROUP	Financial and insurance services	4,361.90
Somalia	PEACE BUSINESS GROUP	Public order and security services	38,800.00
Somalia	PEACE BUSINESS GROUP	Transportation, storage, mail services	4,940.00
Somalia	PHYSICAL RISK SOLUTIONS	Financial and insurance services	8,048.95
Somalia	PHYSICAL RISK SOLUTIONS		535,847.00
		Public order and security services	·
Somalia	REHABILITATION CONSTRUCTION & GENERAL SE	Building and maintenance services	235,701.13
Somalia	REHABILITATION CONSTRUCTION & GENERAL SE	Financial and insurance services	6,825.15
Somalia	SOMALI BUSINESS MACHINES LTD	Financial and insurance services	619.78
Somalia	SOMALI BUSINESS MACHINES LTD	IT and communications equipment	36,146.00
Somalia	SOMALI BUSINESS MACHINES LTD	Transportation, storage, mail services	2,590.00
Somalia	SOMALI YOUTH DEVELOPMENT NETWORK "SOYDE		30,400.00
Somalia	SOMALI YOUTH DEVELOPMENT NETWORK "SOYDE	N Financial and insurance services	532.00
Somalia	SYL HOTEL	Financial and insurance services	1,723.56
Somalia	SYL HOTEL	Travel, food and lodging	98,088.00
Somalia	TIMACADE CONSTRUCTION	Engineering and research services	61,021.47
Somalia	TIMACADE CONSTRUCTION	Financial and insurance services	8,978.38
Somalia	TOYOTA GIBRALTAR STOCKHOLDINGS LIMITED	Motor vehicles and parts	1,109,196.64
Somalia	WALVARO ENGINEERING & CONSTRUCTION COMPA	A Building and maintenance services	161,887.00
Somalia	WALVARO ENGINEERING & CONSTRUCTION COMPA	•	4,982.02
Somalia	WALVARO ENGINEERING & CONSTRUCTION COMPA	A Management and admin services	170,248.55
Somalia	WAYA ARAG CONSTRUCTION COMPANY	Building and maintenance services	51,996.60
Somalia	WAYA ARAG CONSTRUCTION COMPANY	Financial and insurance services	779.93
South Africa	4 Ecosolutions (pty) Ltd	Management and admin services	36,000.00
South Africa	Advocate Vinesh Anil Naidoo	Management and admin services	47,976.00
South Africa	ANESON RONALD CADRIBO	Management and admin services	49,987.50
South Africa	ANNELI BOTHA	Management and admin services	54,000.00
South Africa	Annell BOTHA Anthea Clare STEPHENS	•	30,800.82
		Management and admin services	
South Africa	AUTO MOTOR SPORT (PTYLTD. T/A LEO HAESE	Motor vehicles and parts	45,376.58
South Africa	BAYER (Pty) Limited	Industrial manufacturing services	567,418.41
South Africa	BAYER (Pty) Limited	Live plant and animal material	547,979.83
South Africa	BIDVEST MAGNUM	Public order and security services	150,054.23
South Africa	BOLD VENTURE TRADE(PTY)LTD. DIBANISA	Education and training services	30,547.95
South Africa	BOSVRETER B.K.	Industrial manufacturing machinery	41,891.73
South Africa	C4 ECOSOLUTIONS PTY LTD	Education and training services	55,332.00
South Africa	CAROLINE ASHLEY PETERSEN	Management and admin services	51,000.00
South Africa	CATHERINE JENNIFER GRANT	Management and admin services	68,250.00
South Africa	CATHERINE JENNIFER GRANT	Travel, food and lodging	-
South Africa	CMH KEMPSTER FORD HATFIELD	Motor vehicles and parts	32,320.12
South Africa	DELOITTE & TOUCHE	Financial and insurance services	87,000.00
South Africa	DENEL LAND SYSTEMS INCORPORATING MECHEM	Financial and insurance services	1,744.31
South Africa	DENEL LAND SYSTEMS INCORPORATING MECHEM	Travel, food and lodging	99,675.00
South Africa	DENEL SOC LTD t/a DENEL LAND SYSTEMS	Engineering and research services	643,532.27
South Africa	DENELSOCLTD	Building and maintenance services	43,406.61
South Africa	DENELSOCLTD	Management and admin services	462,069.81
South Africa		-	
	DIRK SNYMAN	Furniture Management and admin continue	46,860.00
South Africa	DIRK SNYMAN	Management and admin services	49,602.00
South Africa	ECONOMIC POLICY RESEARCH INSTITUTE	Politics and civic affairs services	36,504.00
South Africa	FREDERICK MARK ORKIN	Management and admin services	37,500.00
South Africa	FRIK OLIVIER	Management and admin services	109,693.82
South Africa	Global Communications	Engineering and research services	257,553.97
South Africa	Global Communications	Financial and insurance services	-
South Africa	HUGO VAN ZYL	Management and admin services	36,241.60



Location of supplier UNDP continued	Supplier name	Category description	PO value (USD)
South Africa	INSTITUTE OF NATURAL RESOURCES NPC	Management and admin services	49,452.33
South Africa	Jessica Troni	Management and admin services	36,676.00
South Africa	JUAN BESTER	Management and admin services	32,032.14
South Africa	JULIANE ZEIDLER	Management and admin services	50,000.00
South Africa	JULIANE ZEIDLER	Transportation, storage, mail services	1,000.00
South Africa	JULIANE ZEIDLER	Travel, food and lodging	1,870.00
South Africa	Kadimah Trading Corp T/A Kadimah Educati	Editorial, design, graphic services	217,750.00
South Africa	Kadimah Trading Corp T/A Kadimah Educati	Transportation, storage, mail services	20,250.00
South Africa	LASEC EXPORT (PTY) LTD	Education and training services	4,097.33
South Africa	LASEC EXPORT (PTY) LTD	Industrial manufacturing services	7,381.33
South Africa	LASEC EXPORT (PTY) LTD	Laboratory and testing equipment	586,046.24
South Africa	LESLIE FRANK GREENING	Management and admin services	86,600.00
South Africa	LITHOTECH EXPORTS A DIVISION OF BIDPAPER	Power generation machinery	95,470.00
South Africa	LITHOTECH EXPORTS A DIVISION OF BIDVEST	Politics and civic affairs services	1,118,855.76
South Africa	LITHOTECH EXPORTS A DIVISION OF BIDVEST	Transportation, storage, mail services	1,731,338.00
South Africa	LUSHOMO	Management and admin services	41,500.00
South Africa	MADIVAMBA RUKUNI	Management and admin services	187,372.08
South Africa	Mandy Jane Cadman	Management and admin services	63,450.00
South Africa	MARK A TADROSS	Management and admin services	135,100.00
South Africa	MARK A TADROSS	Transportation, storage, mail services	15,000.00
South Africa	Mark Alexander Tadross	Management and admin services	103,392.00
South Africa	MARK TADROSS	Management and admin services	49,808.00
South Africa	NORTHCON SPARTAN PARTNERSHIP	Building and maintenance services	114,940.00
South Africa	Orly Maya Stern	Management and admin services	143,564.75
South Africa	Orly Maya Stern	Transportation, storage, mail services	575.00
South Africa	OSTEN CHULU	Management and admin services	42,000.00
South Africa	P S PLANTINGA	Management and admin services	30,536.75
South Africa	PAARL MEDIA (PTY) LTD	Education and training services	38,461.90
South Africa		•	0.01
South Africa	PAARL MEDIA (PTY) LTD PAARL MEDIA (PTY) LTD	Engineering and research services	936,000.00
	, ,	Transportation, storage, mail services	
South Africa	PAUL VAN HOOF	Management and admin services	32,480.00 32,365.85
South Africa	PERKINELMER SOUTH AFRICA PTY LTD	Farming, fishing equipment	·
South Africa	PETER ALBERT FAURE BECKER	Management and admin services	33,800.00
South Africa	PETER MWANZA	Management and admin services	165,000.00
South Africa	Philippus Petrus Visser	Management and admin services	129,025.00
South Africa	Philippus Petrus Visser	Transportation, storage, mail services	3,000.00
South Africa	Philippus Petrus Visser	Travel, food and lodging	22,237.00
South Africa	PNG SERVICES CC	Politics and civic affairs services	195,676.82
South Africa	SAAB GRINTEK DEFENCE (PTY) LTD	Management and admin services	25,000.00
South Africa	SAAB GRINTEK DEFENCE (PTY) LTD	Transportation, storage, mail services	9,000.00
South Africa	Samuel Nyambi	Management and admin services	74,000.00
South Africa	SEAMUS CLEARY	Management and admin services	63,548.00
South Africa	SIMON MUCHINA MUNTHALI	Environmental services	65,800.00
South Africa	STELLENBOSCH UNIVERSITY	Education and training services	41,850.62
South Africa	Stephanus Francois Du Toit	Management and admin services	94,788.00
South Africa	STEVE CRERAR WATER RESOURCES CONSULTING	•	79,600.00
South Africa	THE CAPITAL c/o EAH Executive Apartments	Travel, food and lodging	34,953.68
South Africa	The Scientific Group Ltd	Medical equipment	211,807.45
South Africa	UNIVERSITY OF CAPE TOWN	Environmental services	108,573.00
South Sudan	APTECH AFRICA LTD.	Power generation machinery	21,350.00
South Sudan	APTECH AFRICA LTD.	Transportation, storage, mail services	18,000.00
South Sudan	AYMAR INVESTMENT LIMITED	Security and safety equipment	137,466.00
South Sudan	BMD ENGINEERING & CONSTRUCTION CO. LTD	Building and maintenance services	151,087.10
South Sudan	BMD ENGINEERING & CONSTRUCTION CO. LTD	Engineering and research services	76,521.00
South Sudan	BMD ENGINEERING & CONSTRUCTION CO. LTD	Management and admin services	550.00
South Sudan	BMD ENGINEERING & CONSTRUCTION CO. LTD	Public sector related services	8,551.35
South Sudan	BMD ENGINEERING & CONSTRUCTION CO. LTD	Structures, construction components	17,705.20
South Sudan	BOOM BOOM INVESTMENT	Travel, food and lodging	34,345.00
South Sudan	Faxel Limited	Distribution equipment	42,570.00
South Sudan	GIANT EQUATORIAL CONSTRUCTION COMPANY	Building and maintenance services	136,186.11
South Sudan	GOOD HOPE AFRICA LTD	Education and training services	67,095.00
South Sudan	GOOD HOPE AFRICA LTD	Travel, food and lodging	2,200.00
South Sudan	GS CONSTRUCTION CO. LTD.	Building and maintenance services	223,803.37
South Sudan	H&K COMPANY LIMITED	Building and maintenance services	35,734.00
South Sudan	H&K COMPANY LIMITED	Industrial cleaning services	11,580.00
South Sudan	HAMZA HOLDINGS LTD.	Engineering and research services	113,084.16
South Sudan	HAMZA HOLDINGS LTD.	Structures, construction components	14,688.20
South Sudan	JUBA REGENCY HOTEL	Travel, food and lodging	32,044.00
South Sudan	JUBA STATIONERY AND PRINTING CO.LTD	Paper materials and products	151,261.79
South Sudan	MBF Construction Co. Ltd	Structures, construction components	93,454.12
South Sudan	MTN SOUTH SUDAN	Engineering and research services	124,239.96
South Sudan	NYG CONSTRUCTION & GENERAL TRADING CO.LT	Furniture	44,018.00
South Sudan	PINNACLE GLOBAL LTD	Furniture	9,948.00
South Sudan	PINNACLE GLOBAL LTD PINNACLE GLOBAL LTD	Industrial manufacturing services	18,371.00
South Sudan	PINNACLE GLOBAL LTD PINNACLE GLOBAL LTD	Security and safety equipment	5,302.40
South Sudan	RELIEFLINE AFRICA LTD	Public sector related services	80,670.00
South Sudan	SINCO MEDICAL SUPPLIES LTD	Engineering and research services	57,000.00
South Sudan	SUNSHINE TE CO. LTD.	Building and maintenance services	196,832.00
South Sudan	UNIVERSAL FOR GENERAL CONSTRUCTION &	Power generation machinery	47,785.00
South Sudan	UNIVERSAL PRINTERS CO. LTD.	Structures, construction components	73,284.67
South Sudan	UNIVERSAL PRINTERS CO. LTD	Editorial, design, graphic services	80,765.90
South Sudan	VLADAN DJEKIC	Management and admin services	27,500.00
South Sudan	VLADAN DJEKIC	Transportation, storage, mail services	3,000.00
South Sudan	VLADAN DJEKIC	Travel, food and lodging	2,480.00



Location of supplier UNDP continued	Supplier name	Category description	PO value (USD)
South Sudan	Win Hi-Tech Trade & Eng. Co. (Ltd)	Material handling machinery	22,800.00
South Sudan	Win Hi-Tech Trade & Eng. Co. (Ltd)	Structures, construction components	23,254.00
Spain	AGENCE CATALANE DE COOPERATION AU	Engineering and research services	144,000.00
Spain	ALBERTO CLIMENT FLOREZ	Management and admin services	41,997.19
Spain	ANTONIO MATACHANA S.A	Environmental services	739,860.00
Spain	APLICACIONES TECNICAS DE LA ENERGIA SL	Engineering and research services	659,431.00
Spain	ARKSUR PLANNING, SL	Engineering and research services	48,860.00
Spain	AZUL MUNOZ LEIRA	Management and admin services	105,000.00
Spain	AZUL MUNOZ LEIRA	Transportation, storage, mail services	5,000.00
Spain Spain	BASTECH INTERNATIONAL, S.L. BELACHI ZOULIKHA CHAFIKA NICHENACHE	Distribution equipment Management and admin services	142,817.41 432,000.00
Spain	BONNELLY GINEBRA, CARLOS	Management and admin services	48,000.00
Spain	Carlos Castresana	Management and admin services	40,000.00
Spain	Christina Ann Oreta Samson	Management and admin services	86,400.00
Spain	ELITTORAL	Public sector related services	92,551.39
Spain	Ennera Energy & Mobility SL	Electrical systems components	121,891.15
Spain	Ennera Energy & Mobility SL	Engineering and research services	66,176.48
Spain	Ennera Energy & Mobility SL	Power generation machinery	272,641.92
Spain	Ennera Energy & Mobility SL	Transportation, storage, mail services	23,820.00
Spain	ENNERA ENERGY&MOBILITY S.L.	Engineering and research services	75,111.36
Spain	ENNERA ENERGY&MOBILITY S.L.	Power generation machinery	611,812.80
Spain	ENNERA ENERGY&MOBILITY S.L.	Transportation, storage, mail services	90,721.75
Spain	FACTOR IDEAS INTEGRAL SERVICES, S.L	Environmental services	39,510.00
Spain	FACTOR IDEAS INTEGRAL SERVICES, S.L	Management and admin services	1,185.30
Spain	Fresno Servicios Sociales S.L.	Engineering and research services	33,635.00
Spain	FUAD YOUSEF BATEH	Management and admin services	138,600.00
Spain	FUND. PRIV. INST. SALUD GLOBAL BARCELONA	Management and admin services	44,000.00
Spain	FUNDACION TECNALIA RESEARCH & INNOVATION	Environmental services	161,904.76
Spain	GESAWORLD, S.A.	Management and admin services	47,973.52
Spain	Ignacio SANCHEZ DIAZ	Management and admin services	100,639.00
Spain	INDRA BUSINESS CONSULTING S.L.U.	Engineering and research services	429,913.80
Spain	INGENIERIA ESTUDIOS Y PROYECTOS NIP,SA	Engineering and research services	200,722.36
Spain	INSTITUTE FOR INTEGRATED TRANSITIONS	Management and admin services	33,839.50
Spain	Jose Carlos Ferrer Avila	Management and admin services	114,000.00
Spain	JOSE PARRA IMPRESORES, S.L.	Published products	38,929.20
Spain	JUAN FERNANDEZ SAINZ	Management and admin services	33,195.00
Spain	LLORENTE PELAYO OSCAR	Management and admin services	61,250.00
Spain	LLORENTE PELAYO OSCAR MARIA TERESA DE MULLER BARBAT	Travel, food and lodging	11,400.00
Spain Spain	MATHIAS HOLZER	Management and admin services Management and admin services	78,000.00 198,797.81
Spain	MIGUEL ALEXANDRE BARREIRO LAREDO	Management and admin services	51,414.00
Spain	Rafael Lopez-Pintor	Management and admin services	31,360.00
Spain	Rafael Lopez-Pintor	Travel, food and lodging	11,594.00
Spain	RAFAEL MARCOS ARANDA	Management and admin services	42,000.00
Spain	Reig Jofre	Pharmaceuticals, contraceptives, vaccines	281,253.60
Spain	REIG JOFRE GROUP	Pharmaceuticals, contraceptives, vaccines	34,944.00
Spain	Robert Frago Servent	Management and admin services	55,575.00
Spain	SPORA SINERGIES SCCL	Engineering and research services	67,210.40
Spain	SUMINISTROS CONTINUOS SL	IT and communications equipment	75,260.70
Spain	SUZY AZAFRANI BENOLIEL	Management and admin services	76,800.00
Spain	TEJEDOR CALVO, SANTIAGO	Management and admin services	30,800.00
Spain	TOYOTA GIBRALTAR STOCKHOLDINGS LTD	Motor vehicles and parts	311,571.58
Spain	TOYOTA GIBRALTAR STOCKHOLDINGS LTD	Transportation, storage, mail services	38,239.07
Spain	TRAMA TECNOAMBIENTAL, SL	Environmental services	79,250.50
Spain	TRAMA TECNOAMBIENTAL, SL	Management and admin services	32,196.78
Spain	TST-STAG S.A.	Management and admin services	46,089.00
Spain	TST-STAG, S.A.	Material handling machinery	39,848.07
Spain	Van Laake Patrick	Management and admin services	50,000.00
Spain	Winderl Rainer Josef Thomas	Management and admin services	66,960.00
Sri Lanka	A. R. Construction	Engineering and research services	98,810.66
Sri Lanka	AMEEN CONSTRUCTION	Engineering and research services	91,904.91
Sri Lanka	AMUTHAKKADAL	Farming, fishing equipment	42,577.08
Sri Lanka	ANALYTICAL INSTRUMENTS (PVT) LIMITED	Farming, fishing equipment	188,925.72
Sri Lanka Sri Lanka	ANCHENEYE CONSTRUCTION	Engineering and research services	189,302.76
	ARAMJEE GROUP ARENCO (PVT) LTD	Engineering and research services	80,205.52 132,718.94
Sri Lanka	` ,	Engineering and research services	
Sri Lanka Sri Lanka	ASIRI CONTRACTORS AND DESIGNERS BABITHAN CONSTRUCTION	Engineering and research services Engineering and research services	30,435.28 143,026.67
Sri Lanka	BLUE OCEANIC BEACH HOTEL (PVT) LTD	Education and training services	112,457.13
Sri Lanka	CEYLON ELECTRICITY BOARD	Public sector related services	70,857.94
Sri Lanka	CHAMINDA RAJAPAKSE	Management and admin services	80,110.00
Sri Lanka	CHAMINDA RAJAPAKSE	Transportation, storage, mail services	6,480.00
Sri Lanka	CHAMINDA RAJAPAKSE	Travel, food and lodging	3,050.00
Sri Lanka	D. M. W. ENGINEERING (PVT) LTD	Engineering and research services	97,402.62
Sri Lanka	GREENWAVE CONSTRUCTION PVT LTD	Engineering and research services	51,756.18
Sri Lanka	INDUSTRIAL SERVICES BUREAU	Education and training services	71,748.35
Sri Lanka	INDUSTRIAL STAINLESS STEEL FABRI PVT LTD	Farming, fishing equipment	72,132.39
Sri Lanka	IUCN-INT Union for Cons of Nature &	Environmental services	59,106.52
Sri Lanka	J LANKA TECHNOLOGIES PVT LTD	Public sector related services	47,082.91
Sri Lanka	Janathakshan (GTE) Ltd	Engineering and research services	312,764.12
Sri Lanka	Janathakshan (GTE) Ltd	Environmental services	76,522.68
Sri Lanka	JETWING EVENTS PRIVATE LIMITED	Education and training services	34,813.14
Sri Lanka	JOSHINA CONTRACTORS	Engineering and research services	80,861.79
Sri Lanka	K S TRADING PVT LTD.	Material handling machinery	204,726.09



Location of supplier UNDP continued	Supplier name	Category description	PO value (USD)
Sri Lanka	KEBITHIGOLLAWA INTERGRATED R.D.ORG	Education and training services	51,825.19
Sri Lanka	KENNETH SAVINDA RANATHUNGA	Management and admin services	52,200.00
Sri Lanka	LALAN ENERGY SOLUTIONS (PRIVATE) LIMITED	Engineering and research services	126,000.00
Sri Lanka	LANKA ASHOK LEYLAND PLC	Power generation machinery	35,599.09
Sri Lanka	M N CONTRACT	Engineering and research services	237,824.83
Sri Lanka	MACKINNONS AMERICAN EXPRESS TRAVEL	Transportation, storage, mail services	30,773.09
Sri Lanka	MALCOLM JANSEN	Management and admin services	44,192.20
Sri Lanka	MANAGEMENT FRONTIERS PVT LTD	Engineering and research services	32,134.16
Sri Lanka	MARTINS TALIS HILDEBRANTS	Management and admin services	39,000.00
Sri Lanka	NATIONAL DESIGN CENTRE	Education and training services	81,330.84
Sri Lanka	NEEDS (NEW EASTERN ECONOMY DEV SYSTEM)	Engineering and research services	109,351.70
Sri Lanka	OFERR (CEYLON)	Education and training services	49,624.71
Sri Lanka	PALM COMMUNITY DEVELOP SERV CO (GTE) LTD	Education and training services	127,597.73
Sri Lanka	PASTINI CONSTRUCTION MATERIAL SUPPLY	Engineering and research services	42,301.32
Sri Lanka	PRASANTH BUILDERS	Engineering and research services	129,477.51
Sri Lanka	RATHNA CONSTRUCTION	Engineering and research services	30,995.99
Sri Lanka	RESOURCE MANAGEMENT ASSOCIATES (PVT) LTD	Engineering and research services	109,182.31
Sri Lanka	Resources Development Consultants Pvt	Engineering and research services	388,819.75
Sri Lanka	S L INSTITUTE OF DEV ADMINISTRATION	Education and training services	83,162.24
Sri Lanka	SHARON CIVIL CONSTRUCTION (PVT) LTD	Engineering and research services	42,117.26
Sri Lanka	SL CLIMATE AND FOREST ACTION NETWORK	Environmental services	34,813.76
Sri Lanka	SOCIAL WELFARE ORGANIZATION AMPARA DIST	Education and training services	114,865.93
Sri Lanka	SOLAR LIFE TECHNOLOGIES (PVT) LTD	Power generation machinery	32,598.23
Sri Lanka	THE NIELSEN COMPANY LANKA PRIVATE LTD	Politics and civic affairs services	32,702.61
Sri Lanka	THIMAL CONSTRUCTION	Engineering and research services	94,993.29
Sri Lanka	V T CONSTRUCTION (PRIVATE) LTD	Engineering and research services	80,613.42
Sri Lanka	WIJAYA ENGINEERING & CONSTRUCT PVT LTD	Engineering and research services	47,979.15
Sri Lanka	WIJETUNGE CONSTRUCTION	Engineering and research services	112,301.75
Sri Lanka	WIMAL BUILDERS	Engineering and research services	89,778.46
Sudan	ABO SORA CONSTRUCTION CO.LTD.	Building and maintenance services	328,034.87
Sudan	ABU HARBA LIMOUSINE	Transportation, storage, mail services	321,166.28
Sudan	Ahmed Hussein MOHAMMED	Management and admin services	38,900.00
Sudan	ALHADAFSERVICES CO. LTD.	Public order and security services	202,424.76
Sudan	ALTAHTAWI FOR ENGINEERING SYSTEMS CO. LT	Medical equipment	38,636.98
Sudan	BAHAUDDIN IBRAHIM MOHAMMED	Management and admin services	60,735.35
Sudan	BAHAUDDIN IBRAHIM MOHAMMED	Transportation, storage, mail services	775.67
Sudan	BAHAUDDIN IBRAHIM MOHAMMED	Travel, food and lodging	14,368.25
Sudan	BANK OF KHARTOUM	Financial and insurance services	360,164.61
Sudan	DISOUGIE MOHAMMED ELBASHIER	Management and admin services	72,000.00
Sudan	DUNDEX NETWORK	Management and admin services	34,104.70
Sudan	DUNDEX NETWORK	Transportation, storage, mail services	750.00
Sudan	EPAC	Building and maintenance services	55,476.26
Sudan	Fatima Babiker	Management and admin services	166,669.50
Sudan	GOLDEN SKY FOR TRADE & SERVICES	Travel, food and lodging	34,439.96
Sudan	HATIM ELTIGANI MOHAMMED AHMED	Management and admin services	31,732.00
Sudan	KALZAC CONSOLIDATED SERVICES	Transportation, storage, mail services	89,232.42
Sudan	MIAFILMIA FOR FILM PRODUCTION	Editorial, design, graphic services	57,905.00
Sudan	MOWA TRADING CO.LTD	Transportation, storage, mail services	45,860.00
Sudan	NASR ABDALLA KHAIRI	Management and admin services	96,000.00
Sudan	NATIONAL CENTRE FOR VOCATIONAL TRAINING	Education and training services	89,357.74
Sudan	NECTAR GROUP	Building and maintenance services	54,240.96
Sudan	NEW LIFE PRINTING PRESS	Editorial, design, graphic services	174,279.30
Sudan	NICE LIMOZINE	Transportation, storage, mail services	277,701.96
Sudan	NOVO NORDISK PHARMA GULF FZ-LLC	Medical equipment	548,606.47
Sudan	SAM INTERNATIONAL GROUP	Power generation machinery	41,500.00
Sudan	SAMASU MEDICAL&EDUCATIONAL SERVICES CO.	Medical equipment	752,508.36
Sudan	SAVANA INSURANCE	Financial and insurance services	99,310.65
Sudan	SHAA ENGINEERING ENTERPRISE	Furniture	55,634.50
Sudan	SUDATEL CO. LTD	Engineering and research services	55,000.00
Sudan	SUDATEL CO. LTD	Public sector related services	9,800.00
Sudan	SWITCH FOR TRADING & ENGINEERING CO.	Engineering and research services	267,723.00
Sudan	TASTY STYLE	Travel, food and lodging	30,217.12
Suriname	Stichting Algemeen Bureau voor de Statis	Education and training services	55,075.00
Suriname	TOMAHAWK N.V.	Motor vehicles and parts	45,347.00
Swaziland	BUILD IT	Building and maintenance services	36,232.98
Swaziland	BUILD IT	Motor vehicles and parts	2,348.99
Swaziland	Leites Motors	Motor vehicles and parts	37,256.22
Swaziland	MARIJE VAN KEMPEN	Management and admin services	55,000.00
Swaziland	Novartis Pharma Services	Pharmaceuticals, contraceptives, vaccines	3,863,180.70
Swaziland	Novartis Pharma Services	Transportation, storage, mail services	182,140.00
Swaziland	RAM Projects	Management and admin services	31,095.93
Swaziland	TECHNO BRAIN	Management and admin services	34,062.00
Sweden	CCO Holding AB	Management and admin services	50,000.00
Sweden	Chiowya WONG KLARIN	Management and admin services	78,750.00
Sweden	Chiowya WONG KLARIN	Transportation, storage, mail services	1,500.00
Sweden	Chiowya WONG KLARIN	Travel, food and lodging	13,252.87
Sweden	DAVID NICHOLAS ANDERSSON	Management and admin services	35,000.00
Sweden	DEBORAH CORNLAND	Management and admin services	54,600.00
Sweden	ELISABET LUNDQVIST	Management and admin services	46,800.00
Sweden	Elnaz Malagic	Management and admin services	43,200.00
Sweden	EQUA SIMULATION AB	IT and communications equipment	36,720.00
Sweden	ERICSSON AB	Electrical systems components	363.92
Sweden	ERICSSON AB	IT and communications equipment	32,686.81
Sweden	ERICSSON AB	Management and admin services	2,557.70



Location of supplier UNDP continued	Supplier name	Category description	PO value (USD)
Sweden	FOLKE BERNADOTTE ACADEMY	Management and admin services	184,047.00
Sweden	Gerhardus Jan Van T Land	Management and admin services	82,000.00
Sweden	Henrik Carl Lindroth	Management and admin services	118,649.00
Sweden	Henrik Carl Lindroth	Travel, food and lodging	20,320.00
Sweden	HENRIK CARL RICKARD MÖBERG	Management and admin services	45,500.00
Sweden	Institute for Dev, Envir and energy	Environmental services	82,490.00
Sweden	SAAB AKTIEBOLAG	Motor vehicles and parts	43,833.02
Sweden	SKL International	Management and admin services	60,022.00
Sweden	SKL INTERNATIONAL AB	Education and training services	35,990.00
Sweden	SUYOUN JANG	Management and admin services	35,490.40
Sweden	Swedish Orphan Biovitrum AB (publ)	Pharmaceuticals, contraceptives, vaccines	53,125.66
Sweden	Swedish Orphan Biovitrum AB (publ)	Transportation, storage, mail services	1,637.51
Switzerland	Axel MICHAELOWA	Management and admin services	170,202.20
Switzerland	Belinda Elizabeth Smith	Management and admin services	79,600.00
Switzerland	CARA TOBIN	Management and admin services	86,500.00
Switzerland	CARA TOBIN	Transportation, storage, mail services	9,520.00
Switzerland	CLARA LILIANA ARIZA NINO	Management and admin services	57,869.50
Switzerland	CLAUDIA HUBER	Management and admin services	89,499.71
Switzerland	Delta Medical Promotions AG	Pharmaceuticals, contraceptives, vaccines	2,196,746.40
Switzerland	EBELE Juliette Maria	Management and admin services	37,260.00
Switzerland	Esuna Dugarova	Management and admin services	82,632.00
Switzerland	Farha Bhoyroo	Management and admin services	50,026.00
Switzerland	FIPOI-FONDATION DES IMMEUBLES	Management and admin services	487,638.49
Switzerland	FIRST CLIMATE (SWITZERLAND) AG	Environmental services	49,438.00
Switzerland	FJ CONSULTANCE SARI	Management and admin services	31,500.00
Switzerland	FJ CONSULTANCE SARL	Management and admin services	70,000.00
Switzerland Switzerland	FLORA FAUNA & MAN, ECOLOGICAL SERVICES L Fondation pour l'institut de hautes étud	Management and admin services Public order and security services	189,711.95 75,000.00
	Geraldine Elizabeth O'Grady		
Switzerland Switzerland	HOTEL DRAKE LONGCHAMP SA	Management and admin services Education and training services	92,500.00 54,818.69
Switzerland	IMPACT HUB GENEVA SA	Management and admin services	88,757.40
Switzerland	Inter-Parliamentary Union	Education and training services	194,924.98
Switzerland	Inter-Parliamentary Union	Public sector related services	85,000.00
Switzerland	INTERNATIONAL UNION FOR CONSERVATION OF	Management and admin services	60,000.00
Switzerland	Intertrade International Services	Musical instruments and arts and crafts	186,033.76
Switzerland	Intertrade International Services	Transportation, storage, mail services	6,062.68
Switzerland	JEANMONOD DENISE	Management and admin services	36,000.00
Switzerland	JEANMONOD DENISE	Transportation, storage, mail services	6,000.00
Switzerland	Josiane Gedeon	Management and admin services	33,863.00
Switzerland	JUERG KLARER	Management and admin services	36,000.00
Switzerland	KATHLEEN BOTTRIELL	Management and admin services	69,000.00
Switzerland	KPMG SA	Financial and insurance services	31,040.00
Switzerland	KPMG SA	Management and admin services	79,709.00
Switzerland	Matthew Owen McKinnon	Management and admin services	34,100.00
Switzerland	MUSIK BEAT ZURKINDEN AG	Musical instruments and arts and crafts	119,241.00
Switzerland	NICOLE TOEPPERWIEN	Management and admin services	106,110.00
Switzerland	NICOLE TOEPPERWIEN	Transportation, storage, mail services	8,289.00
Switzerland	NICOLE TOEPPERWIEN	Travel, food and lodging	8,600.00
Switzerland	Novo Nordisk Health Care AG	Pharmaceuticals, contraceptives, vaccines	337,450.00
Switzerland	Open Systems AG	Engineering and research services	1,254,432.17
Switzerland	Sarah El-Khazin Bouvier	Management and admin services	66,592.00
Switzerland	SEMLALI WAZNER Majdoulaine	Management and admin services	54,422.00
Switzerland	SGI INGENIERIE SA	Management and admin services	59,835.05
Switzerland	SIGFRIDO ROMEO	Management and admin services	39,000.00
Switzerland	SIGFRIDO ROMEO	Transportation, storage, mail services	2,000.00
Switzerland	SIMON WREFORD-HOWARD	Management and admin services	167,895.00
Switzerland	SMALL ARMS SURVEY	Engineering and research services	499,749.92
Switzerland	Tineka Michelle Smith	Management and admin services	87,860.00
Switzerland	Tsira GABEDAVA	Management and admin services	53,790.00
Switzerland	UN Institute for Training & Research	Education and training services	207,152.00
Switzerland	UN INSTITUTE TRAINING & RESEARCH	Education and training services	52,000.00
Switzerland	UNEP TRUST FUND ACCOUNT	Politics and civic affairs services	69,614.08
Switzerland	WHO	Management and admin services	34,444.00
Switzerland	WHO	Printing, photo and AV equipment	5,556.00
Switzerland	WHO	Travel, food and lodging	35,000.00
Switzerland	WHO UNAIDS	Healthcare services	90,102.27
Switzerland	World Health Organisation (ICC)	Engineering and research services	5,622,394.00
Syrian Arab Republic	AFAMIA HOTEL LATAKIA	Management and admin services	31,938.00
Syrian Arab Republic	AHMED MOHAMED MOHAWESH	Healthcare services	75,000.00
Syrian Arab Republic	AHMED MOHAMED MOHAWESH	Live plant and animal material	69,337.80
Syrian Arab Republic	AL-OLABI WALEED&AHDLI RUFAIDA	Management and admin services	157,500.00
Syrian Arab Republic	AL HARAM PYRAMID FOR TRANSFER MONEY CO.	Management and admin services	1,560,418.58
Syrian Arab Republic	AL HARAM PYRAMID FOR TRANSFER MONEY CO.	Material handling machinery	388.46
Syrian Arab Republic	AL HARAM PYRAMID FOR TRANSFER MONEY CO.	Politics and civic affairs services	9,764.40
Syrian Arab Republic	AL HARAM PYRAMID FOR TRANSFER MONEY CO.	Transportation, storage, mail services Travel, food and lodging	776.93 42,612.03
Syrian Arab Republic	AL HARAM PYRAMID FOR TRANSFER MONEY CO.		
Syrian Arab Republic	AL NOUR CENTER FOR AGRICALTURE MATERIALS	·	44,550.00
Syrian Arab Republic	ALFARES CONTRACTING	Healthcare services	115,012.14
Syrian Arab Republic	ALQAIYIMAH GENERAL TRADING FZC	Security and safety equipment	37,500.00 176 366 00
Syrian Arab Republic	BASSAM AL RAHWAN CO. AND HIS PRTNERS	Healthcare services	176,366.00
Syrian Arab Republic Syrian Arab Republic	BERTAWI AND PARTNERS- HASAN BERTAWI CLEAN POWER CENTER-NOUMAN ALI HAMOUD	Live plant and animal material Healthcare services	71,496.00
Syrian Arab Republic			38,281.00 252,209.38
Syrian Arab Republic	EDRIS & BROTHERS COMPANY GHAITH NIZAR AL FARRA	Live plant and animal material	167,650.00
Cyrian Arab Nepublic	OHATH MIZAN AL LANNA	Security and safety equipment	107,000.00



Location of supplier UNDP continued	Supplier name	Category description	PO value (USD)
Syrian Arab Republic	GHANDOUR TRADING AND CONTRACTING	Building and maintenance services	138,824.00
Syrian Arab Republic	HAMZZA FOUNDATION / AHMAD HAZZEM	Apparel, luggage and personal care	5,000.00
Syrian Arab Republic	HAMZZA FOUNDATION / AHMAD HAZZEM	Food and beverage products	4,800.00
Syrian Arab Republic	HAMZZA FOUNDATION / AHMAD HAZZEM	Live plant and animal material	98,400.00
Syrian Arab Republic	HAMZZA FOUNDATION / AHMAD HAZZEM	Material handling machinery	3,400.00
Syrian Arab Republic	HAMZZA FOUNDATION / AHMAD HAZZEM	Medical equipment	4,800.00
Syrian Arab Republic	HAMZZA FOUNDATION / AHMAD HAZZEM	Services industry equipment	11,500.00
Syrian Arab Republic	HAMZZA FOUNDATION / AHMAD HAZZEM	Tools and general machinery	400.00
Syrian Arab Republic	HASSAN AZAR NAOUM	Industrial manufacturing machinery	49,632.35
Syrian Arab Republic	Housam Mahmoud Chareef / AlChareef 4Trad	Distribution equipment	110,000.00
Syrian Arab Republic	KHALED OSMAN	Management and admin services	74,424.00
Syrian Arab Republic	KHALID HAMOUD TRADING Est.	Healthcare services	47,232.00
Syrian Arab Republic	Khallouf Future Power LLC	Distribution equipment	6,077.00
Syrian Arab Republic	Khallouf Future Power LLC	Electrical systems components	215,939.10
Syrian Arab Republic	Khallouf Future Power LLC	Material handling machinery	31,500.00
Syrian Arab Republic	MAHMOUD AHMED ALMOHAMED	Financial and insurance services	1,616.00
Syrian Arab Republic	MAHMOUD AHMED ALMOHAMED	Live plant and animal material	117,745.67
Syrian Arab Republic	MAHMOUD AHMED ALMOHAMED	Transportation, storage, mail services	1,019.71
Syrian Arab Republic	MAHMOUD MAJED AL SHAWI	Building and maintenance services	143,861.00
Syrian Arab Republic	Martin Bjerregaard	Management and admin services	69,805.00
Syrian Arab Republic	MEJANNI & CO CHART. ACCOUNT.&CONSULT LTD	Management and admin services	117,200.00
Syrian Arab Republic	MOHAMAD NASER MOHAMAD SAID ALSULAIMAN	Food and beverage products	98,990.00
Syrian Arab Republic	MOHAMAD NASER MOHAMAD SAID ALSULAIMAN	Paper materials and products	48,000.00
Syrian Arab Republic	MOHAMAD NASER MOHAMAD SAID ALSULAIMAN	Services industry equipment	2,755.00
Syrian Arab Republic	MOHAMAD NASER MOHAMAD SAID ALSULAIMAN	Transportation, storage, mail services	703.78
Syrian Arab Republic	MOUHIB AL RACHID	Management and admin services	30,000.00
Syrian Arab Republic	MOUTAZ ABD AL GHANI LABABIDI	Healthcare services	66,028.25
Syrian Arab Republic	MYASSER YASSER AL MOHAMAD	Building and maintenance services	73,360.82
Syrian Arab Republic	NASIF WAKIM	Healthcare services	230,408.94
Syrian Arab Republic	NATIONAL ESTABLISHMENT FOR OIL SERVICES	Healthcare services	65,249.00
Syrian Arab Republic	NIZAR JOMAA	Management and admin services	63,864.00
Syrian Arab Republic	RABEE NASER	Management and admin services	42,000.00
Syrian Arab Republic	RAHAF COMMERCIAL EST NOOR HASAN	Transportation, storage, mail services	147,125.00
Syrian Arab Republic	Samira Nader Hafez	Management and admin services	60,000.00
Syrian Arab Republic	SANAYA ESTABLISHMENT-ANAS AYROUD BASMAJI	Building and maintenance services	135,500.00
Syrian Arab Republic	SHOROUK FOR PROTECTION&GUARDING&SECURIT	<u> </u>	346,497.04
Syrian Arab Republic	SULAIMAN AHMAD AL MUSTAFA	Building and maintenance services	48,157.00
Syrian Arab Republic	TADREEB FOR MANAGEMENT TRAINING & HR DEV	Management and admin services	317,994.00
Syrian Arab Republic	TECHNICAL EQUIPMENT OFFICE	Power generation machinery	74,150.00
Syrian Arab Republic	VENTURE LLC	Education and training services	32,200.00
Syrian Arab Republic	YACOUB KASSABBASHI-DAR AFAMIA ENGINEERIN	Transportation, storage, mail services	53,765.00
Syrian Arab Republic	YASSER MERHEJ AL MOHAMMAD	Environmental services	72,185.83
Syrian Arab Republic	ZAKI MEHCHY	Management and admin services	58,001.00
Tajikistan	ABBASOVA DILOROM MUKIMOVNA	Management and admin services	24,000.00
Tajikistan	ABBASOVA DILOROM MUKIMOVNA	Travel, food and lodging	6,000.00
Tajikistan	CJSC AZIZ AND CO	Medical equipment	49,029.37
Tajikistan	CJSC AZIZ AND CO	Pharmaceuticals, contraceptives, vaccines	1,416.50
Tajikistan	CJSC SUGDI SKh	Engineering and research services	238,614.26
Tajikistan	EXECUTIVE BODY OF STATE POWER OF KHATLON	Travel, food and lodging	30,300.00
Tajikistan	HODJIBOEV FIRDAVS ABDUSAMADOVICH	Management and admin services	36,168.00
Tajikistan	IDOR DAVLAT BEHDOSH ZAMIN OB TOJIKOBOD	Farming, fishing, forestry services	31,158.82
Tajikistan	KARIMOV MAHMATLATIF ASADULOEVICH	Management and admin services	24,000.00
Tajikistan	KARIMOV MAHMATLATIF ASADULOEVICH	<u> </u>	6,000.00
	KHOLMATIYON OJSC	Travel, food and lodging	
Tajikistan		Material handling machinery	991.09
Tajikistan	KHOLMATIYON OJSC	Medical equipment Industrial manufacturing services	32,706.06 67,000.00
Tajikistan	KVD MARKAZI JUMH KHIZM VA TAMIRI TAJH TI LIMITED LIABILIATY COMPANY "FARHOD"	8	
Tajikistan		Engineering and research services	36,273.06
Tajikistan Tajikistan	LLC SAFAR 66	Building and maintenance services	90,280.72
•	LLC AMORAT	Laboratory and testing equipment	44,037.60
Tajikistan	LLC AMORAT	Transportation, storage, mail services	30,600.00
Tajikistan	LLC CHASHMA	Engineering and research services	35,193.00
Tajikistan	LLC DILOFRUZ	Building and maintenance services	38,881.86
Tajikistan	LLC FIRUZ, DYU	Building and maintenance services	54,204.00
Tajikistan	LLC GLOBAL SERVICE	Farming, fishing equipment	56,000.00
Tajikistan	LLC GLOBAL SERVICE	Financial and insurance services	1,000.00
Tajikistan	LLC GLOBAL SERVICE	Transportation, storage, mail services	3,000.00
Tajikistan	LLC ISMOIL-2012	Farming, fishing equipment	41,295.54
Tajikistan	LLC JAMIL LTD	Engineering and research services	42,379.32
Tajikistan	LLC JAMOLOV H.M	Cleaning equipment	850.00
Tajikistan	LLC JAMOLOV H.M	Distribution equipment	150.00
Tajikistan	LLC JAMOLOV H.M	Farming, fishing equipment	26,800.00
Tajikistan	LLC JAMOLOV H.M	Furniture	1,800.00
Tajikistan	LLC JAMOLOV H.M	IT and communications equipment	2,550.00
Tajikistan	LLC JAMOLOV H.M	Material handling machinery	3,825.00
Tajikistan	LLC JAMOLOV H.M	Sports and recreational equipment	1,050.00
Tajikistan	LLC JAMOLOV H.M	Tools and general machinery	1,950.00
Tajikistan	LLC JAMOLOV H.M	Transportation, storage, mail services	450.00
Tajikistan	LLC KHUDOYOR	Building and maintenance services	115,512.59
Tajikistan	LLC LOLA-2010	Medical equipment	57,613.00
Tajikistan	LLC MEDSTOMOTEHNIKA	Management and admin services	33,600.00
Tajikistan	LLC NUSHIN CONSTRUCTION AND MONITORING	Farming, fishing equipment	10,952.00
Tajikistan	LLC NUSHIN CONSTRUCTION AND MONITORING	Financial and insurance services	400.00
Tajikistan	LLC NUSHIN CONSTRUCTION AND MONITORING	Material handling machinery	39,228.00
Tajikistan	LLC NUSHIN CONSTRUCTION AND MONITORING	Motor vehicles and parts	34,119.00
		•	,



Location of supplier UNDP continued	Supplier name	Category description	PO value (USD)
Tajikistan	LLC NUSHIN CONSTRUCTION AND MONITORING	Security and safety equipment	200.00
Tajikistan	LLC NUSHIN CONSTRUCTION AND MONITORING	Transportation, storage, mail services	1,800.00
Tajikistan	LLC ORBITA	Editorial, design, graphic services	88,760.00
Tajikistan	LLC ORIYOI HAQIQI	Financial and insurance services	3,000.00
Tajikistan Tajikistan	LLC ORIYOI HAQIQI LLC ORIYOI HAQIQI	Fuels and lubricants etc.	41,210.00 3,000.00
Tajikistan	LLC PIXEL	Transportation, storage, mail services Laboratory and testing equipment	30,923.09
Tajikistan	LLC PMK 43	Engineering and research services	116,769.97
Tajikistan	LLC PMK 43	Politics and civic affairs services	81,578.20
Tajikistan	LLC R-CO	Distribution equipment	86,000.00
Tajikistan	LLC R-CO	Electrical systems components	32,170.00
Tajikistan	LLC R-CO	Mining and well drilling equipment	3,210.00
Tajikistan	LLC RUSHD	Education and training services	32,670.00
Tajikistan	LLC SAFEDKUHI RASHT	Education and training services	10,000.00
Tajikistan	LLC SAFEDKUHI RASHT	Farming, fishing equipment	133,132.00
Tajikistan Tajikistan	LLC SAFEDKUHI RASHT LLC SAFEDKUHI RASHT	IT and communications equipment Motor vehicles and parts	7,300.00 2,400.00
Tajikistan	LLC SAFEDKUHI RASHT	Sports and recreational equipment	2,000.00
Tajikistan	LLC SOKHTMON-TRADE	Engineering and research services	63,503.36
Tajikistan	LLC SOMON- ORZU	Engineering and research services	184,184.88
Tajikistan	LLC SOMON S	Engineering and research services	134,335.74
Tajikistan	LLC SSK	Engineering and research services	113,923.10
Tajikistan	LLC TIMUR-98	Engineering and research services	72,220.20
Tajikistan	LLC TIMUR-98	Transportation, storage, mail services	2,500.00
Tajikistan	LLC TOZA	Building and maintenance services	33,747.98
Tajikistan	LLC TSPC OF ABBAT ASSOCIATION	Education and training services	38,945.30
Tajikistan	LLC VAHDAT LTD	Farming, fishing equipment	29,200.00
Tajikistan	LLC VAHDAT LTD	Transportation, storage, mail services	15,500.00
Tajikistan	LLC VATSAL	Building and maintenance services	42,964.14
Tajikistan Tajikistan	LLC ZAFARI SAMIR LLC ZAFARI SAMIR	Engineering and research services	60,650.40 37,273.13
Tajikistan	Nargis BOZOROVA	Farming, fishing, forestry services Management and admin services	35,640.00
Tajikistan	OJSC MADADI TURSUNZODA	Farming, fishing equipment	177,980.00
Tajikistan	OJSC MADADI TURSUNZODA	Financial and insurance services	3,855.00
Tajikistan	OJSC MADADI TURSUNZODA	Motor vehicles and parts	29,000.00
Tajikistan	OJSC MADADI TURSUNZODA	Paper materials and products	100.00
Tajikistan	OJSC MADADI TURSUNZODA	Transportation, storage, mail services	765.00
Tajikistan	OJSC ROBITA	Building and maintenance services	42,075.57
Tajikistan	OJSC ROBITA	Engineering and research services	60,598.63
Tajikistan	OJSC SUGDINTIZ	Engineering and research services	43,603.47
Tajikistan	OOO SORBON LTD 1	Engineering and research services	49,261.00
Tajikistan	PE AMONOV MARUF NUMONJONOVICH	Medical equipment	30,993.50
Tajikistan	PE AMONOV MARUF NUMONJONOVICH	Motor vehicles and parts	30,272.58
Tajikistan	PE KHUSHNAZAROV JAMSHED ERGASHEVICH	IT and communications equipment	31,968.85
Tajikistan Tajikistan	PE KHUSHNAZAROV JAMSHED ERGASHEVICH PO AZIT	Office equipment Education and training services	14,867.66 141,995.20
Tajikistan	PO BUREAU OF HUMAN RIGHTS & RULE OF LAW	Travel, food and lodging	80,000.00
Tajikistan	PO CSR ZERKALO	Politics and civic affairs services	37,608.30
Tajikistan	PO UNION OF SAPPERS OF TAJIKISTAN	Environmental services	50,000.00
Tajikistan	REP MEDICINES & MED. COMMODITIES PROC CE	Management and admin services	50,141.04
Tajikistan	REP MEDICINES & MED. COMMODITIES PROC CE	Material handling machinery	203,708.43
Tajikistan	SOCIAL ORGANIZATION HUMAN RIGHTS CENTRE	Travel, food and lodging	54,730.00
Tajikistan	STATE AGENCY LEGAL AID CENTER	Education and training services	60,409.68
Tajikistan	TAJIK NORWEGIAN CENTER ON SUSTAINABLE DV	Education and training services	39,930.00
Thailand	AMARI Hotels & Resorts Co. Ltd.	Travel, food and lodging	38,000.00
Thailand	AMARI HOTELS AND RESORTS CO LTD	Travel, food and lodging	36,099.29
Thailand Thailand	BENOIT LAPLANTE	Management and admin services	140,000.00
Thailand	BENOIT LAPLANTE Bruce Avery Lasky	Transportation, storage, mail services Management and admin services	8,000.00 53,000.00
Thailand	BURKE CONSTRUCTION COMPANY LIMITED	Structures, construction components	40,538.42
Thailand	CARLOS E. LUDENA / CARLA DEL ROCIO MEJIA	Management and admin services	116,600.00
Thailand	CENTRAL WORLD HOTEL CO.,LTD	Travel, food and lodging	76,750.14
Thailand	Charles Bowman Philpott	Management and admin services	56,895.00
Thailand	DAMIAN MATTHEW KEAN	Management and admin services	98,560.00
Thailand	Detlef Kammeier	Management and admin services	46,458.00
Thailand	DHANUSHKA JAYAWEERA	Management and admin services	30,000.00
Thailand	DOUNGJUN ROONGRUANG	Management and admin services	40,140.06
Thailand	DUSIT THANI BANGKOK HOTEL	Travel, food and lodging	43,383.66
Thailand	ENERGY FOR ENVIRONMENT FOUNDATION	Environmental services	209,802.58
Thailand	ENERGY FOR ENVIRONMENT FOUNDATION	Politics and civic affairs services	42,705.76
Thailand Thailand	FACULTY OF ECONOMICS (ECONOMIC RESEARCH	-	33,276.59
Thailand	GRACE DUFFY	Management and admin services	32,400.00
Thailand Thailand	GRAND LARN LUANG CO.,LTD. HAMISH WYATT	Travel, food and lodging Management and admin services	35,184.05 89,200.00
Thailand	HANH THI MY LE	Management and admin services	153,180.00
Thailand	HANH THI MY LE	Transportation, storage, mail services	9,176.00
Thailand	INES SOUSA MOURAO	Management and admin services	30,250.00
Thailand	INES SOUSA MOURAO	Transportation, storage, mail services	2,129.00
Thailand	INES SOUSA MOURAO	Travel, food and lodging	2,271.00
Thailand	International Inst of Energy Conserserv	Management and admin services	86,400.00
Thailand	JENSEN BYRNE	Management and admin services	40,000.00
Thailand	JOHANNA ALEIDA JONKHART	Management and admin services	60,000.00
Thailand	JOHANNA ALEIDA JONKHART	Transportation, storage, mail services	900.00
Thailand	JOHANNA ALEIDA JONKHART	Travel, food and lodging	8,890.00

Location of supplier UNDP continued	Supplier name	Category description	PO value (USD)
Thailand	JOHN NORMAN HYDE	Management and admin services	55,107.28
Thailand	KASETSART UNIVERSITY (FINANCE DIVISION)	Management and admin services	48,488.31
Thailand	Kate Jean Smith	Management and admin services	88,300.00
Thailand	KULTHOUM MOTSUMI	Management and admin services	40,000.00
Thailand	KULTHOUM MOTSUMI	Transportation, storage, mail services	2,766.00
Thailand	KULTHOUM MOTSUMI	Travel, food and lodging	3,134.00
Thailand	MARI KRUMOVA TOMOVA	Management and admin services	40,700.00
Thailand	ONG LESLIE GIN TECK	Management and admin services	42,000.00
Thailand	PIETER FLORIS PAAP	Management and admin services	82,500.00
Thailand	PIETER FLORIS PAAP	Transportation, storage, mail services	8,000.00
Thailand	PIYATHIP EAWPANICH	Management and admin services	48,281.64
Thailand	RECOFTC-TCP	Politics and civic affairs services	208,240.17
Thailand	RIMES (Regional Integrated Multi-Hazard	Environmental services	42,968.60
Thailand	RIVERSIDE GARDEN MARINA CO.,LTD	Travel, food and lodging	61,740.00
Thailand	ROBERT ANDREW BURKES	Management and admin services	34,000.00
Thailand	RYAN MEINTJES	Management and admin services	36,000.00
Thailand	SHOVON KIBRIA	Management and admin services	44,100.00
Thailand	SJS Fine Imports Co., Ltd	Motor vehicles and parts	57,996.00
Thailand	Subriya Sankaranarayanan	Management and admin services	93,000.00
Thailand	SUKHOTHAI THAMMATIRAT OPEN UNIVERSITY	Management and admin services	36,169.61
Thailand	SUWAPORN SIRIKOON	Management and admin services	36,366.23
Thailand Thailand	Thanyaporn Jarukittikun	Management and admin services	30,286.03
Thailand	THE RAIN TREE HOTEL CO., LTD	Travel, food and lodging	43,930.79 40,000.00
	Timothy Shaun Jenkins	Management and admin services	
Thailand	TRIPLE X LIGHTING AND DEVELOPMENT CO.,	Farming, fishing, forestry services	51,849.57
Thailand	TRUE INTERNET CO., LTD	Engineering and research services	37,000.00
Thailand Thailand	TRUNG LE TRUNG LE	Management and admin services	42,000.00 4,831.00
Thailand		Transportation, storage, mail services	
Thailand	WHY NOT SOCIAL ENTERPRISE CO., LTD. WONGWIT PRATYANIWATE	Editorial, design, graphic services	48,336.50 45,636.05
Thailand	Zaineb Fakhraldin Mohammed Rashan	Education and training services Management and admin services	99,780.00
The former Yugoslav Republic of Macedonia	AGENCIJA ZA PODRSKA NA PRETPRIEMNISTVO	Education and training services	222,785.83
The former Yugoslav Republic of Macedonia	AK-INVEST	Engineering and research services	195,024.10
The former Yugoslav Republic of Macedonia	ASSEKO SEE	Engineering and research services	172,242.72
The former Yugoslav Republic of Macedonia	BILD ING Skopje	Engineering and research services	39,199.89
The former Yugoslav Republic of Macedonia	CEACON	Engineering and research services	64,644.03
The former Yugoslav Republic of Macedonia	DZOVI KOMPANI	Engineering and research services	859,422.95
The former Yugoslav Republic of Macedonia	EPI CENTAR INTERNACIONAL	Education and training services	34,912.22
The former Yugoslav Republic of Macedonia	ERKA BMC 2007	Tools and general machinery	85,127.90
The former Yugoslav Republic of Macedonia	FIBERNET	Engineering and research services	76,304.06
The former Yugoslav Republic of Macedonia	FORSA AS	Engineering and research services	37,823.65
The former Yugoslav Republic of Macedonia	Granit AD	Engineering and research services	748,408.55
The former Yugoslav Republic of Macedonia	HIDRO ENERGO INZENERING	Engineering and research services	38,494.94
The former Yugoslav Republic of Macedonia	Markoski K-73	Engineering and research services	626,086.27
The former Yugoslav Republic of Macedonia	MONTIMPEKS	Engineering and research services	77,485.01
The former Yugoslav Republic of Macedonia	NIKOLINA GRABULOSKA	Management and admin services	82,600.00
The former Yugoslav Republic of Macedonia	Ninoslav Mladenovic	Management and admin services	55,882.01
The former Yugoslav Republic of Macedonia	PRODRESS KONSALTING	Motor vehicles and parts	77,934.85
The former Yugoslav Republic of Macedonia	PROMONTING Skopje	Engineering and research services	92,310.77
The former Yugoslav Republic of Macedonia	SEMOS	Public sector related services	36,143.70
The former Yugoslav Republic of Macedonia	SIMT Skopje	Electrical systems components	66,220.76
The former Yugoslav Republic of Macedonia	SIMT Skopje	Farming, fishing equipment	37,916.04
The former Yugoslav Republic of Macedonia	SINPEKS	Tools and general machinery	66,771.11
The former Yugoslav Republic of Macedonia	STENTON GRADBA	Engineering and research services	890,165.32
The former Yugoslav Republic of Macedonia	Zdruzenie na finansiski rabotnici na lok	Travel, food and lodging	34,999.99
The former Yugoslav Republic of Macedonia	ZIKOL Dooel	Engineering and research services	1,225,520.52
Timor-Leste	EDTL	Public sector related services	30,038.40
Timor-Leste	JOHN VONG	Management and admin services	37,400.00
Timor-Leste	MAFALDA MARCHIORO	Management and admin services	39,040.00
Timor-Leste	MAHENDRA KUMAR	Management and admin services	31,746.00
Timor-Leste	MARVIN SUPPLIER LDA.	Domestic appliances and electronics	42,001.20
Timor-Leste	MARVIN SUPPLIER LDA.	Motor vehicles and parts	1,200.00
Timor-Leste	MARVIN SUPPLIER LDA.	Office equipment	10,800.00
Timor-Leste	MERVE HOSGELEN	Management and admin services	35,700.00
Timor-Leste	OTSOPARIS UNIP. LDA	Building and maintenance services	39,223.61
Timor-Leste	TELKOMCEL	Engineering and research services	57,800.00
Timor-Leste	TIMOR TELECOM	Engineering and research services	56,595.00
Togo	BEC SARL	Management and admin services	31,939.28
Togo	CAGECFI S A	Education and training services	89,280.00
Togo	DAN OFFICE	Financial and insurance services	293.55
Togo	DAN OFFICE	IT and communications equipment	52,173.96
Togo	DAN OFFICE	Printing, photo and AV equipment	2,597.30
Togo	DAN OFFICE	Transportation, storage, mail services	2,066.14
Togo	ECNC SARL	Engineering and research services	117,785.42
Togo	ECOBA-K	Engineering and research services	134,831.65
Togo	ENERGIE STABLE	Management and admin services	71,275.44
Togo	ENTREPRISE DE GENIE CIVIL (EGC)	Engineering and research services	158,366.62
Togo	ENTREPRISE MODERNE DE TECHNOLOGIE (EMT)	Politics and civic affairs services	68,022.29
Togo	ENTREPRISE TOGOLAISE DE GENIE CIVIL	Management and admin services	94,758.54
Togo	ETS LA GRACE AFRICAINE	Engineering and research services	751,661.80
Togo	GRANDE ENTREPRISE ROUTIERE (GER)	Engineering and research services	914,200.40
Togo	GROUPEMENT ESMO / CERATEC	Engineering and research services	602,955.63
Togo	GROUPEMENT ICC CETA ELITE GROUP	Engineering and research services	178,342.87
Togo	GROUPEMENT ICC-CETA-ELITE GROUP	Engineering and research services	116,954.18

Location of supplier UNDP continued	Supplier name	Category description	PO value (USD)
Togo	HODIN KOSSI	Management and admin services	38,355.85
Togo	HOTEL SARAKAWA	Travel, food and lodging	35,527.95
Togo	INTER-CON	Public order and security services	34,034.28
Togo	KOUIDHI MONCEF	Management and admin services	28,000.00
Togo	KOUIDHI MONCEF	Transportation, storage, mail services	4,000.00
Togo	LE PROGRES SARLU	Engineering and research services	91,892.54
Togo	NECBAPS-BTP / SOSAF	Engineering and research services	181,101.94
Togo	OFMAS INTERNATIONAL	Engineering and research services	214,591.57
Togo	POTOPERE TOZIM	Management and admin services	45,390.00
Togo	SANVEE AYAO MADJRI	Management and admin services	34,089.72
Trinidad and Tobago	AGOSTINI BUILDING SOLUTIONS ANTHONY PAUL	Building and maintenance services	117,890.54 70,876.00
Trinidad and Tobago Trinidad and Tobago	ARNO BOERSMA	Management and admin services Management and admin services	36,885.66
Trinidad and Tobago	COMPTON BOURNE	Management and admin services	30,000.00
Trinidad and Tobago	DERYCK FRITZ	Management and admin services	251,310.00
Trinidad and Tobago	Dexter Michael Morain	Management and admin services	87,000.00
Trinidad and Tobago	KAL TECHNOLOGIES & INVESTMENTS LIMITED	Management and admin services	45,370.80
Trinidad and Tobago	Krishendath and Son General Construction	Building and maintenance services	44,579.47
Trinidad and Tobago	THE MARITIME FINANCIAL GROUP	Management and admin services	47,790.97
Tunisia	ALCOR	Environmental services	254,811.27
Tunisia	AMC ERNST&YOUNG	Education and training services	31,064.26
Tunisia	AMOR BOUBAKRI	Management and admin services	150,000.00
Tunisia	APEX CONSEIL	Environmental services	52,008.56
Tunisia	ARCHIVE YOUR DOCS	Engineering and research services	95,749.15
Tunisia	ARCHIVE YOUR DOCS	Management and admin services	66,056.66
Tunisia	ASK EVENT	Travel, food and lodging	75,397.17
Tunisia	Atlantis Voyages	Transportation, storage, mail services	46,636.49
Tunisia	AURES AUTO	Motor vehicles and parts	54,567.23
Tunisia	BSB - SA	Motor vehicles and parts	30,000.00
Tunisia	Claudia Berenice Flores Suarez	Management and admin services	33,000.00
Tunisia	ESPRIT D'ENTREPRISE	Education and training services	42,276.26
Tunisia	FISHTA ADA	Management and admin services	74,000.00
Tunisia	GEOGREEN JOUINI ADNENE	Mining and well drilling equipment	145,113.79
Tunisia	HAMDI HAMADI	Management and admin services	36,000.00
Tunisia	IDSYS	Engineering and research services	6,912.91
Tunisia	IDSYS	IT and communications equipment	27,451.61
Tunisia	IMEN MELIANE IMMOBILIERE KHAIRI	Management and admin services	59,400.00
Tunisia Tunisia	ISTIS	Management and admin services Politics and civic affairs services	42,754.33 38,778.26
Tunisia	KARAMET TECHNOLOGIE AND DEVELOPEMENT	IT and communications equipment	33,107.28
Tunisia	KARAMET TECHNOLOGIE AND DEVELOPEMENT	Office equipment	3,592.35
Tunisia	LAROUSSI AMRI	Management and admin services	31,996.80
Tunisia	LOTFI BLEL	Management and admin services	30,045.60
Tunisia	Majda Tunisia	Management and admin services	53,229.31
Tunisia	MEDIANET INTERNATIONAL	Public sector related services	86,895.54
Tunisia	NAJOUA GHRISS	Management and admin services	54,000.00
Tunisia	ONLINE NETWORK SECURITY	IT and communications equipment	49,094.46
Tunisia	OUELD AHMED ELY MUSTAPHA	Financial and insurance services	-
Tunisia	OUELD AHMED ELY MUSTAPHA	Management and admin services	48,400.00
Tunisia	Regency Tunis Hotel	Travel, food and lodging	32,802.96
Tunisia	RIU PALACE OCEANA	Travel, food and lodging	31,882.93
Tunisia	S.E.P.T EL MOURADI GAMMARTH	Travel, food and lodging	81,966.36
Tunisia	STTG HOTEL LE PALACE	Travel, food and lodging	38,641.78
Tunisia	TECHNITRA	Public order and security services	32,940.88
Tunisia	THCOM SA	Public sector related services	129,260.71
Tunisia	Yadh Labane	Management and admin services	38,531.00
Turkey	ADAY GRUP INSAAT TAA H.TU.HAY.VE.TAR.DAN	Motor vehicles and parts	68,750.00
Turkey	AHMET ILKER YERALP	Management and admin services	78,400.00
Turkey	ALPYAPI SANAYI INSAAT VE PROJE	Engineering and research services	97,176.41
Turkey	ARDAHAN HUSNU SENYUVA	Management and admin services	100,746.62
Turkey	AROKS DIJITAL BASKI SIST LTD STI	IT and communications equipment	1,470.00
Turkey	AROKS DIJITAL BASKI SIST LTD STI	Office equipment	36,000.00
Turkey	Astor Transformer	Public sector related services	2,877,622.00
Turkey	AYNUR TUNCEL YAZGAN	Management and admin services	48,315.90 15,855.86
Turkey Turkey	AYTEKIN ER (ER-DEMIR ALEMINYUM DOGRAMA) AYTEKIN ER (ER-DEMIR ALEMINYUM DOGRAMA)	Farming, fishing equipment Live plant and animal material	15,855.86 15,215.22
Turkey	BASER OTOMOTIV PETROL INSAAT KIRALAMA	Motor vehicles and parts	464,772.00
Turkey	BERTA GRUP A.S.	Building and maintenance services	298,762.88
Turkey	BOGAZICI UNIVERSITESI DONER SERMAYE ISL.	Management and admin services	30,293.86
Turkey	CELAL CAGRI BIBER	Management and admin services	43,149.82
Turkey	CEMIL SUKRU MELEK	Management and admin services	194,150.00
Turkey	CENGIZ CIHAN	Management and admin services	85,655.93
Turkey	CETINEL IMALAT SANAYI(HAMZA BALOGLU)	Industrial manufacturing services	66,400.00
Turkey	Corin Eileen Morcom	Management and admin services	37,800.00
Turkey	DIGITEK BILISIM HIZMETLERI A.S.	Management and admin services	78,400.00
Turkey	DOGUS OTO PAZ. TIC. A.S.	Motor vehicles and parts	42,404.25
Turkey	EKODENGE CEVRESEL DAN. MUH. LTD. STI	Engineering and research services	33,000.00
Turkey	EMEL MEMIS PARMAKSIZ	Management and admin services	31,500.00
Turkey	ERMIR INSAAT SANAYI VE TICARET.A.S	Building and maintenance services	412,484.94
Turkey	EROL TAYMAZ	Management and admin services	37,800.00
Turkey	G&G Yonetim Danismanligi ve Ticaret Ltd.	Environmental services	35,820.00
Turkey	GBJ KUYUM. DANIS.DIS TIC.SAN.VE TIC LTD	Published products	30,297.75
Turkey	Intelligent Business Center	Education and training services	100,644.00
Turkey	ISMAIL PARLAK(PARLAK NAKLIYE)	Farming, fishing equipment	55,085.45



Location of supplier UNDP continued	Supplier name	Category description	PO value (USD)
Turkey	ISMAIL PARLAK(PARLAK NAKLIYE)	Live plant and animal material	238.92
Turkey	ITC INVEST TRADING & CONSULTING AG	Environmental services	31,364.28
Turkey	KARAY INSAAT MIM. EML. TURIZM LTD STI	Building and maintenance services	84,713.60
Turkey	KARBA OTOMOTIV MAK. SAN. TIC. MIM. MUH.	Motor vehicles and parts	235,650.00
Turkey	KAVIS DETAY GRUPLTD STI	Education and training services	48,310.56
Turkey	LIBRA TURIZM TIC. LTD.STI	Transportation, storage, mail services	60,875.51
Turkey	Maria Claudia LILLER	Management and admin services	30,000.00
Turkey	Marine Jane DESTREZ	Management and admin services	40,040.00
Turkey	MAZE INTERNATIONAL ARASTIRMA GELISTIRME	Management and admin services	66,000.00
Turkey	MCKINSEY DANISMANLIK HIZMETLERI LTD STI	Engineering and research services	844,000.00
Turkey	MCKINSEY DANISMANLIK HIZMETLERI LTD STI	Politics and civic affairs services	1,104,000.00
Turkey	MEGA BASIM YAYIN TIC.A.S.	Editorial, design, graphic services	30,000.00
Turkey	MEHMET TAHIR AKSOY	Management and admin services	194,150.00
Turkey	MOZAIK YAZILIM VE BILISIM SISTEMLERI SAN	Engineering and research services	102,900.00
Turkey	MST IS VE TARIM MAKINALARI SAN.VE TIC.AS	Tools and general machinery	117,000.00
Turkey	MURAT CITILGULU	Management and admin services	164,500.00
Turkey	MURAT CITILGULU	Transportation, storage, mail services	6,587.00
Turkey	MURAT GURAY KIRDAR	Management and admin services	31,500.00
Turkey	MURAT KUCUKOGLU	Industrial manufacturing machinery	102,377.88
Turkey	MUSTAFA KARAKUS	Management and admin services	54,484.72
Turkey	NECMETTIN TOKUR	Management and admin services	41,150.00
Turkey	NURCAN TALAY	Management and admin services	31,466.64
Turkey	OGUZ RAHMAN ERDEN (INNOVA)	Industrial manufacturing machinery	33,724.66
Turkey	OGUZ RAHMAN ERDEN (INNOVA)	Industrial manufacturing services	4,597.64
Turkey	OGUZ RAHMAN ERDEN (INNOVA)	Motor vehicles and parts	21,901.72
Turkey	OGUZ RAHMAN ERDEN (INNOVA)	Power generation machinery	53,145.39
Turkey	OGUZ RAHMAN ERDEN (INNOVA)	Tools and general machinery	14,227.59
Turkey	OZDEMIRSAN TREYLER SANAYI VE TICARET LTD	Motor vehicles and parts	42,900.00
Turkey	OZGUR MERSIN	Management and admin services	63,606.39
Turkey	SANKO IS VE TARIM MAKINALARI SANAYI VE	Motor vehicles and parts	116,000.00
Turkey	SANLI INSAAT TICARET LIMITED SIRKETI	Building and maintenance services	478,920.58
Turkey	SANLI INSAAT TICARET LIMITED SIRKETI	Engineering and research services	276,054.62
Turkey	SEDEF FUAR VE KONGRE HIZMETLERI SAN TIC	Travel, food and lodging	447,000.00
Turkey	SEREF SAYGILI	Management and admin services	82,500.00
Turkey	SERENAS ULUSLARARASI TURIZM KONGRE	Education and training services	50,971.95
Turkey	SERENAS ULUSLARARASI TURIZM KONGRE	Travel, food and lodging	84,647.95
Turkey	SERENAS ULUSLARARASI TURIZM KONGRE ORG.	Travel, food and lodging	75,978.53
Turkey	SERHAN GURBUZ	Management and admin services	65,127.56
Turkey	SF SES VE ISIK SISTEMLERI	Domestic appliances and electronics	9,390.06
Turkey	SF SES VE ISIK SISTEMLERI	IT and communications equipment	1,488.03
Turkey	SF SES VE ISIK SISTEMLERI	Printing, photo and AV equipment	25,488.90
Turkey	SISLI KARAGOZYA ERMENI YETIMHANESI VAKFI	Management and admin services	1,357,856.79
Turkey	TAHIR AKSOY - CEMIL SUKRU MELEK INS. TIC	Management and admin services	196,700.17
Turkey	TATSIANA HULKO Valerjevna	Management and admin services	114,960.00
Turkey	TEKNORAKS TEKNOLOJI MARKET SAN TIC LTD	IT and communications equipment	90,890.90
Turkey	TEKNORAKS TEKNOLOJI MARKET SAN TIC LTD	Printing, photo and AV equipment	3,603.61
Turkey	UGURTAN KEBABCI	Management and admin services	78,400.00
Turkey	WALBURG&PARTNERS B.V	Management and admin services	39,000.00
Turkey	ZELIHA AYDIN	Management and admin services	30,361.32
Turkmenistan	ASGABAT SAHER BEJERIS WE ABADANLASDYRYS	Building and maintenance services	45.521.99
Turkmenistan	Byashim Byashimov	Management and admin services	34,586.00
Turkmenistan	ELEKTROTEHNOHYZMAT HUSUSY KARHANASY	Power generation machinery	62,225.00
Turkmenistan	GALKAN GALA HOJALYK JEMGYYETI	Engineering and research services	109,371.43
Turkmenistan	KEMER HUSUSY KARHANASY	Building and maintenance services	49,544.27
Turkmenistan	KEMER HUSUSY KARHANASY	Cleaning equipment	116,360.12
Turkmenistan	SEKER CESME HOJALYK JEMGYYETI	Mining and well drilling equipment	33,702.74
Turkmenistan	SEKER CESME HOJALYK JEMGYYETI	Power generation machinery	51,126.09
Turkmenistan	TURKMENDOWLETTASLAMA DOWLET	Building and maintenance services	38,706.25
Uganda	180 MINUTES	Travel, food and lodging	70,708.52
Uganda	ANKE WEISHEIT	Management and admin services	52,816.00
Uganda	Bathsheba OKWENJE	Management and admin services	30,250.00
Uganda	CLIFF BERNARD NUWAKORA	Management and admin services	39,925.00
Uganda	CLIFF BERNARD NUWAKORA	Management and admin services	30,695.00
Uganda	DAJU LIMITED	Editorial, design, graphic services	13,824.50
Uganda	DAJU LIMITED	Published products	20,086.08
Uganda	DANOFFICE LIMITED	Financial and insurance services	3,304.00
Uganda	DANOFFICE LIMITED	IT and communications equipment	37,440.00
Uganda	DESIGN WITHOUT BORDERS UGANDA LIMITE	Management and admin services	38,560.23
Uganda	ECOTRUST CARBON SCHEME MT ELGON	Management and admin services	75,773.77
Uganda	GEO-MIK CONSULTANTS AFRICA	Editorial, design, graphic services	34,224.76
Uganda	Gertrude Sebunya Muwanga	Management and admin services	30,000.00
Uganda	HADIJA NASSANGA MIIRO	Management and admin services	120,472.00
Uganda	I WAY AFRICA UGANDA LIMITED	Engineering and research services	47,558.56
Uganda	KASULE MOSES KIBIRIGE	Management and admin services	39,600.00
Uganda		-	87,620.62
Uganda	LAKE VICTORIA HOTEL LIMITED LAKE VICTORIA SERENA RESORT	Travel, food and lodging	187,535.43
-		Education and training services	
Uganda	LAKE VICTORIA SERENA RESORT	Travel, food and lodging	31,468.84
Uganda	LUNA NAGATOMO	Management and admin services	60,900.00
Uganda	LYDIA LUBWAMA	Management and admin services	30,000.00
Uganda	NEKA INVESTMENTS LTD	Management and admin services	180,000.00
Uganda	OKUNGULU GODFREY	Management and admin services	38,480.00
Uganda	OKUNGULU GODFREY	Transportation, storage, mail services	1,650.00
Uganda	OLIVIER BEUCHER	Management and admin services	30,912.00
Uganda	PETER MALINGA MBUBI	Management and admin services	37,920.00



Location of supplier UNDP continued	Supplier name	Category description	PO value (USD)
Uganda Uganda	RHINO INVESTMENTS LTD	Management and admin services	384,000.00
Uganda	SILVER SPRINGS LIMITED	Travel, food and lodging	49,211.86
Uganda	SPEKE RESORT AND CONFERENCE CENTRE	Travel, food and lodging	55,159.11
Uganda	STEVEN SEBBALE	Management and admin services	79,000.00
Uganda	STUART DAVID WILLIAMS	Management and admin services	32,700.00
Uganda	TMK & COMPANY LTD	Financial and insurance services	245,245.00
Uganda	TMK & COMPANY LTD	Management and admin services	88,344.00
Uganda	TMK & COMPANY LTD	Transportation, storage, mail services	1,816.00
Uganda	TMK & COMPANY LTD	Travel, food and lodging	22,200.00
Uganda	VEDCO LOCAL CONTRIBUTION	Management and admin services	39,045.55
Ukraine	ARTEM OLEHOVYCH ZHELUNITSYN	Management and admin services	132,380.00
Ukraine	Aver-Tech, TOV	Building and maintenance services	537,500.00
Ukraine	BIOMASSA NTC, TOV	Management and admin services	32,000.00
Ukraine	Blagodiinyi Fond Tvorchyi Centr TCK	Management and admin services	141,846.00
Ukraine	Demchenkov Jaroslav Sergiiovych	Management and admin services	36,000.00
Ukraine	DONETSKA TORGOVO-PROMYSLOVA PALATA	Management and admin services	31,181.65
Ukraine	DP "Ukrmedpostach" MOZ Ukrainy	Transportation, storage, mail services	167,435.00
Ukraine	DP "Ukrvaktsyna" MOZ Ukraiiny"	Transportation, storage, mail services	189,011.50
Ukraine	ELEKTROKOMPLEKT LTD, TOV	Electrical systems components	34,950.00
		·	
Ukraine	Farmadis, LLC	Pharmaceuticals, contraceptives, vaccines	104,353.00
Ukraine	Filipchuk Vasyl Oleksandrovych, FOP	Management and admin services	30,000.00
Ukraine	FRGO Zahidno-Ukr Resursnuy Tsentr	Management and admin services	30,680.00
Ukraine	Gazpromresurs, TOV	Politics and civic affairs services	225,508.33
Ukraine	GFK UKRAINE	Engineering and research services	112,741.00
Ukraine	GLAXOSMITHKLINE PHARMACEUTICALS UKR, LLC	Pharmaceuticals, contraceptives, vaccines	56,891.52
Ukraine	Granbudservis TOV	Politics and civic affairs services	266,569.92
Ukraine	IGOR RYABCHUK	IT and communications equipment	84,392.00
Ukraine	IMB (Institute of Marine Biology)	Building and maintenance services	9,000.00
Ukraine	IMB (Institute of Marine Biology)	Environmental services	5,610.00
Ukraine	IMB (Institute of Marine Biology)	Management and admin services	48,160.00
Ukraine	Karno,TOV	Building and maintenance services	30,043.60
Ukraine	Kyievo-Mogylianska Biznes shkola, TOV	Education and training services	46,974.60
Ukraine	KYIVSKYI MIZHNARODNYI INSTYT. SOTSIOLOGI	Engineering and research services	38,455.00
Ukraine	Litera-Druk, TOV	Editorial, design, graphic services	41,383.39
Ukraine	LLC "Ludmila-Pharm"	Pharmaceuticals, contraceptives, vaccines	1,374,663.00
Ukraine	LLC "PHARMEX GROUP"	Pharmaceuticals, contraceptives, vaccines	8,758,782.51
Ukraine	Lumier Pharma, LLC	Pharmaceuticals, contraceptives, vaccines	2,777,643.00
Ukraine	METRO CASH AND CARRY UKRAINA LTD.	Food and beverage products	16,932,303.05
Ukraine	Mizhn. Tsentr Rozv. pidpr-va ta menedzhm	Education and training services	55,871.99
Ukraine	Odessa National I.I.Mechnikov University	Chemicals	9,000.00
Ukraine	Odessa National I.I.Mechnikov University	Environmental services	4,429.00
Ukraine	Odessa National I.I.Mechnikov University	Farming, fishing, forestry services	1,800.00
Ukraine	Odessa National I.I.Mechnikov University	Management and admin services	41,660.00
Ukraine	Odessa National I.I.Mechnikov University	Transportation, storage, mail services	10,800.00
Ukraine	Oksamyt-Inter, TOV	Building and maintenance services	48,130.74
Ukraine	PAT "Kyi avia"	Travel, food and lodging	435,310.01
Ukraine	PAT "Kyivmedpreparat"	Pharmaceuticals, contraceptives, vaccines	905,142.87
Ukraine	PAT "Promstroimontazh"	Building and maintenance services	88,302.76
Ukraine	PAT "Promstroimontazh"	Politics and civic affairs services	81,074.04
Ukraine	Pidpryiemstvo Mast Bud, TOV	Politics and civic affairs services	240,686.64
Ukraine	PJSC "Medpharcom-Center"	Pharmaceuticals, contraceptives, vaccines	96,242.55
Ukraine	Podilska Ahentsiia Rehionalnoho Rozvytku	Education and training services	39,830.00
Ukraine	Polyfoam, LLC	Environmental services	562,800.00
Ukraine	PrAT "Tehnolog"	Pharmaceuticals, contraceptives, vaccines	683,724.36
Ukraine	PricewaterhouseCoopers TOV	Management and admin services	345,000.00
Ukraine	SCHREDER TOV	Electronic components	29,121.50
Ukraine	SCHREDER TOV SCHREDER TOV	IT and communications equipment	3,300.00
Ukraine	SCHREDER TOV SCHREDER TOV	Management and admin services	72,805.50
Ukraine	SOFTLINE IT LLC	IT and communications equipment	197,173.00
Ukraine			
	SRI "Ukrainian Scientific Centre of SRI "Ukrainian Scientific Centre of	Chemicals Environmental services	2,300.00
Ukraine			7,299.00
Ukraine	SRI "Ukrainian Scientific Centre of	Farming, fishing, forestry services	27,000.00
Ukraine	SRI "Ukrainian Scientific Centre of	Management and admin services	71,960.00
Ukraine	SRI "Ukrainian Scientific Centre of	Transportation, storage, mail services	3,000.00
Ukraine	Svitlana STADNYK	Management and admin services	34,560.00
Ukraine	Teritoriya Biznesu, TOV	Management and admin services	49,461.95
Ukraine	TOV " SMU Metalurgkoksokhimstroy"	Politics and civic affairs services	103,855.64
Ukraine	TOV "AVTOCENTR KYIV"	Motor vehicles and parts	78,213.33
Ukraine	TOV "Ed Hok" Media Kreativ Lab"	Management and admin services	100,597.10
Ukraine	TOV "GOU AYTI"	Education and training services	174,158.92
Ukraine	TOV "Link-Medital"	Pharmaceuticals, contraceptives, vaccines	2,600,451.25
Ukraine	TOV "Piar-agenstvo "Radnyk"	Editorial, design, graphic services	74,430.00
Ukraine	TOV "Rental Grup"	Transportation, storage, mail services	33,125.00
Ukraine	TOV "Vulver"	Politics and civic affairs services	105,016.06
Ukraine	TOV "Yevropeiska tekhnichna dopomoga"	Education and training services	50,997.60
Ukraine	TOV "Yuria-Farm"	Pharmaceuticals, contraceptives, vaccines	386,056.00
Ukraine	TOV KUA "Antara"	Management and admin services	33,502.73
Ukraine	TOV Ukrainski Tekhnologii Budivnytstva	Building and maintenance services	660,993.66
Ukraine	TOV Ukrainski Tekhnologii Budivnytstva	Politics and civic affairs services	70,754.39
Ukraine	Trubizhvodekspluatatsiia, TOV	Engineering and research services	45,276.55
Ukraine	Ukr. asotsiatsiia mistsevyh ta reg. vlad	Management and admin services	63,370.00
Ukraine	Valartin Pharma, LLC	Pharmaceuticals, contraceptives, vaccines	190,320.86
Ukraine	Vasfiye Zeytullaevna Mamutova	Management and admin services	35,640.00
Ukraine	Victoria Kravchuk	Management and admin services	42,600.60
an 19			72,000.00



Location of supplier	Supplier name	Category description	PO value (USD)
UNDP continued United Arab Emirates	Ability with Innovation LLC (AWI)	Puilding and maintanance convices	30,114.00
United Arab Emirates United Arab Emirates	AL GHURAIR PRINTING & PUBLISHING HOUSE	Building and maintenance services	47,570.10
United Arab Emirates United Arab Emirates		Editorial, design, graphic services	9,824,390.00
	AL GHURAIR Printing & Publishing LLC. AL MUHALLAB GENERAL TARDING L.L.C	Transportation, storage, mail services	
United Arab Emirates United Arab Emirates	AL MUHALLAB GENERAL TARDING L.L.C	Building and maintenance services Cleaning equipment	68,907.00 343,990.60
United Arab Emirates United Arab Emirates		Distribution equipment	
United Arab Emirates United Arab Emirates	AL MUHALLAB GENERAL TARDING L.L.C AL MUHALLAB GENERAL TARDING L.L.C		30,256.00 57,713.05
		Industrial manufacturing machinery	
United Arab Emirates	AL MUHALLAB GENERAL TARDING L.L.C	Industrial manufacturing services	6,650.00
United Arab Emirates	AL MUHALLAB GENERAL TARDING L.L.C	Live plant and animal material	74,407.00
United Arab Emirates	AL MUHALLAB GENERAL TARDING L.L.C	Material handling machinery	45,900.00
United Arab Emirates	AL MUHALLAB GENERAL TARDING L.L.C	Mineral and textile materials	10,987.00
United Arab Emirates	AL MUHALLAB GENERAL TARDING L.L.C	Public sector related services	13,787.50
United Arab Emirates	AL MUHALLAB GENERAL TARDING L.L.C	Transportation, storage, mail services	1,114.00
United Arab Emirates	AL SYED LEGAL TRANSLATION	Editorial, design, graphic services	30,220.53
United Arab Emirates	ALGHURAIR PRINTING AND PUBLISHING LLC	Editorial, design, graphic services	69,971.00
United Arab Emirates	ALI SAEED ALKAABI	Management and admin services	30,000.00
United Arab Emirates	ALLOUCH DISTRIBUTION FZC	IT and communications equipment	118,205.00
United Arab Emirates	AREMPA INTERNATIONAL LIMITED FZE	Engineering and research services	90,000.00
United Arab Emirates	AREMPA INTERNATIONAL LIMITED FZE	Financial and insurance services	2,904.00
United Arab Emirates	AREMPA INTERNATIONAL LIMITED FZE	Security and safety equipment	318,810.00
United Arab Emirates	AREMPA INTERNATIONAL LIMITED FZE	Transportation, storage, mail services	33,190.00
United Arab Emirates	ASPEN HELATHCARE LLC	Pharmaceuticals, contraceptives, vaccines	119,000.00
United Arab Emirates	Avalon International General Trading LLC	IT and communications equipment	47,860.00
United Arab Emirates	Baghdad International Trading Company	Engineering and research services	1,862,672.00
United Arab Emirates	COMPU ART GENERAL TRADING CO. LLC	IT and communications equipment	48,999.72
United Arab Emirates	CTG GLOBAL MANAGED SERVICES DMCC	Engineering and research services	300.00
United Arab Emirates	CTG GLOBAL MANAGED SERVICES DMCC	Management and admin services	3,709,682.52
United Arab Emirates	CTG GLOBAL MANAGED SERVICES DMCC	Politics and civic affairs services	4,000.00
United Arab Emirates	CTG GLOBAL MANAGED SERVICES DMCC	Transportation, storage, mail services	89,900.00
United Arab Emirates	CTG GLOBAL MANAGED SERVICES DMCC	Travel, food and lodging	42,901.00
United Arab Emirates	DTK COMPUTER FZE	Public sector related services	98,305.08
United Arab Emirates	ERNST AND YOUNG MIDDLE EAST	Management and admin services	30,634.00
United Arab Emirates	GGM TRADING DMCC	Editorial, design, graphic services	78,813.00
United Arab Emirates	GGM TRADING DMCC	Published products	78,813.00
United Arab Emirates	GRAND GROUP FZE	Tools and general machinery	385,550.65
United Arab Emirates	InterContinental - Abu Dhabi	Management and admin services	40,155.19
United Arab Emirates United Arab Emirates	Jamil Mah'd Hamdan Madi	-	
United Arab Emirates United Arab Emirates		Management and admin services	100,449.23 45,500.00
	Jonathan Philip Spencer Tottman	Management and admin services	
United Arab Emirates	LABTEC LLC	Furniture	759,133.00
United Arab Emirates	LABTEC LLC	Transportation, storage, mail services	14,734.00
United Arab Emirates	LHASSA CONSULTING FZE	Management and admin services	314,258.00
United Arab Emirates	METITO (OVERSEAS) LTD	Engineering and research services	5,680,672.72
United Arab Emirates	Molesworth, Timothy Mark Richard	Management and admin services	29,750.00
United Arab Emirates	Molesworth, Timothy Mark Richard	Travel, food and lodging	16,760.00
United Arab Emirates	MORPHO ABU DHABI	IT and communications equipment	200,000.00
United Arab Emirates	OKI GENERAL TRADING	Electrical systems components	56,981.00
United Arab Emirates	OKI GENERAL TRADING LLC	Apparel, luggage and personal care	30,544.00
United Arab Emirates	ORIENTAL ELITE TRADING LLC	Security and safety equipment	92,458.00
United Arab Emirates	ORIENTAL ELITE TRADING LLC	Transportation, storage, mail services	1,500.00
United Arab Emirates	PCA General Trading LLC	Furniture	27,390.00
United Arab Emirates	PCA General Trading LLC	IT and communications equipment	54,119.20
United Arab Emirates	PCA General Trading LLC	Paper materials and products	10,875.00
United Arab Emirates	PENTAPOLIS TRADE FZE	Live plant and animal material	59,130.46
United Arab Emirates	SADIG IBRAHIM ELAMIN	Management and admin services	41,000.00
United Arab Emirates	Tanweer Solar Energy Technology LLC	Electrical systems components	498,000.00
United Arab Emirates	The Innovation Point Consulting	Management and admin services	107,440.00
United Arab Emirates	UN - World Food Programme Dubai	Motor vehicles and parts	74,266.25
United Arab Emirates	UN WFP- Dubai	Motor vehicles and parts	61,161.60
United Arab Emirates	UN WFP-DUBAI	Motor vehicles and parts	122,000.00
United Arab Emirates	UN WFP-DUBAI	Transportation, storage, mail services	12,000.00
United Arab Emirates	UN WFP-DUBAI	Travel, food and lodging	8,540.00
United Arab Emirates	UN WFP DUBAI	Management and admin services	21,936.00
United Arab Emirates	UN WFP DUBAI	Politics and civic affairs services	304.00
United Arab Emirates	UN WFP DUBAI	Public sector related services	130,955.97
United Arab Emirates	UN WFP DUBAI	Transportation, storage, mail services	34,166.92
United Arab Emirates	UN WFP DUBAI	Travel, food and lodging	12,904.00
United Arab Emirates	UN WORLD FOOD PROGRAM - DUBAI	Motor vehicles and parts	306,180.00
United Arab Emirates United Arab Emirates	UN WORLD FOOD PROGRAM - DUBAI	Security and safety equipment	2,872.80
United Arab Emirates United Arab Emirates	UNITED NATIONS WFP	Motor vehicles and parts	26,262.76
United Arab Emirates United Arab Emirates	UNITED NATIONS WFP	Transportation, storage, mail services	4,838.40
United Arab Emirates United Arab Emirates	United Nations World Food Programme	Management and admin services	258,104.91
United Arab Emirates United Arab Emirates	United Nations World Food Programme	Motor vehicles and parts	
	•	·	7,366,997.12
United Arab Emirates	United Nations World Food Programme	Sports and recreational equipment	83,125.35
United Arab Emirates	United Nations World Food Programme	Transportation, storage, mail services	491,331.39
United Arab Emirates	VENTIURE INTERNATIONAL FZC	Education and training services	69,888.50
United Arab Emirates	WFP UNITED ARAB EMIRATES	IT and communications equipment	196,435.54
United Arab Emirates	Whiteshield Advisory	Politics and civic affairs services	67,708.00
United Arab Emirates	WORLD FOOD PROGRAM-DUBAI	Financial and insurance services	-
United Arab Emirates	WORLD FOOD PROGRAM-DUBAI	Public sector related services	161,460.92
United Kingdom of Great Britain and	Northern In 21C CONSULTANCY LTD	Management and admin services	96,000.00
United Kingdom of Great Britain and	Northern In ABDIRISAK AHMED DALMAR	Building and maintenance services	16,058.20
•	Northern In ABDIRISAK AHMED DALMAR	Financial and insurance services	7,684.82
United Kingdom of Great Britain and	Northern In ABDIRISAK AHMED DALMAR	Management and admin services	203,068.75
United Kingdom of Great Britain and	Northern In ABDIRISAK AHMED DALMAR	Public order and security services	256,223.20
~		-	



Location of supplier UNDP continued	Supplier name	Category description	PO value (USD)
	n and Northern In ABHIJIT BHATTACHARJEE	Management and admin services	30,500.00
	n and Northern In Abhijit BHATTACHARJEE	Management and admin services	73,677.00
•	n and Northern In ABIGAIL NAOMI ESHEL	Management and admin services	59,162.00
-	n and Northern In ADAM SMITH INTERNATIONAL LTD	Management and admin services	32,877.00
•	n and Northern In AETHER LTD	Management and admin services	49,950.00
United Kingdom of Great Britain		Management and admin services	62,580.00
United Kingdom of Great Britain	n and Northern In AKTIS STRATEGY LTD	Education and training services	120,281.73
United Kingdom of Great Britain	n and Northern In ALAN LESLIE NICOL	Management and admin services	60,000.00
United Kingdom of Great Britain	n and Northern In Alexander Simon Read	Management and admin services	103,573.00
United Kingdom of Great Britain	n and Northern In Ana Paula Fernandes Jubran	Management and admin services	57,150.00
United Kingdom of Great Britain	n and Northern In Anne Sheila Soave	Management and admin services	93,847.00
United Kingdom of Great Britain	n and Northern In ANTONIO GIUSTOZZI	Management and admin services	132,536.00
	n and Northern In Arquebus Solutions Ltd	Education and training services	87,149.66
•	n and Northern In BARRANCE CHENIER LIMITED	Management and admin services	81,848.00
United Kingdom of Great Britain		Financial and insurance services	72,930.23
-	n and Northern In BEHAVIOURAL INSIGHTS LTD	Politics and civic affairs services	39,840.00
-	n and Northern In BENJAMIN SCHONVELD	Management and admin services	55,891.00
•	n and Northern In BETHANY JANE DONITHORN	Management and admin services	61,985.00
-	n and Northern In Bio Products Laboratory Limited	Medical equipment	46,136.87
•	n and Northern In BRIDGE INSURANCE BROKERS LIMITED	Financial and insurance services Politics and civic affairs services	44,072.65 760,790.76
-	n and Northern In BUILIDING RESEARCH ESTABLISHEMENT n and Northern In BUSIA JR NANA KUSI APPEA	Management and admin services	58,000.00
United Kingdom of Great Britain		Management and admin services	154,017.50
-	n and Northern In Chancellor of Masters.OXford University	Education and training services	70,000.00
	n and Northern In Chartered Institute of Purchasing & Supp	Education and training services	363,899.00
	n and Northern In CHRISTINE MARY JOHNSON	Management and admin services	55,900.00
	and Northern In CHRISTINE MARY JOHNSON	Transportation, storage, mail services	1,330.00
	and Northern In CHRISTINE MARY JOHNSON	Travel, food and lodging	13,578.00
	n and Northern In CHRISTOPHER HEDLEY	Management and admin services	51,378.39
	n and Northern In CHRISTOPHER JETH NICHOLSON	Management and admin services	27,000.00
-	n and Northern In CHRISTOPHER JETH NICHOLSON	Transportation, storage, mail services	4,950.00
	n and Northern In CHRISTOS KYRIAKIDES	Management and admin services	85,906.63
United Kingdom of Great Britain		Management and admin services	131,530.25
	n and Northern In CLIMATE LAW AND POLICY	Environmental services	102,450.00
-	n and Northern In CLIMATE LAW AND POLICY LTD	Management and admin services	40,106.25
	n and Northern In CONCILIATION RESOURCES	Organizations and clubs	59,980.00
-	n and Northern In COVENTRY UNIVERSITY	Management and admin services	48,316.00
	n and Northern In CROMWELL TOOLS LIMITED	Sports and recreational equipment	179,302.40
-	n and Northern In CROWN AGENTS LTD.	Management and admin services	50,666.00
United Kingdom of Great Britain	n and Northern In Curney, Vanessa	Management and admin services	24,000.00
United Kingdom of Great Britain	n and Northern In Curney, Vanessa	Transportation, storage, mail services	650.00
United Kingdom of Great Britain	n and Northern In Curney, Vanessa	Travel, food and lodging	8,492.00
United Kingdom of Great Britain	n and Northern In Cynthia Ann Page	Management and admin services	35,000.00
United Kingdom of Great Britain	n and Northern In Dalberg Research Ltd	Education and training services	52,914.00
United Kingdom of Great Britain	n and Northern In DAVID FRANK ABBOTT	Management and admin services	35,849.90
United Kingdom of Great Britain	n and Northern In DAVID JAMES EVANS	Management and admin services	44,687.00
United Kingdom of Great Britain		Public sector related services	99,747.26
•	n and Northern In DISARMCO HOLDINGS LIMITED	Mining and well drilling equipment	30,960.00
-	n and Northern In DLA PIPER UK LLP	Management and admin services	225,000.00
	n and Northern In Dominic Rassool Fabrice Khalil	Management and admin services	31,500.00
J	n and Northern In EAGLE SCIENTIFIC Ltd	Laboratory and testing equipment	78,294.68
-	n and Northern In EAGLE SCIENTIFIC Ltd	Management and admin services	225.62
-	n and Northern In EAGLE SCIENTIFIC Ltd	Material handling machinery	6,236.73
•	n and Northern In EAGLE SCIENTIFIC Ltd	Medical equipment	1,625,248.95
-	n and Northern In EAGLE SCIENTIFIC Ltd	Transportation, storage, mail services	13,888.81
United Kingdom of Great Britain	n and Northern In Economics for the Environment Consultancy	Management and admin services	262,195.20 50,000.00
-	n and Northern In Edward Charles Robert O'Keefe	Management and admin services	96,798.00
-	n and Northern In Edward Charles Robert O Reele	Management and admin services Engineering and research services	50,000.00
	n and Northern In Eleonora Gatti	Management and admin services	39,460.00
-	n and Northern In ENGLANDS SAFETY LTD.	Security and safety equipment	34,375.00
•	n and Northern In ENGLANDS SAFETY LTD.	Transportation, storage, mail services	3,000.00
	n and Northern In EOSPHERE LIMITED	Domestic appliances and electronics	30,000.00
	n and Northern In ESTHER MARY LAKE	Management and admin services	62,000.00
•	n and Northern In ESTHER MARY LAKE	Transportation, storage, mail services	8,891.00
	n and Northern In EXMED UK LTD	Management and admin services	1,918,834.92
	n and Northern In FINEROSE LIMITED	Management and admin services	72,000.00
	n and Northern In Goran SUMKOSKI	Management and admin services	47,554.00
	n and Northern In Goran SUMKOSKI	Transportation, storage, mail services	350.00
	n and Northern In Guardian News & Media Ltd.	Editorial, design, graphic services	30,487.80
-	n and Northern In HEALTH AND SAFETY EXECUTIVE	Management and admin services	60,264.00
	n and Northern In HUMAN RELIEF FOUNDATION	Politics and civic affairs services	655,873.00
-	n and Northern In IAN HOLLAND	Management and admin services	52,152.00
-	n and Northern In INGRID CLEMENTINE P. GHISLAINE MASSAG	<u> </u>	30,080.00
-	n and Northern In INITIATIVES OF CHANGE	Editorial, design, graphic services	197,128.44
United Kingdom of Great Britain	n and Northern In International Inst for Environment &Dev	Environmental services	33,451.00
United Kingdom of Great Britain	n and Northern In ISMAIL INAN	Management and admin services	71,990.22
United Kingdom of Great Britain	n and Northern In Jankel Armouring Limited	Motor vehicles and parts	1,948,993.15
-	n and Northern In Jankel Armouring Limited	Transportation, storage, mail services	505,858.28
-	n and Northern In Jessica Banfield	Management and admin services	55,800.00
United Kingdom of Great Britain		Management and admin services	90,552.00
-	n and Northern In JOHN DAVIDSON PATTERSON	Management and admin services	192,828.92
	n and Northern In JOHN MICHAEL PETER ARRAN	Management and admin services	60,450.00
United Kingdom of Great Britain	n and Northern In JOHN MURRY COWAN	Management and admin services	50,212.00



Location of supplier UNDP continued	Supplier name	Category description	PO value (USD)
	n and Northern In John Ramsay MacKinnon	Management and admin services	149,400.00
	n and Northern In John Ramsay MacKinnon	Politics and civic affairs services	988.00
•	n and Northern In John Ramsay MacKinnon	Travel, food and lodging	16,085.00
-	n and Northern In JOHN RETNON MAUREMOOTOO	Management and admin services	35,750.00
•	n and Northern In JONATHAN RICHARD MURPHY	Management and admin services	33,750.00
-	n and Northern In JOSHUA GIMBA	Management and admin services	57,600.00
•	n and Northern In JULIE SCOTT	Management and admin services	31,870.90
	n and Northern In KATHERINE FRANCES GREEN	Management and admin services	114,728.00
•	n and Northern In LILIT MELIKYAN	Management and admin services	42,820.00
	n and Northern In LILIT MELIKYAN	Travel, food and lodging	6,150.20
-	and Northern In LIONEL WILLIAM REEVES ETHERINGTON	Management and admin services	38,875.00
United Kingdom of Great Britain	n and Northern In LISE-JANE NANDA MELVIN	Management and admin services	172,200.00
United Kingdom of Great Britair	n and Northern In LUX-TSI LIMITED	Management and admin services	112,280.00
United Kingdom of Great Britain	n and Northern In M Biotech Limited	Pharmaceuticals, contraceptives, vaccines	1,975,810.00
United Kingdom of Great Britain	n and Northern In Manchester Global Foundation	Management and admin services	80,000.00
United Kingdom of Great Britain	and Northern In MARGARETTA AYOUNG	Management and admin services	63,793.36
United Kingdom of Great Britain	n and Northern In MARGARETTA AYOUNG	Transportation, storage, mail services	2,850.00
United Kingdom of Great Britain	and Northern In MARGARETTA AYOUNG	Travel, food and lodging	14,253.00
United Kingdom of Great Britain	and Northern In MARGARETTA SHERRY-ANN AYOUNG	Management and admin services	137,516.00
United Kingdom of Great Britain	and Northern In MARGARETTA SHERRY-ANN AYOUNG	Transportation, storage, mail services	1,560.00
United Kingdom of Great Britain	and Northern In MARGARETTA SHERRY-ANN AYOUNG	Travel, food and lodging	3,116.00
United Kingdom of Great Britain	and Northern In MARIANNE ARETTE CAMPBELL WHITE	Management and admin services	30,000.00
United Kingdom of Great Britain	and Northern In MARIANNE ARETTE CAMPBELL WHITE	Public sector related services	1,460.00
United Kingdom of Great Britain	and Northern In MARIANNE ARETTE CAMPBELL WHITE	Travel, food and lodging	6,570.00
United Kingdom of Great Britain	and Northern In MARK ANTONIO DE BOER	Management and admin services	333,000.00
United Kingdom of Great Britain	n and Northern In Martin Bjerregaard	Management and admin services	69,805.00
	n and Northern In MATVEEVA ANNA GEORGIEVNA	Management and admin services	33,095.00
United Kingdom of Great Britain	n and Northern In MAXIM SANSOUR	Management and admin services	144,299.00
United Kingdom of Great Britain	n and Northern In MEDIA BUSINESS INSIGHT LIMITED	Financial and insurance services	40,000.00
United Kingdom of Great Britain	and Northern In MICHAEL BERRILL&ANGELA BERRILL	Management and admin services	32,160.00
-	n and Northern In Michael John Beverley Green	Management and admin services	63,050.00
-	n and Northern In Michael John Beverley Green	Transportation, storage, mail services	5,944.00
-	n and Northern In MICHAEL STUART HOLMAN	Management and admin services	180,000.00
ū	and Northern In MICHAEL STUART HOLMAN	Travel, food and lodging	3,000.00
United Kingdom of Great Britair		Management and admin services	33,462.39
United Kingdom of Great Britain		Travel, food and lodging	9,335.18
-	n and Northern In MOKORO LTD	Management and admin services	39,780.00
	and Northern In MOORE STEPHEN LLP	Financial and insurance services	
-	n and Northern In MOORE STEPHEN LLP	Management and admin services	36,669.00
United Kingdom of Great Britain	and Northern In MOORE STEPHENS LLP	Financial and insurance services	531,943.00
United Kingdom of Great Britain	n and Northern In MOORE STEPHENS LLP	Management and admin services	3,800,276.49
United Kingdom of Great Britair	and Northern In MOORE STEPHENS LLP	Politics and civic affairs services	32,155.00
United Kingdom of Great Britain	and Northern In MOORE STEPHENS LLP USD	Financial and insurance services	283,877.00
United Kingdom of Great Britair	and Northern In MOTOROLA SOLUTIONS UK LIMITED	Domestic appliances and electronics	36,543.54
United Kingdom of Great Britair	n and Northern In MOTOROLA SOLUTIONS UK LIMITED	Electrical systems components	2,754.00
United Kingdom of Great Britair	n and Northern In MOTOROLA SOLUTIONS UK LIMITED	Engineering and research services	27,900.00
United Kingdom of Great Britair	n and Northern In MOTOROLA SOLUTIONS UK LIMITED	IT and communications equipment	3,468.00
United Kingdom of Great Britain	n and Northern In MOTOROLA SOLUTIONS UK LIMITED	Transportation, storage, mail services	7,500.00
United Kingdom of Great Britain	n and Northern In Mounira Chaieb	Financial and insurance services	31,867.11
United Kingdom of Great Britain	n and Northern In Murphy Jonathan Richard	Management and admin services	30,000.00
United Kingdom of Great Britain	n and Northern In Narrate Ltd	Education and training services	150,200.00
	n and Northern In NARRATTE LIMITED	Education and training services	33,920.00
United Kingdom of Great Britain	n and Northern In NATHAN ASSOCIATES LONDON LTD	Management and admin services	649,072.00
•	n and Northern In Naumann Matthew Ludwig	Management and admin services	40,000.00
United Kingdom of Great Britain	n and Northern In NAVIGANT CONSULTING (EUROPE) LIMITED	Management and admin services	236,596.06
United Kingdom of Great Britain	n and Northern In Naysan Adlparvar	Management and admin services	99,818.00
United Kingdom of Great Britain	and Northern In Nesta	Education and training services	39,831.25
United Kingdom of Great Britain		Management and admin services	40,000.00
-	and Northern In NICHOLAS KEITH MADDOCK	Management and admin services	68,000.00
•	and Northern In NICOLO GNECCHI-RUSCONE	Management and admin services	81,550.00
	n and Northern In Organisation Development & Research Ltd.	Education and training services	522,406.78
	n and Northern In Organisation Development & Research Ltd.	Management and admin services	100,000.00
-	n and Northern In Organisation Development & Research Ltd.	Travel, food and lodging	45,836.90
•	n and Northern In Ove Arup & Partners International Ltd	Engineering and research services	73,000.00
	n and Northern In OVERSEAS DEVELOPMENT INSTITUTE	Management and admin services	149,112.00
	n and Northern In Oxford Consulting Partners	Management and admin services	141,742.00
	and Northern In OXFORD POVERTY AND HUMAN DEVELOPMENT	Engineering and research services	90,000.00
	n and Northern In OXFORD UNIVERSITY	Engineering and research services	40,000.00
United Kingdom of Great Britair		Financial and insurance services	267.00
United Kingdom of Great Britain		Management and admin services	87,312.50
United Kingdom of Great Britain		Politics and civic affairs services	300.00
United Kingdom of Great Britain		Transportation, storage, mail services	1,200.00
United Kingdom of Great Britain		Travel, food and lodging	22,948.00
-	n and Northern In PENELOPE STOCK	Management and admin services	183,125.00
	n and Northern In Peoplesized Ltd	Management and admin services	56,375.00
-	n and Northern In Perspective Film Production	Management and admin services	49,455.00
	n and Northern In PETER FRASER BUCKLEY	Management and admin services	168,994.00
-	n and Northern In PETER GREGORY SOUTHERN	Management and admin services	44,687.00
-	n and Northern In PETER TREPTE	Management and admin services	35,950.00
-	n and Northern In PHILIP IAN PEIRCE	Management and admin services	67,500.00
United Kingdom of Great Britair		Financial and insurance services	0.00
United Kingdom of Great Britair		Management and admin services	54,000.00
	n and Northern In PRIME PRODUCTION LIMITED	Editorial, design, graphic services	32,103.00 68,462.00
Office Kingdom of Great Billali	n and Northern In PUBLIC ADMINISTRATION INTERNATIONAL	Engineering and research services	00,402.00



Location of supplier UNDP continued	Supplier name	Category description	PO value (USD)
United Kingdom of Great Britain and No	rthern In Rebecca Webb	Management and admin services	99,000.00
United Kingdom of Great Britain and No		Engineering and research services	33,215.00
United Kingdom of Great Britain and No		Politics and civic affairs services	498,921.63
United Kingdom of Great Britain and Nor		Environmental services	84,400.00
United Kingdom of Great Britain and Nor	rthern In RICARDO-AEA LTD.	Management and admin services	91,550.00
United Kingdom of Great Britain and Nor	rthern In RICHARD ESCOTT COX	Management and admin services	138,000.00
United Kingdom of Great Britain and No	rthern In ROBERTO DE AGUIAR PEIXOTO	Management and admin services	42,810.00
United Kingdom of Great Britain and Nor	rthern In ROHAN BURDETT	Management and admin services	109,635.00
United Kingdom of Great Britain and Nor	rthern In Rosemary B Willey-Al'Sanah	Management and admin services	58,618.00
United Kingdom of Great Britain and Nor	rthern In RPS ENERGY LTD	Engineering and research services	1,539,594.00
United Kingdom of Great Britain and Nor	rthern In Samantha Yates	Management and admin services	59,425.69
United Kingdom of Great Britain and Nor		Management and admin services	40,405.00
United Kingdom of Great Britain and Nor		Management and admin services	30,712.00
United Kingdom of Great Britain and Nor		Distribution equipment	26,000.00
United Kingdom of Great Britain and Nor		Electrical systems components	2,925.90
United Kingdom of Great Britain and Nor		Engineering and research services	5,900.00
United Kingdom of Great Britain and Nor		IT and communications equipment	38,283.00
United Kingdom of Great Britain and Nor		Printing, photo and AV equipment	1,795.00
United Kingdom of Great Britain and Nor		Transportation, storage, mail services	5,250.00
United Kingdom of Great Britain and Nor		Motor vehicles and parts	32,392.80
United Kingdom of Great Britain and No		Management and admin services	39,030.10
<u> </u>	rthern In STANDLEY-JOHANSEN CONSULTING LTD.	Management and admin services	26,250.00
United Kingdom of Great Britain and No	rthern In STANDLEY-JOHANSEN CONSULTING LTD.	Transportation, storage, mail services	4,350.00 38,725.00
United Kingdom of Great Britain and No		Management and admin services Management and admin services	36,000.00
United Kingdom of Great Britain and No		3	156,875.00
-	rthern in Systra Limited rthern in THE CARIBSAVE PARTNERSHIP	Transportation, storage, mail services Politics and civic affairs services	127,015.00
United Kingdom of Great Britain and No		Financial and insurance services	54,375.00
-	rthern In TOYOTA GIBRAL TAR STOCKHOLDINGS(TGS) LTD	Transportation, storage, mail services	96,365.17
United Kingdom of Great Britain and No		Financial and insurance services	1,068.16
United Kingdom of Great Britain and Nor		Management and admin services	39,828.10
United Kingdom of Great Britain and Nor		Motor vehicles and parts	965,817.02
United Kingdom of Great Britain and Nor		Power generation machinery	43,708.00
United Kingdom of Great Britain and Nor		Transportation, storage, mail services	16,865.67
-	rthern In Toyota Gibraltar Stockholdings (TGS) Ltd	Motor vehicles and parts	255,903.36
Ţ.	rthern In TOYOTA GIBRALTAR STOCKHOLDINGS LTD	Motor vehicles and parts	345,884.24
United Kingdom of Great Britain and Nor		Engineering and research services	50,000.00
United Kingdom of Great Britain and Nor		Management and admin services	571,821.12
United Kingdom of Great Britain and Nor		Financial and insurance services	267.00
United Kingdom of Great Britain and Nor		Security and safety equipment	54,043.00
United Kingdom of Great Britain and Nor		Transportation, storage, mail services	2,350.00
United Kingdom of Great Britain and Nor	rthern In UCL Consultants Ltd	Management and admin services	70,023.58
United Kingdom of Great Britain and No	rthern In UNIT EXPORT	Motor vehicles and parts	39,988.91
United Kingdom of Great Britain and Nor	rthern In UNIT EXPORT LIMITED	Electrical systems components	2,602.20
United Kingdom of Great Britain and Nor	rthern In UNIT EXPORT LIMITED	Financial and insurance services	240.00
United Kingdom of Great Britain and Nor	rthern In UNIT EXPORT LIMITED	Industrial manufacturing machinery	5,414.40
United Kingdom of Great Britain and Nor	rthern In UNIT EXPORT LIMITED	IT and communications equipment	30,957.20
United Kingdom of Great Britain and Nor	rthern In UNIT EXPORT LIMITED	Laboratory and testing equipment	988,606.34
United Kingdom of Great Britain and Nor	rthern In UNIT EXPORT LIMITED	Motor vehicles and parts	135,298.85
United Kingdom of Great Britain and Nor		Printing, photo and AV equipment	35,995.90
United Kingdom of Great Britain and Nor		Public sector related services	4,200.00
United Kingdom of Great Britain and Nor		Security and safety equipment	24,770.00
United Kingdom of Great Britain and Nor	rthern In UNIT EXPORT LIMITED	Transportation, storage, mail services	30,583.84
<u> </u>	rthern In VEOLIA ES FIELD SERVICES LTD	Engineering and research services	239,999.20
United Kingdom of Great Britain and Nor		Management and admin services	45,726.00
United Kingdom of Great Britain and Nor		Management and admin services	257,676.00
United Kingdom of Great Britain and Nor		Financial and insurance services	130,212.78
United Kingdom of Great Britain and Nor		Engineering and research services	419,175.00
United Kingdom of Great Britain and No		Editorial, design, graphic services	49,000.00
United Kingdom of Great Britain and No		Farming, fishing equipment	74,100.00
United Kingdom of Great Britain and Nor	ALPHA AND OMEGA CONSULTING GROUP LTD	Transportation, storage, mail services	1,500.00
United Republic of Tanzania		Engineering and research services	44,592.20
United Republic of Tanzania	AMEIR SALEH MBONDE	Management and admin services	175,042.40
United Republic of Tanzania United Republic of Tanzania	AURIC AIR SERVICE LTD CANOCITY	Transportation, storage, mail services IT and communications equipment	31,690.00 30,975.00
United Republic of Tanzania	CANOCITY	Public sector related services	14,750.00
United Republic of Tanzania United Republic of Tanzania	D-IMPLEMENT TANZANIA LIMITED DESKTOP PRODUCTION LIMITED	Farming, fishing, forestry services Editorial, design, graphic services	76,834.00 32,037.08
United Republic of Tanzania	E-LINK CONSULT LIMITED	Editorial, design, graphic services	37,200.80
United Republic of Tanzania	GOHOU LOGOUE NIANSOIT GASTON	Management and admin services	36,625.40
United Republic of Tanzania	HODI HOTEL MANAGEMENT CO LTD	Travel, food and lodging	32,791.86
United Republic of Tanzania	INSTITUTE OF RURAL DEVELOPMENT PLANNING	Management and admin services	132,590.00
United Republic of Tanzania	JAFARI RAMADHANI KIDEGHESHO	Management and admin services	41,070.00
United Republic of Tanzania	JAMANA PRINTERS LIMITED	Editorial, design, graphic services	60,712.50
United Republic of Tanzania	KOKUTETA MONICA BAREGU	Management and admin services	44,975.00
United Republic of Tanzania	Ngurudoto Mountain Lodge	Travel, food and lodging	36,084.40
United Republic of Tanzania	RADIANCE TECHNOLOGIES LIMITED	Furniture	2,000.00
United Republic of Tanzania	RADIANCE TECHNOLOGIES LIMITED	IT and communications equipment	7,904.00
United Republic of Tanzania	RADIANCE TECHNOLOGIES LIMITED	Tools and general machinery	28,800.00
United Republic of Tanzania	RADIOWAVE COMMUNICATIONS LTD	Domestic appliances and electronics	288.00
United Republic of Tanzania	RADIOWAVE COMMUNICATIONS LTD	IT and communications equipment	29,661.52
United Republic of Tanzania	RADIOWAVE COMMUNICATIONS LTD	Printing, photo and AV equipment	260.00
United Republic of Tanzania	RADIOWAVE COMMUNICATIONS LTD	Public sector related services	2,880.00
United Republic of Tanzania	RADIOWAVE COMMUNICATIONS LTD	Tools and general machinery	54,594.00
		•	



ocation of supplier	Supplier name	Category description	PO value (USD
nited Republic of Tanzania	TOYOTA TANZANIA LTD	Motor vehicles and parts	2,810,560.0
nited Republic of Tanzania	UNOPS	Motor vehicles and parts	754,742.0
nited Republic of Tanzania	Wilhelmina BINNENDIJK-PRONK	Financial and insurance services	40,656.
nited Republic of Tanzania	ZAOMA LIMITED	IT and communications equipment	94,400.0
nited States of America	22nd Century Technologies Inc.	Management and admin services	99,979.
nited States of America	304 East 45t Street LLC	Building and maintenance services	12,409.2
nited States of America	304 East 45t Street LLC	Management and admin services	7,451,532.0
nited States of America	304 East 45t Street LLC	Public sector related services	678,498.9
nited States of America	A-1 INTERNATIONAL, INC.	Transportation, storage, mail services	115,540.2
nited States of America	AANCHAL KHURANA	Financial and insurance services	-
nited States of America	AANCHAL KHURANA	Management and admin services	77,500.0
nited States of America	AANCHAL KHURANA	Transportation, storage, mail services	2,000.0
nited States of America	Aaron Exavier Spencer	Management and admin services	29,700.0
nited States of America	Aaron Exavier Spencer	Travel, food and lodging	5,240.0
nited States of America	ABDEL DAYEM, Mohamed	Management and admin services	35,750.0
nited States of America	ABDUL RAZAK MOHAMED RIZA	Management and admin services	112,950.
nited States of America	ABED MUEZ SHEIK ATEF HAMMOURI	Management and admin services	34,000.0
ited States of America	Access Bio, Inc.	IT and communications equipment	300.
ited States of America	Access Bio, Inc.	Medical equipment	344,285.
ited States of America	Access Bio, Inc.	Transportation, storage, mail services	27,225.
ited States of America	ACUMEN FUND	Travel, food and lodging	149,200.
ited States of America	Adam Breindel Wayne	Management and admin services	175,359.
ited States of America	Adil Najam	Management and admin services	61,200.
ited States of America	Adil Najam	Transportation, storage, mail services	10,000.
ited States of America	Adriana Conconi	Management and admin services	38,530.
ited States of America	Advanced Software Systems Inc.	Public sector related services	140,511.
ted States of America	ACTLAS CORP	Management and admin services	132,250
ted States of America	Affinis Labs, LLC		73,600
ted States of America	Ahmadou Mboup	Engineering and research services	30,114
	Alimadou Miboup ALADEEN SHAWA	Management and admin services	
ted States of America		Management and admin services	160,625
ted States of America	ALAIE Lauren Nasime	Management and admin services	134,750
ted States of America	Alan Alor Soto	Management and admin services	42,738
ited States of America	Alexander Wolf & Son A Division Of A.W.	Building and maintenance services	193,408
ted States of America	Alexander Wolf & Son A Division Of A.W.	Management and admin services	149,929
ted States of America	Alexander Wolf & Son A Division Of A.W.	Structures, construction components	2,304,855
ted States of America	ALEXANDRA SYBILLE GALPERIN	Management and admin services	88,942
ted States of America	Alice Chen	Management and admin services	37,620
ted States of America	Alissa Marie Collins	Management and admin services	97,000
ted States of America	ALVARO MANOEL	Management and admin services	59,770
ited States of America	AMATO Salvatore	Management and admin services	84,999
ited States of America	Amoah BAABA	Management and admin services	92,050
ited States of America	AMR MOHAMED KHAIRY ABDALLA	Management and admin services	31,000
ited States of America	ANDRE BAUMGARTEN	Management and admin services	57,228
ited States of America	ANDREA PASTORELLI	Management and admin services	30,000
ited States of America	Andrew Fredrik Seidl	Management and admin services	129,850
ited States of America	ANN-MARIE GABRIELLE WILCOCK	Management and admin services	84,000
ited States of America	ANN-MARIE GABRIELLE WILCOCK	Transportation, storage, mail services	1,667
ited States of America	Ann Livingstone	Management and admin services	82,031
ited States of America	ANNA WHITSON	Management and admin services	46,875
ited States of America	AnnaLisa VIRAY	Management and admin services	74,880
ted States of America	Anne FERNQVIST	Management and admin services	39,900
		-	
ted States of America	Anne M. Perrault	Management and admin services	45,000
ted States of America	Antoine Gilbert Dubeauclard	Management and admin services	48,840
ted States of America	Arizona State University Federal Deposit	Engineering and research services	124,575
ted States of America	ASTROPHYSICS	Security and safety equipment	32,400
ted States of America	Astrophysics Inc	Security and safety equipment	81,600
ited States of America	ASTROPHYSICS INC.	Financial and insurance services	
ted States of America	ASTROPHYSICS INC.	IT and communications equipment	85,600
ted States of America	ATHENA INFONOMICS LLC	Politics and civic affairs services	73,280
ted States of America	ATYPICA INC.	Management and admin services	209,000
ted States of America	AUDREY ADAMS PLOTKIN	Management and admin services	117,000
ted States of America	AUTOMATED GRAPHICS SYSTEMS, LLC	Editorial, design, graphic services	155,241
ted States of America	Ayesha Marra	Management and admin services	74,999
ted States of America	BANCROFT GLOBAL DEVELOPMENT	Management and admin services	753,765
ted States of America	Barbara Susan NUNBERG	Management and admin services	39,000
ted States of America	Barry Howard Pousman	Management and admin services	30,000
ted States of America	Behar Xharra	Management and admin services	52,644
ted States of America	Belinda Jane GURD	Management and admin services	30,000
ted States of America	BELLA TONKONOGY	Management and admin services	99,000
ted States of America	BELLA TONKONOGY	Transportation, storage, mail services	6,000
	Benoit Conti	-	79,800
ted States of America		Management and admin services	
ted States of America	BERT VEENENDAAL	Management and admin services	225,453
ted States of America	BESAN ABU JOUDEH	Management and admin services	46,250
ted States of America	Betty Ann Minnigan	Management and admin services	109,600
ted States of America	BIODIVERSITY RESEARCH INSTITUTE	Management and admin services	25,200
ted States of America	BIODIVERSITY RESEARCH INSTITUTE	Travel, food and lodging	7,356
ted States of America	BioMarin Pharmaceutical Inc.	Pharmaceuticals, contraceptives, vaccines	1,335,600
ted States of America	BIOTECH CORPORATION	Laboratory and testing equipment	67,022
ited States of America	BLOOMBERG FINANCE L.P.	Published products	33,118
ted States of America	BO FU	Management and admin services	43,000
ted States of America	Bode Cellmark Forensic, Inc.	Healthcare services	787,225
ted States of America	BRANN JOSHUA EBEN	Management and admin services	38,085
ted States of America	Bridges Across Borders Southeast Asia	Education and training services	186,148
ited States of America	Briggle & Bott, Court Reporters	Editorial, design, graphic services	46,559
24	JJ ,	, 5 ,5	. 2,000



Location of supplier UNDP continued	Supplier name	Category description	PO value (USD)
United States of America	Brigham and Women's Hospital, Inc.	Politics and civic affairs services	42,700.00
United States of America	BRIGHAM AND WOMEN'S PHISICIAN ORGANISA	TI Politics and civic affairs services	130,000.00
United States of America	BROWN UNIVERSITY	Engineering and research services	60,000.00
United States of America	BRUCE JENKINS	Management and admin services	70,000.00
United States of America	CA, Inc. /Computer Associates Intl, Inc.	Engineering and research services	71,689.00
United States of America	Carl Victor Mercer	Management and admin services	58,000.00
United States of America	Carla Lucia Gonzalez-Campos	Management and admin services	40,975.00
United States of America	Carlos Manuel Lopez-Cabrera	Management and admin services	30,520.00
United States of America	Catherine Anne Kirk	Management and admin services	46,750.00
United States of America	Cause Media Group	Public sector related services	135,080.00
United States of America United States of America	CEB, Inc. CEB, Inc.	Education and training services Management and admin services	40,000.00 108,625.00
United States of America	CENTER FOR DEVELOPMENT COMMUNICATION	<u> </u>	33,428.00
United States of America	CENTER FOR DEVELOPMENT COMMUNICATION	Ţ.	37,475.00
United States of America	Center for Global Affairs, NYU SPS	Politics and civic affairs services	468,102.00
United States of America	CHARLES KELLY	Management and admin services	105,542.00
United States of America	Chelsea Rebecca Shelton	Management and admin services	76,500.00
United States of America	CHICHEREAU, Philippe Alain	Management and admin services	142,454.00
United States of America	CHINPIHOI KIPGEN	Management and admin services	41,387.50
United States of America	Choi Naeun	Management and admin services	63,292.50
United States of America	Christian M. DO ROSARIO	Management and admin services	22,000.00
United States of America	Christian M. DO ROSARIO	Travel, food and lodging	13,205.00
United States of America	Christina Lengfelder	Management and admin services	59,400.00
United States of America	Christina Marie Supples	Management and admin services	93,068.43
United States of America	CHRISTINA PASCUAL	Management and admin services	80,350.00
United States of America	Christopher Brian Mahony	Management and admin services	58,050.00
United States of America	Christopher Cosslett	Management and admin services	135,000.00
United States of America	CHRISTOPHER KACZMARSKI	Management and admin services	135,900.00
United States of America	CHRISTOPHER KACZMARSKI	Transportation, storage, mail services	4,844.00
United States of America United States of America	CINDY ELIZABETH SYES	Management and admin services	43,173.00
United States of America	Cisco Systems inc Cisco Systems Inc.(C.C.N.P.)	IT and communications equipment Engineering and research services	36,577.50 88,352.91
United States of America	Cisco Systems Inc.(C.C.N.P.)	IT and communications equipment	113,915.00
United States of America	Cisco Systems Inc.(C.C.N.P.)	Politics and civic affairs services	51,414.04
United States of America	Cisco Systems Inc.(C.C.N.P.)	Public sector related services	111,264.75
United States of America	CISCO SYSTEMS, INC.	IT and communications equipment	1,755,228.62
United States of America	CISCO SYSTEMS, INC.	Management and admin services	72,600.00
United States of America	CITIBANK N.A.	Transportation, storage, mail services	498,376.00
United States of America	CITIBANK N.A.	Travel, food and lodging	560,000.00
United States of America	Claudia Maria Josephs	Management and admin services	81,250.00
United States of America	Claudia VILLANUEVA	Management and admin services	31,755.00
United States of America	Climate Change Research Group	Education and training services	65,945.00
United States of America	Colin Michael Furness	Management and admin services	60,600.00
United States of America	Colleen Elizabeth McNally-Murphy	Management and admin services	33,440.00
United States of America	Communications Development Inc.	Published products	94,888.00
United States of America	COMMUNITY SYSTEMS FOUNDATION	Engineering and research services	374,165.00
United States of America	COMMUNITY SYSTEMS FOUNDATION	Financial and insurance services	427.070.00
United States of America United States of America	COMMUNITY SYSTEMS FOUNDATION CORPORATE EXCUTIVE BOARD	Management and admin services Travel, food and lodging	137,670.00 38,950.00
United States of America	COUNTERPOINT	Environmental services	54,005.00
United States of America	Creative Horizons	Education and training services	44,200.00
United States of America	Cristina Ottolini	Management and admin services	32,400.00
United States of America	CulinArt Inc.	Travel, food and lodging	78,200.92
United States of America	Dalberg Consulting U.S LLC	Management and admin services	208,060.00
United States of America	Daniel B. Holodek	Management and admin services	49,800.00
United States of America	Daniel Egel	Management and admin services	28,000.00
United States of America	Daniel Egel	Travel, food and lodging	10,828.00
United States of America	Daniel Yuval Schatz	Management and admin services	99,750.00
United States of America	Darelle Maeve O'keeffe	Management and admin services	71,400.00
United States of America	Dario Moreno Lerga	Management and admin services	39,000.00
United States of America	DARREN DAVID JOHNSON	Management and admin services	71,114.00
United States of America	DAVID JAY EGAR	Management and admin services	30,976.80
United States of America	DAVID JOHNSON	Management and admin services	48,100.00
United States of America	David Michael Todd	Management and admin services	57,000.00
United States of America	DELL MARKETING L.P.	Electrical systems components	795.54
United States of America	DELL MARKETING L.P.	Industrial manufacturing services	57.50 867 164 57
United States of America United States of America	DELL MARKETING L.P. DELL MARKETING L.P.	IT and communications equipment Printing, photo and AV equipment	867,164.57 12,861.52
United States of America	DELL MARQUETING L.P.	IT and communications equipment	50,241.29
United States of America	DELL WORLD TRADE LP	Electrical systems components	32,498.91
United States of America	DELL WORLD TRADE LP	Engineering and research services	4,637.00
United States of America	DELL WORLD TRADE LP	IT and communications equipment	396,581.42
United States of America	DELL WORLD TRADE LP	Transportation, storage, mail services	16,000.00
United States of America	DEMUNNIK, Lourens Luigi	Management and admin services	44,550.00
United States of America	DEVELOPMENT GATEWAY	Public sector related services	197,303.20
United States of America	DEVELOPMENT GATEWAY, INC	Education and training services	60,601.00
United States of America	DEVELOPMENT GATEWAY, Inc.	Public sector related services	40,332.55
United States of America	DHL - Airborne Express	Management and admin services	140,000.00
United States of America	DNV GL Energy Service	Environmental services	126,749.46
United States of America	DOMINIIQUE NJINKEU	Management and admin services	47,868.46
United States of America	DONINGNON SORO	Management and admin services	73,300.00
United States of America	Duke Center for International Developmen	Education and training services	65,100.00
United States of America	DULVY Vincent Peter	Management and admin services	87,000.00
United States of America	DUMITRU Nicoleta Carmen	Management and admin services	45,500.00



Location of supplier UNDP continued	Supplier name	Category description	PO value (USD)
United States of America	EARTH NETWORKS INC	Education and training services	88.954.00
United States of America	EARTH NETWORKS INC	Engineering and research services	138,531.00
United States of America	EARTH NETWORKS INC	Financial and insurance services	-
United States of America	EARTH NETWORKS INC	IT and communications equipment	1,150,957.00
United States of America	EARTH NETWORKS, INC	IT and communications equipment	498,791.05
United States of America	eCORNELL	Travel, food and lodging	314,000.00
United States of America	EDMUND J. MALESKY	Management and admin services	36,345.00
United States of America	Edward Peter KRISIUNAS	Management and admin services	31,474.82
United States of America	Elizabeth APEADU	Financial and insurance services	41,304.24
United States of America	Emile André Damiba	Financial and insurance services	30.46
United States of America	Emile André Damiba	Management and admin services	46,930.00
United States of America	EMILY R. DAVIS	Management and admin services	79,500.00
United States of America	EMILY R. DAVIS	Transportation, storage, mail services	13,950.00
United States of America	EMILY R. DAVIS	Travel, food and lodging	4,650.00
United States of America	ENVIRONMENTAL SYSTEMS RESEARCH INSTITUTE		63,901.94
United States of America	ENVIRONMENTAL SYSTEMS RESEARCH INSTITUTE		178,711.00
United States of America	EPHRAT YOVEL	Management and admin services	45,600.00
United States of America	EPHRAT YOVEL	Transportation, storage, mail services	10,060.00
United States of America	EPSILON INNOVATION GROUP	Environmental services	44,385.60
United States of America	EQUITRADE COORPORATION	Printing, photo and AV equipment	45,368.00
United States of America	ERIC HOWARD	Management and admin services	58,310.00
United States of America	Eugene Spiro	Management and admin services	30,000.00
United States of America	EUGENIA C. KATSIGRIS	Management and admin services	122,408.00
United States of America	Evams Infotech LLC	Public sector related services	370,440.00
United States of America	Fabiane Mirta Novais Florencio FLESCH	Management and admin services	39,100.00
United States of America	Fantu ASSEGIDIE	Management and admin services	80,960.00
United States of America United States of America	Firass Souhail HALAWI Fishermen Labs, LLC	Management and admin services	34,500.00
United States of America United States of America	Fishermen Labs, LLC Fitch Consulting LLC	Engineering and research services Management and admin services	52,800.00 225,456.00
United States of America	Fitch Consulting LLC	Transportation, storage, mail services	10,356.00
United States of America	Forsythe Jesse	Management and admin services	53,900.00
United States of America	FOUAD ADEL HUSSEIN HALLAK	Management and admin services	46,000.00
United States of America	FRANCESCA K HESSLER	Management and admin services	41,100.00
United States of America	FRANK FEULNER	Management and admin services	40,482.98
United States of America	FREDERICK ABBOTT	Management and admin services	38,500.00
United States of America	G & V DISTRIBUTION CORP	Printing, photo and AV equipment	31,513.00
United States of America	G & V DISTRIBUTION CORP	Transportation, storage, mail services	1,240.00
United States of America	GABRIELE KODURA	Management and admin services	40,950.00
United States of America	Gaelle Marie Bruneau	Management and admin services	52,800.00
United States of America	GARY STEPHEN SPRINGER	Management and admin services	30,700.00
United States of America	Gauray Deep ARORA	Management and admin services	72,600.00
United States of America	Gauray Deep ARORA	Transportation, storage, mail services	5,624.00
United States of America	GEHL STUDIO INC	Politics and civic affairs services	127,120.00
United States of America	GELILA TERREFE	Management and admin services	58,300.00
United States of America	GELILA TERREFE	Transportation, storage, mail services	4,375.00
United States of America	GELILA TERREFE	Travel, food and lodging	4,076.00
United States of America	Gimco USA	Printing, photo and AV equipment	40,970.00
United States of America	Global Fleet Sales LLC	Motor vehicles and parts	71,784.00
United States of America	Global Fleet Sales LLC	Transportation, storage, mail services	13,800.00
United States of America	Global Health Strategies	Public sector related services	150,000.00
United States of America	Goldsmith Heather Nicole	Management and admin services	159,182.00
United States of America	Goldsmith Heather Nicole	Transportation, storage, mail services	3,360.00
United States of America	Goldsmith Heather Nicole	Travel, food and lodging	13,632.00
United States of America	GONZALEZ EDUARDO LUIS	Management and admin services	140,000.00
United States of America	GREGORY BENCHWICK	Management and admin services	56,000.00
United States of America	Gretchen Luchsinger	Management and admin services	270,000.00
United States of America	Hande Bayraktar	Management and admin services	38,250.00
United States of America	Harald Bauer Bredesen	Management and admin services	39,085.00
United States of America	Harold Clavite	Management and admin services	38,100.00
United States of America	Harvard Business School Publishing	Politics and civic affairs services	115,160.00
United States of America	Harvard Business School Publishing	Travel, food and lodging	311,435.00
United States of America	Hasina BADANI	Management and admin services	36,540.00
United States of America	Hazami Susan BARMADA	Management and admin services	66,000.00
United States of America	HEALTHY BUILDING INTERNATIONAL	Building and maintenance services	36,100.00
United States of America	Hello NYC, Inc. dba Ahoy Studios	Editorial, design, graphic services	104,880.00
United States of America	HERE BE DRAGONS LLC	Editorial, design, graphic services	119,959.00
United States of America	Herve Jean VERHOOSEL	Management and admin services	67,200.00
United States of America	HILL KEVIN MARK-ANDREW	Management and admin services	37,400.00
United States of America United States of America	Huan Xiao	Management and admin services	48,000.00 48,375.00
	Hubert Uy	Management and admin services	
United States of America United States of America	HUSEYN BABAR FAZLE SOBHAN	Management and admin services	31,000.00 34,200.00
	lder Batbayar Inela WEEKS	Management and admin services	
United States of America United States of America	Infosys Public Services, Inc.	Management and admin services	80,535.00 105,000.00
United States of America	Infosys Public Services, Inc.	Management and admin services Public sector related services	3,097,331.80
United States of America	INNOVATION N'IDEAS	Management and admin services	30,000.00
United States of America	Innovations for Poverty Action	Politics and civic affairs services	65,850.14
United States of America	Inscape Inc	Furniture	174,779.98
United States of America	Institute for Market Transformation	Management and admin services	51,300.00
United States of America	INSTITUTE FOR MARKET TRANSFORMATION, INC	Management and admin services	32,334.40
United States of America	INSTITUTE FOR MARKET TRANSFORMATION, INC	Politics and civic affairs services	940.00
United States of America	INSTITUTE FOR MARKET TRANSFORMATION, INC	Transportation, storage, mail services	6,248.00
United States of America	INSTITUTE FOR MARKET TRANSFORMATION, INC	Travel, food and lodging	3,120.00
United States of America	INTERNATIONAL BUDGET PARTNERSHIP	Management and admin services	40,200.00
		-	.,



Location of supplier UNDP continued	Supplier name	Category description	PO value (USD)
United States of America	INTERNATIONAL C OF SITES OF CONSCIENCE	Management and admin services	96,558.00
United States of America	INTERNATIONAL FLEET SALES	Motor vehicles and parts	316,401.60
United States of America	INTERNATIONAL FLEET SALES	Transportation, storage, mail services	93,980.00
United States of America	INTERNATIONAL FOUN. FOR ELECTORAL SYSTEM	Management and admin services	139,277.00
United States of America	INTERNATIONAL SOS ASSISTANCE, INC.	Transportation, storage, mail services	33,549.00
United States of America	Intl Environmental Data Rescue Org	Management and admin services	49,586.00
United States of America	IRA GARY PEPPERCORN	Management and admin services	41,042.00
United States of America	Iron Mountain INC	Material handling machinery	80,599.02
United States of America	Jacobo Tenacio Vara	Management and admin services	114,840.00
United States of America	James NEUHAUS	Management and admin services	78,300.00
United States of America	JAMES RAY KENNEDY	Management and admin services	73,370.00
United States of America	JAMES STANFORD	Management and admin services	69,988.00
United States of America	James Thomas Berdach	Management and admin services	37,200.00
United States of America	JAMIL DAVID SIMON	Management and admin services	73,970.00
United States of America	Janet LORD	Management and admin services	33,614.00
United States of America	Jean-Jacques Frere	Management and admin services	53,575.00
United States of America	JEAN EVELYN BENEDICT	Management and admin services	121,500.00
United States of America	JEANNE LEE EINESTONE	Management and admin services	60,320.00
United States of America	JEANNE LEE FINESTONE	Management and admin services	124,624.18
United States of America	JEANNE LEE FINESTONE	Transportation, storage, mail services	3,000.00
United States of America	JEFFREY SPEAR	Management and admin services	31,545.00
United States of America	Jeremy Edwin Usher	Management and admin services	80,640.00
United States of America	JESSICA ELLEN BENCO	Management and admin services	30,000.00
United States of America	JESSIE GARANA	Management and admin services	155,866.00
United States of America	Jesus Sanchez Mugica	Management and admin services	112,055.00
United States of America	Jesus Sanchez Mugica	Transportation, storage, mail services	12,522.00
United States of America	JIMMY TANG	Management and admin services	62,640.00
United States of America	Joelle CHILAZI	Management and admin services	38,940.00
United States of America	Jonas Horner	Management and admin services	71,199.93
United States of America	JOSHUA BRANN	Management and admin services	34,500.00
United States of America	JOSHUA BRANN	Management and admin services	34,578.00
United States of America	JUAN PABLO RABA VIDAL	Management and admin services	30,000.00
United States of America	Judit Revesz	Management and admin services	38,725.00
United States of America	Judith Levine	Management and admin services	70,000.00
United States of America	Kallayaphorn JARUPHAND	Management and admin services	115,500.00
United States of America	Kallayaphorn JARUPHAND	Travel, food and lodging	8,000.00
United States of America	Karen Cirillo	Management and admin services	40,950.00
United States of America	Karen Dukess	Management and admin services	61,800.00
United States of America	Karen Lynn Cirillo	Management and admin services	51,728.00
United States of America	Karen Newman	Management and admin services	90,000.00
United States of America	Karina Grosheva	Management and admin services	139,400.00
United States of America	Karina Grosheva	Transportation, storage, mail services	1,000.00
United States of America	Katharina Susanne Davis KATHRYN A JOHNSON	Management and admin services	143,490.20
United States of America United States of America		Management and admin services	89,250.00
United States of America	KATHRYN A JOHNSON Kenyatta Roberts Kromah	Transportation, storage, mail services	9,984.00
United States of America	KEVIN MARK-ANDREW HILL	Management and admin services	36,960.00 74,170.00
United States of America	KEVIN MARK-ANDREW HILL	Management and admin services Transportation, storage, mail services	2,200.00
United States of America	KEVIN MARK-ANDREW HILL	Travel, food and lodging	1,970.00
United States of America	Kinza	Management and admin services	68,750.00
United States of America	KITANO ARMS CORP. (THE KITANO NEW YORK	Travel, food and lodging	33,460.00
United States of America	Kojo Asante Boateng	Management and admin services	36,750.00
United States of America	KPMG LLP	Financial and insurance services	47,720.60
United States of America	KPMG LLP	Management and admin services	95,650.00
United States of America	Krasnoff Lindsay	Management and admin services	51,250.00
United States of America	Kristin Anne GUTEKUNST	Management and admin services	53,988.00
United States of America	KRL INTERNATIONAL LLC	Financial and insurance services	30,300.00
United States of America	KRL INTERNATIONAL LLC	Politics and civic affairs services	47,516.00
United States of America	LABRECHE GEORGES	Management and admin services	34,898.00
United States of America	Larissa Mihalisko	Management and admin services	41,893.50
United States of America	LAURA FREDERICK	Management and admin services	164,391.07
United States of America	LAUSTER & RADU ARCHITECTS, P.C.	Building and maintenance services	113,850.00
United States of America	LAWRENCE ROBERTSON	Management and admin services	142,301.91
United States of America	Lenovo (United States) Inc	IT and communications equipment	133,566.00
United States of America	Level 3 Communications	Engineering and research services	110,443.16
United States of America	Lia Shelegia	Management and admin services	59,400.00
United States of America	Lianne Sorkin	Editorial, design, graphic services	25,150.00
United States of America	Lianne Sorkin	Travel, food and lodging	6,285.00
United States of America	Linkedin Lyndacom	Education and training services	40,000.00
United States of America	Lisa Carol GOMER	Management and admin services	30,080.00
United States of America	LISA ROBIN HANDLEY	Management and admin services	71,680.00
United States of America	Louise LINDBLOM	Management and admin services	35,887.50
United States of America	Lucy Marie Richardson	Management and admin services	31,680.00
United States of America	LUMEN TECHNOLOGIES INC	Public sector related services	36,500.00
			54,280.00
United States of America United States of America	MADELEIN Hidalgo MALCOLM MCPHERSON	Management and admin services Financial and insurance services	54,200.00
			20.064.00
United States of America	MALCOLM MCPHERSON	Management and admin services	32,861.00 43.750.00
United States of America	MALCOLM JANSEN Malika Ashak Phandarkar	Management and admin services	43,750.00
United States of America	Malika Ashok Bhandarkar	Management and admin services	90,000.00
United States of America	MALIN MELEY FEZEHAI GUSTAFSSON	Management and admin services	42,000.00
United States of America	Mamura Nasirova	Management and admin services	33,580.00
United States of America	Margaret Egbula	Management and admin services	45,375.00
United States of America	MARIA JOSE ABUD	Management and admin services	40,000.00
United States of America	Marian Perry Asiedua Ofosu	Management and admin services	33,075.00



ion of supplier Supplier name continued	Category description PO value (USD)
States of America MARIANA SIMOES	Management and admin services 89,200.00
States of America MARIE FLORE GUISSE TREVANT	Management and admin services 33,950.00
States of America Mark James DiBiase	Management and admin services 46,500.00
States of America Mark James DiBiase	Transportation, storage, mail services 4,879.00
States of America Mark DIBIASE	Management and admin services 81,900.00
States of America Marlon Patricio Flores Cardenas	Management and admin services 133,100.00
States of America MASTERCOOL INC	Industrial manufacturing machinery 117,927.07
States of America MASTERCOOL INC	Material handling machinery 4,157.90
States of America MASTERCOOL, INC.	Tools and general machinery 52,819.44
States of America Matthew Pana	Management and admin services 58,725.00
States of America MATTHEWS MARY MARTHA	Management and admin services 39,150.00
States of America Matylda Anna Paczut-Slowiaczek	Management and admin services 44,100.00
States of America MAYA YIZHAKY	Management and admin services 66,000.00
States of America MEGALLY, Hanny	Management and admin services 24,000.00
States of America MEGALLY, Hanny	Politics and civic affairs services 152.00
States of America MEGALLY, Hanny	Transportation, storage, mail services 2,800.00
States of America MEGALLY, Hanny	Travel, food and lodging 3,344.00
States of America Mehdi Mirafzal	Management and admin services 53,100.00
States of America Meltwater News US Inc.	Editorial, design, graphic services 31,500.00
States of America MERRILL LYNCH	Management and admin services 49,715.82
States of America MICHAEL CRANE	Management and admin services 53,772.00
States of America Michael James STEWART	Management and admin services 30,000.00
States of America Michael R. RELEVO	Management and admin services 88,200.00
States of America Michael Redante	Management and admin services 128,760.00
States of America MICHAEL ROBERT COMSTOCK	Management and admin services 74,970.00
States of America MicroSoft Corporation	Engineering and research services 1,237,704.89
States of America MicroSoft Corporation	Politics and civic affairs services 1,598,728.23
States of America MINXRAY, INC	Medical equipment 74,875.00
States of America MINXRAY, INC	Transportation, storage, mail services 4,350.00
States of America Mirja B Neumann	Management and admin services 52,320.00
States of America MITHRE JOSEPH SANDRASAGRA	Financial and insurance services 2,202.24
States of America MITHRE JOSEPH SANDRASAGRA	Management and admin services 105,000.00
States of America Mohamed Doudi	Management and admin services 33,108.00
States of America MOLINA IDA MAGDALENA	Management and admin services 39,000.00
States of America MOLINA IDA MAGDALENA	Transportation, storage, mail services 1,000.00
States of America Montserrat Xilotl Soberon	Management and admin services 65,400.00
States of America Mouna Hashem	Management and admin services 38,540.00
States of America Moussoukoro LY	Management and admin services 34,840.00
States of America Mythics Inc	Engineering and research services 1,253,335.54
States of America NAGATA ACOUSTICS AMERICA I	Building and maintenance services 35,514.00
States of America Nana-Jo N'DOW	Management and admin services 36,000.00
States of America Natalia Matilde Mattioli	Management and admin services 84,000.00
States of America Natasha Kishinchand Scripture	Management and admin services 48,950.00
States of America NATHALIE CELY	Management and admin services 83,900.00
States of America Neda Mansouri Khorzani	Management and admin services 18,000.00
States of America Neda Mansouri Khorzani	Travel, food and lodging 14,923.00
States of America NEIL KRITZ	Management and admin services 99,336.00
States of America NELSON STRATTA	Management and admin services 46,200.00
States of America Nicholas Joseph Ramos	Management and admin services 67,095.00
States of America Nidup	Management and admin services 43,500.00
States of America NTT AMERICA, INC.	Engineering and research services 292,174.34
States of America Olive Seward	Financial and insurance services 33,187.20
States of America OmCom International, Inc.	Management and admin services 55,611.00
States of America ORGANIZACAO DOS ESTADOS A	9
States of America P & D CONSULTING SERVICES, I	Management and admin services 228,420.50
States of America P & D CONSULTING SERVICES, I	Public sector related services 42,350.00
States of America P&D Consulting Services, Inc	Management and admin services 91,000.00
States of America Pallavi Indira YAGNIK	Management and admin services 45,000.00
States of America PAN AMERICAN SANITARY BURE	Editorial, design, graphic services 2,797.41
States of America PAN AMERICAN SANITARY BURE	Education and training services 349,347.25
States of America PAN AMERICAN SANITARY BURE	Healthcare services 21,052.00
States of America PAN AMERICAN SANITARY BURE	Medical equipment 7,508.60
States of America PAN AMERICAN SANITARY BURE	Politics and civic affairs services 1,250.00
States of America Partners for Democratic Change	Politics and civic affairs services 157,673.09
States of America Patrick Zusong TINDANA	Management and admin services 36,000.00
States of America PAUL VANDECARR	Management and admin services 78,400.00
States of America PBM, LLC DBA Perfect Building Ma	
States of America PCMG INC.	Engineering and research services 62,616.76
States of America Peter Aron Bauman	Management and admin services 60,000.00
States of America PHYSICIANS FOR HUMAN RIGHT	Education and training services 103,111.00
States of America Piera Battery Park Associates, LLC	Travel, food and lodging 181,943.50
States of America Planson Int. Corp.	Engineering and research services 93,000.00
States of America Planson Int. Corp.	IT and communications equipment 1,188,000.00
States of America Planson Int. Corp.	Transportation, storage, mail services 28,460.00
States of America PLANSON INTERNATIONAL	Domestic appliances and electronics 1,485.00
States of America PLANSON INTERNATIONAL	Electrical systems components 7,017.00
States of America PLANSON INTERNATIONAL	IT and communications equipment 271,645.46
States of America PLANSON INTERNATIONAL	Management and admin services 34,829.00
States of America PLANSON INTERNATIONAL	Office equipment 419.00
	Drinting photo and AV agricus at
States of America PLANSON INTERNATIONAL	Printing, photo and AV equipment 12,657.00
	- · · · · · · · · · · · · · · · · · · ·
States of America PLANSON INTERNATIONAL	Transportation, storage, mail services 8,683.00
States of America PLANSON INTERNATIONAL States of America PLANSON INTERNATIONAL	Transportation, storage, mail services 8,683.00



Location of supplier UNDP continued	Supplier name	Category description	PO value (USD)
United States of America	PLANSON INTERNATIONAL CO. INC.	Transportation, storage, mail services	4,028.00
United States of America	PLANSON INTERNATIONAL CORPORAT	IT and communications equipment	46,132.00
United States of America	PLANSON INTERNATIONAL CORPORAT	Printing, photo and AV equipment	320.00
United States of America	PLANSON INTERNATIONAL CORPORATION	Domestic appliances and electronics	77,083.00
United States of America	PLANSON INTERNATIONAL CORPORATION	Education and training services	984,286.00
United States of America	PLANSON INTERNATIONAL CORPORATION	Electrical systems components	7,986,212.00
United States of America United States of America	PLANSON INTERNATIONAL CORPORATION PLANSON INTERNATIONAL CORPORATION	Engineering and research services Financial and insurance services	2,305,498.00 13,013.56
United States of America	PLANSON INTERNATIONAL CORPORATION	IT and communications equipment	35,713,696.60
United States of America	PLANSON INTERNATIONAL CORPORATION	Management and admin services	13,112.73
United States of America	PLANSON INTERNATIONAL CORPORATION	Material handling machinery	5,887.00
United States of America	PLANSON INTERNATIONAL CORPORATION	Office equipment	294,882.50
United States of America	PLANSON INTERNATIONAL CORPORATION	Printing, photo and AV equipment	1,340,378.55
United States of America	PLANSON INTERNATIONAL CORPORATION	Public order and security services	582.00
United States of America	PLANSON INTERNATIONAL CORPORATION	Public sector related services	4,194.00
United States of America	PLANSON INTERNATIONAL CORPORATION	Transportation, storage, mail services	797,692.34
United States of America	PLANSON INTERNATIONALE CORPORATION	IT and communications equipment	404,397.00
United States of America	PLANSON INTERNATIONALE CORPORATION	Office equipment	85,750.00
United States of America	PLANSON INTERNATIONALE CORPORATION	Printing, photo and AV equipment	12,198.00
United States of America	PLANSON INTERNATIONALE CORPORATION	Transportation, storage, mail services	217,602.00
United States of America	POLYCOM INC	IT and communications equipment	8,096.91
United States of America	POLYCOM INC	Printing, photo and AV equipment	57,235.34
United States of America	Polycom, Inc.	Engineering and research services	79,500.60
United States of America	POPULATION MEDIA CENTER INC	Editorial, design, graphic services	152,000.00
United States of America	PRICE WATER HOUSE COOPERS	Engineering and research services	106,296.00
United States of America	PRICE WATER HOUSE COOPERS	Management and admin services	340,040.00
United States of America	PRICE WATER HOUSE COOPERS	Transportation, storage, mail services	21,000.00
United States of America	Pritchard Industries, Inc.	Building and maintenance services	624,653.62
United States of America	QBURST Technologies Inc	Public sector related services	143,533.00
United States of America	Rachida Zemmouj	Management and admin services	39,440.00
United States of America	Rajeev PILLAY	Management and admin services	30,195.00
United States of America	REBECCA SCHLEIFER	Management and admin services	60,000.00
United States of America	Regev Yehuda Ben Jacob	Management and admin services	39,200.00
United States of America	Reilly	Management and admin services	30,000.00
United States of America United States of America	RENSSELAER POLYTECHNIC INSTITUTE RESHMI THECKETHIL KRISHNAN	Management and admin services	52,592.00
United States of America	Resource Mobilization Advisors	Management and admin services	158,525.00 40,200.00
United States of America	Reynout Van Dijk	Management and admin services Management and admin services	40,000.00
United States of America	RICARDO LUZ DA COSTA LOBO	Management and admin services	20,000.00
United States of America	RICARDO LUZ DA COSTA LOBO	Travel, food and lodging	11,126.00
United States of America	Richard Mahachi Chiwara	Management and admin services	44,580.00
United States of America	RICHARD CECIL DELATE	Management and admin services	70,020.00
United States of America	RICHARD JOSEPH PONZIO	IT and communications equipment	48,650.00
United States of America	RICHARD MAHACHI CHIWARA	Management and admin services	31,878.00
United States of America	Right Consulting Inc.	Management and admin services	90,000.00
United States of America	Ritu Kumar	Management and admin services	56,808.00
United States of America	Robert David Rome	Management and admin services	95,625.00
United States of America	ROBERT TATSUO NAKAMURA	Management and admin services	31,200.00
United States of America	RODNEY BENT	Management and admin services	40,950.00
United States of America	Rohan Kocharekar	Management and admin services	67,250.00
United States of America	Roy Joseph Small	Management and admin services	59,100.00
United States of America	Sallem BERHANE	Management and admin services	57,600.00
United States of America	Sammy NG'ERA	Management and admin services	32,400.00
United States of America	SAMUEL RIVERA REYES	Management and admin services	33,900.00
United States of America	SANTO DOMINGO MOTORS CO.	Motor vehicles and parts	60,300.00
United States of America	Sara Abraham	Management and admin services	31,930.00
United States of America	SATCOM GLOBAL INC	IT and communications equipment	80,661.60
United States of America	SATCOM GLOBAL INC	Transportation, storage, mail services	1,174.88
United States of America	Save the Date	Management and admin services	40,000.00
United States of America	SEARCH FOR COMMON GROUND	Financial and insurance services	-
United States of America	SEARCH FOR COMMON GROUND	Management and admin services	585,562.20
United States of America	Sebastian Borchmeyer	Management and admin services	32,500.00
United States of America	SEEYE ABRAHA HAGOS	Financial and insurance services	000 705 00
United States of America	SEEYE ABRAHA HAGOS	Management and admin services	268,765.00
United States of America	Sentry Center Mid-Town East LLC Serwah Akosua Asante	Travel, food and lodging	61,008.00
United States of America	Shane Lawlor	Management and admin services	38,062.50 33,350.00
United States of America United States of America	Shane Lawlor Shelly Culbertson	Management and admin services Management and admin services	28,000.00
United States of America	Shelly Culbertson	Travel, food and lodging	15,884.00
United States of America	Show of Force LLC	Management and admin services	63,937.00
United States of America	Silke Hofer	Management and admin services	73,857.56
United States of America	Simon van Woerden	Management and admin services Management and admin services	78,050.00
United States of America	Siteworx, Inc	Public sector related services	218,446.00
United States of America	SLG 220 News Owner LLC	Building and maintenance services	70,208.60
United States of America	SLG 220 News Owner LLC	Financial and insurance services	1,700.29
United States of America	SLG 220 News Owner LLC	Management and admin services	1,168,701.27
United States of America	SLG 220 News Owner LLC	Public sector related services	38,850.50
United States of America	Snow and Associates, LLC	Management and admin services	95,625.00
United States of America	Sonia Balcazar De Meza Cuadra	Management and admin services	52,500.00
United States of America	SOUKTEL INC	Management and admin services	100,880.00
United States of America	SREERUPA MITRA	Management and admin services	95,400.00
United States of America	STACY AMANDA ANN HOPE	Management and admin services	42,650.00
United States of America	Stephanie Jill Hodge	Management and admin services	69,850.00
United States of America	Stephanie Jill Hodge	Transportation, storage, mail services	14,961.00
	-	•	



Location of supplier UNDP continued	Supplier name	Category description	PO value (USD)
United States of America	Stephanie Marie Ullrich	Management and admin services	40,434.70
United States of America	Stephanie Sibille DBA Creative Horizons	Education and training services	38,900.00
United States of America	STEPHEN ALDEN WEBSTER	Management and admin services	46,800.00
United States of America	Stern Jeffrey Fredrick	Management and admin services	40,000.00
United States of America	STOCKHOLM ENVIRONMENT INSTITUTE (SEI)	Management and admin services	84,664.00
United States of America	Stone Environmental, Inc, USA	Farming, fishing, forestry services	39,500.00
United States of America	STONE SECURITY ENGINEERING PC	Public order and security services	45,832.00
United States of America	STUART CHARLES GILMAN	Management and admin services	40,242.00
United States of America	Sulaiman S. Wasty	Management and admin services	34,815.00
United States of America	SULTANA ABBAR	Management and admin services	38,600.00
United States of America	SUMTOTAL SYSTEMS INC	Politics and civic affairs services	69,333.36
United States of America	Susan Razzaz	Management and admin services	43,000.00
United States of America	Susan TROCCOLO	Management and admin services	32,400.00
United States of America	Sustainable Philanthropy, LLC	Management and admin services	149,449.00
United States of America	SUTRON CORPORATION	Engineering and research services	665,318.00
United States of America	SYMANTEC CORPORATION	Engineering and research services	77,114.40
United States of America	SYNERGY INTERNATIONAL SYSTEMS Inc.	Public sector related services	41,066.00
United States of America	SYNERGY INTERNATIONAL SYSTEMS, INC	Education and training services	20,880.00
United States of America	SYNERGY INTERNATIONAL SYSTEMS, INC	Engineering and research services	13,530.00
United States of America	SYNERGY INTERNATIONAL SYSTEMS, INC	IT and communications equipment	10,309.00
United States of America	TAMARA MUSA ESSAYYAD	Management and admin services	50,000.00
United States of America United States of America	TARIK CHUNG	Management and admin services	56,160.00 138,600.00
United States of America	Tatiana Bessarabova Teresa M. Burelli	Management and admin services	48,000.00
United States of America	TGI Office Automation	Management and admin services Building and maintenance services	
United States of America	THE CADMUS GROUP INC OPERATING ACCOUNT	•	174,001.07
United States of America	The Draw Shop LLC	Management and admin services	184,120.00 38,000.00
United States of America	The Midroll LLC	Editorial, design, graphic services	48,672.50
United States of America	The Norris Group, Inc.	Management and admin services	90,300.00
United States of America	The Norris Group, Inc.	Politics and civic affairs services	354.00
United States of America	The Norris Group, Inc.	Transportation, storage, mail services	4,532.00
United States of America	The Norris Group, Inc.	Travel, food and lodging	3,614.00
United States of America	THE RESEARCH FOUNDATION FOR SUNY	Engineering and research services	124,164.00
United States of America	TIAA-CREF C/O Cushman & Wakefield	Building and maintenance services	5,052.88
United States of America	TIAA-CREF C/O Cushman & Wakefield	Management and admin services	436,132.04
United States of America	TIAA-CREF C/O Cushman & Wakefield	Public sector related services	15,766.08
United States of America	Tianhan GUI	Management and admin services	35,887.50
United States of America	Tiina MariaTURUNEN	Management and admin services	428,260.00
United States of America	TIMOTHY GABURUNGYI	Management and admin services	48,000.00
United States of America	Traficanti Hope	Management and admin services	105,000.00
United States of America	Trigyn Technology Inc	Management and admin services	521,535.00
United States of America	Trigyn Technology Inc	Public sector related services	1,007,606.00
United States of America	Ultisat, Inc.	Engineering and research services	486,355.00
United States of America	Ultramar Travel Management, Inc.	Travel, food and lodging	992,158.29
United States of America	UNFPA	Education and training services	148,650.00
United States of America	UNFPA	Engineering and research services	4,971.84
United States of America	UNFPA	Management and admin services	11,058.54
United States of America	UNFPA	Medical equipment	182,457.86
United States of America	UNFPA	Transportation, storage, mail services	33,741.16
United States of America	UNFPA-Global Copenhagen Operating Accoun	Medical equipment	205,961.07
United States of America	UNFPA-Global Copenhagen Operating Accoun	Transportation, storage, mail services	6,986.70
United States of America	UNFPA COPENHAGEN OPERATING ACCOUNT	Medical equipment	55,178.00
United States of America	UNFPA COPENHAGEN OPERATING ACCOUNT	Transportation, storage, mail services	12,775.73
United States of America	UNFPA NY	Medical equipment	129,351.72
United States of America	UNICEF-HQ	Management and admin services	19,714.18
United States of America	UNICEF-HQ	Medical equipment	12,900.00
United States of America	UNICEF-HQ	Pharmaceuticals, contraceptives, vaccines	479,954.63
United States of America	UNICEF-HQ	Transportation, storage, mail services	35,850.00
United States of America	United Nations	Building and maintenance services	1,490,580.84
United States of America	United Nations	Financial and insurance services	179,608.12
United States of America	United Nations	Management and admin services	4,113,285.00
United States of America	United Nations	Public sector related services	399,842.58
United States of America	United Nations Department of Public Info	Management and admin services	87,631.54
United States of America	UNITED NATIONS DEVELOPMENT CORPORATIONS DEVELOPMENT CORPORATIONS	9	197,131.14
United States of America United States of America	UNITED NATIONS DEVELOPMENT CORPORATIONS DEVELOPMENT CORPORATIONS	<u> </u>	364,265.04 18,494.00
United States of America United States of America	UNITED NATIONS FOUNDATION United Photo Industries LLC	Travel, food and lodging	553,319.00 115,050.00
United States of America	UNIVERSITY OF SOUTHERN CALIFORNIA	Editorial, design, graphic services Healthcare services	115,050.00 175,228.20
United States of America	UNIVERSITY OF SOUTHERN CALIFORNIA UNIVERSITY OF SOUTHERN CALIFORNIA	Politics and civic affairs services	119,969.00
United States of America	UNOPS	Politics and civic affairs services	128,540.00
United States of America	UNOPS New York	Management and admin services	34,775.00
United States of America	UNOPS New York	Travel, food and lodging	32,771.75
United States of America	US DEPARTMENT OF STATE	Management and admin services	12,959,015.04
United States of America	Valentina AZZARELLO	Management and admin services	142,680.00
United States of America	Valentina AZZARELLO Valentina AZZARELLO	Transportation, storage, mail services	9,070.00
United States of America	VERITAS TECHNOLOGIES LLC	Engineering and research services	39,179.06
United States of America	VERIZON	Engineering and research services	34,740.61
United States of America	Verizon Business Network Services, Inc.	Engineering and research services	36,899.90
United States of America	VERONICA MUOIO	Management and admin services	52,000.00
United States of America	Victor Garrido Delgado	Management and admin services	54,945.00
United States of America	Vivien BENJAMIN	Management and admin services	35,000.00
United States of America	WALDNERS	Furniture	140,484.96
United States of America	WARREN BENFIELD	Management and admin services	48,750.00
		-	,



Location of supplier	Supplier name	Category description	PO value (USD)
UNDP continued United States of America	Wenger Corporation	Musical instruments and arts and crafts	99,829.00
United States of America	WESTCHESTER INTERNATIONAL DEVELOPMENT O		75,000.00
United States of America	WESTCHESTER INTERNATIONAL DEVELOPMENT O	•	7,500.00
United States of America	WESTCHESTER INTERNATIONAL DEVELOPMENT O		1,200.00
United States of America	WESTCHESTER INTERNATIONAL DEVELOPMENT OF		19,200.00
United States of America	WESTCHESTER INTERNATIONAL DEVELOPMENT OF		21,600.00
United States of America	What Took You so long	Editorial, design, graphic services	52,000.00
United States of America	What Took You so long	Financial and insurance services	0.00
United States of America	WIATER JOHN	Management and admin services	42,000.00
United States of America	WIATER JOHN	Transportation, storage, mail services	1,500.00
United States of America	WILDLIFE CONSERVATION SOCIETY	Education and training services	379,331.20
United States of America	WILLIAM DOUGHERTY	Management and admin services	35,750.00
United States of America	WILLIAM DOUGHERTY	Transportation, storage, mail services	2,626.00
United States of America	WILLIAM W PALMER	Management and admin services	149,804.19
United States of America	Work Well Partners	Furniture	41,746.00
United States of America	Yunzhong CHENG	Management and admin services	48,000.00
Uruguay	ASESORAMIENTO AMBIENTAL ESTRATEGICO SRL	Environmental services	49,600.00
Uruguay	BAZZANI, SANDRA	Management and admin services	32,075.23
Uruguay	KEMENTOL SA	Structures, construction components	218,816.75
Uruguay	MANUEL FLORES SILVA	Management and admin services	74,454.50
Uruguay	ODISUR INTERNATIONAL S.A.	Distribution equipment	34,329.57
Uzbekistan	AKMAL KARIMOV	Management and admin services	38,710.00
Uzbekistan	BUKHARA MEGA TRADE SERVICE MCHJ	Furniture	30,720.00
Uzbekistan	BUKHARA MEGA TRADE SERVICE MCHJ	Transportation, storage, mail services	710.00
Uzbekistan	IPLUS MCHJ	Engineering and research services	30,540.00
Uzbekistan	ISMAILOV ABDULKHAMID RAIMKULOVICH	Management and admin services	30,000.00
Uzbekistan	KKRASI BETON XUSUSIY KORXONASI	Domestic appliances and electronics	26,619.00
Uzbekistan	KKRASI BETON XUSUSIY KORXONASI	Furniture	21,697.00
Uzbekistan	KKRASI BETON XUSUSIY KORXONASI	Industrial manufacturing services	8,108.00
Uzbekistan	KKRASI BETON XUSUSIY KORXONASI	Management and admin services	4,830.00
Uzbekistan	KKRASI BETON XUSUSIY KORXONASI	Medical equipment	8,720.00
Uzbekistan	SAMATOV DAVRON	Management and admin services	268,800.00
Uzbekistan	SAYYORA ARIFDJANOVA	Management and admin services	34,560.00
Uzbekistan	UNIVERSAL STEEL BUSINESS MCHJ	Furniture	34,117.18
Vanuatu	MATTHEW THOMAS HARDWICK	Management and admin services	60,840.00
Vanuatu	NICOLAS A RITSINIAS T/AS	Tools and general machinery	32,093.92
Venezuela (Bolivarian Republic of)	DIPROIN C.A.	Engineering and research services	49,043.68
Venezuela (Bolivarian Republic of)	Helena Gonzalez	Public sector related services	68,514.44
Venezuela (Bolivarian Republic of)	SPARCSOLUTIONS, C.A.	IT and communications equipment	42,664.69
Viet Nam	CHI NHANH CTY TNHH DICH VU BAO VE	Public order and security services	67,309.85
Viet Nam	CONG TY CO PHAN CONG NGHE VIET TIEN	Engineering and research services	30,703.41
Viet Nam	CT CP TVPT PHAN MEM TAI CHINH KE TOAN VN	Public sector related services	32,828.62
Viet Nam	CTY CP QUAN LY VA KHAI THAC TOA NHA VNPT	Building and maintenance services	69,997.96
Viet Nam	CTY CP TRUNG TAM NC CHINH SACH VA	Engineering and research services	33,956.00
Viet Nam	CTY TNHH THUONG MAI DICH VU VA	Printing, photo and AV equipment	37,305.46
Viet Nam	ECOBA VIETNAM JOINT STOCK COMPANY	Engineering and research services	930,553.90
Viet Nam	ICEM ASIA LIMITED	Environmental services	69,099.44
Viet Nam	J L WELLARD	Management and admin services	35,440.00
Viet Nam	LONG TRINH	Management and admin services	51,394.35
Viet Nam	PHAM MINH THOA	Management and admin services	32,028.47
Viet Nam	TRUNG TAM QUAN TRAC MOI TRUONG	Environmental services	40,318.39
Viet Nam	TRUNG UONG HOI CHU THAP DO VIET NAM	Public sector related services	531,930.37
Viet Nam	TRUONG DAI HOC KINH TE QUOC DAN	Engineering and research services	44,933.84
Viet Nam	TT NGHIEN CUU PT HO TRO CONG DONG	Engineering and research services	605,636.97
Viet Nam	TT NGHIEN COU PT HO TRO CONG DONG	Politics and civic affairs services	57,239.87
Yemen	AFCAR FOR CONSULTANCY	Environmental services	33,889.00
Yemen	AL-NADA CENTER FOR GENERAL SERVICES	Politics and civic affairs services	35,750.00
Yemen	ALHADI FOR TRANSPORT & LOGISTIC SERVICES	Fuels and lubricants etc.	33,300.00
Yemen	Alwahbani Trading Stores	Power generation machinery	62,392.00
Yemen	Apex Consulting	Financial and insurance services	2,400.00
Yemen	Apex Consulting Apex Consulting	Management and admin services	344,694.36
Yemen	Automotive Machinery Trading Center	Motor vehicles and parts	102,000.00
Yemen	Computer Engineering World	Public sector related services	78,526.00
Yemen	DELOITTE & TOUCHE (M.E) & PARTNER	Financial and insurance services	183,500.00
Yemen	For All Foundation	Education and training services	810,074.04
Yemen	Future Computer Establishment	Power generation machinery	70,715.00
Yemen	Generations without Qat for Awarness&Dev	Education and training services	150,550.37
Yemen	GRAPHTECH for contracting and Commercial	Engineering and research services	500,000.00
Yemen	Handicap International	Management and admin services	40,000.00
Yemen	Millennium Development Foundation	Education and training services	415,242.00
Yemen	Musanadah Foundation for Development	Politics and civic affairs services	74,002.28
	·		
Yemen	Musanadah Foundation for Development	Transportation, storage, mail services	9,754.15
Yemen	N. Yemen Midwives Association	Healthcare services	189,003.50
Yemen	Rowad Entrepreneurs Foundation	Education and training services	203,408.50
Yemen	SABA'A GAS FOR CONTR.& OIL SERVICE	Building and maintenance services	33,534.50
Yemen	SAM INDUSTRIAL SUPPLIES	Building and maintenance services	31,520.00
Yemen	Sehab Tech	Power generation machinery	172,250.00
Yemen	Solidarity Foundation for development	Education and training services	208,628.60
Yemen	STALLION SECURITY COMPANY	Public order and security services	244,800.00
Yemen	SUSTAINABLE Development Foundation	Education and training services	761,534.39
Yemen	SUSTAINABLE Development Foundation	Management and admin services	49,220.00
Yemen	SUSTAINABLE Development Foundation	Transportation, storage, mail services	20,710.00
Yemen	The Tehama Trading Company	Motor vehicles and parts	83,000.00
Yemen	Universal Yemen Logistic Support&Const.	Management and admin services	2,323,956.00



Location of supplier UNDP continued	Supplier name	Category description	PO value (USD)
Yemen	Universal Yemen Logistic Support&Const.	Public order and security services	739,000.00
Yemen	Yemen Armored for Security & Safety Serv	Public order and security services	1,415,000.00
Yemen	Yemen Armored for Security & Safety Serv	Security and safety equipment	172,800.00
Zambia	BIG PONDS ZAMBIA LIMITED	Office equipment	31,276.16
Zambia	Biogroup Zambia	Medical equipment	2,988,116.20
Zambia	CAMCO EQUIPMENT ZAMBIA LTD	Farming, fishing equipment	14,040.00
Zambia	CAMCO EQUIPMENT ZAMBIA LTD	Motor vehicles and parts	62,320.00
Zambia		·	70,868.03
Zambia	CHAMINUKA NATURE RESERVE	Travel, food and lodging	
	CONSERVATION FARMING UNIT	Environmental services	130,000.00
Zambia	COPPERBELT UNIVERSITY	Management and admin services	42,050.00
Zambia	CUBIC INNOVATIONS	Apparel, luggage and personal care	30,766.00
Zambia	CUBIC INNOVATIONS	IT and communications equipment	16,980.00
Zambia	CUBIC INNOVATIONS	Material handling machinery	4,920.00
Zambia	CUBIC INNOVATIONS	Mineral and textile materials	1,820.00
Zambia	CUBIC INNOVATIONS	Security and safety equipment	14,884.00
Zambia	CUBIC INNOVATIONS	Services industry equipment	6,170.00
Zambia	CUBIC INNOVATIONS	Sports and recreational equipment	62,150.00
Zambia	CUBIC INNOVATIONS	Tools and general machinery	28,240.00
Zambia	CUBIC INNOVATIONS	Transportation, storage, mail services	3,800.00
Zambia	DAVIS & SHIRTLIFF LTD	Medical equipment	118,755.74
Zambia	DELOITTE & TOUCHE	Management and admin services	38,025.00
Zambia	EMITACH ENTERPRISE	Electrical systems components	1,466.29
Zambia	EMITACH ENTERPRISE	Furniture	10,215.15
Zambia	EMITACH ENTERPRISE	IT and communications equipment	29,594.62
Zambia	EMITACH ENTERPRISE	Office equipment	44,481.47
Zambia	EMITACH ENTERPRISE	Paper materials and products	346.04
Zambia	EMITACH ENTERPRISE EMITACH ENTERPRISE	Printing, photo and AV equipment	58.65
Zambia Zambia	EVA JHALA		45,000.00
		Management and admin services	
Zambia	FAUSTIN AGRIPA SITIMA BANDA	Management and admin services	60,000.00
Zambia	G4S SECURE SOLUTIONS (Z) LTD	Public order and security services	107,612.84
Zambia	George Mpundu Kanja	Management and admin services	33,750.00
Zambia	GUARDIAN MOTORS LTD	Motor vehicles and parts	32,800.00
Zambia	HAI TELECOMMUNICATIONS	Engineering and research services	104,400.00
Zambia	Hazel Daniels Intl Ltd	Tools and general machinery	122,428.00
Zambia	JONATHAN YAMBA	Management and admin services	56,000.00
Zambia	KENNEDY KATONGO MWENYA	Management and admin services	30,000.00
Zambia	KENSON KAPAPA MUNSHYA	Management and admin services	49,000.00
Zambia	KROST SHELVING PTY LTD	Material handling machinery	306,757.77
Zambia	LAVENDER DEGRE CHUNGU	Management and admin services	31,200.00
Zambia	MBUMWAE VICTOR	Management and admin services	54,000.00
Zambia	MEDICAL STORES LIMITED	Material handling machinery	505,860.69
Zambia	MIKE JAMES ZULU	Management and admin services	137,584.00
		-	
Zambia	NATIONAL INSTITUTE OF PUBLIC ADMINISTRAT NDKAY ZAMBIA LIMITED	Education and training services	35,328.84
Zambia		Distribution equipment	127,590.00
Zambia	NEW HORIZON PRINTING PRESS	Editorial, design, graphic services	52,393.50
Zambia	NSUPILA MAYBIN	Management and admin services	56,854.80
Zambia	One Channel Zambia t/a ICT Solutions	Financial and insurance services	189,675.00
Zambia	PATRICK WALUSIKU MATAKALA	Management and admin services	95,538.00
Zambia	PATRICK MATAKALA	Management and admin services	30,800.00
Zambia	PROTEA HOTEL LIVINGSTONE	Travel, food and lodging	46,729.73
Zambia	PROTEA HOTEL SAFARI LODGE	Travel, food and lodging	68,838.08
Zambia	SANDYS CREATIONS GARDEN CENTRE & LANDSCA	Travel, food and lodging	36,569.68
Zambia	SEBASTIAN HAMAKONKO MAZAKAZA	Management and admin services	94,460.04
Zambia	SYLVIA NAMUJU	Management and admin services	35,000.00
Zambia	Truebuild Construction Ltd	Building and maintenance services	39,868.20
Zambia	TUNJI NAMAIKO	Management and admin services	45,600.00
Zambia	UMODZI ARTS ORGANISATION	Editorial, design, graphic services	43,088.18
Zambia	UNZA Demography Division	Education and training services	36,139.10
Zambia	VICTOR MENSAH	Management and admin services	46,300.00
Zambia	VULA SAFETY DISTRIBUTORS(Z) LTD	Apparel, luggage and personal care	10,048.24
Zambia	VULA SAFETY DISTRIBUTORS(Z) LTD	Domestic appliances and electronics	3,511.41
Zambia	VULA SAFETY DISTRIBUTORS(Z) LTD	IT and communications equipment	1,266.06
Zambia	VULA SAFETY DISTRIBUTORS(Z) LTD	Material handling machinery	692.49
Zambia	VULA SAFETY DISTRIBUTORS(Z) LTD	Security and safety equipment	15,256.57
Zambia	VULA SAFETY DISTRIBUTORS(Z) LTD	Tools and general machinery	8,994.43
Zambia	WAH KONG ENTERPRISES LIMITED	Building and maintenance services	4,389,112.55
Zambia	WILLEM COLENBRANDER	Management and admin services	41,296.00
Zambia	ZAMBEZI SUN INTERNATIONAL	Travel, food and lodging	87,732.60
Zimbabwe	BORDER TIMBERS LIMITED	Paper materials and products	74,752.95
Zimbabwe	BRALYN LITHO PRINTERS	Editorial, design, graphic services	45,810.00
Zimbabwe	CARRIER AIR CONDITIONING (PVT) LTD	Distribution equipment	26,484.00
Zimbabwe	CARRIER AIR CONDITIONING (PVT) LTD	Engineering and research services	5,150.00
Zimbabwe	CGM CONSULTING ENGINEERS (PVT) LTD	Engineering and research services	60,000.00
Zimbabwe	CLEVER NYATHI	Management and admin services	30,000.00
Zimbabwe	CLEVER NYATHI	Transportation, storage, mail services	1,030.00
Zimbabwe			
	CLUSTER DIAGNOSTICS (PVT) LTD	Industrial manufacturing services	61,569.95
Zimbabwe	CLUSTER DIAGNOSTICS (PVT) LTD	Laboratory and testing equipment	1,144.00
Zimbabwe	DANOFFICE	Electrical systems components	92,720.00
Zimbabwe	DANOFFICE	Transportation, storage, mail services	21,054.00
Zimbabwe	DATA CONTROL SYS. T/A LIQUID TELECOM	Engineering and research services	193,536.00
Zimbabwe	DATA CONTROL SYS. T/A LIQUID TELECOM	Public sector related services	150,775.20
Zimbabwe	DELMA PRINTERS	Editorial, design, graphic services	32,400.00
Zimbabwe	ECONET WIRELESS (PVT) LTD	Public sector related services	39,909.94
Zimbabwe	Emcure Pharmaceuticals Ltd	Pharmaceuticals, contraceptives, vaccines	1,558,342.50



Location of supplier UNDP continued	Supplier name	Category description	PO value (USD)
Zimbabwe	FIMA ENTERPRISES PVT LTD	Laboratory and testing equipment	133,582.74
Zimbabwe	GORETTI MUDZONGO	Management and admin services	44,500.00
Zimbabwe	J&P SECURITY	Public order and security services	177,679.26
Zimbabwe	JOEL JAISI	Furniture	53,678.00
Zimbabwe	JONATHAN MADZUDZO KAGORO	Management and admin services	49,600.00
Zimbabwe	KPMG MANAGEMENT CONSULTING	Financial and insurance services	63,015.03
Zimbabwe	LEABRIDGE TECHNOLOGIES	Education and training services	7,336.17
Zimbabwe	LEABRIDGE TECHNOLOGIES	Industrial manufacturing services	1,075.00
Zimbabwe	LEABRIDGE TECHNOLOGIES	Security and safety equipment	29,344.67
Zimbabwe	LESLIE FRANK GREENING	Management and admin services	43,650.00
Zimbabwe	MEDICINES CONTROL AUTHORITY OF ZWE	Pharmaceuticals, contraceptives, vaccines	91,850.00
Zimbabwe	MEDSURE HEALTH CARE PVT LTD	Laboratory and testing equipment	159,816.00
Zimbabwe	MILDRED MUSHINGA	Management and admin services	61,168.00
Zimbabwe	NIP GLOBAL LTD	Engineering and research services	116,700.00
Zimbabwe	NYATHI, Clever B/Prof.	Management and admin services	30,330.00
Zimbabwe	PEARL PROPERTIES (2006) LTD T/A OYSTER	Building and maintenance services	51,943.62
Zimbabwe	PEARL PROPERTIES (2006) LTD T/A OYSTER	Financial and insurance services	9,200.34
Zimbabwe	PEARL PROPERTIES (2006) LTD T/A OYSTER	Management and admin services	816,923.97
Zimbabwe	RICHARD MAHACHI CHIWARA	Management and admin services	149,140.00
Zimbabwe	SIFISO CHIKANDI	Management and admin services	40,800.00
Zimbabwe	SOUTHERN & EAST. AFR. REG. CENT FOR WOM	Education and training services	44,200.00
Zimbabwe	SOUTHERN SKIES MEDICAL	Laboratory and testing equipment	176,622.50
Zimbabwe	STEPHEN STEPHANOS CHIPIKA	Management and admin services	32,758.00
Zimbabwe	TELONE		253,463.76
Zimbabwe Zimbabwe		Engineering and research services Public sector related services	46,440.00
Zimbabwe Zimbabwe	TELONE TENDO ELECTRONICS (Pvt) LIMITED	Building and maintenance services	234,100.99
	` ,	· ·	
Zimbabwe Zimbabwe	THINK THICK THOUGHTS PVT LTD TROUTBECK INN	Public sector related services	49,200.00
		Travel, food and lodging	37,270.00
Zimbabwe	UZ DEPT OF COMMUNITY MEDICINE	Engineering and research services	192,257.10
Zimbabwe	WELLI-WILL MASTER FILING	Furniture	230,000.00
Zimbabwe	WILLIS LIMITED	Transportation, storage, mail services	292,253.56
Zimbabwe	World Bicycle Relief (Pvt) Ltd	Industrial manufacturing services	399,000.00
Zimbabwe	ZIMBABWE ELECTRICITY SUPPLY AUTHORITY	Public sector related services	34,567.54
UNECA			
Australia	Conrad Gargett Pty Ltd as trustee f	Engineering and research services	2,760,050.00
Belgium	@mire NV	Engineering and research services	59,000.00
Cameroon	CAMEROON TELECOMMUNICATIONS Corp.	Public sector related services	37,314.44
Denmark	DanOffice Aps (Denmark)	IT and communications equipment	69,371.00
Denmark	DanOffice Aps (Denmark)	Office equipment	124,392.42
Denmark	Phoenix Design Aid A/S	Published products	40,407.37
Denmark	UNOPS-HQ	Motor vehicles and parts	55,432.45
Ethiopia	BAMSONS BUSINESS PLC	Building and maintenance services	672,063.00
Ethiopia	Bethelehem Cleaning Service	Industrial cleaning services	174,790.77
Ethiopia	ETHIO TELECOM NORTH ADDIS ABABA REGION	Public sector related services	107,387.36
Ethiopia	Ethiopian Airlines Enterprise	Transportation, storage, mail services	30,000.00
Ethiopia	ETHIOPIAN TELECOMMUNICATION CORP	Public sector related services	168,000.00
Ethiopia	M and M Trans Africa Trading Plc	Engineering and research services	34,529.92
Ethiopia	MEKETE DEMISSIE LANDSCAPING &GRDENI	Building and maintenance services	83,448.78
Ethiopia	Minaye PLC	Furniture	34,017.23
Ethiopia	Panafric Global Plc	Transportation, storage, mail services	50,000.00
Ethiopia	RAMA CONSTRUCTION PLC	Building and maintenance services	1,485,198.64
Ethiopia	SAFETRA PLC	Transportation, storage, mail services	40,000.00
Ethiopia	SIGMA ELECTRIC PLC	Building and maintenance services	427,688.90
Ethiopia	TIKS CONSTRUCTION	Engineering and research services	57,612.67
Ethiopia	UNDP-ETHIOPIA	Management and admin services	177,055.00
Ethiopia	United Packers and Movers Internati	Transportation, storage, mail services	50,000.00
France	Breard and Associates SARL	Engineering and research services	61,060.00
Ireland	Microsoft Ireland Operations Limited	IT and communications equipment	169,897.39
Kenya	Elite Digital Solutions	IT and communications equipment	100,000.00
Kenya	Elite Digital Solutions	Management and admin services	34,560.00
Kenya	MFI Technology Solutions Limited	Industrial manufacturing services	35,000.00
Kenya	NJIMIA PHARMACY LIMITED	Pharmaceuticals, contraceptives, vaccines	149,108.03
Kenya	Paradise Safari Park Limited	Travel, food and lodging	88,878.56
Kenya	VICTORIA FURNITURES LIMITED	Furniture	50,320.00
Morocco	TRAVAUX DOMESTIQUES, Sarl	Public order and security services	35,000.00
Netherlands	Elsevier	Public sector related services	41,810.20
Niger	UNDP-NIGER	Building and maintenance services	50,625.00
Portugal	FormatoVerde-Comunicao,FormacaoeGes	Management and admin services	37,176.14
Rwanda	BELECOM LTD	Electrical systems components	48,721.88
Rwanda	TOPSEC INVESTMENTS LTD	Public order and security services	50,875.28
South Africa	EBSCO INTERNATIONAL INC	Public sector related services	72,076.10
South Africa	NETXACTICS COMMUNICATIONS SA (PTY)	IT and communications equipment	34,370.00
South Africa	SCHINDLER SA INVESTMENT HOLDINGS (P	Building and maintenance services	498,027.08
Switzerland	INTERTRADE INTERNATIONALSERVICESSA	Electrical systems components	93,480.50
Switzerland	Pilatus Service GmbH	Building and maintenance services	497,872.00
United Arab Emirates	AL NOOR FZE Limited Liability Com	Medical equipment	35,800.00
United Arab Emirates	AL NOOR FZE Limited Liability Com	Pharmaceuticals, contraceptives, vaccines	30,531.30
United Arab Emirates	R O I C GENERAL TRADING L.L.C	Live plant and animal material	41,023.85
United Kingdom of Great Britain and Northern		Services industry equipment	43,766.03
United Kingdom of Great Britain and Northern		Editorial, design, graphic services	34,383.95
United Kingdom of Great Britain and Northern		Engineering and research services	67,052.34
United Kingdom of Great Britain and Northern		IT and communications equipment	38,365.10
United Kingdom of Great Britain and Northern	•	Paper materials and products	159,990.00
United Kingdom of Great Britain and Northern	-	Printing, photo and AV equipment	35,862.20
		g, p and the oquipmont	55,552.20



Location of supplier UNECA continued	Supplier name	Category description	PO value (USD)
United States of America	American Procurement Services, LLC	Furniture	52,094.00
United States of America	Check PointSoftwareTechnologiesInc.	Engineering and research services	66,289.00
United States of America	Check PointSoftwareTechnologiesInc.	IT and communications equipment	42,951.00
United States of America	Cisco Systems, Inc	Building and maintenance services	220,237.00
Jnited States of America	Cisco Systems, Inc	Engineering and research services	413,250.00
United States of America	Cisco Systems, Inc		117,864.50
	•	IT and communications equipment	
Jnited States of America	Color ID, LLC	Office equipment	91,400.00
Jnited States of America	Communications Development Inc.	Editorial, design, graphic services	33,750.00
Jnited States of America	Deep Web Technologies, Inc.	Engineering and research services	30,000.00
Jnited States of America	EMC Corporation	Engineering and research services	33,165.62
United States of America	Lenovo, Inc.	IT and communications equipment	560,154.00
United States of America	Thomson Reuters (Scientific) Inc.	IT and communications equipment	37,952.00
UNESCO			
Afghanistan	Afghanistan Broadcasting System	Public sector related services	68,064.00
Afghanistan	Borj-e-Pamir Logistics Services Co	Distribution equipment	58,550.00
Afghanistan	Daf Advertisement Services	IT and communications equipment	484,649.00
Afghanistan	Deputy Ministry of Technical, Vocat	Management and admin services	45,124.00
Afghanistan	GRANT THORNTON AFGHANISTAN	Financial and insurance services	39,460.00
Afghanistan	Hekmat Qayoum Trading & Logistics	Distribution equipment	81,742.00
_			
Afghanistan	IDG Security (Afghanitan) LIMITED	Public order and security services	126,887.00
Afghanistan	Kabul Urban Engineering Services Co	Engineering and research services	136,000.00
Afghanistan	Khaliq Kabir Construction Company	Building and maintenance services	2,033,768.0
Afghanistan	Ministry of Interior	Education and training services	141,600.00
Afghanistan	Ministry of Labor, Social Affairs	Management and admin services	36,800.00
Afghanistan	MoE for Literacy	Education and training services	55,725.00
Afghanistan	Mujtaba Walid Logistics Services Co	Distribution equipment	93,813.00
Afghanistan	Nasher Printing Press	Editorial, design, graphic services	349,197.00
-	Omar Wahez Co LTD		
Afghanistan		Distribution equipment	91,248.00
Afghanistan	Saladin Security Afghanistan Ltd	Public order and security services	81,510.0
Afghanistan	Shahfoladi Cons. Co	Building and maintenance services	95,390.00
Afghanistan	Sky Ways Logistics Services	Distribution equipment	43,590.00
Afghanistan	Stratex Hospitality	Management and admin services	429,393.63
Afghanistan	Taib Jallil, LTD	Distribution equipment	89,000.00
Afghanistan	UNDP Representative in Afghanistan	Motor vehicles and parts	77,000.00
Albania	CIMA RESEARCH FOUNDATION	Farming, fishing, forestry services	129,712.12
Andorra	LA CAIXA DE LA LLUM PRODUCCIONS,SL	Editorial, design, graphic services	90,000.00
			39,584.5
Angola	INPC Instituto Nacional Do Patrimon	Politics and civic affairs services	
Arab countries	Ministry of Tourism and Antiquities	Politics and civic affairs services	30,000.00
Argentina	Facultad Regional Buenos Aires	Healthcare services	30,000.00
Argentina	MORERO FRANCO EMILIANO Y OTROS SOCI	Building and maintenance services	280,000.00
Argentina	PANATEL SA	Travel, food and lodging	40,656.00
Australia	Australian Broadcasting Corporation	Management and admin services	374,632.00
Australia	Australian Curriculum Assessment	Management and admin services	35,131.24
Austria	UNIDO UNITED NATIONS INDUSTRIAL	Management and admin services	80,874.97
Bangladesh	Campaign for Popular Education	Education and training services	44,548.04
*	Masarrat Khan	-	
Bangladesh		Management and admin services	46,578.72
Belgium	Cigna International Health Services	Financial and insurance services	1,035,673.19
Belgium	GEERS OFFSET NV	Editorial, design, graphic services	67,920.82
Belgium	SITA	Public sector related services	69,044.88
Belgium	Vlaams Instituut voor de Zee	Engineering and research services	35,471.45
Belgium	Vlaams Instituut voor de Zee	Management and admin services	33,000.00
Bolivia (Plurinational State of)	TARCO TOURS SRL	Management and admin services	50,931.00
Botswana	Iqraa Agencies	Services industry equipment	34,555.07
	·		
Brazil	Abic Marketing E Consultoria Promoc	Management and admin services	107,112.99
Brazil	Agua Furtada - Producao E Roteiros	Editorial, design, graphic services	34,872.98
Brazil	Associacao Comunitaria Sao Francisc	Politics and civic affairs services	110,810.14
3razil	Associacao Dos Bibliotecarios Do Di	Politics and civic affairs services	31,277.12
Brazil	Associacao Dos Pesquisadores De Nuc	Healthcare services	120,577.69
Brazil	Associacao Dos Pesquisadores De Nuc	Politics and civic affairs services	62,795.2
Brazil	Associacao Luta Pela Paz	Education and training services	113,546.30
Brazil	Associacao Para O Desenvolvimento D	Politics and civic affairs services	110,548.39
Brazil	Associacao Pilarense Para Protecao	Politics and civic affairs services	110,810.14
Brazil			
	Associacao Projeto Crescer	Politics and civic affairs services	110,810.14
Brazil	Associacao Santo Agostinho Asa	Politics and civic affairs services	108,702.0
Brazil	Attuale Brindes Servicos De Impress	Editorial, design, graphic services	33,331.2
Brazil	Avalia Qualidade Educacional Ltda	Education and training services	30,967.1
Brazil	Black & Decker Do Brasil Ltda.	Building and maintenance services	103,710.7
Brazil	Caravela Producoes E Comunicacao Lt	Editorial, design, graphic services	58,834.4
Brazil	Casa Pequeno Davi	Politics and civic affairs services	113,497.8
Brazil	Central Oeste Exposicoes Ltda - Epp	Management and admin services	32,354.7
Brazil	Central Unica Das Favelas Do Rio De	Politics and civic affairs services	44,778.4
razil	Centro Proj Axe De Defesa E Prot A	Politics and civic affairs services	110,810.1
Brazil	Cetesb Companhia Ambiental Do Estad	Engineering and research services	45,969.5
Brazil	City Service Seguranca Ltda	Public order and security services	42,187.9
Brazil	Cristofer Luiz Theodoroviz - Concei	Engineering and research services	132,517.5
razil	Datafolha Instituto De Pesquisas Lt	Politics and civic affairs services	39,544.6
Brazil	Demacamp Planejamento, Projeto E Co	Education and training services	108,340.1
razil	Documenta Producoes Ltda - Me	<u> </u>	
		Editorial, design, graphic services	31,436.6
razil	Dza Brasil Feiras E Eventos Ltda	Editorial, design, graphic services	46,357.7
Brazil	Elogroup Desenvolvimento E Consulto	Environmental services	155,185.4
Brazil	Entremeios - Articulacao E Formacao	Politics and civic affairs services	30,835.3
Brazil	Escola-Fabrica De Espetaculos - Spe	Politics and civic affairs services	113,528.14
Brazil	Escola De Danca E Integracao Social	Politics and civic affairs services	124,619.23
Brazil	Espaco Cultural Nossa Biblioteca	Politics and civic affairs services	112,635.43
	Lopado Gallardi 110000 Dibiloto00	, Sind State Of VIO and Its State VIOCS	112,000.4



Location of supplier UNESCO continued	Supplier name	Category description	PO value (USD)
Brazil	Fundacao Sao Paulo	Education and training services	67,249.67
Brazil	Fundacao Sao Paulo	Management and admin services	91,764.71
Brazil	Gauche Promocoes E Eventos Ltda	Management and admin services	56,412.37
Brazil	Gauche Promocoes E Eventos Ltda	Travel, food and lodging	298,055.14
Brazil	Gentil J. Lucena Filho - Epp	Management and admin services	36,188.43
Brazil	Grupo Cultural Afro Reggae	Politics and civic affairs services	124,619.23
Brazil	Gv2 Producoes S/A	Management and admin services	193,647.98
Brazil	Instituicao Caruanas Do Marajo Cult	Politics and civic affairs services	113,550.34
Brazil	Instituto Ciencia Hoje - Ich	Education and training services	148,987.74
Brazil	Instituto Cultural Flauta Magica	Politics and civic affairs services	113,550.34
Brazil	Instituto De Pesquisa Em Saude Alui	Politics and civic affairs services	102,651.84
Brazil	Instituto De Tecnologia E Desenvolv	Management and admin services	69,076.60
Brazil	Instituto Pro-Educacao E Saude	Education and training services	124,619.23
Brazil	Iopera Servicos De Tecnologia E Mar	Engineering and research services	42,905.40
Brazil	Irmaos Pilot Ltda	Management and admin services	30,550.24
Brazil	J2 Comercio De Utilidades E Distrib	Editorial, design, graphic services	47,148.52
Brazil	J2 Comercio De Utilidades E Distrib	Travel, food and lodging	41,618.57
Brazil	Jb Propaganda E Marketing	Management and admin services	119,748.24
Brazil	John Snow Do Brasil Consultoria Ltd	Politics and civic affairs services	76,471.13
Brazil	Makara Servicos Educativos E Cultur	Management and admin services	36,813.77
Brazil	Missao Cantinho Do Ceu Aracaju/Se	Politics and civic affairs services	110,810.14
Brazil	Move Avaliacao E Estrategia Em Dese	Politics and civic affairs services	39,312.04
Brazil	Mysa Empreendimentos E Construcoes	Travel, food and lodging	62,931.08
Brazil	Neotech Solucoes Integradas Ltda -	Engineering and research services	38,945.48
Brazil	Novo Horizonte Jacarepagua Importac	Management and admin services	45,146.05
Brazil	Paradigma Solucoes Em Gestao Ambien	Environmental services	138,188.86
Brazil	Posto De Puericultura Suzanne Jacob	Politics and civic affairs services	124,619.23
Brazil	Quanta Consultoria, Projetos E Edit	Management and admin services	121,605.02
Brazil	Renaissance Do Brasil Hotelaria Ltd	Travel, food and lodging	69,837.52
Brazil	Rs Paradesporto	Politics and civic affairs services	124,619.23
Brazil	Schneider Electric It Brasil Indust	Building and maintenance services	33,304.01
Brazil	Sefe - Sistema Educacional Familia	Education and training services	94,097.52
Brazil	Sorri Brasil	Politics and civic affairs services	70,012.31
Brazil	Sos Movel Tres R Ltda.	Building and maintenance services	568,354.10
Brazil	Star Locacao De Servicoes Gerais Lt	Building and maintenance services	102,314.91
Brazil	Talk Comunicacao Interativa Ltda	Management and admin services	119,152.33
Brazil	Universidade Federal De Juiz De For	Management and admin services	42,673.78
Brazil	Visao Administracao E Construcao Lt	Industrial cleaning services	125,229.27
Burkina Faso	SOPATEL SILMANDE HÔTEL	Travel, food and lodging	43,672.47
Cambodia	ANGKOR ERA HOTEL	Travel, food and lodging	80,225.00
Cameroon	CAMEROON TELECOMMUNICATIONS	Engineering and research services	30,651.76
Cameroon	Ets OZONE	Education and training services	42,915.01
Cameroon	G4S Security Services Cameroon Plc	Public order and security services	30,732.84
Cameroon	INFOGENIE TECHNOLOGIES SARL	Electrical systems components	4,640.79
Cameroon	INFOGENIE TECHNOLOGIES SARL	Industrial manufacturing machinery	8,979.94
Cameroon	INFOGENIE TECHNOLOGIES SARL	IT and communications equipment	25,594.00
Cameroon	INFOGENIE TECHNOLOGIES SARL	Tools and general machinery	232.04
Cameroon	SOCIETE DES ETABLISSEMENTS MONKAM	Education and training services	29,924.37
Cameroon	SOCIETE DES ETABLISSEMENTS MONKAM	Management and admin services	20,194.52
Cameroon	TECHNO PLUS INFORMATIQUE	Electrical systems components	16,683.65
Cameroon	TECHNO PLUS INFORMATIQUE	IT and communications equipment	150,732.99
Cameroon	TECHNO PLUS INFORMATIQUE	Office equipment	19,723.38
Canada	A111 Power of Conference Service	Travel, food and lodging	87,525.00
Canada	AMARC ASSOCIATION MONDIALE DES	Management and admin services	35,000.00
Canada	C2D Services Inc	Engineering and research services	490,100.00
Canada	Canadian Leaders In International	Management and admin services	118,923.35
Canada	CIDE Inc.	Education and training services	441,950.00
Canada	Curriculum Services Canada/Service	Education and training services	68,500.00
Canada	Diners Club International	Transportation, storage, mail services	98,612.07
Canada	FFUNCTION	Engineering and research services	46,996.20
Canada	GEOMETRY GLOBAL	Management and admin services	60,000.00
Canada	InCycle Software	Engineering and research services	47,001.00
Canada	MINISTERE DES RELATIONS INTERNATIO	Politics and civic affairs services	30,872.00
Canada	UDM (Rent & Other)	Management and admin services	155,732.01
Canada	UNIVERSALIA MANAGEMENT GROUP LIMITE	Management and admin services	40,000.00
Canada	Vurtur Communications	Engineering and research services	49,961.98
Canada	Yu Centrik	Engineering and research services	37,547.53
Chad	ADSEC (Association pour le développ	Education and training services	44,884.07
Chad	AL FIRDOS	Education and training services	32,060.06
Chad	Alpha-Vie Alpha-Vie (Association po	Education and training services	42,746.73
Chad	AVRD (Association des volontaires	Education and training services	45,311.54
Chad	BELACD Caritas (Bureau d'études et	Education and training services Education and training services	49,586.21
Chad	Bureau d'Etudes et de Liaison	Education and training services Education and training services	49,970.93
Chad	COMMISSION NATIONALE TCHADIENNE	Education and training services Education and training services	235,167.41
Chad Chad	FAPLG Dangléat (Fédération des ass.	Education and training services	33,214.21 33,214.21
Chad	FAPLG Guerguiko (Fédération des	Education and training services	
	FAPLG Kenga (Fédération des Associa	Education and training services	47,448.87
Chad	FAPLG Migami (Fédération des Associ	Education and training services	47,448.87
Chad	GICAO: Groupement ITI-HAD	Education and training services	38,044.60
Chad	Grande Imprimerie du Tchad	Editorial, design, graphic services	244,230.90
Chad	Groupement Agro-Sylvo-pastoral de L	Education and training services	32,060.06
Chad	Groupement Union PEE-MBANG de Pala	Education and training services	42,746.73
Chad	LE FOYO COMMERCE GENERAL	Office equipment	39,750.69
Chad	MILLICOM TCHAD S.A.	Engineering and research services	75,055.17



Location of supplier UNESCO continued	Supplier name	Category description	PO value (USD)
Chad	ONFDT (Organisation nationale des	Education and training services	49,970.93
Chad	Organisation non gouvernementale	Education and training services	34,411.12
Chad	Union des Groupements de Rigaza	Education and training services	49,158.74
Chile	ACENTO EN LA CE SPA	Management and admin services	31,911.00
Chile	ASESORÍA, CONSULTORÍA E INVERSIÓN	Editorial, design, graphic services	31,613.78
Chile	ASESORÍA, CONSULTORÍA E INVERSIÓN	Management and admin services	39,668.98
Chile	ATTON VITACURA SPA	Travel, food and lodging	68,821.47
Chile	Ciclos Capacitación y Consultores	Education and training services	39,074.00
Chile	ClioDinamica Asesorías	Education and training services	38,854.13
Chile	EDUCACIÓN DESARROLLO DE EMPRESAS	Management and admin services	47,169.80
Chile	Estudios y Consultorías FOCUS	Education and training services	42,586.46
Chile	FUNDACION CHILE	Education and training services	138,870.80
Chile	Fundación de Desarrollo Educacional	Education and training services	122,336.63
Chile	Fundación Mis Talentos	Education and training services	40,888.88
Chile	Gestacción Consultores S.A.	Education and training services	51,127.82
Chile	GUERNICA Consultores S.A.	Education and training services	99,865.02
Chile	HATCH INGENIEROS Y CONSULTORES LTDA	Mining, oil and gas services	71,223.00
Chile	Imactiva SpA	Education and training services	98,006.97
Chile	Muñoz Del Campo Limitada	Editorial, design, graphic services	22,532.39
Chile	Muñoz Del Campo Limitada	Education and training services	8,450.70
Chile	P. Universidad Católica de	Education and training services	100,778.93
Chile	Pont. Universidad Católica de Valpa	Education and training services	48,861.91
Chile	PONTIFICIA UNIVERSIDAD CATOLICA	Education and training services	94,598.60
Chile	PPI CHILE SEGURIDAD LTDA.	Public order and security services	78,102.51
Chile	PUC PONTIFICIA UNIVERSIDAD	Education and training services	62,980.04
Chile	Servicios y Productos Educativos Cr	Education and training services	37,037.04
Chile Chile	Sociedad Análisis Redes Sociales Ch Turismo Costanera Limitada	Management and admin services	47,169.80
		Transportation, storage, mail services	101,955.21
Chile Chile	Universidad Central de Chile Universidad de Chile	Education and training services Management and admin services	60,898.22 139,332.37
Chile	UNIVERSIDAD DE CHILE	Education and training services	104,852.53
Chile	UNIVERSIDAD DIEGO PORTALES	Education and training services Education and training services	44,576.52
Chile	UNIVERSIDAD DIEGO PORTALES	Politics and civic affairs services	40,000.00
Chile	Universidad Metropolitana de Cienci	Education and training services	43,948.24
China	Acasus Limited	Education and training services	99,000.00
China	Beijing DSH Auto Co., Ltd	Motor vehicles and parts	33,503.17
China	Beijing Housing Service	Management and admin services	180,422.00
China	Beijing Meiya International Air Ser	Transportation, storage, mail services	58,022.13
China	Beijing Taihejijia Furniture Co.Ltd	Building and maintenance services	45,416.36
Colombia	Inst Investigaciones del Pacifico	Environmental services	40,000.00
Colombia	INVERSIONES TURISTICAS	Travel, food and lodging	44,837.00
Congo	Réseau National des Radios Locales	Education and training services	43,580.00
Costa Rica	ILEJI SA	Management and admin services	31,500.00
Côte d'Ivoire	ORANGE COTE D'IVOIRE	Engineering and research services	31,150.09
Croatia	CinemaNext d.o.o.	Domestic appliances and electronics	85,006.85
Curação	Curacao National Commission	Education and training services	30,480.00
Curação	Curacao National Commission	Politics and civic affairs services	9,420.00
Czechia	GEMA ART GROUP a.s.	Politics and civic affairs services	1,429,872.56
Czechia	MILAN HAVLIN - PRESTO	Editorial, design, graphic services	135,845.00
Democratic Republic of the Congo	CARITAS CONGO ASBL	Education and training services	40,000.00
Democratic Republic of the Congo	CHILDREN'S VOICE	Education and training services	30,000.00
Democratic Republic of the Congo	COMPUTER NETWORK CORPORATION	Engineering and research services	33,493.00
Democratic Republic of the Congo	ETS COMPUTECH	Electrical systems components	3,300.00
Democratic Republic of the Congo	ETS COMPUTECH	IT and communications equipment	31,851.00
Democratic Republic of the Congo	ETS COMPUTECH	Security and safety equipment	3,540.00
Democratic Republic of the Congo	ETS COMPUTECH	Transportation, storage, mail services	1,000.00
Democratic Republic of the Congo	GROUPE CORELEC	Industrial manufacturing machinery	37,050.32
Democratic Republic of the Congo	GROUPE CORELEC	Material handling machinery	1,271.60
Democratic Republic of the Congo	GROUPE CORELEC	Mining and well drilling equipment	962.00
Democratic Republic of the Congo	GROUPE CORELEC	Tools and general machinery	13,931.10
Democratic Republic of the Congo	NEW GLOBAL SYSTEME SUPPORT	Distribution equipment	1,400.00
Democratic Republic of the Congo	NEW GLOBAL SYSTEME SUPPORT	Electrical systems components	286.00
Democratic Republic of the Congo	NEW GLOBAL SYSTEME SUPPORT	Manufacturing components	281.00
Democratic Republic of the Congo	NEW GLOBAL SYSTEME SUPPORT	Security and safety equipment	40.00
Democratic Republic of the Congo	NEW GLOBAL SYSTEME SUPPORT	Structures, construction components	63,629.65
Democratic Republic of the Congo	RADIOCOM	IT and communications equipment	37,123.00
Democratic Republic of the Congo	UNITED STATES CONTRACTING AND TRADE	Building and maintenance services	2,050.00
Democratic Republic of the Congo	UNITED STATES CONTRACTING AND TRADE	Distribution equipment	2,300.00
Democratic Republic of the Congo	UNITED STATES CONTRACTING AND TRADE	Domestic appliances and electronics	3,600.00
Democratic Republic of the Congo	UNITED STATES CONTRACTING AND TRADE	Electrical systems components	2,430.00
Democratic Republic of the Congo	UNITED STATES CONTRACTING AND TRADE	Financial and insurance services	1,800.00
Democratic Republic of the Congo	UNITED STATES CONTRACTING AND TRADE	IT and communications equipment	15,720.00
Democratic Republic of the Congo	UNITED STATES CONTRACTING AND TRADE	Power generation machinery	450.00
Democratic Republic of the Congo	UNITED STATES CONTRACTING AND TRADE	Printing, photo and AV equipment	32,700.00
Democratic Republic of the Congo	UNITED STATES CONTRACTING AND TRADE	Tools and general machinery	120.00
Democratic Republic of the Congo	UNITED STATES CONTRACTING AND TRADE	Transportation, storage, mail services	3,100.00
Denmark	DANIMEX COMMUNICATION LTD	IT and communications equipment	35,570.51
Denmark Denmark	DANIMEX COMMUNICATION LTD	Transportation, storage, mail services	1,100.00
Denmark	DANOFFICE	Apparel, luggage and personal care	1,419.00
Denmark	DANOFFICE	Education and training services	50.00
Denmark Denmark	DANOFFICE	Electrical systems components	12,192.00
Denmark Denmark	DANOFFICE	IT and communications equipment	288,071.93
Denmark Denmark	DANOFFICE UNIVERSITY OF COPENHAGEN	Transportation, storage, mail services	5,164.00
Dominark	UNIVERSITE OF COPENHAGEN	Management and admin services	83,500.00



Location of supplier UNESCO continued	Supplier name	Category description	PO value (USD)
Djibouti	WORLD HEALTH ORGANIZATION	Management and admin services	31,024.00
Ecuador	SECURITAS	Public order and security services	38,223.96
Ecuador	THE FOUNDATION FOR THE REFUGEE	Education and training services	79,000.00
Egypt	ADVANCED BIOCHEMICAL COMPANY ABCO	Engineering and research services	35,923.42
Egypt	International Conference Services	Education and training services	16,038.00
Egypt	International Conference Services	Management and admin services	22,333.99
Egypt	L'universite Francaise d'Egypte	Education and training services	34,298.60
Egypt	L'universite Francaise d'Egypte	Politics and civic affairs services	14,699.40
Egypt	MONTE CARLO TOURS (MCT)	Management and admin services	35,584.00
Egypt	Rotation interiors	Furniture	60,063.05
Egypt	Rotation interiors	Structures, construction components	12,270.63
Egypt	Scientific Medical Agency	Furniture	52,409.92
El Salvador	KINO GLAZ S.A DE C.V.	Editorial, design, graphic services	48,000.00
Ethiopia	JUPITER TRADING	Domestic appliances and electronics	1,049.00
Ethiopia	JUPITER TRADING	IT and communications equipment	41,256.82
Ethiopia	JUPITER TRADING	Office equipment	3,904.19
Ethiopia	JUPITER TRADING	Printing, photo and AV equipment	2,728.00
Ethiopia	UNECA	Management and admin services	102,021.53
Finland	SCANDIC HOTELS OY	Travel, food and lodging	31,746.23
France	ACCESS IT COMPANY	Engineering and research services	38,118.53
France	Activ Browser Technology	Engineering and research services	42,229.66
France	AGC Portage Salarial ALTETIA	Education and training services	30,150.00
France France	ALTIA ENVIRONNEMENT	Public sector related services Industrial cleaning services	31,271.89 147,152.54
		· ·	
France France	APX Intégration Association Radio Rozana	Engineering and research services Education and training services	31,296.17 36,608.90
France	Association Radio Rozana Atlantique Traduction SARL	Education and training services Editorial, design, graphic services	35,681.82
France	CABINET ALAIN JOUENNE	Engineering and research services	35,081.82
France	CALQ ARCHITECTURE	Engineering and research services	481,781.91
France	CALQ ARCHITECTURE CANON FRANCE	Management and admin services	139,447.64
France	CESA	Engineering and research services	579,357.36
France	CFI Canal France International	Education and training services	312,634.23
France	CHANTAL PULE TRADUCTIONS FRANCE	Editorial, design, graphic services	66,592.80
France	Cornerstone OnDemand Ltd	Education and training services	32,537.45
France	Cornerstone OnDemand Ltd	IT and communications equipment	154,660.53
France	Cour des Comptes	Financial and insurance services	351,479.00
France	CPCU	Public sector related services	1,380,897.58
France	CTIP CONSEIL	Engineering and research services	30,655.92
France	CULTURE D'OBJET	Furniture	249,433.03
France	DAREWIN S.A.R.L	Editorial, design, graphic services	20,487.74
France	DAREWIN S.A.R.L	Farming, fishing, forestry services	24,663.76
France	DELL COMPUTER S.A.	IT and communications equipment	80,346.01
France	Derichebourg Energie	Building and maintenance services	880,674.25
France	Derichebourg Energie	Distribution equipment	350,062.54
France	DHL INTERNATIONAL EXPRESS	Transportation, storage, mail services	315,301.65
France	EAU DE PARIS EPIC	Public sector related services	120,828.54
France	ECEDI	Engineering and research services	32,107.19
France	ECONOCOM PRODUCTS ET SOLUTIONS	IT and communications equipment	30,777.71
France	ECOS SYSTEMS	Building and maintenance services	2,243.96
France	ECOS SYSTEMS	Published products	264.10
France	ECOS SYSTEMS	Security and safety equipment	28,483.90
France	ECOS SYSTEMS	Transportation, storage, mail services	1,150.75
France	EDF	Public sector related services	1,150,747.99
France	ELECTRICITE DE FRANCE	Public sector related services	44,784.71
France	ENGIE (Gaz de France)	Public sector related services	32,834.14
France	ETAIR IDF	Building and maintenance services	66,976.66
France	EURL Clémence Farrell	Editorial, design, graphic services	28,388.96
France	EURL Clémence Farrell	Management and admin services	12,658.23
France	FIGUERAS FRANCE	Furniture	318,458.47
France	FRANCE-LANORD & BICHATON	Building and maintenance services	1,309,658.40
France	FRANCE CLAIRE	Industrial cleaning services	74,586.60
France	FRANCOIS CHATILLON ARCHITECTE	Building and maintenance services	148,526.49
France	GRAS SAVOYE	Financial and insurance services	123,852.46
France	GYROHSR HDTS Hifth Technologies Detec System	Management and admin services	49,980.00
France	HDTS Hifh Technologies Detec System HONEYWELL SA	Security and safety equipment	45,487.32 67,769.84
France	Iconem	Building and maintenance services Education and training services	99,714.00
France France	Iconem	Politics and civic affairs services	99,714.00 87,435.06
France	Internet Memory Research	Public sector related services	32,968.92
France	ISO TOP ETANCHEITE	Industrial manufacturing services	37,173.20
France	KNOLL INTERNATIONAL	Furniture	689,044.40
France	LA POSTE - PARIS SUD OUEST	Transportation, storage, mail services	89,071.35
France	Le Zebu Francophone	Editorial, design, graphic services	20,960.00
France	Le Zebu Francophone	Editorial, design, graphic services Education and training services	17,040.00
France	LEMAISTRE ARIELLE	Engineering and research services	34,782.72
France	MERCER CONSULTING	Financial and insurance services	35,435.21
France	OCE FINANCE	Management and admin services	125,956.28
France	Office International de l'Eau	Education and training services	149,850.00
France	OPTEOR IMMOTIC	Building and maintenance services	38,461.83
France	Oracle	IT and communications equipment	55,666.00
France	ORANGE	Public sector related services	296,358.76
France	ORENOQUE SARL	Building and maintenance services	9,139.24
France	ORENOQUE SARL	Engineering and research services	82,253.19
France	OSILOG	Editorial, design, graphic services	224,044.50



Location of supplier UNESCO continued	Supplier name	Category description	PO value (USD)
France	OSILOG	Management and admin services	65,574.00
France	OTIS	Building and maintenance services	73,454.64
France	Pierron Asco & Celda	Financial and insurance services	1,095.88
France	Pierron Asco & Celda	Musical instruments and arts and crafts	68,885.35
France	Pierron Asco & Celda	Transportation, storage, mail services	8,481.63
France	PILOTYS	Engineering and research services	51,849.16
France	PINSON PAYSAGE	Farming, fishing, forestry services	67,778.16
France	RECTO VERSO	Editorial, design, graphic services	49,177.19
France	Reseaux des Savoirs Conseil	Politics and civic affairs services	38,354.00
France	SAMSIC 1	Industrial cleaning services	954,129.12
France	SAP FRANCE S.A.	Engineering and research services	313,472.20
France	SAS SECURITE CONSULTANTS	Building and maintenance services	33,408.75
France	SAS SECURITE CONSULTANTS	Security and safety equipment	100,226.25
France	SCC	IT and communications equipment	247,617.51
France	SEGA	Distribution equipment	46,133.49
France	SETELEC	Engineering and research services	28,749.56
France	SETELEC	Management and admin services	6,112.26
France	SFR Business Team	Public sector related services	134,078.40
France	SOFRECO	Education and training services	373,806.00
France	SOS MURS RIDEAUX	Building and maintenance services	66,353.70
France	SPIE COMMUNICATIONS	Public sector related services	41,896.52
France	STEM PROPRETE	Industrial cleaning services	1,242,658.68
France	SUDAC AIR SERVICES	Building and maintenance services	39,125.48
France	Tosca consultants	Public sector related services	32,566.24
France	TTI TRANSPORT TERTIAIRE INDUSTRIE	Electrical systems components	39,710.25
France	VERIZON France	Engineering and research services	67,664.04
France	VIDELIO-IEC	Domestic appliances and electronics	1,191,049.58
France	XEROX FINANCIAL SERVICES	Editorial, design, graphic services	75,877.50
France	XEROX FINANCIAL SERVICES	Management and admin services	120,203.09
Gabon	INFRACOM	Engineering and research services	132,917.37
Gabon	Spécialiste du Bois et des Travaux	Furniture	37,653.03
Gabon	Spécialiste du Bois et des Travaux	Industrial manufacturing services	3,118.80
Gabon	TRANSFORM SA	Transportation, storage, mail services	33,065.02
Gabon	TRANSPORT MARITIME & TRANSIT SARL	Transportation, storage, mail services	38,867.04
Germany	BRR Bildhaueratelier Rest. & Rek	Management and admin services	40,469.00
Germany	EOMAP GmbH & Co.KG	Farming, fishing, forestry services	32,796.32
Germany	Firma Kuborgh GmbH	Engineering and research services	35,985.79
Germany	ICSSPE/CIEPSS	Politics and civic affairs services	95,051.77
Germany	LUCAS NUELLE GMBH	Musical instruments and arts and crafts	140,041.10
Germany	LUCAS NUELLE GMBH	Transportation, storage, mail services	12,883.24
Germany	Lufthansa AirPlus Servicekarten	Transportation, storage, mail services	52,946.63
Germany	Mathesis GmbH	Engineering and research services	97,959.46
Germany	PARTICIP GmbH	Management and admin services	86,295.55
Germany	Springer Customer Service Center	Published products	140,678.17
Germany	UNITED NATIONS VOLUNTEERS	Building and maintenance services	82,684.00
Germany	Universität Hamburg	Management and admin services	194,500.00
Ghana	ELECTRICITY COMPANY OF GHANA	Public sector related services	32,685.71
Gibraltar	TOYOTA GIBRALTAR STOCKHOLDINGS LTD	Motor vehicles and parts	28,168.79
Gibraltar	TOYOTA GIBRALTAR STOCKHOLDINGS LTD	Transportation, storage, mail services	2,023.51
Guatemala	GRUPO PORTALIS, S.A.	Management and admin services	30,168.00
Haiti	Coalition Haitienne des Volontaires	Politics and civic affairs services	99,237.93
Haiti	Institut Haïtien de Formation en Sc	Education and training services	78,318.75
Hungary	PIXEL PERFECT GAMES KFT	Engineering and research services	55,300.00
India	Caddie Hotels Pvt. Ltd.	Travel, food and lodging	35,295.60
India	G4S Secure Solutions (India) Pvt. L	Public order and security services	61,551.27
India	PRAVAH	Education and training services	47,981.64
India	SPAZZIO PROJECTS AND INTERIORS PVT	Building and maintenance services	41,257.79
Indonesia	CV. PUDAK SCIENTIFIC	Laboratory and testing equipment	14,474.83
Indonesia	CV. PUDAK SCIENTIFIC	Medical equipment	13,295.15
Indonesia	CV. PUDAK SCIENTIFIC	Power generation machinery	736.51
Indonesia	CV. PUDAK SCIENTIFIC	Tools and general machinery	3,720.53
Indonesia	DHI Water & Environment	Environmental services	72,572.02
Indonesia	DISABILITY ACTION COUNCIL	Politics and civic affairs services	30,000.00
Indonesia	G4S SECURITY SERVICES, PT	Public order and security services	42,733.89
Indonesia	PATPKP UNIVERSITAS ANDALAS	Politics and civic affairs services	32,654.69
Indonesia	PUTRI BALI HOTEL	Travel, food and lodging	53,714.93
Iraq	Aik Computers	Electrical systems components	3,500.00
Iraq	Aik Computers	Electronic components	400.00
Iraq	Aik Computers	IT and communications equipment	72,180.00
Iraq	Aik Computers	Office equipment	3,430.00
Iraq	Aik Computers	Printing, photo and AV equipment	18,000.00
Iraq	AL MADEENA AL MODAWARA FOR GENERAL	Domestic appliances and electronics	1,400.00
Iraq	AL MADEENA AL MODAWARA FOR GENERAL	Material handling machinery	2,350.00
Iraq	AL MADEENA AL MODAWARA FOR GENERAL	Power generation machinery	80,675.00
Iraq	AL MADEENA AL MODAWARA FOR GENERAL	Security and safety equipment	300.00
Iraq	Bali Company	Building and maintenance services	36,360.00
Iraq	BARZA SECURITY	Public order and security services	64,000.00
Iraq	BUSIRYAN COMPANY	Building and maintenance services	122,000.00
Iraq	Dara Printing Company	Paper materials and products	42,750.00
Iraq	JALENAR AL IRAQ COMPANY	IT and communications equipment	75,414.00
Iraq	JALENAR AL IRAQ COMPANY	Office equipment	32,252.00
Iraq	JALENAR AL IRAQ COMPANY	Printing, photo and AV equipment	2,500.00
Iraq	kardo line company	Building and maintenance services	48,900.00
Iraq	Morek Company	Building and maintenance services	48,800.00
		-	,



Location of supplier UNESCO continued	Supplier name	Category description	PO value (USD)
Iraq	PAYAM KAMAL ABDULKARIM	Management and admin services	32,083.34
Iraq	Rabit al- ardh for internet service	Engineering and research services	49,940.00
Iraq	SADAF COMPANY	Furniture	88,648.00
Iraq	SADAF COMPANY	Paper materials and products	550.00
Iraq	SADAF COMPANY	Structures, construction components	17,970.00
Iraq	UNDP IRAQ	Travel, food and lodging	57,040.00
Ireland	MICROSOFT IRELAND OPERATIONS	Engineering and research services	148,338.32
Israel	Collot Ba Negev	Politics and civic affairs services	33,600.00
Italy	Azienda Territoriale per l'Edilizia	Management and admin services	63,301.10
Italy	BCD Progetti Srl	Politics and civic affairs services	91,515.00
Italy	BV Assicurazioni & Servizi Sas	Financial and insurance services	151,484.12
Italy	C.T.S.S.R.L	Building and maintenance services	3,000.00
Italy	C.T.S.S.R.L	Chemicals	268.50
Italy	C.T.S.S.R.L	Cleaning equipment	560.62
Italy	C.T.S.S.R.L	Distribution equipment	3,076.71
Italy	C.T.S.S.R.L	Electrical systems components	968.24
Italy	C.T.S.S.R.L	Furniture	58,815.47
Italy	C.T.S.S.R.L	Industrial manufacturing machinery	7,013.21
Italy	C.T.S.S.R.L	Laboratory and testing equipment	31,207.52
Italy	C.T.S.S.R.L	Manufacturing components	657.00
Italy	C.T.S.S.R.L	Medical equipment	453.73
Italy	C.T.S.S.R.L	Mineral and textile materials	891.80
Italy	C.T.S.S.R.L	Musical instruments and arts and crafts	1,034.91
Italy	C.T.S.S.R.L	Office equipment	2,735.30
Italy	C.T.S.S.R.L	Paper materials and products	2,735.30
Italy	Capgemini Italia S.p.A.	Engineering and research services	167,598.00
Italy	Carlson Wagonlit Italia S.r.l.	Travel, food and lodging	49,944.60
Italy	CARLSON WAGONLIT ITALIA SRL	Financial and insurance services	4.54
Italy	CARLSON WAGONLIT ITALIA SRL	Transportation, storage, mail services	93.104.31
Italy	CARLSON WAGONLIT ITALIA SRL Consortium GARR	Engineering and research services	38,251.50
-		0 0	
Italy	Consozio Interuniversitario	Healthcare services	30,000.00
Italy	Euro & Promos FM Soc. Coop. p.a.	Industrial cleaning services	189,741.42
Italy	Fabrica Immobiliare SGR SpA	Management and admin services	325,818.60
Italy	Gala S.p.A.	Public sector related services	382,018.40
Italy	International Institute of Humanita	Editorial, design, graphic services	32,000.00
Italy	Laboratorio per l'Immaginario Scien	Management and admin services	34,770.04
Italy	MOSAICO SRL	Building and maintenance services	68,247.33
Italy	OPEN SERVICE SRL	Industrial cleaning services	34,545.43
Italy	Pulitecnica Friulana S.r.l.	Industrial cleaning services	231,910.08
Italy	Risviel R.S.L	Engineering and research services	31,000.00
Italy	SINCROTRONE TRIESTE S.C.P.A.	Building and maintenance services	79,617.75
Italy	SISSA	Healthcare services	63,041.41
Italy	Telecom Italia S.p.A.	Public sector related services	33,639.55
Jamaica	JAMAICA NATIONAL COMMISSION	Building and maintenance services	42,000.00
Japan	TOYOTA MOTOR CORPORATION	Motor vehicles and parts	38,300.80
Japan	TOYOTA MOTOR CORPORATION	Transportation, storage, mail services	2,538.72
Japan	WASEDA UNIVERSITY	Politics and civic affairs services	327,302.74
Jordan	Al Quds, Education, Training	Education and training services	700,000.00
Jordan	Al Tahadi Travel & Tourism	Travel, food and lodging	36,145.30
Jordan	ALINJAZ LELKHADAMAT	Politics and civic affairs services	149,018.00
Jordan	AMMAN ARAB UNIVERSITY	Engineering and research services	41,300.00
Jordan	BCI LIL ITISALAT WA AL TECHNOLOGIA	Domestic appliances and electronics	299,751.00
Jordan	BCI LIL ITISALAT WA AL TECHNOLOGIA	IT and communications equipment	3,515.00
Jordan	BCI LIL ITISALAT WA AL TECHNOLOGIA	Transportation, storage, mail services	2,600.00
Jordan	CELL ELECTRONIC SYSTEMS	Land, building and structures	47,132.77
Jordan	Eclipse Publishing & Distribution C	Published products	45,053.73
Jordan	Eclipse Publishing & Distribution C	Transportation, storage, mail services	4,941.06
Jordan	InterContinental Jordan Hotel	Travel, food and lodging	41,346.09
Jordan	JORDAN NATIONAL COMMISSION	Education and training services	58,672.31
Jordan	Middle East Technology (MidTech)	IT and communications equipment	66,000.00
Jordan	Nama'a for Development Consulting C	Management and admin services	49,723.50
Jordan	Petra National Trust	Education and training services	34,607.35
Jordan	Plaza Holidays for travel and Touri	Travel, food and lodging	47,457.63
Jordan	Tammey for human development	Politics and civic affairs services	36,640.00
Jordan	Tropical Desert Trips	Education and training services	7,718.93
Jordan	Tropical Desert Trips	Environmental services	38,081.92
Kazakhstan	ALMATY SCHOOL OF ART	Politics and civic affairs services	38,206.00
Kazakhstan	K2 Communications	Education and training services	70,074.00
Kazakhstan	LTD Archaeological Expertise	Politics and civic affairs services	45,000.00
Kenya	ACEPIS LIMITED	Editorial, design, graphic services	42,535.07
Kenya	BCD TRAVEL	Transportation, storage, mail services	42,946.08
Kenya	LAKE NAIVASHA SIMBA LODGE	Management and admin services	39,100.69
Kenya	Safari Park Hotel & Casino	Management and admin services	50,526.00
Kenya	University of Kabianga	Healthcare services	30,000.00
•	UNON UNITED NATIONS OFFICE AT NAIRO		188,074.00
Kenya Kenya		Management and admin services Public sector related services	6,628.00
Kenya	UNON UNITED NATIONS OFFICE AT NAIRO		
Kenya Kuwait	WARRIOR SECURITY LIMITED	Public order and security services	37,500.00
Kuwait	UNAMI UNITED NATIONS ASSISTANCE	Public order and security services	92,746.00
Kyrgyzstan	Kyrgyz State University n.a. I. Ara	Education and training services	29,806.00
Kyrgyzstan	Kyrgyz State University n.a. I. Ara	Management and admin services	5,232.00
Lao People's Democratic Republic	NON-FORMAL EDUCATION DEPARTMENT	Education and training services	41,240.00
Lebanon	A.F.K CONCEPT LTD	Power generation machinery	32,000.00
Lebanon	Advanced Technology Solutions SAL	Office equipment	46,200.00
Lebanon	Al Majmoua Al loubnaniya Lil Ouloum	Education and training services	147,800.24



Location of supplier UNESCO continued	Supplier name	Category description	PO value (USD)
Lebanon	AMPHIPOLE SAL	Editorial, design, graphic services	34.980.00
Lebanon	ARAB OPEN UNIVERSITY	Education and training services	93,550.20
Lebanon	FAIRCO International SARL	Musical instruments and arts and crafts	113,271.22
Lebanon	GROUP 4 SECURITY SERVICES LEBANON S	Public order and security services	84,000.00
Lebanon	Gulf Centre for Human Rights (GCHR)	Education and training services	31,745.00
Lebanon	HAIGAZIAN UNIVERSITY	Education and training services	147,688.94
Lebanon	Lajnat Riayat Sandouk Thanawiyat	Education and training services	112,070.02
Lebanon	LEBANON NAT. COM. FOR UNESCO	Politics and civic affairs services	48,400.00
Lebanon	Midware Data Systems s.a.l.	IT and communications equipment	84,600.00
Lebanon	STE COMPUWORLD S.A.R.L.	IT and communications equipment	37,020.55
Lebanon	Universant Technology corporation	Engineering and research services	99,140.00
Liberia	D&G OFFICE DEPOT	Electrical systems components	25,000.00
Liberia	D&G OFFICE DEPOT	IT and communications equipment	74,117.00
Liberia	D&G OFFICE DEPOT	Office equipment	2,552.00
Liberia	D&G OFFICE DEPOT	Paper materials and products	2,800.00
Liberia	D&G OFFICE DEPOT	Printing, photo and AV equipment	5,075.00
Liberia	D&G OFFICE DEPOT	Transportation, storage, mail services	21,875.00
Libya	White cloud Contracting public shar	Politics and civic affairs services	38,850.00
Luxembourg	IMPRIMERIE CENTRALE	Editorial, design, graphic services	278,331.42
Madagascar	ENTREPRISE RALS	Electrical systems components	1,020.91
Madagascar	ENTREPRISE RALS	Farming, fishing equipment	4,492.01
Madagascar	ENTREPRISE RALS	Industrial manufacturing machinery	25,905.99
Madagascar	ENTREPRISE RALS	IT and communications equipment	9,430.97
Madagascar	ENTREPRISE RALS	Laboratory and testing equipment	71.90
Madagascar	ENTREPRISE RALS	Musical instruments and arts and crafts	1,189.45
Madagascar	ENTREPRISE RALS	Office equipment	98.04
Madagascar	ENTREPRISE RALS	Power generation machinery	622.51
Madagascar	ENTREPRISE RALS	Tools and general machinery	8,314.84
Malawi	Computer Connections Limited	IT and communications equipment	44,048.66
Malawi	Toyota Malawi Limited	Motor vehicles and parts	45,800.00
Malaysia	Universiti Kebangsaan Malaysia	Management and admin services	35,433.00
Mali	AGENCE AUDEX SARL	Politics and civic affairs services	38,493.82
Mali	Association Consolidation Paix Deve	Education and training services	59,996.79
Mali	CNR ENF Centre National des Ressour	Education and training services	45,042.65
Mali	DNPC DIRECTION NATIONALE DU	Building and maintenance services	52,911.00
Mali	DNPC DIRECTION NATIONALE DU	Engineering and research services	47,600.00
Mali	Mission Culturelle de Tombouctou	Politics and civic affairs services	36,543.00
Mauritius	UNDP UNITED NATIONS DEVELOPMENT	Education and training services	32,688.00
Mauritius	UNDP UNITED NATIONS DEVELOPMENT	Transportation, storage, mail services	11,964.00
Mexico	Hoteles y Villas Posadas S.A. de C.	Travel, food and lodging	113,931.41
Mexico	OFFSET REBOSAN SA DE CV	Editorial, design, graphic services	34,975.76
Mongolia	Center of Cultural Heritage	Politics and civic affairs services	33,000.00
Mongolia	Dissemination center for Culture	Management and admin services	38,000.00
Mongolia Morocco	MONGOLIAN NATCOM FOR UNESCO STRADOM GARDIENNAGE	Politics and civic affairs services Public order and security services	30,000.00 107,529.62
Mozambique	SPI- Gestao e Investmentos, S.A.	Management and admin services	70,875.00
Myanmar	MYANMAR LITERACY RESOURCES CENTRE	Education and training services	49,954.00
Myanmar	UNDP THE UNITED NATIONS DEVELOPMENT	Management and admin services	33,657.81
Namibia	John Meinert Printing (Pty) Ltd	Editorial, design, graphic services	31,881.13
Namibia	Shinetech Technology	IT and communications equipment	33,057.49
Netherlands	Elsevier	Published products	298,387.11
Netherlands	MDF Training & Consultancy B.V.	Management and admin services	87,306.63
Netherlands	Ockham IPS	Management and admin services	59,420.00
Netherlands	Zimmerman & Zimmerman	Engineering and research services	56,618.97
New Zealand	Flinch Marketing Ltd	Management and admin services	67,205.00
Niger	COMMISSION NATIONALE NIGERIENNE	Management and admin services	34,953.49
Nigeria	Ade-Ola Agricultural Services	Farming, fishing, forestry services	30,950.88
Nigeria	Century information systems limited	Education and training services	31,695.72
Nigeria	TECHNO-SCIENCE LIMITED	Engineering and research services	32,652.87
Nigeria	UNDP Nigeria	Management and admin services	66,440.92
Nigeria	UNDP Nigeria	Public order and security services	40,763.39
Norway	TIND TECHNOLOGIES AS	Engineering and research services	62,050.00
Oman	Michael Jansen ACDC Oman	Education and training services	31,494.00
Pakistan	Aga Khan Foundation Pakistan	Education and training services	197,570.82
Pakistan	BAHAN BELI	Education and training services	68,062.73
Pakistan	CDPM Project Account University	Politics and civic affairs services	30,200.00
Pakistan	District Dev. Ass.Tharparkar (DDAT)	Education and training services	44,248.59
Pakistan	Gender and Empowerment Organization	Education and training services	33,387.81
Pakistan	National Integrated Development Ass	Education and training services	139,120.79
Pakistan	Plan International	Education and training services	288,928.50
Pakistan	SAIBAAN DEVELOPMENT ORGANIZATION	Education and training services	237,555.51
Pakistan	Society for Community Strengthening	Education and training services	147,589.65
Pakistan	UNDP UNITED NATIONS DEVELOPMENT	Management and admin services	36,296.27
Pakistan	Women Empowerment Organization	Education and training services	78,551.74
Peru	AC Publica SAC	Education and training services	129,000.00
Peru	Aire Comunicaciones S.A.C.	Management and admin services	51,147.56
Peru	ARKITECH BUILDING & DESIGN S.A.C	Management and admin services	42,168.93
Peru	ASOCIACION EDUCATIVA PARA EL	Education and training services	44,432.60
Peru	CEREBRUM EDICIONES S.A.C.	Education and training services	71,530.00
Peru	CEREBRUM S.A.C.	Education and training services	133,410.00
Peru	ECO DESIGN AND BUILDING S.A.C.	Engineering and research services	90,182.98
Peru	ENACCION S.A.C.	Education and training services	44,432.60
Peru	GRADE GRUPO DE ANALISIS PARA EL	Education and training services	95,106.00
Peru	GRÁFICA TÉCNICA S.R.L.	Editorial, design, graphic services	96,350.00



Location of supplier UNESCO continued	Supplier name	Category description	PO value (USD)
Peru	HOTELES SHERATON DEL PERU	Travel, food and lodging	36,963.07
Peru	INDUSTRIA CAMEL PERU	Education and training services	36,050.00
Peru	KABALLO DE FUEGO HD E.I.R.L.	Management and admin services	41,000.00
Peru	KAISEN SOLUCIONES EMPRESARIALES SAC	Editorial, design, graphic services	49,400.00
Peru	KLAKETA PRODUCCIONES E.I.R.L.	Education and training services	38,940.00
Peru	LEONMARCIAL ARQUITECTOS SAC	Engineering and research services	77,758.66
Peru	MANDRIL COMUNICACIÓN Y DISEÑO SAC.	Editorial, design, graphic services	47,500.00
Peru	ON MARKETING S.A.C	Education and training services	44,550.00
Peru	Pontificia Universidad Catolica del	Education and training services	3,828,381.81
Peru	SASE CONSULTORES S.A.C.	Education and training services	144,963.00
Peru	SERVICIOS GRAFICOS JMD S.R.L	Editorial, design, graphic services	83,400.00
Peru Peru	TAMASHIRO & RAMIREZ CONSULTORES SRL UNIVERSIDAD CATOLICA SEDES SAPIENTI	Education and training services Education and training services	46,765.00
Peru	Universidad de San Martín de Porres	Education and training services Education and training services	74,634.84 110,330.00
Peru	Universidad Peruana Cayetano	Education and training services Education and training services	1,356,576.00
Peru	UNIVERSIDAD SAN IGNACIO DE LOYOLA	Education and training services	334,043.60
Peru	VIDENZA CONSULTORES SAC	Education and training services	67,050.00
Philippines	DAVAO CITY HELP PHILIPPINES NETWORK	Farming, fishing, forestry services	40,000.00
Qatar	Ooredoo	Public sector related services	36,246.65
Qatar	Professional Security Services Co W	Public order and security services	31,639.68
Republic of Korea	Chungdahm Learning, Inc	Education and training services	149,280.00
Republic of Korea	IHES- INTERNATIONAL HYDROLOGIC	Engineering and research services	60,500.00
Republic of Moldova	Network of Youth Peer to Peer Educa	Education and training services	55,000.00
Russian Federation	"RUCARTA" LLC	Engineering and research services	33,386.25
Russian Federation	Institute Nizhny Novgorod State	Healthcare services	30,000.00
Samoa	BLUESKY SAMOA	Engineering and research services	30,994.61
Senegal	CENTRE DE RECHERCHE OCÉANOGRAPHIQUE	Engineering and research services	30,000.00
Senegal	DPRE DIRECTION DE LA	Education and training services	31,066.77
Senegal	NICKEL	Industrial cleaning services	33,788.76
Senegal	SENELEC	Public sector related services	43,234.57
Senegal	SONATEL	Engineering and research services	28,598.00
Senegal	SONATEL	Public sector related services	12,886.89
Senegal	UNICEF DAKAR	Education and training services	37,500.00
Senegal	UNICEF DAKAR VIGASSISTANCE	Transportation, storage, mail services	19,916.00
Senegal Senegal	VIGASSISTANCE VIVIALIZ SUARL	Public order and security services Engineering and research services	48,605.36 125,625.00
Singapore	MARSHALL CAVENDISH INSTITUTE PTE LT	Education and training services	30,000.00
Somalia	Ministry of Education	Management and admin services	30,630.00
Somalia	Ministry of Education, Culture	Politics and civic affairs services	53,200.00
Somalia	SAGAL JET Printing	Editorial, design, graphic services	31,852.80
Somalia	Somaliland National College of Educ	Education and training services	65,324.00
South Africa	EAH Executive Apartments & Hotels	Travel, food and lodging	31,240.41
South Africa	Foundation for Professional Develop	Education and training services	75,000.00
South Africa	Francois Odendaal Productions	Editorial, design, graphic services	40,986.67
South Africa	KPMG Services (Pty) Ltd	Management and admin services	180,000.00
South Sudan	AVSI ASSOCIAZIONE VOLONTARI	Education and training services	43,620.00
South Sudan	GREEN GARDEN HOTEL AND RESTAURANT	Travel, food and lodging	53,535.00
South Sudan	ROVASHA GENERAL SERVICES CO. L.T.D	IT and communications equipment	36,800.00
South Sudan	ROVASHA GENERAL SERVICES CO. L.T.D	Power generation machinery	10,960.00
South Sudan	ROVASHA GENERAL SERVICES CO. L.T.D	Published products	32,660.00
South Sudan	ZALA GENERAL TRADING	Building and maintenance services	30,000.00
South Sudan	ZALA GENERAL TRADING	Education and training services	8,900.00
Spain	BASQUE CENTRE FOR CLIMATE CHANGE	Environmental services	84,112.97
Spain	Casco Antiguo Comercial S.L	Financial and insurance services	84.85
Spain	Casco Antiguo Comercial S.L	Laboratory and testing equipment	34,090.43
Spain	Casco Antiguo Comercial S.L	Printing, photo and AV equipment	8,018.45 754.47
Spain Spain	Casco Antiguo Comercial S.L Casco Antiguo Comercial S.L	Security and safety equipment Transportation, storage, mail services	1,388.61
Spain	Instituto Escalae, SL	Education and training services	227,852.00
Spain	Instituto Geológico y Minero de Esp	Engineering and research services	47,000.00
Spain	Leitmotiv Sociedad Coop.	Management and admin services	35,000.00
Spain	S2 GRUPO DE INNOVACIÓN EN PROCESOS	Engineering and research services	32,353.30
Sri Lanka	UNDP UNITED NATIONS DEVELOPMENT	Management and admin services	169,164.43
Switzerland	4DigitalBooks ASSY sa	Engineering and research services	294,997.00
Switzerland	Geneva Call	Politics and civic affairs services	60,000.00
Switzerland	International computing center UNIC	Engineering and research services	314,628.00
Switzerland	Richard Golding - Consulting Sarl	Management and admin services	40,000.00
Switzerland	ROSSET ET CIE	Building and maintenance services	122,795.09
Switzerland	UN Economic Commission for Europe	Management and admin services	40,000.00
Switzerland	UNOPS UNITED NATIONS OFFICE	Management and admin services	60,000.00
Syrian Arab Republic	AL MOUSSA	Office equipment	61,677.00
Syrian Arab Republic	AL MOUSSA	Paper materials and products	4,989.00
Syrian Arab Republic	AL NAAL Company L.L.C.	Furniture	149,400.00
Syrian Arab Republic	Directorate General of Antiquities	Politics and civic affairs services	33,560.00
Syrian Arab Republic	Directorate of Education	Education and training services	59,996.00
Syrian Arab Republic	Directorate of Education in	Education and training services	46,017.00
Syrian Arab Republic	Directorate of Education in Aleppo	Education and training services	67,754.00
Syrian Arab Republic	Directorate of Education in Alhasak	Education and training services	39,879.00
Syrian Arab Republic	Directorate of Education in Hama	Education and training services	91,806.00
Syrian Arab Republic	Directorate of Education in Homs	Education and training services	60,540.00
Syrian Arab Republic	Directorate of education in Lattaki	Education and training services	34,540.00 125.078.00
Syrian Arab Republic Syrian Arab Republic	Directorate of education in Rural Directorate of education in Swaidaa	Education and training services Education and training services	125,078.00 42,292.00
Syrian Arab Republic	Directorate of Education in Tartous	Education and training services Education and training services	34,047.00
o _j arr/ rab r topublio	Directorate of Education in Tartous	Ladoution and training solvices	34,047.00



Location of supplier	Supplier name	Category description	PO value (USD)
UNESCO continued			
Syrian Arab Republic	SYRIA NAT COMM FOR UNESCO	Education and training services	79,588.00
Thailand	ERP TECHNOLOGY CO., LTD.	Engineering and research services	1,000.00
Thailand	ERP TECHNOLOGY CO., LTD.	Financial and insurance services	1,000.00
Thailand	ERP TECHNOLOGY CO., LTD.	IT and communications equipment	86,015.00
Thailand	ERP TECHNOLOGY CO., LTD.	Transportation, storage, mail services	2,000.00
Thailand	G & P ASSET HOLDING CO., LTD.	Management and admin services	50,995.82
Thailand	Holiday Inn Bangkok Silom	Travel, food and lodging	33,444.00
Thailand	IMPACT EXHIBITION MANAGEMENT CO LTD	Management and admin services	68,282.29
Thailand	Indigenous Peoples Foundation for	Management and admin services	57,500.00
Thailand	METROPOLITAN ELECTRICITY AUTHORITY	Public sector related services	69,420.00
Thailand	Migrant Education Coordination Cent	Education and training services	43,520.00
Thailand	Nuchinporn Co., Ltd.	Travel, food and lodging	40,736.09
Thailand	Office of the Basic Education Commi	Education and training services	44,909.07
Thailand	Siam Property Development Co Ltd	Travel, food and lodging	33,360.28
Timor-Leste	RAI DALAI UNIPESSOAL, LDA	Building and maintenance services	46,781.00
Tunisia	DORIS VOYAGES AGENCY	Transportation, storage, mail services	35,215.90
Turkey	Geantes Turizm	Management and admin services	37,755.00
Uganda	MFI Document Solutions	Electronic components	79,521.00
Uganda	STANDARD PUBLISHER	Apparel, luggage and personal care	17,460.00
Uganda	STANDARD PUBLISHER	Cleaning equipment	1,800.00
Uganda	STANDARD PUBLISHER	Distribution equipment	520.00
Uganda	STANDARD PUBLISHER	Farming, fishing equipment	49.60
Uganda	STANDARD PUBLISHER	Furniture	450.00
Uganda	STANDARD PUBLISHER	Laboratory and testing equipment	227.10
Uganda	STANDARD PUBLISHER	Material handling machinery	49.20
Uganda	STANDARD PUBLISHER	Medical equipment	441.00
Uganda	STANDARD PUBLISHER	Musical instruments and arts and crafts	4,240.00
Uganda	STANDARD PUBLISHER	Office equipment	10,713.00
Uganda	STANDARD PUBLISHER	Paper materials and products	7,095.00
Uganda	STANDARD PUBLISHER	Power generation machinery	618.00
Uganda	STANDARD PUBLISHER	Printing, photo and AV equipment	80.00
Uganda	STANDARD PUBLISHER	Published products	3,388.80
Uganda	STANDARD PUBLISHER	Sports and recreational equipment	900.00
Uganda	STANDARD PUBLISHER	Structures, construction components	260.00
Uganda	STANDARD PUBLISHER	Unspecified services	1,006.90
United Arab Emirates	World Mosaic	Education and training services	127,950.00
United Kingdom of Great Britain and Nort	thern In Arete Stories	Editorial, design, graphic services	30,875.00
United Kingdom of Great Britain and Nort		Politics and civic affairs services	99,812.00
United Kingdom of Great Britain and Nort		Engineering and research services	49,676.00
United Kingdom of Great Britain and Nort	· · ·	Politics and civic affairs services	36,159.96
United Kingdom of Great Britain and Nort		Education and training services	90,000.00
United Kingdom of Great Britain and Nort		Transportation, storage, mail services	256,165.32
United Kingdom of Great Britain and Nort		Education and training services	47,800.00
United Kingdom of Great Britain and Nort	` •	Politics and civic affairs services	30,000.00
United Kingdom of Great Britain and Nort	·	Published products	30,732.13
United Kingdom of Great Britain and Nort	-	Published products	30,933.56
ü	thern In MCGRAW-HILL EDUCATION UK LTD	Published products	58,664.37
-	thern In MCGRAW-HILL EDUCATION UK LTD	Transportation, storage, mail services	5,506.56
United Kingdom of Great Britain and Nort		Engineering and research services	32,400.00
	thern In ORGANISATION DEVELOPMENT & RESEARCH	Management and admin services	30,815.00
United Kingdom of Great Britain and Nort		Engineering and research services	32,301.66
United Kingdom of Great Britain and Nort	, ,	IT and communications equipment	135,993.49
United Kingdom of Great Britain and Nort		Engineering and research services	44,232.06
United Kingdom of Great Britain and Nort		Editorial, design, graphic services	63,634.01
•	thern In THOMAS & TROTMAN DESIGN LIMITED	Education and training services	45,366.00
United Kingdom of Great Britain and Nort		Financial and insurance services	40,850.00
United Republic of Tanzania	Hyper-Tech Enterprises Limited	Mining, oil and gas services	58,706.35
United Republic of Tanzania	Newleaf Consultancy & Training comp	Education and training services	45,593.60
United Republic of Tanzania	NGORONGORO CONSERVATION AREA AUTHOR	Management and admin services	78,079.00
United States of America	Anil Balakrishnan	Education and training services	46,000.00
United States of America	AVESTA GROUP LLC	Management and admin services	58,500.00
United States of America	BLOOMBERG FINANCE LP	IT and communications equipment	85,808.01
United States of America	Eliasson Schamis Consulting	Education and training services	15,960.00
United States of America	Eliasson Schamis Consulting Eliasson Schamis Consulting	Management and admin services	27,840.00
United States of America	Eliasson Schamis Consulting Eliasson Schamis Consulting	Transportation, storage, mail services	1,997.00
United States of America	EMERGING MARKETS COMMUNICATIONS	Engineering and research services	37,434.38
United States of America		Editorial, design, graphic services	51,558.00
United States of America United States of America	Family Health International FHI 360 InterWorks LLC	Editorial, design, graphic services Education and training services	83,412.00
	InterWorks LLC	-	15,276.25
United States of America		Transportation, storage, mail services	
United States of America	Ishya Consulting	Education and training services	35,000.00
United States of America	National Geographic Partners LLC	Management and admin services	352,700.00
United States of America	NCS Pearson, Inc.	Education and training services	30,720.00
United States of America	PLANSON INTERNATIONAL CORPORATION	Domestic appliances and electronics	11,183.00
United States of America	PLANSON INTERNATIONAL CORPORATION	Electrical systems components	13,756.00
United States of America	PLANSON INTERNATIONAL CORPORATION	Electronic components	250.00
United States of America	PLANSON INTERNATIONAL CORPORATION	Financial and insurance services	2,646.00
United States of America	PLANSON INTERNATIONAL CORPORATION	IT and communications equipment	192,384.00
United States of America	PLANSON INTERNATIONAL CORPORATION	Material handling machinery	3,324.00
United States of America	PLANSON INTERNATIONAL CORPORATION	Office equipment	1,480.00
United States of America	PLANSON INTERNATIONAL CORPORATION	Printing, photo and AV equipment	5,460.00
United States of America	PLANSON INTERNATIONAL CORPORATION	Transportation, storage, mail services	29,371.00
United States of America	UNDP NEW YORK	Management and admin services	54,211.46
United States of America	UNITED NATIONS	Management and admin services	296,842.68
Uruguay	Fundacion para el Progreso	Healthcare services	30,000.00



Location of supplier UNESCO continued	Supplier name	Category description	PO value (USD)
Viet Nam	Manzi Art Space	Editorial, design, graphic services	34,905.82
Viet Nam	MOET National Institute of Educatio	Education and training services	34,704.00
Viet Nam	Service Department for Diplomatic C	Management and admin services	51,084.00
Zambia	ARTPERFECT	Editorial, design, graphic services	95,554.04
Zambia	Esteight Technologies	Editorial, design, graphic services	93,874.98
Zambia	Lifeline/ Childine Zambia	Politics and civic affairs services	70,000.00
Zambia	SAfAIDS	Public sector related services	64,127.00
Zimbabwe	J&P SECURITY SERVICES	Building and maintenance services	85,192.47
Zimbabwe	J&P SECURITY SERVICES	Public order and security services	153,633.59
Zimbabwe	Traverze Travel	Transportation, storage, mail services	36,053.81
Zimbabwe	UNDP ZIMBABWE	Politics and civic affairs services	30,791.23
UNFCCC	UoM Commercial Ltd	Management and admin consists	E0 E60 00
Australia Belgium	Cigna International Health Services	Management and admin services Financial and insurance services	59,568.98 130,480.61
Belgium	TRASYS S.A.	Engineering and research services	729,977.87
Denmark	Phoenix Design Aid A/S	Editorial, design, graphic services	342.76
Denmark	Phoenix Design Aid A/S	Industrial manufacturing services	26,775.87
Denmark	Phoenix Design Aid A/S	Management and admin services	7,829.36
Denmark	Phoenix Design Aid A/S	Transportation, storage, mail services	9,677.56
France	DECORAL SAS	Travel, food and lodging	34,203.84
France	Ernst & Young et Associés SAS	Management and admin services	69.815.31
Germany	Bonn Conference Center Management G	Editorial, design, graphic services	8,994.02
Germany	Bonn Conference Center Management G	Engineering and research services	9,383.59
Germany	Bonn Conference Center Management G	Industrial manufacturing services	94.71
Germany	Bonn Conference Center Management G	Management and admin services	1,325,796.65
Germany	Bonn Conference Center Management G	Travel, food and lodging	288,950.04
Germany	Broich Premium Catering GmbH	Travel, food and lodging	34,758.57
Germany	CGI Deutschland Ltd. & Co.KG	Engineering and research services	226,402.00
Germany	Hexaware Technologies GmbH	Engineering and research services	395,005.74
Germany	Hexaware Technologies GmbH	Management and admin services	43,187.76
Germany	meta-fusion GmbH	Engineering and research services	224,403.56
Germany	meta-fusion GmbH	Transportation, storage, mail services	4,754.62
Germany	meta-fusion GmbH	Travel, food and lodging	15,785.07
Germany	Objektkultur Software GmbH	Engineering and research services	181,302.00
Germany	T-Systems International GmbH	Engineering and research services	134,916.65
Germany	T-Systems International GmbH	Transportation, storage, mail services	10,481.24
Germany	T-Systems International GmbH	Travel, food and lodging	5,271.02
Germany	THE BRISTOL GROUP Deutschland GmbH	Engineering and research services	96,890.13
Germany	Vodafone Group Services GmbH	Public sector related services	176,787.77
Germany	WESTTOURS-REISEN Gesellschaft mit b	Travel, food and lodging	51,826.22
Ireland	Microsoft Ireland Operations Limited	IT and communications equipment	306,721.92
Spain	EVERIS SPAIN S.L.	Engineering and research services	262,129.31
Spain	EVERIS SPAIN S.L.	Management and admin services	120,163.52
Spain	EVERIS SPAIN S.L.	Transportation, storage, mail services	10,467.48
Switzerland	Bedag Informatique	Engineering and research services	302,890.13
United Kingdom of Great Britain and I		Education and training services	35,178.00
_	Northern In GLOBAL CLIMATE ADAPTATION PARTNESHIP UK	Education and training services	40,307.67
United Kingdom of Great Britain and I		Editorial, design, graphic services	136,892.93
United Kingdom of Great Britain and I		Engineering and research services	-
	Northern In Ogilvy & Mather Group (Holdings) Li Northern In Ogilvy & Mather Group (Holdings) Li	Editorial, design, graphic services	40.002.74
	EnCompass LLC	Transportation, storage, mail services Education and training services	49,003.74
United States of America United States of America	Management Systems International,In	Education and training services Education and training services	36,833.17 29,354.16
United States of America	Management Systems International,In	Transportation, storage, mail services	3,256.61
United States of America	Management Systems International,In	Travel, food and lodging	4,955.59
United States of America	Marsh Inc.	Financial and insurance services	31,165.00
United States of America	SRA International Inc.	Engineering and research services	84,585.05
UNFPA	OTA International Inc.	Engineering and research services	04,000.00
Afghanistan	AFNAN GROUP LOGISTIC SERVICES	Education and training services	121,147.90
Afghanistan	AFZAL 1 LOGISTIC SERVICES COMPANY	Education and training services	67,078.74
Afghanistan	AL-EMRAN SILK ROAD GROUP	Transportation, storage, mail services	121,940.00
Afghanistan	AL-EMRAN SILK ROAD GROUP(LOGISTIC)AF	Transportation, storage, mail services	76,772.00
Afghanistan	ASIA WEDDING HALL	Education and training services	53,988.43
Afghanistan	BAMIYAN MSP	Education and training services	519,596.91
Afghanistan	BAMIYAN MSP	Organizations and clubs	5,448.54
Afghanistan	DUNYA E TAMADON LOGISTICS SERVICES CO	Office equipment	54,287.28
Afghanistan	ETISALAT AFGHANISTAN	Public sector related services	81,000.00
Afghanistan	M/S AL NAKHEEL PRINTING PRESS	Editorial, design, graphic services	96,544.29
Afghanistan	M/S FLEXO SIGN	Office equipment	34,111.06
Afghanistan	MOHIB JALIL LTD	Office equipment	52,163.78
Afghanistan	NAJIB SHIREEN LOGISTIC SERVICES	Industrial manufacturing services	84,701.66
Afghanistan	RAZI HOTEL & RESTAURANT	Education and training services	77,845.74
Afghanistan	RAZI HOTEL & RESTAURANT	Travel, food and lodging	34,584.68
Afghanistan	SAHIL TRANSPORTATION CO	Motor vehicles and parts	46,586.58
Afghanistan	UNITED NATIONS ASSISTANCE MISSION IN AFG	Building and maintenance services	683,112.10
Afghanistan	YOUTH HEALTH & DEVELOPMENT ORGANIZATION	Management and admin services	101,131.38
Albania	ALBANIAN EXPERIENCE SHPK	Building and maintenance services	30,946.65
Albania	QENDRA OBSERVATORI PER TE DREJTAT	Education and training services	39,174.64
Algeria	DERRIDJ MUSTAPHA	Building and maintenance services	93,768.80
Algeria	SARL EXXMAN ALGERIE	Building and maintenance services	38,824.67
Algeria	SARL OBITECH INTERNATIONAL	Motor vehicles and parts	94,019.56
Angola	SARA ANTONIO LUIS	Education and training services	35,252.33
Arab countries	KHALID NABRIS	Management and admin services	45,775.34
Arab countries	Medical Supplies & Services	Electrical systems components	53,180.00



Location of supplier UNFPA continued	Supplier name	Category description	PO value (USD)
Arab countries	NABIL ABED AL-HAFEEZ ABU OMAR FATHIYA	Building and maintenance services	115,000.00
Arab countries	SHAREKAT AL ARD AL MOQADASAH	Electrical systems components	58.190.00
Arab countries	TRANS ORIENT (RAYYES)	Electrical systems components	39,813.00
Asia not elsewhere specified	TOP SOURCES TRADING LTD	Medical equipment	111,518.00
Asia not elsewhere specified	TOP SOURCES TRADING LTD	Transportation, storage, mail services	19,870.00
Australia	AIDS PROJECTS MANAGEMENT GROUP PTY LTD	Management and admin services	137,449.00
Australia	JESSICA GARDNER	Management and admin services	31,500.00
Austria	VWR INTERNATIONAL GMBH	Electrical systems components	21,779.60
Austria	VWR INTERNATIONAL GMBH	Medical equipment	22,016.60
Austria	VWR INTERNATIONAL GMBH	Transportation, storage, mail services	6,990.00
Azerbaijan	PRINT E SERVIS	Editorial, design, graphic services	44,463.90
Bangladesh	GOODWILL TRADE INTERNATIONAL	Office equipment	42,254.55
Bangladesh	HUMAN DEVELOPMENT RESEARCH CENTRE	Management and admin services	43,125.00
Bangladesh	JAHAN ENTERPRISE	Power generation machinery	65,426.42
Bangladesh	KARU SHAILI	Office equipment	43,948.71
Bangladesh	KARU SHAILI	Power generation machinery	40,565.59
Bangladesh	MEDIA STAR LTD (PROTHOM ALO)	Management and admin services	109,076.37
Bangladesh	NOREEN SEYERL	Management and admin services	33,257.00
Bangladesh	SEA PEARL BEACH RESORT & SPA LTD	Education and training services	35,402.25
Bangladesh	SMART SERVICES LTD	Organizations and clubs	59,793.65
Bangladesh	THE DAILY STAR	Management and admin services	91,800.94
Bangladesh	VISUAL COMMUNICATION LTD VISCOM	Editorial, design, graphic services	12,546.97
Bangladesh	VISUAL COMMUNICATION LTD VISCOM	Education and training services	51,279.54
Bangladesh	VISUAL COMMUNICATION LTD VISCOM	Management and admin services	35,846.12
Bangladesh	YENA ENTERPRISE	Transportation, storage, mail services	30,340.47
Belgium	ALPINTER SA	Furniture	58,754.10
Belgium	HERA DEIZER SERVICE COMPANY RVRA	Management and admin services	300,647.00
Belgium	PFIZER SERVICE COMPANY BVBA	Pharmaceuticals, contraceptives, vaccines	22,158,383.60
Belgium Belgium	PFIZER SERVICE COMPANY BVBA	Transportation, storage, mail services	582,287.50
Belgium	SASMAR LIMITED	Apparel, luggage and personal care	118,415.41
Belgium	SASMAR LIMITED	Transportation, storage, mail services Pharmaceuticals, contraceptives, vaccines	13,032.00 30,648.75
Benin	AIR LIQUIDE BENIN SA		
Benin Benin	AMP-LOGIVAC BENIN EQUIPEMENTS (CONC CAT)	Management and admin services	47,321.47 43,665.51
Benin	ETS ENERGY SARL	Power generation machinery Management and admin services	48,912.84
Benin	LA ROCHE SARL	Power generation machinery	43,718.96
Bolivia (Plurinational State of)	INMOBILIARIA KANTUTANI S A	Building and maintenance services	35,650.65
Brazil	DUO DES SERV ED GRAF LTDA ME	Management and admin services	32,624.67
Bulgaria	ELENA ROZENOVA ZLATANOVA	Management and admin services	35,200.00
Bulgaria	GAP CONSULT LTD	Management and admin services	38,120.00
Burkina Faso	CENTRE MURAZ/ADMINISTRATION	Management and admin services	50,353.08
Burkina Faso	INDUSTRIE DES ARTS GRAPHIQUES SA	Editorial, design, graphic services	43,355.04
Burkina Faso	POPULATION COUNCIL	Management and admin services	51,957.35
Burundi	AFRITEXTILE S A	Office equipment	31,331.18
Burundi	UNICEF BURUNDI	Building and maintenance services	98,377.40
Cameroon	ALVF ANTENNE DE L'EXTREME NORD	Organizations and clubs	30,000.00
Cameroon	ASSOCIATION PUBLIC	Building and maintenance services	34,212.89
Cameroon	CAMTEL	Public sector related services	35,154.00
Cameroon	Groupe SIA	IT and communications equipment	140,000.00
Cameroon	Groupe SIA	Management and admin services	112,262.00
Cameroon	OBOLO GEORGES	Building and maintenance services	43,299.97
Cameroon	SABUM CHRISTIAN MACAULEY	Management and admin services	78,300.00
Canada	CANADEM	Management and admin services	70,299.75
Canada	GOVERNING COUNCIL OF THE UNIVERSITY OF	Management and admin services	67,760.00
Canada	THE WHITE RIBBON CAMPAIGN	Management and admin services	30,000.00
Central African Republic	ENTREPRISE ALAZ-NEY CONSTRUCTION SARL	Transportation, storage, mail services	65,842.19
Central African Republic	ENTREPRISE SERVICE EQUIPEMENT CENTRAFRIQ	Transportation, storage, mail services	50,233.68
Central African Republic	ETABLISSEMENT SAN FRANCISCO	Transportation, storage, mail services	33,985.83
Central African Republic	MAHAMAT ANOR	Public sector related services	49,617.61
Central African Republic	TOM RADJAB	Management and admin services	36,425.37
Chad	CHALLENGE COM	Editorial, design, graphic services	36,717.12
Chad	CPA	Building and maintenance services	42,821.66
Chad	ETS LA PREFERANCE	Public sector related services	48,355.15
Chad	ILLUSTRATOR SERVICES	Management and admin services	34,760.57
Chad	MINE DE RIEN	Management and admin services	37,301.47
Chad	TOTAL MARKETING TCHAD	Transportation, storage, mail services	37,305.70
Chad	UNDP/CHAD	Organizations and clubs	42,536.36
China	China Population and Development	Organizations and clubs	47,882.19
China	DANDONG KENHUA ECONOMIC AND TRADE COLLED	,	41,849.56
China	DANDONG KENHUA ECONOMIC AND TRADE CO LTD	-	663.72
China	DANDONG ZHONGZE TRADE COLLTD	Medical equipment	123,206.28
China	DANDONG ZHONGZE TRADE COLLTD	Organizations and clubs	30,456.53
China	DANDONG ZHONGZE TRADE CO LTD	Transportation, storage, mail services	9,374.82
China	GUANGZHOU DOUBLE ONE LATEX PRODUCTS	Apparel, luggage and personal care	978,108.60
China	GUANGZHOU DOUBLE ONE LATEX PRODUCTS	Transportation, storage, mail services	9,900.00
China	GUILIN ZIZHU LATEX CO LTD	Apparel, luggage and personal care	809,882.50
China	GUILIN ZIZHU LATEX CO LTD	Transportation, storage, mail services	29,500.00
China	PEAK INTERNATIONAL TRADE (TIAN JIN)COLTD	Electrical systems components	173,611.00
China	PEAK INTERNATIONAL TRADE (TIANJIN)CO LTD	Industrial manufacturing services	183.00
China	PEAK INTERNATIONAL TRADE (TIAN JIN)COLTD	Medical equipment	1,608,635.96
China	PEAK INTERNATIONAL TRADE (TIANJIN)CO LTD	Transportation, storage, mail services	42,401.51
China	PIC THIS LIMITED	Management and admin services	40,190.00
China China	TIANJIN HUMAN-CARE LATEX CORPORATION TIANJIN HUMAN-CARE LATEX CORPORATION	Apparel, luggage and personal care Transportation, storage, mail services	2,027,611.41 57,950.00
Omia	TICHOUN HOWAIN-OAKE LATEA CORPORATION	Transportation, storage, mail services	00.008, 10



Location of supplier	Supplier name	Category description	PO value (USD)
UNFPA continued China	UNIDUS (ZHANGJIAGANG) RUBBER PRODUCTS CO	Apparel, luggage and personal care	858,060.00
China	UNIDUS (ZHANGJIAGANG) RUBBER PRODUCTS CO	Transportation, storage, mail services	67,350.00
China	YANTAI JINMIN INDUSTRY ™ CO LIMITED	Editorial, design, graphic services	47,498.85
Colombia	COMUNICACIONES VIVAS SAS	Management and admin services	38,770.00
Colombia	PNUD	Building and maintenance services	133,363.06
Comoros	RAFSANDJANI MOHAMED ALI	Editorial, design, graphic services	136,000.00
Comoros	RAFSANDJANI MOHAMED ALI	Office equipment	136,000.00
Congo	ROBERT NDUNDULA NGALULA	Management and admin services	30,012.00
Côte d'Ivoire	CIEL PHARMA	Pharmaceuticals, contraceptives, vaccines	30,847.85
Côte d'Ivoire	CLEF 2 SOL SARL	Printing, photo and AV equipment	32,946.84
Côte d'Ivoire	DIVINE COMMUNICATION	Editorial, design, graphic services	42,262.80
Côte d'Ivoire	GCIS CONCEPT SARL	Editorial, design, graphic services	37,252.25
Côte d'Ivoire	IMPRIM AX SYNERGIE	Editorial, design, graphic services	41,500.84
Côte d'Ivoire	IMPRIMERIE PRESTA SERVICE	Editorial, design, graphic services	35,752.99
Côte d'Ivoire	IMPRIMERIE SAAC	Editorial, design, graphic services	31,109.68
Côte d'Ivoire	NAKISSI CISSE	Motor vehicles and parts	42,150.80
Côte d'Ivoire	SVPEM	Industrial cleaning services	32,665.17
Côte d'Ivoire	SVPEM	Medical equipment	30,966.98
Democratic People's Republic of Korea	MEISHO YOKOH CO LTD	Editorial, design, graphic services	36,700.96
Democratic Republic of the Congo	CAMESKIN	Transportation, storage, mail services	34,488.00
Democratic Republic of the Congo	COMPUTECH	IT and communications equipment	35,375.00
Democratic Republic of the Congo	COMPUTECH	Office equipment	600.00
Democratic Republic of the Congo	COMPUTECH	Printing, photo and AV equipment	7,160.00
Democratic Republic of the Congo	ETS A-COLOR	Editorial, design, graphic services	30,000.00
Democratic Republic of the Congo	ETS A-COLOR	Management and admin services	30,000.00
Democratic Republic of the Congo	ETS ABONS CONGO	Editorial, design, graphic services	38,950.00
Democratic Republic of the Congo	ETS AFRI MULTI SERVICES	Editorial, design, graphic services	47,500.00
Democratic Republic of the Congo	ETS AFRICA ETOILE	Editorial, design, graphic services	37,600.00
Democratic Republic of the Congo	ETS CINAC BUSINESS	Office equipment	48,450.00
Democratic Republic of the Congo	ETS CLAIRE GRAPHIQUE	Editorial, design, graphic services	48,600.00
Democratic Republic of the Congo	ETS CONGO ETOILE	Editorial, design, graphic services	49,000.00
Democratic Republic of the Congo	ETS CONGO GRAPHISME	Editorial, design, graphic services	37,000.00
Democratic Republic of the Congo	ETS ELEGANCE DE L'ART	Editorial, design, graphic services	48,900.00
Democratic Republic of the Congo	ETS ESPOIR CONGO	Editorial, design, graphic services	46,200.00
Democratic Republic of the Congo	ETS IKA PUBLICITE & PRESS	Editorial, design, graphic services	80,819.01
Democratic Republic of the Congo	ETS KAKOZI	Editorial, design, graphic services	39,000.00
Democratic Republic of the Congo	ETS KANINDA	Editorial, design, graphic services	77,800.00
Democratic Republic of the Congo	ETS KLZ	Editorial, design, graphic services	48,000.00
Democratic Republic of the Congo	ETS NEW VISION BUSINESS	Editorial, design, graphic services	48,600.00
Democratic Republic of the Congo	ETS PRESTIGE-PRINT	Editorial, design, graphic services	48,000.00
Democratic Republic of the Congo	ETS PRINT NET	Editorial, design, graphic services	48,000.00
Democratic Republic of the Congo	ETS QUEEN MOTHER	Furniture	45,500.00
Democratic Republic of the Congo	ETS RAMI PRITING	Editorial, design, graphic services	44,000.00
Democratic Republic of the Congo	ETS SOLUTION DES SERVICES	Editorial, design, graphic services	30,001.10
Democratic Republic of the Congo	ETS TOUT Y EST BUSINESS	Editorial, design, graphic services	47,400.00
Democratic Republic of the Congo	GROUPE MERIBEL AGENCY	Transportation, storage, mail services	53,403.00
Democratic Republic of the Congo	MAISON MUNDALA S	Furniture	42,700.00
Democratic Republic of the Congo	MAISON V SAFEM	Editorial, design, graphic services	49,500.00
Democratic Republic of the Congo	NDAKOMO LAV BUSINESS SERVICES	Engineering and research services	8,500.00
Democratic Republic of the Congo	NDAKOMO LAV BUSINESS SERVICES	IT and communications equipment	36,940.00
Democratic Republic of the Congo	The Sandton Indaba PTY LTD	Building and maintenance services	56,373.38
Democratic Republic of the Congo	TRANSIT BUSINESS SARL	Transportation, storage, mail services	47,210.00
Democratic Republic of the Congo	WFP DRC ILS SUB-IMPREST ACCOUNT	Transportation, storage, mail services	128,147.19
Denmark	A/S BALTIC CONTROL LTD AARHUS	Engineering and research services	25,958.00
Denmark	A/S BALTIC CONTROL LTD AARHUS	Transportation, storage, mail services	13,500.00
Denmark	ADVIZING IT LTD	IT and communications equipment	151,687.20
Denmark	ADVIZING IT LTD	Printing, photo and AV equipment	3,998.60
Denmark	ADVIZING IT LTD	Transportation, storage, mail services	3,000.00
Denmark	ATEA A/S	Power generation machinery	55,292.00
Denmark	ATEA A/S	Transportation, storage, mail services	3,530.00
Denmark	DAMCO DENMARK A/S	Transportation, storage, mail services	58,647.00
Denmark	DAN:Office	IT and communications equipment	14,448.00
Denmark	DAN:Office	Power generation machinery	16,425.00
Denmark	DANIMEX COMMUNICATION LTD	IT and communications equipment	127,517.99
Denmark	DANIMEX COMMUNICATION LTD	Transportation, storage, mail services	2,322.00
Denmark	DANISH REFUGEE COUNCIL	Organizations and clubs	33,755.00
Denmark	DANOFFICE IT	Industrial manufacturing services	80.00
Denmark	DANOFFICE IT	IT and communications equipment	429,588.30
Denmark	DANOFFICE IT	Office equipment	2,800.00
Denmark	DANOFFICE IT	Transportation, storage, mail services	33,733.00
Denmark	DANOFFICE TRADING	IT and communications equipment	38,109.57
Denmark	DANOFFICE TRADING	Office equipment	11,196.00
Denmark	EURO HEALTH GROUP A/S	Organizations and clubs	672,889.00
Denmark	FRESENIUS KABI DK	Pharmaceuticals, contraceptives, vaccines	461,923.04
Denmark	FRESENIUS KABI DK	Transportation, storage, mail services	26,850.00
Denmark	KUEHNE AND NAGEL INC	Transportation, storage, mail services	183,793.00
Denmark	PHOENIX DESIGN AID A/S	Editorial, design, graphic services	32,160.00
Denmark	SCAN GLOBAL LOGISTICS	Transportation, storage, mail services	645,690.00
Denmark	UNICEF SUPPLY DIVISION	Electrical systems components	18,884.32
Denmark	UNICEF SUPPLY DIVISION UNICEF SUPPLY DIVISION	,	
		Laboratory and testing equipment	44,436.03
Denmark Denmark	UNICEF SUPPLY DIVISION	Medical equipment	926,220.46
Denmark Denmark	UNICEF SUPPLY DIVISION	Motor vehicles and parts	12,158.94
Denmark Denmark	UNICEF SUPPLY DIVISION	Pharmaceuticals, contraceptives, vaccines	1,267,575.90
Denmark	UNICEF SUPPLY DIVISION	Transportation, storage, mail services	312,417.16



Location of supplier UNFPA continued	Supplier name	Category description	PO value (USD)
Denmark	UNOPS	Management and admin services	56,789.00
Denmark	UNOPS	Medical equipment	113,491.11
Denmark	UNOPS	Motor vehicles and parts	4,152,600.83
Denmark	UNOPS	Office equipment	185,226.43
Denmark	UNOPS	Transportation, storage, mail services	607,139.40
Djibouti	AGENCE GENERALE DE SERVICES SOCIETE	Public order and security services	
•		•	46,795.12
Djibouti	ALI HASSAN OMAR	Building and maintenance services	33,898.31
Djibouti	DJIBOUTI SHERATON HOTEL	Education and training services	35,674.17
Ecuador	TERAN EGAS PABLO ESTEBAN	Editorial, design, graphic services	33,600.00
Egypt	DDB EGYPT	Management and admin services	243,300.30
Egypt	ESRI NORTHEAST AFRICA	IT and communications equipment	407,100.00
Egypt	ESRI NORTHEAST AFRICA	Transportation, storage, mail services	10,766.00
Egypt	LEADERS FOR COMPUTER AND ELECTRONICS	Office equipment	32,128.13
Egypt	M B A FOR ADVERTISING	Management and admin services	102,171.13
Egypt	NOUR & BADIE	Management and admin services	44,665.65
Egypt	OVERSEAS TRADING AND GENERAL	Building and maintenance services	46,800.00
Egypt	SAMEHA MOUSTAFA ELZAYAT	Building and maintenance services	150,344.14
El Salvador	DOMANI S A DE C V	Building and maintenance services	46,176.00
El Salvador	IMPORTACIONES PLEITEZ S A DE C V	Transportation, storage, mail services	93,232.06
El Salvador	TEXSAL S A DE C V		
		Building and maintenance services	46,176.00
Equatorial Guinea	EMPRESA CONESA	Management and admin services	51,296.08
Ethiopia	ADAMA GERMAN HOTEL	Education and training services	31,495.51
Ethiopia	AMESTEL FAST FOOD AND VEGETABLE	Medical equipment	49,471.16
Ethiopia	AWOT HAILU WOLDEGIORGIS	Management and admin services	30,000.00
Ethiopia	GREEN International LogisticServices PLC	Transportation, storage, mail services	33,917.45
Ethiopia	KIBROM BERHE GIRMAY	Management and admin services	46,942.16
Ethiopia	Kuriftu Resort and Spa	Travel, food and lodging	35,406.32
Ethiopia	TWOH S TRADING PLC	Medical equipment	36,460.83
Ethiopia	UNECA	Building and maintenance services	160,979.99
Fiji	CK's Ezybuy	Office equipment	47,056.22
Fiji	Kadavu Holdings Limited	Building and maintenance services	85,839.75
Fiji	Mahesh Syndicate	Office equipment	33,304.35
Fiji	MARTINUS LUITJE BAKKER	Management and admin services	51,656.25
France	INTERNEWS EUROPE	Education and training services	36,596.00
France	LABORATOIRE HRA PHARMA	Pharmaceuticals, contraceptives, vaccines	
			89,126.40
France	LABORATOIRE HRA PHARMA	Transportation, storage, mail services	13,350.00
France	MADAME LEWAT HALLADE OSVALDE	Management and admin services	33,000.00
France	MAX HENNION	Management and admin services	33,750.00
France	MAX HENNION	Transportation, storage, mail services	996.40
France	MICHAEL REYNOLDS	Management and admin services	36,000.00
France	NOVACOM SERVICES COMPTE USD	Public order and security services	45,770.00
Gambia	ARCOLLEY'S ENTERPRISE	Management and admin services	39,407.35
Gambia	KBJ CONFERENCES	Editorial, design, graphic services	45,032.00
Germany	AK DEUTSCHE HANDELS UND BERATUNGS GMBH	Medical equipment	73,900.00
Germany	BAYER PHARMA AG	Pharmaceuticals, contraceptives, vaccines	32,318,481.63
Germany	BAYER PHARMA AG	Transportation, storage, mail services	593,049.87
Germany	FLEISCHHACKER GMBH AND CO. KG	Industrial manufacturing services	250.00
Germany	FLEISCHHACKER GMBH AND CO. KG	Medical equipment	1,295,623.52
Germany	FLEISCHHACKER GMBH AND CO. KG	Transportation, storage, mail services	141,865.00
	ICON-INSTITUT PUBLIC SECTOR GMBH		76,395.00
Germany		Organizations and clubs	,
Germany	MSS MANAGED SECURITY SERVICES GMBH	Management and admin services	449,437.02
Germany	SPEEDLINER MOBILITY GMBH	Motor vehicles and parts	262,808.00
Germany	SPEEDLINER MOBILITY GMBH	Transportation, storage, mail services	48,673.90
Ghana	ABACUS DIGITAL MEDIA	Editorial, design, graphic services	32,115.87
Ghana	PLAYHORSE COMMUNICATIONS GHANA LIMITED	Management and admin services	49,500.00
Gibraltar	TOYOTA GIBRALTAR STOCKHOLDINGS LTD	Motor vehicles and parts	856,194.90
Gibraltar	TOYOTA GIBRALTAR STOCKHOLDINGS LTD	Transportation, storage, mail services	70,503.73
Guatemala	SEGAEX S A	IT and communications equipment	51,679.22
Guatemala	UNDP REPRESENTATIVE QUETZAL ACCOUNT	Building and maintenance services	99,174.36
Guinea	MILLENIUM PROMISE	Management and admin services	33,000.00
Haiti	CITADELLE TRADING	Public sector related services	40,740.85
Haiti	GROUPE DE SUPPORT EN INFORMATIQUE ET EN	Management and admin services	34,750.00
Haiti	SACO FOOD S A	Public sector related services	32,756.67
Haiti	VALERIO CANEZ	Power generation machinery	38,246.94
India	ACME FORMULATION PVT LTD	Pharmaceuticals, contraceptives, vaccines	930,590.72
India	ACME FORMULATION PVT LTD	Transportation, storage, mail services	31,232.00
India	CIPLA LTD	Pharmaceuticals, contraceptives, vaccines	44,000.00
India	CIPLA LTD	Transportation, storage, mail services	6,600.00
India	CUPID LIMITED	Apparel, luggage and personal care	2,373,513.30
India	CUPID LIMITED	Transportation, storage, mail services	90,485.00
India	DATAMATICS GLOBAL SERVICES LTD	Management and admin services	168,712.00
India	ESTEEM INDUSTRIES INC	Medical equipment	55,539.96
India	HEXAWARE TECHNOLOGIES LTD.	Management and admin services	63,000.00
India	HLL LIFECARE LIMITED	Apparel, luggage and personal care	187,250.00
India	HLL LIFECARE LIMITED	Medical equipment	25.00
India	HLL LIFECARE LIMITED	Transportation, storage, mail services	10,222.00
India	INDUS MEDICARE LIMITED	Apparel, luggage and personal care	613,865.60
India	INDUS MEDICARE LIMITED	Transportation, storage, mail services	59,400.00
India	JAI PHARMA LTD	Pharmaceuticals, contraceptives, vaccines	1,324,485.64
India	JAI PHARMA LTD	Transportation, storage, mail services	63,132.24
India	NIKHIL OFFSET	Editorial, design, graphic services	31,224.69
India	ORIGIN LEARNING SOLUTIONS PVT LTD	Education and training services	40,000.00
India	PREGNA INTERNATIONAL LIMITED	Medical equipment	93,999.91
India	PREGNA INTERNATIONAL LIMITED	Transportation, storage, mail services	1,040.00
		•	



UNFPA continued India India India India India India India	PRICEWATERHOUSECOOPERS PRIVATE LIMITED SMB CORPORATION OF INDIA	Organizations and clubs	49,073.06
India India India	SMB CORPORATION OF INDIA	•	+8.U/a.Un
India India		Medical equipment	120,150.00
India	SMB CORPORATION OF INDIA	Transportation, storage, mail services	2,967.00
India	SURETEX PROPHYLACTICS INDIA LIMITED	Apparel, luggage and personal care	775,758.80
	SURETEX PROPHYLACTICS INDIA LIMITED	Transportation, storage, mail services	60,190.00
India	TAN PRINTS INDIA PVT LTD	Published products	34,511.88
India	TAN PRINTS INDIA PVT LTD	Transportation, storage, mail services	2,560.00
India	Track Manufacturing Co. PVT. LTD	Medical equipment	28,416.00
India	Track Manufacturing Co. PVT. LTD	Transportation, storage, mail services	9,650.00
Iraq	AHMED JASIM PRESEM OFFICE FOR CONTRACTS	Medical equipment	157,278.38
Iraq	AL-ETAQ GENERAL CONTRACTING COMPANY	Building and maintenance services	45,816.00
Iraq	AL-ETAQ GENERAL CONTRACTING COMPANY	Furniture	55,038.00
Iraq	AL-ETAQ GENERAL CONTRACTING COMPANY	Management and admin services	140,800.00
Iraq	AL-ETAQ GENERAL CONTRACTING COMPANY	Medical equipment	33,725.00
Iraq	AL-ETAQ GENERAL CONTRACTING COMPANY	Power generation machinery	78,000.00
Iraq	AL-ETAQ GENERAL CONTRACTING COMPANY	Transportation, storage, mail services	4,800.00
Iraq	AL-FARAH AL-DAEM COMPANY FOR TRADING	Medical equipment	224,160.00
Iraq	AL AMEEN TRADING FZCO	Furniture	137,670.00
Iraq	ATA'A AL-SHAMS COMPANY	Medical equipment	58,510.00
Iraq	GLITTER ADVERTISING COMPANY	Editorial, design, graphic services	68,250.00
Iraq	KUEHNE NAGEL COMPANY	Transportation, storage, mail services	32,400.00
Iraq	NAOR HEET CO	Management and admin services	228,960.00
Iraq	NEGOTIATION & STRATEGIC STUDIES ORG	Management and admin services	30,795.20
Iraq	NORWEGIAN REFUGEE COUNCIL RIRP-UNFPA	Organizations and clubs	187,130.50
Iraq	SAVE THE CHILDREN INTERNATIONAL	Organizations and clubs Organizations and clubs	62,408.00 116,533.50
•	WED AL EMAN COMPANY	Management and admin services	175,000.00
Iraq	WOMEN EMPOWERMENT ORGANIZATION	Organizations and clubs	30,075.00
Ireland	ALERE INTERNATIONAL LIMITED	Medical equipment	412,380.00
Ireland	ALERE INTERNATIONAL LIMITED	Transportation, storage, mail services	18,062.49
Ireland	SRI EXECUTIVE	Politics and civic affairs services	40,000.00
Italy	COELMO SRL	Power generation machinery	60,814.98
Italy	COELMO SRL	Transportation, storage, mail services	5,797.10
Italy	FAZZINI S.R.L.	Electrical systems components	129,950.00
Italy	FAZZINI S.R.L.	Medical equipment	1,018,471.10
Italy	FAZZINI S.R.L.	Motor vehicles and parts	7,500.00
Italy	FAZZINI S.R.L.	Transportation, storage, mail services	86,678.00
Italy	INTERTEK ITALIA SPA	Engineering and research services	31,440.78
Italy	INTERTEK ITALIA SPA	Transportation, storage, mail services	4,212.00
Italy	JUDIT ANIKO SZONYI	Management and admin services	32,000.00
Italy	KPMG ADVISORY S P A	Management and admin services	149,506.14
Italy	KPMG ADVISORY S P A	Organizations and clubs	174,489.70
Italy	LATTANZIO ADVISORY SPA	Management and admin services	73,180.00
Italy	MARIA SCICCHITANO	Management and admin services	45,850.00
Italy	SCUOLA SUPERIORE SANT'ANNA	Building and maintenance services	48,000.00
Italy	WFP	Power generation machinery	34,545.00
Italy	WFP	Transportation, storage, mail services	245,706.78
Jordan	ELITE INTERNATIONAL MEDICAL AND LAB	Medical equipment	67,000.00
Jordan	ELITE INTERNATIONAL MEDICAL AND LAB	Transportation, storage, mail services	4,500.00
Jordan	PRICEWATERHOUSECOOPERS JORDAN WLL	Organizations and clubs	33,900.00
Jordan	PRICEWATERHOUSECOOPERS JORDAN WLL	Public order and security services	3,000.00
Jordan	PRICEWATERHOUSECOOPERS JORDAN WLL	Transportation, storage, mail services	1,100.00
Kenya	AMTECH SALES LTD	Published products	35,027.13
Kenya	ENASHIPAI RESORT & SPA - HEAD OFFICE A/C	Education and training services	33,981.25
Kenya	GREEN GRAPHICS	Transportation, storage, mail services	49,590.00
Kenya	KENYA MEDICAL SUPPLIES AGENCY	Transportation, storage, mail services	211,226.38
Kenya	KUEHNE + NAGEL LTD	Transportation, storage, mail services	43,542.47
Kenya	KUL GRAPHICS LIMITED	Editorial, design, graphic services	37,852.72
Kenya	MT KENYA SAFARI CLUB LTD	Building and maintenance services	98,003.08
Kenya	PARADISE SAFARI PARK LIMITED	Building and maintenance services	32,604.67
Kenya	PRICEWATERHOUSECOOPERS LTD	Management and admin services	61,020.53
Kenya Kenya	ROYALE VISIONS LIMITED	Editorial, design, graphic services	37,854.00
Kenya Kuwait	UN OFFICE AT NAIROBI (UNON) UNAMI	Building and maintenance services Organizations and clubs	115,588.49 33,217.98
Kuwait	UNAMI	Public order and security services	135,493.00
Lao People's Democratic Republic	INDOCHINA RESEARCH LAO CO LTD	Management and admin services	42,150.00
Latvia	GRINDEKS	Pharmaceuticals, contraceptives, vaccines	259,940.00
Latvia	GRINDEKS	Transportation, storage, mail services	3,780.00
Lebanon	American University of Beirut	Editorial, design, graphic services	34,000.00
Liberia	HENRY REED COOPER	Building and maintenance services	175,000.00
Liberia	UNDP, Liberia	Public order and security services	6,407.73
Liberia	UNDP, Liberia	Public sector related services	35,468.06
Madagascar	MEDIPHARM	Medical equipment	43,910.94
Malawi	EVELYN INVESTMENTS COMPANY	Building and maintenance services	69,236.88
Malawi	GALAXY	Public sector related services	43,716.37
	IMPERIAL MOTORS LTD	Motor vehicles and parts	43,557.00
Malawi	SKYBAND CORPORATION LIMITED	Public sector related services	31,049.77
			38,188.29
Malawi	THUNDU BUILDING CONTRACTORS	building and maintenance services	50.100.29
Malawi Malawi	THUNDU BUILDING CONTRACTORS	Building and maintenance services Building and maintenance services	
Malawi Malawi Malawi		Building and maintenance services Building and maintenance services Public sector related services	34,732.59
Malawi Malawi Malawi Malawi Malawi Malaysia	THUNDU BUILDING CONTRACTORS TIKHALENAWO BUILDING CONTRACTORS	Building and maintenance services Public sector related services	
Malawi Malawi Malawi Malawi Malaysia	THUNDU BUILDING CONTRACTORS TIKHALENAWO BUILDING CONTRACTORS TISEKELELE SPORTS SHOP	Building and maintenance services Public sector related services Apparel, luggage and personal care	34,732.59 34,782.29 388,012.05
Malawi Malawi Malawi Malawi Malawi	THUNDU BUILDING CONTRACTORS TIKHALENAWO BUILDING CONTRACTORS TISEKELELE SPORTS SHOP INNOLATEX SDN BHD	Building and maintenance services Public sector related services	34,732.59 34,782.29



Location of supplier UNFPA continued	Supplier name	Category description	PO value (USD)
Mali	AGENCE MALI MANAGEMENT	Public order and security services	32,194.44
Mali	CFAO MOTORS MALI	Motor vehicles and parts	33,163.85
Mexico	CONNEXT SOLUCIONES SA DE CV	IT and communications equipment	31,615.88
Mexico	CONSULTORES ASOCIADOS NILO SC	Management and admin services	31,610.34
Mexico	DINASTIA AUTOMOTRIZ MEXICO SA DE CV	Motor vehicles and parts	39,588.17
Mexico	PILAR GOMEZ ARELLANO	Organizations and clubs	85,500.00
Mongolia	BOSA LLC	Medical equipment	289,498.59
Mongolia	DOCTOR AIBOLIT LLC	Electrical systems components	36,582.00
Mongolia	GURVANBILEG LLC	Medical equipment	99,317.96
Mongolia	MECHATRONIC LLC	Medical equipment	84,000.00
Mongolia	MED MONGOL LLC	Electrical systems components	145,192.96
Mongolia	Munkhiin useg Co., Ltd	Editorial, design, graphic services	38,435.75
Mongolia	PROLIANCE LLC	Medical equipment	141,200.00
Mongolia	SUVEN-UUL LLC	Medical equipment	122,141.50
Mozambique	CATHERINE ANNE EVELYNE FLAGOTHIER	Management and admin services	50,375.50
Mozambique	QUIDGEST SOFTWARE PLANT LDA	IT and communications equipment	47,086.64
Myanmar	ACE DRAGON GROUP OF COMPANIES	Editorial, design, graphic services	48,461.54
Myanmar	MAHAR SWE ADVERTISING CO LTD	Public sector related services	87,609.76
Myanmar	MEBS INTERNATIONAL LTD	Transportation, storage, mail services	42,569.00
Myanmar	MYANMAR TEXTILE ENGINEERING GROUP CO LTD		81,362.20
Myanmar	TUN KHIT CO LTD	Public sector related services	80,769.23
Myanmar	WORLD FOOD PROGRAMME	Motor vehicles and parts	74,919.00
Namibia	John Meinert Printing (Pty) Ltd	Editorial, design, graphic services	37,339.49
Nepal	DR CHANDRA PRAKASH MASKEY	Building and maintenance services	8,541.34
Nepal	DR CHANDRA PRAKASH MASKEY	Transportation, storage, mail services	25,624.02
Nepal	GARUD SECURITIES PVT LTD	Public order and security services	32,874.79
Nepal	NEPAL DEVELOPMENT RESEARCH INSTITUTE	Organizations and clubs	97,022.84
Netherlands	AUTOCAR INTERNATIONAL B V	Motor vehicles and parts	90,920.00
Netherlands	DUTCH HEALTH B V	Motor vehicles and parts	37,361.89
Netherlands	DUTCH HEALTH B V	Transportation, storage, mail services	22,542.28
Netherlands	ERASMUS UNIVERSITEIT ROTTERDAM	Education and training services	34,844.69
Netherlands	H FRANKEN/THE RAINCOAT B V H FRANKEN	Ţ.	53,550.00
	I+SOLUTIONS	Management and admin services	
Netherlands Netherlands	IDA Foundation	Management and admin services	63,480.00
Netherlands		Pharmaceuticals, contraceptives, vaccines	112,251.58
Netherlands	IDA Foundation	Transportation, storage, mail services	7,336.18
Netherlands	IMRES	Electrical systems components	22,950.00
Netherlands	IMRES	Medical equipment	521,839.20
Netherlands	IMRES	Pharmaceuticals, contraceptives, vaccines	2,313,913.10
Netherlands	IMRES	Transportation, storage, mail services	206,812.00
Netherlands	MILLSON B V	Medical equipment	1,518,686.12
Netherlands	MSD B V	Pharmaceuticals, contraceptives, vaccines	17,412,292.87
Netherlands	MSD B V	Transportation, storage, mail services	327,730.50
Netherlands	PAUL LIJNST JANSSEN	Management and admin services	33,241.68
Netherlands	THE MEDICAL EXPORT GROUP BV	Electrical systems components	85,380.84
Netherlands	THE MEDICAL EXPORT GROUP BV	Industrial manufacturing services	1,209.60
Netherlands	THE MEDICAL EXPORT GROUP BV	Laboratory and testing equipment	4,060.00
Netherlands	THE MEDICAL EXPORT GROUP BV	Medical equipment	7,912,350.72
Netherlands	THE MEDICAL EXPORT GROUP BV	Pharmaceuticals, contraceptives, vaccines	4,799,927.17
Netherlands	THE MEDICAL EXPORT GROUP BV	Transportation, storage, mail services	574,335.24
New Zealand	AUCKLAND UNIVERSITY OF TECHNOLOGY	Organizations and clubs	47,777.00
Nicaragua	EL CENTRO S A	Building and maintenance services	31,140.00
Nicaragua	EL CENTRO S A	Management and admin services	72,660.00
Niger	IMPRIMERIE N T I	Editorial, design, graphic services	35,001.09
Niger	Program. Nations U. pour le Développemen	Public sector related services	67,392.05
Nigeria	ACTION HEALTH INCORPORATED	Organizations and clubs	44,750.00
Nigeria	ANFIELD LOGISTICS LTD	Organizations and clubs	39,814.12
Nigeria	BRANDWA NIGERIA LIMITED	Editorial, design, graphic services	36,171.82
Nigeria	CAPITAL HTL PLC/SHERATON ABUJA	Travel, food and lodging	50,704.11
Nigeria	DAMCO LOGISTICS LTD	Organizations and clubs	564,213.02
Nigeria	DAMCO LOGISTICS LTD	Transportation, storage, mail services	271,635.20
Nigeria	GOTTIRITE NIGERIA LIMITED	Management and admin services	38,753.49
Nigeria	RIDGEWOOD INTERNATIONAL VENTURES	Editorial, design, graphic services	49,750.00
Nigeria	TBWA/CONCEPT UNIT LIMITED	Management and admin services	41,826.03
Norway	NORWEGIAN REFUGEE COUNCIL	Management and admin services	370,122.37
Oman	Adham bin Tareq Al-Said	Building and maintenance services	56,103.90
Oman	Security & Safety Services LLC	Public order and security services	41,994.96
Pakistan	BSF ASSOCAITES	Industrial manufacturing services	93,466.59
Pakistan	CORPORATE SOLUTION	Editorial, design, graphic services	32,044.65
Pakistan	EQUIPMENT SOLUTION PVT LIMITED	Medical equipment	39,786.78
Pakistan	HASSAN TRADERS	Industrial manufacturing services	127,811.72
Pakistan	IQRA ENTERPRISES	Furniture	56,706.83
Pakistan	M/S CONVERGE ASSOCIATES	Building and maintenance services	40,092.94
Pakistan	TR TRADERS	Editorial, design, graphic services	34,906.63
Pakistan	TRADE FAST INT	Power generation machinery	38,965.99
Pakistan	UNITED TRADERS	Industrial manufacturing services	96,249.76
Pakistan	UNITED TRADERS	Medical equipment	43,366.35
Pakistan	ZAHID BASHEER PRINTERS	Editorial, design, graphic services	39,967.33
Panama	AGUILAR Y ASOCIADOS PANAMA S DE RL	Management and admin services	68,950.00
Panama	FUNDACION CIUDAD DEL SABER	Building and maintenance services	231,331.99
Panama	PRIMER GRUPO DE SEGURIDAD TOTAL S A	Public order and security services	37,932.00
Papua New Guinea	UNDP - PNG	Public order and security services	39,811.10
Paraguay	GRUPO LUNA NUEVA	Management and admin services	30,000.00
Paraguay	PARANA FUNCIONAL S A C T I	Industrial manufacturing services	73,938.25
Paraguay Philippines	DEMOGRAPHIC RESEARCH & DEV FOUND INC	Ţ.	73,938.25 35,901.83
типриноз	DEMOCRALING MESEARCH & DEV FOUND INC	Management and admin services	55,801.03



Location of supplier UNFPA continued	Supplier name	Category description	PO value (USD)
Philippines	GOETZ MOVING & STORAGE INC.	Transportation, storage, mail services	41,375.66
Philippines	NIMFA B OGENA	Management and admin services	102,553.00
Philippines	OMNIBUS BIO-MEDICAL SYSTEMS INC	Medical equipment	45,764.08
Philippines	UNDP Representative Peso Account	Building and maintenance services	187,319.37
Portugal	FUTURVIDA LDA	Medical equipment	174,664.35
Portugal	FUTURVIDA LDA	Motor vehicles and parts	1,973.00
Republic of Korea	STANDARD DIAGNOSTICS, INC	Medical equipment	1,987,227.00
·			
Republic of Korea	STANDARD DIAGNOSTICS, INC	Transportation, storage, mail services	43,100.00
Romania	MINISTRY OF FOREIGN AFFAIRS OF ROMANIA	Building and maintenance services	108,155.28
Rwanda	ALAIN BADJECK	Management and admin services	38,065.00
Rwanda	BONANZA HOUSE	Office equipment	33,214.18
Rwanda	HONORIS GENERAL SUPPLIES	Office equipment	91,057.35
Rwanda	MAXIMA PRINTING & GENERAL SUPPLY LTD	Office equipment	35,924.17
Rwanda	PANDORA HARDTMAN	Management and admin services	44,550.00
Rwanda	PRINTEX LTD	Editorial, design, graphic services	35,400.47
Senegal	CREFAT CENTRE DE RECHERCHE EN ECONOMIE	Education and training services	31,951.00
Senegal	HOTEL DES ALMADIES	Education and training services	38,771.18
Senegal	MAMATH GAYE & FRERES	Power generation machinery	40,364.45
Senegal	OFBD MARKETING-COMMUNICATION	Management and admin services	47,136.74
Senegal	PNUD SENEGAL	Building and maintenance services	137,293.53
Senegal	SALLA MALICK / CABINET L.A. CONSULT	Management and admin services	49,873.44
Senegal	WORLD NEWS NETWORK	Management and admin services	35,000.00
Sierra Leone	ABBRIST CONSTRUCTION	Management and admin services	80,595.47
Sierra Leone	Aiah Lebbie Sosokoeneh	Education and training services	58,615.38
Sierra Leone	ASSIL TRADING	Management and admin services	182,758.92
Sierra Leone	BINTASSCO	Management and admin services	62,880.68
	COMPLETE SOLUTIONS	-	
Sierra Leone		IT and communications equipment	33,442.00
Sierra Leone	J M S ENG & CONST ENT	Management and admin services	49,943.34
Sierra Leone	JESSIE ALUSINE KABIA	Education and training services	108,755.47
Sierra Leone	JOEL EDMUNDS	Management and admin services	41,116.97
Sierra Leone	JOSDELVIA TRADING&CONS ENTERPRISES	Building and maintenance services	59,085.22
Sierra Leone	JOSDELVIA TRADING&CONS ENTERPRISES	Management and admin services	103,044.57
Sierra Leone	LEONE CONSTRUCTION	Management and admin services	125,085.35
Sierra Leone	LONMAC INVESTMENT	Management and admin services	40,757.31
Sierra Leone	MOBAWA CONSTRUCTION ENTERPRISES	Management and admin services	111,495.35
Sierra Leone	SELLAH CONSTRUCTION COMPANY LTD	Building and maintenance services	57,780.62
Sierra Leone	SELLAH CONSTRUCTION COMPANY LTD	Management and admin services	38,043.52
Sierra Leone	SIERRA LEONE NATIONAL PETROLEUM LIMITED	Public sector related services	36,060.00
Sierra Leone	YA-MARIE INVESTMENT & GENERAL MERCHAND	Management and admin services	44,509.25
Sierra Leone	YESHU INVESTMENT SL	Management and admin services	32,453.49
	GAVIN WILLIS JONES	-	
Singapore		Management and admin services	30,000.00
Singapore	MATTHEW PETER TAYLOR	Management and admin services	71,060.00
Slovakia	ALY ABD ELMEGID MAHMOUD SHAIMAA	Management and admin services	45,714.24
Somalia	EAST AFRICA SHIPPING COMPANY	Transportation, storage, mail services	42,971.00
South Africa	Birchwood Hotel	Building and maintenance services	135,477.94
South Africa	BURLINGTON DATAPRINT P/L	Editorial, design, graphic services	48,943.07
South Africa	DELL COMPUTERS	IT and communications equipment	37,958.06
South Africa	EGHT-TRAKK GROUP PTY LTD	Management and admin services	43,058.37
South Africa	ENTERPRISES UNIVERSITY OF PRETORIA (PTY)	Management and admin services	97,461.93
South Africa	HYDRO EXECUTIVE APARTMENT PTY LTD	Building and maintenance services	60,607.80
South Africa	JHI VUKILE TRUST ACCOUNT	Building and maintenance services	56,072.40
South Africa	LIPPY'S INTOUCH STATIONERS	Management and admin services	39,147.70
South Africa	MTN Service Provider (Pty)Ltd	Public sector related services	51,426.62
South Africa	OMEGA DIGITAL TECHNOLOGIES (PTY) LTD	Office equipment	36,005.92
South Africa	PAPRIKA GRAPHICS & COMMUNICATIONS	Editorial, design, graphic services	39,447.42
South Africa	SAFAIDS	Management and admin services	30,000.00
South Africa	SPAZAEVENTS CC T/A SPAZA MAIN ACCOUNT	•	30,056.24
		Building and maintenance services	
South Africa	THABANI NDEBELE NJALO	Management and admin services	52,500.00
South Africa	THE RELEVANCE NETWORK	Management and admin services	48,571.33
South Africa	WILLEM DANIEL VAN WYK	Management and admin services	39,001.29
South Africa	WINGS CORPORATE TRAVEL (PTY) LTD	Transportation, storage, mail services	31,533.87
South Sudan	REDCO COMPANY LIMITED	Furniture	54,525.00
South Sudan	UNIVERSAL HYDRO ENG & CONSTRS	Building and maintenance services	59,696.00
Spain	HOUSE MATIC SL	Building and maintenance services	46,750.00
Spain	HOUSE MATIC SL	Transportation, storage, mail services	19,250.00
Spain	IRENE RODRIGUEZ	Management and admin services	41,800.00
Spain	JORDI DEL BAS AVELLANEDA	Management and admin services	100,800.00
Spain	PROYECTO KALU	Education and training services	43,200.00
Spain	SPANISH KITS COMPANY S L	Medical equipment	272,249.09
Spain	SPANISH KITS COMPANY S L	Transportation, storage, mail services	92,815.45
Sri Lanka	RESIDENT REPRESENTATIVE UNDP	Building and maintenance services	36,752.58
Sudan	AHMED ABDALLA MOHAMED	Building and maintenance services	90,000.00
		=	
Sudan	ALNAFORA FOR MEDICAL COLTD	Public order and security services	33,665.53
Sudan	ALNAFORA FOR MEDICAL CO LTD	Medical equipment	48,734.86
Sudan	Black Gold Logistics Co.Ltd	Transportation, storage, mail services	94,743.22
Sudan	CANACTION ENTERPRISE LTD	Building and maintenance services	83,500.00
Sudan	CANACTION ENTERPRISE LTD	Transportation, storage, mail services	45,793.00
Sudan	FULL MARK TRADING & SERVICES CO LTD	Power generation machinery	42,500.00
Sudan	POWER SOURCE CO	Power generation machinery	65,000.00
Sudan	REETAL DEVELOPMENT CO LTD	Medical equipment	901,673.60
Sudan	SUDASAT	Public sector related services	31,200.00
Sudan	UNHCR	Building and maintenance services	39,357.49
Sudan	UNITED NATIONS MISSION IN SOUTH SUDAN	Building and maintenance services	333,481.60
Sudan	WFP EMERGENCY OPERATION IN SUDAN	Public sector related services	80,210.00
			22,= :2:00



Location of supplier UNFPA continued	Supplier name	Category description	PO value (USD)
Sudan	WFP EMERGENCY OPERATION IN SUDAN	Transportation, storage, mail services	34,000.00
Sweden	FLOWMINDER	Organizations and clubs	162,136.00
Switzerland	ALISON KING ZOLLINGER	Management and admin services	35,750.00
Switzerland	HENRICA ALEXANDRINA F. M. JANSEN	Management and admin services	149,600.00
Switzerland	International Computing Centre	Engineering and research services	75,000.00
Switzerland	SWISS TROPICAL AND PUBLIC HEALTH	Organizations and clubs	87,930.00
Syrian Arab Republic	AL-TOUBIIYAT ESTABLISHMENT	Medical equipment	69,702.13
Syrian Arab Republic	Al Amin Medical Instruments Co.Ltd.	Electrical systems components	79,875.00
Syrian Arab Republic	BAROUD PHARMA/MHD SUBHI BAROUD	Pharmaceuticals, contraceptives, vaccines	36,849.10
Syrian Arab Republic	CENTER OF INTERNATIONAL TRADE L L C	Medical equipment	43,105.17
Syrian Arab Republic	ENERTEC-MHD ANAS AL-HAFFAR	Medical equipment	1,692,952.12
Syrian Arab Republic	ENERTEC-MHD ANAS AL-HAFFAR	Transportation, storage, mail services	740.00
Syrian Arab Republic	FERAS WANNOUS	Pharmaceuticals, contraceptives, vaccines	63,921.52
Syrian Arab Republic	Four Seasons Hotel Damascus	Building and maintenance services	377,400.80
Syrian Arab Republic	Four Seasons Hotel Damascus	Management and admin services	53,650.80
Syrian Arab Republic	GLOBAL ENGINEERING COMPANY	Building and maintenance services	222,269.00
Syrian Arab Republic	ITC PHARMA AHMAD BAALBAKI DRUGSTORE	Pharmaceuticals, contraceptives, vaccines	43,749.20
Syrian Arab Republic	LOAI KHAMIS	Management and admin services	30,000.00 204,000.00
Syrian Arab Republic Syrian Arab Republic	MALEK KAMEL AMARI/AMARIMED MOHAMAD BAHAH AND HIS PARTNER	Electrical systems components	129,896.91
Syrian Arab Republic Syrian Arab Republic	PUZANT YACOUBIAN GROUP	Electrical systems components Medical equipment	224,000.00
Syrian Arab Republic	SHAREKAT KHADRAA WA BAHLAWAN/HAYA	Electrical systems components	32,700.00
Syrian Arab Republic	SHAREKAT KHADRAA WA BAHLAWAN/HAYA	Medical equipment	83,376.00
Tajikistan	LLC "TAJMOTORS"	Motor vehicles and parts	49,922.00
Thailand	INGO NEU	Management and admin services	81,000.00
Thailand	INNOLATEX (THAILAND) CO LTD	Apparel, luggage and personal care	159,406.45
Thailand	INNOLATEX (THAILAND) CO LTD	Transportation, storage, mail services	18,681.00
Thailand	JASON ANDREW HALLMAN	Management and admin services	32,000.00
Thailand	SJS FINE IMPORTS CO LTD	Motor vehicles and parts	31,348.01
Thailand	SURETEX LIMITED	Apparel, luggage and personal care	1,797,109.64
Thailand	SURETEX LIMITED	Transportation, storage, mail services	304,168.40
Thailand	UN ESCAP	Building and maintenance services	345,180.00
Turkey	INTRA BILISIM SAN VE TIC A S	IT and communications equipment	35,260.00
Turkey	RAM DIS TICARET A S	Industrial manufacturing services	4,298,107.00
Turkey	RAM DIS TICARET A S	Medical equipment	2,161,822.50
Turkey	RAM DIS TICARET A S	Transportation, storage, mail services	209,950.00
Turkey	SERENAS ULUSLARARASI KONGRE ORGANIZASYON		37,081.75
Uganda	AFRI-PADS (UGANDA) LTD	Power generation machinery	39,050.00
Uganda	AFRI-PADS (UGANDA) LTD	Transportation, storage, mail services	45,475.00
Uganda	AH CONSULTING LTD	Management and admin services	48,750.00
Uganda	CGS ENTERPRISES U LTD	Medical equipment	80,370.00
Uganda	CGS ENTERPRISES U LTD	Office equipment	393,300.00
Uganda	CGS ENTERPRISES U LTD	Organizations and clubs	312,813.00
Uganda	CGS ENTERPRISES U LTD	Pharmaceuticals, contraceptives, vaccines	135,800.00
Uganda	CGS ENTERPRISES U LTD	Transportation, storage, mail services	5,588.24
Uganda	GRAPHIC SYSTEMS U LTD	Editorial, design, graphic services	111,914.28
Uganda	HEALTH TUTORS' COLLEGE MULAGO	Education and training services	107,782.06
Uganda	ICT CREATIVES LTD	Management and admin services	45,344.37
Uganda	IMPERIAL GOLF VIEW HOTEL	Organizations and clubs	41,536.00
Uganda	JH SERVICES LTD	Medical equipment	46,776.29
Uganda	KYOPA GENERAL MERCHANDISE	Office equipment	48,089.48
Uganda	MID WORLD ENTERPRISES	Office equipment	46,871.11
Uganda	MTN UGANDA LIMITED	Public sector related services	34,459.00
Uganda	NATIONAL ENVIRONMENT FUND	Building and maintenance services	261,252.00
Uganda	RANDBERG HOLDINGS LTD	Office equipment	48,976.23
Uganda	STANBIC BANK	Travel, food and lodging	37,274.07
Uganda	TPS UGANDA LTD	Organizations and clubs	49,920.00
Ukraine	TESPRO LCC	Medical equipment	40,905.20
United Arab Emirates	INTERNATIONAL SOS (GULF) WLL	Transportation, storage, mail services	49,641.01
United Arab Emirates	MIX TELEMATICS MIDDLE EAST FZE	Motor vehicles and parts	78,060.00 5.224.74
United Arab Emirates United Arab Emirates	UN WFP - DUBAL	IT and communications equipment	5,224.74
	UN WFP - DUBAI	Management and admin services	25,758.25
United Arab Emirates United Kingdom of Great Britain and Northern	UN WFP - DUBAI	Organizations and clubs Motor vehicles and parts	2,168.82 79,464.88
United Kingdom of Great Britain and Northern		Transportation, storage, mail services	6,466.00
United Kingdom of Great Britain and Northern		Management and admin services	31,980.00
United Kingdom of Great Britain and Northern		Education and training services	47,829.00
United Kingdom of Great Britain and Northern		Editorial, design, graphic services	49,840.00
United Kingdom of Great Britain and Northern		Management and admin services	30,000.00
United Kingdom of Great Britain and Northern		Office equipment	38,500.00
United Kingdom of Great Britain and Northern		Management and admin services	99,980.00
United Kingdom of Great Britain and Northern	` ,	Management and admin services	47,456.00
United Kingdom of Great Britain and Northern		Organizations and clubs	154,739.40
ŭ	In LIVERPOOL SCHOOL OF TROPICAL MEDICINE	Management and admin services	39,736.00
United Kingdom of Great Britain and Northern		Published products	35,200.68
United Kingdom of Great Britain and Northern		Transportation, storage, mail services	2,754.07
United Kingdom of Great Britain and Northern		Management and admin services	33,390.00
United Kingdom of Great Britain and Northern		Financial and insurance services	2,669,200.00
United Kingdom of Great Britain and Northern		Management and admin services	203,900.00
United Kingdom of Great Britain and Northern		Organizations and clubs	127,799.00
United Kingdom of Great Britain and Northern		Public sector related services	31,500.00
United Kingdom of Great Britain and Northern		Transportation, storage, mail services	2,066.00
•	In OGILVY & MATHER GROUP (HOLDINGS) LTD	Management and admin services	206,217.00
United Kingdom of Great Britain and Northern	Ire ONEWORLD UK	Management and admin services	43,640.00



Location of supplier	Supplier name	Category description	PO value (USD)
UNFPA continued			
-	orthern In ORGANISATION DEVELOPMENT & RESEARCH LTD	Management and admin services	222,172.12
United Kingdom of Great Britain and No	orthern In PAMELA STEELE ASSOCIATES LTD	Management and admin services	187,760.01
United Kingdom of Great Britain and No	orthern In PAMELA STEELE ASSOCIATES LTD	Organizations and clubs	96,390.00
United Kingdom of Great Britain and No		Management and admin services	37,800.00
ü	orthern In THE FEMALE HEALTH COMPANY	Apparel, luggage and personal care	3,857,570.00
•	orthern In THE FEMALE HEALTH COMPANY	Transportation, storage, mail services	93,936.00
United Republic of Tanzania	CELLO INDUSTRIES (T) LTD	Motor vehicles and parts	36,663.62
United Republic of Tanzania	HEALTH AND DEVELOPMENT	Management and admin services	31,679.64
United Republic of Tanzania	MOCUBA ENTERPRISES CO LTD	Motor vehicles and parts	143,968.44
United States of America	605 3RD AVE FEE LLC	Building and maintenance services	4,404,630.60
United States of America	605 3RD AVE FEE LLC	Public sector related services	1,657,369.40
United States of America	ALTIRNAO INC	Engineering and research services	146,920.00
United States of America	ALTIRNAO INC	Management and admin services	90,000.00
United States of America	ANDREW SEIBERT BILLO	Management and admin services	36,000.00
United States of America	APPLAUSE AFRICA COMMUNICATIONS LLC	Management and admin services	45,500.00
United States of America	ARIES COMPUTER SYSTEMS, INC	Management and admin services	642,527.40
United States of America	AVENIR HEALTH INC	Management and admin services	36,930.10
United States of America	CARAHSOFT TECHNOLOGY CORPORATION	Engineering and research services	73,850.00
United States of America	CHASTAIN MANN	Management and admin services	37,500.00
United States of America	COMMERCIUM TECHNOLOGY, INC.	Engineering and research services	49,000.00
United States of America	COMMERCIUM TECHNOLOGY, INC.	Management and admin services	65,000.00
United States of America	CULINART INC	Printing, photo and AV equipment	3,480.00
United States of America	CULINART INC	Travel, food and lodging	110,447.96
United States of America	CYBER KORP INC.	Engineering and research services	122,375.00
United States of America	CYBER KORP INC.	Management and admin services	80,000.00
United States of America	DELL MARKETING L.P.	Engineering and research services	39,174.96
United States of America	DELL MARKETING L.P.	IT and communications equipment	72,234.48
United States of America	EGON ZEHNDER INTERNATIONAL INC	Management and admin services	90,000.00
United States of America	EGON ZEHNDER INTERNATIONAL INC	Politics and civic affairs services	115,000.00
United States of America	Emerging Markets Communications	Organizations and clubs	40,839.42
United States of America	Emerging Markets Communications	Public sector related services	36,229.92
United States of America	ERIN K GERBER	Management and admin services	38,500.00
United States of America	FISHER BROTHERS CLEANING SERVICES	Industrial cleaning services	230,302.76
United States of America	GAUMARD SCIENTIFIC COMPANY	Medical equipment	69,264.00
United States of America	GAUMARD SCIENTIFIC COMPANY	Transportation, storage, mail services	6,763.87
United States of America	GLEN COVE MANSION HOSPITALITY LLC	Education and training services	35,289.00
United States of America	GLOBAL CROSSING TELECOMMUNICATIONS INC	Public sector related services	90,000.00
United States of America	HYATT CORPORATION AS AGENT OF HYATT	Travel, food and lodging	47,783.96
United States of America	ICF MACRO INC	Management and admin services	448,290.28
United States of America	INDIAN OCEAN PROPERTIES LLC	Building and maintenance services	127,925.00
United States of America	INTERNATIONAL HOUSE	Education and training services	68,767.02
United States of America	INTERNATIONAL SOLUTIONS GROUP	Editorial, design, graphic services	40,125.00
United States of America	INTERNATIONAL SOLUTIONS GROUP	Education and training services	89,094.00
United States of America	INTERNATIONAL SOLUTIONS GROUP	Engineering and research services	40,000.00
United States of America	INTERNATIONAL SOLUTIONS GROUP	Management and admin services	241,975.00
United States of America	INTERNATIONAL SOS ASSISTANCE INC	Management and admin services	30,000.00
United States of America	JAMES E FITZGERALD INC	Building and maintenance services	53,388.49
United States of America	JHPIEGO	Transportation, storage, mail services	48,210.62
United States of America	JULIE A FRECCERO	Management and admin services	33,128.00
United States of America	KPMG LLP	Organizations and clubs	107,344.00
United States of America	LAURA WEDEEN	Management and admin services	33,390.00
United States of America	LEIGH ASHLEY LIPSCOMB	Management and admin services	40,607.74
United States of America	LENOVO UNITED STATES INC	IT and communications equipment	133,425.00
United States of America	LINKEDIN CORPORATION	Politics and civic affairs services	31,800.00
United States of America	MARGARET F TEMPEST	Management and admin services	30,250.00
United States of America	MARRIOTT INTERNATIONAL	Building and maintenance services	19,072.00
United States of America	MARRIOTT INTERNATIONAL	Travel, food and lodging	23,736.08
United States of America	MASSACHUSETTS INSTITUTE OF TECHNOLOGY	Management and admin services	31,735.00
United States of America	medgyn international	Medical equipment	72,275.00
United States of America	medgyn international	Transportation, storage, mail services	1,211.00
United States of America	MICROSOFT LICENSING, GP	Engineering and research services	167,334.38
United States of America	MOHAMED ABDEL-AHAD	Management and admin services	42,918.00
United States of America	NETWORK DYNAMICS INC	IT and communications equipment	114,202.57
United States of America	OFFICE MAX	Office equipment	40,000.00
United States of America	OLD AMERICAN INCORPORATED	Engineering and research services	156,248.36
United States of America	PA CONSULTING GROUP INC	Organizations and clubs	133,250.00
United States of America	PANAMERICA COMPUTERS INC	Engineering and research services	33,455.26
United States of America	PFIZER OVERSEAS LLC (EXPORT DIVISION)	Pharmaceuticals, contraceptives, vaccines	2,474,672.00
United States of America	PFIZER OVERSEAS LLC (EXPORT DIVISION)	Transportation, storage, mail services	120,542.00
United States of America	PLANSON INTERNATIONAL CORPORATION	IT and communications equipment	384,602.00
United States of America	PLANSON INTERNATIONAL CORPORATION	Management and admin services	7,590.00
United States of America	PLANSON INTERNATIONAL CORPORATION	Office equipment	1,153.00
United States of America	PLANSON INTERNATIONAL CORPORATION	Printing, photo and AV equipment	39,756.00
United States of America	PLANSON INTERNATIONAL CORPORATION PLANSON INTERNATIONAL CORPORATION	Public sector related services	3,680.00
United States of America	PLANSON INTERNATIONAL CORPORATION PLANSON INTERNATIONAL CORPORATION	Transportation, storage, mail services	43,799.00
United States of America United States of America	PROGRAPHICS, INC.	Editorial, design, graphic services	182,374.10
United States of America			1,750.00
United States of America United States of America	PROGRAPHICS, INC.	Management and admin services	58,948.78
	PROGRAPHICS, INC.	Published products Engineering and research services	
United States of America	PROMENET INC	Engineering and research services	42,933.70
United States of America	RESEARCH PERIODICALS & BOOK SERVICES	Published products	99,719.34
United States of America	RESEARCH PERIODICALS & BOOK SERVICES	Transportation, storage, mail services	26,127.09
United States of America	RUTH FERTIG	Management and admin services	36,500.00
United States of America	SADA SYSTEMS INC	Engineering and research services	331,830.00
United States of America	SAMUEL CLARK JR	Management and admin services	36,192.00



Location of supplier UNFPA continued	Supplier name	Category description	PO value (USD)
United States of America	SERVICE NOW INC	Management and admin services	46,200.00
United States of America	SIFY TECHNOLOGIESNORTHAMERICACORPORATION		32,850.00
United States of America	SIFY TECHNOLOGIESNORTHAMERICACORPORATIO	•	79,425.00
United States of America	SKILLSOFT	Education and training services	44,337.86
United States of America	T-MOBILE(FORMERLY VOICESTREAM WIRELESS)	Public sector related services	138,000.00
United States of America	T and T Computer Consulting Services LLC	Management and admin services	180,000.00
United States of America	TGI Office Automation	IT and communications equipment	44,674.00
United States of America	TIDES CENTER	Editorial, design, graphic services	69,999.60
United States of America	ULTRAVIRGO CREATIVE LLC	Editorial, design, graphic services	36,000.00
United States of America	UN ECLACSantiago	Management and admin services	36,550.00
United States of America	UN WOMEN	Management and admin services	40,000.00
United States of America	UNOPS	Management and admin services	48,940.00
United States of America	VERIZON	Public sector related services	115,000.00
United States of America	VICOM COMPUTER SERVICES INC	Engineering and research services	30,430.00
United States of America	WOMEN DELIVER INC	Management and admin services	34,294.96
United States of America	YAKOV M SKOLNICK DBA LEADERSHIP FOR NEW	Education and training services	30,000.00
Venezuela (Bolivarian Republic of)	HACIENDA LA TRINIDAD PARQUE C	Travel, food and lodging	54,137.49
Viet Nam Viet Nam	CT CP TT NGHIEN CUU CHINH SACH & PT FRANCISCUS NOIJ	Management and admin services	39,651.88
Viet Nam		Management and admin services	33,670.00
Viet Nam	INSTITUTE OF SOCIAL AND MEDICAL STUDIES NGO THI KHANH	Management and admin services Management and admin services	70,577.60 32,821.90
Yemen	ALRAEDH FOR DRUGS AND MEDI.EQUI.P	Organizations and clubs	244,311.04
Yemen	MAS FREIGHT INTERNATIONAL	Transportation, storage, mail services	462,849.00
Yemen	MOHAMMED ALI MOHAMMED SOUAILAH	Building and maintenance services	36,000.00
Yemen	MOSTAFA FATH FOR CLOTHES AND CHOES IMP	Medical equipment	138,750.00
Yemen	MUSTAFA SAEED FATH	Medical equipment	105,777.69
Yemen	STALLION SECURITY	Industrial cleaning services	34,850.00
Yemen	STALLION SECURITY	Public order and security services	34,850.00
Yemen	YEMPAK FOR PACKING&TRANSPORTATION	Management and admin services	144,076.00
Zambia	CHAMINUKA LODGE	Building and maintenance services	32,722.48
Zambia	CRESTA GOLFVIEW HOTEL	Education and training services	30,339.99
Zambia	FACTORY ONE DESIGN LTD	Office equipment	42,086.69
Zambia	MY HEALTH PHARMACY LIMITED	Medical equipment	49,092.74
Zambia	SANDYS CREATION GARDEN CENTRE	Building and maintenance services	44,677.86
Zambia	UNDP ZAMBIA	Building and maintenance services	142,693.65
Zambia	UNDP ZAMBIA	Management and admin services	237,137.00
Zimbabwe	A D MEDICAL SUPPLIERS P/L	Medical equipment	30,686.80
Zimbabwe	LIGHTHOUSE PRINT	Editorial, design, graphic services	77,827.00
Zimbabwe	OLD MUTUAL INSURANCE COMPANY (PRIVATE)	Financial and insurance services	41,426.55
Zimbabwe	Print Dynamix	Editorial, design, graphic services	35,000.00
Zimbabwe	PRINTWORKS PVT LTD	Editorial, design, graphic services	32,821.00
Zimbabwe	SABLE PRESS P/L	Editorial, design, graphic services	42,508.60
Zimbabwe	UN WORLD FOOD PROGRAMME	Transportation, storage, mail services	31,894.48
UNHCR			
Afghanistan	ABDULLAH RA	Structures, construction components	50,000.00
Afghanistan	ABED WAHED BROTHERS LTD	Fuels and lubricants etc.	42,000.00
Afghanistan	AFGHAN DIAMOND LOGISTIC SERVICES COMPANY	Food and beverage products	46,932.48
Afghanistan	AFGHAN DIAMOND LOGISTIC SERVICES COMPANY	Management and admin services	35,620.00
Afghanistan	Afghan National Police	Public order and security services	171,080.35
Afghanistan	Afghan Telecom ALI SHANG MSP	Engineering and research services Management and admin services	38,556.00 4,554,869.00
Afghanistan	FIDHA LTD	-	38,243.00
Afghanistan	HAJI MOHAMMAD NAIM	Security and safety equipment Management and admin services	30,000.00
Afghanistan Afghanistan	HART SECURITY LIMITED	Public order and security services	2,066,714.17
Afghanistan	IDG SECURITY MIDDLE EAST FZC	Public order and security services	690,000.00
Afghanistan	KALIMULLAH	Management and admin services	36,000.00
Afghanistan	MANSOOR HAROON LOGISTIC SERVICE CO.	Structures, construction components	138,715.20
Afghanistan	MOHAMMAD DAWOOD	Management and admin services	30,000.00
Afghanistan	MOHAMMAD DAWOOD	Structures, construction components	30,000.00
Afghanistan	MOHAMMAD SHARIF WARDAK LTD	Apparel, luggage and personal care	32,400.00
Afghanistan	NASEEM AZIMI CONSTRUCTION COMPANY	Building and maintenance services	517,942.00
Afghanistan	National Afghan Police for HCR Office	Public order and security services	213,808.82
Afghanistan	NEMATULLAH	Structures, construction components	80,000.00
Afghanistan	NO LEMON	Management and admin services	61,959.00
Afghanistan	OBAIDULLAH KHOSTI LOGISTIC COMPANY	Transportation, storage, mail services	75,145.00
Afghanistan	SAID FAWAD	Management and admin services	50,000.00
Afghanistan	STRATEX HOSPITALITY CORPORATE	Structures, construction components	462,938.00
Afghanistan	SUN PETROL LTD	Fuels and lubricants etc.	59,400.00
Afghanistan	TELECOM DEVELOPMENT COMPANY AFGHANISTAN	I Engineering and research services	64,658.17
Afghanistan	UN Protection Unit (UNPU)	Public order and security services	38,512.14
Afghanistan	UNDP REPRESENTATIVE IN AFGHANISTAN	Management and admin services	308,990.99
Afghanistan	UNITED NATIONS ASSISTANCE MISSION IN AFG	Transportation, storage, mail services	35,702.50
Afghanistan	UNITED NATIONS WORLD FOOD PROGRAMME	Transportation, storage, mail services	33,158.69
Afghanistan	ZADRAN GROUP OF COMPANIES	Building and maintenance services	59,497.90
Albania	Albiola shpk	Apparel, luggage and personal care	30,470.69
Albania	Alcani	Apparel, luggage and personal care	230,128.46
Albania	AN & RA	Apparel, luggage and personal care	41,124.63
Albania	BAHAS Itd	Building and maintenance services	33,043.00
Albania	GAMA+MBM shpk	Apparel, luggage and personal care	145,024.74
Albania	himi shpk	Apparel, luggage and personal care	243,919.01
Albania	Interoffice shpk	Apparel, luggage and personal care	60,926.78
Albania	R&T shpk	Engineering and research services	135,758.45
Albania	UNDP Albania	Management and admin services	70,252.00
Algeria	SARL BOUGUERRA BOIS DE L'EST	Structures, construction components	122,957.39



Agenta SAPILLIDAE FLA (RRD) Structures, contractation components 50,490.0	Location of supplier UNHCR continued	Supplier name	Category description	PO value (USD)
Agenta		SARI LLIYMETAL CROLID	Structures construction components	504 640 28
Apperal	~			
Applied DANIELY AGAINT Management and admin services 390.000	-		•	
Appoint	-			
Agricultum	-		•	
Ameniels Ameniels Ameniels Methoperated and durin services 0,000.00 Austration And Companion Law (MICE APPRING) And Methoperated and durin services 0,000.00 Austration ACRD Companion Law (MICE APPRING) And Methoperated and durin services 0,450.00 Austration (MICE APPRING) PROPERTY AND TRACES (MICE APPRING) Assistant (MICE APPRING) PROPERTY AND TRACES (MICE APPRING) Austration (MICE APPRING) PROPERTY AND TRACES (MICE APPRING) Austration (MICE APPRING) PROPERTY AND TRACES (MICE APPRING) Austration (MICE APPRING) And AUSTRALIA AUSTRA	-			
Amenda MR Corporation to Man vertices and ports (25,475.2 Autoritation ARR Corporation to Man vertices and ports (25,475.2 Autoritation ARR Corporation to Man vertices and ports (25,475.2 Autoritation CODAN LTD CODAN	· ·		· · · · ·	
Australia				
Australia CDDNA*1 TO. POPART MENT IO POPERION APPARS AND TRADE Australia MACAMA, Mesissa MACAMA, Mesissa MACAMA, Mesissa MACAMA, Mesissa CULLINANE, Pease Michael CUL		UNDP ARMENIA	Management and admin services	40,000.00
Australia MAGDAM, Melleria MAGDAM, Melleria MAGDAM, Melleria MAGDAM, Melleria MAGDAM, Melleria VODAFAUE Francisco Fr	Australia	ARB Corporation Ltd.	Motor vehicles and parts	235,475.20
Australia	Australia	CODAN LTD.	IT and communications equipment	1,519,705.22
Austrais CULLIANAE, Penars Michael CULLIANAE, Penars Michael CULLIANAE, Penars Michael Financia ed insurances services 43,320. Austria CULLIANAE, Penars Michael Financia ed insurances services 43,320. Austria Austria CULLIANAE, Penars Michael Financia ed insurances services 43,320. Austria Austria Austria Austria Austria Austria Austria Austria Austria ELIE SERVICE LLG Education and training services 43,920. Austria Financia education services 43,920. Austria	Australia	DEPARTMENT OF FOREIGN AFFAIRS AND TRADE	Management and admin services	64,517.52
Austria CLILLANNE, Penere Michael Financial and insurance services 4,30,000 Austria SCHAMERERGE, VALERIE Management and aims resolutes 8,98,100 Austria UNOV Management and aims resolutes 8,98,100 Austria UNOV Management and aims resolutes 8,98,100 Austria Commission Commission 1,98,100 Austria MEDICULIS MMM Pharmacouticulos, contraceptives, vacories 20,86,260 Austria MEDICULIS MMM Pharmacouticulos, contraceptives, vacories 20,83,38 Austria MEDICULIS MMM Pharmacouticulos, contraceptives, vacories 20,86,260 Austria MEDICULIS MMM Pharmacouticulos, contraceptives 20,86,260 Austria MEDICULIS MMM Pharmacouticulos 20,86,260	Australia	McADAM, Melissa	Financial and insurance services	54,490.00
Austria CULLNAYE Pears Mohale Financial and insurance services 43,200 Austria SCHAMBERDERY LALERIE Management and admin services 6,87,13 Austria LINOY Management and admin services 6,87,13 Austria Management and admin services 3,43,89 Austria Management and admin services 2,45,25 Austria Management and admin services 2,70,000 Austria Management and admin services 2,70,000 Austria Management and admin services 3,73,25 Austria Management and admin services 3,73,26 Austria Management	Australia			65,000.00
Austral SCHAMBERCER, VALERIE Management and drinn services 498.14.3	Austria	CULLINANE. Pearse Michael		48,320.00
Austria UNOV Management and admin services 59,5010 Azerbaljan ELITE SERVICE LLC Education and training services 30,6010 Azerbaljan FLI GPTCAL Pharmounchicals, contractives 30,6016 Azerbaljan FULI OFTCAL Pharmounchicals, contractives 30,6016 Azerbaljan MEDICULIS MMM Hamagement and admin services 40,8016 Azerbaljan VRS LLC Education and training services 20,303 Azerbaljan VRS LLC Management and admin services 20,303 Bahrani MAD OMAR HAFEZ AL NESNAS Management and admin services 20,303 Barrande ADA Landellan Appreciation of the properties of the propert				
Aparthalian ABUT ALIB BRANYEV Management and admin services 69,000 Aparthalian ELITE SERVICE LIC Education and fraining services 30,450 30,450 30,450 30,450 30,450 30,450 30,450 33,328 33,338 33,3		·		
Azerbaijsin			•	
Azenbalgin	·			
Azenbajan GRAND SERVICE LLC Management and admin services 3,335.8 Azenbajan MEDICUJB MMM Management and admin services 20,000.0 Azenbajan MEDICUJB MMM Pharmacouticals, contraceptives, vaccines 41,921.9 Azenbajan VRS LLC Execution and training services 22,203.0 Azenbajan VRS LLC Execution and training services 22,203.0 Bargladesh VRS LLC Management and admin services 22,203.0 Bargladesh Bargladesh Maloral Morren Lavyers Asso Management and admin services 15,560.0 Bargladesh Creat International FLATEZ AND BROTHERS FLLMS STATION Fuse sand Intrincate etc. 70,797.3 Bargladesh FAYEZ AND BROTHERS FLLMS STATION Fuse and Intrincate etc. 70,979.3 Bargladesh MS SA SAZAS MARIA Management and admin services 37,749.2 Bargladesh MS SA SAZAS MARIA Management and admin services 37,749.2 Bargladesh MS SA SAZAS MARIA Management and admin services 37,749.2 Bargladesh MS SA SAZAS MARIA Management and admin services 49,			<u> </u>	
Azentasjan MEDICU BIMMM Management and darbin services 29,808 a Azentasjan WEDICU BIMM Pharmacucitisch, contraceptives, vaccinetes 4,925-10 Azentasjan VRS LLC Education and fraining services 5,230-3 Barglidesh AZU Limited ARA Limited 4,050-10 Barglidesh Crust International Sports and promoral care 18,560-00 Barglidesh GRIJAM MURSHED Management and admin services 5,784-25 Barglidesh MIN SABULLAR PETER-RISE Management and admin services 5,784-25 Barglidesh MIN SABULLAR PETER-RISE Management and admin services 5,784-25 Barglidesh MIN SABULLAR PETER-RISE Fulls and Unbriants etc. 20,008-10 Barglidesh MIN SABULLAR PETER-RISE Fulls and Unbriants etc. 20,008-10 Barglidesh MIN SABULLAR PETER-RISE </td <td>·</td> <td></td> <td>·</td> <td></td>	·		·	
Aparbaligin	•		•	
Azenbaijan VRS LLC Education and training services 52,232,3 Bahrain IMAD OMAR HAFEZ AL NESNAS Management and admin services 92,452,1 Bahrain IMAD OMAR HAFEZ AL NESNAS Management and admin services 87,100,00 Bargiadech Brigatech Brigatech Management and admin services 10,500,00 Bargiadech Brigatech Management and admin services 10,500,00 Bargiadech FAYEZ AND BROTHERS FILLING STATION Fulls and Malacratis etc. 77,973,3 Bargiadech GRULAM MURSHED Management and admin services 53,586,2 Bargiadech Mis SADULAH ENTERPRISE Management and admin services 53,586,2 Bargiadech Mis S. AZAM TRADERS Management and admin services 42,288,8 Bargiadech Mis Cagtrant Constructions Fulls and Malacratis etc. 80,341,2 Bargiadech Mis Cagtrant Constructions Full surface and admin services 42,288,8 Bargiadech Mis Cagtrant Construction Full surface and admin services 53,240,2 Bargiadech Mis Cagtrant Services Cleaning services 53	Azerbaijan	MEDICLUB MMM	Management and admin services	209,609.81
VRS LLC	Azerbaijan	MEDICLUB MMM	Pharmaceuticals, contraceptives, vaccines	41,921.96
Bahrain	Azerbaijan	VRS LLC	Education and training services	52,320.35
Bahrain	Azerbaijan	VRS LLC	Management and admin services	92,452.14
Bangladesh	•		-	710,000.00
Bangladesh			<u> </u>	86,173.23
Bangladesh	•			
Bangladesh	-	·	<u> </u>	
Bangladesh GHULAM MURSHED Management and admin services 53,58,68,58 Bangladesh MS AS DULAH ENTERPRISE Management and admin services 37,749 2 Bangladesh MS S.S. AZAM TRADERS Management and admin services 49,286,8 Bangladesh MS CAZAM TRADERS Management and admin services 49,286,8 Bangladesh MS CAZAM TRADERS Pure and Urbicants etc. 90,341 4 Bangladesh MS VAHIYA STORE Cleaning equipment 51,522 5 Capacity of the Color of t	-			
Bangladesh MS S. AZAM TRADERS Management and admin services 40,286.8 Bangladesh MS S. AZAM TRADERS Management and admin services 40,286.8 Bangladesh MS S. AZAM TRADERS Management and admin services 40,286.8 Bangladesh MS. YAMPA STORE Cleaning equipment 51,521.2 Bangladesh MS. YAMPA STORE Cleaning equipment 51,521.2 Bangladesh S. M. ENTERPRISE Fuels and lubricants etc. 200,06.06.0 Bangladesh Unique Charlot Mills Fuels and lubricants etc. 200,06.06.0 Bangladesh Unique Charlot Mills Fuels and lubricants etc. 200,06.06.0 Balguim ALPINTER Domestic applances and electronics 2, 605,891.2 Belgium ALPINTER Maleria Internation and International Alpinters 2, 200,06.00.0 Belgium ALPINTER Maleria Internation and International equipment 3, 200,072,420.0 Belgium ALPINTER Sports and recreational equipment 3, 207,242.0 Belgium BALGANINE HOUSE S.A. Transportation, storage malervices 3, 208,080.0 Belgium PARADELA.TORICES, Ma Antonis M Financial and insurance services 5, 50,000.0 Belgium BALGANINE HOUSE S.A. Transportation, storage malervices 5, 50,000.0 Belgium Schelbaut, Francoise Management and admin services 5, 50,000.0 Belgium Schelbaut, Francoise Management and admin services 5, 50,000.0 Belgium Tetris Discision and Paragement and admin services 6, 53,777.0 Belgium UNIVERSITE CATHOLOGUE DE LOUVAIN Management and admin services 6, 53,777.0 Belgium UNIVERSITE CATHOLOGUE DE LOUVAIN Management and admin services 6, 53,777.0 Belgium UNIVERSITE CATHOLOGUE DE LOUVAIN Management and admin services 6, 53,777.0 Bonsia and Herzegovima Autohit d.o.o. Sarajevo Motor vehicles and parts 6, 68,977.0 Bonsia and Herzegovima Autohit d.o.o. Sarajevo Motor vehicles and parts 6, 68,977.0 Bonsia and Herzegovima SPEAS TO O.O. Building and maintenance services 6, 52,55. Belgium UNIVERSITE CATHOLOGUE DE LOUVAIN Motor vehicles and parts 6, 68,977.0 Bonsia and Her	-			
Bangladesh MS S.S. AZAM TRADERS Management and admin services 9,3414 Bangladesh MS. CyAHTA STORE Cleaning equipment 51,521.2 Bangladesh MS. CyAHTA STORE Cleaning equipment 51,521.2 Bangladesh Unique Charkof Mills Fuels and lubricants etc. 200,088,	-		•	
Bangladesh Mis. Caytan Constructions Fuels and lubricants etc. 90,341.4 Bangladesh Mis. YAHIVA STORE Cleaning equipment 51,521.2 Bangladesh S. M. ENTERPRISE Fuels and lubricants etc. 200,088.0 Bangladesh Unique Charlof Mills Fuels and lubricants etc. 38,081.2 Belgium ALPINTER Domestic appliances and electronics 2,605,891.2 Belgium ALPINTER Material handling machinery 307,242.0 Belgium ALPINTER Material handling machinery 307,245.0 Belgium ALPINTER Sports and recreational equipment 8,072,450.0 Belgium BURO PROJECT NV Furniture 37,240.0 Belgium BURO PROJECT NV Furniture 37,240.0 Belgium OURNALINE HOUSE S.A. Management and admin services 110,576.2 Belgium NV Rabbal SA Transportation, storage, mail services 365,197.5 Belgium NV Rabbal SA Transportation, storage, mail services 55,000.0 Belgium SMARTER NOT HARDER Education and training services 224,000.0 Belgium SMARTER NOT HARDER Education and training services 224,000.0 Belgium STANSEL PROJECT SA BUILD BUILDING and maintenance services 73,300.0 Belgium TETRIS DESIGN & BUILD BUILDING and maintenance services 73,300.0 Belgium TETRIS DESIGN & BUILD BUILDING and maintenance services 73,300.0 Belgium AUTO NUIC d.o. Mostar Motor vehicles and parts 66,587.7 Bosnia and Herzegovina AUTO NUIC d.o. Mostar Motor vehicles and parts 66,687.7 Bosnia and Herzegovina BUNJO d.o. Building and maintenance services 66,587.7 Bosnia and Herzegovina SPINEX DOO CELIC Furniture 33,010.9 Bosnia and Herzegovina SPINEX DOO CELIC Furniture 34,024.5 Bosnia and Herzegovina SPINEX DOO CELIC Furniture 34,024.5 Bosnia and Herzegovina SPINEX DOO CELIC Furniture 34,024.5 Bosnia and Herzegovina	-		<u> </u>	
Bangladesh	•		<u> </u>	
Bangladesh	-	•		
Bangladesh Unique Charkol Mills Fuels and fubricantes etc. 3,80,612 Belgium ALPINTER Domestic appliances and electronics 2,08,68,912 Belgium ALPINTER Material handling machinery 3,07,242,00 Belgium ALPINTER Spots and recreational equipment 9,072,420 Belgium ALPINTER Structures, construction components 2,280,950,00 Belgium BURO PROLECT NV Furniture 37,000,00 Belgium OORNALINE HOUSE'S A. Management and admin services 365,197.5 Belgium PARADELA-TORICES, Ms Antonia M Financial and insurance services 550,000,00 Belgium SMARTER NOT HARSDER Education and training services 224,000,00 Belgium SISCHEBBAUL, Francoise Management and admin services 37,300,00 Belgium TETRIS DESIGN & BUILD Building and maintense services 70,447.5 Belgium HUNIVERSITE CATHOLIQUE DEL QUVAIN Management and admin services 36,577.0 Bersin and Herzegovina Auton IVIC d.o.o. More will sea and parts 46,889.7 Bosnia and Herzegovina	Bangladesh		Cleaning equipment	
Belgium ALPINTER Domestic appliances and electronics 2,605,891,20 Belgium ALPINTER Material handling meter activation. 3,072,450,00 Belgium ALPINTER Sports and recreational equipment 8,072,450,00 Belgium BURO PROLECT NY Furniture 37,240,00 Belgium ORNALINE HOUSE S.A. Management and admin services 110,752,00 Belgium PARADELA-TORICES, Ma Antonia M Financial and insurance services 355,197,5 Belgium PARADELA-TORICES, Ma Antonia M Financial and insurance services 350,197,5 Belgium SIAPERT NOT HARDER Education and training services 224,000,0 Belgium TETRIS DESIGN & BUILD Building and maintenance services 37,000,0 Belgium TETRIS DESIGN & BUILD Building and maintenance services 47,477,7 Berlgium LINVERSITE CATHOLUQUE DE LOUVAIN Management and admin services 47,477,7 Berlgium LINVERSITE CATHOLUQUE DE LOUVAIN Management and admin services 47,477,7 Berlgium LINVERSITE CATHOLUQUE DE LOUVAIN Management and admin services 47,677	Bangladesh	S. M. ENTERPRISE	Fuels and lubricants etc.	209,068.02
Belgium	Bangladesh	Unique Charkol Mills	Fuels and lubricants etc.	38,061.27
Belgium ALPINTER Sports and recreational equipment 8,072,450.0 Belgium ALPINTER Structures, construction components 2,880,950.0 Belgium BURO PROJECT NV Furniture 37,240.0 Belgium CORNALINE HOUSE S.A. Management and admin services 365,197.9 Belgium PARADELA-TORICES, Ms Antonia M Financial and inscrease services 365,197.9 Belgium SMARTER NOT HARDER Education and training services 224,000.0 Belgium TETRIS DESIGN 8 BUILD Building and maintenance services 70,417.9 Belgium TETRIS DESIGN 8 BUILD Building and maintenance services 70,417.9 Belgium TETRIS DESIGN 8 BUILD Building and maintenance services 70,417.9 Berlgium INVERSITE CATHOLUGIE DE LOUVAIN Management and mine services 65,357.7 Berlgium AUTO NUIC d.o. 0. Mostar Motor vehicles and parts 65,357.7 Bornia and Herzegovina AUTO NUIC d.o. 0. Mostar Motor vehicles and parts 66,345.8 Bornia and Herzegovina SENEX DOO CELIC Furniture 33,010.9	Belgium	ALPINTER	Domestic appliances and electronics	2,605,891.20
Belgium ALPINTER Structures, construction components 2,880,850.0 Belgium BURO PROJECT NV Furniture 37,240.0 Belgium CORNALINE HOUSE S.A. Management and admin services 110,5762.2 Belgium PARADELA-TORICES, Ms. Antonia M Financial and insurance services 55,000.0 Belgium SMATER NOT HARDER Education and training services 224,000.0 Belgium Sitchelbaul, Fancoise Management and admin services 37,300.0 Belgium TETRIS DESIGNA BUILD Building and maintenance services 37,300.0 Belgium UNIVERSITE CATHOLIQUE DE LOUVAIN Management and admin services 65,357.7 Belgium UNIVERSITE CATHOLIQUE DE LOUVAIN Management and admin services 65,357.7 Belgium UNIVERSITE CATHOLIQUE DE LOUVAIN Management and admin services 65,357.7 Belgium UNIVERSITE CATHOLIQUE DE LOUVAIN Management and admin services 65,357.7 Bosnia and Herzegovina Authol d.o. Sarajevo Motor vehicles and parts 46,688.7 Bosnia and Herzegovina SUND O.O. Building and maintenance services	Belgium	ALPINTER	Material handling machinery	307,242.00
Belgium ALPINTER Structures, construction components 2,880,850.0 Belgium BURO PROJECT NV Furniture 37,240.0 Belgium CORNALINE HOUSE S.A. Management and admin services 110,5762.2 Belgium PARADELA-TORICES, Ms. Antonia M Financial and insurance services 55,000.0 Belgium SMATER NOT HARDER Education and training services 224,000.0 Belgium Sitchelbaul, Fancoise Management and admin services 37,300.0 Belgium TETRIS DESIGNA BUILD Building and maintenance services 37,300.0 Belgium UNIVERSITE CATHOLIQUE DE LOUVAIN Management and admin services 65,357.7 Belgium UNIVERSITE CATHOLIQUE DE LOUVAIN Management and admin services 65,357.7 Belgium UNIVERSITE CATHOLIQUE DE LOUVAIN Management and admin services 65,357.7 Belgium UNIVERSITE CATHOLIQUE DE LOUVAIN Management and admin services 65,357.7 Bosnia and Herzegovina Authol d.o. Sarajevo Motor vehicles and parts 46,688.7 Bosnia and Herzegovina SUND O.O. Building and maintenance services	Belgium	ALPINTER	Sports and recreational equipment	8,072,450.00
Belgium	Belgium	ALPINTER	Structures, construction components	2,880,950.00
Belgium OCRNALINE HOUSE S.A. Management and admin services 110,576.2 Belgium PARADELA-TORICES, M. Antonia M. Financial and insurance services 55,000.0 Belgium SMARTER NOT HARDER Education and training services 224,000.0 Belgium Stichelbaut, Francoise Management and admin services 37,000.0 Belgium TETRIS DESIGN & BUILD Building and maintenance services 70,447.5 Belgium UNIVERSITE CATHOLIQUE DE LOUVAIN Management and admin services 65,557.7 Bosnia and Herzegovina AUTO NUIC d.o. o. Mostar Bosnia and Herzegovina AUTO NUIC d.o. o. Mostar Bosnia and Herzegovina BUNJO d.o.o. Motor vehicles and parts 68,049.6 Bosnia and Herzegovina BUNJO d.o.o. Motor vehicles and parts 68,049.6 Bosnia and Herzegovina BUNJO d.o.o. Motor vehicles and parts 68,049.6 Bosnia and Herzegovina BUNJO d.o.o. Motor vehicles and parts 68,049.6 Bosnia and Herzegovina BUNJO d.o.o. Motor vehicles and parts 68,049.6 Bosnia and Herzegovina SPICAS COLOCELC Furniture 33,010.9 Bosnia and Herzegovina SPICAS COLOCELC Furniture 30,040.5 Bosnia and Herzegovina SPICAS COLOCELC Furniture 30,040.5 Bosnia and Herzegovina SPICAS COLOCELC Furniture 30,040.5 Bosnia and Herzegovina SPICAS SPICAS SPICAS COLOCELC Furniture 30,040.5 Bosnia and Herzegovina SPICAS SPIC	•			
Belgium NY Reibel SA Transportation, storage, mail services 365,197.5 Belgium PARADELA-TORICES, Ms Antonia M Financial and irrance services 55,000.0 Belgium SAMATER NOT HARDER Education and training services 224,000.0 Belgium SIADEN SAMATER NOT HARDER Education and training services 224,000.0 Belgium TETRIS DESIGN & BUILD Building and maintenance services 37,300.0 Belgium TETRIS DESIGN & BUILD Building and maintenance services 70,447.5 Belgium UNIVERSITE CATHOLICUE DE LOUVAIN Management and admin services 65,357.7 Bosnia and Herzegovina Auto Nulice and parts 46,689.7 Bosnia and Herzegovina Autohit d.o., Sarajevo Motor vehicles and parts 46,689.7 Bosnia and Herzegovina BUNJO d.o., Motor vehicles and parts 46,689.7 Bosnia and Herzegovina SAPLAST D.O. Building and maintenance services 54,288.8 Bosnia and Herzegovina SAPLAST D.O. Building and maintenance services 42,888.8 Bosnia and Herzegovina SAPLAST D.O. Building and maintenance services 49,726.4 Bosnia and Herzegovina SAPLAST D.O. CELIC Furniture 33,010.9 Bosnia and Herzegovina SNECSAR, Gjoko Financial and insurance services 49,726.4 Botswana Jumbo Francistown Laboratory and testing equipment 30,024.5 Botswana Jumbo Francistown Laboratory and testing equipment 30,024.5 Botswana SHARPVIEW PTYLTD Food and beverage products 120,125.0 Botswana University of Botswana Financial and admin services 65,525.5 Brazil Maria Emilia Accioli Nobre Bretan Financial and admin services 65,525.5 Brazil Walter Production of the State	<u> </u>			
Belgium PARADELA-TORICES, Ms Antonia M Financial and Insurance services 224,000.0 Belgium SMARTER NOT HARDER Education and training services 224,000.0 Belgium Stichelbaut, Francoise Management and admin services 37,300.0 Belgium TETRIS DESIGN & BUILD Building and maintenance services 70,447.5 Belgium UNIVERSITE CATHOLIQUE DE LOUVAIN Management and admin services 65,357.7 Bosnia and Herzegovina AUTO NUIC d.o.o. Mostar Motor vehicles and parts 46,689.7 Bosnia and Herzegovina BUNJO d.o. Mostar Motor vehicles and parts 46,689.7 Bosnia and Herzegovina BUNJO d.o. Mostar Motor vehicles and parts 46,689.7 Bosnia and Herzegovina BUNJO d.o. Mostar Motor vehicles and parts 46,689.7 Bosnia and Herzegovina SAPLAST D.O. Building and maintenance services 54,288.8 Bosnia and Herzegovina SENEX DOO CELIC Furniture 33,010.9 Bosnia and Herzegovina SENEX DOO CELIC Furniture 33,010.9 Bosnia and Herzegovina SENEX DOO CELIC Furniture 33,010.9 Bosnia and Herzegovina SENEX DOO CELIC Furniture 30,024.5 Bostawana Jumbo Francistown Laboratory and testing equipment 30,024.5 Bostawana Jumbo Francistown Laboratory and testing equipment 30,024.5 Bostawana Jumbo Francistown Laboratory and testing equipment 30,024.5 Brazil Maria Emilia Accioli Nobre Bretan Financial and insurance services 65,525.5 Brazil Maria Emilia Accioli Nobre Bretan Financial and insurance services 76,525.0 Brazil VII. PROPAGANDA LTDA Management and admin services 76,525.0 Brazil VII. PROPAGANDA LTDA Management and admin services 76,525.0 Brazil VII. PROPAGANDA LTDA Management and admin services 96,525.5 Brazil VII. PROPAGANDA LTDA Management and admin services 91,525.0 Burkina Faso BFA ECODIS SA FUNCTION FARES PARTICIPACOES LTDA Ma	•		-	
Belgium Stichelbaut, Francoise dangement and admin services 37,300.0 Belgium Stichelbaut, Francoise Management and admin services 37,300.0 Belgium TETRIS DESIGN & BUILD Building and maintenance services 70,447.5 Belgium UNIVERSITE CATHOLIQUE DE LOUVAIN Management and admin services 65,357.7 Mosnia and Herzegovina AUTO NUIC d.o. Mostar Motor vehicles and parts 36,707.0 Bosnia and Herzegovina Auto NuiC d.o. Mostar Motor vehicles and parts 46,889.7 Motor vehicles and parts 49,899.8 Motor vehicles and parts 49,899.	<u> </u>			
Belglum Stichelbaut, Francoise Belglum TETRIS DESIGN & BUILD Building maintenance services 70,447.5 Belglum UNIVERSITE CATHOLIQUE DE LOUVAIN Management and admin services 65,357.7 Bosnia and Herzegovina AUTO NUIC d.o. o. Mostar Motor Verhicles and parts 36,707.0 Bosnia and Herzegovina BUNJO d.o. 0 Motor verhicles and parts 46,689.7 Bosnia and Herzegovina BUNJO d.o. 0 Motor verhicles and parts 68,498.6 Bosnia and Herzegovina SAPLAST D.O. 0 Building and maintenance services 54,288.8 Bosnia and Herzegovina SAPLAST D.O. 0 Building and maintenance services 54,288.8 Bosnia and Herzegovina SENEX DOO CELIC Furniture Bosnia and Herzegovina SENEX DOO CELIC Furniture SENES DOO CELIC Furniture SENES DOO CELIC Furniture Bosnia and Herzegovina SENEX DOO CELIC Furniture Sonia and Herzegovina SENEX DOO CELIC Furniture Sonia and Herzegovina SHARPVIEW PTY LTD Food and beverage products 10,125.0 Botswana Jumbo Francistown Laboratory and testing equipment 30,242.6 Botswana SHARPVIEW PTY LTD Food and beverage products 120,125.0 Botswana University of Botswana Financial and insurance services 65,225.5 Brazil Maria Emilia Accioli Nobre Bretan Financial and insurance services 40,000.0 Brazil VMI. PROPAGANDA LTDA Management and admin services 47,682.5 Brazil VS INVESTIMENTOS E PARTICIPACOES LTDA Management and admin services 47,682.5 Brazil VS INVESTIMENTOS E PARTICIPACOES LTDA Management and admin services 48,768.2.5 Brazil Surkina Faso BFA ECODIS SA Fuels and lubricants etc. 42,851.7 Burkina Faso BFA EGSN (WEND PAANGA) Public order ads escurity services 224,120.0 Burkina Faso BFA EGSN (WEND PAANGA) Public order ads escurity services 24,120.0 Burkina Faso BFA SONABELE SUSONABEL Public and security services 51,902.7 Burkina Faso BFA SONABELE SUSONABEL Public and security services 51,902.7 Burkina Faso BUNDA SANEERE COUNCIL (DRC) Financial and insurance services 51,902.7 Burkina Faso BURKINA FASONABEL SURVERI	•			
Belgium TETRIS DESIGN & BUILD Management and admin services 65,357.7 Bosnia and Herzegovina AUTO NUIC d.o.o. Mostar Motor vehicles and parts 36,707.0 Bosnia and Herzegovina AUTO NUIC d.o.o. Mostar Motor vehicles and parts 46,888.7 Bosnia and Herzegovina BUNJO d.o.o. Motor vehicles and parts 46,888.7 Bosnia and Herzegovina BUNJO d.o.o. Motor vehicles and parts 46,888.7 Bosnia and Herzegovina BUNJO d.o.o. Motor vehicles and parts 46,888.7 Bosnia and Herzegovina SAPLAST D.O.O. Building and maintenance services 54,288.8 Bosnia and Herzegovina SENEX DOO CELIC Furiture in uransce services 49,726.4 Bosnia and Herzegovina SENEX DOO CELIC Furiture in uransce services 49,726.4 Bosnia and Herzegovina SENEX DOO CELIC Furiture in uransce services 49,726.4 Bosnia and Herzegovina SENEX DOO CELIC Furiture in uransce services 49,726.4 Botswana Jumbo Francistow Laboratory and testing equipment 30,924.5 Botswana Jumbo Francistow Laboratory and testing equipment 30,924.5 Botswana Juniversity of Botswana Financial and insurance services 40,000.0 Brazil Will PROPAGANIDA LTDA Maria Emilia Accioli Nobre Bretan Financial and insurance services 45,525.5 Brazil VIM. PROPAGANIDA LTDA Management and admin services 76,923.0 Burkina Faso BASNEERE COMMERCE INTERNATIONAL Apparel, luggage and personal care 36,535.3 Burkina Faso BFA ECODIS SA Fuels and University of Botswana Francis and insurance services 224,128.0 Burkina Faso BFA SOCIL PANGULE MOHAMED Management and admin services 24,128.0 Burkina Faso BFA SOCIL PANGULE MOHAMED Management and admin services 51,922.0 Burkina Faso BFA SOCIL PANGULE MOHAMED Management and admin services 51,922.7 Burkina Faso BFA SOCIL PANGULE MOHAMED Management and admin services 51,922.7 Burkina Faso DANISH REFUGEE COUNCIL (RC) Financial and insurance services 51,922.7 Burkina Faso BFA SOCIL PANGULE MOHAMED Management and admin services 61,000.1 Burkina Faso DANISH REFUGEE COUNCIL (RC) Financial and insurance services 51,922.7 Burkina Faso BFA SOCIL PANGULE MOHAMED Management and admin services 61,000.1 Burkina	•		9	
Belgium UNIVERSITE CATHOLIQUE DE LOUVAIN Management and admin services 65,357.7 Bosnia and Herzegovina AUTO NUIC d.o. o. Mostar Motor vehicles and parts 36,707.0 Bosnia and Herzegovina BUNJO d.o. Motor Motor vehicles and parts 46,889.7 Bosnia and Herzegovina BUNJO d.o. Motor vehicles and parts 66,049.6 Bosnia and Herzegovina BUNJO d.o. Motor vehicles and parts 66,049.6 Bosnia and Herzegovina SPUNJO d.o. Building and maintenance services 54,288.8 Bosnia and Herzegovina SENEX DOO CELIC Furniture 33,010.9 Busiding and maintenance services 49,726.4 Botswana SHEGAR, Gjoko Financial and insurance services 49,726.4 Botswana Jumbo Francistown Laboratory and testing equipment 30,924.5 Botswana Jumbo Francistown Laboratory and testing equipment 30,924.5 Botswana Horversity of Botswana Financial and insurance services 40,000.0 Botswana University of Botswana Financial and insurance services 40,000.0 Brazil Maria Emilia Accioli Nobre Bretan Financial and insurance services 40,000.0 Brazil VML PROPAGANDA LTDA Management and admin services 87,682.5 Brazil VML PROPAGANDA LTDA Management and admin services 76,923.0 Brazil VSINVESTIMENTOS E PARTICIPACOES LTDA Management and admin services 76,923.0 Burkina Faso BASNEERE COMMERCE INTERNATIONAL Apparel, luggage and personal care 36,535.3 Burkina Faso BFA ECODIS SA Fuels and lubricants etc. 42,851.7 Burkina Faso BFA SOGLI PANGUEBA MOHAMED Management and admin services 224,122.0 Burkina Faso BFA SOGLI PANGUEBA MOHAMED Management and admin services 51,982.7 Burkina Faso BFA SOGLI PARGUEBA MOHAMED Management and admin services 51,982.7 Burkina Faso BFA SOGLI PARGUEBA MOHAMED Management and admin services 51,982.7 Burkina Faso BFA SOGLI PARGUEBA MOHAMED Management and admin services 51,982.7 Burkina Faso BFA SOGLI PARGUEBA MOHAMED Management and admin services 51,982.7 Burkina Faso BFA SOGLI PARGUEBA MOHAMED Management and admin services 51,982.7 Burkina Faso BAS SOGLI PARGUEBA MOHAMED Management and admin services 32,989.8 Burundi BURUNDI QUALITY STOVES Furbura Management and admin se	•			
Bosnia and Herzegovina AUTO NUIC d.o.o. Mostar Motor vehicles and parts 36,707.0 Bosnia and Herzegovina Autohit d.o.o. Sarajevo Motor vehicles and parts 46,689.7 Bosnia and Herzegovina SPLAST D.O.O. Building and maintenance services 52,288.8 Bosnia and Herzegovina SPLEX DOO CELIC Furniture 33,010.9 Bosnia and Herzegovina SNEGAR, Gjoko Financial and insurance services 49,726.4 Botswana Jumbo Francistown Laboratory and testing equipment 30,304.5 Botswana SHARPVIEW PTY LTD Food and beverage products 120,125.0 Botswana University of Botswana Financial and insurance services 65,525.5 Brazil Maria Emilia Accioli Nobre Bretan Financial and insurance services 65,525.5 Brazil VML PROPAGANDA LTDA Management and admin services 87,682.5 Burkina Faso BASNEERE COMMERCE INTERNATIONAL Apparel, luggage and personal care 36,533.3 Burkina Faso BFA ECSIN, UNEND PAANGA) Public order and security services 224,122.0 Burkina Faso BFA SONABELSONABEL Pubres				
Bosnia and Herzegovina BUNJO d.o.o. Sarajevo Motor vehicles and parts 68,049.6 Bosnia and Herzegovina BUNJO d.o.o. Motor vehicles and parts 68,049.6 Bosnia and Herzegovina SAPLAST D.O.O. Building and maintenance services 54,288.8 Bosnia and Herzegovina SENEX DOO CELIC Furniture 33,010.9 Bosnia and Herzegovina SNEGAR, Gjoko Financial and insurance services 49,726.4 Botswana Jumbo Francistown Laboratory and testing equipment 39,924.5 Botswana Jumbo Francistown Laboratory and testing equipment 39,924.5 Botswana SHARPVIEW PTY LTD Food and beverage products 120,125.0 Botswana University of Botswana Financial and insurance services 65,525.5 Brazil Maria Emilia Accioil Nobre Bretan Financial and insurance services 40,000.0 Brazil Willer More Agna Maria Emilia Accioil Nobre Bretan Financial and insurance services 40,000.0 Brazil Willer More Agna Maria Emilia Accioil Nobre Bretan Financial and insurance services 40,000.0 Brazil Willer More Agna Maria Emilia Accioil Nobre Bretan Financial and insurance services 40,000.0 Brazil VS INVESTIMENTOS E PARTICIPACOES LTDA Management and admin services 76,923.0 Burkina Faso BASNEERE COMINERCE INTERNATIONAL Apparel, lugage and personal care 36,535.3 Burkina Faso BFA EGODIS SA FILES AGNA FILES	•		•	
Bosnia and Herzegovina SUNJO d.o. Motor vehicles and parts 54,288 8 Bosnia and Herzegovina SAPLAST D.O.O. Building and maintenance services 54,288 8 Bosnia and Herzegovina SEMEX DOO CELIC Furniture 33,010.9 Bosnia and Herzegovina SEGAR, Gjoko Financial and insurance services 49,726 4 Botswana Jumbo Francistown Labroatory and testing equipment 30,924 5. Botswana Jumbo Francistown Labroatory and testing equipment 30,924 5. Botswana University of Botswana Financial and insurance services 65,252 5. Botswana University of Botswana Financial and insurance services 40,000.0 Brazil Mania Emilia Accioli Nobre Bretan Financial and insurance services 40,000.0 Brazil WML PROPAGANDA LTDA Management and admini services 87,622 5. Brazil VML PROPAGANDA LTDA Management and admin services 87,622 5. Burkina Faso BASNEERE COMMERCE INTERNATIONAL Apparel, luggage and personal care 36,533 3. Burkina Faso BFA ECODIS SA FIA ESSN (WEND PAANGA) Public order and security services 224,128 0. Burkina Faso BFA EGSN (WEND PAANGA) Public order and security services 224,128 0. Burkina Faso BFA SOGLI PANGUEBA MOHAMED Management and admini services 40,100.1 Burkina Faso BFA SOGLI PANGUEBA MOHAMED Management and admini services 40,100.1 Burkina Faso BFA SOGLI PANGUEBA MOHAMED Management and admini services 51,982.7 Burkina Faso BFA SOGLI PANGUEBA MOHAMED Management and admini services 51,982.7 Burkina Faso DANISH REFLIGEE COUNCIL (DRC) Financial and insurance services 51,700.0 Burkina Faso BFA SONABELISONABEL Public sector related services 51,982.7 Burkina Faso DANISH REFLIGEE COUNCIL (DRC) Financial and insurance services 61,543.6 Burundi BURUNDI QUALITY STOVES Fuels and lubricants etc. 61,543.6 Burundi BURUNDI QUALITY STOVES Fuels and lubricants etc. 61,543.6 Burundi BURUNDI QUALITY STOVES Fuels and lubricants etc. 61,543.8 Burundi NIMPAGARITSE MARIE GORETH Management and admini services 33,343.4 Cameroon CAPR EN Andre Management and admini services 33,343.4 Cameroon CAPR EN Andre Management and admini services 33,343.4 Cameroon CAPR EN Andre MA	-	AUTO NUIC d.o.o. Mostar	Motor vehicles and parts	
Bosnia and Herzegovina SAPLAST D.O.C. Building and maintenance services SA 288.8 Bosnia and Herzegovina SENEX DOO CELIC Furniture 33,010.9 Sonsia and Herzegovina SNEGAR, Gjoko Financial and insurance services 49,726.4 Botswana Jumbo Francistown Laboratory and testing equipment 30,924.5 Botswana SHARPVIEW PTY LTD Food and beverage products 120,126.0 Botswana University of Botswana University of Botswana Financial and insurance services 65,525.5 Brazil Mania Emilia Accioli Nobre Bretan Financial and insurance services 40,000.0 Brazil VS. INVESTIMENTOS E PARTICIPACOES LTDA Management and admin services 87,682.5 Brazil VS. INVESTIMENTOS E PARTICIPACOES LTDA Management and admin services 87,682.5 Brazil VS. INVESTIMENTOS E PARTICIPACOES LTDA Management and admin services 87,682.5 Brazil Surkina Faso BASNEERE COMMERCE INTERNATIONAL Apparel, luggage and personal care Burkina Faso BFA ECODIS SA Fuels and lubricants etc. 42,851.7 Burkina Faso BFA EGSN (WEND PAANGA) Public order and security services 224,128.0 Burkina Faso BFA SOGLI PANGUEBA MOHAMED Management and admin services 40,101.0 Burkina Faso BFA SOGLI PANGUEBA MOHAMED Management and admin services 40,101.0 Burkina Faso BFA SOGLI PANGUEBA MOHAMED Management and admin services 51,982.7 Burkina Faso	Bosnia and Herzegovina	Autohit d.o.o. Sarajevo	Motor vehicles and parts	46,689.73
Bosnia and Herzegovina SENEX DOO CELIC Furniture 33,010.9 Sonsia and Herzegovina SNEGAR, Gjoko Financial and insurance services 49,726.4 Botswana Jumbo Francistown Laboratory and testing equipment 30,924.5 Botswana SHARPVIEW PTY LTD Food and beverage products 120,125.0 Botswana University of Botswana Financial and insurance services 65,525.5 Brazil Maria Emilia Accioli Nobre Bretan Financial and insurance services 40,000.0 Brazil VML PROPAGANDA LTDA Management and admin services 76,923.0 Burkina Faso BASNEERE COMMERCE INTERNATIONAL Apparel, luggage and personal care 36,535.3 Brazil Surkina Faso BASNEERE COMMERCE INTERNATIONAL Apparel, luggage and personal care 36,535.3 Burkina Faso BFA ECON (WEND PAANGA) Public order and security services 224,128.0 Burkina Faso BFA SOGLI PANGUEBA MOHAMED Management and admin services 40,100.1 Burkina Faso BFA SOGLI PANGUEBA MOHAMED Management and admin services 40,100.1 Burkina Faso BFA SOGLI PANGUEBA MOHAMED Management and admin services 40,100.1 Burkina Faso BFA SONABEL/SONABEL Public sector related services 51,982.7 Burkina Faso BFA SONABEL/SONABEL Public sector related services 51,982.7 Burkina Faso DANISH REFUGEE COUNCIL (DRC) Financial and insurance services 51,700.0 Burkina Faso UNDP REPRESENTATIVE C/PNUD Management and admin services 32,289.9 Burkina Faso UNDP REPRESENTATIVE C/PNUD Management and admin services 45,430.6 Burundi AFRICA HUMANITARIAN ACTION - AHA Management and admin services 688,870.0 Burundi BURUNDI OUALITY STOVES Fuels and lubricants etc. 501,541.9 Burundi NITERPETROL BURUNDI FUEL EDLV. Management and admin services 688,870.0 Burundi NITERPETROL BURUNDI FUEL BOLV. Management and admin services 688,870.0 Burundi NITERPETROL BURUNDI FUEL BOLV. Management and admin services 688,870.0 Burundi NITERPETROL BURUNDI FUEL BOLV. Management and admin services 688,870.0 Burundi NITERPETROL BURUNDI FUEL BOLV. Management and admin services 333,343.4 Cameroon CARG OMANAGEMENT SERVICES LTD Transportation, storage, mail services 31,945.5 Cameroon CARG OMANAGEMENT SERVIC	Bosnia and Herzegovina	BUNJO d.o.o.	Motor vehicles and parts	68,049.60
Bosnia and Herzegovina SNEGAR, Gjoko Financial and insurance services 49.726.4 Botswana Jumbo Francistown Laboratory and testing equipment 30,924.5 Botswana SHARPVIEW PTY LTD Food and beverage products 120,125.0 Botswana University of Botswana Financial and insurance services 65,525.5 Botswana University of Botswana Financial and insurance services 65,525.5 Brazil Maria Emilia Accioli Nobre Bretan Financial and insurance services 40,000.0 Brazil VML PROPAGANDA LTDA Management and admin services 76,923.0 Brazil VS INVESTIMENTOS E PARTICIPACOES LTDA Management and admin services 76,923.0 Burkina Faso BASNEERE COMMERCE INTERNATIONAL Apparel, luggage and personal care 36,535.3 Burkina Faso BFA ECODIS SA FINERE COMMERCE INTERNATIONAL Apparel, luggage and personal care 36,535.3 Burkina Faso BFA ECODIS SA FINER COMMERCE INTERNATIONAL Public order and security services 224,128.0 Burkina Faso BFA SORLE PANGUEBA MOHAMED Management and admin services 40,100.1 Burkina Faso BFA SONABELI-SONABEL Public sector related services 51,920.7 Burkina Faso BFA SONABELI-SONABEL Public sector related services 51,920.7 Burkina Faso DANISH REFUGEE COUNCIL (DRC) Financial and insurance services 51,700.0 Burkina Faso UNDP REFUSESNITATIVE C/PNUD Management and admin services 38,298.9 Burkina Faso UNDP REPRESENTATIVE C/PNUD Management and admin services 68,870.0 Burundi BURUNDI QUALITY STOVES Fuels and lubricants etc. 501,541.9 Burundi DURUNDI QUALITY STOVES Fuels and lubricants etc. 501,541.9 Burundi BURUNDI QUALITY STOVES Fuels and lubricants etc. 514,994.8 Burundi NITERPETROL BURUNDI FUELDORATION ET LE DEV. Management and admin services 68,870.0 Burundi NITERPETROL BURUNDI FUELDORATION ET LE DEV. Management and admin services 68,870.0 Burundi NITERPETROL BURUNDI FUELDORATION ET LE DEV. Management and admin services 129,000.0 Burundi NITERPETROL BURUNDI FUELDORATION ET LE DEV. Management and admin services 129,000.0 Burundi NITERPETROL BURUNDI FUELDORATION ET LE DEV. Management and admin services 129,393.43.4 Cameroon CAMITOYOTA MANAGEMENT	Bosnia and Herzegovina	SAPLAST D.O.O.	Building and maintenance services	54,288.82
Botswana Jumbo Francistown Laboratory and testing equipment 30,924.5 Botswana SHARPVIEW PTY LTD Food and beverage products 120,125.0 Botswana University of Botswana Financial and insurance services 65,525.5 Brazil Maria Emilia Accioli Nobre Bretan Financial and insurance services 40,000.0 Financial and insurance services 50,525.5 Brazil WINEPSTIMENTOS E PARTICIPACOES LTDA Management and admin services 76,923.0 Burkina Faso BASNEERE COMMERCE INTERNATIONAL Apparel, luggage and personal care 36,535.3 Burkina Faso BFA ECODIS SA FINENTIA Faso BFA ECODIS SA FURINA Faso BFA EGSN (WEND PAANGA) Public corder and security services 224,128.0 Burkina Faso BFA SOGLI PANGUEBA MOHAMED Management and admin services 40,100.1 Burkina Faso BFA SOGLI PANGUEBA MOHAMED Management and admin services 40,100.1 Burkina Faso BFA SOGLI PANGUEBA MOHAMED Management and admin services 51,982.7 Burkina Faso BFA SOMBEL/SONABEL Public sector related services 51,982.7 Burkina Faso DANISH REFUGEE COUNCIL (DRC) Financial and insurance services 51,700.0 Burkina Faso DANISH REFUGEE COUNCIL (DRC) Financial and insurance services 33,298.9 Burkina Faso UNDP REPRESENTATIVE C/PNUD Management and admin services 45,430.6 Burundi BURUNDI QUALITY STOVES Fuels and lubricants etc. 501,541.9 Burundi BURUNDI QUALITY STOVES Fuels and lubricants etc. 501,541.9 Burundi BURUNDI QUALITY STOVES Fuels and lubricants etc. 547,984.8 Burundi INTERPETRIC BURUNDI Fuels and lubricants etc. 547,984.8 Burundi UNITED NATIONS DEVELOPMENT PROGRAMME Management and admin services 333,334.4 Gameroon ERCO TECHNOLOGY SARL Power generation machinery 400,854.6 Burundi UNITED NATIONS DEVELOPMENT PROGRAMME Management and admin services 333,334.4 Cameroon CARGO MANAGEMENT SERVICES LTD Transportation, storage, mail services 31,945.5 Cameroon DAMCO CAMEROON S.A Transportation, storage, mail services 31,945.5 Cameroon DAMCO CAMEROON S.A Transportation, storage, mail services 31,945.5 Cameroon ETS BOUBAKARY HAROUNA Bullding and maintenance services 32,516.1	Bosnia and Herzegovina	SENEX DOO CELIC	Furniture	33,010.97
Botswana Jumbo Francistown Laboratory and testing equipment 30,924.5 Botswana SHARPVIEW PTY LTD Food and beverage products 120,125.0 Botswana University of Botswana Financial and insurance services 65,525.5 Brazil Maria Emilia Accioli Nobre Bretan Financial and insurance services 40,000.0 Financial and insurance services 50,525.5 Brazil WINEPSTIMENTOS E PARTICIPACOES LTDA Management and admin services 76,923.0 Burkina Faso BASNEERE COMMERCE INTERNATIONAL Apparel, luggage and personal care 36,535.3 Burkina Faso BFA ECODIS SA FINENTIA Faso BFA ECODIS SA FURINA Faso BFA EGSN (WEND PAANGA) Public corder and security services 224,128.0 Burkina Faso BFA SOGLI PANGUEBA MOHAMED Management and admin services 40,100.1 Burkina Faso BFA SOGLI PANGUEBA MOHAMED Management and admin services 40,100.1 Burkina Faso BFA SOGLI PANGUEBA MOHAMED Management and admin services 51,982.7 Burkina Faso BFA SOMBEL/SONABEL Public sector related services 51,982.7 Burkina Faso DANISH REFUGEE COUNCIL (DRC) Financial and insurance services 51,700.0 Burkina Faso DANISH REFUGEE COUNCIL (DRC) Financial and insurance services 33,298.9 Burkina Faso UNDP REPRESENTATIVE C/PNUD Management and admin services 45,430.6 Burundi BURUNDI QUALITY STOVES Fuels and lubricants etc. 501,541.9 Burundi BURUNDI QUALITY STOVES Fuels and lubricants etc. 501,541.9 Burundi BURUNDI QUALITY STOVES Fuels and lubricants etc. 547,984.8 Burundi INTERPETRIC BURUNDI Fuels and lubricants etc. 547,984.8 Burundi UNITED NATIONS DEVELOPMENT PROGRAMME Management and admin services 333,334.4 Gameroon ERCO TECHNOLOGY SARL Power generation machinery 400,854.6 Burundi UNITED NATIONS DEVELOPMENT PROGRAMME Management and admin services 333,334.4 Cameroon CARGO MANAGEMENT SERVICES LTD Transportation, storage, mail services 31,945.5 Cameroon DAMCO CAMEROON S.A Transportation, storage, mail services 31,945.5 Cameroon DAMCO CAMEROON S.A Transportation, storage, mail services 31,945.5 Cameroon ETS BOUBAKARY HAROUNA Bullding and maintenance services 32,516.1	Bosnia and Herzegovina	SNEGAR, Gjoko	Financial and insurance services	49,726.48
Botswana SHARPVIEW PTY LTD Food and beverage products 120,125.0 Botswana University of Botswana Financial and insurance services 65,525.5 Botswana University of Botswana Financial and insurance services 40,000. Brazil NML PROPAGANDA LTDA Financial and insurance services 40,000. Brazil VML PROPAGANDA LTDA Management and admin services 87,682.5 Brazil VS INVESTIMENTOS E PARTICIPACOES LTDA Management and admin services 76,923.0 Brazil VS INVESTIMENTOS E PARTICIPACOES LTDA Management and admin services 76,923.0 Burkina Faso BASNEERE COMMERCE INTERNATIONAL Apparel, lugagae and personal care 36,535.3 Burkina Faso BFA ECODIS SA FUELS APPAREL PROPERTION PANAGA PUBLIC Order and security services 224,128.0 Burkina Faso BFA EGSN (WEND PAANGA) Public order and security services 224,128.0 Burkina Faso BFA SOSIL PANGUEBA MOHAMED Management and admin services 40,101. Burkina Faso BFA SONABEL/SONABEL Public sector related services 51,982.7 Burkina Faso BFA SONABEL/SONABEL Public sector related services 51,982.7 Burkina Faso DANISH REFUGEE COUNCIL (DRC) Financial and insurance services 51,982.7 Burkina Faso ENTREPRISE KONFE ET FRERES Building and maintenance services 38,289.9 Burkina Faso UNDP REPRESENTATIVE C/PNUD Management and admin services 45,430.6 Burundi AFRICA HUMANITARIAN ACTION - AHA Management and admin services 89,306.8 Burundi BURUNDI QUALITY STOVES Fuels and lubricants etc. 501,541.9 Burundi BURUNDI QUALITY STOVES Fuels and lubricants etc. 501,541.9 Burundi NIMPAGARITSE MARIE GORETH Fuels and lubricants etc. 547,984.8 Burundi NIMPAGARITSE MARIE GORETH Fuels and lubricants etc. 547,984.8 Burundi NIMPAGARITSE MARIE GORETH Fuels and lubricants etc. 547,984.8 Burundi NIMPAGARITSE MARIE GORETH Fuels and lubricants etc. 547,984.8 Burundi UNITED NATIONS DEVELOPMENT PROGRAMME Management and admin services 33,3,343.4 Cameroon CAME ON SALEH ADAM Management and admin services 33,3,434.4 Cameroon CAMEROON SA Transportation, storage, mail services 31,945.5 Cameroon DAMCO CAMEROON SA Transportation, storage, mail services 31,94	-	· •		30,924.58
Botswana University of Botswana Financial and insurance services 65,525.5 Brazil Maria Emilia Accioli Nobre Bretan Financial and insurance services 40,000.0 Brazil VML PROPAGANDA LTDA Management and admin services 76,682.5 Brazil VS INVESTIMENTOS E PARTICIPACOES LTDA Management and admin services 76,923.0 Burkina Faso BASNEERE COMMERCE INTERNATIONAL Apparel, luggage and personal care 36,535.3 Burkina Faso BFA ECODIS SA Fuels and lubricants etc. 42,851.7 Burkina Faso BFA ECODIS SA Fuels and lubricants etc. 42,851.7 Burkina Faso BFA EGSN (WEND PAANGA) Public order and security services 224,128.0 Burkina Faso BFA SOCIL PANGUEBA MOHAMED Management and admin services 40,100.1. Burkina Faso BFA SOCIL PANGUEBA MOHAMED Management and admin services 51,982.7 Burkina Faso BFA SONABEL/SONABEL Public sector related services 51,982.7 Burkina Faso DANISH REFUGEE COUNCIL (DRC) Financial and insurance services 51,700.0 Burkina Faso DANISH REFUGEE COUNCIL (DRC) Financial and insurance services 51,700.0 Burkina Faso UNDP REPRESENTATIVE C/PNUD Management and admin services 45,430.6 Burundi AFRICA HUMANITARIAN ACTION - AHA Management and admin services 45,430.6 Burundi BURUNDI QUALITY STOVES Fuels and lubricants etc. 501,541.9 Burundi BURUNDI QUALITY STOVES Fuels and lubricants etc. 510,541.9 Burundi FAROOK SALEH ADAM Management and admin services 685,870.0 Burundi INTERPETROL BURUNDI Fuels and lubricants etc. 547,984.8 Burundi UNITED NATIONS DEVELOPMENT PROGRAMME Management and admin services 333,343.4 Cameroon CAMITOYOTA Motor vehicles and parts 34,736.1 Cameroon CARGO MANAGEMENT SERVICES LTD Transportation, storage, mail services 31,945.5 Cameroon DAMCO CAMEROON S.A Transportation, storage, mail services 31,945.5 Cameroon DAMCO CAMEROON S.A Transportation, storage, mail services 31,945.5 Cameroon DAMCO CAMEROON S.A Transportation, storage, mail services 31,945.5 Cameroon DAIL GLOBAL FORWARDING Transportation, storage, mail services 31,945.5 Cameroon DAIL GLOBAL FORWARDING Transportation, storage, mail services 31,945.5			, , , ,	120,125.04
Brazil Maria Emilia Accioli Nobre Bretan Financial and insurance services 40,000.0 Brazil VML PROPAGANDA LTDA Management and admin services 87,682.5 Brazil VS INVESTIMENTOS E PARTICIPACOES LTDA Management and admin services 76,923.0 Burkina Faso BASNEERE COMMERCE INTERNATIONAL Apparel, luggage and personal care 36,535.3 Burkina Faso BFA ECODIS SA Fuels and lubricants etc. 42,851.7 Burkina Faso BFA ECODIS SA Fuels and lubricants etc. 42,851.7 Burkina Faso BFA ECODIS SA Fuels and lubricants etc. 42,851.7 Burkina Faso BFA SOGLI PANGUEBA MOHAMED Management and admin services 224,128.0 Burkina Faso BFA SOGLI PANGUEBA MOHAMED Management and admin services 40,100.1 Burkina Faso BFA SONABEL/SONABEL Public sector related services 51,982.7 Burkina Faso DANISH REFUGEE COUNCIL (DRC) Financial and insurance services 51,700.0 Burkina Faso ENTREPRISE KONFE ET FRERES Building and maintenance services 33,298.9 Burkina Faso UNDP REPRESENTATIVE C/PNUD Management and admin services 45,430.6 Burundi AFRICA HUMANITARIAN ACTION - AHA Management and admin services 89,306.8 Burundi BURUNDI (QUALITY STOVES Fuels and lubricants etc. 501,541.9 Burundi CONSEIL POUR L'EDUCATION ET LE DEV. Management and admin services 688,870.0 Burundi INTERPETROL BURUNDI Fuels and lubricants etc. 547,984.8 Burundi INTERPETROL BURUNDI Fuels and lubricants etc. 547,984.8 Burundi UNITED NATIONS DEVELOPMENT PROGRAMM Management and admin services 338,383.4 Gameroon BERCO TECHNOLOGY SARL Management and admin services 338,334.3 Gameroon CAMI TOYOTA Motor vehicles and parts 4,736.1 Cameroon CAMI TOYOTA Motor vehicles and parts 4,736.1 Cameroon CARGO MANAGEMENT SERVICES LTD Transportation, storage, mail services 37,184.2 Cameroon DAMCO CAMEROON S.A Transportation, storage, mail services 37,184.2 Cameroon ETS BOUBAKARY HAROUNA Structures, construction components 193,731.8 Cameroon ETS BOUBAKARY HAROUNA Structures, construction components 193,731.8 Cameroon ETS TAMEWE Building and maintenance services 32,567.9			9 .	
Brazil VML PROPAGANDA LTDA Management and admin services 76,923.0 Brazil VS INVESTIMENTOS E PARTICIPACOES LTDA Management and admin services 76,923.0 Burkina Faso BASNEERE COMMERCE INTERNATIONAL Apparel, lugage and personal care 36,553.5 Burkina Faso BFA ECODIS SA Fuels and lubricants etc. 42,851.7 Burkina Faso BFA EGSN (WEND PAANGA) Public order and security services 224,128.0 Burkina Faso BFA SOGLI PANGUEBA MOHAMED Management and admin services 40,100.1 Burkina Faso BFA SONABEL/SONABEL Public sector related services 51,902.7 Burkina Faso DANISH REFUGEE COUNCIL (DRC) Financial and insurance services 31,902.7 Burkina Faso ENTREPRISE KONFE ET FRERES Building and maintenance services 38,298.9 Burkina Faso ENTREPRISE KONFE ET FRERES Building and maintenance services 38,298.9 Burkina Faso UNDP REPRESENTATIVE C/PNUD Management and admin services 45,430.6 Burundi AFRICA HUMANITARIAN ACTION - AHA Management and admin services 89,306.8 Burundi BURUNDI QUALITY STOVES Fuels and lubricants etc. 501,541.9 Burundi FAROOK SALEH ADAM Management and admin services 685,870.0 Burundi INTERPETROL BURUNDI FUEDUCATION ET LE DEV. Management and admin services 129,000.0 Burundi INTERPETROL BURUNDI Fuels and lubricants etc. 547,984.8 Burundi NIMPAGARITSE MARIE GORETH Fuels and lubricants etc. 320,962.6 Burundi NIMPAGARITSE MARIE GORETH Fuels and lubricants etc. 347,984.8 Cameroon EARON SALEH ADAM Management and admin services 338,343.4 Cameroon CARGO MANAGEMENT SERVICES LTD Transportation, storage, mail services 31,945.5 Cameroon DAMCO CAMEROON S.A Transportation, storage, mail services 137,518.2 Cameroon DAMCO CAMEROON S.A Transportation, storage, mail services 139,371.84.2 Cameroon ETS BOUBAKARY HAROUNA Structures, construction components 139,371.84.2 Cameroon ETS BOUBAKARY HAROUNA Structures, construction components 139,371.84.2		•		
Brazil VS INVESTIMENTOS E PARTICIPACOES LTDA Management and admin services 76,923.0 Burkina Faso BASNEERE COMMERCE INTERNATIONAL Apparel, lugagae and personal care 36,535.3 Burkina Faso BFA ECODIS SA Fuels and lubricants etc. 42,851.7 Burkina Faso BFA EGSN (WEND PAANGA) Public order and security services 224,128.0 Burkina Faso BFA SOGLI PANGUEBA MOHAMED Management and admin services 40,100.1 Burkina Faso BFA SOGLI PANGUEBA MOHAMED Management and admin services 51,902.7 Burkina Faso DANISH REFUGEE COUNCIL (DRC) Financial and insurance services 51,902.7 Burkina Faso DANISH REFUGEE COUNCIL (DRC) Financial and insurance services 51,700.0 Burkina Faso DANISH REFUGEE COUNCIL (DRC) Financial and insurance services 38,289.9 Burkina Faso UNDP REPRESENTATIVE C/PNUD Management and admin services 45,400.6 Burundi AFRICA HUMANITARIAN ACTION - AHA Management and admin services 49,306.8 Burundi BURUNDI QUALITY STOVES Fuels and lubricants etc. 501,541.9 Burundi CONSEIL POUR L'EDUCATION ET LE DEV. Management and admin services 685,870.0 Burundi INTERPETROL BURUNDI FUELS AND Management and admin services 685,870.0 Burundi NIMPAGARITSE MARIE GORETH FUELS and lubricants etc. 547,984.8 Burundi UNITED NATIONS DEVELOPMENT PROGRAMME Management and admin services 328,962.6 Burundi NIMPAGARITSE MARIE GORETH FUELS and lubricants etc. 547,984.8 Burundi UNITED NATIONS DEVELOPMENT PROGRAMME Management and admin services 338,343.4 Cameroon BERCO TECHNOLOGY SARL Power generation machinery 400,985.4 Cameroon CARGO MANAGEMENT SERVICES LTD Transportation, storage, mail services 31,945.5 Cameroon DAMCO CAMEROON S.A Transportation, storage, mail services 31,945.5 Cameroon DAMCO CAMEROON S.A Transportation, storage, mail services 31,945.5 Cameroon ETS BUBAKARY HAROUNA Structures, construction components 193,711.9 Cameroon ETS BUBAKARY HAROUNA Structures, construction components 193,731.9				
Burkina Faso BASNEERE COMMERCE INTERNATIONAL Apparel, luggage and personal care 36,535.3 Burkina Faso BFA ECODIS SA Fuels and lubricants etc. 42,851.7 Burkina Faso BFA EGSN (WEND PAANGA) Public order and security services 224,128.0 Burkina Faso BFA SOGLI PANGUEBA MOHAMED Management and admin services 40,100.1 Burkina Faso BFA SONABEL/SONABEL Public sector related services 51,982.7 Burkina Faso DANISH REFUGEE COUNCIL (DRC) Financial and insurance services 51,700.0 Burkina Faso DANISH REFUGEE COUNCIL (DRC) Financial and insurance services 51,700.0 Burkina Faso ENTREPRISE KONFE ET FRERES Building and maintenance services 38,288.9 Burkina Faso UNDP REPRESENTATIVE C/PNUD Management and admin services 45,430.6 Burundi AFRICA HUMANITARIAN ACTION - AHA Management and admin services 89,306.8 Burundi BURUNDI QUALITY STOVES Fuels and lubricants etc. 501,541.9 Burundi CONSEIL POUR L'EDUCATION ET LE DEV. Management and admin services 685,870.0 Burundi FAROOK SALEH ADAM Management and admin services 129,000.0 Burundi INTERPETROL BURUNDI FUED AMAGEMENT FUELS AND MANAGEMENT SERVICES STORE SURVINDI FUELS AND MANAGEMENT SERVICES STORE SURVINDI FUELS AND LIVICANTS Etc. 547,984.8 Burundi UNITED NATIONS DEVELOPMENT PROGRAMME Management and admin services 338,343.4 Cameroon BERCO TECHNOLOGY SARL POWER PAREMENT FROGRAMME Management and admin services 338,343.4 Cameroon CAMI TOYOTA Motor vehicles and parts 34,736.1 Cameroon CARGO MANAGEMENT SERVICES LTD Transportation, storage, mail services 31,945.5 Cameroon DAMCO CAMEROON S.A Transportation, storage, mail services 37,184.2 Cameroon ETS BOUBAKARY HAROUNA Structures, construction components 193,731.8 Cameroon ETS BOUBAKARY HAROUNA Structures, construction components 193,731.8 Cameroon ETS BOUBAKARY HAROUNA Structures, construction components 193,731.8 Cameroon ETS TAMEWE			ŭ	
Burkina Faso BFA ECODIS SA Fuels and lubricants etc. 42,851.77 Burkina Faso BFA EGSN (WEND PAANGA) Public order and security services 224,128.0 Burkina Faso BFA SOGLI PANGUEBA MOHAMED Management and admin services 40,100.1 Burkina Faso BFA SONABEL/SONABEL Public sector related services 51,962.7 Burkina Faso DANISH REFUGEE COUNCIL (DRC) Financial and insurance services 51,700.0 Burkina Faso ENTREPRISE KONFE ET FRERES Building and maintenance services 38,298.9 Burkina Faso UNDP REPRESENTATIVE C/PNUD Management and admin services 45,430.6 Burundi AFRICA HUMANITARIAN ACTION - AHA Management and admin services 89,306.8 Burundi BURUNDI QUALITY STOVES Fuels and lubricants etc. 501,541.9 Burundi BURUNDI QUALITY STOVES Fuels and lubricants etc. 501,541.9 Burundi FAROOK SALEH ADAM Management and admin services 685,870.0 Burundi INTERPETROL BURUNDI Fuels and lubricants etc. 547,994.8 Burundi INTERPETROL BURUNDI Fuels and lubricants etc. 547,994.8 Burundi UNITED NATIONS DEVELOPMENT PROGRAMME Management and admin services 38,343.4 Cameroon BERCO TECHNOLOGY SARL POWER PROGRAMME Management and admin services 338,343.4 Cameroon CAMI TOYOTA Motor vehicles and parts 34,736.1 Cameroon CAPR EN Pharmaceuticals, contraceptives, vaccines 32,997.9 Cameroon DAMCO CAMEROON S.A Transportation, storage, mail services 37,948.2 Cameroon DAMCO CAMEROON S.A Transportation, storage, mail services 167,513.8 Cameroon ETS BOUBAKARY HAROUNA Structures, construction components 193,731.9 Cameroon ETS BOUBAKARY HAROUNA Structures, construction components 193,731.9			•	
Burkina Faso BFA EGSN (WEND PAANGA) Public order and security services 224,128.0 Burkina Faso BFA SOGLI PANGUEBA MOHAMED Management and admin services 40,100.1 Burkina Faso BFA SONABEL/SONABEL Public sector related services 51,982.7 Burkina Faso DANISH REFUGEE COUNCIL (DRC) Financial and insurance services 51,700.0 Burkina Faso ENTREPRISE KONFE ET FRERES Building and maintenance services 38,298.9 Burkina Faso UNDP REPRESENTATIVE C/PNUD Management and admin services 45,430.6 Burundi AFRICA HUMANITARIAN ACTION - AHA Management and admin services 89,306.8 Burundi BURUNDI QUALITY STOVES Fuels and lubricants etc. 501,541.9 Burundi CONSEIL POUR L'EDUCATION ET LE DEV. Management and admin services 685,870.0 Burundi FAROOK SALEH ADAM Management and admin services 129,000.0 Burundi INTERPETROL BURUNDI Fuels and lubricants etc. 547,984.8 Burundi UNITED NATIONS DEVELOPMENT PROGRAMME Management and admin services 338,394.4 Cameroon BERCO TECHNOLOGY SARL Power generation machinery 400,985.4 Cameroon CAPR EN Pharmaceuticals, contraceptives, vaccines 32,597.0 Cameroon CAPR EN Pharmaceuticals, contraceptives, vaccines 37,184.2 Cameroon DAMCO CAMEROON S.A Transportation, storage, mail services 31,945.5 Cameroon ETS BOUBAKARY HAROUNA Structures, construction components 193,731.9 Cameroon ETS BOUBAKARY HAROUNA Structures, construction components 393,731.9 Cameroon ETS BOUBAKARY HAROUNA STructures, construction components 31,93751.9				
Burkina Faso BFA SOGLI PANGUEBA MOHAMED Management and admin services 4,100.15 Burkina Faso BFA SONABEL/SONABEL Public sector related services 51,982.75 Burkina Faso DANISH REFUGEE COUNCIL (DRC) Financial and insurance services 51,700.00 Burkina Faso ENTREPRISE KONFE ET FRERES Building and maintenance services 38,298.99 Burkina Faso UNDP REPRESENTATIVE C/PNUD Management and admin services 45,430.60 Burundi AFRICA HUMANITARIAN ACTION - AHA Management and admin services 89,306.80 Burundi BURUNDI QUALITY STOVES Fuels and lubricants etc. 501,541.90 Burundi CONSEIL POUR L'EDUCATION ET LE DEV. Management and admin services 129,000.00 Burundi FAROOK SALEH ADAM Management and admin services 129,000.00 Burundi INTERPETROL BURUNDI Fuels and lubricants etc. 547,984.80 Burundi NIMPAGARITSE MARIE GORETH Fuels and lubricants etc. 382,962.60 Burundi UNITED NATIONS DEVELOPMENT PROGRAMME Management and admin services 338,343.40 Cameroon BERCO TECHNOLOGY SARL Power generation machinery 400,985.44 Cameroon CAPR EN Pharmaceuticals, contraceptives, vaccines 32,597.90 Cameroon CAPR EN Pharmaceuticals, contraceptives, vaccines 31,945.50 Cameroon DHL GLOBAL FORWARDING Transportation, storage, mail services 31,945.50 Cameroon DHL GLOBAL FORWARDING Transportation, storage, mail services 37,184.20 Cameroon ETS BOUBAKARY HAROUNA Structures, construction components 193,731.90 Cameroon ETS BOUBAKARY HAROUNA Structures, construction components 193,731.90 Cameroon ETS TAMEWE Building and maintenance services 32,516.1				
Burkina Faso BFA SONABEL/SONABEL Public sector related services 51,982.75 Burkina Faso DANISH REFUGEE COUNCIL (DRC) Financial and insurance services 51,700.0 Burkina Faso ENTREPRISE KONFE ET FRERES Building and maintenance services 32,298.9 Burkina Faso UNDP REPRESENTATIVE C/PNUD Management and admin services 45,430.6 Burundi AFRICA HUMANITARIAN ACTION - AHA Management and admin services 89,306.8 Burundi BURUNDI QUALITY STOVES Fuels and lubricants etc. 501,541.9 Burundi CONSEIL POUR L'EDUCATION ET LE DEV. Management and admin services 685,870.0 Burundi FAROOK SALEH ADAM Management and admin services 129,000.0 Burundi INTERPETROL BURUNDI Fuels and lubricants etc. 547,984.8 Burundi NIMPAGARITSE MARIE GORETH Fuels and lubricants etc. 382,962.6 Burundi UNITED NATIONS DEVELOPMENT PROGRAMME Management and admin services 338,343.4 Cameroon BERCO TECHNOLOGY SARL Power generation machinery 400,985.4 Cameroon CAPR EN Pharmaceuticals, contraceptives, vaccines 32,597.9 Cameroon CARGO MANAGEMENT SERVICES LTD Transportation, storage, mail services 37,184.2 Cameroon DAMCO CAMEROON S.A Transportation, storage, mail services 167,731.9 Cameroon ETS BOUBAKARY HAROUNA Structures, construction components 193,731.9 Cameroon ETS TAMEWE Building and maintenance services 32,561.1			•	
Burkina Faso DANISH REFUGEE COUNCIL (DRC) Financial and insurance services 51,700.00 Burkina Faso ENTREPRISE KONFE ET FRERES Building and maintenance services 38,298.90 Burkina Faso UNDP REPRESENTATIVE C/PNUD Management and admin services 45,430.60 Burundi AFRICA HUMANITARIAN ACTION - AHA Management and admin services 89,306.80 Burundi BURUNDI QUALITY STOVES Fuels and lubricants etc. 501,541.90 Burundi CONSEIL POUR L'EDUCATION ET LE DEV. Management and admin services 685,870.00 Burundi FAROOK SALEH ADAM Management and admin services 129,000.00 Burundi FAROOK SALEH ADAM Management and admin services 129,000.00 Burundi NITERPETROL BURUNDI Fuels and lubricants etc. 547,984.80 Burundi NIMPAGARITSE MARIE GORETH Fuels and lubricants etc. 382,962.60 Burundi UNITED NATIONS DEVELOPMENT PROGRAMME Management and admin services 338,343.40 Cameroon BERCO TECHNOLOGY SARL POwer generation machinery 400,985.40 Cameroon CAMI TOYOTA Motor vehicles and parts 34,736.10 Cameroon CAPR EN Pharmaceuticals, contraceptives, vaccines 32,597.90 Cameroon DAMCO CAMEROON S.A Transportation, storage, mail services 37,184.20 Cameroon DAMCO CAMEROON S.A Transportation, storage, mail services 37,184.20 Cameroon BLIS BOUBAKARY HAROUNA Structures, construction components 193,731.90 Cameroon ETS BOUBAKARY HAROUNA Structures, construction components 32,516.10 Cameroon ETS TAMEWE Building and maintenance services 32,516.10			•	40,100.18
Burkina Faso ENTREPRISE KONFE ET FRÈRES Building and maintenance services 33,298.9 Burkina Faso UNDP REPRESENTATIVE C/PNUD Management and admin services 45,430.6 Burundi AFRICA HUMANITARIAN ACTION - AHA Management and admin services 89,306.8 Burundi BURUNDI QUALITY STOVES Fuels and lubricants etc. 501,541.9 Burundi CONSEIL POUR L'EDUCATION ET LE DEV. Management and admin services 685,870.0 Burundi FAROOK SALEH ADAM Management and admin services 129,000.0 Burundi INTERPETROL BURUNDI Fuels and lubricants etc. 547,984.8 Burundi NIMPAGARITSE MARIE GORETH Fuels and lubricants etc. 382,962.6 Burundi UNITED NATIONS DEVELOPMENT PROGRAMME Management and admin services 338,343.4 Cameroon BERCO TECHNOLOGY SARL Power generation machinery 400,985.4 Cameroon CAPR EN Pharmaceuticals, contraceptives, vaccines 32,597.9 Cameroon CARGO MANAGEMENT SERVICES LTD Transportation, storage, mail services 31,945.5 Cameroon DAMCO CAMEROON S.A Transportation, storage, mail services 37,184.2 Cameroon ETS BOUBAKARY HAROUNA Structures, construction components 193,731.9 Cameroon ETS TAMEWE Building and maintenance services 32,516.1				51,982.76
Burkina Faso UNDP REPRESENTATIVE C/PNUD Management and admin services 45,430.6 Burundi AFRICA HUMANITARIAN ACTION - AHA Management and admin services 89,306.8 Burundi BURUNDI QUALITY STOVES Fuels and lubricants etc. 501,541.9 Burundi CONSEIL POUR L'EDUCATION ET LE DEV. Management and admin services 685,870.0 Burundi FAROOK SALEH ADAM Management and admin services 129,000.0 Burundi INTERPETROL BURUNDI Fuels and lubricants etc. 547,984.8 Burundi NIMPAGARITSE MARIE GORETH Fuels and lubricants etc. 382,962.6 Burundi UNITED NATIONS DEVELOPMENT PROGRAMME Management and admin services 338,343.4 Cameroon BERCO TECHNOLOGY SARL Power generation machinery 400,985.4 Cameroon CAPR EN Pharmaceuticals, contraceptives, vaccines 32,597.9 Cameroon CARGO MANAGEMENT SERVICES LTD Transportation, storage, mail services 37,184.2 Cameroon DAMCO CAMEROON S.A Transportation, storage, mail services 167,513.9 Cameroon ETS BOUBAKARY HAROUNA Structures, construction components 193,731.9 Cameroon ETS TAMEWE Building and maintenance services 32,516.1	Burkina Faso	DANISH REFUGEE COUNCIL (DRC)	Financial and insurance services	51,700.00
Burkina Faso UNDP REPRESENTATIVE C/PNUD Management and admin services 45,430.6 Burundi AFRICA HUMANITARIAN ACTION - AHA Management and admin services 89,306.8 Burundi BURUNDI QUALITY STOVES Fuels and lubricants etc. 501,541.9 Burundi CONSEIL POUR L'EDUCATION ET LE DEV. Management and admin services 685,870.0 Burundi FAROOK SALEH ADAM Management and admin services 129,000.0 Burundi INTERPETROL BURUNDI Fuels and lubricants etc. 547,984.8 Burundi NIMPAGARITSE MARIE GORETH Fuels and lubricants etc. 382,962.6 Burundi UNITED NATIONS DEVELOPMENT PROGRAMME Management and admin services 338,343.4 Cameroon BERCO TECHNOLOGY SARL Power generation machinery 400,985.4 Cameroon CAPR EN Pharmaceuticals, contraceptives, vaccines 32,597.9 Cameroon CARGO MANAGEMENT SERVICES LTD Transportation, storage, mail services 31,1945.5 Cameroon DAMCO CAMEROON S.A Transportation, storage, mail services 167,5131.9 Cameroon ETS BOUBAKARY HAROUNA Structures, construction components 193,731.9 Cameroon ETS TAMEWE Building and maintenance services 32,516.1	Burkina Faso	ENTREPRISE KONFE ET FRERES	Building and maintenance services	38,298.96
Burundi Burundi BURUNDI QUALITY STOVES Fuels and lubricants etc. 501,541.9 Burundi CONSEIL POUR L'EDUCATION ET LE DEV. Management and admin services 685,870.0 Burundi FAROOK SALEH ADAM Management and admin services 129,000.0 Burundi FAROOK SALEH ADAM Management and admin services 129,000.0 Burundi INTERPETROL BURUNDI Fuels and lubricants etc. 547,984.8 Burundi NIMPAGARITSE MARIE GORETH Fuels and lubricants etc. 382,962.6 Burundi UNITED NATIONS DEVELOPMENT PROGRAMME Management and admin services 338,343.4 Cameroon BERCO TECHNOLOGY SARL Power generation machinery 400,985.4 Cameroon CAPR EN Pharmaceuticals, contraceptives, vaccines 32,597.9 Cameroon CARGO MANAGEMENT SERVICES LTD Transportation, storage, mail services 31,1945.5 Cameroon DAMCO CAMEROON S.A Transportation, storage, mail services 167,513.9 Cameroon ETS BOUBAKARY HAROUNA Structures, construction components 193,731.9 Cameroon ETS TAMEWE Building and maintenance services 32,516.1	Burkina Faso		-	45,430.61
Burundi BURUNDI QUALITY STOVES Fuels and lubricants etc. 501,541.9 Burundi CONSEIL POUR L'EDUCATION ET LE DEV. Management and admin services 685,870.0 Burundi FAROOK SALEH ADAM Management and admin services 129,000.0 Burundi INTERPETROL BURUNDI Fuels and lubricants etc. 547,984.8 Burundi NIMPAGARITSE MARIE GORETH Fuels and lubricants etc. 348,962.6 Burundi UNITED NATIONS DEVELOPMENT PROGRAMME Management and admin services 383,834.2 Cameroon BERCO TECHNOLOGY SARL Power generation machinery 400,985.4 Cameroon CAMI TOYOTA Motor vehicles and parts 34,736.1 Cameroon CAPR EN Pharmaceuticals, contraceptives, vaccines 32,597.9 Cameroon CARGO MANAGEMENT SERVICES LTD Transportation, storage, mail services 31,945.5 Cameroon DAMCO CAMEROON S.A Transportation, storage, mail services 37,184.2 Cameroon BH GLOBAL FORWARDING Transportation, storage, mail services 167,513.9 Cameroon ETS BOUBAKARY HAROUNA Structures, construction components 193,731.9 Cameroon ETS TAMEWE Building and maintenance services 32,551.1	Burundi		-	89,306.85
Burundi CONSEIL POUR L'EDUCATION ET LE DEV. Management and admin services 685,870.00 Burundi FAROOK SALEH ADAM Management and admin services 129,000.00 Burundi INTERPETROL BURUNDI Fuels and lubricants etc. 547,984.8 Burundi NIMPAGARITSE MARIE GORETH Fuels and lubricants etc. 382,962.6 Burundi UNITED NATIONS DEVELOPMENT PROGRAMME Management and admin services 383,343.4 Cameroon BERCO TECHNOLOGY SARL Power generation machinery 400,985.4 Cameroon CAMI TOYOTA Motor vehicles and parts 34,736.1 Cameroon CAPR EN Pharmaceuticals, contraceptives, vaccines 32,597.9 Cameroon CARGO MANAGEMENT SERVICES LTD Transportation, storage, mail services 31,945.5 Cameroon DAMCO CAMEROON S.A Transportation, storage, mail services 37,184.2 Cameroon BH GLOBAL FORWARDING Transportation, storage, mail services 167,513.9 Cameroon ETS BOUBAKARY HAROUNA Structures, construction components 193,731.9 Cameroon ETS TAMEWE Building and maintenance services 32,5516.1			<u> </u>	501,541.96
Burundi FAROOK SALEH ADAM Management and admin services 129,000.00 Burundi INTERPETROL BURUNDI Fuels and lubricants etc. 547,984.8 Burundi NIMPAGARITSE MARIE GORETH Fuels and lubricants etc. 382,962.6 Burundi UNITED NATIONS DEVELOPMENT PROGRAMME Management and admin services 338,343.4 Cameroon BERCO TECHNOLOGY SARL Power generation machinery 400,985.4 Cameroon CAMI TOYOTA Motor vehicles and parts 34,736.1 Cameroon CAPR EN Pharmaceuticals, contraceptives, vaccines 32,597.9 Cameroon CARGO MANAGEMENT SERVICES LTD Transportation, storage, mail services 31,945.5 Cameroon DAMCO CAMEROON S.A Transportation, storage, mail services 37,184.2 Cameroon BH GLOBAL FORWARDING Transportation, storage, mail services 167,513.8 Cameroon ETS BOUBAKARY HAROUNA Structures, construction components 193,731.9 Cameroon ETS TAMEWE Building and maintenance services 32,516.1				
Burundi INTERPETROL BURUNDI Fuels and lubricants etc. 547,984.8 Burundi NIMPAGARITSE MARIE GORETH Fuels and lubricants etc. 382,962.6 Burundi UNITED NATIONS DEVELOPMENT PROGRAMME Management and admin services 338,343.4 Cameroon BERCO TECHNOLOGY SARL Power generation machinery 400,985.4 Cameroon CAMI TOYOTA Motor vehicles and parts 34,736.1 Cameroon CAPR EN Pharmaceuticals, contraceptives, vaccines 32,597.9 Cameroon CARGO MANAGEMENT SERVICES LTD Transportation, storage, mail services 31,945.5 Cameroon DAMCO CAMEROON S.A Transportation, storage, mail services 37,1845.5 Cameroon DHL GLOBAL FORWARDING Transportation, storage, mail services 167,513.8 Cameroon ETS BOUBAKARY HAROUNA Structures, construction components 193,731.9 Cameroon ETS TAMEWE Building and maintenance services 32,516.1			<u> </u>	
BurundiNIMPAGARITSE MARIE GORETHFuels and lubricants etc.382,962.6BurundiUNITED NATIONS DEVELOPMENT PROGRAMMEManagement and admin services338,343.4CameroonBERCO TECHNOLOGY SARLPower generation machinery400,985.4CameroonCAMI TOYOTAMotor vehicles and parts34,736.1CameroonCAPR ENPharmaceuticals, contraceptives, vaccines32,597.9CameroonCARGO MANAGEMENT SERVICES LTDTransportation, storage, mail services31,945.5CameroonDAMCO CAMEROON S.ATransportation, storage, mail services37,184.2CameroonDHL GLOBAL FORWARDINGTransportation, storage, mail services167,513.8CameroonETS BOUBAKARY HAROUNAStructures, construction components193,731.9CameroonETS TAMEWEBuilding and maintenance services32,516.1			<u> </u>	
Burundi UNITED NATIONS DEVELOPMENT PROGRAMME Management and admin services 333,343.4 Cameroon BERCO TECHNOLOGY SARL Power generation machinery 400,985.4 Cameroon CAMI TOYOTA Motor vehicles and parts 34,736.1 Cameroon CAPR EN Pharmaceuticals, contraceptives, vaccines 32,597.9 Cameroon CARGO MANAGEMENT SERVICES LTD Transportation, storage, mail services 31,945.5 Cameroon DAMCO CAMEROON S.A Transportation, storage, mail services 37,184.2 Cameroon DHL GLOBAL FORWARDING Transportation, storage, mail services 167,513.8 Cameroon ETS BOUBAKARY HAROUNA Structures, construction components 193,731.9 Cameroon ETS TAMEWE Building and maintenance services 32,516.1				
Cameroon BERCO TECHNOLOGY SARL Power generation machinery 400,985.4 Cameroon CAMI TOYOTA Motor vehicles and parts 34,736.1 Cameroon CAPR EN Pharmaceuticals, contraceptives, vaccines 32,597.9 Cameroon CARGO MANAGEMENT SERVICES LTD Transportation, storage, mail services 31,945.5 Cameroon DAMCO CAMEROON S.A Transportation, storage, mail services 37,184.2 Cameroon DHL GLOBAL FORWARDING Transportation, storage, mail services 167,513.1 Cameroon ETS BOUBAKARY HAROUNA Structures, construction components 193,731.9 Cameroon ETS TAMEWE Building and maintenance services 32,516.1				
Cameroon CAMI TOYOTA Motor vehicles and parts 34,736.1 Cameroon CAPR EN Pharmaceuticals, contraceptives, vaccines 32,597.9 Cameroon CARGO MANAGEMENT SERVICES LTD Transportation, storage, mail services 31,945.5 Cameroon DAMCO CAMEROON S.A Transportation, storage, mail services 37,184.2 Cameroon DHL GLOBAL FORWARDING Transportation, storage, mail services 167,513.8 Cameroon ETS BOUBAKARY HAROUNA Structures, construction components 193,731.9 Cameroon ETS TAMEWE Building and maintenance services 32,516.1			<u> </u>	338,343.42
Cameroon CAPR EN Pharmaceuticals, contraceptives, vaccines 32,597.9 Cameroon CARGO MANAGEMENT SERVICES LTD Transportation, storage, mail services 31,945.5 Cameroon DAMCO CAMEROON S.A Transportation, storage, mail services 37,184.2 Cameroon DHL GLOBAL FORWARDING Transportation, storage, mail services 167,513.8 Cameroon ETS BOUBAKARY HAROUNA Structures, construction components 193,731.9 Cameroon ETS TAMEWE Building and maintenance services 32,516.1				400,985.45
Cameroon CARGO MANAGEMENT SERVICES LTD Transportation, storage, mail services 31,945.5 Cameroon DAMCO CAMEROON S.A Transportation, storage, mail services 37,184.2 Cameroon DHL GLOBAL FORWARDING Transportation, storage, mail services 167,513.8 Cameroon ETS BOUBAKARY HAROUNA Structures, construction components 193,731.9 Cameroon ETS TAMEWE Building and maintenance services 32,516.1	Cameroon		Motor vehicles and parts	34,736.10
Cameroon DAMCO CAMEROON S.A Transportation, storage, mail services 37,184.2 Cameroon DHL GLOBAL FORWARDING Transportation, storage, mail services 167,513.8 Cameroon ETS BOUBAKARY HAROUNA Structures, construction components 193,731.9 Cameroon ETS TAMEWE Building and maintenance services 32,516.1	Cameroon	CAPR EN	Pharmaceuticals, contraceptives, vaccines	32,597.93
Cameroon DAMCO CAMEROON S.A Transportation, storage, mail services 37,184.2 Cameroon DHL GLOBAL FORWARDING Transportation, storage, mail services 167,513.8 Cameroon ETS BOUBAKARY HAROUNA Structures, construction components 193,731.9 Cameroon ETS TAMEWE Building and maintenance services 32,516.1	Cameroon			31,945.58
CameroonDHL GLOBAL FORWARDINGTransportation, storage, mail services167,513.8CameroonETS BOUBAKARY HAROUNAStructures, construction components193,731.9CameroonETS TAMEWEBuilding and maintenance services32,516.1				37,184.22
Cameroon ETS BOUBAKARY HAROUNA Structures, construction components 193,731.9 Cameroon ETS TAMEWE Building and maintenance services 32,516.1				
Cameroon ETS TAMEWE Building and maintenance services 32,516.1				
· ·				
	Cameroon	Global Engineering and Telecommunication	Engineering and research services	37,533.36



Location of supplier UNHCR continued	Supplier name	Category description	PO value (USD)
Cameroon	Hopital de District Garoua-Boulai	Management and admin services	36,417.85
Cameroon	IFORD RECHERCHE	Engineering and research services	100,155.68
Cameroon	MAERSK CAMEROUN	Transportation, storage, mail services	84,521.13
Cameroon	MESSAPRESSE	Published products	39,423.09
Cameroon	MULTI TRAVAUX ET SERVICES-CAMEROUN	Cleaning equipment	146,331.88
Cameroon	NOSA SARL	Apparel, luggage and personal care	90,019.90
Cameroon	OFFICE S.A.	Furniture	41,422.90
Cameroon	PNUD	Management and admin services	59,358.20
Cameroon	SATGURU TRAVELS AND TOURS SERVICE	Management and admin services	225,000.00
Cameroon Cameroon	SITRACEL TOTAL CAMEROUN S.A.	Apparel, luggage and personal care Electrical systems components	47,921.99 69,385.19
Cameroon	TOTAL CAMEROUN S.A.	Fuels and lubricants etc.	238,989.69
Cameroon	Transitalia Sarl	Transportation, storage, mail services	235,405.57
Canada	BALSILLIE SCHOOL OF INTERNATIONAL AFFAIR	Management and admin services	39,960.00
Canada	CANACTION ENTERPRISE LTD	Sports and recreational equipment	75,100.00
Canada	Canada Post Corporation	Management and admin services	174,146.67
Canada	CANAMIDEX INTERNATIONAL CORP	Power generation machinery	113,327.12
Canada	Cornerstone, List of Brokerage Services	Management and admin services	30,312.97
Canada	Direct Point Group	Editorial, design, graphic services	226,899.95
Canada	Direct Point Group	Management and admin services	248,576.93
Canada	GREEN COMMUNICATION DESIGN	Editorial, design, graphic services	49,350.00
Canada	JACKSON, Rick	Financial and insurance services	52,500.00
Canada	KATHERINE A. MAHONEY	Financial and insurance services	70,160.00
Canada	MALHAME, Raymond	Financial and insurance services	58,075.53
Canada	MEDGATE INC	Engineering and research services	51,447.31
Canada	Mohammad Reza Bakhshi	Management and admin services	96,000.00
Canada	Public Outreach Consultancy INC.	Management and admin services	260,675.00
Canada	Quentin HARVEY	Financial and insurance services	65,000.00
Canada	SLATE ASSET MANAGEMENT L.P.	Management and admin services	34,609.68
Canada	SYSOMOS UK LTD	Management and admin services	31,200.00
Canada	THE COMMONWEALTH OF LEARNING	Education and training services	259,057.98
Canada	Threshold Associates	Education and training services	55,000.00
Canada Canada	THURAIRATNAM, Ms Anna	Financial and insurance services	31,248.00
Canada	UNIVERSALIA MANAGEMENT GROUP VOTI Inc.	Management and admin services	274,675.00 119,201.00
Canada	VOTO MOBILE INC.	Security and safety equipment Engineering and research services	49,500.00
Central African Republic	AGENCE CENTRAF D'IMMOBILIER&D'INSTALLAT°	Furniture	53,759.28
Central African Republic	CAF DANISH REFUGEE COUNCIL	Engineering and research services	108,647.00
Central African Republic	CENTRAL AFRICAN TRANSPORT	Transportation, storage, mail services	188,588.32
Central African Republic	DJAZZ JUNIOR	Apparel, luggage and personal care	58,112.57
Central African Republic	ENCATRAM MULTI SERVICES	Building and maintenance services	45,545.18
Central African Republic	RAYAN	Power generation machinery	33,342.45
Central African Republic	SOCIETE CAM sarl	Motor vehicles and parts	32,471.43
Central African Republic	SOCIETE D'IMPORTAT. ET DE COMMERCE	Sports and recreational equipment	36,413.95
Central African Republic	TRADEX CENTRAFRIQUE	Fuels and lubricants etc.	969,360.91
Central African Republic	UNDP CENTRAFRIQUE	Management and admin services	90,269.41
Chad	AFRIKANET CONSULTING CHAD	Engineering and research services	185,082.41
Chad	AHMAT GONI BICHARA	Management and admin services	379,659.25
Chad	AHMED KALLI MOULI (ETS AKM)	Motor vehicles and parts	146,221.33
Chad	AHMED KALLI MOULI (ETS AKM)	Power generation machinery	63,737.03
Chad	ASSOCIATION DISPENSAIRE NDA CHAGOUA	Healthcare services	169,051.43
Chad	AZ AFRIQUE TECHNOLOGIE	Engineering and research services	48,791.83
Chad	CERDO	Engineering and research services	76,523.52
Chad	CFAO TECHNOLOGIES	Security and safety equipment	89,901.27
Chad	CHRISTIAN OUTREACH	Management and admin services	38,509.95
Chad Chad	CLEJOTO SARL Ets AbDOULAYE chouah	Building and maintenance services Transportation, storage, mail services	35,323.70
Chad	ETS BABALKHER	Building and maintenance services	113,287.86 57,799.61
Chad	ETS COGIMEX	Motor vehicles and parts	146,870.75
Chad	Foundation for The Refugee Educat ^o Trust	Management and admin services	86,648.85
Chad	IMPRIMERIE AGB	Building and maintenance services	127,604.06
Chad	INTERNATIONAL MEDICAL CORPS	Management and admin services	34,016.24
Chad	ITS/HOMERIDER	Engineering and research services	55,128.16
Chad	MAHAMAT SALEH HAGGAR	Management and admin services	129,948.14
Chad	NECOBAG	Building and maintenance services	47,971.26
Chad	NOSA SARL	Apparel, luggage and personal care	715,435.30
Chad	OLYMPIC BUSINESS	Building and maintenance services	142,497.31
Chad	PNUD	Management and admin services	197,898.69
Chad	PNUD	Public order and security services	120,917.70
Chad	PRESTON INTERNATIONAL SARL	Chemicals	51,552.86
Chad	SAFAR S.A	Financial and insurance services	50,519.87
Chad	SECADEV	Management and admin services	52,086.52
Chad	SNASE SARL	Building and maintenance services	49,343.28
Chad	SNASE SARL	Public order and security services	141,410.90
Chad	SOCIETE CHIBI	Building and maintenance services	77,108.43
Chad	SOCIETE ELDORADO	Building and maintenance services	36,495.28
Chad	SOCIETE ESICO-BTP	Building and maintenance services	131,520.38
Chad	SOPETRANS	Fuels and lubricants etc.	1,992,899.22
Chad	TRACTAFRIC	Power generation machinery	40,486.54
Chile	WFP CHAD IMPREST ACCOUNT XAF	Management and admin services	320,448.46
China	UNDP CHILE	Management and admin services	36,933.00
China	ALNAAL INTERNATIONAL RELIING HOUSING SERVICE CORD FOR DM	Power generation machinery	104,840.00
China China	BEIJING HOUSING SERVICE CORP FOR DM BEIJING LUFENG HUITONG QICHE XIAOSHOU	Management and admin services Motor vehicles and parts	45,331.73 44,410.03
Ormia	PEINING FOLEING HOLLOING GICHE VINOSHOR	MOTOL VEHICLES AND PARTS	44,410.03



Location of supplier UNHCR continued	Supplier name	Category description	PO value (USD)
China	CROSSROADS FOUNDATIONS LTD	Management and admin services	30,000.00
China	DTV Asia Ltd.	Management and admin services	2,451,715.11
China	EDELMAN PUBLIC RELATIONS WORLDWIDE (HK)	Management and admin services	86,861.86
China	G4S Gurkha Services Limited	Public order and security services	33,953.55
China	HONG KONG FUNDRAISING CONSULTANCY LTD	Management and admin services	824,237.34
China	LAPUTA TECHNOLOGIES LIMITED	Engineering and research services	126,714.80
China	MAKE THE RIGHT CALL	Management and admin services	65,506.00
China	MEDIAEDGE: CIA HONG KONG PTE LIMITED	Management and admin services	167,959.04
China	MVP CONSULTANTS & DEVELOPMENT LIMITED	Management and admin services	528,055.93
China	PEAK INTERNATIONAL TRADE(TIANJIN) CO.	Material handling machinery	414,578.00
China	POSTMASTER GENERAL	Transportation, storage, mail services	38,664.78
China	SHANGHAI KOYO-ANP IMP.&EXP.CO	Power generation machinery	278,813.66
Colombia	WIN HI-TECH TRADE AND ENGINEERING CO.LTD	Sports and recreational equipment	43,600.00
Colombia Colombia	COMUNICAN S.A.	Management and admin services	34,674.06
Colombia	CONSTRUCTORA J. ORTIZ G. Y CIA S.C.A ECONOMETRIA S.A.	Management and admin services	106,257.24
Colombia	GILBERTO HERNAN BARRERA ZAMBRANO	Management and admin services Power generation machinery	134,998.31 33,496.17
Colombia	TOYONORTE LTDA.	Motor vehicles and parts	215,927.40
Colombia	UNION TEMPORAL TOYONORTE LTDA - CVI S.A.	Motor vehicles and parts	477,584.20
Congo	PROGRAMME DES NATIONS UNIES POUR LE	Management and admin services	42,645.83
Congo	SCAB-CONGO SA	Public order and security services	58,453.14
Congo	X-OIL CONGO	Fuels and lubricants etc.	36,880.05
Costa Rica	HOTEL CAMINO REAL, S.A.	Management and admin services	53,741.52
Costa Rica	Org. Internacional para las Migraciones	Management and admin services	36,900.00
Costa Rica	PURDY MOTOR, S.A.	Motor vehicles and parts	101,208.00
Côte d'Ivoire	IROLINE SARL	Management and admin services	56,643.93
Côte d'Ivoire	UNDP COTE D'IVOIRE	Management and admin services	38,485.22
Croatia	IVETA d.o.o.	Management and admin services	143,030.62
Croatia	Kudumija Trade d.o.o.	Management and admin services	77,904.80
Cyprus	ACHILLEAS ZAVALLIS	Management and admin services	52,000.00
Cyprus	Antonis Zenios Developments Ltd	Management and admin services	43,326.04
Democratic Republic of the Congo	AFRICAN INITIATIVE FOR RELIEF AND DEV.	Management and admin services	1,881,460.85
Democratic Republic of the Congo	AIRTEL CONGO RDC SA	Engineering and research services	35,000.00
Democratic Republic of the Congo	AQUASAN RDC SARL	Distribution equipment	40,500.00
Democratic Republic of the Congo	BEATRICE HOTEL	Education and training services	40,800.00
Democratic Republic of the Congo	CFAO EQUIPMENT RDC	Motor vehicles and parts	40,837.50
Democratic Republic of the Congo	CFAO MOTORS RDC	Motor vehicles and parts	30,000.00
Democratic Republic of the Congo	ENGEN	Fuels and lubricants etc.	112,310.30
Democratic Republic of the Congo	ETS KIVU MOTOR	Motor vehicles and parts	66,031.00
Democratic Republic of the Congo	ETS MAKASI MULTI-SERVICES SARL	Fuels and lubricants etc.	36,000.00
Democratic Republic of the Congo	Ets RADWAN	Motor vehicles and parts	64,950.00
Democratic Republic of the Congo	ETs SHALOM	Apparel, luggage and personal care	35,982.80
Democratic Republic of the Congo	ETs SHALOM	Electrical systems components	35,550.90
Democratic Republic of the Congo	G4S SECURITY SERVICES	Public order and security services	40,500.00
Democratic Republic of the Congo	GROUP SIMBA SECURITY	Public order and security services	33,000.00
Democratic Republic of the Congo	GUARDING AND SERVICES FOR AFRICA	Public order and security services	46,800.00
Democratic Republic of the Congo	MAGENYA PROTECTION	Public order and security services	402,000.00
Democratic Republic of the Congo	MAISON SAHARA	Apparel, luggage and personal care	50,000.00
Democratic Republic of the Congo	NYIRABUZUZA MURIEL, BAILLERESSE	Management and admin services	91,200.00
Democratic Republic of the Congo	PRODIMPEX YAMAHA RDC	Power generation machinery	60,000.00
Democratic Republic of the Congo	PROGR. INITIAVES & ACTIONS LOCALES (PIAL	Building and maintenance services	36,000.00
Democratic Republic of the Congo	PROTON SPRL	IT and communications equipment	39,600.00
Democratic Republic of the Congo	REHAB &REINSERT DES MARGINAUX EN FAMILLE	Management and admin services	70,000.00
Democratic Republic of the Congo	SONAS KASAVUBU	Financial and insurance services	51,780.00
Democratic Republic of the Congo	STATION CHLR - KASENGA SPRL	Fuels and lubricants etc.	43,750.00
Democratic Republic of the Congo Democratic Republic of the Congo	STE JIN JIN INTERNATIONAL SARL STE JIN JIN INTERNATIONAL SARL	IT and communications equipment Power generation machinery	124,350.00 34,600.00
Democratic Republic of the Congo	UNHAS RDC	Transportation, storage, mail services	106,600.00
Democratic Republic of the Congo	UNITED NATIONS DEVELOPMENT PROGRAM	Healthcare services	77,599.79
Democratic Republic of the Congo	UNITED NATIONS DEVELOPMENT PROGRAM	Management and admin services	285,343.87
Democratic Republic of the Congo	VODACOM KINSHASA	Engineering and research services	223,100.00
Denmark	ATEA	Food and beverage products	34,458.60
Denmark	ATEA	IT and communications equipment	1,537,406.00
Denmark	ATEA	Office equipment	123,220.00
Denmark	BAJAR Lycelle Aure	Management and admin services	34,200.00
Denmark	BOSS COMPANY APS	Furniture	228,685.96
Denmark	DAMCO DENMARK A/S	Transportation, storage, mail services	442,851.12
Denmark	DANIMEX COMMUNICATION	IT and communications equipment	198,801.90
Denmark	Danish Refugee Council	Financial and insurance services	652,410.05
Denmark	Danish Refugee Council	Management and admin services	165,912.00
Denmark	DANISH REFUGEE COUNCIL	Building and maintenance services	31,613.84
Denmark	DANISH REFUGEE COUNCIL	Financial and insurance services	628,778.48
Denmark	DANISH REFUGEE COUNCIL	Management and admin services	2,997,372.81
Denmark	DANISH REFUGEE COUNCIL - DRC	Education and training services	169,564.00
Denmark	DANISH REFUGEE COUNCIL - DRC	Financial and insurance services	109,035.00
Denmark	DANOFFICE IT	Food and beverage products	71,751.91
Denmark	DANOFFICE PLC	Engineering and research services	36,964.00
Denmark	DANOFFICE PLC	IT and communications equipment	2,367,796.83
Denmark	DANOFFICE PLC	Office equipment	84,030.00
Denmark	DANOFFICE PLC	Printing, photo and AV equipment	35,046.44
Denmark	DHL GLOBAL FORWARDING (DENMARK) A/S	Transportation, storage, mail services	5,359,133.23
Denmark	DMS AFRICA APS	Engineering and research services	33,446.00
Denmark	GlobeFLX Ltd	Motor vehicles and parts	62,172.84
Denmark	GSOL Energy Global A/S	Power generation machinery	577,105.26



Location of supplier UNHCR continued	Supplier name	Category description	PO value (USD)
Denmark	Imperial Hotel	Management and admin services	30,649.05
Denmark	KJAER +KJAER A/S	Motor vehicles and parts	77,240.00
Denmark	KUEHNE AND NAGEL A/S	Material handling machinery	38,925.00
Denmark	KUEHNE AND NAGEL A/S	Transportation, storage, mail services	21,835,590.83
Denmark	ROYAL DANISH MINISTRY OF FOREIGN AFFAIRS	Management and admin services	2,016,890.51
Denmark	Scan Global Logistics A/S	Transportation, storage, mail services	2,040,706.85
Denmark	UNDP COMMON SERVICES	Management and admin services	686,450.00
Denmark	UNDP IAPSO	Education and training services	67,550.00
Denmark	UNOPS - UN CITY - COPENHAGEN	Healthcare services	62,387.50
Denmark	UNOPS - UN CITY - COPENHAGEN	Motor vehicles and parts	71,572.77
Denmark	UNOPS - UN CITY - COPENHAGEN	Public order and security services	71,616.84
Djibouti	WORLD FOOD PROGRAMME DJIBOUTI (WFP)	Transportation, storage, mail services	82,500.00
Ecuador	DIRECCION GENERAL DE REGISTRO CIVIL	Published products	149,995.00
Ecuador	HOTELTURIS S.A.	Management and admin services	31,002.70
Ecuador	UNDP ECUADOR	Management and admin services	65,435.00
Egypt	Diocese of Egypt	Management and admin services	660,694.32
Egypt	Egyptian Post Authority	Management and admin services	776,033.86
Egypt	Egyptian Power systems - EPS	IT and communications equipment	98,084.00
Egypt	Emak for Computer Manufacturing	IT and communications equipment	125,177.15
Egypt	Family Hospital Company	Management and admin services	54,000.00
Egypt	GOHAR Nihad Mohamed Abdel Hamid	Financial and insurance services	32,000.00
Egypt	Jessica Lena Tulsi GULHANE	Management and admin services	31,500.00
Egypt	mohamed moktar mohamed medhat eldiwany	Management and admin services	114,000.00
Egypt	OFFICE LAND FURNITURE	Furniture	32,915.12
Egypt	Shorouk for modern printing & packaging	Editorial, design, graphic services	809,200.00
Egypt	The Egyptian group company for import &	Pharmaceuticals, contraceptives, vaccines	250,000.00
Egypt	THE PRODUCERS FILMS	Management and admin services	33,085.00
Egypt	Top Quality for Management & Services	Management and admin services	165,253.80
Egypt	Top Quality for Management & Services	Public order and security services	88,584.94
El Salvador	Flacso El Salvador	Management and admin services	69,382.00
El Salvador	UNDP El Salvador	Management and admin services	58,000.00
Eritrea	CENTRAL EXECUTION OFFICE	Management and admin services	36,800.96
Eritrea	SELAM services P.L.C.	Public order and security services	31,749.85
Estonia	NOMMIK, Heigo	Financial and insurance services	66,000.00
Ethiopia	A.G.H Special Branch Process	Management and admin services	45,000.00
Ethiopia	ADMINISTRATION FOR REF. RETUR.AFFAIRS	Management and admin services	33,558.55
Ethiopia	AHMED HAJI WASE	Management and admin services	70,488.39
Ethiopia	AIRLINK TRAVEL AGENCY PLC	Transportation, storage, mail services	36,342.77
Ethiopia	AL-YUSUF GENERAL CONTRACTOR	Building and maintenance services	392,546.96
Ethiopia	AMT TRADING PLC	Distribution equipment	31,254.96
Ethiopia	ASHEBIR TOLLA GENERAL CONTRACTOR	Building and maintenance services	82,162.22
Ethiopia	ASHEBIR TOLLA GENERAL CONTRACTOR	Management and admin services	37,491.33
Ethiopia	Atlantic Fright Transport Owners Associa	Transportation, storage, mail services	158,935.42
Ethiopia	BADBADO ENVIRONMENTAL PROTECTION COMPAN		34,398.33
Ethiopia	BAHARAY H/MICHAEL	Transportation, storage, mail services	37,868.06
Ethiopia	BEZA NIGUSSIE	Transportation, storage, mail services	47,876.86
Ethiopia	CELLULAR TRADING PLC	Material handling machinery	226,078.29
Ethiopia	CIMRAN GENERAL CONSTRUCTION	Building and maintenance services	630,608.14
Ethiopia	CrystalCon Construction	Building and maintenance services	126,545.53
Ethiopia	DANISH REFUGEE COUNCIL	Management and admin services	768,105.63
Ethiopia	DEK GURE GEN CONST COMPANY	Building and maintenance services	31,790.42
Ethiopia	DEREJE LEMMA	Management and admin services	67,552.62
Ethiopia	DES GENERAL TRADING PLC	Domestic appliances and electronics	432,025.79
Ethiopia	DH GEDA BALNKET FACTORY Diligent Construction PLC	Domestic appliances and electronics	121,968.00
Ethiopia	· ·	Building and maintenance services	463,515.10
Ethiopia	DIMITRIOS KOUVAS Edomias international plc	Financial and insurance services	39,000.00
Ethiopia	·	Building and maintenance services	95,495.58
Ethiopia Ethiopia	ETAB SOAP FACTORY Ethio Telecom	Apparel, luggage and personal care Engineering and research services	3,525,254.16 134,093.18
Ethiopia	ETHIOPIAN CATHOLIC CHURCH	Structures, construction components	37,186.64
Ethiopia	FEKADU YILMA AZULE FREIGHT TRANSPORT ENT	Transportation, storage, mail services	69,997.14
Ethiopia	FINCHETU BUSINESS PLC	Apparel, luggage and personal care	238,777.88
Ethiopia	GASHEM TRAVEL PLC	Management and admin services	34,957.98
Ethiopia	Haber Construction	Building and maintenance services	79,648.13
Ethiopia	HAMDAN GENERAL CONSTRUCTION	Building and maintenance services	32,818.54
Ethiopia	HASSEN IBRAHIM CAR RENT	Transportation, storage, mail services	53,693.68
Ethiopia	HILINA ENRICHED FOODS PLC	Food and beverage products	1,765,394.75
Ethiopia	IOM	Management and admin services	610,199.75
Ethiopia	LIBAN PETROL STATION	Fuels and lubricants etc.	140,960.23
Ethiopia	Lion Security Service PLC	Public order and security services	68,390.99
Ethiopia	LION SECURITY SERVICES PLC	Public order and security services	526,971.19
Ethiopia	MAMO ZEWDU, Samuel	Financial and insurance services	77,492.00
Ethiopia	MIJA BUILDING CONTRACTOR	Building and maintenance services	31,208.31
Ethiopia	MILLION ALEMAYEHU GENERAL IMPORTER	Apparel, luggage and personal care	1,248,117.08
Ethiopia	MINISTRY OF COMM. & INFO. TECHNOLOGY	Engineering and research services	180,090.69
Ethiopia	MOENCO	Motor vehicles and parts	144,141.99
Ethiopia	MOHAMED ALI GENERAL CONSTRUCTION COMPANY	•	89,376.93
Ethiopia	NATIONAL OIL ETHIOPIA PLC	Fuels and lubricants etc.	190,499.22
Ethiopia	NATIONAL OIL ETHIOPIA PLC	Sports and recreational equipment	889,189.22
Ethiopia	NATIONAL OIL ETHIOPIA PLC NATIONAL PALSTIC INDUSTRY	Material handling machinery	66,083.85
Ethiopia	Nib Insurance Company (s.co)	Transportation, storage, mail services	140,813.72
Ethiopia	NOC Assosa Service Station	Fuels and lubricants etc.	37,891.53
Ethiopia	OIL LIBYA ETHIOPIA LIMITED	Fuels and lubricants etc.	184,662.02
Ethiopia	Omar Hujale	Building and maintenance services	30,229.20
>p.o.			00,220.20



Location of supplier UNHCR continued	Supplier name	Category description	PO value (USD)
Ethiopia	Packtra PLC	Transportation, storage, mail services	66,970.83
Ethiopia	RIAS FURNITURE	Musical instruments and arts and crafts	214,126.33
Ethiopia	SADEY SECURITY	Public order and security services	39,794.74
Ethiopia	SAHLEMARIAM ZERGAW BUILDING CONTRACTOR	Building and maintenance services	76,000.68
	Semeret Solomon Haile	•	34,916.87
Ethiopia		Apparel, luggage and personal care	
Ethiopia	SOMALI REGION GUARD LIMITED ASSOCATION	Public order and security services	126,944.16
Ethiopia	SUGAR CORPORATION	Fuels and lubricants etc.	183,438.14
Ethiopia	TENSAE BROTHERS' MANPOWER SUPPLIER S.C	Building and maintenance services	39,180.40
Ethiopia	TENSAE BROTHERS' MANPOWER SUPPLIER S.C	Public order and security services	87,708.06
Ethiopia	UN ECONOMIC COMMISSION FOR AFRICA	Management and admin services	47,200.23
Ethiopia	UNITED BROTHERS PLC	Public order and security services	204,469.00
Ethiopia	UNITED INSURANCE COMPANY S.C	Financial and insurance services	71,322.25
Ethiopia	United Nations Development Programme	Management and admin services	148,907.31
Ethiopia	Woldu Hiluf WOLDEKIDAN	Management and admin services	78,886.08
Ethiopia	Zemed Anteneh	Structures, construction components	36,256.98
Europe not elsewhere specified	AHP LLC	Motor vehicles and parts	30,899.66
Europe not elsewhere specified	BALKAN INTERNATIONAL	Public order and security services	55,462.04
Europe not elsewhere specified	Burimi NT	Motor vehicles and parts	57,704.92
France	ACTED	Management and admin services	101,824.55
France	Charlotte Jenner	Financial and insurance services	56,250.00
France	CSTB	Management and admin services	53,846.15
France	DELEBECQ, Catherine	Management and admin services	43,870.00
France	EMER O'DOHERTY	Financial and insurance services	42,709.41
France	Europ Assistance	Healthcare services	60,000.00
France	FOOD SWEET FOOD	Management and admin services	53,607.07
France	G. Feron et de Clebsattel SA	Sports and recreational equipment	180,199.12
France	HOUNKPONOU Luciano	Financial and insurance services	33,944.00
France	ICOM FRANCE	IT and communications equipment	609,390.23
France	IEC Telecom	Engineering and research services	86,808.00
France	IEC Telecom Europe	IT and communications equipment	67,837.00
France	Institut Europeen D'Administration Des A	Management and admin services	49,500.00
France	Isabelle Mihoubi -Astor	Financial and insurance services	30,000.00
	KAVITA BRAHMBHATT	Financial and insurance services	
France	KPMG France SA		41,600.00
France		Financial and insurance services	2,398,304.00
France	Mr. Bellon, Pierre	Financial and insurance services	33,661.20
France	NOVACOM SERVICES	IT and communications equipment	1,197,025.97
France	NOVACOM SERVICES	Motor vehicles and parts	1,275,000.00
France	NUTRISET SAS	Food and beverage products	771,615.86
France	NUTRISET SAS	Transportation, storage, mail services	34,648.83
France	Orange Logic Europe	Engineering and research services	39,600.00
France	Patrimoni Property	Management and admin services	118,376.55
France	PENELOPE	Public order and security services	42,517.01
France	RENAULT TRUCKS SAS	Motor vehicles and parts	123,248.41
France	SCHNEIDER ELECTRIC	Electrical systems components	468,350.06
France	VACANCES BLEUES HOTEL LA VILLA DU LAC	Management and admin services	48,139.80
France	VINCENT WINTER	Financial and insurance services	39,000.00
Gambia	DR LAMIN SIDIBEH	Management and admin services	35,985.00
Georgia	BUSINESS CENTRE SABURTALO LTD	Management and admin services	120,360.00
Georgia	SWISS AGENCY FOR DEVELPMNT & COOPERATION	Management and admin services	2,398,390.00
Germany	ALDI Einkauf GmbH & Co. oHG	Apparel, luggage and personal care	93,437.50
Germany	Dialog Direct GmbH	Management and admin services	3,021,401.66
Germany	DR. WASFIA RAHIMI	Management and admin services	144,000.00
Germany	Farmingtons AUTOMOTIVE Gmbh	Motor vehicles and parts	9,446,830.00
Germany	IMC INFORMATION MULTIMEDIA COMMUNICATION	Education and training services	109,968.72
Germany	Integration energy&environment GmbH	Management and admin services	133,863.59
Germany	Matz Peter	Financial and insurance services	68,512.50
Germany	PRICEWATERHOUSECOOPERS AG WPG	Financial and insurance services	819,099.69
Germany	PRICEWATERHOUSECOOPERS AG WPG	Management and admin services	77,691.45
Ghana	ATUGUBA Raymond Akongburo	Financial and insurance services	30,000.00
Ghana	FIESTA ROYALE HOTEL	Management and admin services	42,039.60
Ghana	G4S (GHANA) LIMITED	Public order and security services	70,227.78
Ghana	NOBLEMAX LOGISTICS LIMITED	Apparel, luggage and personal care	45,039.92
Ghana	UNITED NATIONS DEVELOPMENT PROGRAMME	Management and admin services	41,130.00
Gibraltar	ARMOURED PROJECT VEHICLE	Motor vehicles and parts	33,134.78
Greece		•	
	A & M GALANI O.E.	Food and beverage products Management and admin services	93,037.90 576.252.74
Greece	A. F. DRAGONAS LTD.	Management and admin services	576,252.74
Greece	A.K. BARBOPOULOS & Co V.E.T.T. S.A.	Management and admin services	282,934.23
Greece	ACTIVE COMPLITED SYSTEMS A F	Management and admin services	711,825.23
Greece	ACTIVE COMPUTER SYSTEMS A.E.	IT and communications equipment	88,711.50
Greece	ADDMA	Management and admin services	3,505,754.19
Greece	ADDMA	Published products	1,015,582.12
Greece	AFOI TSIOLAKI & CO	Building and maintenance services	47,257.53
Greece	ALBA TEXTILE AGENCY EPE	Management and admin services	34,414.72
Greece	ALPHA GRISSIN S.A	Engineering and research services	32,774.12
Greece	ALPHA GRISSIN S.A	Power generation machinery	120,021.23
Greece	ALTEC INTEGRATION S.A.	Engineering and research services	73,694.26
Greece	AMAXOTECHNIKI - S.A.	Domestic appliances and electronics	552,239.00
Greece	AMAXOTECHNIKI - S.A.	Furniture	529,549.60
Greece	ARISTEIDIS MAVROGIANNAKIS & SIA E.E.	Management and admin services	695,862.46
Greece	ARKAT A.E.	Building and maintenance services	486,577.31
Greece	ARKAT A.E.	Management and admin services	255,937.33
Greece	ARSIS	Management and admin services	431,893.31
Greece	ATHENAEUM OMONIA HOTEL M. EPE	Management and admin services	1,253,925.59
Greece	ATHENAEUM OMONIA HOTEL MEPE	Management and admin services	392,977.71
		,	



Location of supplier UNHCR continued	Supplier name	Category description	PO value (USD)
Greece	B. SARA & Co EGNATIA HOTEL	Management and admin services	161,678.69
Greece	BALTES A.E.	Management and admin services	503,275.98
Greece	BAUTHERM POLIKASTRO	Building and maintenance services	37,414.97
Greece	BI.ME.KAT. SA	Building and maintenance services	30,952.95
Greece	CARLSON WAGONLIT TRAVEL	Management and admin services	375,039.72
Greece	COVER TEX IKE	Domestic appliances and electronics	205,521.12
Greece	D. TSAGOURIS O.E.	Management and admin services	417,443.58
Greece	DIMITRIOS MARINIS - ARHITEKTONES	Building and maintenance services	77,508.38
Greece	DIMITRIOS MARINIS - ARHITEKTONES	Engineering and research services	144,927.54
Greece	DIMOTIKI EPICHEIRISI YDREYSIS LESVOY	Building and maintenance services	72,186.84
Greece	DIMOTIKI EPICHEIRISI YDREYSIS LESVOY	Engineering and research services	35,031.85
Greece	DIXONS SOUTH-EAST EUROPE	Food and beverage products	65,328.03
Greece	DOMOTECHNIKI S.A.	Sports and recreational equipment	102,062.86
Greece	EDIL ATEBE	Building and maintenance services	32,894.74
Greece	EKPOSPO NOSTOS	Management and admin services	69,002.12
Greece	ENESOL M.E.P.E.	Furniture	171,549.89
Greece	ERGA PESSOS ATE	Building and maintenance services	166,511.00
Greece	ESA SECURITY SOLUTIONS S.A.	Public order and security services	97,235.23
Greece	EUROPRISE PERIVALLONTIKI EPE	Management and admin services	140,735.86
Greece	EVROEMPORIKI AVEE - EUROTRADE S.A.	Building and maintenance services	43,090.51
Greece	EVROEMPORIKI AVEE - EUROTRADE S.A.	Sports and recreational equipment	1,190,439.01
Greece Greece	EVROEMPORIKI AVEE - EUROTRADE S.A.	Transportation, storage, mail services	33,975.08 66,443.70
Greece	FLEXICE P.C. GAMEBUSTER LTD	Management and admin services Management and admin services	1,197,743.21
Greece	GIAKALIS KONSTANTINOS GIAKALIS HOTEL	Management and admin services	98,142.08
Greece	GIORGOS CHRIMATOPOULOS	_	39,941.18
Greece	HELLENIC CATERING	Structures, construction components Management and admin services	735,033.61
Greece	INTERSOS HELLAS	Management and admin services	537,184.78
Greece	INTRAKAT	Sports and recreational equipment	764,042.47
Greece	Ioannis Polymenidis	Building and maintenance services	133,152.15
Greece	IPIROTIKI ESTIASI O.E.	Management and admin services	173,492.46
Greece	K. PLESSIOTIS K SIA O.E.	Management and admin services	167,758.66
Greece	KAMBILI AEVE	Editorial, design, graphic services	33,296.34
Greece	KMS BUILDING S.A	Building and maintenance services	211,288.97
Greece	KMS BUILDING S.A	Sports and recreational equipment	7,202,423.70
Greece	KMS BUILDING S.A	Structures, construction components	112,972.40
Greece	KMS BUILDING S.A	Transportation, storage, mail services	73,526.08
Greece	KOCHRIKO S.A.	Management and admin services	214,604.24
Greece	KOSKINAS ABETE	Building and maintenance services	44,751.24
Greece	KOULAXIZOGLOU BROS O.E	Musical instruments and arts and crafts	39,133.70
Greece	KSENODOXIAKES EP. ORFEAS AE	Management and admin services	78,720.41
Greece	KTEL LESVOS TOURS	Management and admin services	81,244.69
Greece	KTEL LESVOS TOURS	Transportation, storage, mail services	37,447.28
Greece	KUEHNE + NAGEL	Transportation, storage, mail services	2,846,434.78
Greece	KYBOS OFFICE SUPPLIES IKE	Food and beverage products	60,817.62
Greece	L. KENTEPOZIDIS & Co. TECHNICAL UNION SA	Building and maintenance services	445,858.58
Greece	LARGATZI FOTEINI (LA CASA CALDA)	Management and admin services	72,896.17
Greece	M.A.L. TSAKIRI GP	Management and admin services	197,808.70
Greece	MAIANDROS TECHNIKI S.A.	Building and maintenance services	1,160,814.47
Greece	MAJAR - MATZARIDIS BROS SA	Domestic appliances and electronics	103,503.18
Greece	MANIFEST SERVICES A.E	Building and maintenance services	126,720.79
Greece	MANIFEST SERVICES A.E	Engineering and research services	33,135.75
Greece	MANIFEST SERVICES A.E	Management and admin services	35,670.80
Greece	MANIFEST SERVICES A.E	Security and safety equipment	115,162.45
Greece	MARATHONEION TOYRISTIKON SYGROTIMA A.E.	Management and admin services	1,313,192.33
Greece	MARINE TOURS S.A.	Management and admin services	1,504,339.67
Greece	MICHAILIDIS DEDI HOTEL TOUR & COM BUS SA	Management and admin services	331,534.08
Greece	MICHALOPOULOI BROS S.A	Building and maintenance services	49,891.30
Greece	MINAVRA TECHNIKI S.A.	Building and maintenance services	230,748.63
Greece	MONOMETOCHIKI A AKINITON DIMOU CHIOU AE Mr. Vasileios KALOGIANNIS	Building and maintenance services Building and maintenance services	450,701.92 171.944.52
Greece Greece	Mr. Vasileios KALOGIANNIS Mr. Vasileios KALOGIANNIS	Engineering and research services	171,944.52 55,741.36
Greece	N. & I. BOURLOUKOS	Management and admin services	131,553.48
Greece	OLYMPIC EMBORIKES&TOURISTIKES EPICHIRISI	Management and admin services Management and admin services	36,281.18
Greece	OSCAR A.E.	Management and admin services	44,153.01
Greece	P&A VASILEIOU	Management and admin services	384,541.15
Greece	PANAGIOTIS G. ROUSIS	Management and admin services	617,847.89
Greece	PANOURGIAS IOANNIS&SIA E.E. OIKO-PAN E.E	Apparel, luggage and personal care	49,083.90
Greece	PAPAPANAGIOTOU AVEAA	Furniture	99,459.26
Greece	PLATYSTOMO S.A.	Management and admin services	101,602.19
Greece	PYRGIDOU KYRIAKI	Management and admin services	236,021.74
Greece	RION BEACH HOTEL/NIKOLAOU BROS LTD	Management and admin services	245,567.21
Greece	Samaritan's Purse	Management and admin services	756,498.90
Greece	SEAGULL S.A.	Transportation, storage, mail services	732,052.23
Greece	SOUPIADOU M - PETRENTZIOS A O.E.	Management and admin services	318,248.04
Greece	SPACE HELLAS S.A.	Food and beverage products	356,706.05
Greece	SPACE HELLAS S.A.	IT and communications equipment	48,896.73
Greece	SPYRIDON-CHRISTOFOROS TSIAKALOS	Management and admin services	76,271.21
Greece	Spyridon-Evangelos ANTALIS	Management and admin services	50,167.22
Greece	TAKOLAS A.E.	Management and admin services	615,217.88
Greece	TECHNI SA	Building and maintenance services	69,330.73
Greece	TECHNI SA	Engineering and research services	64,671.63
Greece	TECHNIMA AIGAIOU A.E.	Building and maintenance services	362,928.86
Greece	Theodoros TSOUKALAS	Management and admin services	38,367.37



Location of supplier UNHCR continued	Supplier name	Category description	PO value (USD)
Greece	TORTOPIDOU DOMNA GALAXY HOTEL PORTO HELI	Management and admin services	1,891,175.80
Greece	TSAKAS IOANNIS	Building and maintenance services	47,770.70
Greece	TSEPIDIS LEONIDAS &AS.GEN.PART LEONIDAS	Management and admin services	115,779.23
Greece	UNIGREEN S.A.	Domestic appliances and electronics	112,611.46
Greece	VASILIOS AND AMALIA PAVLOU A.E.	Management and admin services	212,492.15
Greece	VODAFONE- PANAFON AEET	Engineering and research services	332,255.06
Greece	XA EXARCHOY OIKOD. XENOD. AE KONITSA HOT	Management and admin services	33,710.19
Greece	ZORPIDIS A.E.E. TOYRISTIKON KSENODOX.	Management and admin services	1,899,117.22
Greece	ZORPIDIS A.E.E. TOYRISTIKON KSENODOX.	Transportation, storage, mail services	147,840.35
Guatemala	Universidad Rafael Landívar	Engineering and research services	39,730.26
Guinea	TOTAL GUINEE	Fuels and lubricants etc.	30,381.94
Honduras	UNDP Honduras Representative USD	Management and admin services	37,000.00
Hungary	ADINA SYDNEY APARTMAN HOTEL 2000 KFT	Management and admin services	61,438.21
Hungary	AUTO REFAIRENT CAR RENTAL LTD	Management and admin services	76,472.85
Hungary	Budapest Business School (BBS)	Management and admin services	86,178.53
Hungary	DANUBIUS ZRT RADISSON BLU BEKE HOTEL	Management and admin services	108,340.34
Hungary	Government of Hungary	Management and admin services	2,757,092.40
Hungary	Horvath es Tarsai Ugyvedi Iroda	Management and admin services	45,000.00
Hungary	HP Inc Magyarország Kft.	Engineering and research services	72,119.62
Hungary	KOZBESZERZESI ES ELLATASI FOIGAZGATOSAG	Public order and security services	33,744.63
Hungary	PAPER-FORM KFT	Food and beverage products	36,026.95
India	D.M. SYSTEMS PVT LTD	IT and communications equipment	37,398.92
India	DATAMATICS LIMITED	Financial and insurance services	77,936.00
India	EASTERN SURGICAL COMPANY	Pharmaceuticals, contraceptives, vaccines	536,701.40
India	HCL Technologies Limited	Engineering and research services	60,940.00
India	HCL Technologies Limited	Financial and insurance services	3,954,390.24
India	INDO-DANE TEXTILE INDUSTRIES PVT. LTD.	Domestic appliances and electronics	1,985,914.80
India	Infosys Limited	Financial and insurance services	287,000.00
India	KITCHEN ESSENTIALS	Domestic appliances and electronics	12,902,516.96
India	KITCHEN ESSENTIALS	Material handling machinery	331,332.00
India	M.K. EXIM (INDIA) LIMITED	Domestic appliances and electronics	621,676.00
India	M.K. EXIM (INDIA) LIMITED	Material handling machinery	61,020.00
India	Phoenix Trading & Consulting Pvt. Ltd.	Domestic appliances and electronics	758,610.00
India	Phoenix Trading & Consulting Pvt. Ltd.	Material handling machinery	283,916.00
India	PRIYANKA (INDIA) PVT LTD	Domestic appliances and electronics	3,484,915.68
India	PRIYANKA (INDIA) PVT LTD	Material handling machinery	37,324.80
India	Relief Supplier	Domestic appliances and electronics	341,716.00
India	Relief Supplier	Material handling machinery	258,516.00
India	SHOBIKAA IMPEX PRIVATE LIMITED	Sports and recreational equipment	113,378.10
India	Shree Balaji Woollen Mills	Domestic appliances and electronics	756,853.44
India	STREAMFLOW POLYWEAVE PVT. LTD.	Domestic appliances and electronics	1,372,560.00
India	TECHNO RELIEF OVERSEAS (I) PVT LTD	Apparel, luggage and personal care	41,148.00
India	TECHNO RELIEF OVERSEAS (I) PVT LTD	Domestic appliances and electronics	3,534,124.44
India	TECHNO TARP & POLIMERS PVT LTD	Material handling machinery	33,962.50
India	TECHNO TARP & POLIMERS PVT LTD	Structures, construction components	3,015,875.20
India	VANDANA LOGISTICS	Domestic appliances and electronics	87,257.00
India	VISHAL METAL INDUSTRIES	Domestic appliances and electronics	5,459,511.02
India	WIPRO LIMITED	Engineering and research services	4,000,000.00
India	WIPRO LIMITED	Financial and insurance services	2,044,041.00
India	WORLDFA EXPORTS PVT. LTD.	Domestic appliances and electronics	142,018.00
Indonesia	PT. G4S SECURITY SERVICES	Public order and security services	92,732.50
Indonesia	PTRavindo Bangun Persada	Management and admin services	249,013.03
Iran (Islamic Republic of)	BAHMAN DIESEL COMPANY	Motor vehicles and parts	32,027.76
Iran (Islamic Republic of)	BARIN PENDAR TRADING & SERVICE CO.	Building and maintenance services	53,684.42
Iran (Islamic Republic of)	BARIN PENDAR TRADING & SERVICE CO.	Management and admin services	368,938.50
Iran (Islamic Republic of)	Bureau for Aliens and Foreign Immigrants	Management and admin services	518,173.22
Iran (Islamic Republic of)	Iran Health Insurance Organization -IHIO	Management and admin services	2,485,562.60
Iran (Islamic Republic of)	IRTOYA CO.	Motor vehicles and parts	48,261.27
Iran (Islamic Republic of)	JALILIAN, Mosaab	Transportation, storage, mail services	51,797.99
Iran (Islamic Republic of)	REFUGEES/ASYLUM SEEKERS IN IRAN	Financial and insurance services	107,539.09
Iran (Islamic Republic of)	SANAYE BARTAR KESHVAR	Apparel, luggage and personal care	1,020,479.79
Iraq	Abnaa Al Abduly company	Domestic appliances and electronics	3,480,000.00
Iraq	Abnaa Al Abduly company	Material handling machinery	256,250.00
Iraq	Agreen Company	Structures, construction components	531,000.00
Iraq	Agreen Company	Tools and general machinery	81,000.00
Iraq	Al-Shefar Group International	Material handling machinery	416,450.00
Iraq	Anwar Alslalah Co.	Domestic appliances and electronics	2,728,000.00
Iraq	Asia Cell Communication PJSC	Engineering and research services	162,393.16
Iraq	Barza Security company	Public order and security services	122,400.00
Iraq	Belad Al Naser for General Trade & Contr	Tools and general machinery	165,600.00
Iraq	DAKOR COMPANY	Fuels and lubricants etc.	9,730,957.26
Iraq	Engineering House Company	Food and beverage products	35,360.00
Iraq	Erbil Refugee Council (ERC)	Management and admin services	2,400,000.00
Iraq	Gre-Rash co.	Motor vehicles and parts	180,000.00
Iraq	Gulf Shield Company for Security Service	Public order and security services	79,800.00
Iraq	Hivana Factory	Domestic appliances and electronics	1,627,500.00
Iraq	Idris Latif Hamad Ameen	Transportation, storage, mail services	550,000.00
Iraq	IOM	Public order and security services	54,000.00
Iraq	Iraq Wallet	Financial and insurance services	39,102.56
Iraq	Iraq Wallet	Management and admin services	1,773,931.62
Iraq	Iraqi Data Center for Information techno	Engineering and research services	42,000.00
Iraq	IT LOBBY Company	IT and communications equipment	34,230.00
Iraq	Jako Group	Domestic appliances and electronics	3,720,000.00
Iraq	Jawharat Al-Sharq Company	Transportation, storage, mail services	1,539,775.00



Location of supplier UNHCR continued	Supplier name	Category description	PO value (USD)
Iraq	Kara Chok Company	Public order and security services	110,400.00
Iraq	KARDISI Co.	Building and maintenance services	76,608.00
Iraq	KARDISI Co.	Distribution equipment	972,000.00
Iraq	KARDISI Co.	Domestic appliances and electronics	144,000.00
Iraq	KARDISI Co.	Industrial manufacturing machinery	492,630.00
Iraq	KARDISI Co.	Material handling machinery	94,628.00
Iraq	Kelkan for General Contracting	Motor vehicles and parts	94,000.00
Iraq	KHAIRAT AL BEWASIQ	Manufacturing components	360,000.00
Iraq	Kurdistan Reconstruction Develop Society	Management and admin services	958,977.40
Iraq	Lalezar Company	Management and admin services	162,000.00
Iraq	Maxim Company for General Trading	Sports and recreational equipment	500,000.00
Iraq	Mazi Motel	Management and admin services	176,000.00
Iraq	Mazi Motel	Structures, construction components	360,000.00
· ·	MIHRAN COMPANY	Manufacturing components	172,500.00
Iraq	MIHRAN COMPANY	• ,	75,000.00
Iraq		Tools and general machinery	
Iraq	Omar Karim Saeed PREMIERE URGENCE INTERNATIONALE	Management and admin services	35,000.00
Iraq		Management and admin services	266,102.70
Iraq	Qalay Nogharan	Transportation, storage, mail services	600,000.00
Iraq	Qasra Motel	Structures, construction components	390,000.00
Iraq	RWA Company	Apparel, luggage and personal care	1,296,456.00
Iraq	Salahaddin University	Financial and insurance services	107,692.31
Iraq	Sayd Farhad Company	Furniture	9,096,850.00
Iraq	Stin Company for General Trading	Material handling machinery	120,000.00
Iraq	Thaer Slewa Alah Wrdi Konda Co	Electrical systems components	1,360,000.00
Iraq	Thaer Slewa Alah Wrdi Konda Co	Security and safety equipment	40,000.00
Iraq	Umniat Baghdad LTD	Furniture	3,182,000.00
Iraq	University of Dohuk	Financial and insurance services	55,042.74
Iraq	UR International Insurance Company	Financial and insurance services	106,358.98
Iraq	Zolataya Pavleen Co.	Transportation, storage, mail services	200,000.00
Ireland	Adobe Systems Software Ireland Limited	Engineering and research services	609,956.82
Ireland	Adobe Systems Software Ireland Limited	Financial and insurance services	405,000.00
Ireland	INTUITION PUBLISHING LTD	Education and training services	57,859.41
Ireland	MICROSOFT IRELAND OPERATIONS LTD	Engineering and research services	2,894,102.48
Ireland	WARD, Ms Caroline Ann	Financial and insurance services	30,000.00
Italy	APPCO GROUP ITALIA SRL	Management and admin services	1,135,755.52
Italy	COLLEGIO FIGLI IMMACOLATO CUORE DI MARIA	Management and admin services	176,586.43
Italy	Delta Promotions srl	Management and admin services	1,347,766.91
Italy	DIRECT CHANNEL	Management and admin services	68,755.61
Italy	Dix Servizi srl	Building and maintenance services	30,656.46
Italy	EDILSIDER S.P.A.	Sports and recreational equipment	212,674.95
Italy	FERRERO S.P.A.	Sports and recreational equipment	139,888.00
Italy	Francesca Nicodemi	Financial and insurance services	37,377.05
Italy	Gnucoop Societa Cooperativa	Engineering and research services	269,248.75
Italy	INTER. INSTITUTE OF HUMANITARIAN LAW	Education and training services	32,035.23
Italy	INTERNATIONAL LABOUR ORGANIZATION (ILO)	Editorial, design, graphic services	71,712.38
Italy	INTHERA SPA	Management and admin services	309,467.84
Italy	ISTITUTO NAZIONALE COMUNICAZIONE	Management and admin services	50,000.00
Italy	Italy	Management and admin services	179,607.00
Italy	METADONORS SRL	Management and admin services	411,498.32
Italy	METAMARKETING SERVICE srl	Management and admin services	263,421.44
Italy	OMICRON SERVIZI SRL	Management and admin services	1,051,729.50
Italy	POSTE ITALIANE - NO PROFIT - TORINO	Management and admin services	214,968.99
Italy	POSTE ITALIANE - TORINO POSTA TARGET	Management and admin services	35,657.60
Italy	SPORTWIDE AG SRL	Management and admin services	50,448.43
Italy	STARCOM ITALIA SRL	Management and admin services	594,170.63
Italy	The UN WORLD FOOD PROGRAMME	Transportation, storage, mail services	809,522.51
	UNITED NATIONS SYSTEM STAFF COLLEGE	, , , , , , , , , , , , , , , , , , , ,	35,686.76
Italy Italy	WORLD FOOD PROGRAMME	Education and training services Management and admin services	200,000.00
•	WORLD FOOD PROGRAMME	Sports and recreational equipment	83,475.00
Italy		Transportation, storage, mail services	
Italy	WORLD FOOD PROGRAMME		3,456,841.07
Japan	BARBOUR, Brian	Financial and insurance services	43,000.00
Japan	Fast Retailing Co. Ltd.	Apparel, luggage and personal care	4,673,585.94
Japan	Fast Retailing Co. Ltd.	Transportation, storage, mail services	101,535.00
Japan	K. ARANO AND CO. LTD.	Motor vehicles and parts	2,626,122.22
Japan	NISSAN TRADING CO., LTD.	Motor vehicles and parts	837,872.40
Japan	TOYOTA MOTOR CORPORATION	Motor vehicles and parts	15,004,665.69
Jersey	Stirling HSSE Limited	Education and training services	270,739.00
Jordan	ABU SHREIKH CONTRACTING CO	Building and maintenance services	2,703,238.36
Jordan	Adnan Mohammad Tariq Al-Hodhod	Management and admin services	59,322.03
Jordan	Al-Edwan Contracting Company	Building and maintenance services	3,745,649.63
Jordan	Al-Edwan Contracting Company	Power generation machinery	715,731.00
Jordan	AL-SHARAIA' Abdel-Jalil Omar	Management and admin services	70,621.47
Jordan	Al Sami General Trade Company Ltd.	Domestic appliances and electronics	2,652,600.00
Jordan	Al Sanabel Converting Industries CO.LTD	Apparel, luggage and personal care	205,084.74
Jordan	Aref and Mohamed Lafi Contracting	Building and maintenance services	38,820.62
Jordan	Aref and Mohamed Lafi Contracting	Management and admin services	77,683.62
Jordan	Ayam AL-Muna for Construction Project	Building and maintenance services	34,213.28
Jordan	Bibars Foam MFG.	Domestic appliances and electronics	149,996.19
Jordan	Bitar Consultants and Engineers	Management and admin services	121,538.00
Jordan	BUSINESS DEVELOPMENT CENTER	Education and training services	49,967.50
Jordan	Cairo Amman Bank	Management and admin services	36,559,203.91
Jordan	Crowne Plaza Amman	Management and admin services	30,929.38
Jordan	Electricity Distribution Company (EDCO)	Building and maintenance services	757,093.33
Jordan	Electricity Distribution Company (EDCO)	Electronic components	318,131.36
	, , , , , , , , , , , , , , , , , , , ,		-, -



Location of supplier UNHCR continued	Supplier name	Category description	PO value (USD)
Jordan	Electricity Distribution Company (EDCO)	Public sector related services	430,000.01
Jordan	Elizabeth Barnhart	Financial and insurance services	30,600.00
Jordan	Faris Zuhair Hermez Hermez	Management and admin services	225,988.70
Jordan	FINE HYGIENIC PAPER CO.	Apparel, luggage and personal care	1,120,836.15
Jordan	First Technical Support Company	Financial and insurance services	35,400.00
Jordan	First Technical Support Company	Management and admin services	354,747.00
Jordan	First Technical Support Company	Transportation, storage, mail services	179,760.00
Jordan	G4S Secure Solutions Int'l Inc. Jordan	Printing, photo and AV equipment	108,983.05
Jordan	G4S Secure Solutions Int'l Inc. Jordan	Public order and security services	105,748.59
Jordan	Global Williams Jordan	Building and maintenance services	45,918.08
Jordan	Greater Irbid Municipality	Management and admin services	50,847.46
Jordan	Guarantee Travel and Events	Management and admin services	42,372.88
Jordan	IMDAD Total Site Services	Food and beverage products	158,881.58
Jordan	Int.Est. for Office Services	Food and beverage products	35,310.73
Jordan	INTERCONTINENTAL HOTEL-JORDAN	Management and admin services	67,090.40
Jordan	International for foam and Mattresses	Domestic appliances and electronics	87,308.73
Jordan	Irbid District Electricity Company LTD	Building and maintenance services	1,225,157.63
Jordan	Irbid District Electricity Company LTD	Public sector related services	5,745,228.83
Jordan	IZONE TRAVEL	Management and admin services	169,491.53
Jordan	JASCCO	Building and maintenance services	211,807.90
Jordan	Jolie CHAI	Financial and insurance services	41,600.00
Jordan	JORDAN ELECTRIC DOWER COMPANY	Engineering and research services	49,905.83
Jordan	JORDAN ELECTRIC POWER COMPANY	Public sector related services	476,137.01
Jordan	Jordan Mobile Telephone Service Company	Engineering and research services	271,122.70
Jordan	Jordan Modern Oil and Fuel Services Ltd	Fuels and lubricants etc.	202,683.62
Jordan	Jordan Pioneer For Metal Industry	Sports and recreational equipment	341,122.89
Jordan Jordan	JORDAN TELECOM	Engineering and research services Material handling machinery	42,372.88 35,310.73
	Jordan Tractor and Equipment Co. Karar for Producing & Develop. Indus EQ	Material handling machinery Power generation machinery	
Jordan Jordan	Karar for Producing & Develop, Indus EQ Kareem Logistics L.L.C	Material handling machinery	2,782,829.10 78,320.62
Jordan	KEMPINSKI HOTEL AMMAN	Management and admin services	41,254.24
Jordan	Kuehne and Nagel	Transportation, storage, mail services	1,173,570.87
Jordan	KUEHNE AND NAGEL JORDAN Ltd	Transportation, storage, mail services	97,500.00
Jordan	Landmark Hotel	Management and admin services	162,488.70
Jordan	Mindset	Management and admin services	145,861.02
Jordan	Nidal and Ishaq and Ziad Ishaq Alhjazeen	Management and admin services	121,822.03
Jordan	Olivia Anita CRIBB	Financial and insurance services	52,029.00
Jordan	Paramount International	Motor vehicles and parts	44,491.53
Jordan	Plaza Holidays	Management and admin services	72,978.81
Jordan	Raseef Containers Services LLC	Material handling machinery	135,875.71
Jordan	ROYAL TOURS	Management and admin services	63,559.32
Jordan	Saliba Khoury Co./AlSalam Printing Press	Editorial, design, graphic services	34,789.55
Jordan	Samman and Partner Accountants Co.	Financial and insurance services	431,184.00
Jordan	SAYDA FOR CARPET TRADE COMPANY	Furniture	320,235.30
Jordan	Shark for Security and Armed Protection	Public order and security services	1,811,638.43
Jordan	Soltek	Security and safety equipment	31,960.81
Jordan	Soufan Bros Co	Power generation machinery	58,488.70
Jordan	TALAL ABU-GHAZALEH Translation,	Editorial, design, graphic services	35,310.73
Jordan	The Specialized Company for Trade servic	Structures, construction components	768,361.58
Jordan	UNDP Representative USD Account-Iraq	Structures, construction components	244,350.00
Jordan	Waleed Hijjawi Est. for Electronics	Power generation machinery	32,995.76
Jordan	Yousef Ibrahim Saleem Kakish	Management and admin services	56,797.17
Kazakhstan	LTD GLOBAL AIR	Management and admin services	74,278.56
Kazakhstan	UNDP	Management and admin services	134,244.00
Kenya	748 AIR SERVICES LTD	Transportation, storage, mail services	50,000.00
Kenya	AFRICAN POPULATION HEALTH RESEARCH CENTR	Management and admin services	513,130.12
Kenya	AINUSHAMSI CONSTRUCTION AND TRANSPORT	Building and maintenance services	216,867.85
Kenya	AL HIDDIK HARDWARE	Structures, construction components	99,001.56
Kenya	ALBAYAN COMPANY LIMITED	Building and maintenance services	88,428.57
Kenya	ALLTERRAIN SERVICES KENYA LIMITED	Building and maintenance services	92,736.34
Kenya	ALNAIM CONSTRUCTION AND TRANSPORTERS LTD	Ţ.	63,762.32
Kenya	ARFON INVESTMENT COMPANY LTD	Building and maintenance services	108,130.54
Kenya	ASL LIMITED	Building and maintenance services	55,139.91
Kenya	ASL LIMITED	Structures, construction components	1,335,666.67
Kenya	AUTOSUECO KENYA LIMITED	Management and admin services	49,995.07
Kenya	AYOO OSEN ODICOH	Financial and insurance services	31,498.00
Kenya	BAGDA'S AUTO SPARES LTD	Motor vehicles and parts	71,025.27
Kenya	BANU YUSSUF LIMITED	Building and maintenance services	49,899.75
Kenya	BIDCO AFRICA LIMITED	Apparel, luggage and personal care	4,229,436.33
Kenya	CAPTAIN ANDY'S FISHIG SUPPLY LTD	Motor vehicles and parts	30,240.00
Kenya	CIRCUIT BUSINESS SYSTEMS (K) LIMITED	Power generation machinery	118,124.75
Kenya	COMPUFIX TECHNOLOGIES LTD	Engineering and research services	42,401.57
Kenya	CUSTOMER CARE AUTO SPARES AGENCIES	Management and admin services	89,302.87
Kenya	CUSTOMER CARE AUTO SPARES AGENCIES	Motor vehicles and parts	54,680.20
Kenya	DAVIS AND SHIRTLIFF Ltd.	Distribution equipment	36,000.00
Kenya	DAVIS AND SHIRTLIFF Ltd.	Electrical systems components	149,600.00
Kenya	DAVIS AND SHIRTLIFF Ltd.	Power generation machinery	209,975.00
Kenya	DEJAN TANASKOVIC	Financial and insurance services	55,510.00
Kenya	DEPARTMENT OF REFUGEE AFFAIRS	Management and admin services	46,129.47
Kenya	DIISO CONSTRUCTION COMPANY LTD	Public order and security services	39,403.62
Kenya	DIISO CONSTRUCTION COMPANY LTD	Structures, construction components	133,273.71
Kenya	DOSHI AND CO (HARDWARE) LIMITED	Distribution equipment	261,364.75
Kenya	E.P DIS KENYA LIMITED	Pharmaceuticals, contraceptives, vaccines	33,162.36
Kenya	E.P. DIS KENYA LTD	Pharmaceuticals, contraceptives, vaccines	34,235.50



Location of supplier UNHCR continued	Supplier name	Category description	PO value (USD)
Kenya	EAST AFRICA AQUATECH DRILLING LTD.	Material handling machinery	94,500.00
Kenya	ENASHIPAI RESORT AND SPA	Management and admin services	169,636.41
Kenya	EPICENTER TRADING CO LTD	Distribution equipment	40,908.00
Kenya	EQUITY BANK KENYA LTD	Public order and security services	174,032.53
Kenya	EQUITY BANK LTD -DADAAB	Management and admin services	675,624.67
Kenya	EWALA CONSTRUCTORS AND SUPPLIERS CO LTD	Building and maintenance services	46,047.70
Kenya	EXPORT HYDRO PUMP AND SERVICES AFRICA LT	Building and maintenance services	186,644.32
Kenya	FIRST CLASS FACILITY CLEANERS LTD	Building and maintenance services	349,438.64
Kenya	G4S SECURITY SERVICES (K) LTD	Public order and security services	2,766,324.23
Kenya	GEOKARMA CONSTRUCTION LIMITED	Building and maintenance services	97,305.94
Kenya	GREEN PARK GOLF AND COUNTRY COMPLEX	Management and admin services	30,054.74
Kenya	GULIYE HOTEL	Food and beverage products	42,027.63
Kenya	HAMAD CONSTRUCTION AND TRANSPORT CO. LTD	Building and maintenance services	37,851.74
Kenya	HANSHIS CONSTRUCTION CO.LTD	Building and maintenance services	91,090.82
Kenya	HARBERD ANDREW JONATHAN	Financial and insurance services	136,120.00
Kenya	HASHI ENERGY LIMITED	Fuels and lubricants etc.	3,850,505.15
Kenya	HIGSADE TRANSPORTERS COMPANY LIMITED	Transportation, storage, mail services	193,200.00
Kenya	HORSET INVESTMENT COMPANY LIMITED IKHLAS BOOKSHOP AND STATIONARY	Building and maintenance services	44,580.07
Kenya	JIMCAB SERVICES LIMITED	Published products Management and admin convices	156,234.62 58,714.16
Kenya Kenya	JULIAN PARKER	Management and admin services Financial and insurance services	57,000.00
Kenya	KAHIA TRANSPORTERS LTD	Transportation, storage, mail services	487,500.00
Kenya	KATE FREIGHT AND TRAVEL LTD	Transportation, storage, mail services	226,584.00
Kenya	KENGAS LINK LTD	Transportation, storage, mail services	322,574.13
Kenya	KENYA RED CROSS SOCIETY	Management and admin services	375,314.86
Kenya	KENYA TENTS LTD	Sports and recreational equipment	31,250.00
Kenya	KIFMAS COMPANY LIMITED	Structures, construction components	128,012.00
Kenya	KIFMAS COMPANY LIMITED	Transportation, storage, mail services	52,000.00
Kenya	KINGSWAY TYRES LTD.	Motor vehicles and parts	47,790.00
Kenya	KNIGHT FRANK KENYA LTD	Management and admin services	788,325.12
Kenya	KULAN CONSTRUCTION COMPANY	Building and maintenance services	52,435.05
Kenya	MACKPHILISIA COMPUTER SYSTEMS LTD	Office equipment	47,200.71
Kenya	MAHAT CONSTRUCTION COMPANY	Structures, construction components	133,724.49
Kenya	MFI OFFICE SOLUTIONS	Food and beverage products	250,000.00
Kenya	MICHAEL JOHN PFLANZ	Financial and insurance services	47,200.00
Kenya	MINOLTA LIMITED	Transportation, storage, mail services	268,725.56
Kenya	MULTITRADE INDUSTRIAL SUPPLIERS LTD	Building and maintenance services	647,655.43
Kenya	MUTHAIGA TRAVEL LTD	Management and admin services	90,415.00
Kenya	NAIROBI METAL DETECTORS	Security and safety equipment	63,060.40
Kenya	NILE HARDWARE	Structures, construction components	168,504.61
Kenya	North Eastern Media and telecomu, Limite	Management and admin services	46,646.25
Kenya	NYAMBAKA, Mr Robert Oyieko	Financial and insurance services	32,400.00
Kenya	Orad Control Solutions Ltd	Public order and security services	31,848.30
Kenya	Orad Control Solutions Ltd	Security and safety equipment	239,600.00
Kenya	PAX MONDIAL AFRICA LTD	Building and maintenance services	139,393.06
Kenya	RELIEF AND MISSION LOGISTICS LTD	Transportation, storage, mail services	499,380.00
Kenya	RELTEX TARPAULINS (AFRICA) EPZ LTD	Structures, construction components	378,738.00
Kenya	RIARA CONSTRUCTION & ENGINEERING LTD	Building and maintenance services	660,775.65
Kenya	RIARA CONSTRUCTION & ENGINEERING LTD	Management and admin services	115,932.60
Kenya	Sabena Building Contractors	Building and maintenance services	98,362.60
Kenya	SABRIN BUS SERVICE LTD	Transportation, storage, mail services	636,677.42
Kenya	SAFARI PARK HOTEL AND CASINO SAFARI PARK HOTEL AND CASINO	Education and training services	39,513.98
Kenya		Management and admin services	34,486.16
Kenya	SAFARICOM LTD	Engineering and research services	122,810.17
Kenya	SAFI INTERNATIONAL AS SAFI INTERNATIONAL AS	Fuels and lubricants etc.	148,453.61
Kenya Kenya	SAI RAJ LIMITED	Sports and recreational equipment Management and admin services	149,730.00 34,792.90
Kenya	Samwel Kamau Nduati	Public order and security services	30,648.79
Kenya	Satguru Travel & Tours Services LTD	Management and admin services	54,480.00
Kenya	SOLAR WORKS (EA) LTD	Power generation machinery	49,518.19
Kenya	SOUTHERN SUN MAYFAIR NAIROBI	Management and admin services	44,339.34
Kenya	SPARTAN RELIEF SUPPLIES LIMITED	Apparel, luggage and personal care	109,670.00
Kenya	SPARTAN RELIEF SUPPLIES LIMITED	Domestic appliances and electronics	1,198,371.00
Kenya	SPECIALISED FIBREGLASS LTD	Transportation, storage, mail services	33,960.00
Kenya	SPECICOM TECHNOLOGIES LIMITED	Printing, photo and AV equipment	38,566.52
Kenya	SYNCHROLITE GENERAL CONTRACTORS LTD	Building and maintenance services	109,865.71
Kenya	TAAM PETROLEUM LTD.	Fuels and lubricants etc.	3,640,139.40
Kenya	Take (2) Communications Limited	Food and beverage products	33,336.76
Kenya	TECHNO RELIEF SERVICES	Food and beverage products	42,444.77
Kenya	TECHNO RELIEF SERVICES LTD	Domestic appliances and electronics	220,019.80
Kenya	TECHNO RELIEF SERVICES LTD	Food and beverage products	58,984.75
Kenya	THE KENYA POWER AND LIGHTING CO LTD.	Public sector related services	77,081.90
Kenya	TOWERTECH AFRICA LTD	Engineering and research services	33,784.55
Kenya	TRIBE HOTEL LIMITED	Management and admin services	70,541.06
Kenya	TROJAN ENTREPRISES (SS) LTD	Transportation, storage, mail services	100,000.00
Kenya	TSAVO WILD DESIGN AND INTERIOR LIMITED	Building and maintenance services	41,655.74
Kenya	TWO WAY COMMUNICATIONS LTD	Engineering and research services	42,470.91
Kenya	UNDP REPRESENTATIVE IN SOMALIA	Management and admin services	554,376.24
Kenya	UNDP RESIDENT REPRESANTATIVE	Management and admin services	30,204.32
Kenya	UNITED NATIONS HUMANITARIAN AIR SERVICES	Management and admin services	351,765.11
Kenya	UNITED NATIONS OFFICE AT NAIROBI	Healthcare services	222,670.49
Kenya	UNITED NATIONS OFFICE AT NAIROBI	Management and admin services	371,161.30
Kenya	UNITED NATIONS OFFICE AT NAIROBI	Public order and security services	441,000.00
Kenya	United Nations Support Office For AMISOM	Management and admin services	92,500.00



Location of supplier UNHCR continued	Supplier name	Category description	PO value (USD)
Kenya	United Nations Support Office For AMISOM	Public sector related services	32,500.00
Kenya	VISION BRANDS EAST AFRICA LIMITED	Apparel, luggage and personal care	374,959.70
Kenya	WARRIOR SECURITY LIMITED	Public order and security services	1,488,080.00
Kenya	WFP SOMALIA	Management and admin services	1,056,450.00
Kenya	WFP SOMALIA	Transportation, storage, mail services	1,607,659.45
Kenya	YANA TYRE CENTRE LTD.	Motor vehicles and parts	54,933.70
Kenya	Zahra Kassam	Financial and insurance services	42,436.00
Kenya	ZAMIL CONSTRUCTION AND TRANSPORTERS	Building and maintenance services	67,687.75
Kenya	ZAMIL HARDWARE	Structures, construction components	66,733.85
Kenya	ZENITH STEEL FABRICATORS LTD	Engineering and research services	162,368.03
Kuwait	IRQ Zain (Atheer)	Engineering and research services	108,000.00
Kuwait	MHD. BASEM AL-MOUNAKKEL	Apparel, luggage and personal care	304,626.22
Kuwait	UNITED NATIONS ASS. MISSION FOR IRAQ	Management and admin services	2,164,084.00
Kuwait	UNITED NATIONS ASS. MISSION FOR IRAQ	Public order and security services	85,020.00
Kuwait	UNITED NATIONS ASS. MISSION FOR IRAQ	Sports and recreational equipment	220,888.00
Lebanon	AGILITY LOGISTICS LEBANON SAL	Transportation, storage, mail services	1,183,638.00
Lebanon	Al-Amir Co for Food Products/Al Amir Lil	Apparel, luggage and personal care	139,120.00
Lebanon	AL Bonyan Company for Engineering & Cont	Building and maintenance services	2,911,039.13
Lebanon	ALHOUDA SARL	Apparel, luggage and personal care	1,415,121.72
Lebanon	ALHOUDA SARL	Domestic appliances and electronics	943,000.00
Lebanon	ALKASTI, Ebrahim	Management and admin services	120,000.00
Lebanon	ALKUSTY FOR TRADING COMPANY S.A.L	Apparel, luggage and personal care	2,094,742.55
Lebanon	AltabaaCo&Part for tRA&Manufac	Domestic appliances and electronics	910,828.02
Lebanon	ASSIYANA SAL	Building and maintenance services	585,235.95
Lebanon	BAALBAKI GROUP SA (OFF-SHORE) LTD	Distribution equipment	96,372.80
Lebanon	BAALBAKI GROUP SA (OFF-SHORE) LTD	Domestic appliances and electronics	6,037,012.70
Lebanon	CARMAX	Transportation, storage, mail services	256,382.00
Lebanon	Cheikh Jean Cheikh Nader Abdo	Management and admin services	54,000.00
Lebanon	CHELEBIAN, Brigitte	Financial and insurance services	37,000.00
Lebanon	COMPUTEL SARL	Building and maintenance services	111,174.08
Lebanon	CONSULTATION AND RESEARCH INSTITUTE SARL	Engineering and research services	51,000.00
Lebanon	EARTH LINK AND ADVANCED RESOURCES DEVELO	Engineering and research services	46,080.00
Lebanon	ELECTRICITE DE ZAHLE	Public sector related services	70,829.86
Lebanon	ELECTRICITE DU LIBAN	Public sector related services	67,064.70
Lebanon	ETS NAHEED KHAWEJA	Power generation machinery	1,056,768.00
Lebanon	FASTLINK S.A.L	Management and admin services	600,000.00
Lebanon	GARFF GROUP	Furniture	665,642.81
Lebanon	GARFF GROUP	Structures, construction components	156,870.00
Lebanon	GEORGE & SAMER GHOSSEN TRADING	Domestic appliances and electronics	1,671,229.30
Lebanon	Georges Al Hawa	Tools and general machinery	34,634.85
Lebanon	GHADBAN, Mr Elias	Financial and insurance services	40,500.00
Lebanon	HAKME GROUP SARL	Transportation, storage, mail services	42,000.00
Lebanon	HILAL, Kumai	Public order and security services	112,140.00
Lebanon	ICC SAL	IT and communications equipment	124,794.08
Lebanon	ICC SAL	Office equipment	214,200.00
Lebanon	Imad Mohammed Jaber	Management and admin services	240,000.00
Lebanon	Infact Production	Management and admin services	92,000.00
Lebanon	INTERMEDIC (JEAN FARAH & CO) SAL	Pharmaceuticals, contraceptives, vaccines	1,500,000.00
Lebanon	International Logistics Services s.a.l	Apparel, luggage and personal care	135,000.00
Lebanon	INTERNATIONAL TRANSLATION NETWORK SAL	Editorial, design, graphic services	45,000.00
Lebanon	ISPERCO/ Youssef Esper	Apparel, luggage and personal care	748,800.00
Lebanon	ITEMS s.a.r.I	Apparel, luggage and personal care	81,200.00
Lebanon	JANA FOR TRADING AND FINANCE S.A.L	Apparel, luggage and personal care	300,050.00
Lebanon	KASTI, Yehia Mohamad	Management and admin services	95,762.11
Lebanon	KAYAL, Mr. Ramez	Financial and insurance services	33,172.00
Lebanon	KEID S.A.L	Power generation machinery	2,683,143.20
Lebanon	KHULUD SIRRI HALABI / DHL Express	Transportation, storage, mail services	2,108,153.92
Lebanon	Luna For General Trading	Building and maintenance services	47,888.00
Lebanon	MALIKS BOOKSHOP	Food and beverage products	35,000.00
Lebanon	MEC s.a.r.l	Management and admin services	940,000.00
Lebanon	MEDCO S.A.L	Fuels and lubricants etc.	1,208,347.89
Lebanon	MediVisa S.A.L	Healthcare services	35,195,470.00
Lebanon	MediVisa S.A.L	Management and admin services	6,035,000.00
Lebanon	MIC1 SAL	Engineering and research services	158,760.00
Lebanon	Michel Stephan	Management and admin services	210,000.00
Lebanon	MINISTRY OF TELECOMMUNICATIONS	Engineering and research services	46,828.54
Lebanon	MSCA s.a.l	Management and admin services	40,000.00
Lebanon	Mustapha S.E. Adada Establishment	Building and maintenance services	1,508,125.18
Lebanon	Mustapha S.E. Adada Establishment	IT and communications equipment	39,975.00
Lebanon	NASRI KARAM AND SONS S.A.R.L	Domestic appliances and electronics	592,000.00
Lebanon	NAZHA Travel, Tourism & Freight	Transportation, storage, mail services	900,000.00
Lebanon	New Media Lead (S.A.R.L)	Management and admin services	180,000.00
Lebanon	PowerMe Mobile SAL	Engineering and research services	90,150.00
Lebanon	PROTECTRON	Public order and security services	2,262,767.15
Lebanon	RACHID KARAME INTERNATIONAL FAIR	Management and admin services	291,060.00
Lebanon	SETS sarl	Editorial, design, graphic services	117,315.00
Lebanon	SOCIETE ALEPH	Editorial, design, graphic services	65,000.00
Lebanon	SPIRIT SAL	Management and admin services	32,872.00
Lebanon	STE. TELESUPPORT INTERNATIONAL SAL	Management and admin services	725,000.00
Lebanon	TAREK SAYEGH Est For Trading&Contracting	Building and maintenance services	320,930.31
Lebanon	TAREK SAYEGH Est For Trading&Contracting	Furniture	1,108,935.00
Lebanon	TAREK SAYEGH Est For Trading&Contracting	Structures, construction components	739,290.00
Lebanon	TERRANET SAL	Engineering and research services	239,520.00
Lebanon	UNDP IN LEBANON	Management and admin services	228,530.22
-		J 22 55111355	120,000.22



Location of supplier UNHCR continued	Supplier name	Category description	PO value (USD)
Lebanon	WOODS CORPORATION SAL	Structures, construction components	1,982,268.69
Lebanon	YOUSSEF GHAITH	Management and admin services	568,547.67
Liberia	AUTO RUN GENERAL SPARE PARTS	Motor vehicles and parts	146,631.50
Liberia	ELECTRONIC COMMUNICATIONS CONSULTING	Engineering and research services	146,212.50
Liberia Liberia	EXCELLENCE ENTERPRISE INC. G.N. TRADING INC.	Motor vehicles and parts	39,999.78 177,244.65
Liberia	MAS ENTERPRISES INC.	Apparel, luggage and personal care Management and admin services	102,000.00
Liberia	SECURITY EXPERT GUARD AGENCY OF LIBERIA	Public order and security services	199,404.00
Liberia	UNITED NATIONS MISSION IN LIBERIA	Fuels and lubricants etc.	337,373.74
Liberia	WORLD FOOD PROGRAMME-LIBERIA	Management and admin services	74,959.50
Liberia	WORLD FOOD PROGRAMME-LIBERIA	Transportation, storage, mail services	38,278.35
Libya	Alnaqil Co. for catering Services Itd.	Management and admin services	300,000.00
Libya	Atheel co. for general contracting & re	Building and maintenance services	1,087,082.20
Libya	Click Co. For Computer imports & Access.	Material handling machinery	129,092.21
Libya	Delta Libya for services LTD	Apparel, luggage and personal care	135,811.29
Libya Libya	DHL Global Forwarding Nassr Milad Salim Abuamid	Transportation, storage, mail services Management and admin services	33,598.27 98,641.89
Libya	Palm City Limited	Structures, construction components	35,960.04
Libya	The Engineer for Safety & Security LTD	Building and maintenance services	49,320.94
Libya	The Engineer for Safety & Security LTD	Public order and security services	70,335.95
Luxembourg	SES TechCom S.A.	Engineering and research services	91,455.88
Malawi	CINDY PROMOTIONAL SUPPLIES	Apparel, luggage and personal care	33,287.10
Malawi	HYDRO PARTNER	Distribution equipment	55,893.20
Malawi	KNIGHT FRANK	Management and admin services	58,592.95
Malawi	MKAKA CONSTRUCTION COMPANY LIMITED	Building and maintenance services	99,986.53
Malaysia	CHUAN GUAN SYSTEM SUPPLIES	Published products	44,400.00
Malaysia Malaysia	RHB Insurance Berhad SG GLOBAL SUPPORT SERVICES SDN BHD	Financial and insurance services Engineering and research services	90,486.54 59,898.36
Malaysia	SG GLOBAL SUPPORT SERVICES SDN BHD	Management and admin services	375,605.17
Malaysia	STANDARD PHARMACY SDN BHD	Pharmaceuticals, contraceptives, vaccines	59,233.24
Malaysia	UMW TOYOTA MOTOR SDN BHD	Motor vehicles and parts	128,069.07
Mali	AGENCE IMMOBILIERE MALI-LOGEMENT SARL	Management and admin services	53,520.34
Mali	AGENCE MALI MANAGEMENT	Public order and security services	197,929.55
Mali	CO OIL MALI SARL	Fuels and lubricants etc.	118,222.04
Mali	KLEEN SERVICES	Building and maintenance services	86,863.90
Mali	ORANGE MALI	Engineering and research services	57,887.22
Mali Mali	PNUD MALI SATGURU TRAVEL & TOURS SERVICE	Management and admin services Transportation, storage, mail services	276,875.00 42,000.00
Mali	SOCIETE LAFIA	Management and admin services	39,694.09
Mauritania	ETs ALMOSTAKBAL	Building and maintenance services	68,251.99
Mauritania	Mauritanienne de Securite Prive -MSP	Public order and security services	127,411.70
Mauritania	NAVASEM	Apparel, luggage and personal care	114,752.52
Mauritania	SMP-ATLAS	Fuels and lubricants etc.	306,680.01
Mauritania	Societe de Negoce International - Commer	Apparel, luggage and personal care	112,153.75
Mexico	C&C CONSULTING CONSTRUCTION GROUP MEXIC		50,176.59
Mexico	CONSTRUCTORA MADE INGENIEROS S.A. DE C.V	Building and maintenance services	146,449.56
Mexico Mexico	CYUSA GRUPO EMPRESARIAL S. DE RL DE CV DANIEL PEREZ PEREZ	Building and maintenance services Building and maintenance services	396,487.03 41,087.29
Mexico	FUSION PROMOCIONES S.A. DE C.V.	Management and admin services	249,031.17
Mexico	IMPACTO SOCIAL CONSULTORES S.C.	Engineering and research services	261,050.00
Mexico	INGENIERIA Y CONSTRUCCIONES ROMA SA DE C	Building and maintenance services	126,717.90
Mexico	Quiñonez Chavez, Georgina	Financial and insurance services	33,330.00
Mexico	RAFAEL HUMBERTO JUAREZ GRANDE	Food and beverage products	34,036.11
Mexico	SANTOS TEODORO ACOSTA PANTI	Building and maintenance services	102,001.54
Mexico	SONI AUTOMOTRIZ, SA DE CV	Motor vehicles and parts	90,825.16
Mexico	TIENDAS CHEDRAUI S.A. DE C.V.	Management and admin services	136,028.14
Mexico	VERONICA LOPEZ LOPEZ	Management and admin services	36,141.42
Monaco Montenegro	INTERNATIONAL EMERGING FILM TALENT ASSOC EFEL MOTORS DOO	Management and admin services Motor vehicles and parts	174,966.75 42,513.66
Morocco	G4S MAROC	Public order and security services	63,609.42
Morocco	Lemseguem El Kbir	Management and admin services	30,388.36
Morocco	RHANBAJA Moulay Ahmed	Management and admin services	85,043.48
Myanmar	Ar Ri Nwe Development & Construction Co.	Building and maintenance services	225,371.37
Myanmar	CALL2CLEAN JANITORIAL SERVICE CO., LTD.	Cleaning equipment	38,163.94
Myanmar	COLUMBUS TRAVEL AND TOURS	Management and admin services	32,245.00
Myanmar	DANAYA MYAY Co., LTD	Building and maintenance services	76,422.76
Myanmar	Daw KHIN AYE	Management and admin services	276,000.00
Myanmar	Daw Kyi Hla	Management and admin services	32,307.69
Myanmar Myanmar	GOOD TIME CO.,LTD HYPER MYANMAR RELIEF INTERNATIONAL	Building and maintenance services Domestic appliances and electronics	107,508.15 90,000.00
Myanmar	LEO EXERA	Public order and security services	256,888.28
Myanmar	Maung Tun Win	Fuels and lubricants etc.	50,994.29
Myanmar	Myanmar Housing Development Co., Ltd	Building and maintenance services	158,797.15
Myanmar	Myat San Pwint Construction	Building and maintenance services	84,107.69
Myanmar	Norwegian Refugee Council	Management and admin services	64,000.00
Myanmar	RAKHITA AHLIN COMPANY LIMITED	Building and maintenance services	93,031.13
Myanmar	Save the Children International	Management and admin services	80,017.00
Myanmar	Tha Toe Saw	Building and maintenance services	129,723.08
Myanmar	Thazint Gone Yaung Co., Ltd.	Building and maintenance services	210,621.75
Myanmar Myanmar	Tin Hlaing Group Co.LTD;	Building and maintenance services Transportation, storage, mail services	101,716.74 30,769.23
Myanmar	U Aung Thin Oo Zwe Construction	Transportation, storage, mail services Building and maintenance services	57,049.58
Nepal	REFUGEES DIRECT PAYMENT	Management and admin services	349,029.17
Nepal	SURYODAYA URJA PVT. LTD.	Power generation machinery	73,189.95
		•	



Location of supplier UNHCR continued	Supplier name	Category description	PO value (USD)
Netherlands	ADFINITAS GROUP BV	Management and admin services	252,234.61
Netherlands	ENDEMOL NEDERLAND B.V.	Management and admin services	146,033.44
Netherlands	HSB CARDS AND CARD SYSTEMS B.V.	Engineering and research services	42,669.58
Netherlands	IMRES	Pharmaceuticals, contraceptives, vaccines	1,799,949.31
Netherlands	IMRES	Transportation, storage, mail services	121,170.00
Netherlands	INTERNATIONAL DISPENSARY ASSOCIATION (ID	Pharmaceuticals, contraceptives, vaccines	5,512,571.84
Netherlands	INTERNATIONAL DISPENSARY ASSOCIATION (ID	Transportation, storage, mail services	167,436.32
Netherlands	MAASTRICHT UNIVERSITY	Management and admin services	39,809.00
Netherlands	NISSAN TRADING EUROPE LTD	Motor vehicles and parts	73,773.58
Netherlands	Pepperminds Nederland BV	Management and admin services	69,445.86
Netherlands	PETRA SLEVEN	Financial and insurance services	59,478.36
Netherlands	PROSPEKTOR	Management and admin services	35,703.29
Netherlands	RENEMAN ANNE MARCELLE	Financial and insurance services	33,473.92
Netherlands	SANTPOORT PROJECT SUPPLIES BV	Furniture	264,490.44
Netherlands	Stichting IKEA Foundation	Domestic appliances and electronics	3,220,000.00
Netherlands	THE MEDICAL EXPORT GROUP BV	Pharmaceuticals, contraceptives, vaccines	982,576.02
Netherlands	THE MEDICAL EXPORT GROUP BV	Transportation, storage, mail services	117,826.00
Netherlands	TRANSMOTORS B.V.	Motor vehicles and parts	366,100.00
New Zealand	Keedup Ltd	Management and admin services	30,000.00
New Zealand	Training Technology Transfer Ltd.	Education and training services	49,800.00
Niger	ASUSU S.A	Financial and insurance services	1,016,899.50
Niger	BOUBAKAR HASSAN	Management and admin services	41,876.73
Niger	CABINET ARCHINOV	Building and maintenance services	138,468.14
Niger	DI & DI NETTOYAGE SARL	Building and maintenance services	48,727.74
Niger	EGETI-NIGER	Power generation machinery	75,626.51
Niger	ELH IDRISSA IBOUNE	Management and admin services	61,171.12
Niger	ELH MAHAMADOU IBRAHIM	Structures, construction components	50,760.99
Niger	GADNET SECURITE	Public order and security services	400,510.65
Niger	NIGELEC	Public sector related services	34,566.31
Niger	NIGER EQUIPEMENT DE BUREAU	Power generation machinery	82,739.59
Niger	ORANGE NIGER S.A	Engineering and research services	62,257.78
Niger	PAM NIGER	Management and admin services	76,690.26
Niger	PAM NIGER	Transportation, storage, mail services	58,877.11
Niger	SOCIETE NIGERIENNE DE SECURITE	Public order and security services	93,583.44
Niger	SOCIETE NIGERIENNE DES HYDROCARBURES	Fuels and lubricants etc.	137,673.50
Niger	SOCIETE NIGERIENNE DES HYDROCARBURES	Sports and recreational equipment	853,795.20
Nigeria	ABBAS TAFIDA	Management and admin services	180,000.00
Nigeria	AJAD INTEGRATED SERVICES LTD	Building and maintenance services	32,112.61
Nigeria	AL AJIB GLOBAL CONCEPT LTD	Building and maintenance services	79,477.52
Nigeria	ALEKE INTEGRATED RESOURCES LTD	Apparel, luggage and personal care	107,326.37
Nigeria	ALEKE INTEGRATED RESOURCES LTD	Electrical systems components	58,779.20
Nigeria	ANSESON WORLDWIDE NIG LTD	Domestic appliances and electronics	111,568.94
Nigeria	ANSESON WORLDWIDE NIG LTD	Services industry equipment	85,908.06
Nigeria	AREWACIN MUTANE VENTURES	Domestic appliances and electronics	135,644.31
Nigeria	AZOGISHI BROTHER AND COMPANY	Domestic appliances and electronics	198,224.65
Nigeria	BABAGONI BOLORI	Structures, construction components	221,870.05
Nigeria	BAMA COMMUNITY PEACE INITIATIVE	Financial and insurance services	82,807.88
Nigeria	BENGUCH INTEGRATION SERVICES LIMITED	Apparel, luggage and personal care	132,636.08
Nigeria	BENGUCH INTEGRATION SERVICES LIMITED	Electrical systems components	79,378.85
Nigeria	BIOHENRY GENERATORS LTD	Power generation machinery	40,820.67
Nigeria	CENTRE FOR CARING EMPOW AND PEACE INITIA	Financial and insurance services	49,344.91
Nigeria	EBUKRIS WORLDWIDE VENTURES	Structures, construction components	96,367.96
Nigeria	ELEGANCE CONSTRUCTION LTD	Building and maintenance services	79,477.52
Nigeria	FRANKWHIZ NIGERIA LIMITED	Domestic appliances and electronics	70,334.09
Nigeria	FRANKWHIZ NIGERIA LIMITED	Electrical systems components	36,763.93
Nigeria	FRANKWHIZ NIGERIA LIMITED	Structures, construction components	90,645.52
Nigeria	G E ONYEARI NIGERIA ENTERPRISES	Food and beverage products	37,528.26
Nigeria	Ga'ambe Enterprises Limited	IT and communications equipment	48,532.91
Nigeria	Galadima Standard Vision	Structures, construction components	210,410.79
Nigeria	Gaulas Global Investment Nig Ltd	Structures, construction components	211,869.94
Nigeria	GENTLE BREEZE INTERNATIONAL RES. LTD	Domestic appliances and electronics	88,382.02
Nigeria	GENTLE BREEZE INTERNATIONAL RES. LTD	Electrical systems components	58,779.20
Nigeria	GLOBAL COMM AND GRASS ROOT SUPPORT INTIA		48,053.67
Nigeria	GOZIE BROTHERS	Food and beverage products	67,737.00
Nigeria	GREEN DIAMOND GLOBAL RESOURCES LTD	Power generation machinery	58,229.09
Nigeria	GUARDA NIGERIA LIMITED	Management and admin services	43,958.80
Nigeria	INTERWING GLOBAL VISION LIMITED	Building and maintenance services	79,477.52
Nigeria	KAWURAMBE NIG LTD	Structures, construction components	131,324.35
Nigeria	KINGCH AND COMPANY NIG LTD	Structures, construction components	96,701.03
Nigeria	M I N CONSTRUCTIONS LTD	Building and maintenance services	103,255.05
Nigeria	MBG DEVELOPMENT CO LIMITED	Building and maintenance services	79,477.52
Nigeria	Ministry of Reconstruction Reh and Reset	Building and maintenance services	1,019,123.44
Nigeria	Ministry of Reconstruction Reh and Reset	Management and admin services	205,275.78
Nigeria	MOYAMS UMLIB VENTURES	Structures, construction components	169,057.57
Nigeria	Nig Red Cross Society Yobe State Branch	Management and admin services	44,024.25
Nigeria	ORAKEN GLOBAL RESOURCES LTD	Domestic appliances and electronics	144,341.93
Nigeria	PHINEX G QUALITY ENTERPRISES	Apparel, luggage and personal care	71,192.37
Nigeria	PHINEX G QUALITY ENTERPRISES	Electrical systems components	45,641.84
Nigeria	PRIME LODGE APARTMENT LTD	Building and maintenance services	198,241.09
Nigeria	PRIME LODGE APARTMENT LTD	Structures, construction components	218,873.91
Nigeria	REAL SOLUTION INDUSTRY LTD	Power generation machinery	55,000.00
Nigeria	SAGMA STANDARD VISION LTD	Building and maintenance services	50,350.52
Nigeria	SANITATION AND HYGIENE EDUCATION INITIAT	Education and training services	45,475.24
Nigeria	SANITATION AND HYGIENE EDUCATION INITIAT	Financial and insurance services	39,100.24



Location of supplier UNHCR continued	Supplier name	Category description	PO value (USD)
Nigeria	SCONL INDUSTRIES LTD	Structures, construction components	63,662.19
Nigeria	Seshatek Services	Domestic appliances and electronics	32,580.90
Nigeria	Seshatek Services	Electrical systems components	89,976.32
Nigeria	SPINTEX ENERGY SERVICES LTD	Power generation machinery	30,042.70
Nigeria	T.V.S GLOBAL SYSTEMS LTD	Electrical systems components	212,361.33
Nigeria	Transcorp Hotels PLC	Management and admin services	96,430.49
Nigeria	UNITED NATIONS DEVELOPMENT PROGRAMME	Healthcare services	41,664.60
Nigeria	UNITED NATIONS DEVELOPMENT PROGRAMME	Management and admin services	109,654.50
Nigeria	VANSET NIGERIA LIMITED	Domestic appliances and electronics	221,802.04
Nigeria	VANSET NIGERIA LIMITED	Structures, construction components	121,594.92
Nigeria	WESTITRUS NIG. LTD	Domestic appliances and electronics	208,593.16
Nigeria	YAKFABA GLOBAL RESOURCES NIG LTD	Building and maintenance services	79,477.52
Nigeria	ZABAD VENTURES	Building and maintenance services	41,226.33
Norway	NOOR SABAH NAEL TRAAVIK	Financial and insurance services	46,501.00
Norway	NORWEGIAN REFUGEE COUNCIL	Management and admin services	33,155.00
Norway	Norwegian Refugee Concil	Management and admin services	71,582.18
Norway	NORWEGIAN REFUGEE COUNCIL	Financial and insurance services	356,698.00
Norway	NORWEGIAN REFUGEE COUNCIL	Management and admin services	91,500.00
Norway	O.B. WIIK AS	Sports and recreational equipment	1,581,431.20
Norway	ROFI INDUSTRIES A/S	Sports and recreational equipment	139,356.52
Norway	W. GIERTSEN HALLSYSTEM AS	Sports and recreational equipment	135,800.00
Norway	W.Giertsen Energy Solutions AS	Electrical systems components	23,056,055.60
Pakistan	ADIL INTERNATIONAL (PVT) LTD	Transportation, storage, mail services	59,823.84
Pakistan	AGHA JEE PRINTERS	Editorial, design, graphic services	121,156.08
Pakistan	BEGUM AFTAB RIAZ KHAN	Management and admin services	95,690.31
Pakistan	DR. RUKHSANA NUZHAT	Management and admin services	42,000.00
Pakistan	H. NIZAM DIN AND SONS LTD.	Industrial manufacturing machinery	619,000.00
Pakistan	Haris Enterprises (Pvt.) Limited	Public order and security services	1,011,453.46
Pakistan	HATIM STATIONERS	Musical instruments and arts and crafts	152,533.30
Pakistan	Hoor Kamal Khan / Amina Kamal Khan	Management and admin services	50,460.86
Pakistan	INDUS MOTOR COMPANY LIMITED	Motor vehicles and parts	46,853.98
Pakistan	INTERNATIONAL RESCUE COMMITTEE (IRC)	Management and admin services	741,828.89
Pakistan	MERCURY TRANSFORMATIONS	Management and admin services	94,059.53
Pakistan	MRS. MUMLEKAT FAZAL SHAH	Management and admin services	35,208.65
Pakistan	National Engineering Services Pakistan	Financial and insurance services	87,767.42
Pakistan	NATIONAL TENT HOUSE	Domestic appliances and electronics	5,306,186.16
Pakistan	NATIONAL TENT HOUSE	Industrial manufacturing machinery	720,440.00
Pakistan	NATIONAL TENT HOUSE	Manufacturing components	52,258.13
Pakistan	NATIONAL TENT HOUSE	Sports and recreational equipment	16,129,093.60
Pakistan	NATIONAL TENT HOUSE	Structures, construction components	2,151,880.00
Pakistan	ORANGE ADVERTISING (PVT) LIMITED	Management and admin services	40,406.16
Pakistan	Paramount Tarpaulin Industries	Apparel, luggage and personal care	571,845.00
Pakistan	Paramount Tarpaulin Industries	Domestic appliances and electronics	2,190,394.80
Pakistan	PRIME CONSTRUCTION COMPANY	Building and maintenance services	85,017.89
Pakistan	RAUF SHEHRYAR AFZAL	Management and admin services	37,050.00
Pakistan	REVENUE OFFICER WAPDA (IESCO)	Public sector related services	68,677.26
Pakistan	S.K. CORPORATION	Food and beverage products	168,640.00
Pakistan	Secretary, States and Frontier Regions D	Management and admin services	40,460.55
Pakistan	SHEHLA ATTAULLAH	Management and admin services	67,282.31
Pakistan	THE SQUARE	Musical instruments and arts and crafts	1,187,607.63
Pakistan	UNDP REPRESENTATIVE IN PAKISTAN	Management and admin services	156,221.25
Pakistan	UNITED HUMAN RESOURCE SERVICES (PVT) LTD	Building and maintenance services	33,253.67
Panama	FUNDACIÓN CIUDAD DEL SABER	Management and admin services	62,115.84
Philippines	APPCO DIRECT INTL INC.	Management and admin services	406,449.10
Philippines	Y&RPhilippines-MEC MEDIA COMM	Management and admin services	188,414.60
Poland	Poland	Management and admin services	64,918.07
Republic of Korea	Appco Korea Ltd.	Management and admin services	10,464,585.85
Republic of Korea	Dong Hoo	Building and maintenance services	144,974.16
Republic of Korea	Doum & Nanum Co., Ltd.	Management and admin services	187,111.17
Republic of Korea	Grapion	Management and admin services	40,386.09
Republic of Korea	Group M Korea Co. Ltd.	Management and admin services	1,191,391.74
Republic of Korea	Hibridge	Engineering and research services	33,796.50
Republic of Korea	Human Software Co. Ltd.	Engineering and research services	40,610.65
Republic of Korea	Ketchum Korea	Management and admin services	126,300.00
Republic of Korea	Kidzania	Management and admin services	50,083.47
Republic of Korea	Nice Infus	Furniture	66,737.40
Republic of Korea	Ogilvy and Mather Korea	Management and admin services	60,579.14
Republic of Korea	PUYOUNG IND CO. LTD	Structures, construction components	6,722,609.36
Republic of Korea	Slowalk Co., Ltd.	Editorial, design, graphic services	246,759.09
Republic of Korea	Will and Vision Co., LTD.	Management and admin services	121,870.62
Republic of Korea	Woori DM Co., Ltd.	Management and admin services	302,165.22
Romania	REGIONAL ACCOMMODATION CENTRE TIMISOARA		48,111.62
Romania	Romania	Management and admin services	110,320.00
Russian Federation	CARLSON WAGONLIT TRAVEL (RUSSIA)	Management and admin services	41,402.15
Russian Federation	CARLSON WAGONLIT TRAVEL (RUSSIA)	Transportation, storage, mail services	71,445.71
Russian Federation	TOYOTA MOTOR LLC	Motor vehicles and parts	71,565.51
Russian Federation	WORLD HEALTH ORGANIZATION	Management and admin services	290,000.00
Rwanda	AGESPRO SECURITY	Public order and security services	338,623.38
Rwanda	BANDAG	Motor vehicles and parts	62,552.88
Rwanda	BEIJING PAPER CORPORATION	Apparel, luggage and personal care	316,353.13
Rwanda	CIVIL ENGINEERING DESIGNERS &CONSTRUCTOR		1,119,309.90
Rwanda	DANISH REFUGEE COUNCIL	Management and admin services	38,328.00
Rwanda	ECMN LTD	Building and maintenance services	1,086,086.59
Rwanda	ENERGY UTILITY CORPORATION LTD (EUCL)	Public sector related services	76,917.78
	()		.,



Location of supplier UNHCR continued	Supplier name	Category description	PO value (USD)
Rwanda	ENTREPRISE MUCYO HIRWA HORMISDAS	Sports and recreational equipment	59,795.29
Rwanda	GARAGE ATECAR	Management and admin services	31,696.13
Rwanda	GOOD FRIENDS PAPETERIE LTD	Food and beverage products	30,248.03
Rwanda	GREAT LAKES CONSTRUCTIONS	Building and maintenance services	1,000,536.59
Rwanda	INKOMOKO BUSINESS DEVELOPMENT LTD	Education and training services	40,229.83
Rwanda	INYENYERI LTD	Education and training services	33,000.00
Rwanda	Kalisa Alfred Gakuba	Management and admin services	30,000.00
Rwanda	KOBIL RWANDA SARL	Fuels and lubricants etc.	486,987.73
Rwanda	MASS HANDLERS LIMITED	Building and maintenance services	66,977.44
Rwanda	MEREZ PETROLEUM	Fuels and lubricants etc.	34,209.16
Rwanda	MTN RWANDACELL S.A.R.L.	Engineering and research services	76,533.84
Rwanda	MUGAMBAGE FRANK	Management and admin services	90,000.00
Rwanda	MURENZI SUPPLY COMPANY	Material handling machinery	111,208.50
Rwanda	RWABUHIHI EZECHIAS	Management and admin services	36,000.00
Rwanda	SATGURU TRAVELS & TOURS SERVICES	Management and admin services	30,000.00
Rwanda	SOCIETE PETROLIERE LTD	Chemicals	33,309.17
Rwanda	STRAWTEC BUILDING SOLUTIONS Ltd	Sports and recreational equipment	64,622.02
Rwanda	SULFO RWANDA INDUSTRIES S.A	Apparel, luggage and personal care	410,341.45
Rwanda	UNDP Representation in Rwanda	Healthcare services	80,001.00
Saudi Arabia	ARA International Production	Management and admin services	39,989.34
Saudi Arabia	Ghaleb Nour Eddin	Management and admin services	120,000.00
Senegal	Bahia HAMCHA	Financial and insurance services	41,600.00
Senegal	EDM ENERGIE DU MALI	Public sector related services	81,230.83
Senegal	NDOYE, Mr Papa Moussa	Financial and insurance services	70,290.00
Senegal	PHOENIX Sénégal	Public order and security services	104,148.02
Senegal	PLANETE TOURS VOYAGES	Management and admin services	44,655.85
Senegal	RELAX VOYAGES	Management and admin services	41,479.58
Senegal	SATGURU TRAVEL & TOURS SERVICE	Management and admin services	34,365.03
Senegal	SOCIETE CIVILE IMMO FAALO	Management and admin services	566,056.96
Senegal	SONATEL	Engineering and research services	70,040.00
Serbia	BBC PROMET D.O.O.	Apparel, luggage and personal care	30,419.27
Serbia	DIPOS DOO	Management and admin services	77,461.71
Serbia	ENEL PS DOO	Power generation machinery	30,378.72
Serbia	GARMAN DOO	Apparel, luggage and personal care	124,772.39
Serbia	Hit Auto doo	Motor vehicles and parts	97,305.76
Serbia	KAVIM JEDINSTVO DOO	Transportation, storage, mail services	82,942.66
Serbia	O!PHILIP	Domestic appliances and electronics	123,397.35
Serbia	SECURITAS SE DOO BEOGRAD	Public order and security services	51,631.81
Serbia	VELI TRANS DOO	Transportation, storage, mail services	63,108.55
Sierra Leone	GOODING,Angela	Management and admin services	200,000.00
Slovenia	DRUSTVO UP JESENICE	Editorial, design, graphic services	193,968.13
Slovenia	INPRO D.O.O.	Management and admin services	49,789.85
Slovenia	REFUGEE/IDP Direct Payment	Management and admin services	125,642.62
Somalia	AMBASSADOR HOTEL	Management and admin services	102,885.60
Somalia	CAMP OPERATING GROUP LTD	Management and admin services	114,700.00
Somalia	DUGUF ENTREPRISE SECURITY SERVICE	Public order and security services	56,160.00
Somalia	GALKAYO EDUCATION CNR FOR PEACE	Management and admin services	54,000.00
Somalia	General Electric Company	Public sector related services	40,000.00
Somalia	HORN SWITEC FOR TRADING AND INVESTMENT C	Management and admin services	54,750.00
Somalia	HORN SWITEC FOR TRADING AND INVESTMENT C	Transportation, storage, mail services	30,000.00
Somalia	MOHAMED SALAH (ALLADALA HSE)	Management and admin services	88,320.00
Somalia	National Electric Power Company	Public sector related services	45,000.00
Somalia	NORWEGIAN REFUGEE COUNCIL (NRC)	Financial and insurance services	59,499.00
Somalia	Rajab Energy and Construction Company	Security and safety equipment	50,520.00
Somalia	Salaam Security & Logistic Services	Public order and security services	43,980.00
Somalia	WALDO INTERNATIONAL TRADING COMPANY	Transportation, storage, mail services	30,000.00
South Africa	GUY HUBBARD	Financial and insurance services	33,000.00
South Africa	Luxury Hotels Cape Town (Pty) Ltd	Education and training services	33,060.50
South Africa	MCCARTHY TOYOTA	Motor vehicles and parts	147,776.17
South Africa	South Africa	Management and admin services	106,544.78
South Africa	UNITED NATIONS DEVELOPMENT PROGRAMME	Management and admin services	174,344.66
South Sudan	AMETAL AFRICA LTD	Building and maintenance services	273,024.19
South Sudan	B&D GENERAL TRADING CO.LTD	Structures, construction components	79,733.90
South Sudan	BHAVANAA ENTERPRISES LTD	Building and maintenance services	54,481.94
South Sudan	BULAWAYO AND DINA INTERNATIONAL TRADING	Structures, construction components	30,300.00
South Sudan	DISHNET AFRICA LIMITED	IT and communications equipment	78,170.62
South Sudan	FORCIER CONSULTING LTD	Engineering and research services	44,613.00
South Sudan	Friendship Supermarket Co. Itd	Cleaning equipment	50,944.60
South Sudan	G.S CONSTRUCTION CO. LTD	Building and maintenance services	110,988.00
South Sudan	GAR-GAR TRANSPORTERS LTD	Transportation, storage, mail services	387,500.00
South Sudan	GONDOKORO FURNITURE DISPLAY	Structures, construction components	69,150.00
South Sudan	INTERNATIONAL AID SERVICES	Building and maintenance services	77,913.00
South Sudan	IOM SOUTH SUDAN	Structures, construction components	122,330.00
South Sudan	JIMMY GENERAL TRADING	Management and admin services	360,000.00
South Sudan	NIRVANA INVESTMENT CO. LTD	Building and maintenance services	80,943.19
South Sudan	PINNACLE GLOBAL LIMITED	Structures, construction components	75,482.45
South Sudan	POWER SOURCE COMPANY LTD	Power generation machinery	56,209.60
South Sudan	REDCO COMPANY LIMITED	Building and maintenance services	42,455.00
South Sudan	SKK CONSTRUCTION AND SUPPLIES CO LTD	Building and maintenance services	35,000.00
South Sudan	TAT ENGINEERING AND CONSTRUCTION CO LTD	Building and maintenance services	60,755.77
South Sudan	Tinnapa Cons and Food Supply Co Ltd	Building and maintenance services	40,320.00
South Sudan	UAP INSURANCE SUDAN LTD	Financial and insurance services	51,732.00
South Sudan	WALILO HILLS ENGINEERS & CO. LTD	Building and maintenance services	70,537.75
South Sudan	WORLD FOOD PROGRAMME SOUTH SUDAN JUBA	Transportation, storage, mail services	75,000.00
		, , , ,	,



Location of supplier UNHCR continued	Supplier name	Category description	PO value (USD)
South Sudan	Zahara bookshop	Food and beverage products	60,720.00
South Sudan	ZEREGABER GENERAL TRADING	Structures, construction components	184,771.30
Spain	Alicia ORTEGA GONZALEZ	Financial and insurance services	32,592.00
Spain	Consultoria Medioambiental del Vinalopo	Electrical systems components	396,995.32
Spain	DARYL UPSALL CONSULTING INTERNATIONAL	Financial and insurance services	30,911.06
Spain	DARYL UPSALL CONSULTING INTERNATIONAL	Management and admin services	35,224.06
Spain	Fundacion ESADE	Management and admin services	60,000.00
Spain	House Matic, S.L.	Sports and recreational equipment	427,377.92
Spain	House Matic, S.L.	Transportation, storage, mail services	51,273.89
Spain	REDONDO Y GARCIA S.A.	Electrical systems components	661,443.20
Spain	Spain	Management and admin services	370,000.00
Sri Lanka	National Film Corporation of Sri Lanka	Management and admin services	202,500.00
Sudan	ACCESS ADVERTISING	Editorial, design, graphic services	33,160.43
Sudan	AL FARIS AL ARABI IMPORT & EXPORT	Apparel, luggage and personal care	33,600.00
Sudan	AL FARIS AL ARABI IMPORT & EXPORT	Material handling machinery	141,250.50
Sudan	ALAZHARI MAKKI ELSADIG INTERNATIONAL CO.	Power generation machinery	34,000.00
Sudan	Albeam Engineering Company	Public sector related services	38,081.90
Sudan	ALHADAF SERVICES COMPANY LTD	Public order and security services	365,819.98
Sudan	ALWAHA FOR SUPPLIES CO. LTD	Apparel, luggage and personal care	393,420.56
Sudan	ALWAHA FOR SUPPLIES CO. LTD	Material handling machinery	194,427.60
Sudan	Amel Abdelfadil Eldihaib Elradi	Financial and insurance services	40,000.00
Sudan	AZOOM FACTORY FOR PLASTIC	Material handling machinery	149,996.00
Sudan	BUTHARY TRADE, TRANSPORT & CONSTRUCTION		326,775.00
Sudan	CLESSIE ENGINEERING & INVESTMENT CO	Motor vehicles and parts	45,000.00
Sudan	DARKA FOR TRADING AND SERVICES CO.LTD	Transportation, storage, mail services	256,756.84
Sudan	DHL	Transportation, storage, mail services	41,183.39
Sudan	ELECTRO HELP ENGINEERING	Office equipment	33,048.00
Sudan	ELKHAZEEN FOR TRADING & CONTRACTING	Apparel, luggage and personal care	156,894.72
Sudan	ELSAWAGI Hotel	Management and admin services	32,000.00
Sudan	EVEN TECHNICAL TRAINING CENTRE	Education and training services	91,467.00
Sudan	Galgalo Transportation Services Enterpri	Manufacturing components	65,800.00
Sudan	Galgalo Transportation Services Enterpri	Structures, construction components	2,947,208.60
Sudan	Galgalo Transportation Services Enterpri	Transportation, storage, mail services	295,000.00
Sudan	GENEVA INTERNATIONAL SERVICES CO. LTD	Material handling machinery	199,997.00
Sudan	Ibrahim Suleiman Ahmed Al Kheir	Transportation, storage, mail services	30,000.00
Sudan	Kbloog Trading and Services	Food and beverage products	84,729.88
Sudan	KOSTI-ELOBEID TRANPSORT COMPANY	Transportation, storage, mail services	50,000.00
Sudan	MAHIO TECHNO ENGINEERING	Building and maintenance services	128,413.00
Sudan	Mohammed Hamdan HAROUN	Building and maintenance services	107,897.00
Sudan	MTN SUDAN SOUTH SUDAN	Engineering and research services	74,250.00
Sudan	MUSA ELNAIER ADAM FOR CONSTRUCTION	Structures, construction components	223,198.38
Sudan	NATIONAL HEALTH INSURANCE FUND (NHIF)	Financial and insurance services	894,721.15
Sudan	Redco International Trading & Services	Building and maintenance services	73,200.00
Sudan	SAMIL INDUSTRIAL COMPANY LIMITED	Food and beverage products	94,560.30
Sudan	SENNAY INTERNATIONAL FOR INVESTMENT CO.	Domestic appliances and electronics	232,000.00
Sudan	SUDAN COUNCIL OF CHURCHES	Management and admin services	144,000.00
Sudan	Sudanese Tractor Company	Motor vehicles and parts	33,700.00
Sudan	Switch For Trading & Engineering Co. Ltd	Electrical systems components	34,566.70
Sudan	WFP Emergency Operation in Sudan	Engineering and research services	149,078.70
Sudan	WORLD VISION INTERNATIONAL	Management and admin services	609,760.43
Sudan	Y AND D TRADING SERVICES	Musical instruments and arts and crafts	45,150.00
Sweden	Better Shelter RHU AB	Published products	90,000.00
Sweden	Better Shelter RHU AB	Sports and recreational equipment	5,750,000.00
Sweden	BIAB INTERNATIONAL AB	Material handling machinery	543,840.00
Sweden	DAHLBERG FRISK Elisabet	Financial and insurance services	86,013.00
Sweden	FASTIGHETS AB GETINGSVARMEN 15	Management and admin services	118,565.18
Sweden	Max-Michel Kolijn	Financial and insurance services	36,199.63
Sweden	MSB SWEDEN	Financial and insurance services	38,235.00
Sweden	UTAS, Ms Karin Cecilia E.	Financial and insurance services	67,746.00
Sweden	VOLVO TRUCK CORPORATION	Motor vehicles and parts	115,424.04
Switzerland	Abdullah Mokhtarzada	Management and admin services	192,000.00
Switzerland	ACCENTURE AG	Engineering and research services	947,771.02
Switzerland	ACCENTURE AG	Office equipment	200,400.25
Switzerland	ALBERINK,Beanta	Financial and insurance services	33,600.00
Switzerland	AMARIS Management Sarl	Financial and insurance services	530,475.00
Switzerland	B.Alberink, Design2Learn	Education and training services	74,719.92
Switzerland	BADGECOM GMBH	IT and communications equipment	307,222.00
Switzerland	BERAN, Mr David H	Financial and insurance services	32,400.00
Switzerland	BIO-ID TECHNOLOGIES SA	Engineering and research services	430,573.50
Switzerland	BROLLIET	Management and admin services	50,937.81
Switzerland	CABLECOM GMBH	Engineering and research services	144,650.40
Switzerland	CEGOS SWISS AG	Education and training services	79,750.00
Switzerland	CHATELANAT, Pierre	Financial and insurance services	71,500.00
Switzerland	CHEKOLE BELETE BUILDING CONTRACTOR	Building and maintenance services	288,959.77
Switzerland	CLESTRA SA	Building and maintenance services	36,094.67
Switzerland	CMGRP	Management and admin services	383,130.00
Switzerland	COLT TELECOM AG	Engineering and research services	133,482.54
Switzerland	CWS-boco Suisse SA	Cleaning equipment	66,367.83
Switzerland	D'ALESSANDRI CONGRESS SERVICE	Management and admin services	106,156.86
Switzerland	DELFABRO DEMARCHI, Claudio Jose	Financial and insurance services	35,277.50
Switzerland	Deloitte SA	Financial and insurance services	39,682.54
Switzerland	Départment des Finances (Etat de Genève)	Management and admin services	73,966.44
Switzerland	DGDA Switzerland SARL	Engineering and research services	181,348.07
Switzerland	DGM VERON GRAUER S.A.	Management and admin services	380,651.53
		-	



Location of supplier UNHCR continued	Supplier name	Category description	PO value (USD)
Switzerland	DHL Express (SUISSE) S.A.	Transportation, storage, mail services	118,460.02
Switzerland	E-SECURE SARL	Engineering and research services	52,472.25
Switzerland	ELCA INFORMATIQUE SA	Engineering and research services	157,250.00
Switzerland	ELCA INFORMATIQUE SA	Financial and insurance services	43,610.55
Switzerland	ETAVIS TSA SA	Engineering and research services	32,772.18
Switzerland	FIPOI	Management and admin services	2,636,709.15
Switzerland	FONDATION DES PARKINGS	Management and admin services	227,443.24
Switzerland	getAbstract AG	Editorial, design, graphic services	33,444.82
Switzerland	GOV United States of America - DOD	Cleaning equipment	180,000.00
Switzerland	Government of Nigeria		63,735.00
Switzerland	GS1 Switzerland	Management and admin services Editorial, design, graphic services	162,253.80
Switzerland Switzerland	HEWLETT-PACKARD HEWLETT-PACKARD	Engineering and research services	2,329,417.77
	HOTEL INTERCONTINENTAL	Financial and insurance services	891,657.57
Switzerland	ID INTEGRATED DATA SA	Management and admin services	30,292.90
Switzerland		Engineering and research services	30,693.60
Switzerland	INTERNAT. ORG. FOR MIGRATION	Management and admin services	114,330.08
Switzerland	Iris van der Heijden	Financial and insurance services	35,256.00
Switzerland	JEFFREY KLENK	Financial and insurance services	39,650.00
Switzerland	Kuwait	Management and admin services	106,762.00
Switzerland	Life Care Technology	Pharmaceuticals, contraceptives, vaccines	1,648,680.81
Switzerland	MANNET SARL	Management and admin services	201,000.00
Switzerland	Mercer (Switzerland) SA	Management and admin services	38,967.61
Switzerland	Microsoft Switzerland Ltd. Liab Co.	Engineering and research services	247,195.86
Switzerland	Microsoft Switzerland Ltd. Liab Co.	Financial and insurance services	166,000.00
Switzerland	Montenegro	Management and admin services	82,745.10
Switzerland	NASERA SUITES	Management and admin services	157,447.90
Switzerland	OPEN TEXT AG - SUISSE	Engineering and research services	389,617.66
Switzerland	ORACLE SOFTWARE GMBH	Engineering and research services	3,178,841.71
Switzerland	PERTHUIS Corinne	Financial and insurance services	40,214.65
Switzerland	PRICE WATERHOUSE COOPERS	Financial and insurance services	275,200.00
Switzerland	REGIE DU RHONE SA	Management and admin services	125,748.20
Switzerland	ROBERT PHILIP SCOTT BANWELL	Financial and insurance services	77,000.00
Switzerland	Romande Energie Commerce SA	Public sector related services	339,157.25
Switzerland	Safe Host SA	Engineering and research services	231,894.84
Switzerland	SAP (Switzerland) Inc.	Engineering and research services	45,920.60
Switzerland	Schmitz, Alexandra	Financial and insurance services	36,504.42
Switzerland	SEAGULL LOGISTICS SWITZERLAND AG	Transportation, storage, mail services	150,532.88
Switzerland	SECUR'ARCHIV SA	Management and admin services	119,209.38
Switzerland	SERVICES INDUSTRIELS DE GENEVE	Engineering and research services	86,454.27
Switzerland	SERVICES INDUSTRIELS DE GENEVE	Public sector related services	111,675.12
Switzerland	SIEMENS SUISSE SA	Building and maintenance services	36,119.71
Switzerland	SOS INTERNATIONAL	Medical equipment	31,236.00
Switzerland	STOLL GIROFLEX AG	Furniture	98,975.72
Switzerland	Sunrise Communications AG	IT and communications equipment	399,226.78
Switzerland	Sunrise Communications AG	Printing, photo and AV equipment	40,617.93
Switzerland	SWISSCOM (Switzerland) Ltd	Education and training services	59,230.01
Switzerland	SWISSCOM (Switzerland) Ltd	Engineering and research services	352,770.65
Switzerland	TELECOM SYSTEMS SA	Engineering and research services	37,130.00
Switzerland	THE LUTHERAN WORLD FEDERATION	Management and admin services	1,881,101.28
Switzerland	The Republic of Kazakhstan	Management and admin services	37,000.92
Switzerland	The Republic of Kyrgyzstan	Management and admin services	71,154.00
Switzerland	Top-Net Services SA	Building and maintenance services	521,691.47
Switzerland	Turkmenistan	Management and admin services	47,045.00
Switzerland	UN Office Coord. of Humanitarian Affairs	Engineering and research services	81,246.29
Switzerland	United Arab Emirates	Transportation, storage, mail services	2,562,598.40
Switzerland	UNITED NATIONS OFFICE AT GENEVA	Education and training services	83,654.82
Switzerland	UNITED NATIONS OFFICE AT GENEVA	Management and admin services	7,004,224.70
Switzerland	UNITED NATIONS OFFICE AT GENEVA	Public order and security services	3,900,000.00
Switzerland	UNMISS	Fuels and lubricants etc.	745,540.66
Switzerland	UNMISS	Healthcare services	90,753.82
Switzerland	UNMISS	Management and admin services	116,548.56
Switzerland	UNOPS	Public order and security services	133,435.44
Switzerland	VESTERGAARD S.A.	Sports and recreational equipment	495,906.00
Switzerland	WHO (UNICC)	Engineering and research services	4,064,120.00
Switzerland	XEROX AG	Editorial, design, graphic services	266,635.15
Syrian Arab Republic	ABD AZIZ AL KADRI	Pharmaceuticals, contraceptives, vaccines	49,393.13
		•	
Syrian Arab Republic	ABED RAHMAN RANCO EST. Ahmad Wessam Alsayed	Building and maintenance services Sports and recreational equipment	51,690.01 170.292.31
Syrian Arab Republic	•	Sports and recreational equipment	170,292.31
Syrian Arab Republic	AHMAD, Abed Albake	Material handling machinery	30,070.02
Syrian Arab Republic	AHMAD, Abed Albake	Security and safety equipment	99,375.00
Syrian Arab Republic	AKHRAS, Tarif	Transportation, storage, mail services	87,120.00
Syrian Arab Republic	Albahra Alshamia Company	Apparel, luggage and personal care	296,650.00
Syrian Arab Republic	ALCHAM MEDICAL CENTER FOR CANCER	Management and admin services	38,134.23
Syrian Arab Republic	ALMWASSAH SYRIAN CHARITY	Management and admin services	32,131.49
Syrian Arab Republic	ANTARADUS FOR TOURISTIC DEVELOPMENT	Management and admin services	124,951.20
Syrian Arab Republic	AZAD Company	Building and maintenance services	730,950.00
Syrian Arab Republic	ELECTRCITY	Public sector related services	39,053.25
Currian Arab Danublia		Management and admin services	1,743,617.60
Syrian Arab Republic	FOUR SEASONS HOTEL	-	
Syrian Arab Republic	ITC Pharma Ahmad Baalbaki Drugstore	Pharmaceuticals, contraceptives, vaccines	810,391.00
		-	810,391.00 851,793.30
Syrian Arab Republic	ITC Pharma Ahmad Baalbaki Drugstore Joseph and Elie Sanossian KADECO	Pharmaceuticals, contraceptives, vaccines	
Syrian Arab Republic Syrian Arab Republic	ITC Pharma Ahmad Baalbaki Drugstore Joseph and Elie Sanossian	Pharmaceuticals, contraceptives, vaccines Furniture	851,793.30
Syrian Arab Republic Syrian Arab Republic Syrian Arab Republic	ITC Pharma Ahmad Baalbaki Drugstore Joseph and Elie Sanossian KADECO	Pharmaceuticals, contraceptives, vaccines Furniture Pharmaceuticals, contraceptives, vaccines	851,793.30 33,990.48



Location of supplier UNHCR continued	Supplier name	Category description	PO value (USD)
Syrian Arab Republic	QUSAI AHMAD TURKMANI	Building and maintenance services	36,883.32
Syrian Arab Republic	SADCOP	Fuels and lubricants etc.	78,185.38
Syrian Arab Republic	SARA COMPANY	Building and maintenance services	297,274.10
Syrian Arab Republic	SARA COMPANY	Structures, construction components	400,065.00
Syrian Arab Republic	SEIF AL DEEN EST	Building and maintenance services	46,597.60
Syrian Arab Republic	Sun Trading Establishment	Furniture	121,925.13
Syrian Arab Republic	SYRCONSULT	Engineering and research services	98,100.00
Syrian Arab Republic	SYRIATEL MOBILE TELECOM	Engineering and research services	66,844.92
Syrian Arab Republic	ZAGROS	Management and admin services	246,770.85
Syrian Arab Republic	ZAGROS	Structures, construction components	107,250.00
Tajikistan	UNDP	Management and admin services	70,213.38
Thailand	APPCO LIMITED	Management and admin services	884,516.03
Thailand	Christiane Dehoy	Management and admin services	34,300.00
Thailand	DB&B (THAILAND) CO.,LTD.	Management and admin services	58,889.21
Thailand	DOT GF CO.,LTD.	Management and admin services	43,924.70
Thailand	EVERGREEN PLACE CO.,LTD.	Management and admin services	30,497.00
Thailand	LOVE FRANKIE LTD.	Management and admin services	42,776.67
Thailand	QUALITY HOUSES LEASEHOLD PROPERTY FUND	Management and admin services	173,410.89
Thailand	RMA Automotive Company Limited	Engineering and research services	428,867.37
Thailand	RMA Automotive Company Limited		1,202,462.73
Thailand	SOMPORN SECURITY LIMITED PARTNERSHIP	Transportation, storage, mail services	33,906.38
Thailand	SUAN SON PRADIPHAT ARMY RESORT	Public order and security services	
Thailand		Management and admin services	76,469.85
	TOYOTA THONBURI CO., LTD. UN ESCAP	Motor vehicles and parts	255,712.05
Thailand Thailand	UN ESCAP	Management and admin services	213,576.00
		Public order and security services	76,500.00
The former Yugoslav Republic of Macedonia	Lancom Computers	IT and communications equipment	45,450.53
The former Yugoslav Republic of Macedonia	TOYOTA AVTO CENTAR ATBEF	Motor vehicles and parts	38,197.61
Togo		Management and admin services	78,476.79
Togo	INSTITUT DE CONSEIL ET D'APPUI TECHNIQUE	Management and admin services	124,928.74
Togo	INTER-CON SECURITY SYSTEMS OF TOGO	Public order and security services	33,785.22
Trinidad and Tobago	HILTON INTERNATIONAL TRINIDAD	Management and admin services	41,432.00
Tunisia	ATLANTIS VOYAGES	Management and admin services	37,033.38
Tunisia	KOTRANE SAMIR	Management and admin services	52,143.00
Tunisia	Sté SOS Surveillance	Public order and security services	30,045.66
Turkey	2AA TIP TEKNOLOJILERI VE BILGI SISTEMLER	Apparel, luggage and personal care	1,643,889.50
Turkey	4S BILGI TEKNOLOJILERI A.S	Engineering and research services	362,000.00
Turkey	4S BILGI TEKNOLOJILERI A.S	IT and communications equipment	1,277,000.00
Turkey	AKTAS TEKSTIL PROMOSYON URUNLERI SAN.	Apparel, luggage and personal care	6,455,933.52
Turkey	ALTUNOZ ITHALAT IHRACAT SANAYI	Domestic appliances and electronics	868,000.00
Turkey	ALTUNOZ ITHALAT IHRACAT SANAYI	Structures, construction components	1,058,900.00
Turkey	AMBULANS HASTANE VE ILK YARDIM CIHAZLARI	Security and safety equipment	33,000.00
Turkey	ATA KARDESLER INSAAT MUHENDISLIK TURIZM	Management and admin services	58,406.00
Turkey	BARLAS TURAN	Management and admin services	55,192.28
Turkey	BASER OTOMOTIV PETROL INSAAT KIRALAMA	Motor vehicles and parts	385,505.51
Turkey	DIGITAL SAGLIK HIZMETLERI LTD. STI.	Healthcare services	113,035.66
Turkey	DOGUS OTO PAZARLAMA VE TICARET A.S.	Motor vehicles and parts	30,417.58
Turkey	EMS MOBIL SISTEMLER	Motor vehicles and parts	2,300,000.00
Turkey	Escudo Grup A. S.	Domestic appliances and electronics	2,343,600.00
Turkey	Escudo Grup A. S.	Electrical systems components	425,130.75
Turkey	Escudo Grup A. S.	Structures, construction components	1,809,374.00
Turkey	FERHAT-FIRAT SELAMOGLU-FAZILET-IZZET SAL	Management and admin services	332,500.00
Turkey	IRMAK OYUNCAK PARK VE BAHCE ELEMANLARI	Sports and recreational equipment	300,770.00
Turkey	Jordi Matas Castello	Financial and insurance services	34,250.00
Turkey	KOMPOZIT PROJE UYGULAMA MUMESILLIK	Sports and recreational equipment	554,156.78
Turkey	KORU BINA YONETIMI A.S.	Building and maintenance services	40,428.47
Turkey	Kosifler Oto Servis ve Tic A.S	Management and admin services	45,769.67
Turkey	MAHMOUD, Ghazi Ibrahim	Management and admin services	40,000.00
Turkey	MANPOWER INSAN KAYNAKLARI LIMITED SIRKET	Management and admin services	271,650.02
Turkey	MEHMET BASAR	Management and admin services	36,823.58
Turkey	MEHMET GULEC	Management and admin services	130,000.00
Turkey	Mersin Seker Tarim Urunleri Tic AS	Apparel, luggage and personal care	263,835.54
Turkey	MERT KOPYALAMA OFIS & KIRTASIYE	Food and beverage products	41,276.83
Turkey	MERT KOPYALAMA OFIS & KIRTASIYE	Furniture	155,946.37
Turkey	MERT KOPYALAMA OFIS & KIRTASIYE	Published products	63,600.00
Turkey	MIR-AY	Food and beverage products	36,600.00
Turkey	MRC TASARIM PROJE YONETIMI	Building and maintenance services	847,339.25
Turkey	OZTEKIN TEKNIK SERVIS EKIP SAV SAN	Sports and recreational equipment	578,396.00
Turkey	PAPILON SAVUNMA GUVENLIK SIST	Office equipment	3,775,360.00
Turkey	PTTBANK	Financial and insurance services	34,407.58
Turkey	PTTBANK	Management and admin services	22,744,840.76
Turkey	RAM DIS TICARET A.S.	Apparel, luggage and personal care	2,005,010.00
Turkey	RIAD CHAMSOU TRADING GROUP	Furniture	994,515.00
Turkey	RIAD CHAMSOU TRADING GROUP	Structures, construction components	602,655.00
Turkey	SAHRA CEVIRI ARASTIRMA VE DAN. HIZ. LTD.	Editorial, design, graphic services	570,635.70
Turkey	SECURITAS GUVENLIK SISTEMLERI A.S.		997,758.05
Turkey	SERENAS ULUSLARARASI TURIZM KONGRE	Public order and security services Management and admin services	
•		Management and admin services	1,717,703.23
Turkey	SERKAN SEZER SPOR ALETLERI SAN. TIC.	Sports and recreational equipment	183,310.00
Turkey	SOLIBRA LOJISTIK HIZMETLERI	Electrical systems components	414,780.00
Turkey	Teslakom Bilisim ve Telekomunikasyon A.S	Engineering and research services	34,500.00
Turkey	Teslakom Bilisim ve Telekomunikasyon A.S	IT and communications equipment	156,000.00
Turkey	TIAR INFORMATION TECHNOLOGIES DEFENSE SE	Security and safety equipment	170,000.00
Turkey	TNR PREFABRIK	Sports and recreational equipment	225,080.00
Turkey	TOYAN OTOMOTIV SANAYI VE TICARET A.S.	Motor vehicles and parts	58,428.48
Turkey	TURKOGLU CONSULTANCY	Engineering and research services	58,000.00



Location of supplier UNHCR continued	Supplier name	Category description	PO value (USD)
Turkey	Van Golu - Azadi Ozaydin	Management and admin services	35,145.35
Turkey	VERIFY VERI ILETISİM	Engineering and research services	1,295,165.00
Turkey	VERIFY VERI ILETISIM	IT and communications equipment	1,255,399.00
Turkey	VERIFY VERI ILETISIM	Office equipment	1,186,230.00
Turkey	YAKUPOGLU TEKSTIL VE DERI SAN. TIC. A.S	Sports and recreational equipment	11,219,840.00
Turkey	YUNUS EMRE VAKFI IKTISADI ISLETMESI	Published products	1,466,447.31
Uganda	AA ICT AND LOGISTICS SOLUTIONS LIMITED	Sports and recreational equipment	81,230.77
Uganda	ABUDE CONSTRUCTION LTD	Management and admin services	262,554.40
Uganda	ACCENTURE CONSULTS LIMITED	Tools and general machinery	179,873.16
Uganda	ACIDRI, James	Financial and insurance services	40,860.00
Uganda	Action Africa Help - Uganda	Management and admin services	90,189.43
Uganda	AFRI PADS UGANDA LIMITED	Apparel, luggage and personal care	36,368.60
Uganda	ALL IN TRADE LIMITED	Electrical systems components	43,801.78
Uganda	ALL IN TRADE LIMITED	Security and safety equipment	130,090.81
Uganda	ALPINTER UGANDA LTD	Domestic appliances and electronics	35,620.00
Uganda	ALPINTER UGANDA LTD	Financial and insurance services	34,491.60
Uganda	ALPINTER UGANDA LTD	Structures, construction components	156,000.00
Uganda	ARC CONSTRUCTION AND SUPPLIES CO LTD	Building and maintenance services	112,442.29
Uganda	BAGAVE TRADERS	Sports and recreational equipment	147,148.70
Uganda	BAKHIT BUILDERS LTD	Building and maintenance services	103,782.47
Uganda	BCM CONSTRUCTION LTD	Building and maintenance services	464,319.69
-		-	
Uganda	BLD CONSULTS UGANDA LTD Blue Pearls Co Limited	Management and admin services	229,202.76
Uganda		Financial and insurance services	218,815.68
Uganda	Blue Pearls Co Limited	Transportation, storage, mail services	3,953,371.61
Uganda	BYAMUGISHA AND SONS TRANSPORT CO	Management and admin services	820,827.34
Uganda	BYAMUGISHA AND SONS TRANSPORT CO	Transportation, storage, mail services	68,889.89
Uganda	COMPUTER SHOPPING CENTRE LTD	IT and communications equipment	32,368.72
Uganda	CRESTANKS LIMITED	Distribution equipment	134,493.67
Uganda	CRESTANKS LIMITED	Material handling machinery	34,431.76
Uganda	DANISH REFUGEE COUNCIL - DRC	Management and admin services	1,523,790.09
Uganda	Emaha General Construction & Trading Co	Building and maintenance services	43,582.00
Uganda	EXAKTLY UGANDA LIMITED	Manufacturing components	30,990.89
Uganda	EXAKTLY UGANDA LIMITED	Material handling machinery	273,804.55
Uganda	G4S SECURE SOLUTIONS UGANDA LTD	Financial and insurance services	33,159.35
Uganda	G4S SECURE SOLUTIONS UGANDA LTD	Public order and security services	184,218.61
Uganda	GITTOES PHARMACEUTICALS LTD	Pharmaceuticals, contraceptives, vaccines	142,099.46
Uganda	Great Out Come Limited	Apparel, luggage and personal care	186,140.52
Uganda	HONDA UGANDA LTD	Motor vehicles and parts	58,000.00
Uganda	INTERAID UGANDA	Management and admin services	82,553.66
Uganda	JOINT MEDICAL STORE	Pharmaceuticals, contraceptives, vaccines	135,547.41
Uganda	JONER CONSTRUCTION COMPANY LIMITED	Building and maintenance services	34,889.12
Uganda	Juba Office Cleaning Services LTD	Building and maintenance services	962,752.77
Uganda	KEYSTONE CONSTRUCTION LTD	Building and maintenance services	375,198.18
Uganda	KOBIL (U) LIMITED	Fuels and lubricants etc.	36,067.02
Uganda	KOBIL UGANDA LIMITED	Fuels and lubricants etc.	264,328.24
Uganda	KUEHNE NAGEL	Transportation, storage, mail services	52,788.71
Uganda	LOROSOK INVESTMENT CO.LTD	Building and maintenance services	97,425.54
Uganda	MACKENZIE DEVELOPMENT COMPANY LTD	Financial and insurance services	51,522.80
Uganda	MACKENZIE DEVELOPMENT COMPANY LTD	Management and admin services	286,237.80
Uganda	MEDICAL TEAMS INTERNATIONAL UGANDA	Management and admin services	451,448.55
Uganda	MEDIPHARM HEALTHCARE (U) LIMITED	Apparel, luggage and personal care	377,597.13
Uganda	MUDA CONSTRUCTION COMPANY LIMITED	Building and maintenance services	48,052.16
Uganda	MUKWANO ENTERPRISES LTD	· · · · · · · · · · · · · · · · · · ·	132,000.00
ū		Transportation, storage, mail services	
Uganda	MUKWANO INDUSTRIES UGANDA LIMITED	Apparel, luggage and personal care	312,263.86
Uganda	MUKWANO INDUSTRIES UGANDA LIMITED	Material handling machinery	426,899.70
Uganda	NETSOFT CONSULTING SERVICES PRIVATE	IT and communications equipment	61,167.81
Uganda	NILE STAR TRADE LINK	Management and admin services	37,151.12
Uganda	NORWEGIAN REFUGEE COUNCIL	Management and admin services	402,158.22
Uganda	NYONYINTONO EDWARD	Public sector related services	73,600.00
Uganda	PAGRAM SOLUTIONS LIMITED	Transportation, storage, mail services	193,497.52
Uganda	PINNACLE GLOBAL LIMITED	Apparel, luggage and personal care	160,943.32
Uganda	RAMS GORDON ENTERPRISES	Management and admin services	111,578.52
Uganda	REAL MEDICINE FOUNDATION	Management and admin services	262,347.50
Uganda	REEV CONSULT INTERNATIONAL	Engineering and research services	32,167.03
Uganda	RELIEFLINE UGANDA LTD	Material handling machinery	196,171.14
Uganda	RELIEFLINE UGANDA LTD	Tools and general machinery	298,872.51
Uganda	ROOFINGS LIMITED	Building and maintenance services	64,444.14
Uganda	SANLAIT FRIENDS	Management and admin services	182,011.25
Uganda	SHELL STATION YUMBE	Fuels and lubricants etc.	324,199.57
Uganda	SOUTHERN RANGE NYANZA LIMITED	Apparel, luggage and personal care	410,206.37
Uganda	SYNTECH INTEGRATED LTD	Office equipment	44,680.79
Uganda	TEB TECHNICAL SERVICES & CONTRACTORS LTD		51,797.22
Uganda	TECHNO RELIEF SERVICES LTD	Material handling machinery	50,393.76
Uganda	TECHNOLOGY FOR TOMORROW LTD	Apparel, luggage and personal care	30,125.68
Uganda	TIANJIN MACHINERY CO. (U) LTD	Tools and general machinery	483,289.09
Uganda	TOTAL UGANDA LIMITED	Fuels and lubricants etc.	291,963.96
Uganda	TOYOTA UGANDA LIMITED	Motor vehicles and parts	90,377.57
ū	UGANDA RED CROSS UNHCR POPULATION MOVE		
Uganda		-	100,996.19
Uganda	ULTIMATE SECURITY LIMITED	Public order and security services	100,802.38
Uganda	UPPER NILE CONSTRUCTION COMPANY	Building and maintenance services	81,241.29
Uganda	WINDLE TRUST UGANDA	Management and admin services	2,308,059.10
Uganda	ZAWADI SERVICES LTD	Management and admin services	68,315.40
Uganda	ZHONGHAO OVERSEAS CONSTR. ENG. CO. LTD.	Building and maintenance services	2,185,447.68
Uganda	ZHONGHAO OVERSEAS CONSTR. ENG. CO. LTD.	Management and admin services	615,172.77



Location of supplier UNHCR continued	Supplier name	Category description	PO value (USD)
Ukraine	Autocat LLC	Transportation, storage, mail services	131,164.81
Ukraine	Caspian Commodity	Fuels and lubricants etc.	535,922.33
Ukraine	FM Logistic Dniepr	Transportation, storage, mail services	127,986.59
Ukraine	GFK Ukraine	Engineering and research services	49,494.00
Ukraine	JUOZAS SEREIKA	Management and admin services	60,000.00
Ukraine	KYIVSKIY PATRIARHAT	Management and admin services	186,148.65
Ukraine	LLC "NPO DONGRI"	Sports and recreational equipment	47,646.14
Ukraine	LLC "NPO DONGRI"	Structures, construction components	31,661.00
Ukraine	LLC "Proektstroybiznes"	Building and maintenance services	41,000.00
Ukraine	LLC "S Card Service"	Fuels and lubricants etc.	42,724.29
Ukraine	LLC Cyfralux	IT and communications equipment	55,920.40
Ukraine	LLC Sky Trade Ukraine	Fuels and lubricants etc.	1,106,213.59
Ukraine	LLC Sky Trade Ukraine	Structures, construction components	123,232.23
Ukraine	MEDTEKHNIKA ORTO LLC	Pharmaceuticals, contraceptives, vaccines	30,139.81
Ukraine	NILS Ltd.	Structures, construction components	54,990.29
Ukraine	PAT "IVANO-FRANKIVSKTSEMENT"	Structures, construction components	1,013,265.19
Ukraine	PAT NOVA LINIYA	Sports and recreational equipment	64,210.36
Ukraine	PROVID	Management and admin services	39,000.00
Ukraine	TOV Epicentre	Structures, construction components	77,505.51
Ukraine	TOV PIDPRIEMSTBO KYIV	Management and admin services	144,946.62
Ukraine	VOLKOVSKAYA YANA	Management and admin services	36,000.00
Ukraine	ZORYA SECURITY PRINTING	Published products	294,812.50
United Arab Emirates	Al Rostamani Travels Co. LLC	Management and admin services	49,006.26
United Arab Emirates	AL TASAHEEL (ASP) TRADING LLC	Material handling machinery	67,440.00
United Arab Emirates	ALMOTHANNA FZ - L.LC	Editorial, design, graphic services	58,320.00
United Arab Emirates	ALMOTHANNA FZ - L.LC	Structures, construction components	781,500.00
United Arab Emirates	Amico Enterprises FZE	Medical equipment	43,000.00
United Arab Emirates	DOLLAR AUTO WORKS	Security and safety equipment	32,745.00
United Arab Emirates	EBLA TRADING JLT	Apparel, luggage and personal care	588,097.40
United Arab Emirates	EBLA TRADING JLT	IT and communications equipment	167,500.00
United Arab Emirates	EBLA TRADING JLT	Security and safety equipment	100,500.00
United Arab Emirates	EBLA TRADING JLT	Tools and general machinery	736,575.00
United Arab Emirates	ETISALAT	Engineering and research services	129,322.08
United Arab Emirates	F.G. WILSON (ENGINEERING) FZE LMG GENERAL TRADING LLC	Power generation machinery	410,360.00
United Arab Emirates United Arab Emirates	MOUJALBAHAR GENERAL TRADING	Distribution equipment	51,849.24 70,000.00
United Arab Emirates United Arab Emirates	Ms. Mahin Assadi	Management and admin services Management and admin services	360,000.00
United Arab Emirates United Arab Emirates	N-R-S INTERNATIONAL - FZE	Domestic appliances and electronics	450,748.00
United Arab Emirates United Arab Emirates	N-R-S INTERNATIONAL - FZE	Material handling machinery	245,152.00
United Arab Emirates United Arab Emirates	N-R-S INTERNATIONAL - FZE	Sports and recreational equipment	35,532,851.00
United Arab Emirates	N-R-S INTERNATIONAL - FZE	Structures, construction components	2,812,202.40
United Arab Emirates	NRS Relief FZE	Domestic appliances and electronics	11,432,687.85
United Arab Emirates	NRS Relief FZE	Industrial manufacturing machinery	372,294.00
United Arab Emirates	NRS Relief FZE	Material handling machinery	616,680.00
United Arab Emirates	NRS Relief FZE	Sports and recreational equipment	1,428,800.00
United Arab Emirates	NRS Relief FZE	Structures, construction components	25,911,200.00
United Arab Emirates	O.K.I. GENERAL TRADING LLC	Domestic appliances and electronics	1,477,616.00
United Arab Emirates	O.K.I. GENERAL TRADING LLC	Material handling machinery	355,046.40
United Arab Emirates	SAIF ALI SAIF ATEEG ALQUBAISI	Management and admin services	102,096.38
United Arab Emirates	Sheik Mohammed Bin Rashid Al Maktoum	Transportation, storage, mail services	250,000.00
United Arab Emirates	SOLARMAN COMPANY LTD	Electrical systems components	284,760.00
United Arab Emirates	SOLARMAN COMPANY LTD	Engineering and research services	35,382.00
United Arab Emirates	SOLARMAN COMPANY LTD	Power generation machinery	153,191.15
United Arab Emirates	Tana Netting FZ-LLC	Sports and recreational equipment	1,133,990.00
United Arab Emirates	Tristar Transport LLC	Fuels and lubricants etc.	1,052,953.08
United Arab Emirates	TRISTAR TRANSPORT LLC	Fuels and lubricants etc.	674,835.80
United Arab Emirates	TRUELITE ENERGY TRADING LLC	Electrical systems components	2,204,348.00
United Kingdom of Great Britain and Northern	In ALLEN VANGUARD LTD	Building and maintenance services	45,560.00
United Kingdom of Great Britain and Northern	In ALLEN VANGUARD LTD	Security and safety equipment	376,975.00
United Kingdom of Great Britain and Northern	In ALLEN VANGUARD LTD	Transportation, storage, mail services	62,500.00
United Kingdom of Great Britain and Northern	In ASPDEN, JANE	Management and admin services	32,500.00
United Kingdom of Great Britain and Northern	In Benjamen Hayes	Financial and insurance services	72,800.00
United Kingdom of Great Britain and Northern	In BENJAMIN WILLIAM ROGERS	Financial and insurance services	48,400.00
United Kingdom of Great Britain and Northern	In BEYOND REFUGE C.I.C.	Management and admin services	42,108.87
United Kingdom of Great Britain and Northern		Editorial, design, graphic services	261,997.40
United Kingdom of Great Britain and Northern	In BLUEFROG LIMITED	Engineering and research services	51,880.67
United Kingdom of Great Britain and Northern		Management and admin services	112,033.51
United Kingdom of Great Britain and Northern		Transportation, storage, mail services	62,256.81
United Kingdom of Great Britain and Northern		Education and training services	144,231.18
United Kingdom of Great Britain and Northern	-	Management and admin services	35,000.00
United Kingdom of Great Britain and Northern		Financial and insurance services	89,763.00
United Kingdom of Great Britain and Northern		Engineering and research services	55,916.67
United Kingdom of Great Britain and Northern		Structures, construction components	36,000.00
United Kingdom of Great Britain and Northern		Engineering and research services	325,437.86
United Kingdom of Great Britain and Northern		Financial and insurance services	30,600.00
United Kingdom of Great Britain and Northern		Financial and insurance services	61,548.00
Ţ.	In FREDERICK HOLT & COMPANY LIMITED	Management and admin services	151,296.97
-	In FREDERICK HOLT & COMPANY LIMITED	Public sector related services	33,282.24
United Kingdom of Great Britain and Northern		Engineering and research services	60,000.00
United Kingdom of Great Britain and Northern		Financial and insurance services	72,860.00
United Kingdom of Great Britain and Northern		Security and safety equipment	566,936.61
United Kingdom of Great Britain and Northern		Transportation, storage, mail services	45,265.15
<u> </u>	In HEXAWARE TECHNOLOGIES LIMITED UK	Engineering and research services	631,448.00
United Kingdom of Great Britain and Northern	iii nigniander (Scotland) Ltd	Domestic appliances and electronics	345,000.00



Location of supplier UNHCR continued	Supplier name	Category description	PO value (USD)
United Kingdom of Great Britain and No	rthern In IrisGuard Inc	Engineering and research services	162,512.35
United Kingdom of Great Britain and Nor		Office equipment	165,589.00
United Kingdom of Great Britain and Nor	rthern In ITAD LIMITED	Management and admin services	130,000.00
United Kingdom of Great Britain and Nor	rthern In JACKSON, Ms Rosemary A	Financial and insurance services	34,300.00
United Kingdom of Great Britain and Nor	rthern In Ketchum Limited	Management and admin services	182,612.96
United Kingdom of Great Britain and Nor	rthern In LANDESK UK Ltd.	Engineering and research services	510,026.38
United Kingdom of Great Britain and Nor	rthern In Mark Alistair Turner	Financial and insurance services	31,746.03
United Kingdom of Great Britain and Nor		Financial and insurance services	482,166.75
-	rthern In MEDIAEDGE:CIA INTERNATIONAL LIMITED	Engineering and research services	1,738,400.00
•	rthern In MEDIAEDGE:CIA INTERNATIONAL LIMITED	Management and admin services	1,016,049.58
United Kingdom of Great Britain and Nor	· · · · · · · · · · · · · · · · · · ·	Motor vehicles and parts	64,479.77
United Kingdom of Great Britain and Nor		Financial and insurance services	34,300.00
United Kingdom of Great Britain and Nor	· · · · · · · · · · · · · · · · · · ·	Engineering and research services	45,000.00
United Kingdom of Great Britain and Nor	·	Financial and insurance services	1,870,454.00
United Kingdom of Great Britain and Nor		Financial and insurance services	30,250.00
•	rthern In Optima Graphic Design Consultants Ltd	Engineering and research services	115,825.19
-	rthern In Organisation Development & Research Ltd.	Education and training services	30,855.00
United Kingdom of Great Britain and Nor		Management and admin services	280,322.20
United Kingdom of Great Britain and Nor		Engineering and research services	121,168.89
United Kingdom of Great Britain and Nor		Financial and insurance services	42,337.22
_	rthern In PREPAID FINANCIAL SERVICES LTD	Management and admin services	31,847.13
United Kingdom of Great Britain and Nor	·	Education and training services	150,000.00
United Kingdom of Great Britain and Nor		Management and admin services	341,160.00
-	rthern In RESOURCE ALLIANCE LIMITED	Education and training services	48,982.43
United Kingdom of Great Britain and No		Financial and insurance services	48,400.00
United Kingdom of Great Britain and Nor		Financial and insurance services	56,486.00
United Kingdom of Great Britain and No		Engineering and research services	56,058.49
United Kingdom of Great Britain and Nor		Education and training services	56,722.52
•	rthern In SQUARE ONE RESOURCES LIMITED	Financial and insurance services	93,216.16
United Kingdom of Great Britain and Nor		Management and admin services	114,401.15
United Kingdom of Great Britain and Nor	<u> </u>	Management and admin services	30,000.00
-	rthern In THINK CONSULTING SOLUTIONS LTD.	Management and admin services	273,051.96
United Kingdom of Great Britain and Nor		Financial and insurance services	61,200.00
United Kingdom of Great Britain and Nor		Financial and insurance services	60,500.00
Ţ.	rthern In TOYOTA GIBRALTAR STOCKHOLDINGS LTD	Motor vehicles and parts	42,983.94
United Kingdom of Great Britain and Nor		Cleaning equipment	56,400.00
United Kingdom of Great Britain and Nor		IT and communications equipment	65,000.00
United Kingdom of Great Britain and Nor		Education and training services	74,441.68
United Kingdom of Great Britain and No		Financial and insurance services	1,784,107.71
United Kingdom of Great Britain and Nor		Management and admin services	118,772.28
United Republic of Tanzania	ALLIED TRANSPORT AGENT	Transportation, storage, mail services	987,000.00
United Republic of Tanzania	ANDREW SHARAU DANIEL MINJA	Management and admin services	251,604.00
United Republic of Tanzania United Republic of Tanzania	ASTRA PHARMA (T) LTD AUDACITY INTERCON TANZANIA LIMITED	Pharmaceuticals, contraceptives, vaccines Building and maintenance services	146,210.76
United Republic of Tanzania	AUTOSUECO TANZANIA LIWITED	Motor vehicles and parts	67,151.95 39,750.21
·		·	36,000.00
United Republic of Tanzania	CANTILEVER CONSTRUCTION COMPANY LTD CANTILEVER CONSTRUCTION COMPANY LTD	Building and maintenance services Healthcare services	59,894.48
United Republic of Tanzania United Republic of Tanzania	CARE SANITATION AND SUPPLIERS LTD	Building and maintenance services	33,662.15
United Republic of Tanzania	CITY MOTORS TANZANIA LIMITED	Motor vehicles and parts	34,694.81
United Republic of Tanzania	COMPUTECH ICS (T) LTD	IT and communications equipment	33,146.55
United Republic of Tanzania	ENGEN PETROLEUM (TANZANIA) LTD	Fuels and lubricants etc.	571,058.90
United Republic of Tanzania	INDEPTH SCIENTIFIC COMPANY LTD	Pharmaceuticals, contraceptives, vaccines	112,852.68
United Republic of Tanzania	JAPA CONSTRUCTION LIMITED	Management and admin services	30,663.22
United Republic of Tanzania	JILICHEM (T) LIMITED	Pharmaceuticals, contraceptives, vaccines	85,875.58
United Republic of Tanzania	KENYA KAZI SECURITY (T) LTD	Public order and security services	447,872.61
United Republic of Tanzania	KUEHNE + NAGEL LIMITED	Transportation, storage, mail services	279,365.26
United Republic of Tanzania	MAGANA CONSTRUCTION COMPANY	Building and maintenance services	39,600.00
United Republic of Tanzania	MAGANA CONSTRUCTION COMPANY	Management and admin services	30,034.88
United Republic of Tanzania	MALAIKA BEACH RESORT	Management and admin services	32,688.53
United Republic of Tanzania	MASHAKA MAULID NYAMALIZA	Management and admin services	38,500.00
United Republic of Tanzania	MASUMIN PRINTWAYS AND STATIONERS LIMITED	Furniture	47,592.39
United Republic of Tanzania	NET HEALTH LIMITED	Sports and recreational equipment	66,000.00
United Republic of Tanzania	POLICE OPERATION MPANDA	Financial and insurance services	40,823.35
United Republic of Tanzania	RUTINWA, Dr. Bonaventure	Financial and insurance services	30,000.00
United Republic of Tanzania	SHINZE, AMANI	Building and maintenance services	100,484.41
United Republic of Tanzania	SOAP AND ALLIED INDUSTRIES LIMITED	Apparel, luggage and personal care	34,021.95
United Republic of Tanzania	TANZANIA TELECOMMUNICATIONS COMPANY	Engineering and research services	51,879.30
United Republic of Tanzania	TOTAL (T) LTD	Fuels and lubricants etc.	1,390,243.02
United Republic of Tanzania	UNITED NATIONS DEVELOPMENT PROGRAMME	Management and admin services	129,211.35
United Republic of Tanzania	WENCE TRADERS COMPANY LIMITED	Management and admin services	49,808.72
United Republic of Tanzania	WFP Tanzania	Transportation, storage, mail services	112,980.00
United States of America	1800 MASSACHUSETTS AVENUE CORP	Management and admin services	297,669.50
United States of America	ACCENTURE LLP	Financial and insurance services	142,500.00
United States of America	ADRIANA YSERN ZARRANZ	Financial and insurance services	38,666.00
United States of America	American International Services	Motor vehicles and parts	98,920.00
United States of America	AULIKKI KUUSELA	Financial and insurance services	65,950.00
United States of America	Autodesk Foundation	Engineering and research services	3,024,450.00
United States of America	B&h PHOTO VIDEO	IT and communications equipment	38,700.00
United States of America	BLACKBAUD EUROPE LTD	Management and admin services	52,800.00
United States of America	CHYNOWETH, Sarah Katherine	Financial and insurance services	34,483.00
United States of America	Clements & Company Inc.	Financial and insurance services	481,826.00
United States of America	CORNERSTONE ONDEMAND INC.	Education and training services	270,491.80
United States of America	Distribution Management Co Inc FlowTrack	Engineering and research services	39,738.50
United States of America	GAVIN MCGARRY	Management and admin services	78,000.00
		•	



Location of supplier UNHCR continued	Supplier name	Category description	PO value (USD)
United States of America	Global Fleet Sales LLC	Motor vehicles and parts	47.520.00
United States of America	GROVE TOOLS INC	Published products	40,000.00
United States of America	HIAS INC.	Engineering and research services	30,000.00
United States of America	INTERWORKS LLC	Education and training services	177,860.00
United States of America	Joseph GUAY	Financial and insurance services	30,000.00
United States of America	M+R Strategic Services, INC.	Management and admin services	703,650.96
United States of America	Media Training Worlwide	Education and training services	35,000.00
United States of America	Megan Gerrard	Financial and insurance services	36,000.00
United States of America	Microdesk Inc	Education and training services	49,335.00
United States of America	MTV NETWORKS LATIN AMERICA, INC	Management and admin services	70,000.00
United States of America	ORANGE DOOR RESEARCH	Engineering and research services	45,000.00
United States of America	PACIFIC ARCHITECTS AND ENGINEERS INC.	Building and maintenance services	3,393,652.00
United States of America United States of America	PLANSON INTERNATIONAL CO. PLANSON INTERNATIONAL CO.	IT and communications equipment Office equipment	293,360.00 261,249.71
United States of America	PLANSON INTERNATIONAL CO. PLANSON INTERNATIONAL CORPORATION	IT and communications equipment	898,176.00
United States of America	PLANSON INTERNATIONAL CORPORATION	Office equipment	74,270.00
United States of America	Precision Building & Consulting LLC	Building and maintenance services	80,000.00
United States of America	S.L. GREEN	Management and admin services	528,000.00
United States of America	Samaritan's Purse	Sports and recreational equipment	122,038.10
United States of America	SHOFFNER, Timothy Robert	Financial and insurance services	48,600.00
United States of America	SPIGIT INC	Engineering and research services	48,900.00
United States of America	STONE SECURITY ENGINEERING, P.C.	Public order and security services	96,000.00
United States of America	Sunshine Sachs SS KS LLC d/b/a	Management and admin services	40,000.00
United States of America	Tom Vacher LLC	Management and admin services	39,600.00
United States of America	TOMS SHOES LLC	Apparel, luggage and personal care	1,691,506.25
United States of America	UltiSat Inc.	Engineering and research services	8,306,229.30
United States of America	UltiSat Inc.	IT and communications equipment	182,758.00
United States of America	UNDP	Management and admin services	460,691.00
United States of America	UNDP	Public order and security services	246,850.00
United States of America	UNFPA	Management and admin services	133,185.00
United States of America	UNITED NATIONS FOUNDATIONS	Sports and recreational equipment	1,333,875.00
United States of America	UNITED NATIONS GENERAL FUND	Education and training services	50,300.00
United States of America United States of America	UNITED NATIONS GENERAL FUND UPS Foundation	Management and admin services	10,582,604.12
	MANTELLINI, David	Transportation, storage, mail services Management and admin services	998,190.00 89,600.00
Venezuela (Bolivarian Republic of) Viet Nam	Ministry of Labour, Invalids & Social Af	Management and admin services	37,442.00
Yemen	ABU MOHAMMED FOR GENERAL TRADING	Apparel, luggage and personal care	127,782.68
Yemen	ABULOHOM, IMAN ALI ABDULLAH	Management and admin services	46,000.00
Yemen	Ahmed Hezam Naji Adullah	IT and communications equipment	34,875.00
Yemen	AL-NADA Center for General Services	Transportation, storage, mail services	1,000,000.00
Yemen	Al-Noor Trading	Apparel, luggage and personal care	138,456.85
Yemen	Al-sharq For Foam And Textil Industrial	Domestic appliances and electronics	8,310,400.00
Yemen	ALAMEEN OFFICE FOR REAL STATE	Building and maintenance services	48,635.00
Yemen	ALAMEEN OFFICE FOR REAL STATE	Public order and security services	78,500.00
Yemen	ALQUSS COMPANY FOR TRADING	Structures, construction components	1,286,700.00
Yemen	ALQUSS COMPANY FOR TRADING	Tools and general machinery	158,300.00
Yemen	ARIF ABDULHAMEED AHMED ALQUBATI	Building and maintenance services	53,457.00
Yemen	BAHANJA OFFICE FOR CONTRACTING	Building and maintenance services	70,398.00
Yemen	ELECTRICITY CORPORATION.	Public sector related services	61,373.94
Yemen	G4S Security Services Yemen LLC	Security and safety equipment	49,414.00
Yemen	Griffin International LTD	Public order and security services	41,078.00
Yemen Yemen	INTER'L FOR TRADE CONST, & SERVICES LTD MANSOUR, MOHAMED-LANDLORD	IT and communications equipment Management and admin services	66,250.00 84,000.00
Yemen	Mazen Ahmed Saeed Mohammed	Transportation, storage, mail services	85,970.01
Yemen	Mohamed Abdullah Alattas	IT and communications equipment	33,640.00
Yemen	Mohammed Al-Hadi office	Transportation, storage, mail services	3,557,101.60
Yemen	Mohammed Yaseen Ibrahim Hussain	Power generation machinery	35,000.00
Yemen	Mr.Saeed Omar Mohammed Al-Ammari	Furniture	58,595.00
Yemen	Nageeb Qaid Ismaeel Rageh	Security and safety equipment	36,800.00
Yemen	Olive Green Human Resources & Recruiting	Editorial, design, graphic services	204,789.20
Yemen	ONEX DESIGN & ADVERT	Published products	70,456.00
Yemen	PUBLIC TELECOM CORP.	Engineering and research services	35,639.03
Yemen	SMARTNET	IT and communications equipment	87,500.00
Yemen	STALLION SECURITY & SAFETY SERVICES LTD.	Public order and security services	258,042.00
Yemen	TAJ SHEBA HOTEL	Management and admin services	36,000.00
Yemen	UNICEF YEMEN	Building and maintenance services	61,329.63
Yemen	UNITED INSURANCE	Financial and insurance services	80,000.00
Yemen	UNITED NATIONS DEVELOPMENT PROGRAMME	Engineering and research services	202,916.10
Yemen Yemen	UNITED NATIONS DEVELOPMENT PROGRAMME UNITED NATIONS DEVELOPMENT PROGRAMME	Fuels and lubricants etc. IT and communications equipment	155,960.18 227,214.14
Yemen	UNITED NATIONS DEVELOPMENT PROGRAMME	Management and admin services	3,123,906.04
Yemen	UNITED NATIONS DEVELOPMENT PROGRAMME	Public order and security services	241,339.68
Yemen	WELANCO FOR GENERAL SERVICES AND TRD.	Building and maintenance services	50,967.60
Yemen	YEMEN STEEL GENERAL CONTRACTING	Public order and security services	31,485.00
Zambia	KAMPE INVESTMENTS LIMITED	Building and maintenance services	83,561.65
Zambia	LIMANYA ENTERPRISES LIMITED	Building and maintenance services	66,341.88
Zambia	MINISTRY OF HOME AFFAIRS- IMMIGRATION HQ	Published products	509,600.67
Zambia	NATIONAL REGISTRATION PASSPORTS	Published products	49,369.96
Zambia	PINE ROADS AND GENERAL CONTRACTORS LTD	Building and maintenance services	307,437.93
Zambia	PREMIERCON STARCH COMPANY	Management and admin services	69,869.44
Zambia	PROJECT LUANGWA TRUST	Apparel, luggage and personal care	49,659.61
Zambia	PUMA ENERGY ZAMBIA PLC	Fuels and lubricants etc.	31,408.88
Zambia	T. MUSHINKULA TRADING	Building and maintenance services	103,774.97
Zambia	TEDWORTH PROPERTIES	Management and admin services	132,728.40



Location of supplier UNHCR continued	Supplier name	Category description	PO value (USD)
Zambia	TRUEBUILD CONSTRUCTION LIMITED	Building and maintenance services	143,461.11
Zambia	UNZA INESOR	Management and admin services	50,643.65
Zimbabwe	BAYENI VENTURES P/L	Fuels and lubricants etc.	45,500.00
Zimbabwe	DR. PROSPER BVUMIRANAYI MATONDI	Financial and insurance services	38,000.00
Zimbabwe	J & P SECURITY SERVICES	Public order and security services	84,481.68
Zimbabwe	JAMES NORTH (ZIMBABWE) (PRIVATE) LTD	Sports and recreational equipment	58,043.48
Zimbabwe	MUTSHINDIKWA Urayayi	Financial and insurance services	79,215.00
Zimbabwe	PICKTALK INVESTMENTS	Apparel, luggage and personal care	39,982.18
Zimbabwe	PROGRESS MARKETING (PVT) LTD	Structures, construction components	60,665.00
Zimbabwe	TEECHERZ FURNISHERZ	Domestic appliances and electronics	35,000.00
Zimbabwe	THIGTECT ENTERPRISES P / L	Management and admin services	90,158.79
Zimbabwe	TOTAL ZIMBABWE	Fuels and lubricants etc.	35,000.00
Zimbabwe	UNITED NATIONS DEVELOPMENT PROGRAMME	Management and admin services	59,701.24
UNICEF		3	
Afghanistan	Afghan Besim Mobile Money Co	Public order and security services	87,303.40
Afghanistan	Afghan Medical Group Ltd	Laboratory and testing equipment	51,577.50
Afghanistan	AFGHAN TAKSAR LTD	Engineering and research services	112,248.48
Afghanistan	AFGHAN TAKSAR LTD	IT and communications equipment	51,928.81
Afghanistan	Afghan Winner Logistics Services	Building and maintenance services	330,382.98
Afghanistan	Afghan Winner Logistics Services	Engineering and research services	2,047,669.00
Afghanistan	· · · · · · · · · · · · · · · · · · ·		
•	Afghan Winner Logistics Services	Management and admin services	659,572.87
Afghanistan	Afghanistan Center for	Engineering and research services	110,303.33
Afghanistan	Afghanistan Center for Excellence	Management and admin services	320,074.65
Afghanistan	Ahmad Safi Tranport Co	Transportation, storage, mail services	108,310.00
Afghanistan	Aina Media and Culture Center	Editorial, design, graphic services	572,279.03
Afghanistan	Aina Media and Culture Center	Published products	420,995.64
Afghanistan	Al Emran Silk Road Group Logistic	Transportation, storage, mail services	105,190.82
Afghanistan	Al Mostahan Construction Logistics Co	Building and maintenance services	102,822.20
Afghanistan	Alsadat Safi Logistic Services Co	Medical equipment	128,673.52
Afghanistan	Assess Transform Reach Consulting	Engineering and research services	171,561.00
Afghanistan	ATIQ NASRAT LOGISTICS COMPANY	Medical equipment	87,565.95
Afghanistan	AWCC	Engineering and research services	136,207.39
Afghanistan	Azad Sedaqat Logistic Services	Medical equipment	43,208.94
Afghanistan	Azizi Bank	Financial and insurance services	131,450.07
Afghanistan	Bahadur Saheb Zada Ltd		642,118.04
		Apparel, luggage and personal care	
Afghanistan	Bahadur Saheb Zada Ltd	Medical equipment	77,086.89
Afghanistan	Baheer Computer and Printing	Office equipment	38,024.26
Afghanistan	Barikab Durani Construction Company	Building and maintenance services	160,387.56
Afghanistan	Danish Printing Press	Published products	37,792.10
Afghanistan	Digit Zone Ltd	IT and communications equipment	37,174.52
Afghanistan	Digit Zone Ltd	Office equipment	213,121.28
Afghanistan	ECL Afghan Ltd	Building and maintenance services	185,933.06
Afghanistan	ECL Afghan Ltd	Management and admin services	33,573.06
Afghanistan	Elite Medical and Diagnostic Clinic	Financial and insurance services	43,700.00
Afghanistan	Ernst Young Ford Rhodes Sidat Hyder	Financial and insurance services	68,855.86
Afghanistan	Etifaq Bamyan Inernational Transpor	Transportation, storage, mail services	347,289.08
Afghanistan	Etisalat Afghanistan	Financial and insurance services	439,136.66
Afghanistan	Faizi Masroor Logistics Services CO	Office equipment	36,044.43
Afghanistan	Farhad Fulad Azimi Ltd	Office equipment	39,053.10
Afghanistan	FKH Media	Management and admin services	240,775.02
Afghanistan	German Global Construction Company	Building and maintenance services	30,290.45
Afghanistan	Grant Thornton	Management and admin services	797,453.17
_	IDG Security (Afghanistan) Ltd	•	1,953,806.00
Afghanistan	, , , , , , , , , , , , , , , , , , ,	Public order and security services	
Afghanistan	Insaf Fahim Ltd	Structures, construction components	54,804.48
Afghanistan	Intercontinental Hotel	Travel, food and lodging	34,079.88
Afghanistan	lo Global Services Pvt Ltd	Engineering and research services	249,696.52
Afghanistan	Jubaili Bros Co Ltd	Medical equipment	80,159.77
Afghanistan	Lapcom International Co Ltd	IT and communications equipment	212,834.46
Afghanistan	Lapcom International Co Ltd	Office equipment	47,009.55
Afghanistan	Lapis Ltd	Editorial, design, graphic services	893,263.61
Afghanistan	Lapis Ltd	Management and admin services	434,262.59
Afghanistan	LIA Logistics	Transportation, storage, mail services	64,000.00
Afghanistan	M Aryoubi Store	Apparel, luggage and personal care	1,336,463.20
Afghanistan	M Aryoubi Store	Medical equipment	94,085.51
Afghanistan	Naeemi Sadiqie Auxiliary Services	Building and maintenance services	67,756.73
Afghanistan	National Fuel Corporation Ltd	Fuels and lubricants etc.	580,369.20
Afghanistan	New Jabel Saraj Transport	Transportation, storage, mail services	146,500.00
Afghanistan	Park Star Hotel	Transportation, storage, mail services Travel, food and lodging	31,327.75
-			
Afghanistan	Rahmatullah Aman Zada Ltd	Structures, construction components	70,934.47
Afghanistan	RMA Group Afghanistan Ltd	Building and maintenance services	128,411.17
Afghanistan	Saeed Methani Mushtaq Co Chartered	Management and admin services	142,613.00
Afghanistan	Salim Jawid Transport and Logistics Services Co	Travel, food and lodging	47,000.00
Afghanistan	Samuel Hall Consulting	Engineering and research services	301,300.06
Afghanistan	Samuel Hall Consulting	Management and admin services	226,352.70
Afghanistan	Sareh Graphics	Published products	1,316,051.73
Afghanistan	Sayara LS Research CSC	Engineering and research services	1,842,167.65
Afghanistan	Shakib Nawid Ltd	Medical equipment	390,888.27
Afghanistan	Shams Omar Fazli Logistics Co Ltd	Transportation, storage, mail services	175,297.39
Afghanistan	Sharjah Computer Ltd	IT and communications equipment	70,294.21
Afghanistan	Silk Route Training and Research	Engineering and research services	109,571.17
Afghanistan	Society for Sustainable Development	Engineering and research services	86,600.87
Afghanistan	Society for Sustainable Development	Management and admin services	175,704.61
Afghanistan	Strength Innovations	Published products	106,745.50
<u> </u>	<u> </u>	·	
Afghanistan	Tebaati Ahmadi Project	Published products	139,079.68



Location of supplier UNICEF continued	Supplier name	Category description	PO value (USD)
Afghanistan	Telecom Development Co Afghanistan Ltd	Engineering and research services	221,979.00
Afghanistan	Three Dabster Consultancy Company	Building and maintenance services	222,415.94
Afghanistan	Toyota Habib Gulzar Motors Ltd	Management and admin services	75,452.57
Afghanistan	Uranos Ltd	Structures, construction components	321,817.27
Afghanistan	Young Enterprener Services Logistic	Motor vehicles and parts	875,196.64
Afghanistan	Zabul Transport	Transportation, storage, mail services	37,700.00
Afghanistan	Zadran Group of Companies	Building and maintenance services	76,667.49
Afghanistan	Zala Education and Social Organizat	Travel, food and lodging	183,446.16
Afghanistan	Zeenat Aria Ltd	IT and communications equipment	31,900.82
Afghanistan	Zeenat Aria Ltd	Office equipment	41,801.99
Albania	Albania Experience Sh PK	Travel, food and lodging	81,610.59
Albania	Alfa Services Shpk	Management and admin services	43,996.70
Albania	Landmark Communications shpk	Editorial, design, graphic services	95,202.95
Albania	PIK Creative	Editorial, design, graphic services	91,731.66
Algeria	Arabesques	Editorial, design, graphic services	58,832.62
Algeria	C Com Consulting	Editorial, design, graphic services	56,117.43
Algeria	DIAMAL SPA	Motor vehicles and parts	34,261.83
Algeria	FNPIJPS	Management and admin services	33,585.24
Algeria	Ganfood	Editorial, design, graphic services	75,788.69
Algeria	INSTITUT PASTEUR D'ALGERIE Rf Burotic	Pharmaceuticals, contraceptives, vaccines Musical instruments and arts and crafts	249,581.34
Algeria Algeria	Sarl Foxnet Informatique	IT and communications equipment	95,757.79 34,978.69
Algeria	Secur	Public order and security services	64,721.81
Algeria	Smart Link Communication	Engineering and research services	31,227.22
Angola	Al2N-Integrated Management Solutions Lda	Management and admin services	51,033.22
Angola	Al2N-Integrated Management Solutions Lda	Transportation, storage, mail services	509,471.27
Angola	Damer Damer	Published products	69,141.52
Angola	Eurostral	Management and admin services	34,815.26
Angola	Geracao 80 Producoes Lda	Editorial, design, graphic services	59,299.13
Angola	Graphic Systems LDA	Published products	44,186.56
Angola	Imprimarte	Published products	161,601.17
Angola	INTERCAL EMPRESA REUNIDA	Office equipment	324,206.99
Angola	Internet Technologies Angola	Engineering and research services	48,465.64
Angola	Nova Imagem	Published products	33,206.07
Angola	PWC	Engineering and research services	151,148.96
Angola	PWC	Financial and insurance services	46,019.63
Angola	SLC Servico De Logistica E Carga SA	Management and admin services	42,731.36
Angola	SLC Servico De Logistica E Carga SA	Transportation, storage, mail services	137,212.44
Angola	Transguedes,Lda	Transportation, storage, mail services	32,277.27
Arab countries	ABC Consulting	Engineering and research services	33,633.00
Arab countries	Adana Trading	Building and maintenance services	206,540.33
Arab countries	Al Barq Transportation & Trading	Transportation, storage, mail services	46,954.58
Arab countries	AL Rami Motors Company	Motor vehicles and parts	120,588.48
Arab countries	Al Tassis Co	Building and maintenance services	152,878.03
Arab countries	AlJunaidy Co	Tools and general machinery	218,708.32
Arab countries	Arcomed Co Ltd	Medical equipment	83,293.59
Arab countries	Ard El Esra Co.	Office equipment	39,322.93
Arab countries	Bci Inc	IT and communications equipment	33,243.10
Arab countries	El Khaesie for Industry General Trading & Contracting		706,708.78
Arab countries	Elessi Company	Office equipment	159,501.56
Arab countries	Emad Hassouna And Partners Company	Building and maintenance services	232,851.99
Arab countries	Husam Lulu Company	Tools and general machinery	96,178.82
Arab countries	Ineem Co & Library	Musical instruments and arts and crafts	539,821.32
Arab countries	Intermed Pal	Medical equipment Building and maintenance services	589,973.31
Arab countries Arab countries	Jawad Kuhail Co Ltd Lemix Co Ltd	Medical equipment	257,800.41 180,188.79
Arab countries Arab countries	Masoud & Ali and Partners Contracting Co	Tools and general machinery	98,128.41
Arab countries	Medical Supplies and Services	Medical equipment	212,122.20
Arab countries	Modern Industrial Group	Office equipment	134,764.02
Arab countries Arab countries	Nablus Medical Appliances Co.Ltd.	Medical equipment	83,801.53
Arab countries Arab countries	Palcon Company	Building and maintenance services	49,795.00
Arab countries Arab countries	Radwan Hamzeh and Brothers Company	Tools and general machinery	32,783.08
Arab countries Arab countries	Riyada Consulting and Training	Engineering and research services	62,634.00
Arab countries	Said Abu Remeileh	Management and admin services	30,221.34
Arab countries	Sagga and Khoudary Co.	Building and maintenance services	627,646.86
Arab countries	Sharq International Technology	Medical equipment	289,762.53
Arab countries	Shawa Contracting&General Trade Co.	Building and maintenance services	432,277.85
Arab countries	SKY Advertising	Published products	50,062.32
Arab countries	Sport King	Musical instruments and arts and crafts	52,796.45
Arab countries	Sports World	Musical instruments and arts and crafts	45,249.41
Arab countries	Zakout Company for Metal and Wood	Office equipment	177,589.16
Arab countries	Zoom Advertising	Published products	57,023.58
Argentina	Action Travel	Travel, food and lodging	33,817.30
Argentina	Adecco Specialties SA	Management and admin services	63,194.31
Argentina	Amison S.A.	Published products	30,744.25
Argentina	Benefits SA	Management and admin services	232,664.94
Argentina	Carat Argentina SA	Management and admin services	136,857.04
Argentina	Cat Technologies Argentina SA	Management and admin services	500,754.88
Argentina	CEDES	Engineering and research services	100,740.28
Argentina	Centro de Estudios de Poblacion	Engineering and research services	113,523.18
Argentina	Compañia Argentina de Marketing Directo SA	Management and admin services	32,696.11
		5	E0 004 00
Argentina	Construcciones Sistemas y Servicios	Building and maintenance services	50,924.90
Argentina Argentina	Construcciones Sistemas y Servicios D-videos S.A	Editorial, design, graphic services	48,774.14



Location of supplier UNICEF continued	Supplier name	Category description	PO value (USD)
Argentina	EASY CALL SA	Management and admin services	61,717.01
Argentina	Ecorace SA	Management and admin services	38,142.13
Argentina	FACE TO FACE LATAM SA	Management and admin services	230,620.80
Argentina	Facultad Latinoamericana de	Engineering and research services	135,042.52
Argentina	Facultad Latinoamericana de	Management and admin services	40,449.74
Argentina	Focus Marketing Directo SA	Management and admin services	289,239.26
Argentina	Full Marketing SA	Management and admin services	469,045.64
Argentina	Fundacion UNSAM Innova	Management and admin services	85,972.56
Argentina	Jeifetz Yael Y Jeifetz Tali Sh	Editorial, design, graphic services	64,291.66
Argentina	KEY MARKETS SRL	Management and admin services	60,498.44
Argentina	Laboratorio Pyam SA	Laboratory and testing equipment	136,539.10
Argentina	Laboratorio Pyam SA	Tools and general machinery	152,634.50
Argentina	Lessiver SRL	Building and maintenance services	35,906.06
Argentina	LUPROD SRL	Musical instruments and arts and crafts	88,410.16
Argentina	Midlans SA	Structures, construction components	56,606.45
Argentina	Mundial SA	Published products	391,947.65
Argentina	Organización Coordinadora	Management and admin services	350,045.59
Argentina	Paula Del Castillo SRL	Management and admin services	1,767,068.09
Argentina	Proa Consulting para OSC SA	Management and admin services	415,398.48
Argentina	Renovatio Sa	Management and admin services	59,329.45
Argentina	Rossi y Cia S.R.L.	Management and admin services	40,258.01
Argentina	S.T. Producciones SA	Management and admin services	59,636.02
Argentina	Soluciones de Contacto SA	Management and admin services	1,564,760.19
Argentina	Tarjeta Naranja S.A.	Management and admin services	73,723.12
Argentina	Unidadcom Empresa & Comuidad SA	Management and admin services	31,427.55
Argentina	USS-Guardia Privada S.A.	Public order and security services	36,313.58
Argentina	Voices Research and Consultancy SA	Engineering and research services	50,131.14
Armenia	Arpine-Gor Ltd	Building and maintenance services	30,144.70
Armenia	Erknacer Lic	Building and maintenance services	45,646.43
Armenia	Publicis Hepta Llc	Editorial, design, graphic services	39,774.00
Armenia	VISTAA Plus LLC	Engineering and research services	33,469.26
Australia	Australian Council for Educational	Engineering and research services	92,539.00
Australia		9	1,015,484.67
	Codan Ltd	IT and communications equipment	
Australia	Digital Ninjas Pty Ltd	Management and admin services	47,900.50
Australia	Menzies School for Health Research	Engineering and research services	539,912.80
Australia	Nossal Institute Limited	Management and admin services	669,076.00
Australia	Peter Muir Consulting Pty Ltd	Management and admin services	71,816.00
Australia	Publicis Australia PTY Ltd	Editorial, design, graphic services	140,308.00
Australia	RMIT University	Engineering and research services	140,325.00
Australia	Step Two Designs Pty Ltd	Engineering and research services	139,592.00
Australia	Yvana Jones Consulting	Management and admin services	84,949.00
Austria	Alpbach Tourismus GmbH	Management and admin services	90,474.50
Austria	Alpbach Tourismus GmbH	Travel, food and lodging	76,826.75
Austria	Posch and Partner GmbH	Building and maintenance services	212,710.00
Austria	Sandoz GmbH	Pharmaceuticals, contraceptives, vaccines	907,025.92
Austria	VWR International GmbH	Tools and general machinery	65,103.62
Azerbaijan	Dalga Plaza Llc	Engineering and research services	42,329.37
Azerbaijan	Dalga Plaza Lic	Management and admin services	37,175.46
Azerbaijan	International Eurasia Press Fund	Management and admin services	31,879.59
Bangladesh	Associates for Development Services	Engineering and research services	221,381.75
Bangladesh	Bangladesh Services Limited BSL Ruposhi Bangla Hotel	Travel, food and lodging	377,232.74
Bangladesh	BDCOM Online Limited	Engineering and research services	33,518.47
Bangladesh	Brac-Cdm Savar	Travel, food and lodging	69,313.56
Bangladesh	BRAC CDM Rajendrapur	Travel, food and lodging	78,963.33
Bangladesh	Center For Social And Market Research	Engineering and research services	228,275.57
Bangladesh	Cleaners Associates	Building and maintenance services	83,934.43
Bangladesh	Corporate Printers	Published products	113,168.15
Bangladesh	Design Plus Ltd	Office equipment	58,048.72
Bangladesh	Dhrupadi	Editorial, design, graphic services	32,415.80
Bangladesh	E Zone Interior & Security Solution	Public order and security services	49,803.02
Bangladesh	Environment & Infrastructure Manage	Building and maintenance services	312,899.00
Bangladesh	Environment & Infrastructure Manage	Management and admin services	37,036.00
Bangladesh	Evergreen Printing and Packaging	Published products	230,366.85
Bangladesh	Expressions Ltd	Editorial, design, graphic services	42,373.77
Bangladesh	Felix Controls Limited	Engineering and research services	46,249.44
Bangladesh	G4S Secure Solutions Bangladesh Pvt Ltd	Management and admin services	345,836.26
Bangladesh	G4S Secure Solutions Bangladesh Pvt Ltd	Public order and security services	141,701.49
Bangladesh	Global Technologies	Office equipment	35,055.82
Bangladesh	Grameenphone Limited	Engineering and research services	114,441.06
Bangladesh	Hema Enterprises	Building and maintenance services	174,988.04
Bangladesh	icddr,b	Management and admin services	105,054.04
Bangladesh	International Centre for Diarrhoeal	Management and admin services	36,220.00
Bangladesh	Jahan Enterprise	Apparel, luggage and personal care	129,006.43
Bangladesh	Laser Scan Ltd	Published products	126,309.87
Bangladesh	Link3 Technologies Ltd	Engineering and research services	39,809.87
Bangladesh	Maascom	Editorial, design, graphic services	69,882.75
Bangladesh	Megapower Engineering Ltd	Tools and general machinery	97,884.11
Bangladesh	Modern Graphics Stationery Supply	Musical instruments and arts and crafts	635,810.91
Bangladesh	mPower Social Enterprises Ltd	Management and admin services	98,350.00
<u> </u>	Multimedia Content and Communicatio	Ţ.	219,617.17
Bangladesh Bangladesh		Editorial, design, graphic services	
Bangladesh Bangladesh	Netcom Technologies Pvt Ltd NGO Forum for Public Health	Office equipment	59,163.50 88,098.02
Bangladesh Bangladesh		Management and admin services Office equipment	
Bangladesh Bangladesh	Partex Furniture Industries Ltd	Office equipment	153,434.55 42,865.35
Dangladesii	Pavel Polythine Industries	Apparel, luggage and personal care	42,000.35



Interglateshin	Location of supplier UNICEF continued	Supplier name	Category description	PO value (USD)
Benglacion		Privanka Printing & Publication's	Published products	172 706 24
Benglischen Service Interface Month of	-	, ,	·	
Bargischeth Sp. Tellerspiese Iul. Office equipment 17-207.06	•	•		
Berginderh Smart Forchologos (BO) LM If and communications equipment 1737906				
Bergistein Souragen Hoel Personal Color Personal	•	•		
Bargelacient	-			
Bardebole	0	•		
Barbadonic		·		
Barbasion	•		•	
Barbooks Systematic Marketing and Research Engineering and research services 5.00.04		· · · · · · · · · · · · · · · · · · ·	·	
Belans Belans Belans Belans Belans MPS Ised SC			•	
Behanis				
Bahatus		·		
Belgium				
Bedguin		•	•	
Belgium Bedoon Dickinson International Medical registrement 96,7384.00 Belgium Celebroto (DVIA) Tools and general machinery 61,122.45 Belgium Ceacuterin (DVIA) Tools and general machinery 61,122.45 Belgium Health Research for Action (HERA) Emplementing and research services 18,035.00 Belgium Health Research for Action (HERA) Engineering and research services 78,000.00 Belgium Incommental (Policy of Section 1997) 18,000.00 78,000.00 Belgium Incommental (Policy of Section 1997) 18,172.85 78,000.00 Belgium Michels Fabricken (NV) Medical expanent 19,150.35.00 78,000.00 Belgium Michels Spathway Medical expanent 10,150.55.01 78,000.00	-	·		
Belgium	•			
Begium	Belgium	Becton Dickinson International	Medical equipment	9,667,884.00
Beguin		Défense des enfants International	Management and admin services	92,410.50
Begigum Classcanthribune Biologicus SA Transportation, storage, mail services 14,74,40.00 Bolgium Health Research for Action (FERA) Engineening and research services 88,935,00 Briglium Hill & Knowton Ecitoral, design, registric services 78,600,30 Bergium MST Supply Scri. CV Medical equipment 92,025,51 Bergium Purna Pharmacunication Medical equipment 92,025,51 Bergium Refries BVBA Medical equipment 92,025,51 Bergium SCDALP, POLICY RESEARCH INSTITUTE Engineering and research services 20,931,61 Bergium SCOLAP, POLICY RESEARCH INSTITUTE Management and astimis services 49,911,00 Bergium Trans DELEGIUM Transmitted States 49,911,00 Bernin GENIN TELECOMS SERVICES SA COMPTE If and communications equipment 41,764,30 Bernin COYA DIMOSIO Medical equipment 41,774,50 Bernin COYA DIMOSIO Motor vehicles and price of the services 30,911,50 Bernin COYA DIMOSIO Motor vehicles and price of the services 30,913,50 <tr< td=""><td>Belgium</td><td>Geotechno BVBA</td><td>Tools and general machinery</td><td>61,142.45</td></tr<>	Belgium	Geotechno BVBA	Tools and general machinery	61,142.45
Belgium	Belgium	Glaxosmithkline Biologicals SA	Pharmaceuticals, contraceptives, vaccines	566,102,001.67
Belgium	Belgium	Glaxosmithkline Biologicals SA	Transportation, storage, mail services	16,477,440.00
Belgium	Belgium	Health Research for Action (HERA)	Engineering and research services	89,359.00
Belgium	Belgium	Hill & Knowlton	Editorial, design, graphic services	78,680.36
Belgium	Belgium	Innogenetics NV		84,177.85
Belgium	•	•		,
Belgium	ŭ			
Belgium	-	* * *		
Belgium	_		·	
Belgium	-			
Belgium	_			
Belize Benin BENN TELECOMS SERVICES SA COMPTE IT and communications equipment 4.1764.36 Benin CRAO Motors CONTINENTAL ENERGY ENGINEERING CE Benin CRAO Motors Benin ECOA BTP BENIN SARL Benin ECOA BTP BENIN SARL ESPOIC Construction Sarl Transportation, storage mail tervices ESPOIC Construction Sarl Transportation, storage mail services 4.5,564.33 Benin ETABLISSEMENT EERPRA Building and maintenance services 4.0,566.45 Benin ETABLISSEMENT EERPRA Building and maintenance services 4.0,566.45 Benin ETABLISSEMENT EERPRA Building and maintenance services 4.0,566.45 Benin ETS ENISE ETRACO Building and maintenance services 4.6,667.09 Benin ETS ENISE ETRACO Building and maintenance services 4.6,667.09 Benin ETS CEUR ETRACO Building and maintenance services 4.9,993.05 Benin ETS LEB BRASSAGE Building and maintenance services 4.9,993.05 Benin ETS CEB BRASSAGE Building and maintenance services 4.9,993.05 Benin ETS CEB Building and maintenance services 4.9,793.06 Benin ETS CEB Building and maintenance services 4.9,794.06 Benin ETS CEB Building and maintenance services 4.9,794.06 Benin ETS CEB Building and maintenance services 4.9,774.06 Benin ETS CEB Building	-		•	
Benin BENIN TELECONS SERVICES SA COMPTE T and communications equipment 4,764,38 Benin CAM Motors Motors Motors Motors wheles and parts 38,86,213,30 Benin CAM Motors Motors Motors Motors Motors Motors Motors Motors Motors Motors Motors Motors Motors Motors Mot	-			
Benin CFAO Motors Motor vehicles and parts (S28 2713.00 Benin CONTHENTAL ENERGY ENGINEERING CZE Medical equipment (145,796.70 Benin ECOA BTP BENIN SARI. Benin ESOA GTP BENIN SARI. ESOA GTP BENIN SARI. ESPOIT Construction Sarl Transportation, storage, mail services (5,383.85 Benin ETABLISSEMENT EERPBA Bullding and maintenance services (4,956.45 Benin ETABLISSEMENT EERPBA Bullding and maintenance services (4,956.45 Benin ETABLISSEMENT EERPBA Bullding and maintenance services (4,956.45 Benin ETS ENISE ETRACO Bullding and maintenance services (4,956.45 Benin ETS ENISE ETRACO Bullding and maintenance services (4,993.05 Benin ETS ELB BRASSAGE Bullding and maintenance services (4,993.05 Benin ETS LE BRASSAGE Bullding and maintenance services (4,993.05 Benin ETS LE BRASSAGE Bullding and maintenance services (4,993.05 Benin ETS CBB Bullding and maintenance services (4,976.42 Benin ETS CBB Bullding and maintenance services (4,976.42 Benin Imprimerie Gulerberg Published products (4,976.42 Benin Imprimerie Gulerberg Published products (4,976.42 Benin Imprimerie Gulerberg Published products (4,976.42 Benin Instruction (4,976.42 Benin In		•		
Benin CONTINENTAL ENFERCY ENGINEERING CZE Medical acquiment 145,798,70 Benin ELOAD ETB BERNIS SALT Biding and maintenance services 6,588,38 Benin ETABLISSEMENT EERPEA Building and maintenance services 40,596,45 Benin ETABLISSEMENT EERPEA Building and maintenance services 43,171,50 Benin ETS ENSE ETRACO Building and maintenance services 48,871,50 Benin ETS CRUSE ETRACO Building and maintenance services 49,993,00 Benin ETS CRUSE ETRACO Building and maintenance services 49,993,00 Benin ETS CRUSE ETRACO Building and maintenance services 49,993,00 Benin ETS CRUSE ETRACE Building and maintenance services 78,750,00 Benin ETS CRUSE ETRACE Building and maintenance services 49,993,00 Benin ETS CRUSE ETRACE Building and maintenance services 33,713,55 Benin ETS SALEM Building and maintenance services 33,713,55 Benin Inter-Con Public order and security services 183,890,17 Berin <				
Benin EQOA BTP BEINN SARL 589.838 Benin ESPORTO-CONSTUCTION Sarl 771.0508 Benin ETABLUSSEMENT EERPRA Building and maintenance services 40,589.43 Benin ETABLUSSEMENT EERPRA Building and maintenance services 43,171.55 Benin ETS ENISE ETRACO Building and maintenance services 43,171.55 Benin ETS CRUBE KARTON PUBLISHED AND AND AND AND AND AND AND AND AND AN			•	
Benin EABLISSEMENT ERPBA Building and maintenance services 40,988.45 Benin EABLISSEMENT ERPBA Building and maintenance services 40,988.45 Benin EABLISSEMENT ERPBA Building and maintenance services 48,171.55 Benin ETS ENSE ETRACO Building and maintenance services 48,171.55 Benin ETS ENSE ETRACO Building and maintenance services 48,171.55 Benin ES Groupe Kanfon Published products 79,156.83 Benin ETS GRB Building and maintenance services 49,930.65 Benin ETS GRB Building and maintenance services 78,750.06 Benin ETS SALEM Building and maintenance services 33,713.55 Benin Imprivation of the product				
Benin Etablissements Dohanava Transportation, storage, mail services 43,171.55 Benin Etablissements Dohanava Transportation, storage, mail services 48,171.55 Benin ETS ENISE ETRACO Building and maintenance services 48,867.08 Benin ETS Grupe Kanfon Published products 79,156.63 Benin ETS OBB Building and maintenance services 49,993.05 Benin ETS OBB Building and maintenance services 49,993.05 Benin ETS OBB Building and maintenance services 77,750.08 Benin ETS OBB Building and maintenance services 43,371.35 Benin ETS SALEM Building and maintenance services 33,713.55 Benin Imprimerie Gutenberg Published products 31,764.25 Benin Imprimerie Gutenberg Published products 31,764.25 Benin Inter-Con Publis order and security services 18,890.17 Benin JEAKS SARL Transportation, storage, mail services 36,417.84 Benin KONATEC GROUP SARL Musical inartenance services 36,417.84 Benin KONATEC GROUP SARL Musical instruments and tras and crafts 52,424.88 Benin KONATEC GROUP SARL Musical instruments and tras and crafts 52,424.88 Benin MATEC LITIMATEC LITI Building and maintenance services 66,165.30 Benin MATEC LITIMATEC LITI Building and maintenance services 66,165.30 Benin MATEC HOMATEC AND Building and maintenance services 33,376.73 Benin MATEC LITIMATEC LITIMATEC LITIMATEC LITIMATEC LITIMATEC LITIMATEC LITIMATEC LITIMATEC LITIMATEC MAINTENACOLONAL Macual instruments and arts and crafts 38,419.81 Benin Ste Lee Ben Berger Musical instruments and arts and crafts 84,683.07 Benin MATEC LITIMATEC LITIMATEC MAINTENACOLONAL Management and admin services 33,306.63.08 Benin Yessoufou Abiba Management and dufmin services 42,757.16 Bolivia (Plurinational State of) Confecciones Nova Confecciones Nova Published Management and admin services 44,683.07 Bolivia (Plurinational State of) Nicaso Davila Araz Published Management and admin services 44,683.07 Bolivia (Plurinational State of) Nicaso Davila Araz Published Management and admin services 44,583.24 Bolivia (Plurinational State of) Nicaso Davila Araz Published Management and admin services 44,	Benin	ECOA BTP BENIN SARL	Building and maintenance services	
Benin ETS ENSE ETRACO Billiding and maintenance services 48,887.09 Benin ETS EUSE ETRACO Billiding and maintenance services 79,156.63 Benin ETS LE BRASSAGE Billiding and maintenance services 79,156.63 Benin ETS OBB Billiding and maintenance services 78,750.08 Benin Britis OBB Billiding and maintenance services 33,713.55 Benin Imprimerie Gulenberg Published products vices 33,713.55 Benin Imprimerie Gulenberg Published products vices 33,713.55 Benin Imprimerie Gulenberg Published products vices 33,713.55 Benin Inter-Con Published products vices 1818,800.17 Benin JEAKS SARI Transportation, Sorrage, mail services 818,800.17 Benin La Roche Published products vices 38,767.32 Benin KONATEC GROUP SARL Missical instruments and arts and crafts 52,424.88 Benin La Roche Published products vices 38,767.32 Benin MATEC LTDMATEC LTD Billiding and maintenance services 61,815.03 Benin Ste Des Entregrisses Kognons & Fils Office equipment 38,419.81 Benin Ste Des Entregrisses Kognons & Fils Office equipment 38,419.81 Benin Ste Le Bon Berger Missical instruments and arts and crafts 18,463.46 Benin Yessorfou Abibia Management and arth services 48,419.81 Benin Yessorfou Abibia Management and arth services 48,419.81 Benin Yessorfou Abibia Management and arth services 48,630.07 Bolivia (Plurinational State of) COnfecciones Nova Apparel, luggage and personal care 48,683.07 Bolivia (Plurinational State of) CONSULTORA INTERNACIONAL Management and admin services 43,702.78 Bolivia (Plurinational State of) Nicason Devila Arthritism and Arthritism services 43,530.68 Bolivia (Plurinational State of) Nicason Devila Arthritism and Arthritism services 43,530.68 Bolivia (Plurinational State of) Nicason Devila Arthritism and Arthritism services 43,530.68 Bolivia (Plurinational State of) Nicason Devila Arthritism and A	Benin	Espoir Construction Sarl	Transportation, storage, mail services	35,959.93
Benin Ets Groupe Kanfon Published products 79,156,63 Benin Ets Groupe Kanfon Published products 79,156,63 Benin ETS LE BRASSAGE Building and maintenance services 49,930,56 Benin ETS OBB Building and maintenance services 77,750,08 Benin ETS OBB Building and maintenance services 77,750,08 Benin ETS OBB Building and maintenance services 77,750,08 Benin ETS OBB Musical instruments and arts and crafts 43,774,04 Benin ETS ALEM Building and maintenance services 33,713,55 Benin Inter-Coro Under Published products 13,716,32 Benin Inter-Coro Published products 13,716,32 Benin Inter-Coro Published products 13,716,32 Benin JAKS SARL Transportation, Storage, mail services 33,417,84 Benin JAKS SARL Transportation, Storage, mail services 33,417,84 Benin KONATEC GROUP SARL Musical instruments and arts and crafts 52,424,88 Benin La Roche Published products 33,715,75 Benin MATEC LTDMATEC LTD Building and maintenance services 66,165,30 Benin Storage, Benin	Benin	ETABLISSEMENT EERPBA	Building and maintenance services	40,596.45
Benin ETS LE BRASSAGE Building and maintenance services 49,980,50 Benin ETS LE BRASSAGE Building and maintenance services 78,750,08 Benin ETS OBB Muscal instruments and arts and crafts 45,379,40 Benin ETS OBB Muscal instruments and arts and crafts 45,379,40 Benin ETS OBB Muscal instruments and arts and crafts 45,379,40 Benin ETS SALEM Building and maintenance services 33,713,55 Benin Imprimerie Gutenberg Published products 31,764,22 Benin Imprimerie Gutenberg Published products 33,875,73 Benin KONATEC GROUP SARL Muscal instruments and arts and crafts 52,424,88 Benin KONATEC GROUP SARL Muscal instruments and arts and crafts 52,424,88 Benin Mart CL ITD/MATEC LTD Building and maintenance services 61,6165,30 Benin Mart CL ITD/MATEC LTD Building and maintenance services 61,6165,30 Benin Ste Des Entreprises Kognonsa & Flis Office equipment 39,419,81 Benin Ste Des Entreprises Kognonsa & Flis Office equipment 39,419,81 Benin Ste Des Entreprises Kognonsa & Flis Office equipment 39,419,81 Benin Ste Des Entreprises Kognonsa & Flis Office equipment 40,408,41 Benin Yessoufux Abiba Management and admin services 33,306,30 Benin Yessoufux Abiba Management and admin services 33,306,30 Benin Yessoufux Abiba Management and admin services 44,757,16 Bolivia (Plurinational State of) Conflecciones Nova Apparel, luggage and personal care 48,683,07 Bolivia (Plurinational State of) PulniAcifon Arze Published products 47,757,16 Bolivia (Plurinational State of) PulniAcifon Arze Published products 47,752,16 Bolivia (Plurinational State of) PulniAcifon Arze Published products 47,752,16 Bolivia (Plurinational State of) PulniAcifon Arze Published products 47,752,16 Bolivia (Plurinational State of) PulniAcifon Arze Published products 47,752,16 Bolivia (Plurinational State of) PulniAcifon Arze Published products 47,752,00 Bolivia (Plurinational State of) PulniAcifon Arze Publishe	Benin	Etablissements Dohanawa	Transportation, storage, mail services	43,171.55
Benin ETS OBB Belling and maintenance services 49,983.05 Benin ETS OBB Belling and maintenance services 78,750.08 Benin ETS OBB Musical instruments and arts and crafts 45,379.49 Benin ETS SALEM Building and maintenance services 33,713.55 Benin Imprimerie Gutenberg Published products 31,764.22 Benin Inter-Con Published products 31,878.01,764.22 Benin Inter-Con Published products 31,878.01,764.22 Benin KonATEC GROUP SARL Musical instruments and arts and crafts 25,424.88 Benin KONATEC GROUP SARL Musical instruments and arts and crafts 25,424.88 Benin KONATEC GROUP SARL Musical instruments and arts and crafts 32,424.88 Benin KONATEC GROUP SARL Building and maintenance services 66,165.30 Benin Step Entreprises Kognonsa & Fils Office equipment 38,457.73 Benin Step Entreprises Kognonsa & Fils Office equipment 38,457.40 Benin Step Entreprises Kognonsa & Fils Office equipment 38,453.46 Benin Yessoufou Abbia Management and adminis services 33,30.66.30 Bhutan Le Meriden Travel, food and lodging 40,886.14 Bolivia (Plurinational State of) Confecciones Niva Management and adminis services 42,757.16 Bolivia (Plurinational State of) FUNDACION ARU Management and admin services 43,430.99 Bolivia (Plurinational State of) FUNDACION ARU Management and admin services 54,330.86.30 Bolivia (Plurinational State of) RicevaterhouseCoopers S.R.L. Financial and admin services 54,330.86.30 Bolivia (Plurinational State of) RicevaterhouseCoopers S.R.L. Financial and admin services 59,433.90 Bolivia (Plurinational State of) RicevaterhouseCoopers S.R.L. Financial and insurance services 59,433.90 Bolivia (Plurinational State of) RicevaterhouseCoopers S.R.L. Financial and insurance services 59,433.90 Bolivia (Plurinational State of) RicevaterhouseCoopers S.R.L. Financial and insurance services 59,545.50 Bosnia and Herzegovina Communis Media DOO Travel, food and lodging 77,446.48 Bosnia and Herzegovina Godiner D.O.	Benin	ETS EN/SE ETRACO	Building and maintenance services	46,867.09
Benin ETS OBB Musical instruments and aris and crafts 45,379,408 Benin ETS OBB Musical instruments and aris and crafts 45,379,408 Benin ETS SALEM Bullding and maintenance services 33,713,55 Benin Imprimerie Gitenberg Published products 31,764,228 Benin Inter-Con Published products 33,875,73 Benin KonXTEC GROUP SARL Musical instruments and aris and crafts 22,424,88 Benin La Roche Published products 33,875,73 Benin Mart CL ITD/MATEC LTD Bullding and maintenance services 33,875,73 Benin Mart CL ITD/MATEC LTD Bullding and maintenance services 61,6165,30 Benin Ste Des Entreprises Kognonsa & Flis Office equipment 39,419,81 Benin Ste Des Entreprises Kognonsa & Flis Office equipment 39,419,81 Benin Ste Des Entreprises Kognonsa & Flis Office equipment 40,400,400,400,400,400,400,400,400,400,	Benin	Ets Groupe Kanfon	Published products	79,156.63
Benin ETS OBB Musical instruments and arts and crafts SalLM Bonin ETS SALEM Building and maintenance services 33,713-62 Benin Imprimerie Gutenberg Published products Inter-Con Published products Benin JEAKS SARL Benin JEAKS SARL Benin JEAKS SARL Benin La Roche Benin La Roche Benin La Roche Published products Benin MATEC LTD/MATEC LTD Building and maintenance services Benin MATEC LTD/MATEC LTD Building and maintenance services Benin Ste Des Enterprises Kognons & Fils Benin Ste Des Enterprises Kognons & Fils Benin Ste Le Bon Berger Musical instruments and arts and crafts Benin Yessoufou Abla Ben	Benin	ETS LE BRASSAGE	Building and maintenance services	49,993.05
Benin ETS SALEM Busical instruments and arts and crafts 45,379.49 Benin ETS SALEM Busical my and maintenance services 33,715.42 Benin Imprimerie Gutenberg Published products 31,764.22 Benin Inter-Con Public order and security services 183,890.17 Benin JEAKS SARL Transportation, storage, mail services 36,417.84 Benin La Roche Public order and security services 36,417.84 Benin La Roche Published products Miscal Instruments and arts and crafts 22,424 80 Benin La Roche Published products 93,875.73 Benin MATEC LTD/MATEC LTD Building and maintenance services 66,165.30 Benin MATEC LTD/MATEC LTD Building and maintenance services 66,165.30 Benin Ste Des Entreprises Kognons & Fils Office equipment 33,419.81 Benin Ste Le Bon Berger Musical instruments and arts and crafts 188,463.46 Benin Yessoufou Abiba Management and admin services 333,063.81 Butan Le Meridien Travel, food and lodging 40,884.14 Benin Yessoufou Abiba Management and admin services 42,757.16 Bolivia (Plurinational State of) Confecciones Nova Apparet, lugge and personal care 48,6830.81 Bolivia (Plurinational State of) CONSULTORIA INTERNACIONAL Management and admin services 42,757.16 Bolivia (Plurinational State of) FUNDACION ARU Management and admin services 64,20.09 Bolivia (Plurinational State of) PricewaterhouseCoopers S.R.L. Financial and insurance services 34,310.99 Bolivia (Plurinational State of) PricewaterhouseCoopers S.R.L. Financial and insurance services 49,583.26 Bolivia (Plurinational State of) Financial Agencia En Comun Engineering and research services 49,583.26 Bosinia and Herzegovina Communis Media DOO Travel, food and lodging 74,464.58 Bosinia and Herzegovina Godimero D.O. If and communications equipment 34,285.55 Bosinia and Herzegovina Godimero D.O. If and communications equipment 34,285.55 Bosinia and Herzegovina Prime Communications Doo Management and admin services 34,272.75 Bosinia and Herzegovina Prime Communications Doo Management and admin services 34,285.55 Bosinia and Herzegovina Prover Serv Pty Ltd Motor vehicles and parts 44,26	Benin	ETS OBB	Building and maintenance services	78,750.08
Benin ETS SALEM Building and maintenance services 33,713,55 Benin Imprimerie Gutenberg Published products 31,754,52 Benin Inter-Con Public order and security services 183,800,17 Benin JEAKS SARL Transportation, storage, mail services 36,417,94 Benin La Roche Published products 33,875,73 Benin La Roche Published products 33,875,73 Benin ATEC LTD/MATEC LTD Building an maintenance services 66,165,30 Benin Ste Des Entreprises Kognonsa & Fils Office equipment 38,419,81 Benin Ste Des Entreprises Kognonsa & Fils Office equipment 38,419,81 Benin Yessoufou Abiba Management and admis services 33,66,20 Benin Vessoufou Abiba Management and admis services 42,751,61 Bolivia (Plurinational State of) COnfecciones Nova Apparel, luggage and personal care 48,883,07 Bolivia (Plurinational State of) CONSUL TORIA INTERNACIONAL Management and admin services 42,757,16 Bolivia (Plurinational State of) <td>Benin</td> <td>ETS OBB</td> <td>Musical instruments and arts and crafts</td> <td>45,379.49</td>	Benin	ETS OBB	Musical instruments and arts and crafts	45,379.49
Benin Inprimerie Gutenberg Published products 13,1764 z.g. Benin Inter-Con Published products 138,800.17 Benin JEAKS SARL Transportation, storage, mail services 38,417.84 Benin KONATEC GROUP SARL Transportation, storage, mail services 38,417.84 Benin La Roche Published products 33,875.73 Benin La Roche Published products 33,875.73 Benin MATEC LTD/MATEC LTD Bulding and maintenance services 66,165.30 Benin Ste Des Entreprises Kognons & Fils Office equipment and admin services 33,366.30 Benin Ste Le Bon Berger Musical instruments and arts and crafts 188,449.81 Benin Yessoufou Abibia Management and admin services 333,066.30 Bhutan Le Mendien Travel, food and lodging 40,888.14 Benin Yessoufou Abibia Management and admin services 333,066.30 Bhutan Le Mendien Travel, food and lodging 40,888.14 Bolivia (Plurinational State of) Confecciones Nova Apparet, Juggage and personal care 48,883.07 Bolivia (Plurinational State of) FUNDACION ARU Management and admin services 42,757.16 Bolivia (Plurinational State of) FUNDACION ARU Management and admin services 43,730.98 Bolivia (Plurinational State of) PricewaterhouseCoopers S.R.L. Financial and insurance services 34,730.98 Bolivia (Plurinational State of) PricewaterhouseCoopers S.R.L. Financial and insurance services 43,430.98 Bolivia (Plurinational State of) PricewaterhouseCoopers S.R.L. Financial and insurance services 43,430.98 Bolivia (Plurinational State of) Financial and insurance services 50,423.96 Bolivia (Plurinational State of) Financial and insurance services 43,430.93 Bolivia (Plurinational State of) Financial and insurance services 43,430.93 Bolivia (Plurinational State of) Financial and insurance services 43,430.93 Bolivia (Plurinational State of) Financial and insurance services 43,430.93 Bolivia (Plurinational State of) Financial Agencia En Comun Engineering and research services 43,635.55 Bosnia and Herzegovina Custom Concept D.O.O. Engineering and research services 43,636.55 Bosnia and Herzegovina Godimer D.O.O. Travel, food and lodging 47,446.45 Bosnia and Her	Benin	ETS SALEM	Building and maintenance services	
Benin Inter-Con Public order and security services 183,880,17 Benin JEAKS SARL Transportation, storage, mail services 36,417,84 Benin KONATEC GROUP SARL Musical instruments and arts and crafts 32,424,88 Benin La Roche Published products 33,875,73 Benin MTEC LTDMATEC LTD Bullding and maintenance services 66,165.30 Benin Ste Des Entreprises Kognonsa & Fils Office equipment 38,419.81 Benin Ste Des Entreprises Kognonsa & Fils Office equipment 38,419.81 Benin Yessoufou Abiba Management and admin services 333,066.30 Benin Yessoufou Abiba Management and admin services 333,066.30 Bolivia (Plurinational State of) CONSULTORIA INTERNACIONAL Management and admin services 42,757.16 Bolivia (Plurinational State of) Nicasio Davila Anze Published products 34,762.79 Bolivia (Plurinational State of) Nicasio Davila Anze Published products 34,762.79 Bolivia (Plurinational State of) SAKGR SRL BOLIVIA Management and admin services 45,43				
Benin JEAKS SARL Transportation, storage, mail services 36,417.84 Benin KONATEC GROUP SARL Musical instruments and arts and crafts 52,424.88 Benin La Roche Published products 33,875.73 Benin MATEC LTD/MATEC LTD Bullding and maintenance services 66,165.30 Benin Ste Des Entreprises Kognons & Fils Office dupment 48,419.81 Benin Ste Le Bon Berger Musical instruments and arts and crafts 18,843.46 Benin Yessouflou Abible Management and admin services 333,066.20 Brutan Le Meridien Travel, food and lodging 40,898.14 Bolivia (Plurinational State of) CONSULTORIA INTERNACIONAL Management and admin services 42,757.16 Bolivia (Plurinational State of) FUNDACION ARU Management and admin services 43,20.29 Bolivia (Plurinational State of) PricewaterhouseCoopers S.R.L. Financial and insurance services 43,310.99 Bolivia (Plurinational State of) SAXGR SRL BOLIVIA Management and admin services 43,310.99 Bolivia (Plurinational State of) SAXGR SRL BOLIVIA <t< td=""><td></td><td></td><td></td><td></td></t<>				
Benin KONATEC GROUP SARL Musical instruments and arts and crafts \$2,424.68 Benin La Roche Published products 33,875.73 Benin MATEC LTD/MATEC LTD Building and maintenance services 66,65.30 Benin Ste Des Entreprises Kognonsa & Fils Office equipment 38,419.81 Benin Ste Le Bon Berger Musical instruments and arts and crafts 18,483.46 Benin Yessoufou Abiba Management and admin services 33,066.30 Bhutan Le Meridien Travel, food and lodging 40,898.14 Bolivia (Plurinational State of) Confecciones Nova Apparel, luggage and personal care 48,683.07 Bolivia (Plurinational State of) CONSULTORIA INTERNACIONAL Management and admin services 42,757.16 Bolivia (Plurinational State of) PIUNDACION ARU Management and admin services 43,603.99 Bolivia (Plurinational State of) PricewaterhouseCoopers S.R.L. Financial and insurance services 43,101.99 Bolivia (Plurinational State of) PricewaterhouseCoopers S.R.L. Financial and insurance services 49,583.26 Bonia and Herzegovina <t< td=""><td></td><td></td><td>•</td><td></td></t<>			•	
Benin La Roche Published products 33,875,73 Benin MATEC LTD/MATEC LTD Bullding and maintenance services 66,165,30 Benin Ste Des Entreprises Kognonsa & Fils Office equipment 38,419,81 Benin Yessoufou Abliba Management and admin services 333,066,30 Butan Le Meridien Travel, food and lodging 40,898,14 Bolivia (Plurinational State of) Confecciones Nova Apparel, lugage and personal care 48,683,07 Bolivia (Plurinational State of) CONSULTORIA INTERNACIONAL Management and admin services 42,757,16 Bolivia (Plurinational State of) FUNDACION ARU Management and admin services 42,757,16 Bolivia (Plurinational State of) PricowaterhouseCoopers S.R.L. Financial and insurance services 43,300,98 Bolivia (Plurinational State of) PricowaterhouseCoopers S.R.L. Financial and insurance services 43,310,99 Bolivia (Plurinational State of) SAXCR SRI, BOLIVIA Management and admin services 40,472,79 Bolivia (Plurinational State of) Tics Empresarial Agencia En Comun Engineering and research services 49,583,26			, , ,	
Benin MATEC LTD/MATEC LTD Building and maintenance services 66,165,30 Benin Ste De Entreprises Kognonsa & Fils Office equipment 38,419,81 Benin Ste Le Bon Berger Musical instruments and arts and crafts 189,463,46 Benin Yessoufou Abiba Management and admin services 333,066,30 Bolivia (Plurinational State of) Confecciones Nova Apparel, luggage and personal care 48,883,07 Bolivia (Plurinational State of) FUNDACION ARU Management and admin services 42,757,16 Bolivia (Plurinational State of) FUNDACION ARU Management and admin services 64,320,98 Bolivia (Plurinational State of) PicawaterhouseCoopers S.R.L Finacial and insurance services 43,310,99 Bolivia (Plurinational State of) PricewaterhouseCoopers S.R.L Finacial and insurance services 43,470,279 Bolivia (Plurinational State of) SAXGR SRL BOLIVIA Management and admin services 43,470,299 Bolivia (Plurinational State of) SAXGR SRL BOLIVIA Management and admin services 49,583,26 Bolivia (Plurinational State of) SAXGR SRL BOLIVIA Management and admin services <				
Benin Ste Des Entreprises Kognonsa & Filis Office equipment 38,419,81 Benin Yessoufou Ablab Musical instruments and arts and crafts 1139,463,46 Benin Yessoufou Ablab Management and admin services 333,066,30 Brutan Le Meridlen Travel, food and lodging 40,888,40 Bolivia (Plurinational State of) Confecciones Nova Apparel, Juggage and personal care 48,683,07 Bolivia (Plurinational State of) FUNDACION ARU Management and admin services 42,757,16 Bolivia (Plurinational State of) Picable Andrea Published products 34,762,79 Bolivia (Plurinational State of) PricewaterhouseCoopers S.R.L. Financial and insurance services 34,310,99 Bolivia (Plurinational State of) PricewaterhouseCoopers S.R.L. Financial and insurance services 34,310,99 Bolivia (Plurinational State of) Trice Empresarial Agencia En Comun Engineering and research services 49,583,26 Bonia and Herzegovina Autoservis dijelovi Bl.d.o.o. Motor vehicles and parts 65,495,95 Bosnia and Herzegovina Custom Concept D.O.o. Engineering and research services 43,0			•	
Benin Ste Le Bon Berger Musical instruments and arts and crafts 189,463.46 Benin Yessoufou Abiba Management and admin services 333,066.30 Bhutan Le Meridien Travel, food and lodging 40,888.14 Bolivia (Plurinational State of) Con'SULTORIA INTERNACIONAL Management and admin services 42,757.16 Bolivia (Plurinational State of) FUNDACION ARU Management and admin services 64,320.88 Bolivia (Plurinational State of) Nicasio Davila Anze Published products 34,762.79 Bolivia (Plurinational State of) PricewaterhouseCoopers S.R.L. Financial and insurance services 34,310.99 Bolivia (Plurinational State of) PricewaterhouseCoopers S.R.L. Financial and insurance services 34,762.79 Bolivia (Plurinational State of) SAXGR SRL BOLIVIA Management and admin services 50,423.96 Bosnia and Herzegovina Communis Media DOO Travel, food and lodging 74,464.58 Bosnia and Herzegovina Godimero D.O.O Travel, food and lodging 74,464.58 Bosnia and Herzegovina Godimero D.O.O If and communications equipment 31,486.07 <t< td=""><td></td><td></td><td><u> </u></td><td></td></t<>			<u> </u>	
Benin Yessoufou Abiba Management and admin services 333,066,30 Brutan Le Meridien Travel, food and lodging 40,888,4 Bolivia (Plurinational State of) Confecciones Nova Apparel, luggage and personal care 48,683,07 Bolivia (Plurinational State of) CONSULTORIA INTERNACIONAL Management and admin services 42,757,16 Bolivia (Plurinational State of) Nicasio Davila Anze Published products 34,762,79 Bolivia (Plurinational State of) PricewaterhouseCoopers S.R.L. Financial and insurance services 34,310,99 Bolivia (Plurinational State of) PricewaterhouseCoopers S.R.L. Financial and insurance services 34,310,99 Bolivia (Plurinational State of) SAXGR SR.B. BOLIVIA Management and admin services 50,423,96 Bolivia (Plurinational State of) Tics Empresarial Agencia En Comun Engineering and research services 49,583,26 Bosnia and Herzegovina Communis Media DOO Motor vehicles and parts 65,495,95 Bosnia and Herzegovina Costom Concept D.O.O. Engineering and research services 43,054,55 Bosnia and Herzegovina Tosport DOO Management and admin s		, ,		
Bhutan Le Meridien Travel, food and lodging 40,888.14 Bolivia (Plurinational State of) COnfecciones Nova Apparel, luggage and personal care 48,683.07 Bolivia (Plurinational State of) CONSULTORIA INTERNACIONAL Management and admin services 42,757.16 Bolivia (Plurinational State of) FUNDACION ARU Management and admin services 64,320.98 Bolivia (Plurinational State of) PricewaterhouseCoopers S.R.L. Financial and insurance services 34,762.79 Bolivia (Plurinational State of) SAXGR SRL BOLIVIA Management and admin services 50,423.96 Bolivia (Plurinational State of) SAXGR SRL BOLIVIA Management and admin services 50,423.96 Bolivia (Plurinational State of) Tics Empresarial Agencia En Comun Engineering and research services 49,583.26 Bosnia and Herzegovina Autoservis i dijelovi BL d.o.o. Motor vehicles and parts 65,495.95 Bosnia and Herzegovina Custom Concept D.O.O. Engineering and research services 43,054.55 Bosnia and Herzegovina Prime Communications Doo Management and admin services 37,927.67 Bosnia and Herzegovina Topsport DOO				
Bolivia (Plurinational State of) Bosnia and Herzegovina Communis Media DOO Bosnia and Herzegovina Communis Media DOO Bosnia and Herzegovina Coustom Concept D.O.0 Bragineering and research services Bosnia and Herzegovina Coustom Concept D.O.0 Bragineering and research services Bosnia and Herzegovina Bosnia and Herzegovina Prime Communications Doo Bosnia and Herzegovina Power Serv Pty Ltd Motor vehicles and parts Boslowana Power Serv Pty Ltd Motor vehicles and parts Brazil Appco Group Brazil Brazil Bio Manguinhos Pharmaceuticals, contraceptives, vaccines Brazil Bio Manguinhos Pharmaceuticals, contraceptives, vaccines Brazil Brazil Brazil Brazil Embrase Servicos Gerais Ltda Building and maintenance services Brazil Brazil Bio Manguinhos Bio Manguinhos Bio Manguinhos Bio Manguinhos Bio Manguinhos Bio Manguinhos Bi			•	
Bolivia (Plurinational State of) CONSULTORIA INTERNACIONAL Management and admin services 42,757.16 Bolivia (Plurinational State of) FUNDACION ARU Management and admin services 64,320,98 Bolivia (Plurinational State of) Nicasio Davila Anze Published products 34,762.79 Bolivia (Plurinational State of) PricewaterhouseCoopers S.R.L. Financial and insurance services 34,310.99 Bolivia (Plurinational State of) SAXGR SRL BOLIVIA Management and admin services 34,310.99 Bolivia (Plurinational State of) Tics Empresarial Agencia En Comun Engineering and research services 49,858.26 Bosnia and Herzegovina Autoservis i dijelovi BL d.o.o. Motor vehicles and parts 65,495.95 Bosnia and Herzegovina Custom Concept D.O.O. Travel, food and lodging 74,446.45 Bosnia and Herzegovina Gustom Concept D.O.O. Engineering and research services 43,054.55 Bosnia and Herzegovina Prime Communications Doo Management and admin services 37,927.67 Bosnia and Herzegovina Power Serv Pty Ltd Motor vehicles and parts 33,590.70 Botswana Power Serv Pty Ltd Moto				
Bolivia (Plurinational State of) FUNDACION ARU Management and admin services 64,320,98 Bolivia (Plurinational State of) Nicasio Davila Anze Published products 34,762,79 Bolivia (Plurinational State of) PricewaterhouseCoopers S.R.L. Financial and insurance services 34,310,99 Bolivia (Plurinational State of) SAXGR SRL BOLIVIA Management and admin services 50,423,96 Bolivia (Plurinational State of) Tics Empresarial Agencia En Comun Engineering and research services 49,583,26 Bosnia and Herzegovina Custom Concept D.O.O. Motor vehicles and parts 65,495,95 Bosnia and Herzegovina Custom Concept D.O.O. Travel, food and lodging 74,464,58 Bosnia and Herzegovina Godimer D.O.O. Ti and communications equipment 31,486,07 Bosnia and Herzegovina Prime Communications Doo Management and admin services 37,927,67 Bosnia and Herzegovina Power Serv Pty Ltd Motor vehicles and parts 33,590,70 Botswana Power Serv Pty Ltd Motor vehicles and parts 34,283,55 Brazil Appco Group Brazil Management and admin services 1,425,272,16 </td <td>,</td> <td></td> <td></td> <td></td>	,			
Bolivia (Plurinational State of)Nicasio Davila AnzePublished products34,762.79Bolivia (Plurinational State of)PricewaterhouseCoopers S.R.L.Financial and insurance services34,310.99Bolivia (Plurinational State of)SAXGR SRL BOLIVIAManagement and admin services50,423.96Bolivia (Plurinational State of)Tics Empresarial Agencia En ComunEngineering and research services49,583.26Bosnia and HerzegovinaAutoservis i dijelovi BL d.o.o.Motor vehicles and parts65,495.95Bosnia and HerzegovinaCommunis Media DOOTravel, food and lodging74,464.58Bosnia and HerzegovinaGodimere D.O.O.Engineering and research services43,054.55Bosnia and HerzegovinaGodimere D.O.O.IT and communications equipment31,486.07Bosnia and HerzegovinaPrime Communications DooManagement and admin services37,927.67Bosnia and HerzegovinaTopsport DOOOffice equipment34,283.55BotswanaPower Serv Pty LtdMotor vehicles and parts33,590.70BotswanaPower Serv Pty LtdMotor vehicles and parts33,590.70BrazilAppco Group BrazilManagement and admin services1,425,272.15BrazilBin ManguinhosPharmaceuticals, contraceptives, vaccines34,974.14BrazilBy SIDE FACE TO FACE SERV ADMINISTRManagement and admin services37,725.24BrazilEmbrase Servicos Gerais LtdaBuilding and maintenance services37,725.24BrazilEmbrase Servicos Gerais LtdaBuilding and maint	Bolivia (Plurinational State of)	CONSULTORIA INTERNACIONAL	Management and admin services	42,757.16
Bolivia (Plurinational State of)PricewaterhouseCoopers S.R.L.Financial and insurance services34,310.99Bolivia (Plurinational State of)SAXGR SRL BOLIVIAManagement and admin services50,423.96Bolivia (Plurinational State of)Tics Empresarial Agencia En ComunEngineering and research services49,583.26Bosnia and HerzegovinaAutoservis i dijelovi BL d.o.o.Motor vehicles and parts65,495.95Bosnia and HerzegovinaCommunis Media DOOTravel, food and lodging74,464.58Bosnia and HerzegovinaCustom Concept D.O.O.Engineering and research services43,054.55Bosnia and HerzegovinaGodimero D.O.O.IT and communications equipment31,486.07Bosnia and HerzegovinaPrime Communications DooManagement and admin services37,927.67BostawanPower Serv Pty LtdMotor vehicles and parts33,590.70BotswanaPower Serv Pty LtdMotor vehicles and parts33,590.70BorazilAppco Group BrazilManagement and admin services1,425,272.16BrazilAppco Group BrazilManagement and admin services3,974.14BrazilBio ManguinhosPharmaceuticals, contraceptives, vaccines4,794,720.00BrazilBry SIDE FACE TO FACE SERV ADMINISTRManagement and admin services337,235.51BrazilEmbrase Servicos Gerais LtdaBuilding and maintenance services337,235.51BrazilEmst E Young Assessoria EmpresariaManagement and admin services41,952.72BrazilIndustria Grafica Brasileira Ltda <t< td=""><td>, ,</td><td></td><td>•</td><td></td></t<>	, ,		•	
Bolivia (Plurinational State of) SAXGR SRL BOLIVIA Management and admin services 50,423,96 Bolivia (Plurinational State of) Tics Empresarial Agencia En Comun Engineering and research services 49,583,26 Bosnia and Herzegovina Communis Media DOO Travel, food and lodging 74,464,58 Bosnia and Herzegovina Coustom Concept D.O.O. Engineering and research services 43,054,55 Bosnia and Herzegovina Codimerc D.O.O. IT and communications equipment 31,486,07 Bosnia and Herzegovina Prime Communications Doo Management and admin services 37,927,67 Bosnia and Herzegovina Prime Communications Doo Management and admin services 37,927,67 Bosnia and Herzegovina Prime Communications Doo Management and admin services 33,590,70 Botswana Power Serv Pty Ltd Motor vehicles and parts Botswana Power Serv Pty Ltd Motor vehicles and parts Appco Group Brazil Move Avaliacao e Estrategia D Socia Monagement and admin services 171,210,34 Brazil Brazil Move Avaliacao e Estrategia D Socia Monagement and admin services	` ,		·	
Bolivia (Plurinational State of)Tics Empresarial Agencia En ComunEngineering and research services49,583.26Bosnia and HerzegovinaAutoservis i dijelovi BL d.o.o.Motor vehicles and parts65,495.95Bosnia and HerzegovinaCommunis Media DOOTravel, food and lodging74,464.58Bosnia and HerzegovinaCustom Concept D.O.O.Engineering and research services43,054.55Bosnia and HerzegovinaGodimerc D.O.O.IT and communications equipment31,486.07Bosnia and HerzegovinaPrime Communications DooManagement and admin services37,927.67Bosnia and HerzegovinaTopsport DOOOffice equipment34,283.55BotswanaPower Serv Pty LtdMotor vehicles and parts33,590.70BotswanaPower Serv Pty LtdMotor vehicles and parts33,590.70BotswanaVivid InsightsEditorial, design, graphic services43,921.61BrazilAppco Group BrazilManagement and admin services34,974.14BrazilAppto Group BrazilBuilding and maintenance services34,974.14BrazilBio ManguinhosPharmaceuticals, contraceptives, vaccines47,94,720.00BrazilEmbrase Servicos Gerais LtdaBuilding and maintenance services32,762.46BrazilEmbrase Servicos Gerais LtdaBuilding and maintenance services32,762.46BrazilEstilo Telemarketing E Consultoria LtdaManagement and admin services807,117.84BrazilIndustria Grafica Brasileira LtdaPublished products30,749.19Brazil<	,	•		
Bosnia and HerzegovinaAutoservis i dijelovi BL d.o.o.Motor vehicles and parts65,495.95Bosnia and HerzegovinaCommunis Media DOOTravel, food and lodging74,464.58Bosnia and HerzegovinaCustom Concept D.O.O.Engineering and research services43,054.55Bosnia and HerzegovinaGodimerc D.O.O.IT and communications equipment31,486.07Bosnia and HerzegovinaPrime Communications DooManagement and admin services37,927.67Bosnia and HerzegovinaTopsport DOOOffice equipment34,283.55BotswanaPower Serv Pty LtdMotor vehicles and parts33,907.00BotswanaVivid InsightsEditorial, design, graphic services43,921.61BrazilAppco Group BrazilManagement and admin services1,425,272.15BrazilAtitude Terceirizacao e Servicos EiBuilding and maintenance services34,974.14BrazilBio ManguinhosPharmaceuticals, contraceptives, vaccines4,794.70.00BrazilBry SIDE FACE TO FACE SERV ADMINISTRManagement and admin services337,235.51BrazilEmbrase Servicos Gerais LtdaBuilding and maintenance services32,762.46BrazilEmst E Young Assessoria EmpresariaManagement and admin services41,952.72BrazilIlhaSoft Tecnologia da Informação LtdaManagement and admin services158,693.16BrazilIndustria Grafica Brasileira LtdaPublished products30,749.19BrazilMoye Ayaliacao e Estrategia D SociaManagement and admin services117,1210.34 <td>Bolivia (Plurinational State of)</td> <td>SAXGR SRL BOLIVIA</td> <td>Management and admin services</td> <td>50,423.96</td>	Bolivia (Plurinational State of)	SAXGR SRL BOLIVIA	Management and admin services	50,423.96
Bosnia and HerzegovinaCommunis Media DOOTravel, food and lodging74,464.58Bosnia and HerzegovinaCustom Concept D.O.O.Engineering and research services43,054.55Bosnia and HerzegovinaGodimerc D.O.O.IT and communications equipment31,486.07Bosnia and HerzegovinaPrime Communications DooManagement and admin services37,927.67Bosnia and HerzegovinaTopsport DOOOffice equipment34,283.55BotswanaPower Serv Pty LtdMotor vehicles and parts33,590.70BotswanaVivid InsightsEditorial, design, graphic services43,921.61BrazilAppco Group BrazilManagement and admin services1,425,272.15BrazilAlttude Terceirizacao e Servicos EiBuilding and maintenance services34,794.14BrazilBio ManguinhosPharmaceuticals, contraceptives, vaccines4,794,720.00BrazilBy SIDE FACE TO FACE SERV ADMINISTRManagement and admin services337,235.51BrazilEmbrase Servicos Gerais LtdaBuilding and maintenance services32,762.46BrazilEmst E Young Assessoria EmpresariaManagement and admin services47,952.72BrazilEstilo Telemarketing E Consultoria LtdaManagement and admin services807,117.84BrazilIndustria Grafica Brasileira LtdaPublished products30,749.19BrazilLatin Sports SATravel, food and lodging85,866.47BrazilMcgarrybowen Brasil Comunicacoes SAManagement and admin services171,210.34BrazilMcgarryb	Bolivia (Plurinational State of)	Tics Empresarial Agencia En Comun	Engineering and research services	49,583.26
Bosnia and HerzegovinaCustom Concept D.O.O.Engineering and research services43,054.55Bosnia and HerzegovinaGodimerc D.O.O.IT and communications equipment31,486.07Bosnia and HerzegovinaPrime Communications DooManagement and admin services37,927.67Bosnia and HerzegovinaTopsport DOOOffice equipment34,283.55BotswanaPower Serv Pty LtdMotor vehicles and parts33,590.70BotswanaVivid InsightsEditorial, design, graphic services43,921.61BrazilAppco Group BrazilManagement and admin services1,425,272.15BrazilAtitude Terceirizacao e Servicos EiBuilding and maintenance services34,974.14BrazilBio ManguinhosPharmaceuticals, contraceptives, vaccines47,94,720.00BrazilBy SIDE FACE TO FACE SERV ADMINISTRManagement and admin services337,235.51BrazilEmbrase Servicos Gerais LtdaBuilding and maintenance services32,762.46BrazilErnst E Young Assessoria EmpresariaManagement and admin services41,952.72BrazilEstilo Telemarketing E Consultoria LtdaManagement and admin services807,117.84BrazilIlhaSoft Tecnologia da Informação LtdaEngineering and research services158,693.16BrazilIndustria Grafica Brasileira LtdaPublished products30,749.19BrazilLatin Sports SATravel, food and lodging85,866.47BrazilMoye Ayaliacao e Estrategia D SociaManagement and admin services113,098.43Brazil </td <td>Bosnia and Herzegovina</td> <td>Autoservis i dijelovi BL d.o.o.</td> <td>Motor vehicles and parts</td> <td>65,495.95</td>	Bosnia and Herzegovina	Autoservis i dijelovi BL d.o.o.	Motor vehicles and parts	65,495.95
Bosnia and HerzegovinaCustom Concept D.O.O.Engineering and research services43,054.55Bosnia and HerzegovinaGodimerc D.O.O.IT and communications equipment31,486.07Bosnia and HerzegovinaPrime Communications DooManagement and admin services37,927.67Bosnia and HerzegovinaTopsport DOOOffice equipment34,283.55BotswanaPower Serv Pty LtdMotor vehicles and parts33,590.70BotswanaVivid InsightsEditorial, design, graphic services43,921.61BrazilAppco Group BrazilManagement and admin services1,425,272.15BrazilAtitude Terceirizacao e Servicos EiBuilding and maintenance services34,974.14BrazilBio ManguinhosPharmaceuticals, contraceptives, vaccines4,794,720.00BrazilBy SIDE FACE TO FACE SERV ADMINISTRManagement and admin services337,235.51BrazilEmbrase Servicos Gerais LtdaBuilding and maintenance services32,762.46BrazilErnst E Young Assessoria EmpresariaManagement and admin services41,952.72BrazilEstilo Telemarketing E Consultoria LtdaManagement and admin services807,117.84BrazilIndustria Grafica Brasileira LtdaPublished products30,749.19BrazilLatin Sports SATravel, food and lodging85,866.47BrazilMcgarrybowen Brasil Comunicacoes SAManagement and admin services143,098.43BrazilMove Avaliacao e Estrategia D SociaManagement and admin services42,714.60	_	Communis Media DOO	Travel, food and lodging	
Bosnia and HerzegovinaGodimerc D.O.O.IT and communications equipment31,486.07Bosnia and HerzegovinaPrime Communications DooManagement and admin services37,927.67Bosnia and HerzegovinaTopsport DOOOffice equipment34,283.55BotswanaPower Serv Pty LtdMotor vehicles and parts33,590.70BotswanaVivid InsightsEditorial, design, graphic services43,921.61BrazilAppco Group BrazilManagement and admin services1,425,272.15BrazilAtitude Terceirizacao e Servicos EiBuilding and maintenance services34,974.14BrazilBio ManguinhosPharmaceuticals, contraceptives, vaccines4,794,720.00BrazilBy SIDE FACE TO FACE SERV ADMINISTRManagement and admin services37,235.51BrazilEmbrase Servicos Gerais LtdaBuilding and maintenance services32,762.46BrazilErnst E Young Assessoria EmpresariaManagement and admin services41,952.72BrazilEstilo Telemarketing E Consultoria LtdaManagement and admin services807,117.84BrazilIlhaSoft Tecnologia da Informação LtdaEngineering and research services158,693.16BrazilIndustria Grafica Brasileira LtdaPublished products30,749.19BrazilLatin Sports SATravel, food and lodging85,866.47BrazilMidia 123 Servicos De Publicidade Via Internet LtdaManagement and admin services143,098.43BrazilMoye Avaliacao e Estrategia D SociaManagement and admin services171,210.34 <td>•</td> <td>Custom Concept D.O.O.</td> <td></td> <td>43,054.55</td>	•	Custom Concept D.O.O.		43,054.55
Bosnia and HerzegovinaPrime Communications DooManagement and admin services37,927.67Bosnia and HerzegovinaTopsport DOOOffice equipment34,283.55BotswanaPower Serv Pty LtdMotor vehicles and parts33,590.70BotswanaVivid InsightsEditorial, design, graphic services43,921.61BrazilAppco Group BrazilManagement and admin services1,425,272.15BrazilAtitude Terceirizacao e Servicos EiBuilding and maintenance services34,974.14BrazilBio ManguinhosPharmaceuticals, contraceptives, vaccines4,794,720.00BrazilBY SIDE FACE TO FACE SERV ADMINISTRManagement and admin services337,235.51BrazilEmbrase Servicos Gerais LtdaBuilding and maintenance services32,762.46BrazilEmst E Young Assessoria EmpresariaManagement and admin services41,952.72BrazilEstilo Telemarketing E Consultoria LtdaManagement and admin services807,117.84BrazilIlhaSoft Tecnologia da Informação LtdaEngineering and research services158,693.16BrazilIndustria Grafica Brasileira LtdaPublished products30,749.19BrazilLatin Sports SATravel, food and lodging85,866.47BrazilLatin Sports SATravel, food and lodging85,866.47BrazilMidia 123 Servicos De Publicidade Via Internet LtdaManagement and admin services143,098.43BrazilMove Avaliacao e Estrategia D SociaManagement and admin services171,210.34	ū	·		
Bosnia and HerzegovinaTopsport DOOOffice equipment34,283.55BotswanaPower Serv Pty LtdMotor vehicles and parts33,590.70BotswanaVivid InsightsEditorial, design, graphic services43,921.61BrazilAppco Group BrazilManagement and admin services1,425,272.15BrazilAttitude Terceirizacao e Servicos EiBuilding and maintenance services34,974.14BrazilBio ManguinhosPharmaceuticals, contraceptives, vaccines4,794,720.00BrazilBY SIDE FACE TO FACE SERV ADMINISTRManagement and admin services337,235.51BrazilEmbrase Servicos Gerais LtdaBuilding and maintenance services32,762.46BrazilErnst E Young Assessoria EmpresariaManagement and admin services41,952.72BrazilEstilo Telemarketing E Consultoria LtdaManagement and admin services807,117.84BrazilIlhaSoft Tecnologia da Informação LtdaEngineering and research services158,693.16BrazilIndustria Grafica Brasilleira LtdaPublished products30,749.19BrazilLatin Sports SATravel, food and lodging85,866.47BrazilMegarrybowen Brasil Comunicacoes SAManagement and admin services143,098.43BrazilMidia 123 Servicos De Publicidade Via Internet LtdaManagement and admin services171,210.34BrazilMove Avaliacao e Estrategia D SociaManagement and admin services42,714.60	ū			
BotswanaPower Serv Pty LtdMotor vehicles and parts33,590.70BotswanaVivid InsightsEditorial, design, graphic services43,921.61BrazilAppco Group BrazilManagement and admin services1,425,272.15BrazilAtitude Terceirizacao e Servicos EiBuilding and maintenance services34,974.14BrazilBio ManguinhosPharmaceuticals, contraceptives, vaccines4,794,720.00BrazilBY SIDE FACE TO FACE SERV ADMINISTRManagement and admin services337,235.51BrazilEmbrase Servicos Gerais LtdaBuilding and maintenance services32,762.46BrazilEmst E Young Assessoria EmpresariaManagement and admin services41,952.72BrazilEstilo Telemarketing E Consultoria LtdaManagement and admin services807,117.84BrazilIlhaSoft Tecnologia da Informação LtdaEngineering and research services158,693.16BrazilIndustria Grafica Brasileira LtdaPublished products30,749.19BrazilLatin Sports SATravel, food and lodging85,866.47BrazilMegarrybowen Brasil Comunicacoes SAManagement and admin services143,098.43BrazilMidia 123 Servicos De Publicidade Via Internet LtdaManagement and admin services171,210.34BrazilMove Avaliacao e Estrategia D SociaManagement and admin services42,714.60	_			
BotswanaVivid InsightsEditorial, design, graphic services43,921.61BrazilAppco Group BrazilManagement and admin services1,425,272.15BrazilAttude Terceirizacao e Servicos EiBuilding and maintenance services34,974.14BrazilBio ManguinhosPharmaceuticals, contraceptives, vaccines4,794,720.00BrazilBy SIDE FACE TO FACE SERV ADMINISTRManagement and admin services337,235.51BrazilEmbrase Servicos Gerais LtdaBuilding and maintenance services32,762.46BrazilErnst E Young Assessoria EmpresariaManagement and admin services41,952.72BrazilEstilo Telemarketing E Consultoria LtdaManagement and admin services807,117.84BrazilIlhaSoft Tecnologia da Informação LtdaEngineering and research services158,693.16BrazilIndustria Grafica Brasileira LtdaPublished products30,749.19BrazilIndustria Grafica Brasileira LtdaPublished products30,749.19BrazilMegarrybowen Brasil Comunicacoes SAManagement and admin services143,098.43BrazilMidia 123 Servicos De Publicidade Via Internet LtdaManagement and admin services171,210.34BrazilMove Avaliacao e Estrategia D SociaManagement and admin services42,714.60	-			
BrazilAppco Group BrazilManagement and admin services1,425,272.15BrazilAtitude Terceirizacao e Servicos EiBuilding and maintenance services34,974.14BrazilBio ManguinhosPharmaceuticals, contraceptives, vaccines4,794,720.00BrazilBy SIDE FACE TO FACE SERV ADMINISTRManagement and admin services337,235.51BrazilEmbrase Servicos Gerais LtdaBuilding and maintenance services32,762.46BrazilEmst E Young Assessoria EmpresariaManagement and admin services41,952.72BrazilEstilo Telemarketing E Consultoria LtdaManagement and admin services807,117.84BrazilIlhaSoft Tecnologia da Informação LtdaEngineering and research services158,693.16BrazilIndustria Grafica Brasileira LtdaPublished products30,749.19BrazilIndustria Grafica Brasileira LtdaPublished products30,749.19BrazilLatin Sports SATravel, food and lodging85,866.47BrazilMogarrybowen Brasil Comunicacoes SAManagement and admin services143,098.43BrazilMidia 123 Servicos De Publicidade Via Internet LtdaManagement and admin services171,210.34BrazilMove Avaliacao e Estrategia D SociaManagement and admin services42,714.60		•	•	
BrazilAtitude Terceirizacao e Servicos EiBuilding and maintenance services34,974.14BrazilBio ManguinhosPharmaceuticals, contraceptives, vaccines4,794,720.00BrazilBY SIDE FACE TO FACE SERV ADMINISTRManagement and admin services337,235.51BrazilEmbrase Servicos Gerais LtdaBuilding and maintenance services32,762.46BrazilEmst E Young Assessoria EmpresariaManagement and admin services41,952.72BrazilEstilo Telemarketing E Consultoria LtdaManagement and admin services807,117.84BrazilIlhaSoft Tecnologia da Informação LtdaEngineering and research services158,693.16BrazilIndustria Grafica Brasileira LtdaPublished products30,749.19BrazilLatin Sports SATravel, food and lodging85,866.47BrazilMogarrybowen Brasil Comunicacoes SAManagement and admin services143,098.43BrazilMidia 123 Servicos De Publicidade Via Internet LtdaManagement and admin services171,210.34BrazilMove Avaliacao e Estrategia D SociaManagement and admin services42,714.60		•		
BrazilBio ManguinhosPharmaceuticals, contraceptives, vaccines4,794,720.00BrazilBY SIDE FACE TO FACE SERV ADMINISTRManagement and admin services337,235.51BrazilEmbrase Servicos Gerais LtdaBuilding and maintenance services32,762.46BrazilEmst E Young Assessoria EmpresariaManagement and admin services41,952.72BrazilEstilo Telemarketing E Consultoria LtdaManagement and admin services807,117.84BrazilIlhaSoft Tecnologia da Informação LtdaEngineering and research services158,693.16BrazilIndustria Grafica Brasileira LtdaPublished products30,749.19BrazilLatin Sports SATravel, food and lodging85,866.47BrazilMcgarrybowen Brasil Comunicacoes SAManagement and admin services143,098.43BrazilMidia 123 Servicos De Publicidade Via Internet LtdaManagement and admin services171,210.34BrazilMove Avaliacao e Estrategia D SociaManagement and admin services42,714.60			<u> </u>	
BrazilBY SIDE FACE TO FACE SERV ADMINISTRManagement and admin services337,235.51BrazilEmbrase Servicos Gerais LtdaBuilding and maintenance services32,762.46BrazilErnst E Young Assessoria EmpresariaManagement and admin services41,952.72BrazilEstilo Telemarketing E Consultoria LtdaManagement and admin services807,117.84BrazilIlhaSoft Tecnologia da Informação LtdaEngineering and research services158,693.16BrazilIndustria Grafica Brasileira LtdaPublished products30,749.19BrazilLatin Sports SATravel, food and lodging85,866.47BrazilMogarrybowen Brasil Comunicacoes SAManagement and admin services143,098.43BrazilMidia 123 Servicos De Publicidade Via Internet LtdaManagement and admin services171,210.34BrazilMove Avaliacao e Estrategia D SociaManagement and admin services42,714.60			=	
BrazilEmbrase Servicos Gerais LtdaBuilding and maintenance services32,762.46BrazilErnst E Young Assessoria EmpresariaManagement and admin services41,952.72BrazilEstilo Telemarketing E Consultoria LtdaManagement and admin services807,117.84BrazilIlhaSoft Tecnologia da Informação LtdaEngineering and research services158,693.16BrazilIndustria Grafica Brasileira LtdaPublished products30,749.19BrazilLatin Sports SATravel, food and lodging85,866.47BrazilMegarrybowen Brasil Comunicacoes SAManagement and admin services143,098.43BrazilMidia 123 Servicos De Publicidade Via Internet LtdaManagement and admin services171,210.34BrazilMove Avaliacao e Estrategia D SociaManagement and admin services42,714.60				
BrazilErnst E Young Assessoria EmpresariaManagement and admin services41,952.72BrazilEstilo Telemarketing E Consultoria LtdaManagement and admin services807,117.84BrazilIlhaSoft Tecnologia da Informação LtdaEngineering and research services158,693.16BrazilIndustria Grafica Brasileira LtdaPublished products30,749.19BrazilLatin Sports SATravel, food and lodging85,866.47BrazilMegarrybowen Brasil Comunicacoes SAManagement and admin services143,098.43BrazilMidia 123 Servicos De Publicidade Via Internet LtdaManagement and admin services171,210.34BrazilMove Avaliacao e Estrategia D SociaManagement and admin services42,714.60			-	
BrazilEstilo Telemarketing E Consultoria LtdaManagement and admin services807,117.84BrazilIlhaSoft Tecnologia da Informação LtdaEngineering and research services158,693.16BrazilIndustria Grafica Brasileira LtdaPublished products30,749.19BrazilLatin Sports SATravel, food and lodging85,866.47BrazilMcgarrybowen Brasil Comunicacoes SAManagement and admin services143,098.43BrazilMidia 123 Servicos De Publicidade Via Internet LtdaManagement and admin services171,210.34BrazilMove Avaliacao e Estrategia D SociaManagement and admin services42,714.60				
BrazilIlhaSoft Tecnologia da Informação LtdaEngineering and research services155,693.16BrazilIndustria Grafica Brasileira LtdaPublished products30,749.19BrazilLatin Sports SATravel, food and lodging85,866.47BrazilMcgarrybowen Brasil Comunicacoes SAManagement and admin services143,098.43BrazilMidia 123 Servicos De Publicidade Via Internet LtdaManagement and admin services171,210.34BrazilMove Avaliacao e Estrategia D SociaManagement and admin services42,714.60		- '	-	
BrazilIndustria Grafica Brasileira LtdaPublished products30,749.19BrazilLatin Sports SATravel, food and lodging85,866.47BrazilMcgarrybowen Brasil Comunicacoes SAManagement and admin services143,098.43BrazilMidia 123 Servicos De Publicidade Via Internet LtdaManagement and admin services171,210.34BrazilMove Avaliacao e Estrategia D SociaManagement and admin services42,714.60		Ţ.	<u> </u>	
BrazilLatin Sports SATravel, food and lodging85,866.47BrazilMcgarrybowen Brasil Comunicacoes SAManagement and admin services143,098.43BrazilMidia 123 Servicos De Publicidade Via Internet LtdaManagement and admin services171,210.34BrazilMove Avaliacao e Estrategia D SociaManagement and admin services42,714.60	Brazil	IlhaSoft Tecnologia da Informação Ltda	Engineering and research services	158,693.16
BrazilMcgarrybowen Brasil Comunicacoes SAManagement and admin services143,098.43BrazilMidia 123 Servicos De Publicidade Via Internet LtdaManagement and admin services171,210.34BrazilMove Avaliacao e Estrategia D SociaManagement and admin services42,714.60	Brazil	Industria Grafica Brasileira Ltda	Published products	30,749.19
BrazilMcgarrybowen Brasil Comunicacoes SAManagement and admin services143,098.43BrazilMidia 123 Servicos De Publicidade Via Internet LtdaManagement and admin services171,210.34BrazilMove Avaliacao e Estrategia D SociaManagement and admin services42,714.60	Brazil	Latin Sports SA	Travel, food and lodging	85,866.47
Brazil Midia 123 Servicos De Publicidade Via Internet Ltda Management and admin services 171,210.34 Brazil Move Avaliacao e Estrategia D Socia Management and admin services 42,714.60		•		
Brazil Move Avaliacao e Estrategia D Socia Management and admin services 42,714.60				
· · · · · · · · · · · · · · · · · · ·			-	
Building and maintenance services 30 000 92	Brazil	Progresso Assessoria Conservação Patrimonial	Building and maintenance services	30,000.92



Location of supplier UNICEF continued	Supplier name	Category description	PO value (USD)
Brazil	RR CLIMATIZACAO LTDA ME	Office equipment	67,086.49
Brazil	Social Figures do Brasil Tecnologia	Engineering and research services	45,397.23
Brazil	SOLLO BRASIL SERVICOS DE CALL CENTE	Management and admin services	76,475.99
Brazil	Telefonica Brasil S A	Engineering and research services	55,218.60
Brazil	Udof Consultoria Educacional do Brasil Ltda	Management and admin services	86,153.39
Brazil		-	
	Visao Administracao e Construcao Lt CNPJ: 01.708.458/ Auto France 3000	•	45,381.28
Bulgaria		Motor vehicles and parts	40,719.38
Bulgaria	Harbour Island Records Eood	Editorial, design, graphic services	35,200.69
Bulgaria	New Age Design EOOD	Editorial, design, graphic services	47,489.92
Bulgaria	Nice An Ltd.	Editorial, design, graphic services	37,323.70
Bulgaria	Premier Tours Ltd.	Travel, food and lodging	44,346.73
Bulgaria	Social Activities and	Management and admin services	49,288.76
Bulgaria	Ucha.se OOD	Management and admin services	38,921.68
Burkina Faso	AC3E (Agence Conseil pour l'Equipem	Building and maintenance services	89,237.84
Burkina Faso	AMD	Engineering and research services	63,778.45
Burkina Faso	AMD	Management and admin services	43,632.01
Burkina Faso	Arc En Ciel Sarl	Musical instruments and arts and crafts	45,121.92
Burkina Faso	Atelier De Soudure Wend Panga	Office equipment	33,846.02
Burkina Faso	AUREC Afrique-BF	Financial and insurance services	36,447.79
Burkina Faso	Cabinet A.C.I.D SA	Engineering and research services	36,132.77
Burkina Faso	Cadis-Burkina Sarl	Building and maintenance services	238,620.74
Burkina Faso	CAMEG	Pharmaceuticals, contraceptives, vaccines	703,181.51
Burkina Faso	Centre D'Etudes, De Recherches Et	Engineering and research services	94,271.93
Burkina Faso	CENTRE D'INFORMATION, DE FORMATION	Engineering and research services	38,396.25
Burkina Faso	E.G.C.P. (Entreprise Générale de	Building and maintenance services	152,401.25
Burkina Faso	EGCE SARL	Building and maintenance services	359,207.59
Burkina Faso	EKD BURKINA	IT and communications equipment	42,179.32
Burkina Faso	ENG ENTREPRISE NOUVELLE	Building and maintenance services	258,704.36
Burkina Faso	Entreprise De Construction (ECEE)	Building and maintenance services	164,568.41
Burkina Faso	Entreprise De Construction G&F	Building and maintenance services	322,633.77
Burkina Faso	Entreprise De Gardiennage	Public order and security services	154,942.73
Burkina Faso	Entreprise EGCE	Building and maintenance services	42,428.63
Burkina Faso	Ets Pafadnam Saidou	Motor vehicles and parts	40,127.21
Burkina Faso	FGZ Trading	Published products	268,038.89
Burkina Faso	FORBAT Afrique	Building and maintenance services	70,723.63
Burkina Faso	GETIA INTERNATIONAL SARL	Building and maintenance services	72,334.95
	Gib/Caci-B	-	31,377.68
Burkina Faso		Published products	
Burkina Faso	Graphi Imprim	Published products	54,608.16
Burkina Faso	GROUPE VELEGDA Sarl	Tools and general machinery	43,894.36
Burkina Faso	Hydrass Burkina	Building and maintenance services	540,856.13
Burkina Faso	Imprimerie Arts Graphiques SARL	Published products	86,997.06
Burkina Faso	Initiatives Conseil International	Management and admin services	44,999.20
Burkina Faso	Innofaso SA	Medical equipment	3,198,705.14
Burkina Faso	ISSP Projet de recherche	Engineering and research services	71,995.48
Burkina Faso	KANEF BURKINA	Motor vehicles and parts	36,440.78
Burkina Faso	Karal International	Building and maintenance services	245,443.89
Burkina Faso	Malibur Trading	Musical instruments and arts and crafts	34,281.50
Burkina Faso	Programme des Nations Unies pour le Développement	Management and admin services	338,247.40
Burkina Faso	PROJET PRODUCTION SOLAIRE	Building and maintenance services	69,706.10
Burkina Faso	Ripama Boureima	Management and admin services	30,075.14
Burkina Faso	SAAT SA	Building and maintenance services	91,717.89
Burkina Faso	Societe Bagagnan Et Fils	Musical instruments and arts and crafts	30,010.08
Burkina Faso	Societe Bagagnan Et Fils	Tools and general machinery	48,604.44
Burkina Faso	Société National de Transit du Burkina	Transportation, storage, mail services	97,549.05
Burkina Faso	Société Sporpub International	Editorial, design, graphic services	40,462.90
Burkina Faso	Sogli Pangueba Mohamed	Management and admin services	136,975.93
Burkina Faso	Speedtech Energy Burkina Faso SA	Structures, construction components	176,785.65
Burkina Faso	TEMBALK Sarl	Building and maintenance services	86,968.91
Burkina Faso	Temfor	Building and maintenance services	516,385.65
Burkina Faso	TICANALYSE	Engineering and research services	89,220.28
Burkina Faso	Total Burkina	Fuels and lubricants etc.	38,942.85
Burkina Faso	VERGNET BURKINA	Building and maintenance services	366,859.17
Burkina Faso	VERGNET BURKINA VERGNET BURKINA	Engineering and research services	190,004.33
Burkina Faso	VERGNET BURKINA	Tools and general machinery	68,419.63
Burundi		•	398,304.19
	Bollore Africa Logistics Cbinet	Transportation, storage, mail services	
Burundi		Engineering and research services	46,980.93
Burundi	Coccesion Cocces	Building and maintenance services	55,493.56
Burundi	COCOGEL	Building and maintenance services	1,089,994.02
Burundi	COFOUMAT	Building and maintenance services	1,140,463.58
Burundi	DAC	Building and maintenance services	925,082.96
Burundi	DELTA CONSTRUCTION SA	Building and maintenance services	234,626.60
Burundi	ECI	Building and maintenance services	253,039.93
Burundi	Engen Petroleum Burundi	Fuels and lubricants etc.	42,434.98
Burundi	ESTRAGECHY	Building and maintenance services	1,079,093.05
Burundi	Ets Ndikumana Evariste	Office equipment	50,743.09
Burundi	General Trading Services	Office equipment	96,994.89
Burundi	Institut de Pedagogie Appliquee IPA	Management and admin services	121,919.96
Burundi	KOBIL BURUNDI	Fuels and lubricants etc.	79,901.68
Burundi	Maison Electro Xerographic Mex	Published products	117,433.37
Burundi	Niyizonkiza Ernest	Tools and general machinery	74,828.19
Burundi	PROGIMMO S.A	Building and maintenance services	518,614.00
Burundi	Savonor Sarl	Tools and general machinery	67,527.32
Burundi	Tramwex	Transportation, storage, mail services	41,999.85
Burundi	Tramwex	Travel, food and lodging	278,029.26
		. 3 3	3,222.20



Location of supplier UNICEF continued	Supplier name	Category description	PO value (USD)
Burundi	Utema Travhydro	Tools and general machinery	589,950.94
Cambodia	17 Triggers Consulting Asia Co.LTD	Editorial, design, graphic services	53,895.60
Cambodia	Angkor Research and Consulting Ltd	Engineering and research services	39,942.00
Cambodia	Beauty Video Production	Editorial, design, graphic services	58,539.80
Cambodia	Chatterbox Dating Mobile	Management and admin services	92,400.00
Cambodia	Emerging Markets Consulting	Engineering and research services	40,364.20
Cambodia	HANG MEAS VIDEO	Editorial, design, graphic services	56,155.94
Cambodia	Hcc Group Co., Ltd	Building and maintenance services	30,558.00
Cambodia	Human Development Research Cambodia	Editorial, design, graphic services	104,432.40
Cambodia	ICE	IT and communications equipment	109,551.50
Cambodia	Jesse Lee Orndorff Co, LTD	Editorial, design, graphic services	60,277.00
Cambodia	Khmer Solar Co Ltd	Tools and general machinery	107,514.36
Cambodia	Kimse Lee Services Co Ltd	Building and maintenance services	345,118.12
Cambodia	Media for Education and Development	Management and admin services	56,243.17
Cambodia	Mms Group Co. Ltd	Editorial, design, graphic services	48,600.00
Cambodia	Mpa International Ltd	Public order and security services	47,124.00
Cambodia	MSA Marketing Solutions Asia Ltd	Editorial, design, graphic services	67,577.51
Cambodia	NEEKA LIMITED	IT and communications equipment	56,901.00
Cambodia	Open Institute	Editorial, design, graphic services	57,211.00
Cambodia	Ptc Computer Co.Ltd	IT and communications equipment	70,326.00
Cambodia	SOKIMEX CO LTD	Fuels and lubricants etc.	50,987.96
Cameroon	AFC	Management and admin services	39,400.00
Cameroon	Afritec Ltd Ltd	Building and maintenance services	129,773.61
Cameroon	Afronet International Sarl	Building and maintenance services	68,373.67
Cameroon	Bekolo & Partners	Financial and insurance services	45,956.50
Cameroon	BUILDING & BUSINESS CO-OPERATION	Building and maintenance services	64,256.84
Cameroon	Cabinet OKALLA AHANDA and ASSOCIES	Financial and insurance services	94,601.87
Cameroon	Cami Toyota	Motor vehicles and parts	74,767.01
Cameroon	Centre d Etudes et de	Engineering and research services	85,683.57
Cameroon	Compagnie Equatoriale Des Travaux E	Musical instruments and arts and crafts	82,847.78
Cameroon	CONCEPT CAMEROUN	Published products	34,071.24
Cameroon	Dak Services	Public order and security services	240,962.04
Cameroon	Damco	Transportation, storage, mail services	64,705.22
Cameroon	Deca Infrasol Deca Construction Et Services	Building and maintenance services	125,740.64
Cameroon	DELOITTE and TOUCHE	Management and admin services	91,436.54
Cameroon	Dovv Distribution	Medical equipment	37,595.69
Cameroon	DT Construct SARL	Building and maintenance services	101,493.23
Cameroon	ETS ACHMEN CORPORATION	Building and maintenance services	32,406.52
Cameroon	Ets Ameyahu Njodzeven	Musical instruments and arts and crafts	105,190.88
Cameroon	Ets Ertpgc	Building and maintenance services	59,068.85
Cameroon	ETS Pacific Action	Musical instruments and arts and crafts	93,694.88
Cameroon	ETS Sanavaya	Building and maintenance services	282,381.78
Cameroon	ETS Studio Design Graphic	Published products	138,496.45
Cameroon	ETS YAWA VANDI JEAN	Building and maintenance services	31,704.66
Cameroon	GEOFOR S.A	Building and maintenance services	273,022.78
Cameroon	Gets	Office equipment	33,103.93
Cameroon	Group 4 Securicor	Public order and security services	43,611.51
Cameroon	Hotel Mont Febe	Travel, food and lodging	54,355.63
Cameroon	Hotel Sawa	Travel, food and lodging	72,384.33
Cameroon	Imprimerie Colorix	Published products	94,660.14
Cameroon	KPMG	Engineering and research services	45,136.89
Cameroon	Lara Voyages Sini Tige Dieudonne	Motor vehicles and parts	66,775.73
Cameroon	Lmt Group Axess Sa	Engineering and research services	73,996.09
Cameroon	Louis Dreyfus Commodities	Tools and general machinery	107,858.20
Cameroon	Maison Du Plastic	Tools and general machinery	341,407.61
Cameroon	MALO PICTURES	Editorial, design, graphic services	34,688.49
Cameroon	Mta	Motor vehicles and parts	181,401.91
Cameroon	Mta	Transportation, storage, mail services	382,301.72
Cameroon	REGAL SHOP	Building and maintenance services	47,485.80
Cameroon	S.C.I. Ponty	Management and admin services	34,316.11
Cameroon	Sequestre Scifr / Sucession Feu Kam Jacques	Management and admin services	70,043.53
Cameroon	Soc. Camerounaise De Raffi. Maya & Co Sa	Tools and general machinery	130,812.40
Cameroon	Societe Africaine De Fabrication De	Musical instruments and arts and crafts	92,908.18
Cameroon	Societe Cocic Sarl	Published products	37,470.33
Cameroon	Soft Manage Papers	Musical instruments and arts and crafts	72,646.52
Cameroon	Soft Manage Papers	Office equipment	43,883.80
Cameroon	Soil & Water Investigation SA	Building and maintenance services	209,256.21
Cameroon	Total	Fuels and lubricants etc.	74,596.51
Cameroon	Transimex SA	Transportation, storage, mail services	785,543.79
Cameroon	VIDECOM	Management and admin services	48,550.64
Canada	A111 Power of Conference Service	Travel, food and lodging	35,612.50
Canada	Capra International Inc	Management and admin services	184,706.00
Canada	•	-	
	CHU Sainte Justine as Marie Hatem R CONSOL GIVING Inc.	Engineering and research services Management and admin services	140,531.00 152,221.43
Canada		Management and admin services	
Canada	Deloitte LLP	Engineering and research services	95,580.00
Canada	Dundex	Engineering and research services	406,887.77
Canada	Dundex	Management and admin services	1,340,011.95
Canada	Ellicom	Management and admin services	315,702.14
Canada	Envirogard Products Ltd	Tools and general machinery	267,314.21
Canada	FRANAMA Consultant Corp	Management and admin services	89,000.00
Canada	Globescan Inc	Engineering and research services	72,397.00
Canada	Goss Gilroy Inc.	Engineering and research services	123,270.00
Canada	Green Communication Design	Editorial, design, graphic services	41,549.00
Canada	Intervax	Pharmaceuticals, contraceptives, vaccines	5,035,947.20



Location of supplier UNICEF continued	Supplier name	Category description	PO value (USD)
Canada	Iodine Global Network	Management and admin services	74,085.00
Canada	Le Groupe-conseil Baastel Itée	Management and admin services	184,275.00
Canada	Lowe Martin Company Inc	Editorial, design, graphic services	64,364.00
Canada	Mackenzie Development Consulting	Management and admin services	34,521.00
Canada	Northern Lights Direct Inc.	Management and admin services	342,945.85
Canada	Nutricorp International	Pharmaceuticals, contraceptives, vaccines	401,016.00
Canada	Open Text Corp	IT and communications equipment	150,649.15
Canada	R. J. Burnside International Limite	Engineering and research services	678,050.00
Canada	Studio Jaywall	Editorial, design, graphic services	79,700.00
Canada	The International Bureau for Children's Rights	Engineering and research services	243,936.58
Canada	Universalia Management Group	Engineering and research services	34,125.00
Canada	Universalia Management Group Ltd	Engineering and research services	30,420.00
Canada	Universalia Management Group Ltd	Management and admin services	139,581.00
Central African Republic	Afrique Concept Groupe Sarl	Building and maintenance services	110,912.27
Central African Republic	Agora Service Global Co	Published products	221,261.65
Central African Republic	Alpha Constructions	Building and maintenance services	65,139.32
Central African Republic	Atlas Decor	Office equipment	172,908.86
Central African Republic	BAMELEC TP	Building and maintenance services	36,341.59
Central African Republic	Bobo Services Bobo Services	Transportation, storage, mail services	48,613.81
Central African Republic	BOLLORE AFRICA LOG. CENTRAFRIQUE	Transportation, storage, mail services	197,986.74
Central African Republic	Btp Multi Services Dacosta Emmanuel-Baptista	Transportation, storage, mail services	44,725.49
Central African Republic	CFAO Motors Centrafrique	Motor vehicles and parts	312,684.91
Central African Republic	COLALU	Structures, construction components	759,960.82
Central African Republic	Dameca	Office equipment	141,792.40
Central African Republic	Dimex Sarl Dimex Sarl	Office equipment	45,470.73
Central African Republic	E.I.A.C.A.H	Building and maintenance services	141,292.40
Central African Republic	Elie Numerique	Published products	375,345.32
Central African Republic	Encatram Multi-Services	Building and maintenance services	335,221.02
Central African Republic	Encatram Multi-Services	Office equipment	260,392.03
Central African Republic	Esquisse Royale Group	Building and maintenance services	43,475.78
Central African Republic	Ets Nombala	Building and maintenance services	692,848.01
Central African Republic	GEBO Immobilier	Transportation, storage, mail services	89,816.10
Central African Republic	Groupe Sylva Sarl	Building and maintenance services	690,621.12
Central African Republic	Groupe Sylva Sarl	Office equipment	85,813.17
Central African Republic	GSM CONSTRUCTION SARL	Building and maintenance services	202,850.39
Central African Republic	Hotel Azimut	Travel, food and lodging	60,464.36
Central African Republic	Huilerie Savonnerie Centrafricaine	Tools and general machinery	35,110.98
Central African Republic	ICDI	Building and maintenance services	170,984.96
Central African Republic	IEC Telecom	Engineering and research services	40,000.00
Central African Republic	KWA NA KWA	Office equipment	58,479.14
Central African Republic	L.T Services	Published products	58,565.24
Central African Republic	L.T. Services	Published products	63,494.18
Central African Republic	LA SEMENCE	Building and maintenance services	362,402.00
Central African Republic	OUBANGUI HOTEL	Travel, food and lodging	51,611.95
Central African Republic	Power's Sécurité	Public order and security services	68,348.23
Central African Republic	Savex	Tools and general machinery	38,127.74
Central African Republic	Siad-Centrafrique S.A	Building and maintenance services	1,093,151.19
Central African Republic	SOCA CHIMIE Societe Centrafricaine de Chimie	Apparel, luggage and personal care	34,492.48
Central African Republic	SOCIETE NOUVELLE DE CONSTRUCTION ET	Building and maintenance services	224,895.24
Central African Republic	Star Technologies	Building and maintenance services	30,169.80
Central African Republic	Super Marche Rayan Import-Export	Tools and general machinery	38,736.28
Central African Republic	Superette CAE	Building and maintenance services	40,121.51
Central African Republic	T Bangui Consulting	Building and maintenance services	93,164.73
Central African Republic	Total Centrafrique	Fuels and lubricants etc.	92,657.49
Central African Republic	Tradex Centrafrique SA	Fuels and lubricants etc.	201,561.55
Central African Republic	TRANSPORT MANDAKO	Transportation, storage, mail services	40,513.47
Chad	Abakar Moussa Chaffa	Transportation, storage, mail services	119,886.80
Chad	AGIIS CONSULTING	Building and maintenance services	32,471.43
Chad	Al-Naim	Building and maintenance services	180,432.36
Chad	AL NADJMA	Building and maintenance services	363,240.75
Chad	Alme Safi	Building and maintenance services	68,227.89
Chad	Aubaine Graphic	Published products	205,386.85
Chad	Batifor-Men N'Djamena	Tools and general machinery	933,089.19
Chad	Business Initiative Chad	Building and maintenance services	60,812.33
Chad	CFAO Motors	Motor vehicles and parts	258,175.78
Chad	China Geo-Engineering Corp Int.	Building and maintenance services	51,365.43
Chad	COMPAGNIE GONET SARL	Building and maintenance services	87,158.94
Chad	Cop Gard	Engineering and research services	34,241.78
Chad	Cossocim	Engineering and research services	42,819.06
Chad	Cyclo Tchad	Musical instruments and arts and crafts	395,669.83
Chad	Ecomaf	Building and maintenance services	323,008.53
Chad	ECRB	Building and maintenance services	69,244.37
Chad	ECTD Entreprise de Construction et	Building and maintenance services	32,787.02
Chad	Emergency Crisis Response Programme	Building and maintenance services	400,285.96
Chad	Enterprise Al Gazal	Building and maintenance services	782,696.20
Chad	Enterprise Babalkher SARL	Building and maintenance services	257,405.40
Chad	Enterprise de Realisation des Ouvra Hydrauliques et Geni	-	86,140.55
Chad		Transportation, storage, mail services	
Chad	Entreprise Ab-Derwe		35,109.15
Chad	ENTREPRISE DES TRAVAUX EN BATIMENTS Entreprise Disouro	Building and maintenance services Transportation, storage, mail services	246,646.29 39 538 57
	Entreprise Caba	Transportation, storage, mail services	39,538.57
Chad	Entreprise Gaba	Building and maintenance services	152,952.96
Chad	Entreprise Moura	Building and maintenance services Travel food and lodging	566,769.04
Chad	Entreprise Sadaga	Travel, food and lodging	126,449.87
Chad	ETABLISSEMENT FILS DJAMBO SARL	Transportation, storage, mail services	34,013.25



Location of supplier UNICEF continued	Supplier name	Category description	PO value (USD)
Chad	ETABLISSEMENT FILS DJAMBO SARL	Travel, food and lodging	386,828.63
Chad	ETOILE DE VILLE	Building and maintenance services	261,065.47
Chad	ETS Abdoulaye Souleymane Bourma	Transportation, storage, mail services	264,310.25
Chad	ETS Abdoulaye Souleymane Bourma	Travel, food and lodging	32,832.91
Chad	Ets Adda	Structures, construction components	92,649.34
Chad	Ets Mahamat Drichi Adam Kosso	Tools and general machinery	37,192.66
Chad	ETS MHM	Medical equipment	39,943.98
Chad	ETS Moustapha Ali	Musical instruments and arts and crafts	162,896.37
Chad Chad	ETS Moustapha Ali	Office equipment	39,201.57
Chad	ETS Sougui ETS Sougui	Structures, construction components Tools and general machinery	92,063.69 36,063.04
Chad	ETS Wadi Moura	Transportation, storage, mail services	136,059.86
Chad	Eur. & Dev. Countries Clin. Trials Part. Abgroune	Building and maintenance services	311,696.93
Chad	FIRME TCHADIENNE DES TRAVAUX	Building and maintenance services	115,695.70
Chad	Garantie Securite Privee	Engineering and research services	190,984.03
Chad	Genetec Société	Building and maintenance services	63,904.00
Chad	GMEPB	Building and maintenance services	31,638.82
Chad	GROUPE ALMABROUKH	Travel, food and lodging	54,455.48
Chad	Groupement Architectural Sicad	Building and maintenance services	35,182.84
Chad	Groupement Man Ke Madje	Building and maintenance services	56,476.77
Chad	Hamama Commercial	Office equipment	30,379.58
Chad Chad	Hamama Commercial	Tools and general machinery Travel, food and lodging	100,568.39
Chad	HOTEL HILTON Hydrotech Sarl	Building and maintenance services	45,902.06 156,360.88
Chad	Ibni Sossal Travel Agency	Travel, food and lodging	135,037.02
Chad	Illustrator Service	Published products	317,785.10
Chad	Imprimerie Du Tchad	Musical instruments and arts and crafts	183,144.91
Chad	Koulna Entreprise	Building and maintenance services	545,296.17
Chad	LE ROC	Building and maintenance services	379,835.87
Chad	LEDGER PLAZA NDJAMENA	Travel, food and lodging	33,395.31
Chad	Librairie Du Lac	Musical instruments and arts and crafts	104,980.41
Chad	Librairie Du Lac	Office equipment	105,587.99
Chad	Logistics International Tchad	Transportation, storage, mail services	235,803.22
Chad	MACHIDIMAMI (ETS)	Building and maintenance services	86,758.42
Chad	Mahamat Taher Moustapha	Transportation, storage, mail services	39,992.33
Chad	Malack Sarl	Building and maintenance services	447,246.95
Chad	NATTE TOUAD	Structures, construction components	125,715.82
Chad Chad	NATTE TCHAD	Tools and general machinery	30,579.79
Chad	Necobat Société Nouvelle Ent. De Const. De Bat. En Genie Civil	Building and maintenance services Building and maintenance services	425,714.91 157,737.13
Chad	PAPETERIE SALAMA	Musical instruments and arts and crafts	56,031.85
Chad	Quincaillerie Amis Du Monde	Structures, construction components	36,067.63
Chad	Risay International Compagnie Tchad	Musical instruments and arts and crafts	700,698.47
Chad	Risay International Compagnie Tchad	Published products	38,544.00
Chad	S.N.A.S.E	Management and admin services	44,874.94
Chad	Sanimex	Management and admin services	179,961.00
Chad	SARL INGENIERIE DESIGN CONSTRUCTION	Building and maintenance services	964,156.97
Chad	Sci Wouri Les Residences Wouri	Management and admin services	117,785.92
Chad	Sdfc(Societé De Developpement	Building and maintenance services	62,919.26
Chad	Sebc Sa/Ca	Transportation, storage, mail services	213,713.88
Chad	Service d'Ingienerie d'Architecture	Building and maintenance services	201,291.02
Chad Chad	SOCIETE NAPSING ET ENTRETIEN	Building and maintenance services	233,687.81
Chad	SOCIETE NARSING ET ENTRETIEN SOCIETE SAHARA TCHAD	Management and admin services Building and maintenance services	37,465.75 408,801.98
Chad	Sotexho - Novotel La Tchadienne	Travel, food and lodging	44,435.94
Chad	STAT	Transportation, storage, mail services	652,550.73
Chad	Station Super Star	Fuels and lubricants etc.	62,880.16
Chad	Total Marketing Tchad	Fuels and lubricants etc.	56,491.79
Chad	Tractafric	Office equipment	33,161.29
Chile	Asesorias e Inversiones Alinea Limi	Management and admin services	34,000.00
Chile	Banmerchant Inmobiliaria S.A.	Management and admin services	99,709.54
Chile	Centro de Estudios dela Primera Inf	Management and admin services	121,075.15
Chile	Clean Full Service Limitada	Building and maintenance services	44,336.61
Chile	Consultora Inclusion y Equidad	Management and admin services	30,000.00
Chile	Gestion Cultural Arrau Noton	Management and admin services	38,000.49
Chile	Innovacion Social Y Fundraising S.P	Management and admin services	70,010.51
Chile Chile	Loroworks Podcaster Sa	Building and maintenance services	88,087.61 99,364.27
Chile	Recursos Fernando Caceres Bofill El	Editorial, design, graphic services Management and admin services	106,086.64
Chile	Tools4changes SpA	Management and admin services	368,745.00
Chile	Universidad Diego Portales	Management and admin services	72,500.00
Chile	Universidad Diego Portales	Travel, food and lodging	30,000.00
China	A Andrews & Co Ltd	IT and communications equipment	577,300.98
China	Acasus Limited	Management and admin services	436,825.00
China	Alimama.Com	Management and admin services	53,085.78
China	Anhui Tiankang Medical Products Co	Medical equipment	3,517,271.70
China	AUCMA Co. Ltd.	Medical equipment	376,931.00
China	B&F INTERNATIONAL TRADE	Musical instruments and arts and crafts	612,900.00
China	Baidu.com Times	Management and admin services	661,369.17
China	Beijing Bainian Shangpin	Management and admin services	39,908.45
China	Beijing Blackbox Films co Ltd	Editorial, design, graphic services	47,535.12
China	Beijing Brunswick Consultancy	Editorial, design, graphic services	48,046.50
China China	BEIJING Chengdong International Mod Beijing DDB Needham Advertising Co. Ltd	Structures, construction components Management and admin services	1,921,595.46 2,555,892.45
J	Boijing BBB Noculiani Advertising Co. Ltd	Managomont and admin 36111063	2,000,002.40



Location of supplier UNICEF continued	Supplier name	Category description	PO value (USD)
China	Beijing Fu Ming Hao Tian International Trade Co Ltd	Musical instruments and arts and crafts	250,351.17
China	Beijing Hi-Target Computer Design	Published products	64,262.23
China	Beijing Hongyuboda Technology	IT and communications equipment	47,931.71
China	BeiJing Sightmedia design co LTD	Editorial, design, graphic services	47,344.99
China	Beijing Sincerity Labour Service	Building and maintenance services	87,468.34
China	Beijing Xintongjiu Science & Trade Co	Office equipment	37,853.60
China	CCR CSR (HK) Limited	Management and admin services	76,908.48
China	Chengdu Institute of Biological Products	Pharmaceuticals, contraceptives, vaccines	41,800.00
China	Child Frontiers Ltd	Engineering and research services	364,098.80
China	China-Han Technical Development Corp	Musical instruments and arts and crafts	762,031.12
China	China Educational Instrument & Equipment Corp	Musical instruments and arts and crafts	713,412.02
China	Dandong Huayi Economic Trade Corp	Apparel, luggage and personal care	46,809.36
China	Dandong Huayi Economic Trade Corp	Motor vehicles and parts	140,155.00
China	Dandong JiLi Trading Co Ltd	Apparel, luggage and personal care	170,752.00
China	Dandong JiLi Trading Co Ltd	Motor vehicles and parts	143,000.00
China	Dandong JiLi Trading Co Ltd	Published products	90,737.00
China	Dandong JiLi Trading Co Ltd	Structures, construction components	197,298.00
China	Dandong JiLi Trading Co Ltd	Tools and general machinery	226,809.30
China	Dandong Land Trade Co Ltd	Tools and general machinery	351,562.11
China	Dandong Sevsuns Trading Co Ltd	Tools and general machinery	30,000.00
China	Dandong Zhongwei Industrial Trading Corp	Motor vehicles and parts	247,720.49
China	Dandong Zhongwei Industrial Trading Corp	Musical instruments and arts and crafts	32,568.42
	Dandong Zhongwei Industrial Trading Corp		44,180.30
China	0 0 .	Office equipment	188,725.59
China	Dandong Zhongwei Industrial Trading Corp	Structures, construction components	,
China	Dandong Zhongwei Industrial Trading Corp	Tools and general machinery	385,195.82
China	Euro Suisse International Ltd	IT and communications equipment	39,979.75
China	Gemini Global Limited	Musical instruments and arts and crafts	535,340.00
China	GUANGZHOU PUREEASY HI TECH CO LTD	Laboratory and testing equipment	509,080.00
China	Guilin Pharmaceutical Co Ltd	Pharmaceuticals, contraceptives, vaccines	11,075,201.83
China	Haier Electrical Appliances Corp Ltd	Medical equipment	177,305.00
China	Haier Medical and Laboratory Produc Co.,Ltd	Medical equipment	1,308,871.25
China	Hangzhou Cereals Oils & Foodstuffs Import & Export	Medical equipment	64,451.91
China	Hangzhou Cereals Oils & Foodstuffs Import & Export	Musical instruments and arts and crafts	2,303,678.77
China	Hangzhou Cereals Oils & Foodstuffs Import & Export	Published products	1,228,721.73
China	HYDSOFT Co Ltd	Management and admin services	33,338.48
China	I2MAGO TECH. INC.	Management and admin services	201,105.90
China	Institute of Psychology Chinese Aca	Management and admin services	58,540.00
China	Institute of Reproductive & Child H	Engineering and research services	142,200.00
China	Institution for Public	Management and admin services	46,303.44
China	ITI Co (Shanghai) Ltd	Apparel, luggage and personal care	885,243.25
China	ITI Co (Shanghai) Ltd	Medical equipment	342,760.00
China	ITI Co (Shanghai) Ltd	Musical instruments and arts and crafts	336,913.27
China	ITI Co (Shanghai) Ltd	Published products	341,899.20
China	Jinhua Longtai Import & Export Trading	Apparel, luggage and personal care	613,696.45
China	Jinhua Longtai Import & Export Trading	Musical instruments and arts and crafts	5,232,008.78
China	Jinhua Longtai Import & Export Trading	Office equipment	94,694.40
China	Jinhua Longtai Import & Export Trading	Published products	609,421.56
China	Logtag Recorders (Hk) Ltd	Medical equipment	84,804.00
China	Maxleaf Stationery Ltd	Musical instruments and arts and crafts	180,381.25
China	Maxshow Printing Co Ltd	Published products	75,056.71
China	Moneray International Ltd	Medical equipment	165,920.00
China	National Assessment Center of Basic	Management and admin services	116,565.96
China	Ningbo Binbin Stationery Co Ltd	Musical instruments and arts and crafts	2,654,843.70
China	Ningbo Biribin Stationery Co.,Ltd.	Musical instruments and arts and crafts	3,495,891.85
China	North China Pharmaceutical Co		2,525,930.00
		Pharmaceuticals, contraceptives, vaccines Musical instruments and arts and crafts	
China	Northern International Holding Co Ltd		1,826,785.99 41,779.15
China	Poly Solar Technologies Beijing Co	Building and maintenance services	
China	PwC Legal China Oingdoo National International Trad	Management and admin services	41,234.37
China	Qingdao Narising International Trad	Medical equipment	1,534,074.19
China	Reyoung Pharmaceutical Co., Ltd	Pharmaceuticals, contraceptives, vaccines	794,673.90
China	Rizhao Dongsheng Carpet Co Ltd	Musical instruments and arts and crafts	145,170.00
China	Salt Research Institute, China	Medical equipment	39,560.00
China	SH Wubizan Commercial Consultancy	Management and admin services	40,729.93
China	Shanghai Pentagonal Mart Co Ltd	Tools and general machinery	401,767.15
China	Shanghai Pentagonal Mart Co Ltd	Transportation, storage, mail services	755,654.71
China	Shanghia Academy of Educational Sci	Management and admin services	182,193.95
China	Shijiazhuang Wuge Culture Dissemination Co., Ltd	Musical instruments and arts and crafts	65,729.05
China	The University of Hong Kong	Engineering and research services	35,292.00
China	Tianjin Wantex Import and Export	Musical instruments and arts and crafts	1,678,791.76
China	Tianjin Yorkool International	Medical equipment	11,811,201.85
China	Top Sources Trading Ltd	Musical instruments and arts and crafts	857,384.68
China	Xinjiang Int. Econ. Cooperation Corp	Apparel, luggage and personal care	176,250.00
China	Xinjiang Int. Econ. Cooperation Corp	Medical equipment	31,600.00
China	Xinjiang Int. Econ. Cooperation Corp	Musical instruments and arts and crafts	133,308.11
China	Xinjiang Int. Econ. Cooperation Corp	Structures, construction components	129,068.00
China	Xinjiang Int. Econ. Cooperation Corp	Tools and general machinery	102,843.00
China	Xinyuan Prime Technology Ltd.	Management and admin services	85,543.14
China	Zhejiang Huimei Industry and	Office equipment	65,573.40
China	Zhengzhou NISSAN Automobile Co. Ltd	Motor vehicles and parts	195,800.00
Colombia	Alinaconsultorias, SAS	Management and admin services	42,688.00
Colombia	ALN TELEMARK COLOMBIA S.A.S	Management and admin services	79,167.48
Colombia	C. I. Colvazca Ltda.	Apparel, luggage and personal care	542,500.00
Colombia	C. I. Colvazca Ltda.	Musical instruments and arts and crafts	38,172.32
Colombia	Consejo Noruego para Refugiados(NRC	Management and admin services	70,931.93
	2 30jo . 10. 40go para 1 toragrados(141 to		10,001.00



Location of supplier UNICEF continued	Supplier name	Category description	PO value (USD)
Colombia	ECONOMETRIA S.A	Engineering and research services	143,051.03
Colombia	Editorial Nomos S.A.	Published products	62,735.00
Colombia	Ensobramatic S.A.S.	Management and admin services	30,450.12
Colombia	ErgoFitness Sas	Management and admin services	175,718.31
Colombia	FANTASTICA SAS	Management and admin services	58,670.16
Colombia	Gj Comunicaciones S.A.S.	Editorial, design, graphic services	36,766.63
Colombia	Goma Agencia de Marketing SAS	Management and admin services	34,106.41
Colombia	International Fundraising Colombia Sas	Management and admin services	1,561,552.41
Colombia	Internet Media Services Colombia SAS	Management and admin services	80,547.35
Colombia	ISEGORIA SAS	Engineering and research services	82,303.00
Colombia	Netbangers	Editorial, design, graphic services	47,324.22
Colombia	PHD Colombia Sas	Management and admin services	222,443.55
Colombia	PSICOPROYECTOS SAS	Travel, food and lodging	31,481.48
Colombia	Taller Creativo De Aleida Sanchez	Editorial, design, graphic services	47,874.33
Colombia	VENTAS Y SERVICIOS SA	Management and admin services	209,298.94
Comoros	Alcamar Immobilier	Management and admin services	61,067.11
Comoros	BATICOM	Management and admin services	75,644.05
Comoros	Betec	Management and admin services	48,506.44
Comoros	COGENAL	Management and admin services	115,044.40
Comoros	Entreprise Oussene Construction	Management and admin services	68,617.72
Comoros	INA CONSTRUCTION	Building and maintenance services	49,224.31
Comoros	Makcom Sarl	Engineering and research services	34,107.26
Comoros	NTSO CONSTRUCTIONS	Building and maintenance services	57,025.43
Comoros	RAY CONSTRUCTION ET DSITRIBUTION	Management and admin services	132,924.36
Comoros	SCPMC (Societe Comorienne de Produ	Building and maintenance services	75,384.48
Comoros	SNTP SAHARA	Management and admin services	36,146.45
Comoros	SOCIETE NOUVELLE DE CONSTRUCTION	Management and admin services	51,235.78
Congo	ETS AF COM	Building and maintenance services	54,351.27
Congo	Imprimerie Papeterie Du Congo (Ipc)	Published products	43,122.59
Congo	Julie Pudlowski Consulting	Editorial, design, graphic services	37,475.00
Congo	Librairie Buku	Musical instruments and arts and crafts	50,533.84
Congo	Mtn-Congo Sa	Engineering and research services	44,368.10
9	•		
Congo	Sdv Congo	Transportation, storage, mail services	82,200.97
Congo	Somac	Public order and security services	71,178.75
Congo	Transit Maritime Congolais (TMC)	Transportation, storage, mail services	30,315.76
Costa Rica	Altercom SA	Editorial, design, graphic services	81,733.50
Côte d'Ivoire	Abeda Sarl	Building and maintenance services	49,672.66
Côte d'Ivoire	Agence Charlestown Location	Engineering and research services	33,391.05
Côte d'Ivoire	ARIC	Building and maintenance services	46,986.35
Côte d'Ivoire	BAMBA CORPORATION SARL	Building and maintenance services	108,644.60
Côte d'Ivoire	Batiment Travaux Publics	Building and maintenance services	283,769.54
Côte d'Ivoire	Bollore Africa Logistics Ci	Transportation, storage, mail services	218,305.93
Côte d'Ivoire	CFAO Motors Cote D'Ivoire	Motor vehicles and parts	72,326.57
Côte d'Ivoire	CIE Compagnie Ivoirienne	Building and maintenance services	50,626.65
Côte d'Ivoire	CONSEIL SANTE ET DEVELOPPEMENT SUD	Engineering and research services	64,442.25
Côte d'Ivoire	Cote D'Ivoire Multi Media	Engineering and research services	46,039.92
Côte d'Ivoire	Deriksa	Building and maintenance services	287,520.89
Côte d'Ivoire	Diabate Ibrahima (Diabate Location)	Engineering and research services	35,891.67
Côte d'Ivoire	ENERGY PERFORMANCES	Editorial, design, graphic services	49,233.35
Côte d'Ivoire	Enterprise 2 AA Services	Engineering and research services	36,793.91
Côte d'Ivoire	EPHATA ENTREPRISE	Building and maintenance services	84,219.95
Côte d'Ivoire	ETS DREAM MAKER	Travel, food and lodging	106,821.14
Côte d'Ivoire	FENIE BROSSETTE COTE D IVOIRE	Published products	284,190.68
Côte d'Ivoire	GENERAL TRAVAUX PUBLICS GTPCI	Building and maintenance services	656,487.90
Côte d'Ivoire	Grafica Ivoire	IT and communications equipment	59,266.32
Côte d'Ivoire	Grafica Ivoire	Musical instruments and arts and crafts	445,125.02
Côte d'Ivoire	Grafica Ivoire	Structures, construction components	36,286.18
Côte d'Ivoire	Group 4 Securicor	Public order and security services	127,488.51
Côte d'Ivoire	Hooda Graphics	Published products	146,900.45
Côte d'Ivoire	Ivoire Nettoyage Services	Building and maintenance services	67,119.05
Côte d'Ivoire	LATRILLE EVENTS	Travel, food and lodging	62,822.01
Côte d'Ivoire	Librairie De France Groupe	Musical instruments and arts and crafts	276,571.45
Côte d'Ivoire	Librairie De France Groupe	Office equipment	66,932.18
Côte d'Ivoire	LUXSOR	Published products	72,107.62
Côte d'Ivoire	MTN CI	Engineering and research services	38,171.06
Côte d'Ivoire	MZ CONSTRUCTION	Building and maintenance services	111,465.77
Côte d'Ivoire	Neurones Technologies	IT and communications equipment	36,383.85
Côte d'Ivoire	Onuci	Management and admin services	34,084.56
Côte d'Ivoire	RIA	Published products	62,264.69
Côte d'Ivoire	Rockwell Drill Tech	Building and maintenance services	216,516.32
Côte d'Ivoire	Rti Publicite	Editorial, design, graphic services	110,844.58
Côte d'Ivoire	SAHER (Societe Africaine d'Hydrauli	Tools and general machinery	71,797.85
Côte d'Ivoire	SEPHY Construction	Building and maintenance services	105,175.52
Côte d'Ivoire	SETICO INTERNATIONAL	Building and maintenance services	102,162.26
Côte d'Ivoire	SHELEC	Building and maintenance services	45,447.75
Côte d'Ivoire	SIPRES	Building and maintenance services	114,020.28
Côte d'Ivoire	SOCIETE BETHEL CONSTRUCTION	Building and maintenance services	74,918.50
Côte d'Ivoire	SOCIETE GMS	Building and maintenance services	38,020.42
Côte d'Ivoire	Sodertour / Hotel President	Travel, food and lodging	35,034.93
Côte d'Ivoire	Sofid Sarl	Motor vehicles and parts	32,964.44
Côte d'Ivoire	Solv-Services	Engineering and research services	36,879.87
Côte d'Ivoire	STE GENERALE DES TECHNOLOGIES	Building and maintenance services	74,814.07
Côte d'Ivoire	Synergie Expertise Sarl	Engineering and research services	98,344.50
Côte d'Ivoire	Total Cote D'Ivoire	Fuels and lubricants etc.	32,964.15
>		. 45.5 4.14 (45)104110 010.	02,004.10



Location of supplier UNICEF continued	Supplier name	Category description	PO value (USD)
Côte d'Ivoire	Tractafric Motors	Motor vehicles and parts	196,457.33
Côte d'Ivoire	YANDALUX COTE D IVOIRE SARL	Building and maintenance services	85,943.27
Croatia	Helvetika Komunikacije d.o.o.	Editorial, design, graphic services	42,882.19
Croatia	Hitra Produkcija Dokumenata D.O.O.	Published products	49,279.06
Croatia	Hrvatska Posta D.D.	Transportation, storage, mail services	62,616.51
Croatia	Livada Produkcija D.O.O.	Editorial, design, graphic services	33,467.87
Croatia	ROTUS NOVOSEL DOO	Motor vehicles and parts	70,520.24
Cuba	Agencia de viajes Cubanacan	Travel, food and lodging	38,952.48
	•	9 9	61,349.43
Cuba	Agencia Viajes Gaviota Tours Habana	Travel, food and lodging	
Cuba	Empretur	Travel, food and lodging	123,998.00
Cuba	Excelencias Travel	Travel, food and lodging	38,111.10
Cuba	Grupo Kapan Internacional S.A.	IT and communications equipment	111,455.79
Cuba	IRE Productions Inc.	IT and communications equipment	34,626.65
Cuba	IRE Productions Inc.	Published products	44,714.05
Cyprus	Camp Operating Group Ltd	Travel, food and lodging	477,037.80
Cyprus	Remedica Ltd	Pharmaceuticals, contraceptives, vaccines	4,669,768.51
Cyprus	Vignette Interactive Limited	Editorial, design, graphic services	170,475.00
Czechia	Papirny Brno AS	Published products	99,956.90
Democratic People's Republic of Korea	China Shenyang Golden Pack Technic Development Co.l	Published products	34,860.76
Democratic People's Republic of Korea	Hongkong Miaoxin International Trading Co Ltd	Published products	329,011.74
Democratic People's Republic of Korea	Korea Building Materials Trading	Structures, construction components	68,426.63
Democratic People's Republic of Korea	Korea Chilmyong Trading Corporation	Transportation, storage, mail services	44,578.00
Democratic People's Republic of Korea	Korea Diplomatic Corps Friendship Import Corp	Fuels and lubricants etc.	82,608.44
Democratic People's Republic of Korea	Korea Eurasia Trading Co	Fuels and lubricants etc.	193,768.61
Democratic People's Republic of Korea	Korea Eurasia Trading Co	Structures, construction components	367,488.56
Democratic People's Republic of Korea	Korea Eurasia Trading Co	Tools and general machinery	96,973.67
Democratic People's Republic of Korea	Korea Eurasia Trading Co	Transportation, storage, mail services	132,779.51
Democratic People's Republic of Korea	Korea Friendship Corporation	Fuels and lubricants etc.	43,356.78
	Korea Oryun General Trading Co		,
Democratic People's Republic of Korea	, ,	Apparel, luggage and personal care	42,846.95
Democratic People's Republic of Korea	Korea Ryonghun Technology J.V.Co	Published products	68,964.73
Democratic People's Republic of Korea	Korea Taemyong Contractual JV Co	Tools and general machinery	124,000.00
Democratic People's Republic of Korea	Korea Zo-Ming General Corporation	Fuels and lubricants etc.	44,741.29
Democratic People's Republic of Korea	Pyongyang Friendship Import Co.	Building and maintenance services	50,409.19
Democratic People's Republic of Korea	SinBong Trading Co	Tools and general machinery	138,929.92
Democratic Republic of the Congo	2M CONSTRUCT	Engineering and research services	40,215.00
Democratic Republic of the Congo	ACTION SOCIALE EN FAVEUR	Building and maintenance services	72,000.00
Democratic Republic of the Congo	Adneyd	Published products	36,169.20
Democratic Republic of the Congo	AGB Sprl	Apparel, luggage and personal care	94,833.64
Democratic Republic of the Congo	AGB Sprl	Published products	46,985.11
Democratic Republic of the Congo	Airtel Congo RDC Sa (Celtel Congo)	Engineering and research services	209,575.00
Democratic Republic of the Congo	Akor Press	Published products	45,941.49
Democratic Republic of the Congo	ARDEX Conception et Genie Civil	Building and maintenance services	52,752.20
Democratic Republic of the Congo	Assistance aux Communautes Demunies	Building and maintenance services	97,160.00
Democratic Republic of the Congo	At Services	Engineering and research services	586,855.69
Democratic Republic of the Congo	At Services	Transportation, storage, mail services	104,040.17
Democratic Republic of the Congo	Auto Rechange/Societe Sofiro	Office equipment	30,805.76
Democratic Republic of the Congo	Bollore Africa Logistics Pva	Engineering and research services	1,904,433.11
	<u> </u>		
Democratic Republic of the Congo	Bollore Africa Logistics Pva	Transportation, storage, mail services	466,472.81
Democratic Republic of the Congo	Bureau D'Etude Et De Gestion De L'Information Statistiqu		43,941.00
Democratic Republic of the Congo	CAPS ENGINEERING SARL	Building and maintenance services	112,300.00
Democratic Republic of the Congo	CFAO Equipement	Motor vehicles and parts	137,088.40
Democratic Republic of the Congo	Delta Protection	Public order and security services	107,760.00
Democratic Republic of the Congo	DEMATCO SARL	Building and maintenance services	12,950,779.24
Democratic Republic of the Congo	DGEC -DEV ET GESTION DE	Building and maintenance services	152,335.46
Democratic Republic of the Congo	EFET SARL	Building and maintenance services	52,140.00
Democratic Republic of the Congo	Egt Congo Entreprise Generale Des Travaux Au	Building and maintenance services	35,336.94
Democratic Republic of the Congo	Engen DRC	Fuels and lubricants etc.	272,412.69
Democratic Republic of the Congo	Entreprise de Genie Civil et de For	Building and maintenance services	209,402.00
Democratic Republic of the Congo	ERNEST & YOUNG RDC SARL	Engineering and research services	78,807.73
Democratic Republic of the Congo	Etablissement Lofils	Transportation, storage, mail services	1,086,800.00
Democratic Republic of the Congo	Ets A.B.S. Mamry/Kalemie	Fuels and lubricants etc.	70,500.00
Democratic Republic of the Congo	Ets Africa Etoile	Published products	305,562.20
Democratic Republic of the Congo	Ets Alkam Mbuji Mayi	Fuels and lubricants etc.	60,813.80
Democratic Republic of the Congo	Ets FITINA IMMACULEE, SIF OIL	Fuels and lubricants etc.	33,945.35
Democratic Republic of the Congo	ETS HAMDAN DECOVITRE		85,236.90
, ,		Office equipment	
Democratic Republic of the Congo	Ets Kivu Motor	Management and admin services	33,940.98
Democratic Republic of the Congo	Ets La Comete	Transportation, storage, mail services	112,592.01
Democratic Republic of the Congo	Ets LI3	Transportation, storage, mail services	62,304.55
Democratic Republic of the Congo	ETS MK SERVICE	Medical equipment	171,728.00
Democratic Republic of the Congo	ETS MK SERVICE	Office equipment	87,115.00
Democratic Republic of the Congo	Ets Mwenge	Transportation, storage, mail services	79,610.00
Democratic Republic of the Congo	Ets Rafiki	Transportation, storage, mail services	138,859.90
Democratic Republic of the Congo	ETS SOTEL	Engineering and research services	57,036.00
Democratic Republic of the Congo	Ets. Maison Mfukam	Published products	38,277.48
Democratic Republic of the Congo	Forcier Consulting Llc	Building and maintenance services	63,515.00
Democratic Republic of the Congo	Forcier Consulting Llc	Engineering and research services	58,877.50
Democratic Republic of the Congo	GENIE DE CONSTRUCTION DU KASAI	Building and maintenance services	39,405.79
Democratic Republic of the Congo	Getraco	Building and maintenance services	447,122.98
-			
Democratic Republic of the Congo	GRAET SARL	Building and maintenance services	106,691.28
Democratic Republic of the Congo	Graphic Systems	Published products	229,143.30
Democratic Republic of the Congo	Groupe Services	Building and maintenance services	82,573.20
Democratic Republic of the Congo	Groupe Transport Multimodal	Engineering and research services	792,673.78
Democratic Republic of the Congo	Groupe Transport Multimodal	Transportation, storage, mail services	30,500.00
Democratic Republic of the Congo	Hdw Kalemie	Public order and security services	31,800.00



Location of supplier UNICEF continued	Supplier name	Category description	PO value (USD)
Democratic Republic of the Congo	Human Dignity in the World (HDW)	Building and maintenance services	51.256.98
Democratic Republic of the Congo	Humanitarian Solutions for Country	Building and maintenance services	358,150.00
Democratic Republic of the Congo	Hydraulique Pour Dev. Rurale Congo	Building and maintenance services	81,600.00
Democratic Republic of the Congo	Immotex Congotex (Ex Utexafrica)	Management and admin services	160,708.29
Democratic Republic of the Congo	Inference	Building and maintenance services	42,110.04
Democratic Republic of the Congo	Instaprint	Medical equipment	147,437.40
Democratic Republic of the Congo	Instaprint	Office equipment	263,371.02
Democratic Republic of the Congo	Instaprint	Published products	367,487.56
Democratic Republic of the Congo	Janetrans Sarl	Travel, food and lodging	33,400.00
Democratic Republic of the Congo	Japan Motors Africa	Motor vehicles and parts	91,876.96
Democratic Republic of the Congo	Kinpress (Imprimerie Typo-Ofset)	Published products	74,551.80
Democratic Republic of the Congo	KK Security Congo SARL	Public order and security services	47,400.00
Democratic Republic of the Congo	KPMG RDC	Engineering and research services	31,380.00
Democratic Republic of the Congo	Kv Computer Services	Published products	62,164.00
Democratic Republic of the Congo	LA CONGOLAISE DE L HYDRAULIQUE RURA	Building and maintenance services	116,607.00
Democratic Republic of the Congo	Leans Project Entreprise	Building and maintenance services	56,214.00
Democratic Republic of the Congo	M&M Consultants	Editorial, design, graphic services	500,293.50
Democratic Republic of the Congo	M&M Consultants	Management and admin services	362,838.37
Democratic Republic of the Congo	Maersk Congo Rdc S.A	Transportation, storage, mail services	142,416.90
Democratic Republic of the Congo	Magenya Protection & Gardiennag	Public order and security services	95,151.00
Democratic Republic of the Congo	Maison ML	Medical equipment	125,000.00
Democratic Republic of the Congo	Maison ML	Tools and general machinery	46,000.00
Democratic Republic of the Congo	Maison Shambo	Transportation, storage, mail services	254,600.00
Democratic Republic of the Congo	Marsavco	Tools and general machinery	85,570.00
Democratic Republic of the Congo	New Escokin Sprl	Public order and security services	30,000.00
Democratic Republic of the Congo	Nkn Construct	Building and maintenance services	47,720.00
Democratic Republic of the Congo	Okapi Logistique	Transportation, storage, mail services	37,600.00
Democratic Republic of the Congo	Prodimpex	Motor vehicles and parts	610,355.00
Democratic Republic of the Congo	Prodimpex	Office equipment	199,145.00
Democratic Republic of the Congo	Prodimpex	Tools and general machinery	42,140.00
Democratic Republic of the Congo	Quin Epro	Tools and general machinery	39,750.00
Democratic Republic of the Congo	Quincaillerie Atlas De Secteur	Tools and general machinery	39,500.00
Democratic Republic of the Congo	RAGASAT	Engineering and research services	163,400.00
Democratic Republic of the Congo	REGROUPEMENT D ACTIVITES COMMERCIAL	Building and maintenance services	186,945.00
Democratic Republic of the Congo	Salama Shop	Tools and general machinery	30,480.00
Democratic Republic of the Congo	SECOFIC SARL- SOCIETE D'EXPERTISE	Engineering and research services	160,580.00
Democratic Republic of the Congo	Services Air	Engineering and research services	91,818.30
Democratic Republic of the Congo	Services Air	Transportation, storage, mail services	3,478,102.74
Democratic Republic of the Congo	Societe Stefa SARL	Office equipment	48,020.00
Democratic Republic of the Congo	Societe Transport Messagerie Kivu	Transportation, storage, mail services	236,947.00
Democratic Republic of the Congo	Sodeico Sprl	Management and admin services	911,907.32
Democratic Republic of the Congo	Sodeico Sprl	Travel, food and lodging	95,904.00
Democratic Republic of the Congo	Solidarites Prestataires Des	Transportation, storage, mail services	32,520.00
Democratic Republic of the Congo	TOP SIG	Public order and security services	34,440.00
Democratic Republic of the Congo	U.A.C Sprl/Lubumbashi	Office equipment	56,151.90
Democratic Republic of the Congo	United Petroleum/Katanga	Fuels and lubricants etc.	43,092.00
Democratic Republic of the Congo	United States Contracting & Trading	Office equipment	48,219.31
Democratic Republic of the Congo	VODACASH	Management and admin services	198,500.00
Democratic Republic of the Congo	WAGENIA	Apparel, luggage and personal care	37,651.20
Democratic Republic of the Congo	WORLD FOOD PROGRAMME (PAM)	Transportation, storage, mail services	130,553.36
Denmark	Ambu A/S	Medical equipment	1,102,958.84
Denmark	Atea A/S	IT and communications equipment	10,488,984.42
Denmark	Atea A/S	Office equipment	385,638.00
Denmark	Baltic Control Ltd	Engineering and research services	67,380.00
Denmark	Boss Co Aps	Office equipment	73,579.19
Denmark	BWT HOH A/S	Tools and general machinery	152,182.83
Denmark	Convatec Denmark Aps	Medical equipment	49,522.09
Denmark	Copenhagen Global A/S	Motor vehicles and parts	762,141.70
Denmark	Damco International A/S	Transportation, storage, mail services	11,300,020.00
Denmark	Danimex Communication A/S	IT and communications equipment	1,390,803.38
Denmark	Danish Refugee Council	Management and admin services	574,761.75
Denmark	Danoffice Aps	IT and communications equipment	138,698.75
Denmark	Dhi Express (Denmark) A/S	Transportation, storage, mail services	36,347.78
Denmark	DHL Global Forwarding (Denmark) A/S	Transportation, storage, mail services	2,415,656.00
Denmark	Falck Healthcare A/S	Management and admin services	35,000.00
Denmark	Fc Multiservice Tomrer	Building and maintenance services	66,908.99
Denmark	Freeport Security Aps	Public order and security services	152,530.11
Denmark	Fresenius Kabi	Pharmaceuticals, contraceptives, vaccines	36,035.30
Denmark	Ganket A/S	Tools and general machinery	126,681.26
Denmark	Garmin Danmark A/S	IT and communications equipment	49,185.87
Denmark Denmark	Garmin Danmark A/S H Jessen Jürgensen A/S	Tools and general machinery Medical equipment	52,501.62 197 907 38
	•		197,907.38
Denmark Denmark	Hewlett -Packard Aps	Engineering and research services	128,614.34
Denmark	Jacobsen Catering Service Aps	Travel, food and lodging	148,101.18
Denmark	Johs. Gram-Hanssen A/S	Tools and general machinery	178,889.56
Denmark	Jytas Projekt III Aps	Management and admin services	293,198.68
Denmark	Kjaer Group A/S	Motor vehicles and parts	1,921,991.70
Denmark	Kjoeller & Krogh A/S	Building and maintenance services	229,684.50
Denmark	Kronlein Import & Export Agencies	Medical equipment	265,464.00
Denmark	Kuehne & Nagel A/S	Transportation, storage, mail services	36,777,836.89
Denmark	Lekapharm A/S	Pharmaceuticals, contraceptives, vaccines	1,409,633.52
Denmark	Logio Consulting A/S	Engineering and research services	49,800.23
Denmark	Marius Pedersen A/S	Building and maintenance services	54,180.69
Denmark	Personale-Service Humanizer Aps	Management and admin services	450,712.41



Location of supplier UNICEF continued	Supplier name	Category description	PO value (USD)
Denmark	Peter Justesen Co A/S	IT and communications equipment	347,497.47
Denmark	Phoenix Design Aid A/S	Editorial, design, graphic services	110,970.00
Denmark	Planson Europe	Office equipment	183,582.46
Denmark	Scan Global Logistics	Transportation, storage, mail services	1,309,871.12
Denmark	Scan Global Logistics A/S	Transportation, storage, mail services	42,939,248.50
Denmark	Scan Office A/S	Office equipment	41,600.52
Denmark	Select Sport A/S	Musical instruments and arts and crafts	758,604.46
Denmark	Smith & Nephew A/S	Pharmaceuticals, contraceptives, vaccines	94,382.17
Denmark	SSI Schäfer A/S	Engineering and research services	130,574.84
Denmark	Still Danmark A/S	Management and admin services	31,259.09
Denmark	Teletech Conferencecommunication A/	Office equipment	38,830.61
Denmark	Vestfrost A/S	Medical equipment	4,532,818.39
Djibouti	Chez Dico	Musical instruments and arts and crafts	35,083.03
Djibouti	Entreprise Deksan	Musical instruments and arts and crafts	240,051.33
Djibouti	Group One Securities	Public order and security services	47,575.10
Djibouti	Quincaillerie Ets Tani	Tools and general machinery	31,859.32
Dominican Republic	Agencia Bella SAS	Motor vehicles and parts	35,970.00
Dominican Republic	Constructora Vargas y Asociados S R	Building and maintenance services	35,089.36
Dominican Republic	GALLUP REPUBLICA DOMINICANA SRL	Editorial, design, graphic services	31,855.76
Dominican Republic	Imprenta La Union	Musical instruments and arts and crafts	299,142.87
Dominican Republic	ROSARIO AND PICHARDO SRL	Travel, food and lodging	42,164.38
Ecuador	ADECCOBUSINESS SA	Management and admin services	41,250.00
Ecuador	APEILA SA ASESORAMIENTO Y PROMOCION	Management and admin services	57,100.00
Ecuador	Datamall. Cia. Ltda	Management and admin services	55,000.00
Ecuador	DISTRIBUIDORA GAMA CIA LTDA	Published products Management and admin convices	48,064.00
Ecuador	FINDASENSE ECUADOR SA	Management and admin services	49,533.53
Ecuador Ecuador	Fradaban CorP Cia. Ltda FTF MARKETING DIRECTO RESPONSABLE C	Management and admin services	491,604.61 175,000.00
	GLOBAL FUNDRAISING SAC	Management and admin services	
Ecuador Ecuador	GOFORCUSTOMER SA	Management and admin services Management and admin services	381,426.02 66,000.00
Ecuador	GRUPO ABC	Musical instruments and arts and crafts	143,260.00
Ecuador	HOTELES DECAMERON ECUADOR SA	Travel, food and lodging	96,936.64
Ecuador	Imprenta Mariscal	Published products	150,144.76
Ecuador	LOGISTICA INTEGRAL DE COMERCIO EXTE	Transportation, storage, mail services	43,950.01
Ecuador	MARURI PUBLICIDAD SA	Management and admin services	70,000.00
Ecuador	MAURO VINICIO GALLEGOS HERRERA	Musical instruments and arts and crafts	66,240.00
Ecuador	PANATLANTIC LOGISTICS SA	Management and admin services	40,000.00
Ecuador	PANATLANTIC LOGISTICS SA	Transportation, storage, mail services	45,000.01
Ecuador	SANI GROUP SC	Building and maintenance services	90,000.00
Ecuador	Telserc3 Del Ecuador	Management and admin services	159,000.00
Ecuador	WASHINGTON ZURITA CADENA	Apparel, luggage and personal care	38,667.50
Egypt	Above and Below	Editorial, design, graphic services	61,304.49
Egypt	Adway advertising agency	Management and admin services	34,560.40
Egypt	Al Ahram Commercial Press	Published products	41,824.57
Egypt	Al masah	Engineering and research services	30,381.46
Egypt	Arx Egypt	IT and communications equipment	122,595.08
Egypt	Bee Media Productions	Editorial, design, graphic services	222,826.77
Egypt	CID Consulting	Management and admin services	132,227.41
Egypt	El-Alamia	Musical instruments and arts and crafts	59,693.65
Egypt	Express Media Express Media	Editorial, design, graphic services	150,887.73
Egypt	Express Media Express Media	Management and admin services	163,780.25
Egypt	International Security	Management and admin services	50,142.53
Egypt	Kijamii	Editorial, design, graphic services	38,070.48
Egypt	Life Care Technology	Medical equipment	162,065.50
Egypt	Metropole-Advanced Printing Facilit	Published products	42,114.47
Egypt	Sumerge	Engineering and research services	46,200.00
Egypt	Techno Wireless	Editorial, design, graphic services	77,877.40
Egypt	Toyota Egypt	Motor vehicles and parts	135,200.00
El Salvador	HEMISFERIOS SA DE CV	Building and maintenance services	31,906.36
El Salvador	Impresos Diversos, S.A. de C.V.	Published products	60,180.00
El Salvador	Interalia LTDA de CV	Management and admin services	40,000.00
El Salvador	LTJ El Salvador, S.A. de C.V.	Management and admin services	37,082.08
Equatorial Guinea	Ecodes Services S.L	Building and maintenance services	50,353.82
Equatorial Guinea	Guinegrafik SI	Published products	30,470.02
Equatorial Guinea	Sofitel Malabo Sipopo Le Golf	Travel, food and lodging	51,314.88
Eritrea	AFRICA CAR RENTAL	Travel, food and lodging	115,003.17
Eritrea	Diyo Cleaning And Gardening Service	Building and maintenance services	30,719.95
Eritrea	LILO TRANSPORT	Transportation, storage, mail services	46,537.58
Eritrea	Lilo Transport Plc	Transportation, storage, mail services	45,293.43
Eritrea	Warsa Interprises Plc	Public order and security services	117,829.84
Ethiopia	Abaderway International	IT and communications equipment	35,958.30
Ethiopia	ABH Services PLC	Engineering and research services	294,725.69
Ethiopia	ABH Services PLC	Management and admin services	203,329.08
Ethiopia	Abyssinian Flight Services PLC	Transportation, storage, mail services	50,973.71
Ethiopia	Africa Printing PLC	Published products Transportation, storage, mail services	654,035.18
Ethiopia	Akakas Logistics PLC	Transportation, storage, mail services	415,326.50
Ethiopia	Alta Computec PLC ANM Swiss Industries PLC	Engineering and research services	146,236.91
Ethiopia		Medical equipment	91,547.60
Ethiopia	ANM Swiss Industries PLC	Tools and general machinery	161,603.08
Ethiopia Ethiopia	Argon Trading	Medical equipment	134,272.26
Ethiopia	Argon Trading Argon Trading	Musical instruments and arts and crafts Office equipment	117,219.19 241,474.30
Ethiopia	Atlantic Freight Transport	Transportation, storage, mail services	
Ethiopia	Atlantic Freight Transport AVON Industries Plc	Tools and general machinery	1,617,098.27 137,244.68
шпоріа	AVOIN III LUUSUIGS FILO	rools and general machinery	131,244.00



Location of supplier UNICEF continued	Supplier name	Category description	PO value (USD)
Ethiopia	Bags Family Construction	Structures, construction components	542,311.32
Ethiopia	BDS Center for Development	Engineering and research services	232,159.77
Ethiopia	Bigeta Businness PLC	Building and maintenance services	156,093.12
Ethiopia	Birtukan Tsegaye Yilma	Musical instruments and arts and crafts	77,410.26
Ethiopia	Birtukan Tsegaye Yilma	Published products	237,125.23
Ethiopia	C.B.B.G. Private Limited Company	Structures, construction components	80,664.42
Ethiopia	Central Printing Press PLC	Published products	761,193.33
Ethiopia	Citrus International Trading Plc	Tools and general machinery	83,375.37
Ethiopia	DAB Development Research and	Engineering and research services	183,091.71
Ethiopia	Debre Berhan Blanket Factory Plc	Structures, construction components	333,123.49
Ethiopia	Derba Drilling & Hydrology PLC	Building and maintenance services	489,843.64
Ethiopia	Double S Business Group	Structures, construction components	73,821.63
Ethiopia	DROGA PHARMA PLC	Medical equipment	72,776.62
Ethiopia	Edomias International PLC	Management and admin services	179,720.43
Ethiopia	Eleni Admassu BC	Building and maintenance services	495,473.61
Ethiopia	Elixir Research and Consultancy PLC	Management and admin services	375,729.63
Ethiopia	EMAH Social Development Consulting	Engineering and research services	79,449.70
Ethiopia	Ethioder PLC	Transportation, storage, mail services	61,823.78
Ethiopia	Ethioder PLC	Travel, food and lodging	101,421.52
Ethiopia	Fame Leather & CaNVas Sewing	Medical equipment	57,864.23
Ethiopia	Fedwin Transport & Construction Co	Travel, food and lodging	239,030.76 279,137.95
Ethiopia Ethiopia	GED Pvt Ltd Co	Published products	,
Ethiopia	GILA Construction	Building and maintenance services	154,844.00
Ethiopia Ethiopia	Haset Car Rental Agency	Travel, food and lodging	30,551.68 958,534.02
Ethiopia	Hashim Mustefa Transport Helena Soap Factory	Transportation, storage, mail services Tools and general machinery	286,411.28
Ethiopia	Hilina Enriched Foods PLC	Medical equipment	5,358,103.28
Ethiopia	Hussen Olad Hirsi Transport Service	Travel, food and lodging	142,404.99
Ethiopia	Hydro Construction and Engineering Co. Ltd.	Building and maintenance services	1,000,528.42
Ethiopia	ICM Communication PLC	Editorial, design, graphic services	40,391.71
Ethiopia	IDIL Transport & Trade PLC	Travel, food and lodging	279,392.36
Ethiopia	IMAGE ENTERPRISE PLC.	Published products	88,978.87
Ethiopia	Jarco Consulting PLC	Engineering and research services	116,991.01
Ethiopia	Kaluworks Ethiopia PLC	Medical equipment	176,917.65
Ethiopia	KK Building Contractor	Building and maintenance services	130,283.91
Ethiopia	Lonadd Consultancy PLC	Building and maintenance services	78,539.22
Ethiopia	Lonadd Consultancy PLC	Engineering and research services	554,840.25
Ethiopia	Lonadd Consultancy PLC	Management and admin services	1,895,011.86
Ethiopia	Magan General Construciton and	Building and maintenance services	134,736.04
Ethiopia	Mahavir Industries PLC	Tools and general machinery	112,207.87
Ethiopia	MAKIB CONSTRUCTION	Building and maintenance services	122,130.59
Ethiopia	Maksun Industry PLC	Tools and general machinery	535,711.77
Ethiopia	Maky TX Trading	Musical instruments and arts and crafts	46,795.47
Ethiopia	Mandhana Industries PLC	Tools and general machinery	576,843.84
Ethiopia	Mariamseba Sanitary Products Factory	Tools and general machinery	49,973.59
Ethiopia	Master Printing Press PLC	Published products	39,061.41
Ethiopia	Mekonnen Seid Private Freight	Transportation, storage, mail services	363,058.36
Ethiopia	Midastouch Communications PLC	Editorial, design, graphic services	48,570.42
Ethiopia	Minaye Plc	Office equipment	55,954.21
Ethiopia	Moenco	Management and admin services	147,569.54
Ethiopia	National Oil Ethiopia PLC	Fuels and lubricants etc.	53,170.05
Ethiopia	Negati Textile Factory PLC	Structures, construction components	457,054.94
Ethiopia	New Generation Log. & HR Man. PLC	Management and admin services	372,223.80
Ethiopia	Nolot Professionals Business PLC	Engineering and research services	65,047.84
Ethiopia	Plan Ethiopia	Building and maintenance services	373,140.27
Ethiopia	Population Service International	Medical equipment	95,816.34
Ethiopia	Population Services International	Tools and general machinery	852,817.29
Ethiopia	Qits Inspection Plc	Engineering and research services	30,305.90
Ethiopia	Rabco General Construction PLC	Building and maintenance services	328,630.95
Ethiopia Ethiopia	Region 5 Transport & Construction	Transportation, storage, mail services	297,774.76
Ethiopia Ethiopia	Region 5 Transport & Construction	Travel, food and lodging	857,555.42
Ethiopia Ethiopia	Rehobot Printers PLC Rias Furniture	Published products Structures, construction components	295,597.26 31,849.94
	Rift Valley Water Technology PLC		702,870.59
Ethiopia Ethiopia	Roto Tanks PLC	Tools and general machinery Tools and general machinery	145,006.11
Ethiopia	Royal Service Ethiopia PLC	Editorial, design, graphic services	48,900.31
Ethiopia	SAB Drilling and Water Works PLC	Building and maintenance services	674,382.07
Ethiopia	SAK Business & Personal Development	Engineering and research services	660,128.29
Ethiopia	SAK Business & Personal Development	Management and admin services	87,780.18
Ethiopia	Sebhatu & Sons Prop. Admin. & Sec. Serv. PLC	Management and admin services	51,623.29
Ethiopia	Sebhatu & Sons Prop. Admin. & Sec. Serv. PLC	Transportation, storage, mail services	34,999.84
Ethiopia	Securicor Ethiopia P L.C	Management and admin services	30,568.11
Ethiopia	Shimelis H/Yesus General Contractor	Building and maintenance services	78,961.46
Ethiopia	Sky Building Construction	Building and maintenance services	346,187.16
Ethiopia	Sof Omar Tour & Travel PLC	Transportation, storage, mail services	91,236.45
Ethiopia	Stamina General Trading PLC	Tools and general machinery	71,657.21
Ethiopia	Star Printing Press	Published products	111,724.30
Ethiopia	TAWAKAL GENERAL CONSTRUCTION	Building and maintenance services	219,230.11
Ethiopia	Technostyle PLC	Office equipment	50,132.89
Ethiopia	Tesfalem Kiflu BC	Building and maintenance services	166,679.01
Ethiopia	Tewodros Tefera Car Rental	Transportation, storage, mail services	533,153.94
Ethiopia	Tewodros Tefera Car Rental	Travel, food and lodging	251,028.24
Ethiopia	The Emerald Addis Hotels Plc	Travel, food and lodging	39,737.82
Ethiopia	Tinsae Brothers Human Resource Supplay Share Co		38,473.66



Location of supplier UNICEF continued	Supplier name	Category description	PO value (USD)
Ethiopia	Tulu Dadi General Trading PLC	Published products	57,032.68
Ethiopia	Universal Electronics PLC	Building and maintenance services	31,369.17
Ethiopia	VARIETY ELECTRO MECHANICAL ENGINEER	Management and admin services	60,105.60
Ethiopia	Wagtech Ethiopia	Tools and general machinery	38,467.25
Ethiopia	Waterfront Consultants	Building and maintenance services	45,478.03
Ethiopia	Woldoba Global Plc	Tools and general machinery	44,476.19
Ethiopia	Yifredew Abreham Building and Water	Building and maintenance services	2,030,983.31
Ethiopia	Zeleman Production PLC	Editorial, design, graphic services	34,567.90
Fiji .	Asco Motors	Office equipment	37,583.04
Fiji	Bollore Logistics Fiji Limited	Transportation, storage, mail services	64,079.18
Fiji	C J Patel (Pacific) Limited	Office equipment	45,376.75
Fiji	C.K. Patel & Co	Office equipment	30,146.34
Fiji	CBS Power Solutions	Building and maintenance services	178,353.73
Fiji	Clay Energy Limited	Building and maintenance services	107,443.65
Fiji	Communications Fiji Ltd	Editorial, design, graphic services	42,250.00
Fiji	Fiji Broadcasting Corporation	Editorial, design, graphic services	61,980.39
Fiji	Pasifika Communications	Editorial, design, graphic services	44,263.42
Fiji	Powerlite (Fiji) Limited	Building and maintenance services	298,070.73
Fiji	Quality Print Ltd	Office equipment	99,293.70
Fiji	Seniniu and Babasiga Limited	Office equipment	35,121.95
Fiji	Shangri-la's Fijian Resort & Spa	Travel, food and lodging	64,097.28
Fiji	Star Printery Ltd	Office equipment	33,782.66
Fiji	The Grand Pacific Hotel	Travel, food and lodging	40,774.42
Fiji	Williams Gosling Ltd	Transportation, storage, mail services	112,505.05
Finland	Naps Solar Systems Oy	IT and communications equipment	2,317,891.96
Finland	Pa-Hu Oy	Medical equipment	680,730.68
Finland	Porkka Finland Oy	Medical equipment	1,629,184.70
Finland	Sademan Oy	Medical equipment	35,960.04
Finland	University of Helsinki	Editorial, design, graphic services	39,985.00
France	Africasoins SAS	Pharmaceuticals, contraceptives, vaccines	488,979.08
France	AMSYCOM	Building and maintenance services	83,365.67
France	Apelem Groupe DMS	Medical equipment	372,067.04
France	Bayer SAS	Medical equipment	805,285.00
France	Bio-Rad Laboratories	Medical equipment	197,673.47
France	Cayambe Partners	Management and admin services	48,150.00
France	CENTRE INTERNATIONAL	Engineering and research services	294,003.60
France	Centre International de Pedagogie	Management and admin services	37,517.00
France	Cepheid HBDC	Laboratory and testing equipment	1,676,276.00
France France	Claire Mabille	Editorial, design, graphic services	74,074.01 32,421.02
	Claire Mabille CREATE	Published products Management and admin continues	71,000.00
France France	CTT Consultants Technolgie	Management and admin services Musical instruments and arts and crafts	50,167.22
France	DELOITTE Conseil	Engineering and research services	43,601.36
France	DELOITTE Conseil	Management and admin services	169,747.00
France	Economat De L'Armee	Medical equipment	63,547.17
France	EL AZZOUNI Couseil Pour Les Affaire	Management and admin services	144,000.00
France	France Volontaires	Management and admin services	113,963.11
France	G Feron E De Clebsattel SA	Apparel, luggage and personal care	219,426.59
France	Hachette Livre International	Published products	57,879.97
France	Hydroconseil	Engineering and research services	1,311,407.43
France	IEC Telecom	Engineering and research services	216,471.73
France	IEC Telecom	Financial and insurance services	57,919.58
France	IEC Telecom	IT and communications equipment	584,598.36
France	INSEAD	Engineering and research services	41,320.00
France	Institut Bioforce Développement	Management and admin services	83,129.86
France	Institut De Recherche Pour le Développement	Engineering and research services	255,128.18
France	Interforum	Editorial, design, graphic services	399,150.74
France	Interforum	Musical instruments and arts and crafts	925,884.06
France	KALIBAO	Engineering and research services	30,928.96
France	La troisième porte à gauche	Editorial, design, graphic services	83,775.00
France	Labaronne-Citaf SAS	Tools and general machinery	334,975.69
France	Laboratoire Renaudin	Pharmaceuticals, contraceptives, vaccines	819,898.85
France	Le Zébu francophone	Published products	264,100.00
France	Lms World Water Treatment	Tools and general machinery	154,105.49
France	Médécins Sans Frontières	Published products	321,195.33
France	Millipore	Tools and general machinery	288,088.76
France	MOVE 4 MORE SAS	Engineering and research services	90,000.00
France	Nutriset SAS	Medical equipment	34,382,130.28
France	Nutriset SAS	Pharmaceuticals, contraceptives, vaccines	470,485.89
France	OECD	Engineering and research services	170,197.06
France	Orange Logic Europe Sarl	Management and admin services	87,600.00
France	Peme-Gourdin SAS	Building and maintenance services	64,912.28
France	Prezioso Linjebygg	Building and maintenance services	52,636.69
France	PricewaterhouseCoopers Advisory	Management and admin services	50,977.05
France	Pronal SA	Tools and general machinery	179,553.10
France	Renault Trucks	Motor vehicles and parts	1,469,846.69
France	Rights On	Management and admin services	88,915.55
France	Sa Novacom Services	Building and maintenance services	32,414.04
France	Sa Novacom Services	IT and communications equipment	71,350.00
France	Sa Novacom Services	Office equipment	72,160.00
France	Sanofi Pasteur	Pharmaceuticals, contraceptives, vaccines	101,629,218.24
France	Savonnerie De L'Atlantique	Tools and general machinery	81,620.53
France	Société Editrice du Monde	Editorial, design, graphic services	79,365.08
France	Sofip Export	IT and communications equipment	33,578.95



Location of supplier UNICEF continued	Supplier name	Category description	PO value (USD)
France	Sofip Export	Musical instruments and arts and crafts	188,535.84
France	Sofip Export	Office equipment	638,400.54
France	Sofip Export	Structures, construction components	39,044.59
France	Sofreco	Engineering and research services	641,750.00
France	Spengler SAS	Medical equipment	48,298.98
France	SYNERGIES COOPERATION	Engineering and research services	30,685.00
France	UNESCO-IIEP	Management and admin services	218,426.20
France	Vergnet Hydro	Tools and general machinery	1,076,947.02
France	Women and Health Alliance	Management and admin services	70,609.00
France	Zhendre SA	Medical equipment	815,498.11
Gabon	Duplex Metal	Building and maintenance services	31,763.58
Gambia	Elton Gambia	Fuels and lubricants etc.	46,407.47
Georgia	Action Global Communications Ltd	Editorial, design, graphic services	124,870.95
Georgia	Consulting and IT Innovations	Management and admin services	71,580.74
Georgia	Curatio International Foundation	Engineering and research services	121,104.00
Georgia	Individual Enterpreneur Rigvava N.I	Medical equipment	111,850.37
Georgia	NGS group	IT and communications equipment	34,153.39
Georgia	The Universal Consulting	Management and admin services	224,275.21
Georgia	The Universal Consulting	Travel, food and lodging	34,551.91
Georgia	Toyota Caucasus LLC	Motor vehicles and parts	62,200.00
Georgia	Toyota Center Tegeta LTD	Motor vehicles and parts	30,768.10
Georgia	Vesta Ltd	Published products	32,807.41
Germany	3B Scientific Gmbh	Musical instruments and arts and crafts	182,288.09
Germany	Abbott GmbH & Co KG	Medical equipment	51,111.23
Germany	B Braun Melsungen AG	Pharmaceuticals, contraceptives, vaccines	407,561.36
Germany	Bioanalyt	Medical equipment	182,623.62
Germany	Chempatex Medizinische	Medical equipment	1,934,420.90
Germany	Demokratie & Dialog E.V.	Engineering and research services	75,714.78
Germany	Demokratie & Dialog E.V.	Management and admin services	205,006.00
Germany	Farmingtons Automotive GmbH	Motor vehicles and parts	1,362,410.80
Germany	Fleischhacker GmbH & Co KG	Laboratory and testing equipment	4,290,317.85
Germany	Fleischhacker GmbH & Co KG	Medical equipment	3,584,052.49
Germany	GITEC Consult GmbH	Management and admin services	2,922,315.00
Germany	GWE pumpenboese GmbH	Tools and general machinery	80,020.05
Germany	Henke-Sass Wolf GmbH	Medical equipment	270,353.67
Germany	Hexal AG	Pharmaceuticals, contraceptives, vaccines	91,232.78
Germany	HP Gauff Ingenieure GmbH and Co KG	Building and maintenance services	137,425.00
Germany	Hyserve GmbH & Co Kg	Tools and general machinery	61,064.66
•	Information Multimedia Communication		
Germany Germany	KBI Kunststoffbeutel Produktions GmbH & Co	Management and admin services	223,523.20 1,161,102.31
•		Pharmaceuticals, contraceptives, vaccines	
Germany	KD Medical GmbH Hospital Products	Medical equipment	4,905,826.32
Germany	Lomapharm Rudolf Lohmann GmbH KG	Pharmaceuticals, contraceptives, vaccines	4,688,254.84
Germany	M. Schilling GmbH	Medical equipment	108,654.00
Germany	Mannheimer Zentrum fur Evaluation	Engineering and research services	331,085.96
Germany	MayCoach and Company	Management and admin services	869,072.00
Germany	Motorenfabrik Hatz GmbH & Co Kg	Tools and general machinery	53,581.81
Germany	Phaesun GmbH	Tools and general machinery Musical instruments and arts and crafts	222,524.80
Germany Germany	PONS GmbH		63,246.44 1,763,711.86
,	Promens Packaging GmbH	Tools and general machinery	
Germany	Rotexmedica GmbH	Pharmaceuticals, contraceptives, vaccines	424,196.22
Germany	Rudolf Riester GmbH Seca GmbH & Co KG	Medical equipment	31,500.00
Germany		Medical equipment	1,507,036.94
Germany	Smurfit Kappa GmbH	Tools and general machinery	485,686.60
Germany	Smurfit Kappa Wellpappenwerk Waren	Tools and general machinery	70,094.66
Germany	solar23 GmbH	Tools and general machinery	208,481.04
Germany	Speedliner Mobility GmbH	Motor vehicles and parts	166,172.00
Germany	Teamviewer Gmbh	IT and communications equipment	69,654.24
Germany	Tintometer GmbH	Tools and general machinery	190,415.32
Germany	Troge Medical GmbH	Medical equipment	205,058.43
Germany	VitMin Lab	Engineering and research services	50,565.00
Ghana	ABDULLAHI A.S. LIMITED	Motor vehicles and parts	150,846.34
Ghana	AHENFIE FURNITURE WORKS	Office equipment	57,168.79
Ghana	Alive & Kicking Ghana	Musical instruments and arts and crafts	30,247.01
Ghana	All Good Books Limited	Published products	179,290.59
Ghana	Aqua Safari Resort	Travel, food and lodging	40,082.59
Ghana	Associates for Change	Engineering and research services	134,887.15
Ghana	Buck Press Ltd	Office equipment	31,323.61
Ghana	Buck Press Ltd	Published products	46,943.68
Ghana	Caford Consult	Engineering and research services	48,770.53
Ghana	Callprint Ltd	Published products	88,526.81
Ghana	CHANCES HOTEL LIMITED	Travel, food and lodging	77,720.67
Ghana	CREATURES	Editorial, design, graphic services	168,181.82
Ghana	Department of Civil Engineering,	Management and admin services	73,535.13
Ghana	Dept of Nutrition and Food Science	Management and admin services	589,741.13
Ghana	Duraplast Ltd.	Published products	223,255.81
Ghana	Franbert Construction Ltd	Building and maintenance services	43,578.94
Ghana	Golden Tulip Kumasi City	Travel, food and lodging	185,262.61
Ghana	Goleden Bean Hotel	Travel, food and lodging	43,795.88
Ghana	Gs Telecom Ghana Ltd	Engineering and research services	56,492.04
Ghana	Hardcopy Ltd	Published products	199,426.98
Ghana	Ipsos Ltd	Engineering and research services	146,832.68
Ghana	ISAAC BOOKS AND STATIONERY SERVICES	Published products	70,097.57
Ghana	Kinaj Consulting Services	Management and admin services	156,656.19
Ghana	La Palm Royal Beach Hotel	Travel, food and lodging	35,111.20



Location of supplier UNICEF continued	Supplier name	Category description	PO value (USD)
Ghana	LITSWORTH IMPEX	Office equipment	80,050.50
Ghana	Lowe Lintas Ghana	Editorial, design, graphic services	1,038,733.12
Ghana	Maple Consult	Engineering and research services	80,900.91
Ghana	Masterman Publications Ltd	Published products	55,859.22
Ghana	Multiple Concepts		302,742.28
		Editorial, design, graphic services	
Ghana	Navrongo Health Research Centre	Management and admin services	38,220.79
Ghana	Ogilvy Ghana Limited	Editorial, design, graphic services	967,229.55
Ghana	PricewaterhouseCoopers (Ghana) Ltd	Financial and insurance services	121,276.00
Ghana	PricewaterhouseCoopers (Ghana) Ltd	Management and admin services	247,631.68
Ghana	Pro Web	Published products	35,559.53
Ghana	Publicis West Africa	Editorial, design, graphic services	540,772.84
Ghana	Royal Crown Press Ltd	Published products	253,957.04
Ghana	Sam Woode Limited	Published products	30,803.61
Ghana	Sharp Impressions	Published products	343,077.60
Ghana	STB McCann	Editorial, design, graphic services	123,220.57
Ghana	Techmerge Limited	Management and admin services	43,822.49
Ghana	TNS RMS International Ghana Limited	Engineering and research services	109,348.26
Ghana		Published products	60,929.40
	Type Voto Mobile	•	
Ghana		Editorial, design, graphic services	90,030.00
Ghana	Voto Mobile	Engineering and research services	50,640.00
Greece	Demo SA Pharmaceutical Industry	Pharmaceuticals, contraceptives, vaccines	2,123,682.13
Greece	Hellenic Nat. Commitee UNICEF	Management and admin services	129,850.99
Grenada	CHARLES & ASSOCIATES INC.	Engineering and research services	56,180.00
Guatemala	EDYMA, S.A.	Management and admin services	221,624.57
Guatemala	Facultad Latinoamericana de Ciencia	Management and admin services	31,270.31
Guatemala	Gandara y Asociados S A	Engineering and research services	65,813.31
Guatemala	Instituto Centroamericano De Estudios Fiscales (Icefi)	Engineering and research services	33,850.00
	INSTITUTO DE NUTRICION DE CENTRO AM	<u> </u>	
Guatemala		Engineering and research services	219,007.39
Guatemala	IRIPAZ	Engineering and research services	51,859.33
Guatemala	Jmatute	Engineering and research services	42,712.12
Guatemala	Mas Pro	Engineering and research services	41,107.95
Guatemala	Multiservicios Sosa	Building and maintenance services	36,375.21
Guatemala	Realizacion Programas Comerciales	Engineering and research services	42,094.12
Guinea	Africa Germany	Building and maintenance services	61,324.81
Guinea	Akrah Mahmoud Mahmoud	Engineering and research services	44,084.09
Guinea	AMA Guinee		
		Building and maintenance services	169,433.56
Guinea	AMA Guinee	Transportation, storage, mail services	49,035.80
Guinea	Association Tinkisso Eau Nutrition	Tools and general machinery	182,002.28
Guinea	Bombay Industries	Tools and general machinery	232,617.06
Guinea	Build Africa	Building and maintenance services	116,365.38
Guinea	CFAO Motors Sarl	Management and admin services	35,086.86
Guinea	Dalta	Published products	40,638.97
Guinea	EDF	Building and maintenance services	101,680.31
Guinea	EHC - ENTREPRISE HORIZON CONSTRUCTI	Building and maintenance services	43,455.92
Guinea	Elec 2000	Musical instruments and arts and crafts	32,665.84
Guinea			
	Elec 2000	Office equipment	102,595.82
Guinea	Emerging Markets Communications LLC	Engineering and research services	114,881.22
Guinea	Ets KARAOUNI HOUSSEIN	IT and communications equipment	172,931.08
Guinea	Geosols International Guinee SA	Building and maintenance services	352,639.34
Guinea	GIC MALI	Management and admin services	48,579.95
Guinea	GROUP DELTA LOG	Management and admin services	37,019.66
Guinea	GROUP DELTA LOG	Transportation, storage, mail services	42,037.66
Guinea	Guitrab	Building and maintenance services	44,439.81
Guinea	Hotimex	Office equipment	84,325.99
Guinea			
	Infographie 2000	Published products	130,399.41
Guinea	Ing & Realisations Africaines Iraf	Engineering and research services	40,707.86
Guinea	Moka Express	Management and admin services	72,351.52
Guinea	MOLY TRAVAUX	Building and maintenance services	537,292.91
Guinea	NAFA DYAMA CONSTRUCTION SARL	Motor vehicles and parts	68,012.15
Guinea	Orange Guinee	Engineering and research services	31,842.88
Guinea	Riviera Royal Hotel	Travel, food and lodging	98,350.68
Guinea	Savonnerie Alpha SA	Tools and general machinery	69,652.82
Guinea	Sichuan Geotechnique Guinee SA	Building and maintenance services	147,311.48
Guinea	Socitech Guinee	Engineering and research services	49,254.48
		• •	
Guinea	SOGEDI	Medical equipment	34,953.53
Guinea	Stratheg	Building and maintenance services	30,181.71
Guinea	Topaz Multindustries	Tools and general machinery	119,512.25
Guinea	Total Guinee	Fuels and lubricants etc.	155,581.84
Guinea	Zatco GC SARL	Transportation, storage, mail services	168,781.47
Guinea Bissau	Adulai BADORA SARL	Transportation, storage, mail services	40,559.16
Guinea Bissau	Azalai Hotel 24 De Setembro	Travel, food and lodging	31,991.52
Guinea Bissau	Baleeira Sarl	Building and maintenance services	94,487.45
Guinea Bissau		-	
	Barrote Construcao SARL	Building and maintenance services	548,723.56
Guinea Bissau	CEFAC	Building and maintenance services	288,140.49
Guinea Bissau	ERCANO	Building and maintenance services	491,111.20
Guinea Bissau	Hydro-genie Sarl	Building and maintenance services	155,337.72
Guinea Bissau	Imad Mazeh	Musical instruments and arts and crafts	63,078.69
Guinea Bissau	MACA MADEIRA Lda.	Musical instruments and arts and crafts	59,871.66
Guinea Bissau	Mencor, Lda	Office equipment	160,601.90
Guinea Bissau	Pama Construcoes	Building and maintenance services	178,624.69
		-	
Guinea Bissau	Rogerio G.E.S. Reis	Transportation, storage, mail services	60,384.12
Guyana	Security Alliance	Public order and security services	64,262.55
Haiti	Access Haiti	Engineering and research services	40,335.00
Haiti	Acra Petionville	Structures, construction components	52,200.00



Location of supplier UNICEF continued	Supplier name	Category description	PO value (USD)
Haiti	Acra Petionville	Tools and general machinery	135,000.00
Haiti	ATELIER ORESTE ATOR	Musical instruments and arts and crafts	380,485.71
Haiti	ATELIER ORESTE ATOR	Transportation, storage, mail services	33,653.80
Haiti	Best Choice Transportation Services	Travel, food and lodging	89,266.13
Haiti	Best Deal Car Rental	Travel, food and lodging	82,125.00
Haiti	CINE INSTITUTE	Editorial, design, graphic services	33,670.86
Haiti	Cleveland Manufacturing SA	Structures, construction components	50,000.00
Haiti	Compagnie De Distribution	Tools and general machinery	200,489.60
Haiti	Delog Services	Published products	59,675.00
Haiti	Editions des Antilles	Published products	49,600.00
Haiti	Haiti International Forwarding	Travel, food and lodging	127,780.00
Haiti	HAYTIAN TRACTOR	Office equipment	39,409.10
Haiti	IHFOSED	Engineering and research services	80,817.20
Haiti	Imprimerie Le Natal	Published products	71,185.00
Haiti	JOCA EBENISTERIE	Musical instruments and arts and crafts	68,880.00
Haiti	Klean-X Sa	Building and maintenance services	45,111.50
Haiti	Les Ateliers Oreste	Building and maintenance services	63,250.38
Haiti	Maison Henri Deschamps	Musical instruments and arts and crafts	73,548.16
Haiti	Meds & Food for Kids in Haiti	Medical equipment	2,285,648.36
Haiti	Mica S.A	Apparel, luggage and personal care	95,300.00
Haiti	Office Star	Office equipment	63,810.92
Haiti	PAP Securite Services	Public order and security services	143,275.00
Haiti	SOCOPROSA	Travel, food and lodging	41,500.00
Haiti	Sodec International	Management and admin services	67,884.69
Haiti	SOGEPLAST S A	Musical instruments and arts and crafts	282,742.50
Haiti	Thompson Electronics S.A.	IT and communications equipment	41,480.92
Haiti	Triompson Electronics S.A. Total Haiti SA		
наiti Haiti		Fuels and lubricants etc.	112,447.23 46,614.00
	Unigestion Holding SA Asociacion Red de Desarrollo Sosten	Engineering and research services	·
Honduras		Editorial, design, graphic services	71,871.77
Honduras	COMUNICA	Editorial, design, graphic services	58,337.78
Hungary	Accor Pannonia Hotels Zrt Mercure	Travel, food and lodging	40,445.44
Hungary	Budapest Institute for Policy	Engineering and research services	31,022.00
Hungary	HP Inc Magyarorszag Kft	Management and admin services	79,842.87
Hungary	Hungarian Helsinki Committee	Engineering and research services	47,682.00
Hungary	Infosector Kft	IT and communications equipment	40,841.50
Hungary	Innovation Next Door Kft.	Editorial, design, graphic services	30,855.00
Hungary	Jobsgarden-ITJobs Szemelyzeti Tanac	Management and admin services	246,150.00
Hungary	Magyar Telekom PLC	Engineering and research services	30,328.59
Hungary	Nador Rendszerhaz Kft	IT and communications equipment	55,193.50
Hungary	Neudoerfler Office Systems Kft	Office equipment	33,143.14
Hungary	Paper-Form Kft	Musical instruments and arts and crafts	53,547.11
Hungary	Pulilab Studio Kft.	Engineering and research services	478,916.00
Hungary	SavillsIM Ingatlankezelesi Kft	Building and maintenance services	35,516.47
Hungary	Terre des hommes in Hungary	Engineering and research services	36,270.00
India	Ab Imaging And Prints Pvt.Ltd	Editorial, design, graphic services	143,831.78
India	Academy for Media Learning Pvt Ltd	Editorial, design, graphic services	42,704.61
India	Acme Formulation Pvt Ltd	Pharmaceuticals, contraceptives, vaccines	35,625.60
India	Advantage Services	Travel, food and lodging	109,763.25
India	Ajanta Pharma Ltd	Pharmaceuticals, contraceptives, vaccines	4,717,436.00
India	Ajay Industrial Corp	Tools and general machinery	3,348,260.01
India	Alkem Laboratories Ltd.	Pharmaceuticals, contraceptives, vaccines	42,525.00
India	Amaltas Consulting Private Limited	Engineering and research services	48,454.30
India	AOV International	Medical equipment	140,368.40
India	Apex International	Medical equipment	84,415.97
India	Arm Infoserve India Pvt. Ltd.	IT and communications equipment	46,508.02
India	Ashirbad Inf. Ser.and Facilities Man. Pvt Ltd	Building and maintenance services	359,862.57
India	Asian Hotels (North) Limited	Travel, food and lodging	82,941.38
India	Attitude	Management and admin services	118,620.97
India	Attitude	Travel, food and lodging	500,072.26
India	Aurobindo Pharma Ltd	Pharmaceuticals, contraceptives, vaccines	5,360,184.21
India	Australian Council for Educational	Management and admin services	92,405.18
India	Avalon Information Systems Pvt Ltd	Engineering and research services	155,581.14
India	Azury Communications	Travel, food and lodging	39,197.58
India	Bace Marketing Pvt Ltd	Travel, food and lodging	674,808.04
India	Bafna Pharmaceuticals Ltd	Pharmaceuticals, contraceptives, vaccines	255,662.00
India	Balaji Scan Private Limited	Editorial, design, graphic services	41,976.37
India	Baldev Woollen International	Medical equipment	670,719.00
India	BBC Media Action (India) Ltd	Editorial, design, graphic services	396,214.42
India	Bhabani Print and Publications	Editorial, design, graphic services	85,567.12
India	Bharat Biotech International Ltd	Pharmaceuticals, contraceptives, vaccines	14,441,423.75
India	Bharti Airtel Ltd	Engineering and research services	100,618.79
India	Biological E Ltd	Pharmaceuticals, contraceptives, vaccines	72,410,750.00
India	Blow Kings	Medical equipment	805,573.15
India	Breatheeasy Consultants Pvt Ltd	Office equipment	33,993.12
India	Buhariwala Logistics	Transportation, storage, mail services	91,358.59
India	Cadila Pharmaceuticals Ltd	Pharmaceuticals, contraceptives, vaccines	978,783.00
India	Calibre Chemicals Pvt Ltd	Medical equipment	737,650.00
India	Carrot Communications	Editorial, design, graphic services	75,397.36
India	CATALYST MANAGEMENT	Editorial, design, graphic services	73,303.24
India	CBS All India Radio Cuttack	Editorial, design, graphic services	42,703.75
India	Center For Communication And Change India	Editorial, design, graphic services	215,118.22
India	Centre For Advocacy and Communication Pvt Ltd	Engineering and research services	88,915.65
India	Centre for Media Studies	Engineering and research services	70,189.29
India	Centre for Science of Student Learn	Management and admin services	44,212.42
	Old Salanda of Olddon't Lodin		77,212.72



Location of supplier UNICEF continued	Supplier name	Category description	PO value (USD)
India	Cipla Ltd	Pharmaceuticals, contraceptives, vaccines	2,616,142.29
India	CJ INTERNATIONAL HOTELS LIMITED	Travel, food and lodging	42,163.44
India	Claridges Hotel Pvt. Ltd.	Travel, food and lodging	101,130.20
India	Clinical Development Services Agenc	Engineering and research services	551,488.07
India	CLTS Foundation Global	Building and maintenance services	97,691.00
India	Communication Management Foundation	Editorial, design, graphic services	34,230.30
India	Compact India Pvt Ltd	Medical equipment	3,209,678.20
India	Contact Base	Editorial, design, graphic services	32,376.74
India	Contact Base	Management and admin services	41,772.35
India	Corporate Housekeeping Services	Building and maintenance services	57,590.38
India	Datamatics Global Services Ltd	Engineering and research services	731,307.04
India	DeLoitte Haskins & Sells LLP	Engineering and research services	161,174.00
India	DeLoitte Haskins & Sells LLP	Financial and insurance services	634,644.60
India	DeLoitte Haskins & Sells LLP	Management and admin services	210,432.81
India	Deloitte Touche Tohmatsu	Engineering and research services	194,517.25
India	DGM India Internet Marketing	Management and admin services	272,311.30
India	Dhanush InfoTech Private Limited	Engineering and research services	160,106.83
India	Digi Pro	Building and maintenance services	57,482.04
India	Drishti	Management and admin services	48,560.36
India	E-Zest Solutions Ltd	Engineering and research services	353,040.00
India	Education Quality Foundation	Engineering and research services	33,217.15
India	EIH Ltd.	Travel, food and lodging	61,654.35
India	Emcure Pharmaceuticals Ltd	Pharmaceuticals, contraceptives, vaccines	678,227.00
India	Ernst & Young Private Ltd	Engineering and research services	150,734.85
India	Ernst & Young Private Ltd	Management and admin services	76,439.98
India	Eru Consultants Pvt. Ltd. C/O Vimala Ramachandran	Engineering and research services	98,392.00
India	Eyewash	Editorial, design, graphic services	30,694.20
India	FDC Ltd	Pharmaceuticals, contraceptives, vaccines	1,518,320.21
	Feedback Foundation Trust		
India India	Fountainhead Solutions Pvt. Ltd	Management and admin services Editorial, design, graphic services	415,659.70 73,118.66
India	G4S Secure Solutions (India)	Public order and security services	502,822.26
India	Galentic Pharma (India) Pvt Ltd	Pharmaceuticals, contraceptives, vaccines	2,144,566.17
India	Gland Pharma Ltd	Pharmaceuticals, contraceptives, vaccines	260,900.00
India	Green Signal Bio Pharma Pvt Ltd	Pharmaceuticals, contraceptives, vaccines	1,274,894.00
India	Haffkine Bio-Pharmaceutical Corp	Pharmaceuticals, contraceptives, vaccines	9,122,500.00
India	HCL Technologies Ltd	Engineering and research services	382,440.00
India	Hetero Labs Ltd	Pharmaceuticals, contraceptives, vaccines	5,940,949.38
India	Hindustan Syringes & Medical	Medical equipment	8,695,240.29
India	Hindustan Thompson Associates Pvt	Editorial, design, graphic services	1,157,245.06
India	Hotel Chanakya	Travel, food and lodging	32,216.98
India	Hotel Hindusthan International	Travel, food and lodging	78,340.09
India	HOTEL QUEEN ROAD PVT. LTD.	Travel, food and lodging	44,632.68
India	IGI Marketcare	Management and admin services	147,720.42
India	IIHMR University	Management and admin services	89,470.48
India	IMRB International	Engineering and research services	1,216,499.33
India	Indeed Communications Pvt Ltd	Travel, food and lodging	37,128.18
India	India Tourism Development	Travel, food and lodging	32,412.18
India	Indo-Dane Textile Industries Pvt. L	Structures, construction components	197,657.60
India	Intas Pharmaceuticals Ltd	Pharmaceuticals, contraceptives, vaccines	839,683.98
India	lpca Laboratories Ltd	Pharmaceuticals, contraceptives, vaccines	2,331,899.52
India	IPE Global Pvt Ltd	Editorial, design, graphic services	142,414.48
India	IPE Global Pvt Ltd	Engineering and research services	482,521.48
India	IPE Global Pvt Ltd	Financial and insurance services	69,905.00
India	IPE Global Pvt Ltd	Management and admin services	8,766,165.96
India	Isobar, A division of Aegis	Management and admin services	128,846.96
India	Jagran Prakashan Ltd	Management and admin services	36,037.08
India	Jaiswal Battery Service	Building and maintenance services	38,435.77
India	Jaksons Limited	Medical equipment	96,660.38
India	Jmd Enterprises	Laboratory and testing equipment	30,302.66
India	Kaapro Management Solutions Pvt Ltd	Management and admin services	765,676.50
India	Kadence International Pvt Ltd	Engineering and research services	62,453.24
India	Kailash Paper CoNVersion (P) Ltd	Editorial, design, graphic services	31,172.64
India	Kaira District Co-operative	Medical equipment	156,600.00
India	Kalyani Media Group	Management and admin services	49,356.87
India	Kanam Latex Industries Pvt Ltd	Medical equipment	505,350.10
India	Kido Enterprises	Musical instruments and arts and crafts	37,913.60
India	Kitchen Essential	Tools and general machinery	196,237.00
India	KK Nag Ltd	Tools and general machinery	213,910.86
India	Knowledge Links	Management and admin services	142,511.55
India	LAW AND KENNETH SAATCHI AND SAATCHI	Management and admin services	46,171.10
India	LG Patsons Engineering Pvt. Ltd.	Office equipment	195,721.38
India	LG Patsons Engineering Pvt. Ltd. LG Patsons Engineering Pvt. Ltd.	Tools and general machinery	366,960.58
India	Lineage Hotels	Travel, food and lodging	89,877.41
India	Lochan & Co	Financial and insurance services	33,805.34
India	M/S Nilkamal Ltd	Medical equipment	221,203.88
India India			
	M/S Sports Land Overseas Pvt Ltd	Musical instruments and arts and crafts	508,140.00
India	Macleods Pharmaceuticals Ltd	Pharmaceuticals, contraceptives, vaccines	4,020,687.03
India	Magnon Solutions Pvt.Ltd	Management and admin services	33,348.41
India	MATRIX	Musical instruments and arts and crafts	33,019.03
India	MBI Kits International	Medical equipment	121,334.65
India	Medicare Industries	Tools and general machinery	57,820.00
India	Medopharm	Pharmaceuticals, contraceptives, vaccines	5,184,203.91
India	Meera and Ceiko Pumps Pvt Ltd	Tools and general machinery	316,054.60
India	Mepro Pharmaceuticals Pvt Ltd	Pharmaceuticals, contraceptives, vaccines	2,913,289.13



Location of supplier UNICEF continued	Supplier name	Category description	PO value (USD)
India	Metamorphosis Film Junction	Editorial, design, graphic services	36,114.87
India	Micro Labs Ltd	Pharmaceuticals, contraceptives, vaccines	4,973,317.77
India	Microware Computing & Consulting Pvt Ltd	Engineering and research services	35,178.30
India	Milan Laboratories (India) Pvt Ltd	Pharmaceuticals, contraceptives, vaccines	2,334,756.88
India	Modern Trading Corporation	Musical instruments and arts and crafts	41,441.38
India	Modicool Refrigeration Private Ltd	Building and maintenance services	108,724.33
India	Mudra Online Technologies Pvt Ltd	Editorial, design, graphic services	159,106.16
India	Mudra Online Technologies Pvt Ltd	Management and admin services	363,307.18
India	Mylan Laboratories Ltd	Pharmaceuticals, contraceptives, vaccines	8,103,944.78
India	N R Management Consultants India	Engineering and research services	72,289.15
India	Narang Medical Ltd	Medical equipment	276,448.24
India	Network for Engineering and Economics Research and Ma		402,363.31
India	New Concept Information Systems	Editorial, design, graphic services	215,491.07
India	New Concept Information Systems	Management and admin services	225,985.33
India	New Dilip and Company	Published products	106,131.55
India	Newtek Video Vision	Editorial, design, graphic services	35,509.40
India	Nielsen (India) Pvt Ltd	Engineering and research services	46,693.77
India	Nikhil Offset	Editorial, design, graphic services	241,922.30
India	Nutrivita Foods Pvt Ltd	Medical equipment	2,309,186.59
India	Ogilvy & Mather Pvt Ltd	Management and admin services	34,141.19
India	OLD WORLD HOSPITALITY	Travel, food and lodging	35,649.77
India	Orchid Biomedical Systems	Laboratory and testing equipment	87,323.50
India	Orchid Biomedical Systems	Medical equipment	73,425.00
India	Ori-Plast Limited	Tools and general machinery	138,105.00
India India	Oriental South Delhi Hotels Oxford Policy Management Ltd	Travel, food and lodging	74,477.35 48,911.62
	Oxford Policy Management Ltd	Engineering and research services Pharmaceuticals contracentives vaccines	
India	Panacea Biotec Ltd	Pharmaceuticals, contraceptives, vaccines	19,537,050.00
India	Paper Associates (India)	IT and communications equipment	48,299.58
India	Parkash Woollen Industries	Structures, construction components	129,024.00
India	Perfect Arts	Building and maintenance services	120,890.99
India	Piramal Enterprises Ltd	Medical equipment	6,974,082.31
India	Piramal Enterprises Ltd	Pharmaceuticals, contraceptives, vaccines	3,171,717.91
India	Poddar Screen Printers	Published products	204,815.80
India	Poly Medicure Ltd	Medical equipment	185,479.69
India	Pragati Development Consulting	Engineering and research services	143,901.25
India	Pragati Development Consulting	Management and admin services	1,835,625.08
India	Premier Medical Corp Ltd	Medical equipment	258,896.90
India	PricewaterhouseCoopers Pvt Ltd	Management and admin services	74,135.88
India	Primove Infrastructure	Management and admin services	59,161.15
India	Proactive Data Systems Pvt Ltd	Building and maintenance services	183,425.87
India	Professional Development Associates	Engineering and research services	42,696.02
India	Ps2 Consultants	Management and admin services	36,355.60
India	Qed Productions Private Ltd	Management and admin services	36,687.63
India	R K Swamy BBDO Pvt Ltd	Editorial, design, graphic services	210,424.77
India	RB Lamination Industries Pvt Ltd	Editorial, design, graphic services	270,131.17
India	Result Service Pvt Ltd	Management and admin services	59,773.61
India	Riddhi Management Services Private Limited	Engineering and research services	109,943.71
India	RN LABORATORIES PVT LTD	Pharmaceuticals, contraceptives, vaccines	83,417.60
India	Rothenberger India Pvt Ltd	Medical equipment	381,885.28
India	Rouge Communications	Editorial, design, graphic services	106,253.62
India	ROYALE de CASA	Travel, food and lodging	46,398.21
India	S H Associates	Building and maintenance services	36,888.76
India	Safexpress Private Limited	Transportation, storage, mail services	44,756.09
India	Sagar Electricals	Medical equipment	132,581.50
India	Sambodhi Research and	Engineering and research services	30,818.69
India	Samrat Offset Pvt. Ltd.	Editorial, design, graphic services	69,156.61
India	Serum Institute of India Ltd	Pharmaceuticals, contraceptives, vaccines	335,120,420.83
India	Shantha Biotechnics Ltd	Pharmaceuticals, contraceptives, vaccines	35,733,049.50
India	Shobikaa Impex Pvt Ltd	Medical equipment	8,197,259.20
India	Shriram Institute for Industrial Research	Management and admin services	70,749.24
India	Siddha Development Research	Engineering and research services	486,058.05
India	Sirmaxo Chemicals Pvt Ltd	Pharmaceuticals, contraceptives, vaccines	1,477,699.40
India India	Span Pumps Pvt Ltd	•	
		Tools and general machinery	3,170,020.00
India	SPC Management Services	Editorial, design, graphic services	227,304.22
India	SPC Management Services	Engineering and research services	158,181.74
India	SPC Management Services	Management and admin services	3,107,773.93
India	Sreshta Communications	Editorial, design, graphic services	43,351.66
India	SRL Limited	Engineering and research services	603,628.47
India	Stericat Gutstrings Pvt Ltd	Medical equipment	72,175.00
India	Streamflow Polyweave Pvt Ltd	Structures, construction components	72,900.00
India	Strides Arcolab Ltd	Pharmaceuticals, contraceptives, vaccines	1,456,383.85
India	Student Stationers	Musical instruments and arts and crafts	31,072.17
India	Sun Pharmaceutical Industries Ltd	Pharmaceuticals, contraceptives, vaccines	958,352.06
India	Suru International Pvt Ltd	Medical equipment	247,978.91
India	Sutures India Pvt Ltd	Medical equipment	469,555.20
India	Syrex Infoservices India	Management and admin services	316,658.21
India	Sys N Sol	IT and communications equipment	39,554.46
India	Tagros Chemicals India Ltd	Medical equipment	262,460.00
India	TARU Leading Edge Private Limited	Engineering and research services	47,457.17
India	Tatwa Technologies Ltd	Management and admin services	529,925.10
India	Tec India Entertainment Pvt Ltd	Travel, food and lodging	355,573.69
India	Techno Relief Overseas India Pvt Ltd	Structures, construction components	44,251.20
India	Techno Relief Overseas India Pvt Ltd	Tools and general machinery	58,090.00
India	The Grand JBR	Travel, food and lodging	33,440.78



Location of supplier UNICEF continued	Supplier name	Category description	PO value (USD)
India	THE LALIT - NEW DELHI	Travel, food and lodging	95,638.70
India	THE LALIT - NEW BEETIN	Travel, food and lodging	41,205.50
India	THE LILY HOTEL	Travel, food and lodging	89,404.42
India	The Westin Gurgaon, New Delhi	Travel, food and lodging	93,719.54
India	Thinktel Solutions India Pvt Ltd	Management and admin services	682,776.48
India	Thirdware Global Services	Financial and insurance services	1,419,090.00
India			58,281.89
	Toyop Relief Private Limited	Tools and general machinery	
India	Track Manufacturing Co Pvt Ltd	Medical equipment	421,915.25
India	Tulsi Exotic	Travel, food and lodging	69,111.24
India	United Poly Engineering Pvt Ltd	Medical equipment	520,465.24
India	Usha International Limited	Management and admin services	59,591.70
India	Vandana Logistics	Structures, construction components	59,058.00
India	Velocity Software Solutions	Engineering and research services	103,098.79
India	Versus Communications Pvt Ltd	Travel, food and lodging	37,358.84
India	Vishal Metal Industries	Medical equipment	569,420.00
India	VKA Polymers Pvt Ltd	Medical equipment	10,219,662.90
India	White Rabbit	Editorial, design, graphic services	63,163.78
Indonesia	Child Frontiers Ltd	Management and admin services	248,730.00
Indonesia	LPEM FEUI	Engineering and research services	127,990.04
Indonesia	Primatech Computama Inf PT	IT and communications equipment	36,278.23
Indonesia	PT Aplikanusa Lintasarta	Engineering and research services	57,229.74
Indonesia	PT Appco Direct	Management and admin services	612,823.73
Indonesia	Pt Astana Artha Mulya	Published products	56,122.81
Indonesia	PT BARIZ RAYA PRINTING	Published products	40,790.42
Indonesia	PT Bio Farma (Persero)	Pharmaceuticals, contraceptives, vaccines	22,738,779.82
Indonesia	PT Mahkota Mas Insan Persada	Engineering and research services	111,697.30
Indonesia	PT Mata Hati Production	Editorial, design, graphic services	57,824.86
Indonesia	Pt Myriad	Engineering and research services	267,538.76
Indonesia	PT Santulita Vikasa	Engineering and research services	126,290.30
Indonesia	Pt Sentral Mitra Informatika	IT and communications equipment	131,233.75
Indonesia			
==::==:=	PT Tri Arta Medika	Travel, food and lodging	88,945.43
Indonesia	PT Y and R MICE	Travel, food and lodging	55,029.58
Indonesia	Pt. Indo Eksplorasi Media	Editorial, design, graphic services	72,337.09
Indonesia	PT. Jakarta Land	Management and admin services	37,244.92
Indonesia	Pusat Kedokteran Tropis Fakultas	Engineering and research services	73,218.91
Indonesia	Rektor Universitas Hasanuddin	Engineering and research services	88,511.51
Indonesia	Yayasan Panna	Engineering and research services	54,457.84
Indonesia	Yayasan Paritrana Asia	Engineering and research services	162,872.57
Iran (Islamic Republic of)	Ali Akbar Hosseini Landlord of UNICEF Office	Management and admin services	283,833.00
Iran (Islamic Republic of)	Baspar Tahrire e Asia LLC	Musical instruments and arts and crafts	91,269.75
Iran (Islamic Republic of)	Pars Rastak	Travel, food and lodging	32,071.61
Iraq	Abnaa Al Abduly Co	Office equipment	152,000.00
Iraq	Ahjar ALZomorod Company	IT and communications equipment	136,250.00
Iraq	Al-Baha Company for Caustic	Tools and general machinery	35,550.00
Iraq	Al-Hathaf Group	Tools and general machinery	43,181.00
Iraq	Al-Rasol company	Building and maintenance services	943,620.00
Iraq	Al-Saafa	Laboratory and testing equipment	195,240.00
Iraq	Al-Saafa	Tools and general machinery	127,489.00
Iraq	Al-Taj Al-Murasa'A Co	Transportation, storage, mail services	1,871,403.14
Iraq	Al-Taj Al-Murasa'A Co	Travel, food and lodging	76,003.00
Iraq	Al-Thager Al-Bassem Company	Building and maintenance services	121,750.00
·	Al Adham Engineering Services Co Ltd	Musical instruments and arts and crafts	69,280.00
Iraq	Al Adham Engineering Services Co Ltd	Office equipment	533,802.00
Iraq	<u> </u>		·
Iraq	Al Adham Engineering Services Co Ltd	Structures, construction components	95,600.00
Iraq	Al Bir company for General Contract	Building and maintenance services	138,312.00
Iraq	Al Munshed Group	Financial and insurance services	208,125.88
Iraq	Al Rasol company	Building and maintenance services	765,226.00
Iraq	Al Sadaqa company	Building and maintenance services	269,675.00
Iraq	Al Sald Co	Building and maintenance services	354,235.11
Iraq	Al Sami General Trade Co Ltd	Building and maintenance services	230,592.00
Iraq	Al Sami General Trade Co Ltd	Engineering and research services	964,367.17
Iraq	Al Sami General Trade Co Ltd	Laboratory and testing equipment	461,684.00
Iraq	Al Sami General Trade Co Ltd	Management and admin services	1,615,125.50
Iraq	Al Sami General Trade Co Ltd	Medical equipment	228,760.00
Iraq	Al Sami General Trade Co Ltd	Musical instruments and arts and crafts	129,000.00
Iraq	Al Sami General Trade Co Ltd	Public order and security services	165,600.00
Iraq	Al Sami General Trade Co Ltd	Travel, food and lodging	2,082,949.89
Iraq	Al Sofy for International Trading L	Building and maintenance services	88,110.00
Iraq	Ali Idan Khalf Wadi Al Sawab Compan	Tools and general machinery	440,300.00
Iraq	Arison SARL	Tools and general machinery	32,600.00
Iraq	Artikas Company	Building and maintenance services	277,357.70
Iraq	Babylon Warwick Hotel	Travel, food and lodging	67,165.50
Iraq	Baroshkey Shop	Tools and general machinery	38,060.85
Iraq	Bawan Co.	Apparel, luggage and personal care	45,661.35
	Bawan Co.		
Iraq		Building and maintenance services	1,918,712.00
Iraq	Bawan Co.	Office equipment	73,293.05
Iraq	Bawan Co.	Published products	39,432.00
Iraq	Bawan Co.	Structures, construction components	54,248.00
Iraq	Bawan Co.	Tools and general machinery	448,862.92
Iraq	Baz Co	Medical equipment	196,486.00
Iraq	Baz Co	Office equipment	39,287.80
Iraq	Baz Co	Tools and general machinery	2,522,176.54
Iraq	Belad Al Nakhil Co	Apparel, luggage and personal care	966,250.00
Iraq	Belad Al Nakhil Co	Tools and general machinery	76,640.00



Location of supplier UNICEF continued	Supplier name	Category description	PO value (USD)
Iraq	Belad al Nasser for General	Apparel, luggage and personal care	113,848.75
Iraq	Belad al Nasser for General	Building and maintenance services	145,720.00
Iraq	Belad al Nasser for General	Musical instruments and arts and crafts	153,894.00
Iraq	Belad al Nasser for General	Tools and general machinery	573,744.18
Iraq	Beza Co	Building and maintenance services	580,602.60
Iraq	Beza Co	Office equipment	30,065.00
Iraq	Beza Co	Tools and general machinery	241,800.00
Iraq	Burj Al Amjad Co	Building and maintenance services	2,156,750.85
Iraq	Busriyan Co	Apparel, luggage and personal care	375,250.00
Iraq	Busriyan Co	Tools and general machinery	2,183,485.00
Iraq	Canon Computer Centre Company	Published products	35,535.00
Iraq	Computer System company	IT and communications equipment	73,600.00
•		Office equipment	59,400.00
Iraq	Computer System company		
Iraq	Dalo Group Companies Dedeman Hotel	Building and maintenance services	330,384.00
Iraq		Travel, food and lodging	72,460.00
Iraq	Dubai Co for General Contracts	Building and maintenance services	804,394.00
Iraq	Engineering colleage	Management and admin services	31,500.00
Iraq	Galiawa Group	Apparel, luggage and personal care	180,880.00
Iraq	Galiawa Group	Office equipment	105,350.00
Iraq	Galiawa Group	Tools and general machinery	172,260.00
Iraq	Glitter Co for Advertising	Editorial, design, graphic services	1,412,377.00
Iraq	Golden Sky Links	Engineering and research services	122,230.00
Iraq	Golden Sky Links	IT and communications equipment	31,312.73
Iraq	Grdarasha Company	Building and maintenance services	1,242,440.00
Iraq	Haji Hashim Printing Press	Published products	248,125.00
Iraq	Hoshang Co	Structures, construction components	437,588.00
Iraq	Hoshang Co	Tools and general machinery	396,236.50
Iraq	Integrated Standard Solutions	IT and communications equipment	62,514.14
Iraq	Iraqi Railways Company	Management and admin services	83,333.34
Iraq	Janat Al-Watan	IT and communications equipment	62,500.00
Iraq	Jouhayna Co General Trading	Travel, food and lodging	52,582.00
Iraq	Kani Water Plant	Medical equipment	216,180.00
Iraq	Kontec Trading L.L.C	Laboratory and testing equipment	348,955.00
Iraq	Kuehne & Nagel	Transportation, storage, mail services	42,125.00
Iraq	Kurdistan Bureau	Tools and general machinery	48,220.26
Iraq	Majeed Shabo Razoqi	Management and admin services	100,800.00
Iraq	Mand Compnay	Tools and general machinery	45,140.00
Iraq	Maronis Co. For General Trading Dilsher Mustafa Hussair	•	48,342.79
	Maziland Company for Reconstruction and Housing Ltd	Management and admin services	225,600.00
Iraq	. ,		136,890.00
Iraq	Maziland Company for Reconstruction and Housing Ltd	Transportation, storage, mail services	
Iraq	Nasstel Company	Engineering and research services	70,000.00
Iraq	Nawroz Company	Management and admin services	30,140.00
Iraq	ORE Plastic	Tools and general machinery	885,294.00
Iraq	Sadaf Group	Musical instruments and arts and crafts	136,960.00
Iraq	Salar Co	Building and maintenance services	129,978.00
Iraq	Salar Prefab	Apparel, luggage and personal care	959,576.00
Iraq	Salar Prefab	Tools and general machinery	5,298,937.00
Iraq	Seamax Company	Tools and general machinery	92,000.00
Iraq	Security & Logistics Services	Public order and security services	114,576.00
Iraq	Seever Company	Tools and general machinery	330,720.00
Iraq	Shad Co	Building and maintenance services	80,000.00
Iraq	Shad Co	Transportation, storage, mail services	1,499,994.74
Iraq	Shad Co	Travel, food and lodging	214,500.00
Iraq	Shahab Printing House	Published products	33,936.00
Iraq	Shams al-Hayat CO for General	Tools and general machinery	948,000.00
Iraq	Shorsh Sinjawe Co	Apparel, luggage and personal care	1,067,800.00
Iraq	Shorsh Sinjawe Co	Tools and general machinery	152,680.00
Iraq	SoftMax	Management and admin services	32,350.00
Iraq	Tekkon Engineering Construction	Tools and general machinery	2,230,850.00
Iraq	Tera Building Company	Apparel, luggage and personal care	52,470.00
Iraq	The American University of Iraq The American University		113,600.00
Iraq	Transition International	Management and admin services	131,000.00
Iraq	Vana Co for Olympic & Domestic Furniture	Musical instruments and arts and crafts	156,600.00
Iraq	Wadi Al Zaitoon Co	Tools and general machinery	76,500.00
Iraq	Wed Al Eman Company	Tools and general machinery	90,110.00
Iraq	West Co	Musical instruments and arts and crafts	388,608.00
Iraq	Zereen Company Bakr Salo	Building and maintenance services	99,920.00
Iraq	Zereen Company Bakr Salo	Management and admin services	1,100,000.00
Iraq	Zereen Company Bakr Salo	Musical instruments and arts and crafts	288,262.00
Iraq	Zereen Company Bakr Salo	Office equipment	180,234.00
Iraq	Zereen Company Bakr Salo	Tools and general machinery	239,552.00
Iraq Iraq	Zinar Co		
•	Alere International Limited	Management and admin services	41,400.00
Ireland		Laboratory and testing equipment	1,748,645.00
Ireland	Alere International Limited	Medical equipment	5,330,008.92
Ireland	Avenir Analytics	Management and admin services	268,044.00
Ireland	Facebook Ireland Limited	Management and admin services	77,661.00
Ireland	Janssen R&D Ireland	Pharmaceuticals, contraceptives, vaccines	40,816.33
Ireland	Janssen Sciences Ireland UC	Pharmaceuticals, contraceptives, vaccines	760,868.91
Ireland	Medentech Ltd	Laboratory and testing equipment	685,259.31
Ireland	Medentech Ltd	Tools and general machinery	411,961.58
Ireland	Ovelle Ltd	Pharmaceuticals, contraceptives, vaccines	981,545.16
Ireland	Sri Executive Search	Management and admin services	185,000.00
Ireland	Trinity Biotech	Medical equipment	311,748.61
Israel	Champion Motors Itd	Motor vehicles and parts	64,158.98



Location of supplier UNICEF continued	Supplier name	Category description	PO value (USD)
Israel	Conterm Ltd	Transportation, storage, mail services	47,790.26
Israel	Jacky Line Logistics Ltd	Transportation, storage, mail services	85,159.45
Israel	Julie Pudlowski Consulting	Editorial, design, graphic services	310,790.00
Israel	Orgenics Ltd	Laboratory and testing equipment	793,356.00
Israel	Orgenics Ltd	Medical equipment	141,716.38
Israel	PUDLOWSKI Julie	Published products	78,072.56
Italy	ABC Form Srls	Management and admin services	205,020.00
Italy	Beltapharm SpA	Pharmaceuticals, contraceptives, vaccines	198,191.63
Italy	Biologici Italia Laboratories Srl	Pharmaceuticals, contraceptives, vaccines	922,162.71
Italy	Blossom snc di Giacomo Frigerio & C	Editorial, design, graphic services	40,706.00
Italy	Coelmo Srl	Tools and general machinery	449,041.70
Italy	Colombo Smart Plastic SpA	Medical equipment	971,613.87
Italy	Diasorin S.P.A.	Medical equipment	156,298.81
Italy	Euro Mec Water Group Srl	Tools and general machinery	111,858.15
Italy	Fazzini Srl	Medical equipment	1,661,118.49
Italy	Ferrino & Co SpA	Structures, construction components	697,698.00
Italy	Fondazione Penta Onlus	Management and admin services	161,500.00
Italy	Fulton Medicinali SpA	Pharmaceuticals, contraceptives, vaccines	581,256.44
Italy	Ginevri Srl	Medical equipment	146,938.77
Italy	GTS di C. Neviani & C. s.n.c.	Tools and general machinery	99,728.99
Italy	Industria Farmaceutica Galenica Senese Srl	Pharmaceuticals, contraceptives, vaccines	263,072.57
Italy	INTERBRAND ITALIA SRL	Editorial, design, graphic services	208,616.78
Italy	L Molteni & C Dei Fratelli Alitti Societa' Di Esercizio SpA	Pharmaceuticals, contraceptives, vaccines	236,469.36
Italy	Laboratorio Farmacologico Milanese	Pharmaceuticals, contraceptives, vaccines	155,420.43
Italy	Ms Servizi Di Sotgia Matteo	Building and maintenance services	56,310.73
Italy	Nuova Industrie Biscotti Crich SpA	Medical equipment	991,936.24
Italy	Pharmatex Italia Srl	Pharmaceuticals, contraceptives, vaccines	581,507.46
Italy	Planet SRL	Engineering and research services	42,550.82
Italy	Saponerie M Fissi SpA	Tools and general machinery	158,097.38
Italy	Tasco Srl	Tools and general machinery	68,021.08
Italy	Telespazio SpA	Engineering and research services	61,890.71
Italy	The University of New South Wales	Engineering and research services	200,101.00
Italy	World Food Programme UNHRD	Motor vehicles and parts	111,275.30
Italy	World Food Programme UNHRD	Tools and general machinery	208,033.83
Japan	J Gerber & Co (Japan) Ltd	Motor vehicles and parts	3,060,510.43
Japan	Japan BCG Laboratory	Pharmaceuticals, contraceptives, vaccines	3,596,676.00
	K Arano & Co Ltd	Motor vehicles and parts	70,595.54
Japan		·	
Japan	Nissan Trading Co Ltd	Motor vehicles and parts	923,362.65
Japan	SHIN EI International Co LTD	Laboratory and testing equipment	41,041.14
Japan	Sumitomo Chemical Co. Ltd.	Medical equipment	4,638,004.00
Japan	Toyota Motor Corp	Motor vehicles and parts	791,379.92
Jordan	Abu Hijleh Contracting Est.	Building and maintenance services	640,698.20
Jordan	Al-Baha Co for Caustic-Chlorine Industry	Tools and general machinery	46,800.00
Jordan	Al-Wasita For Support Services	Building and maintenance services	126,401.12
Jordan	Al Cycle for Specialized Industries	Musical instruments and arts and crafts	41,600.00
Jordan	Al Oula for Specialized Industries	Apparel, luggage and personal care	83,662.28
Jordan	Al Oula for Specialized Industries	Medical equipment	103,248.58
Jordan	Al Oula for Specialized Industries	Tools and general machinery	48,391.32
Jordan	Al Quds Education Training and	Engineering and research services	758,000.00
Jordan	All Index Al 7-ind	Building and maintenance services	81,830.51
Jordan	AlHulm AlZajel	Management and admin services	42,372.88
Jordan	Aramex Jordan Ltd	Transportation, storage, mail services	83,785.31
Jordan	Associated Consulting Engineers Int	Management and admin services	80,519.77
Jordan	B design and Marketing	Management and admin services	132,768.36
Jordan	Bashiti Amman West Stores	Office equipment	47,390.75
Jordan	BCI Communications & Advanced Technology	IT and communications equipment	145,136.98
Jordan	Beyond Excellence for Training	Management and admin services	33,614.69
Jordan	Carmen Company for Contracting	Building and maintenance services	33,933.62
Jordan	CENTRAL PRESS Yousef Hammad and Par	Musical instruments and arts and crafts	194,583.13
Jordan	CENTRAL PRESS Yousef Hammad and Par	Published products	82,515.31
Jordan	Channel Company Ltd. Trading and	Tools and general machinery	54,237.29
Jordan	Consult Us	Management and admin services	35,550.00
Jordan	Dar Al Munjid for Training and Stud	Management and admin services	41,560.73
Jordan	Eastern Mediterranean Public Health Network	Management and admin services	264,545.60
Jordan	Economic & Social Association of	Management and admin services	1,594,474.57
Jordan	Efrah & Emrah for Toys and	Office equipment	508,848.43
Jordan	Engicon	Management and admin services	56,111.99
Jordan	Engineering Values Contracting	Building and maintenance services	143,918.08
Jordan	General Computers & Electronics Co	IT and communications equipment	305,660.46
Jordan	Gibraltar Contracting Company AquaT	Building and maintenance services	244,089.94
Jordan	Global Brand trucks	Motor vehicles and parts	299,576.27
Jordan	Hatem Al Khalidi Institution for	Public order and security services	59,322.03
Jordan	Holiday Inn Amman Hotel	Travel, food and lodging	48,121.09
Jordan	Hotel Inter-Continental Jordan	Travel, food and lodging	37,144.78
Jordan	Imdad Leltajhizat Walbuna Al-Tahtie	Building and maintenance services	2,525,773.31
Jordan	Industrial Commercial & Agricultura Ltd	Tools and general machinery	217,939.97
Jordan	Issa Jarad Tarawneh and partner Co.	Building and maintenance services	1,316,800.71
Jordan	Issa Jarad Tarawneh and partner Co.	Tools and general machinery	229,239.38
Jordan	Izzat Marji Group	IT and communications equipment	39,824.86
Jordan	Jordan Petroleum products marketing	Fuels and lubricants etc.	31,899.71
Jordan	Jordan Pioneer for Metal Industry	Apparel, luggage and personal care	110,478.82
Jordan	Jordan Pioneer for Metal Industry	Building and maintenance services	162,449.16
Jordan	Jordan Pioneer for Metal Industry	Office equipment	226,022.64
Jordan	Jordan Pioneer for Metal Industry	Tools and general machinery	2,371,091.94



Jumans A Salem Office Kempman's Moelandman Le Merdien Amman Hotel Transportation, storage, mail services Building and mailletenance services Jordan Jordan Loyaly Support Services Building and mailletenance services Jordan Manae Professional Systems & Servi Jordan Manae Professional Systems & Servi Jordan Manae Professional Systems & Servi Jordan Manae Professional Systems & Servi Jordan Manae Professional Systems & Servi Jordan Manae Professional Systems & Servi Jordan Manae Professional Systems & Servi Jordan Manae Professional Systems & Servi Jordan Manae Professional Systems & Servi Jordan Manae Professional Systems & Servi Jordan Manae Manae Professional Systems & Servi Jordan Manae Manae Professional Systems & Servi Jordan Manae Manae Professional Systems & Servi Jordan Moent Deat Sea Research & Servi Jordan New Day for Logistics Services Logistical Membrania Manae Professional Systems & Servi Jordan New Day for Logistics Services Logistical Membrania Me				UNICEF continued
Jordam Kempinaski Holse-Amman Kushne & Saqae Lordam Le Merdien Amman Hotel Travel, food and lodging Lordam Le Merdien Amman Hotel Travel, food and lodging Lordam Loyalts Support Services Building and maintenance services Jordam Maanel Professional Systems & Servi Diodram Maanel Professional Systems & Servi Building and maintenance services Jordam Marale Professional Systems & Servi Francommunications equipment Jordam Marale Professional Systems & Servi Francommunications equipment Jordam Marale Professional Systems & Servi Francommunications equipment Jordam Marale Dead Sea Resort & Spa Travel, food and lodging Jordam Marale Dead Sea Resort & Spa Travel, food and lodging Travel, food and lodging Jordam Marale Dead Sea Resort & Spa Travel, food and lodging Jordam Morale Ed Establishment M	68,361.58	Editorial design graphic services	Jumana Al Salem Office	
Jordan Le Meridian Arman Hotel Travel, Cod and lodging Jordan Loyally Support Services Building and maintenance services Jordan Loyally Support Services Building and maintenance services Jordan Mania Professional Systems & Servi Building and maintenance services Jordan Maniar Professional Systems & Servi Building and maintenance services Jordan Maniar Professional Systems & Servi Building and maintenance services Jordan Maniar Professional Systems & Servi Tools and general machinery Jordan Maniar Maniar Professional Systems & Servi Tools and general machinery Jordan Maniar Maniar Maniar Maniar Travel, Cod and lodging Maniar	76,343.91			
Lordan Loyalty Support Services Bullding and maintenance services Jordan Maria Professional Systems & Servi Jordan Maria Descensional Systems & Servi Maria Maria Descensional Systems & Servi Jordan Maria Descensional Systems & Servi Maria M	631,635.61		•	
Jordan Marel Professional Systems & Servi Bullding and maintenance services Jordan Marel Professional Systems & Servi IT and communications equipment Jordan Marel Professional Systems & Servi IT and communications equipment Jordan Marel Marel Professional Systems & Servi Jordan General machinery Jordan Mariott Amman Jordan Marel Marel Marel Marel Marel Jordan Marel Marel Marel Marel Marel Jordan Marel Mar	49,042.20		<u>*</u>	Jordan
Jordan Marel Professional Systems & Servi Marel Professional Systems & Servi IT and communications equipment Jordan Marel Professional Systems & Servi Tools and general machinery Jordan Mariott Dead Sea Resort & Spa Travel, food and lodging Jordan Mariott Dead Sea Resort & Spa Travel, food and lodging Jordan Media Elie Establishment Management and admin services Jordan MiD Contracting Company Building and maintenance services Jordan MiD Contracting Company Building and maintenance services Jordan Morepité Resort & Spa Dead Sea Travel, food and lodging Jordan NAHDA PRINTIND PRESS CO. Editorial, design, graphic services Jordan NaHDA PRINTIND PRESS CO. Editorial, design, graphic services Jordan NaHDA PRINTIND PRESS CO. Editorial, design, graphic services Jordan Namer AL Lawal and Petitrers Contrac Building and maintenance services Jordan Orange Jordan Namer AL Lawal and Petitrers Contrac Building and maintenance services Jordan Orange Jordan Pressure Contract Design Services Jordan Pressure Contract Pressure Contract Design Services Design S	5,463,974.59	Building and maintenance services	Loyalty Support Services	Jordan
Jordan Manrej Professional Systems & Servi Tools and general machinery Jordan Marriot Harman Travel, food and lodging Jordan Marriot David Samana Travel, food and lodging Jordan Marriot David Samana Marriot Management and admin services Jordan Movenpick Resort & Spa Dead Sea Travel, food and lodging Jordan Movenpick Resort & Spa Dead Sea Travel, food and lodging Jordan Marriot	139,288.78	Office equipment	Maani & Partners Furniture Co	Jordan
Jordan Marriet Professional Systems & Servi Tools and general machinery Jordan Marriet Amman Tarvel, food and lodging Jordan Marriet Dead Sea Resort & Spa Travel, food and lodging Jordan Medhat Elie Stabilishment Management and admin services Jordan MID Contracting Company Building and maintenance services Jordan MID Contracting Company Building and maintenance services Jordan Movengick Resort & Spa Dead Sea Travel, food and lodging Jordan NAHDA PRINTING PRESS CO. Editorial, design, graphic services New Day of Logistics Services Engineering and research services Jordan New Day of Logistics Services Engineering and research services Jordan Nimer AL Lavxi and Parthers Contrac Building and maintenance services Jordan Perhat. Lexicated Buildings Co Tools and general marin services Jordan Perhat Professicated Buildings Co Tools and general marin services Jordan PricewaterhouseCoopers Jordan Engineering and research services Jordan PricewaterhouseCoopers Jordan Financial and insurance services Jordan PricewaterhouseCoopers Jordan Financial and insurance services Jordan PricewaterhouseCoopers Jordan PricewaterhouseCoopers Jordan Financial and insurance services Jordan Ramiz General Supplies Est. Editorial, design, graphic services Jordan Ramiz General Supplies Est. Editorial, design, graphic services Jordan Ramiz General Supplies Est. Tools and general machinery Jordan Science Supplies Est. Editorial, design, graphic services Jordan Science General Ramiz General Supplies Est.	35,046.61	Building and maintenance services	Maarej Professional Systems & Servi	Jordan
Jordan Marniott Dead See Resort & Spa Travel, food and lodging Jordan Marniott Dead See Resort & Spa Travel, food and lodging Jordan Methat Etie Establishment Management and admin services Jordan Mill Contracting Company Building and maintenance services Jordan Movenpick Resort & Spa Dead Sea Travel, food and lodging Jordan NAHDA PRINTING PRESS CO. Editorial, design, graphic services Jordan Nev Day for Logislics Services C. Editorial, design, graphic services Jordan Nev Day for Logislics Services C. Editorial, design, graphic services Jordan Nimer AL Lawar and Parther Contract Building and maintenance services Jordan Orange - Jordan Management and admin services Jordan Orange - Jordan Management and admin services Jordan Prefabricated Buildings Co. Tools and general machinery Jordan PricewaterhouseCoopers Jordan Financial and insurance services Jordan Professional Advanced Infrastructur IT and communications services Jordan Professional Advanced Infrastructur IT and communications services Jordan Ramiz General Supplies Est. Tools and general machinery Jordan Ramiz General Supplies Est. Tools and general machinery Jordan Santan A Office Supplier Musical instruments and arts and crafts Jordan Santan A Office Supplier Musical instruments and arts and crafts Jordan Satellite Car Company (Budget) Motor vehicles and parts Jordan Santan A Office Supplier Musical instruments and arts and crafts Jordan Specialized Company For architectur Arts Jordan Specialized Company For architectur Arts Editorial Geography Services Jordan Specialized Company For architectur Arts Editorial, design, graphic services Jordan Specialized Company For architectur Arts Editorial, design, graphic services Jordan Teamwork Communications Editorial, design, graphic servi	33,544.66	IT and communications equipment	Maarej Professional Systems & Servi	Jordan
Jordan Merhat Ele Establishment Management and afmin services Jordan Medhat Ele Establishment Management and afmin services Jordan MID Contracting Company Building and maintenance services Jordan MID Contracting Company Building and maintenance services Jordan Movenpick Resort & Spa Dead Sea Travel, food and lodging Jordan NAFDA PRINTING PRESS CO. Editorial, design, graphic services Option of New Day for Logistics Services Engineering and research services Jordan New Day for Logistics Services Engineering and research services Jordan Nimer AL Lawz and Partners Contrac Building and maintenance services Jordan PENAL REFORM INTERNATIONAL Engineering and research services Jordan Perhaticated Buildings Co Tools and general machinery Pricewisted Building and maintenance services Jordan Pricewaterhouse/Coopers Jordan Engineering and research services Jordan Professional Advanced Infrastructur Engineering and research services Jordan Professional Advanced Infrastructur Engineering and research services Jordan Rafid Print Jordan Engineering and research services Jordan Rafid Print General Supplies Est. Building and maintenance services Jordan Ramiz General Supplies Est. Building and maintenance services Jordan Samana A Office Supplier Musical Instruments and arts and crafts Jordan Ld Office equipment Jordan Samana A Office Supplier Musical Instruments and arts and crafts Jordan Samana A Office Supplier Musical Instruments and accurity Public order and security services Jordan Stark for Security and Armed Protec Management and admin services Jordan Stark for Security and Armed Protec Public order and security services Jordan Specialized Company For architectur Arts Editorial, design, graphic services Jordan Specialized Company For archite	45,933.94	Tools and general machinery	Maarej Professional Systems & Servi	Jordan
Jordan Mechaet Eie Establishment Management and arbin services Jordan MID Contracting Company Building and maintenance services Jordan Movenpick Resort & Spa Dead Sea Travel, food and lodging Jordan NAHDA PRINTING PRESS CO. Editorial, design, graphic services Jordan New Day for Logistics Services Engineering and research services Jordan Nime AL Lawz and Partner Contract Building and maintenance services Jordan Orange - Jordan Miner AL Lawz and Partner Contract Building and maintenance services Jordan PENAL REFORM INTERNATIONAL Engineering and research services Jordan Perfabricated Buildings Co Tools and general machinery Jordan Prefabricated Buildings Co Tools and general machinery Jordan PricewaterhouseCoopers Jordan Engineering and research services PricewaterhouseCoopers Jordan PricewaterhouseCoopers Jordan PricewaterhouseCoopers Jordan PricewaterhouseCoopers Jordan PricewaterhouseCoopers Jordan PricewaterhouseCoopers Jordan Professional Advanced Infrastructur IT and communications Jordan Professional Advanced Infrastructur IT and communications Jordan Professional Advanced Infrastructur IT and communications pervices Jordan Professional Advanced Infrastructur IT and communications pervices Jordan Rafid Print Editional Residence of Print Editional Residence Print Pri	47,338.49			Jordan
Jordan Microphic Resort & Spa Dead Sea Travel, food and todging Jordan Movenpick Resort & Spa Dead Sea Travel, food and todging Jordan NA-HDA PRINTING PRESS CO. Editorial, design, graphic services Jordan New Day for Logistics Services Engineering and research services Jordan Nimer AL Lawz and Partners Contrac Building and maintenance services Jordan Orange - Jordan Management and admin services Jordan PENAL REFORM INTERNATIONAL Engineering and research services Jordan Predaticated Buildings Co. Tools and general machinery Predaticated Buildings Co. Tools and general machinery Jordan PricewaterhouseCoopers Jordan Engineering and research services Jordan PricewaterhouseCoopers Jordan Engineering and research services Jordan PricewaterhouseCoopers Jordan Engineering and research services Jordan PricewaterhouseCoopers Jordan Financial and Instrument services Professional Advanced Infrastructur IT Tandommunications equipment Jordan Professional Advanced Infrastructur IT Tandommunications equipment Jordan Ramiz General Supplies Est Eugliding and maintenance services Lordan Ramiz General Supplies Est Eugliding and maintenance services Lordan Ramiz General Supplies Est Eugliding and maintenance services Lordan Ramiz General Supplies Est I Tools and general machinery Jordan Services Serv	35,293.92	Travel, food and lodging	·	Jordan
Jordan NAHDA PRINTING PESS CO. Editorial, design, graphic services Jordan NAHDA PRINTING PESS CO. Editorial, design, graphic services Jordan New Day for Logistics Services Engineering and research services Jordan Orange - Jordan PENAL REFORM MTERNATIONAL Engineering and research services Jordan PENAL REFORM MTERNATIONAL Engineering and research services Jordan Person Research services Jordan PricewaterhouseCoopers Jordan Ramiz Coereal Supplies Est. Building and maintenance services Jordan Ramiz Coereal Supplies Est. Pools and general machinery Jordan Satellite Car Company for stor services & Distinct Jordan Satellite Car Company (Budgel) Jordan Satellite Car Company (Budgel) Jordan Semantic Intelligent Technologies Management and admin services Jordan Shark for Security and Armed Protec Public order and security services Jordan Shark for Security and Armed Protec Public order and security services Jordan Specialized Cooper Track Services Apparel, luggage and personal care Jordan Specialized Cooper Track Services Apparel, luggage and personal care Jordan Specialized Cooper Track Services Tools and ge	31,214.69	•		
Jordan New Day For Logistics Services Diordan New Day For Logistics Services Engineering and research services Jordan Orange - Jordan Orange - Jordan Orange - Jordan Orange - Jordan PENAL REFORM INTERNATIONAL Engineering and research services Jordan Diordan PENAL REFORM INTERNATIONAL Engineering and research services Jordan Pretabinated Building Co Tools and general machinery Pretabinated Building Co Tools and general machinery Jordan PricowaterhouseCoopers Jordan PricowaterhouseCoopers Jordan PricowaterhouseCoopers Jordan PricowaterhouseCoopers Jordan PricowaterhouseCoopers Jordan PricowaterhouseCoopers Jordan Professional Advanced Infrastructur If Tand communications equipment Jordan Public Warerbousing Company for stor services & Distribut Transportation, Stepe, mail services Jordan Jordan Public Warerbousing Company for stor services & Distribut Transportation, Step, mail services Jordan Jordan Ramic Ceneral Supplies Est Diodan Ramic Ceneral Supplies Est Diodan Ramic Ceneral Supplies Est Diodan SETI, Jordan Ltd Office aquipment Jordan Seatellic Car Company (Budget) Jordan Satellic Car Company (Budget) Jordan Satellic Car Company (Budget) Jordan Satellic Car Company (Budget) Jordan Seatellic Car Company (Budget) Jordan Seatellic Car Company (Budget) Jordan Seatellic Car Company (Budget) Jordan Shark Services Jordan Shark Shark (or Security and Armed Protec Public order and security services Jordan Shark (or Security and Armed Protec Public order and security services Jordan Shark (or Security and Armed Protec Public order and security services Jordan Shark (or Security and Armed Protec Public order and security services Jordan Shark (or Security and Armed Protec Public order and security services Jordan Shecialized Co for Trade Services Apparel, luggage and personal care Jordan Shecialized Co for Trade Services Studing and mainterance services Jordan Specialized Company For architectur Arts Editorial, design, graph services Jordan Teamwork Communications Fermion Representation of the Services Jordan Teamwork	29,059,426.56		•	
Jordan New Day for Logistics Services Engineering and research services Jordan Nimer A. Lawzi and Partners Contrac Building and minance services Jordan Orange - Jordan PENAL REFORM INTERNATIONAL Engineering and research services Penal Reform Penal Reform MTERNATIONAL Engineering and research services Jordan Pricewaterhouse Coopers Jordan Engineering and research services Prices and Pricewaterhouse Coopers Jordan Engineering and research services Jordan Pricewaterhouse Coopers Jordan Financial and insurance services Prosessional Advanced Infrastructur IT and communications equipment Jordan Public Warehousing Company for stor services & Distribut Transportation, storage, mail services Jordan Rafid Print Editorial, design, graphic services Jordan Rafid Print Editorial, design, graphic services Jordan Ramiz General Supplies Est. Building and maintenance services Jordan Ramiz General Supplies Est. Tools and general machinery Jordan Ramiz General Supplies Est. Tools and general machinery Jordan Samema A Office Supplier Musical instruments and arts and crafts Jordan Semantic Car Company (Budgel) Molor vehicles and parts Jordan Scropion for defence and security Public order and security services Jordan Shark of Security and Armed Protec Public order and security services Jordan Shark for Security and Armed Protec Public order and security services Jordan Shark for Security and Armed Protec Public order and security services Jordan Specialized Co for Trade Services Apparel, luggage personal care Specialized Co for Trade Services Apparel, luggage personal care Jordan Specialized Co for Trade Services Tools and general personal care Services Tools and general personal care Teamwork Communications Apparel, luggage personal care Teamwork Communications Published products Protection of Teamwork Communications Published products Protection Pr	53,437.60		·	
Jordan Nimer AL Lawzi and Partners Contrac Building and maintenance services (Jordan Orange - Joradan Management and admin services (Jordan PFNAL REFORM INTERNATIONAL Engineering and research services (Jordan PricevaterhouseCoopers Jordan Financial and insurance services (Jordan Professional Advanced Infrastructur IT and communications equipment (Jordan Public Warehousing Company for stor services & Distribut Transportation, storage, mail services (Jordan Ramiz General Supplies Est. Building and maintenance services (Jordan Ramiz General Supplies Est. Tools and general machinery (Jordan Ramiz General Supplies Est. Tools and general machinery (Jordan S.E.T.) Jordan Ltd (Jordan S.E.T.) Jordan Ltd (Jordan S.E.T.) Jordan Ltd (Jordan S.E.T.) Jordan Ltd (Jordan Samama A.Office Supplier Musical instruments and arts and crafts (Jordan Samama A.Office Supplier Samama A.Office Supplier (Jordan Samama A.Office Supplier Samama A.Office Supplier (Jordan Samama A.Office Supplier Samama	87,348.88			
Jordan PENAL REFORM INTERNATIONAL Engineering and admin services PENAL REFORM INTERNATIONAL Engineering and research services Jordan Profesticated Buildings Co Tools and general machinery Processional Advanced Intrastructur IT and communications equipment Jordan Professional Advanced Intrastructur IT and communications equipment Jordan Professional Advanced Intrastructur IT and communications equipment Jordan Ramiz General Supplies Est. Building and insurance services Jordan Ramiz General Supplies Est. Building and markenance services Jordan Ramiz General Supplies Est. Building and markenance services Jordan Ramiz General Supplies Est. Tools and general machinery Jordan Ramiz General Supplies Est. Tools and general machinery Jordan Samama A Office Supplier Musical instruments and arts and crafts Jordan Samama A Office Supplier Musical instruments and arts and crafts Jordan Samama A Office Supplier Musical instruments and arts and crafts Jordan Scorpion for defence and security Public order and security services Jordan Scorpion for defence and security Public order and security services Jordan Scorpion for defence and security Public order and security services Jordan Scorpion Scorpion for defence and security Public order and security services Jordan Scorpion Scorpion for defence and security Public order and security services Jordan Scorpion Scorpi	93,220.34	<u> </u>		
Jordan PENAL REFORM INTERNATIONAL Engineering and research services Diordan Prefatherated Büldings Co Tools and general machinery Jordan PricewaterhouseCoopers Jordan Professional Advanced Infrastructur IT and communications equipment Jordan Professional Advanced Infrastructur Raldid Print Raldid Print Raldid Print Raldid Print Raldid Print Raldid Print Ramiz General Supplies Est. Building and maintenance services Jordan Ramiz General Supplies Est. Tools and general machinery Jordan SE.T.I Jordan Ltd Office equipment Jordan Samama A Office Supplier Musical Instruments and arts and crafts Jordan Samama A Office Supplier Musical Instruments and arts and crafts Jordan Satellite Car Company (Budget) Jordan Satellite Car Company (Budget) Jordan Samama A Office Supplier Musical Instruments and arts and crafts Jordan Scorpion for defence and security Public order and security services Jordan Scorpion for defence and security Public order and security services Jordan Sharek Management and admin services Jordan Sharek Management and admin services Jordan Sharek Management and admin services Jordan Site Group for Services & Well Dilling Co Building and admin services Jordan Specialized Co for Trade Services Apparel, Juggage and personal care Jordan Specialized Co for Trade Services Trade Services Tools and general machinery Jordan Specialized Co for Trade Services Tools and general machinery Jordan Specialized Company For architectur Arts Published products Jordan Tearnwork Communications Apericalized Company For architectur Arts Published products Tearnwork Communications Apparel, Juggage and personal care Jordan Tearnwork Communications Apparel,	2,293,016.95			
Jordan Prefabricated Bulldings Co Tools and general machinery Directivates Pricewaterhouse Coopers Jordan Engineering and engernal machinery Jordan Pricewaterhouse Coopers Jordan Financial and insurance services I Todan Pricewaterhouse Coopers Jordan Financial and insurance services I Todan Professional Advanced Infrastructur IT and communications equipment Jordan Public Warerhousing Company for sior services & Distribut Transportation, storage, mail services Jordan Ramiz General Supplies Est. Building and maintenance services Jordan Ramiz General Supplies Est. Tools and general machinery Jordan Ramiz General Supplies Est. Tools and general machinery Jordan S.E.T. Jordan Ltd Office equipment Jordan S.E.T. Jordan Ltd Office equipment Jordan Samama A Office Supplier Musical instruments and arts and crafts Jordan Samama A Office Supplier Musical instruments and arts and crafts Jordan Samama in tentiligent Technologies Management and admin services Jordan Scorpion for defence and security Public order and security services Jordan Samatic Intelligent Technologies Management and admin services Jordan Shark Management and Scorpion Samama Company of the Public order and admin services Jordan Shark for Security and Armed Protec Public order activative Society services Jordan Sherik for Security and Armed Protec Public order activative Society services Jordan Specialized Co for Trade Services Structures, construction components Jordan Specialized Co for Trade Services Trade Services Trade Services Tools and general machinery Jordan Specialized Company For architectur Arts Published products Jordan Specialized Company For architectur Arts Published products Jordan Teamwork Communications Published products Services Jordan Teamwork Communications Published products Published Trades Services Published Trades Jordan Teamwork Communications Published products Published Product	1,511,299.44	•	•	
Jordan Pricewaterhouse Coopers Jordan Engineering and research services Jordan Pricewaterhouse Coopers Jordan Financial and insurance services Jordan Professional Advanced Infrastructur IT and communications equipment Jordan Public Warehousing Company for stor services & Distribut Transportation, storage, mail services Jordan Raful Print Editorial, design, graphic services Jordan Ramiz General Supplies Est. Building and maintenance services Jordan Ramiz General Supplies Est. Tools and general machinery Jordan Ital Office equipment Jordan Samama'A Office Supplier Musical instruments and arts and crafts Jordan Samama'A Office Supplier Musical instruments and arts and crafts Jordan Satellite Car Company (Budget) Motor vehicles and parts Jordan Satellite Car Company (Budget) Motor vehicles and parts Jordan Secopin for defence and security Public order as security services Jordan Semantic Intelligent Technologies Management and admin services Jordan Sharek Management and admin services Jordan Sharek Management and admin services Jordan State Group for Services & Well Drilling Co Building and maintenance services Jordan Stee Group for Services & Well Drilling Co Building and maintenance services Jordan Specialized Co for Trade Services Apparel, Ligage and personal care Jordan Specialized Cor for Trade Services Structures, construction components Jordan Specialized Company For architectur Arts Editorial, design, graphic services Jordan Specialized Company For architectur Arts Editorial, design, graphic services Jordan Specialized Company For architectur Arts Editorial, design, graphic services Jordan Teamwork Communications Apparel, luggage and personal care Lordan Teamwork Communications Published products Published Pr	57,000.00	<u> </u>		
Jordan PricewaterhouseCoopers Jordan Financial and insurance services Jordan Professional Advanced Infrastructur IT and communications equipment Jordan Public Warerhousing Company for stor services & Distribut Transportation, storage, mail services Jordan Ramiz General Supplies Est. Building and maintenance services Jordan Ramiz General Supplies Est. Building and maintenance services Jordan Ramiz General Supplies Est. Tools and general machinery Office equipment S. E. T. Jordan Ltd Office equipment Jordan Sandard Company (Budget) Musical instruments and arts and crafts Jordan Sandard Company (Budget) Musical instruments and arts and crafts Jordan Satellite Car Company (Budget) Motor vehicles and parts Jordan Scorpion for defence and security Public order and security services Well Cordan Semantic Intelligent Technologies Management and admin services Jordan Semantic Intelligent Technologies Management and admin services Jordan Shark for Security and Armed Protec Public order and security services Jordan Shark for Security and Armed Protec Public order and security services Jordan Specialized Co for Trade Services Apparel, luggage and personal care Jordan Specialized Co for Trade Services Structures Student Specialized Co for Trade Services Structures Student Specialized Company For architectur Arts Editorial, design, graphic services Jordan Specialized Company For architectur Arts Editorial, design, graphic services Jordan Specialized Company For architectur Arts Published products Suddan Teamwork Communications Editorial, design, graphic services Jordan Technical Distribution Agency Office equipment Amagement and admin services Formation Technical Distribution Agency Office equipment Formation Formation Formation Formation Formation Formation Form	227,850.27	•	•	
Jordan Professional Advanced Infrastructur IT and communications equipment Judradan Public Warehousing Company for stor services & Distribut Transportation, storage, mail services Lordan Ramiz General Supplies Est. Building and maintenance services Jordan Ramiz General Supplies Est. Tools and general machinery Jordan S.E.T.I. Jordan Ltd Office equipment Jordan S.E.T.I. Jordan Ltd Office equipment Jordan S.E.T.I. Jordan Ltd Office equipment Jordan Samama'A Office Supplier Musical instruments and arts and crafts Jordan Satellite Car Company (Budget) Motor vehicles and parts Jordan Scorpion for defence and security Public order and security services Jordan Security Intelligent Technologies Management and admin services Jordan Senantic Intelligent Technologies Management and admin services Jordan Sharek Management and admin services Jordan Sharek Management and admin services Jordan State Group for Services & Well Drilling Co Building and maintenance services Jordan Stee Group for Services & Well Drilling Co Building and maintenance services Jordan Specialized Co for Trade Services Apparel, Juggage and personal care Jordan Specialized Co for Trade Services Structures, construction components Jordan Specialized Corpany For architectur Arts Editorial, design, graphic services Jordan Specialized Company For architectur Arts Editorial, design, graphic services Jordan Specialized Company For architectur Arts Editorial, design, graphic services Jordan Septialized Company For architectur Arts Editorial, design, graphic services Jordan Teamwork Communications Editorial, design, graphic services Jordan Teamwork Communications Editorial, design, graphic services Jordan Teamwork Communications Editorial, design, graphic services Jordan Technical Distribution Agency Office equipment and admin services Jordan The International Bureau for Children's Museum Soci Management and admin services Jordan The National Children's Museum Soci Management and admin services Wazakhstan Pe Crisis Management Institute Management and admin serv	295,633.00	<u> </u>	·	
Jurdan Public Warehousing Company for stor services & Distribut Transportation, storage, mail services Jordan Rafidi Print Editorial, design, graphic services Jordan Ramiz General Supplies Est. Building and maintenance services Jordan Ramiz General Supplies Est. Tools and general machinery Jordan S.E.T.I Jordan Ltd Office equipment General Supplies Est. Tools and general machinery Jordan S.E.T.I Jordan Ltd Office equipment Jordan Samama A Office Supplier Musical instruments and arts and crafts Jordan Satellite Car Company (Budget) Motor vehicles and parts Jordan Scorpion for defence and security Public order and security services Jordan Semantic Intelligent Technologies Management and admin services Jordan Shark or Security and Armed Protec Public order and security services Jordan Shark for Security and Armed Protec Public order and security services Jordan Shark for Security and Armed Protec Public order and security services Jordan Shark for Security and Armed Protec Public order and admin services Jordan Shecialized Co for Trade Services Apparel, luggage and personal care Jordan Specialized Co for Trade Services Apparel, luggage and personal care Specialized Co for Trade Services Structures, construction components Jordan Specialized Company For architectur Arts Published products Jordan Specialized Company For architectur Arts Published products Fordan Teamwork Communications Editorial, design, graphic services Jordan Teamwork Communications Editorial, design, graphic services Jordan Teamwork Communications Editorial, design, graphic services Jordan Teamwork Communications Published products Fordan Technical Distribution Agency Office equipment Jordan The International Bureau for Children's Ruseum Soci Management and admin services Jordan The International Bureau for Children's Ruseum Soci Management and admin services Fordan The	91,179.94		•	
Jordan Rafic Print Editorial, design, graphic services Jordan Ramiz General Supplies Est. Building and maintenance services Jordan Ramiz General Supplies Est. Tools and general machinery Jordan S.E.T.I. Jordan Ltd Office equipment Jordan S.E.T.I. Jordan Ltd Office equipment Jordan S.E.T.I. Jordan Ltd Office supplier Musical instruments and arts and crafts Jordan Satellite Car Company (Budget) Motor vehicles and parts Jordan Scorpion for defence and security Public order and security services Jordan Scorpion for defence and security Public order and security services Jordan Smantic Intelligent Technologies Management and admin services Jordan Sharek Green Services & Well Drilling Co Building and maintenance services Jordan Site Group for Services & Well Drilling Co Building and maintenance services Jordan Specialized Co for Trade Services Apparel, luggage and personal care Jordan Specialized Co for Trade Services Structures, construction components Jordan Specialized Co for Trade Services Structures, construction components Jordan Specialized Company For architectur Arts Editorial, design, graphic services Jordan Specialized Company For architectur Arts Editorial, design, graphic services Jordan Specialized Company For architectur Arts Published products Jordan Specialized Company For architectur Arts Published products Jordan Teamwork Communications Apparel, luggage and personal care Jordan Teamwork Communications Editorial, design, graphic services Jordan Teamwork Communications Editorial, design, graphic services Jordan Teamwork Communications Published products Jordan Teamwork Communications Editorial, design, graphic services Jordan Teamwork Communications Editorial design, graphic services Jordan Teamwork Communications Editorial design, graphic services Jordan The International Bureau for Children's Rights Engineering and research services Jordan Vtel Holdings Ltd Transportation, storage, mail services Vehica and Protess and parts Jordan Vtel Holdings Ltd Transportation, storage, mail services Kenya Afric	64,074.15			
Jordan Ramiz General Supplies Est. Tools and general machinery Jordan S.E.T.I Jordan Ltd Office equipment S.E.T.I Jordan Ltd Office equipment S.E.T.I Jordan Ltd Office equipment Jordan S.E.T.I Jordan Ltd Office equipment Samama'A Office Supplier Musical instruments and arts and crafts Jordan Satellite Car Company (Budget) Motor vehicles and parts Jordan Satellite Car Company (Budget) Motor vehicles and parts Jordan Scorpion for defence and security Public order and security services Jordan Semantic Intelligent Technologies Management and admin services Jordan Shark Management and admin services Jordan Shark Group for Services & Well Drilling Co Building and maintenance services Jordan Ste Group for Services & Well Drilling Co Building and maintenance services Jordan Specialized Co for Trade Services Apparel, luggage and personal care Jordan Specialized Co for Trade Services Structures, construction components Jordan Specialized Co for Trade Services Tools and general machinery Jordan Specialized Co for Trade Services Tools and general machinery Jordan Specialized Company For architectur Arts Editorial, design, graphic services Jordan Specialized Company For architectur Arts Published products Jordan Specialized Company For architectur Arts Published products Jordan Specialized Company For architectur Arts Published products Jordan Teamwork Communications Editorial, design, graphic services Jordan Technical Distribution Agency Office equipment Formation Teamwork Communications Published products Jordan The International Bureau for Children's Rights Engineering and research services Jordan The National Children's Museum Soci Management and admin services Jordan The Holdings Ltd Transportation, storage, mail services Kerya Holdings Ltd Transportation, storage, mail services Kenya Aprae Linguage and Personal Trust Man	234,529.06			
Jordan S.E.T. Jordan Ltd Office equipment Jordan S.E.T. Jordan Ltd Office equipment Jordan S.E.T. Jordan Ltd Office equipment Jordan Samama A Office Supplier Musical instruments and arts and crafts Jordan Satellite Car Company (Budget) Motor vehicles and parts Jordan Scorpion for defence and security Public order and security services Jordan Scorpion for defence and security Public order and security services Jordan Semantic Intelligent Technologies Management and admin services Jordan Sharek Management and admin services Jordan Shark for Security and Armed Protec Public order and security services Jordan Shark for Security and Armed Protec Public order and security services Jordan Specialized Co for Trade Services Apparel, lugagae and personal care Jordan Specialized Co for Trade Services Apparel, lugagae and personal care Jordan Specialized Co for Trade Services Structures, construction components Jordan Specialized Company For architectur Arts Editorial, design, graphic services Jordan Specialized Company For architectur Arts Editorial, design, graphic services Jordan Specialized Company For architectur Arts Editorial, design, graphic services Jordan Specialized Company For architectur Arts Editorial, design, graphic services Jordan Teamwork Communications Editorial, design, graphic services Jordan Teamork Communications Published products Jordan Teamork Communications Editorial, design, graphic services Jordan The International Bureau for Children's Rights Engineering and research services Jordan Unity Trading Est Motor vehicles and parts Jordan The International Bureau for Children's Museum Soci Management and admin services Jordan Vetle Iodings Ltd Transportation, storage, mai	39,618.65 437,443.50			
Jordan S.E.T.J. Jordan Ltd Office equipment Samama'A Office Supplier Musical instruments and arts and crafts Jordan Samama'A Office Supplier Musical instruments and arts and crafts Jordan Scorpion for defence and security Public order and security services Jordan Semantic Intelligent Technologies Management and admin services Jordan Sharek Musical Stee Group for Services & Well Drilling Co Building and maintenance services Jordan Specialized Co for Trade Services Apparel, luggage and personal care Specialized Co for Trade Services Structures, construction components Jordan Specialized Co for Trade Services Structures, construction components Jordan Specialized Company For architectur Arts Editorial, design, graphic services Jordan Specialized Company For architectur Arts Editorial, design, graphic services Jordan Specialized Company For architectur Arts Published products Jordan Specialized Communications Apparel, luggage and personal care Jordan Teamwork Communications Apparel, luggage and personal care Jordan Teamwork Communications Published products Jordan Technical Distribution Agency Office equipment Technical Distribution Agency Office equipment Apparent and admin services Jordan The International Bureau for Children's Rights Engineering and research services Jordan The National Children's Museum Soci Management and admin services Jordan Vet Holdings Ltd Transportation, storage, mail services Jordan Vet Holdings Ltd Transportation, storage, mail services (Sezakhstan Pe Crisis Management Institute Management and admin services Kenya Accesskenya Group Limited Engineering and research services Kenya Africa Population and Health Resea Management and admin services Kenya Apha Karis L	437,443.50 240.107.35	-		
Jordan Saman'A Office Supplier Musical instruments and arts and crafts Jordan Satellite Car Company (Budget) Motor vehicles and parts Jordan Scorpion for defence and security Public order and security services Jordan Semantic Intelligent Technologies Management and admin services Jordan Sharek Group for Services & Well Drilling Co Public order and security services Jordan Stie Group for Services & Well Drilling Co Apparel, luggage and personal care Jordan Specialized Co for Trade Services Apparel, luggage and personal care Jordan Specialized Co for Trade Services Structures, construction components Jordan Specialized Company For architectur Arts Editorial, design, graphic services Jordan Specialized Company For architectur Arts Editorial, design, graphic services Jordan Specialized Company For architectur Arts Editorial, design, graphic services Jordan Specialized Company For architectur Arts Published products Jordan Specialized Company For architectur Arts Published products Jordan Teamwork Communications Apparel, luggage and personal care Jordan Teamwork Communications Published products Jordan Tehnical Distribution Agency Office equipment Jordan The National Children's Museum Soci Management and admin services Jordan The National Children's Museum Soci Management and admin services Jordan Total Fordan Total Fordan Total Fordan Total Jordan Total Jordan Total Fordan Total Fordan Total Fordan Total Jordan Total Fordan Total Fordan Total Fordan Total Ford	299,251.41	,		
Jordan Satellite Car Company (Budget) Motor vehicles and parts Scorpion for defence and security Public order and security soldran Scorpion for defence and security Public order and security soldran Semantic Intelligent Technologies Management and admin services Jordan Sharek Management and admin services Jordan Sharek Public order and security services Jordan Shark for Security and Armed Protec Public order and security services Jordan Stee Group for Services & Well Drilling Co Building and maintenance services Jordan Specialized Co for Trade Services Apparel, lugage and personal care Jordan Specialized Co for Trade Services Apparel, lugage and personal care Jordan Specialized Co for Trade Services Tools and general machinery Jordan Specialized Company For architectur Arts Editorial, design, graphic services Jordan Specialized Company For architectur Arts Published products Jordan Specialized Company For architectur Arts Published products Sordan Specialized Company For architectur Arts Published products Sordan Teamwork Communications Apparel, lugage and personal care Jordan Teamwork Communications Editorial, design, graphic services Jordan Teamwork Communications Editorial, design, graphic services Jordan Teamwork Communications Published products Jordan Technical Distribution Agency Office equipment Jordan The International Bureau for Children's Rights Engineering and research services Jordan The National Children's Museum Soci Management and admin services Jordan Tolal Jordan Unity Trading Est Motor vehicles and parts Transportation, storage, mail services Jordan Vell Holdings Ltd Transportation, storage, mail services Vell Jordan Yehia Saleh Maraga and Co Office equipment Kazakhstan PE Crisis Management Institute Management and admin services Kenya Accesskenya Group Limited Engineering and research services Kenya Africa Educational Trust Engineering and research services Kenya Africa Educational Trust Engineering and research services Kenya Africa Educational Trust Management and admin services Kenya Ape	155,638.06			
Jordan Scorpion for defence and security Public order and security services Jordan Semantic Intelligent Technologies Management and admin services Jordan Sharek Management and admin services Jordan Sharek Management and admin services Jordan Sharek or Security and Armed Protec Public order and security services Jordan Stee Group for Services & Well Drilling Co Building and maintenance services Jordan Specialized Co for Trade Services Apparel, luggage and personal care Jordan Specialized Co for Trade Services Structures, construction components Jordan Specialized Co for Trade Services Structures, construction components Jordan Specialized Company For architectur Arts Editorial, design, graphic services Jordan Specialized Company For architectur Arts Editorial, design, graphic services Jordan Specialized Company For architectur Arts Published products Jordan Sustainable Research and Develop Ce Engineering and research services Jordan Teamwork Communications Apparel, luggage and personal care Jordan Teamwork Communications Editorial, design, graphic services Jordan Teamwork Communications Published products Jordan Teamwork Communications Published products Jordan Technical Distribution Agency Office equipment Jordan Technical Jordan Technical Bureau for Children's Rights Engineering and research services Jordan The National Children's Museum Soci Management and admin services Jordan Unity Trading Est Motor vehicles and parts to Jordan Vtel Holdings Ltd Transportation, storage, mail services Jordan Vtel Holdings Ltd Transportation, storage, mail services Jordan Yehia Saleh Maraga and Co Office equipment Kazakhstan Pe Crisis Management Institute Management and admin services Kenya Africa Educational Trust Engineering and research services Kenya Africa Educational Trust Management and admin services Kenya Apra Lafre Explactio	45,826.27			
Jordan Semantic Intelligent Technologies Management and admin services Jordan Sharek Management and admin services Jordan Sharek for Security and Armed Protec Public order and security services Jordan Site Group for Services & Well Drilling Co Building and maintenance services Jordan Specialized Co for Trade Services Apparel, lugage and personal care Jordan Specialized Co for Trade Services Structures, construction components Jordan Specialized Co for Trade Services Tools and general machinery Jordan Specialized Company For architectur Arts Editorial, design, graphic services Jordan Specialized Company For architectur Arts Editorial, design, graphic services Jordan Sustainable Research and Develop Ce Engineering and research services Jordan Sustainable Research and Develop Ce Engineering and research services Jordan Teamwork Communications Apparel, lugagea and personal care Jordan Teamwork Communications Editorial, design, graphic services Jordan Teamwork Communications Published products Jordan Teamwork Communications Published products Jordan Teamwork Communications Published products Jordan Technical Distribution Agency Office equipment Jordan The International Bureau for Children's Rights Engineering and research services Jordan The National Children's Museum Soci Management and admin services Jordan Unity Trading Est Motor vehicles and parts Jordan Vehlodings Ltd Transportation, storage, mail services Jordan Vehlodings Ltd Transportation, storage, mail services Vehlagan Print House Published products Kazakhstan Gerona Print House Published products Kazakhstan Pe Crisis Management Institute Management and admin services Kenya Africa Educational Trust Engineering and research services Kenya Africa Educational Trust Management and admin services Kenya Africa Educational Trust Management and admin services Kenya Africa Education and Health Resea Management and admin services Kenya Agrica Education and Health Resea Management and admin services Kenya Alpha Knits Ltd Kenya Engineering and research services Kenya	227,364.41	•		
Jordan Shark or Scurity and Armed Protec Public order and security services Jordan Shark for Security and Armed Protec Public order and security services Jordan Site Group for Services & Well Drilling Co Building and maintenance services Jordan Specialized Co for Trade Services Apparel, luggage and personal care Jordan Specialized Co for Trade Services Structures, construction components Jordan Specialized Co for Trade Services Tools and general machinery Jordan Specialized Company For architectur Arts Editorial, design, graphic services Jordan Specialized Company For architectur Arts Editorial, design, graphic services Jordan Specialized Company For architectur Arts Published products Jordan Sustainable Research and Develop Ce Engineering and research services Jordan Teamwork Communications Apparel, luggage and personal care Jordan Teamwork Communications Apparel, luggage and personal care Jordan Teamwork Communications Published products Jordan Teamwork Communications Published products Jordan Technical Distribution Agency Office equipment Technical Distribution Agency Office equipment Jordan The International Bureau for Children's Rights Engineering and research services Jordan The National Children's Museum Soci Management and admin services Jordan Unity Trading Est Motor vehicles and parts Jordan Unity Trading Est Motor vehicles and parts Jordan Vtel Holdings Ltd Transportation, storage, mail services Jordan Yehl Saleh Maraqa and Co Office equipment Kazakhstan Gerona Print House Published products Kazakhstan PE Crisis Management Institute Management and admin services Kenya Africa Educational Trust Engineering and research services Kenya Africa Education and Health Resea Management and admin services Kenya Africa Education and Health Resea Management and admin services Kenya Africa Education and Health Resea Building and maintenance services Kenya Alpa Kalika Ltd Kenya Alpa Salika ConsultTing LTD Management and admin services Kenya Alpa Salika ConsultTing LTD Management and admin services Kenya Alpa Salika	38,300.00			
Shark for Security and Armed Protec Public order and security services	96,822.03	•	y y	
Site Group for Services & Well Drilling Co Building and maintenance services Jordan Specialized Co for Trade Services Apparel, luggage and personal care Jordan Specialized Co for Trade Services Structures, construction components Jordan Specialized Company For architectur Arts Editorial, design, graphic services Jordan Specialized Company For architectur Arts Editorial, design, graphic services Jordan Specialized Company For architectur Arts Published products Jordan Sustainable Research and Develop Ce Engineering and research services Jordan Teamwork Communications Apparel, luggage and personal care Jordan Teamwork Communications Published products Jordan Teamwork Communications Published products Jordan Teamwork Communications Published products Jordan Technical Distribution Agency Office equipment Jordan Technical Distribution Agency Office equipment Jordan The International Bureau for Children's Rights Engineering and research services Jordan The National Children's Museum Soci Management and admin services Jordan Total Jordan Fuels and lubricants etc. Jordan Total Jordan Fuels and lubricants etc. Jordan Viel Holdings Ltd Transportation, storage, mail services Jordan Yehia Saleh Maraqa and Co Office equipment Kazakhstan Gerona Print House Published products Kazakhstan PE Crisis Management Institute Management and admin services Kazakhstan PE Crisis Management Institute Management and admin services Kazakhstan Accesskenya Group Limited Engineering and research services Kenya Africa Educational Trust Engineering and resea	151,389.84	-		
Jordan Specialized Co for Trade Services Apparel, luggage and personal care Jordan Specialized Co for Trade Services Structures, construction components Jordan Specialized Co for Trade Services Tools and general machinery Jordan Specialized Company For architectur Arts Editorial, design, graphic services Jordan Specialized Company For architectur Arts Editorial, design, graphic services Jordan Specialized Company For architectur Arts Published products Jordan Sustainable Research and Develop Ce Engineering and research services Jordan Teamwork Communications Apparel, luggage and personal care Jordan Teamwork Communications Editorial, design, graphic services Jordan Teamwork Communications Editorial, design, graphic services Jordan Technical Distribution Agency Office equipment Jordan Technical Distribution Agency Office equipment Jordan The International Bureau for Children's Rights Engineering and research services Jordan The National Children's Museum Soci Management and admin services Jordan Total Jordan Eusland Hordan Fuels and lubricants etc. Jordan Total Jordan Fuels and Individual Strate Motor vehicles and parts Jordan Vehicles and parts Jordan Yehia Saleh Maraqa and Co Office equipment Kazakhstan Gerona Print House Published products Kazakhstan PE Crisis Management Institute Management and admin services Kazakhstan VIVA Pharm LLP Pharmaceuticals, contraceptives, vaccines Kazakhstan VIVA Pharm LLP Engineering and research services Kenya Africa Educational Trust Engineering and research services Kenya Africa Educational Trust Engineering and research services Kenya Africa Educational Trust Management and admin services Kenya Africa Population and Health Resea Management and admin services Kenya Alpha Knits Ltd Structures, construction components Kenya Alpha Knits Ltd Structures, construction components Kenya Alpha Knits Ltd Fursiles Elimited Transportation, storage, mail services Kenya Baker Tilly Merall's Firancial and insurance services	5,814,285.33	•	•	
Jordan Specialized Co for Trade Services Structures, construction components Jordan Specialized Company For architectur Arts Editorial, design, graphic services Jordan Specialized Company For architectur Arts Published products Jordan Sustainable Research and Develop Ce Engineering and research services Jordan Teamwork Communications Apparel, luggage and personal care Jordan Teamwork Communications Editorial, design, graphic services Jordan Teamwork Communications Editorial, design, graphic services Jordan Teamwork Communications Editorial, design, graphic services Jordan Teamwork Communications Published products Jordan Teamwork Communications Published products Jordan Technical Distribution Agency Office equipment Jordan The International Bureau for Children's Rights Engineering and research services Jordan The National Children's Museum Soci Management and admin services Jordan Total Jordan Total Jordan Euels and Iunity Trading Est Motor vehicles and parts Jordan Vtel Holdings Ltd Transportation, storage, mail services Jordan Vtel Holdings Ltd Transportation, storage, mail services Jordan Yehia Saleh Maraqa and Co Office equipment Kazakhstan Gerona Print House Published products Kazakhstan PE Crisis Management Institute Management and admin services Kazakhstan PE Crisis Management Institute Management and admin services Kazakhstan VIVA Pharm LLP Pharmaceuticals, contraceptives, vaccines Kazakhstan Zubr Engineering and research services Kenya Africa Educational Trust Sangement and admin services Kenya Africa Population and Health Resea Management and admin services Kenya Apha Khrils Ltd Structures, construction components Kenya Apha LtrESTYLE SOLUTIONS LIMITED Medical equipment Kenya Baker	5,608,776.78	-		
Jordan Specialized Co for Trade Services Tools and general machinery Jordan Specialized Company For architectur Arts Editorial, design, graphic services Jordan Specialized Company For architectur Arts Published products Jordan Sustainable Research and Develop Ce Engineering and research services Jordan Teamwork Communications Apparel, lugage and personal care Jordan Teamwork Communications Editorial, design, graphic services Jordan Teamwork Communications Published products Jordan Teamwork Communications Published products Jordan Teamwork Communications Published products Jordan Technical Distribution Agency Office equipment Jordan The International Bureau for Children's Rights Engineering and research services Jordan The National Children's Museum Soci Management and admin services Jordan Total Jordan Eureau for Children's Museum Soci Motor vehicles and parts Jordan Unity Trading Est Motor vehicles and parts Jordan Vtel Holdings Ltd Transportation, storage, mail services Jordan Vtel Holdings Ltd Transportation, storage, mail services Jordan Yehia Saleh Maraqa and Co Office equipment Kazakhstan Gerona Print House Published products Kazakhstan PE Crisis Management Institute Management and admin services Kazakhstan PE Crisis Management Institute Management and admin services Kazakhstan Zubr Engineering and research services Kenya Accesskenya Group Limited Engineering and research services Kenya Africa Educational Trust Engineering and research services Kenya Africa Educational Trust Management and admin services Kenya Africa Population and Health Resea Management and admin services Kenya Africa Population and Health Resea Management and admin services Kenya Alpha Knits Ltd Structures, construction components Kenya Alpha Knits Ltd Transportation, storage, mail services Kenya Alpha Knits Ltd Franca Papulation Engineering and research s	86,912.51		•	
Jordan Specialized Company For architectur Arts Editorial, design, graphic services Jordan Specialized Company For architectur Arts Published products Jordan Sustainable Research and Develop Ce Engineering and research services Jordan Teamwork Communications Apparel, luggage and personal care Jordan Teamwork Communications Editorial, design, graphic services Jordan Teamwork Communications Editorial, design, graphic services Jordan Teamwork Communications Published products Jordan Technical Distribution Agency Office equipment Jordan Technical Distribution Agency Office equipment Jordan The International Bureau for Children's Rights Engineering and research services Jordan The National Children's Museum Soci Management and admin services Jordan Total Jordan Fuels and lubricants etc. Jordan Total Jordan Fuels Motor vehicles and parts Jordan Vehiclings Ltd Transportation, storage, mail services Jordan Vehiclings Ltd Transportation, storage, mail services Jordan Vehiclings Ltd Transportation, storage, mail services Kazakhstan Gerona Print House Published products Kazakhstan Gerona Print House Published products Kazakhstan PE Crisis Management Institute Management and admin services Kazakhstan Zubr Engineering and research services Kazakhstan Zubr Engineering and research services Engineering and research services Kenya Africa Educational Trust Engineering and research services Kenya Africa Educational Trust Management and admin services Kenya Africa Educational Trust Management and admin services Kenya Africa Population and Health Resea Management and admin services Kenya Agreeh Building and maintenance services Kenya Alpha Knits Ltd Structures, construction components Kenya Aura SAFIRA CONSULTING LTD Management and admin services Kenya Aura SAFIRA CONSULTING LTD Management and admin services Kenya Baker Tilly Merali's Financial and insurance services	5,648,819.22		·	
Jordan Specialized Company For architectur Arts Published products Jordan Sustainable Research and Develop Ce Engineering and research services Jordan Teamwork Communications Apparel, luggage and personal care Jordan Teamwork Communications Editorial, design, graphic services Jordan Teamwork Communications Published products Jordan Teamwork Communications Published products Jordan Technical Distribution Agency Office equipment Jordan The International Bureau for Children's Rights Engineering and research services Jordan The National Children's Museum Soci Management and admin services Jordan Total Jordan Fuels and lubricants etc. Jordan Unity Trading Est Motor vehicles and parts Jordan Vtel Holdings Ltd Transportation, storage, mail services Jordan Vtel Holdings Ltd Transportation, storage, mail services Jordan Yehia Saleh Maraqa and Co Office equipment Kazakhstan Gerona Print House Published products Kazakhstan PE Crisis Management Institute Management and admin services Kazakhstan VIVA Pharm LLP Pharmaceuticals, contraceptives, vaccines Kazakhstan Zubr Engineering and research services Kenya Accesskenya Group Limited Engineering and research services Kenya Africa Educational Trust Engineering and research services Kenya Africa Population and Health Resea Management and admin services Kenya Age Tech Building and maintenance services Kenya Alpha Knits Ltd Structures, construction components Kenya AURA SAFIRA CONSULTING LTD Management and admin services Kenya AWALE ENTERPRISES LIMITED Transportation, storage, mail services Kenya AZANIA LIFESTYLE SOLUTIONS LIMITED Medical equipment Kenya Baker Tilly Merali's Financial and insurance services	190,035.75		•	Jordan
Jordan Teamwork Communications Apparel, luggage and personal care Jordan Teamwork Communications Editorial, design, graphic services Jordan Teamwork Communications Published products Jordan Teamwork Communications Published products Jordan Technical Distribution Agency Office equipment Jordan The International Bureau for Children's Rights Engineering and research services Jordan The National Children's Museum Soci Management and admin services Jordan Total Jordan Fuels and lubricants etc. Jordan Unity Trading Est Motor vehicles and parts Jordan Unity Trading Est Motor vehicles and parts Jordan Vtel Holdings Ltd Transportation, storage, mail services Jordan Yehia Saleh Maraqa and Co Office equipment Kazakhstan Gerona Print House Published products Kazakhstan PE Crisis Management Institute Management and admin services Kazakhstan PE Crisis Management Institute Management and admin services Kazakhstan VIVA Pharm LLP Pharmaceuticals, contraceptives, vaccines Kazakhstan Zubr Engineering and research services Kenya Accesskenya Group Limited Engineering and research services Kenya Africa Educational Trust Engineering and research services Kenya Africa Educational Trust Management and admin services Kenya African Population and Health Resea Management and admin services Kenya Alpha Knits Ltd Structures, construction components Kenya Alpha Knits Ltd Structures, construction components Kenya AVALE ENTERPRISES LIMITED Transportation, storage, mail services Kenya AVALE ENTERPRISES LIMITED Transportation, storage, mail services Kenya Baker Tilly Merall's Financial and insurance services	30,854.53	Published products	Specialized Company For architectur Arts	Jordan
Jordan Teamwork Communications Editorial, design, graphic services Jordan Teamwork Communications Published products Jordan Technical Distribution Agency Office equipment Jordan The International Bureau for Children's Rights Engineering and research services Jordan The National Children's Museum Soci Management and admin services Jordan Total Jordan Fuels and lubricants etc. Jordan Unity Trading Est Motor vehicles and parts Jordan Vel Holdings Ltd Transportation, storage, mail services Jordan Yehia Saleh Maraqa and Co Office equipment Kazakhstan Gerona Print House Published products Kazakhstan PE Crisis Management Institute Management and admin services Kazakhstan VIVA Pharm LLP Pharmaceuticals, contraceptives, vaccines Kazakhstan Zubr Engineering and research services Kenya Accesskenya Group Limited Engineering and research services Kenya Africa Educational Trust Engineering and research services Kenya Africa Houational Trust Engineering and research services Kenya Africa Population and Health Resea Management and admin services Kenya Age Tech Building and maintenance services Kenya Alpha Knits Ltd Structures, construction components Kenya AURA SAFIRA CONSULTING LTD Management and admin services Kenya AWALE ENTERPRISES LIMITED Transportation, storage, mail services Kenya AZANIA LIFESTYLE SOLUTIONS LIMITED Medical equipment Kenya Baker Tilly Merali's Financial and insurance services	99,475.00	Engineering and research services	Sustainable Research and Develop Ce	Jordan
Jordan Teamwork Communications Published products Jordan Technical Distribution Agency Office equipment Jordan The International Bureau for Children's Rights Engineering and research services Jordan The National Children's Museum Soci Management and admin services Jordan Total Jordan Fuels and lubricants etc. Jordan Unity Trading Est Motor vehicles and parts Jordan Vtel Holdings Ltd Transportation, storage, mail services Jordan Yehia Saleh Maraqa and Co Office equipment Kazakhstan Gerona Print House Published products Kazakhstan PE Crisis Management Institute Management and admin services Kazakhstan PE Crisis Management Institute Management and admin services Kazakhstan VIVA Pharm LLP Pharmaceuticals, contraceptives, vaccines Kazakhstan Zubr Engineering and research services Kenya Accesskenya Group Limited Engineering and research services Kenya Africa Educational Trust Engineering and research services Kenya Africa Educational Trust Management and admin services Kenya Africa Population and Health Resea Management and admin services Kenya Age Tech Building and maintenance services Kenya Age Tech Building and maintenance services Kenya AURA SAFIRA CONSULTING LTD Management and admin services Kenya AWALE ENTERPRISES LIMITED Transportation, storage, mail services Kenya AZANIA LIFESTYLE SOLUTIONS LIMITED Medical equipment Kenya Baker Tilly Merali's Financial and insurance services	229,731.64	Apparel, luggage and personal care	Teamwork Communications	Jordan
Jordan Technical Distribution Agency Office equipment Jordan The International Bureau for Children's Rights Engineering and research services Jordan The National Children's Museum Soci Management and admin services Jordan Total Jordan Fuels and Jubricants etc. Jordan Unity Trading Est Motor vehicles and parts Jordan Vtel Holdings Ltd Transportation, storage, mail services Jordan Yehia Saleh Maraqa and Co Office equipment Kazakhstan Gerona Print House Published products Kazakhstan PE Crisis Management Institute Management and admin services Kazakhstan VIVA Pharm LLP Pharmaceuticals, contraceptives, vaccines Kazakhstan Zubr Engineering and research services Kenya Accesskenya Group Limited Engineering and research services Kenya Africa Educational Trust Engineering and research services Kenya Africa Educational Trust Management and admin services Kenya Africa Population and Health Resea Management and admin services Kenya Age Tech Building and maintenance services Kenya Alpha Knits Ltd Structures, construction components Kenya AURA SAFIRA CONSULTING LTD Management and admin services Kenya AWALE ENTERPRISES LIMITED Transportation, storage, mail services Kenya AZANIA LIFESTYLE SOLUTIONS LIMITED Medical equipment Kenya Baker Tilly Merali's Financial and insurance services	638,699.34	Editorial, design, graphic services	Teamwork Communications	Jordan
The International Bureau for Children's Rights Jordan The National Children's Museum Soci Management and admin services Jordan Total Jordan Total Jordan Total Jordan Total Jordan Jorda	334,677.91	Published products	Teamwork Communications	Jordan
Jordan The National Children's Museum Soci Management and admin services Jordan Total Jordan Fuels and lubricants etc. Jordan Unity Trading Est Motor vehicles and parts Jordan Vtel Holdings Ltd Transportation, storage, mail services Jordan Yehia Saleh Maraqa and Co Office equipment Kazakhstan Gerona Print House Published products Kazakhstan PE Crisis Management Institute Management and admin services Kazakhstan VIVA Pharm LLP Pharmaceuticals, contraceptives, vaccines Kazakhstan Zubr Engineering and research services Kenya Accesskenya Group Limited Engineering and research services Kenya Africa Educational Trust Engineering and research services Kenya Africa Educational Trust Management and admin services Kenya African Population and Health Resea Management and admin services Kenya Age Tech Building and maintenance services Kenya Alpha Knits Ltd Structures, construction components Kenya AURA SAFIRA CONSULTING LTD Management and admin services Kenya AWALE ENTERPRISES LIMITED Transportation, storage, mail services Kenya AZANIA LIFESTYLE SOLUTIONS LIMITED Medical equipment Kenya Baker Tilly Merali's Financial and insurance services	42,866.23	Office equipment	Technical Distribution Agency	Jordan
Jordan Total Jordan Fuels and lubricants etc. Jordan Unity Trading Est Motor vehicles and parts Jordan Vtel Holdings Ltd Transportation, storage, mail services Jordan Yehia Saleh Maraqa and Co Office equipment Kazakhstan Gerona Print House Published products Kazakhstan PE Crisis Management Institute Management and admin services Kazakhstan VIVA Pharm LLP Pharmaceuticals, contraceptives, vaccines Kazakhstan Zubr Engineering and research services Kenya Accesskenya Group Limited Engineering and research services Kenya Africa Educational Trust Engineering and research services Kenya African Population and Health Resea Management and admin services Kenya Age Tech Building and maintenance services Kenya Alpha Knits Ltd Structures, construction components Kenya AURA SAFIRA CONSULTING LTD Management and admin services Kenya AWALE ENTERPRISES LIMITED Transportation, storage, mail services Kenya AZANIA LIFESTYLE SOLUTIONS LIMITED Medical equipment Kenya Baker Tilly Merali's Financial and insurance services	125,000.00	Engineering and research services	The International Bureau for Children's Rights	Jordan
Unity Trading Est Motor vehicles and parts Jordan Vtel Holdings Ltd Transportation, storage, mail services Jordan Yehia Saleh Maraqa and Co Office equipment Kazakhstan Gerona Print House Published products Kazakhstan PE Crisis Management Institute Management and admin services Kazakhstan VIVA Pharm LLP Pharmaceuticals, contraceptives, vaccines Kazakhstan Zubr Engineering and research services Kenya Accesskenya Group Limited Engineering and research services Kenya Africa Educational Trust Engineering and research services Kenya Africa Educational Trust Management and admin services Kenya Africa Population and Health Resea Management and admin services Kenya Age Tech Building and maintenance services Kenya Agha Knits Ltd Structures, construction components Kenya AURA SAFIRA CONSULTING LTD Management and admin services Kenya AWALE ENTERPRISES LIMITED Transportation, storage, mail services Kenya AZANIA LIFESTYLE SOLUTIONS LIMITED Medical equipment Kenya Baker Tilly Merali's Financial and insurance services	75,716.10	Management and admin services	The National Children's Museum Soci	Jordan
Uordan Vtel Holdings Ltd Transportation, storage, mail services Jordan Yehia Saleh Maraqa and Co Office equipment Kazakhstan Gerona Print House Published products Kazakhstan PE Crisis Management Institute Management and admin services Kazakhstan VIVA Pharm LLP Pharmaceuticals, contraceptives, vaccines Kazakhstan Zubr Engineering and research services Kenya Accesskenya Group Limited Engineering and research services Kenya Africa Educational Trust Engineering and research services Kenya Africa Educational Trust Management and admin services Kenya Africa Population and Health Resea Management and admin services Kenya Age Tech Building and maintenance services Kenya Alpha Knits Ltd Structures, construction components Kenya AURA SAFIRA CONSULTING LTD Management and admin services Kenya AWALE ENTERPRISES LIMITED Transportation, storage, mail services Kenya AZANIA LIFESTYLE SOLUTIONS LIMITED Medical equipment Kenya Baker Tilly Merali's Financial and insurance services	76,885.59	Fuels and lubricants etc.	Total Jordan	Jordan
Jordan Yehia Saleh Maraqa and Co Office equipment Kazakhstan Gerona Print House Published products Kazakhstan PE Crisis Management Institute Management and admin services Kazakhstan VIVA Pharm LLP Pharmaceuticals, contraceptives, vaccines Kazakhstan Zubr Engineering and research services Kenya Accesskenya Group Limited Engineering and research services Kenya Africa Educational Trust Engineering and research services Kenya Africa Educational Trust Management and admin services Kenya African Population and Health Resea Management and admin services Kenya Age Tech Building and maintenance services Kenya Alpha Knits Ltd Structures, construction components Kenya AURA SAFIRA CONSULTING LTD Management and admin services Kenya AWALE ENTERPRISES LIMITED Transportation, storage, mail services Kenya AZANIA LIFESTYLE SOLUTIONS LIMITED Medical equipment Kenya Baker Tilly Merali's Financial and insurance services	133,474.58	Motor vehicles and parts	Unity Trading Est	Jordan
Kazakhstan Gerona Print House Published products Kazakhstan PE Crisis Management Institute Management and admin services Kazakhstan VIVA Pharm LLP Pharmaceuticals, contraceptives, vaccines Kazakhstan Zubr Engineering and research services Kenya Accesskenya Group Limited Engineering and research services Kenya Africa Educational Trust Engineering and research services Kenya Africa Educational Trust Management and admin services Kenya African Population and Health Resea Management and admin services Kenya Age Tech Building and maintenance services Kenya Alpha Knits Ltd Structures, construction components Kenya AURA SAFIRA CONSULTING LTD Management and admin services Kenya AWALE ENTERPRISES LIMITED Transportation, storage, mail services Kenya AZANIA LIFESTYLE SOLUTIONS LIMITED Medical equipment Kenya Baker Tilly Merali's Financial and insurance services	32,485.88	Transportation, storage, mail services		Jordan
Kazakhstan PE Crisis Management Institute Management and admin services Kazakhstan VIVA Pharm LLP Pharmaceuticals, contraceptives, vaccines Kazakhstan Zubr Engineering and research services Kenya Accesskenya Group Limited Engineering and research services Kenya Africa Educational Trust Management and admin services Kenya African Population and Health Resea Management and admin services Kenya Age Tech Building and maintenance services Kenya Alpha Knits Ltd Structures, construction components Kenya AURA SAFIRA CONSULTING LTD Management and admin services Kenya AWALE ENTERPRISES LIMITED Management and admin services Kenya AZANIA LIFESTYLE SOLUTIONS LIMITED Medical equipment Kenya Baker Tilly Merali's Financial and insurance services	77,094.77	Office equipment		Jordan
Kazakhstan VIVA Pharm LLP Pharmaceuticals, contraceptives, vaccines Kazakhstan Zubr Engineering and research services Kenya Accesskenya Group Limited Engineering and research services Kenya Africa Educational Trust Engineering and research services Kenya Africa Educational Trust Management and admin services Kenya African Population and Health Resea Management and admin services Kenya Age Tech Building and maintenance services Kenya Alpha Knits Ltd Structures, construction components Kenya AURA SAFIRA CONSULTING LTD Management and admin services Kenya AWALE ENTERPRISES LIMITED Transportation, storage, mail services Kenya AZANIA LIFESTYLE SOLUTIONS LIMITED Medical equipment Kenya Baker Tilly Merali's Financial and insurance services	33,693.01			
Kazakhstan Zubr Engineering and research services Kenya Accesskenya Group Limited Engineering and research services Kenya Africa Educational Trust Engineering and research services Kenya Africa Educational Trust Management and admin services Kenya African Population and Health Resea Management and admin services Kenya Age Tech Building and maintenance services Kenya Alpha Knits Ltd Structures, construction components Kenya AURA SAFIRA CONSULTING LTD Management and admin services Kenya AWALE ENTERPRISES LIMITED Transportation, storage, mail services Kenya AZANIA LIFESTYLE SOLUTIONS LIMITED Medical equipment Kenya Baker Tilly Merali's Financial and insurance services	30,000.00		•	
Kenya Accesskenya Group Limited Engineering and research services Kenya Africa Educational Trust Engineering and research services Kenya Africa Educational Trust Management and admin services Kenya African Population and Health Resea Management and admin services Kenya Age Tech Building and maintenance services Kenya Alpha Knits Ltd Structures, construction components Kenya AURA SAFIRA CONSULTING LTD Management and admin services Kenya AWALE ENTERPRISES LIMITED Transportation, storage, mail services Kenya AZANIA LIFESTYLE SOLUTIONS LIMITED Medical equipment Kenya Baker Tilly Merali's Financial and insurance services	1,157,935.76			
Kenya Africa Educational Trust Engineering and research services Kenya Africa Educational Trust Management and admin services Kenya African Population and Health Resea Management and admin services Kenya Age Tech Building and maintenance services Kenya Alpha Knits Ltd Structures, construction components Kenya AURA SAFIRA CONSULTING LTD Management and admin services Kenya AWALE ENTERPRISES LIMITED Transportation, storage, mail services Kenya AZANIA LIFESTYLE SOLUTIONS LIMITED Medical equipment Kenya Baker Tilly Merali's Financial and insurance services	71,732.51	<u> </u>		
Kenya Africa Educational Trust Management and admin services Kenya African Population and Health Resea Management and admin services Kenya Age Tech Building and maintenance services Kenya Alpha Knits Ltd Structures, construction components Kenya AURA SAFIRA CONSULTING LTD Management and admin services Kenya AWALE ENTERPRISES LIMITED Transportation, storage, mail services Kenya AZANIA LIFESTYLE SOLUTIONS LIMITED Medical equipment Kenya Baker Tilly Merali's Financial and insurance services	63,264.30	•	, ,	•
Kenya African Population and Health Resea Management and admin services Kenya Age Tech Building and maintenance services Kenya Alpha Knits Ltd Structures, construction components Kenya AURA SAFIRA CONSULTING LTD Management and admin services Kenya AWALE ENTERPRISES LIMITED Transportation, storage, mail services Kenya AZANIA LIFESTYLE SOLUTIONS LIMITED Medical equipment Kenya Baker Tilly Merali's Financial and insurance services	125,651.88			-
Kenya Age Tech Building and maintenance services Kenya Alpha Knits Ltd Structures, construction components Kenya AURA SAFIRA CONSULTING LTD Management and admin services Kenya AWALE ENTERPRISES LIMITED Transportation, storage, mail services Kenya AZANIA LIFESTYLE SOLUTIONS LIMITED Medical equipment Kenya Baker Tilly Merali's Financial and insurance services	404,748.00	•		
Kenya Alpha Knits Ltd Structures, construction components Kenya AURA SAFIRA CONSULTING LTD Management and admin services Kenya AWALE ENTERPRISES LIMITED Transportation, storage, mail services Kenya AZANIA LIFESTYLE SOLUTIONS LIMITED Medical equipment Kenya Baker Tilly Merali's Financial and insurance services	113,540.45	-	•	· · · · ·
Kenya AURA SAFIRA CONSULTING LTD Management and admin services Kenya AWALE ENTERPRISES LIMITED Transportation, storage, mail services Kenya AZANIA LIFESTYLE SOLUTIONS LIMITED Medical equipment Kenya Baker Tilly Merali's Financial and insurance services	98,422.87	•	•	-
Kenya AWALE ENTERPRISES LIMITED Transportation, storage, mail services Kenya AZANIA LIFESTYLE SOLUTIONS LIMITED Medical equipment Kenya Baker Tilly Merali's Financial and insurance services	73,779.03		·	· · · · ·
Kenya AZANIA LIFESTYLE SOLUTIONS LIMITED Medical equipment Kenya Baker Tilly Merali's Financial and insurance services	637,232.76	9		•
Kenya Baker Tilly Merali's Financial and insurance services	73,272.68			· · · · ·
	45,500.00			•
	784,491.00		*	
·	132,601.50	· ·	·	-
Kenya Bilmark Groups Ltd Office equipment Forum Pilmark Croups Ltd Tools and general machinery	303,750.00	• •	·	•
Kenya Bilmark Groups Ltd Tools and general machinery Kenya Bob Morgan Services Ltd. Public order and security services	826,089.80 58,180.06			-
Kenya Bob Morgan Services Ltd. Public order and security services Kenya Centre For Humanitarian Change Engineering and research services	74,612.00	·	Ţ.	•
Kenya Centre For Humanitarian Change Engineering and research services Kenya Centre For Humanitarian Change Management and admin services	59,655.00		· · · · · · · · · · · · · · · · · · ·	-
Kenya Centre For humanitarian change management and admin services Kenya Circuit Business Systems Ltd Building and maintenance services	276,264.21		•	
Kenya Classic 105 Editorial, design, graphic services	46,940.25	-	•	-
Kenya Colourprint Ltd Published products	152,745.38			•
Kenya Deloitte Consulting Ltd Fubished products Financial and insurance services	167,573.96			-
Kenya Delotte Consulting Ltd Financial and insurance services Kenya Delta Supplies 2000 (K) Limited Apparel, luggage and personal care	219,328.56		Ţ.	
Kenya Diamond Chemicals Ltd Tools and general machinery	78,658.01			-
Kenya DT Dobie & Co.(K) Ltd Motor vehicles and parts	103,889.40	•		•
	36,142.50			-
Kenya East African Supplies & Logistics IT and communications equipment Kenya East African Supplies & Logistics Tools and general machinery	138,032.00			
Kenya East African Supplies & Logistics Tools and general machinery Kenya Echo Mobile Ltd Engineering and research services	39,113.59		· · · · · · · · · · · · · · · · · · ·	-
Kenya EED Advisory Limited Engineering and research services Engineering and research services Engineering and research services	138,053.00	-		•
Kenya Effective Micro Organisms Tech Tools and general machinery	37,740.00		•	-
Kenya Enective Micro Organisms February Kenya Enashipai Resort & Spa Management and admin services	61,217.95	•	<u> </u>	•



Location of supplier UNICEF continued	Supplier name	Category description	PO value (USD)
Kenya	English Press Ltd	Published products	74,612.15
Kenya	Furgan Trading & Transporation Co	Transportation, storage, mail services	2,846,377.88
Kenya	GLOBAL VOICES	Editorial, design, graphic services	40,000.00
Kenya	Green Park Golf & C Complex Ltd	Travel, food and lodging	54,393.29
Kenya	Howard Humphreys East Africa Ltd	Building and maintenance services	69,395.00
Kenya	Information Research Solutions	Engineering and research services	86,881.00
Kenya	Insta Products (EPZ) Ltd	Medical equipment	12,459,304.00
Kenya	Intermedia Development Consultants	Management and admin services	233,458.00
Kenya	International Medical Corps, Kenya	Management and admin services	229,481.17
Kenya	Intersos	Building and maintenance services	64,941.34
Kenya	IPE GLOBAL AFRICA LIMITED	Financial and insurance services	55,000.00
Kenya	Kalya Fm	Editorial, design, graphic services	48,507.59
Kenya	Kass Fm	Editorial, design, graphic services	33,550.14
Kenya	Kentainers Ltd	Tools and general machinery	41,306.94
Kenya	Kenya Broadcasting Corporation	Editorial, design, graphic services	122,584.99
Kenya	Kenya Tents Ltd	Structures, construction components	81,675.00
Kenya	KIMETRICA LIMITED	Engineering and research services	450,058.00
Kenya	KIMETRICA LIMITED	Management and admin services	228,804.50
Kenya	KPMG Kenya	Engineering and research services	120,000.00
Kenya	KPMG Kenya	Financial and insurance services	35,158.00
Kenya	Kuehne & Nagel Ltd	Transportation, storage, mail services	2,101,933.85
Kenya	KUEHNE + NAGEL LTD	Transportation, storage, mail services	42,279.38
Kenya	Lake Naivasha Simba Lodge	Travel, food and lodging	62,118.50
Kenya	LIQUID TELECOMMUNICATIONS KENYA	Engineering and research services	37,967.45
Kenya	Lisal Chemicals Co Ltd	Tools and general machinery	73,011.08
Kenya	Maanzoni Lodge Ltd	Management and admin services	38,303.17
Kenya	Maanzoni Lodge Ltd	Travel, food and lodging	33,141.97
Kenya	Mediamax Network Limited	Editorial, design, graphic services	90,488.65
Kenya	Medipharm EA Ltd	Medical equipment	32,402.80
Kenya	Mogadishu Stars General	Transportation, storage, mail services	92,707.37
Kenya	Nation Media Group Ltd	Editorial, design, graphic services	156,832.52
Kenya	Network Options and Solutions Ltd	IT and communications equipment	43,984.00
Kenya	North Eastern Media And Telecommunications Ltd	Editorial, design, graphic services	163,271.70
Kenya	Norwegian Refugee Council	Management and admin services	295,000.00
Kenya	ONA KENYA LIMTED	Management and admin services	78,473.36
Kenya	PolyPlay Ltd	Musical instruments and arts and crafts	33,430.73
Kenya	PricewaterhouseCoopers Ltd	Engineering and research services	57,600.00
Kenya	PricewaterhouseCoopers Ltd	Financial and insurance services	104,400.00
Kenya	Printfast Ltd	Published products	62,696.61
Kenya	Radio Africa Limited	Editorial, design, graphic services	50,178.23
Kenya	Ramco Printing Works Ltd	Musical instruments and arts and crafts	77,367.23
Kenya	Rhoem Investment Ltd	Financial and insurance services	126,000.00
Kenya	Royal Media Services Ltd	Editorial, design, graphic services	460,576.41
Kenya	RURAL FOCUS LTD	Management and admin services	62,077.94
Kenya	Samuel Hall Consulting	Engineering and research services	75,712.00
Kenya	Scarlet Procures & Printers	Published products	129,989.09
Kenya	Sketchers Design Promoters Ltd	Published products	35,251.44
Kenya	Solargen Technologies Limited	Tools and general machinery	130,718.60
Kenya	Southern Hills Development Agency Ltd	Editorial, design, graphic services	30,139.77
Kenya	Southern Sun Mayfair Nairobi	Travel, food and lodging	56,579.44
Kenya	Spartan Relief Services Ltd	Apparel, luggage and personal care	564,750.00
Kenya	Spartan Relief Services Ltd	Medical equipment	115,710.00
Kenya	Spartan Relief Services Ltd	Musical instruments and arts and crafts	172,782.91
Kenya	Spartan Relief Services Ltd	Tools and general machinery	446,900.00
Kenya	Studio Inferno Company Limited	Editorial, design, graphic services	32,541.05
Kenya	SWISSO KALMO	Building and maintenance services	170,084.75
Kenya	Techno Relief Services Ltd	Apparel, luggage and personal care	613,980.00
Kenya	Techno Relief Services Ltd	Medical equipment	95,326.00
Kenya	Techno Relief Services Ltd	Musical instruments and arts and crafts	1,939,753.01
Kenya	Techno Relief Services Ltd	Tools and general machinery	2,492,394.31
Kenya	The Standard Group Ltd	Editorial, design, graphic services	209,953.42
Kenya	Universal Corp Ltd	Pharmaceuticals, contraceptives, vaccines	9,469,194.39
Kenya	University of Nairobi C4DLab	Management and admin services	103,375.55
Kenya	University of Nairobi Enterprises &	Engineering and research services	39,050.00
Kenya	Unon	Management and admin services	45,556.00
Kenya	Unon	Published products	46,440.71
Kenya	Unon Printing Shop	Published products	51,625.43
Kenya	VAJA'S MANUFACTURERS LTD	Published products	103,796.53
Kenya	Vestergaard Africa Ltd	Tools and general machinery	108,549.00
Kenya	Weza East Africa Ltd	Management and admin services	35,717.78
Kenya	WIN WIN INTERNATIONAL LTD	IT and communications equipment	176,504.67
Kenya	Windsor Golf & Country Club	Editorial, design, graphic services	41,399.40
Kenya	World Food Programme (Somalia)	Transportation, storage, mail services	484,329.27
Kiribati	Kiribati Tank Manufacture	Building and maintenance services	182,515.99
Kiribati	Rotomould (Kiribati) Limited	Building and maintenance services Building and maintenance services	96,925.16
Kyrgyzstan	Delta Lot Ltd	Building and maintenance services Building and maintenance services	96,925.16
Kyrgyzstan	Event M Ltd	Travel, food and lodging	39,900.48
Kyrgyzstan Kyrgyzstan	Indom Service Ltd	Building and maintenance services	39,900.48 45,745.68
Kyrgyzstan	Indom Service Ltd Iveria Ltd	Building and maintenance services Building and maintenance services	106,735.91
1 11	Printhouse Ltd	-	46,543.64
Kyrgyzetan		Published products	
Kyrgyzstan Lao People's Democratic Republic	Snaiper Ltd Bounliang Furniture	Building and maintenance services Structures, construction components	90,439.17 37,916.44
Lao People's Democratic Republic	Heuangsackda Borehole	Building and maintenance services	33,565.76
Lao People's Democratic Republic Lao People's Democratic Republic	Kappha Lao-Swiss Company., Ltd	Building and maintenance services Building and maintenance services	69,949.56
Edo i Copio a Domociado Nepublic	rappila Lao-Oviiss Company., Lid	Danumy and maintenance services	05,545.00



Lab Proprighe Democratic Republic	Location of supplier UNICEF continued	Supplier name	Category description	PO value (USD)
Lan Pergors Democratic Regulation Assembly and Stocky Provided Assembly and Stocky Prov		Keesembour Borebole	Ruilding and maintenance convices	20 757 04
Lab Percycle Democratic Republic Monipache Dubling and Disky Brook Dubling and marketanises services 10.71.11			<u> </u>	
Lane Penginis Democratis Republic Lane Uniprim Piess Oal Lan Penginis Democratis Republic Lane Merginis Democratis Republic Ministrum Community		, ,	, , , ,	
Lane Pengir's Democratic Regulatic National Control Control Control Company Dailiting and matternance services 34.442			<u> </u>	
20 Pergive Democratic Republic		•	•	
Las Peoples Democratic Republic Ben Peoples Democratic Republic Ben Peoples Democratic Republic Ben Peoples Democratic Republic Persham-Jampa Co., 1d7 Persham-Jampa Co., 1d7 Ben Peoples Democratic Republic Persham-Jampa Co., 1d7 Ben Peoples Democratic Republic Ben Peoples Democratic Repu			-	
120 People's Democratic Republic New Computer 50.0727		, ,	•	
Lap People's Democratis Republic Pearbarn-Jampa Publishing Pelaharan-Jampa Co., 124 Laborotich Specific Personal Republic Proteople's Democratis Republic Staff Enterprise Published protoclas Co. 124 Democratis Republic Staff Enterprise Published protoclas Co. 124 Democratis Republic Staff Enterprise Democratis Republic Democratis Republic Staff Enterprise Democratis Republic		•		
Las Proprise Demonstration Republic Professional Ton Christorian Oral Designation of the Statistics o		•		
Lan Pengish Democratic Republic			·	57,917.24
Lan Peopinis Democratic Republic Samphapharth O.A. Service If and communicators equipment 54,786	,	•	9	53,987.85
Lab Peopleis Democratic Regulatic Santipresper Printing Pr		•	Building and maintenance services	106,146.84
Lab Peopleis Democratic Republic SAP Pinneprises 20.30 Agr.	Lao People's Democratic Republic	Sahaphanh O.A. Service	IT and communications equipment	54,786.64
Las Prespita Democratic Regulatic Somphis Develord Dilling Service Building and martherance services 13,03,650; Las Prespita Pennoratic Regulatic Sonwayshathamac construction Co., Ld Building and martherance services 12,47,511; Las Prespitale Southways Construction Company Ld Building and martherance services 12,47,511; Las Potentials Building and martherance services 13,700; Lebanon About Develop Corpus al Building and martherance services 13,700; Lebanon Advanced Car Travel, food and lodging 15,125,131; Lebanon Algrity Logistical Lebanon SAL Transportation, storage, mall services 22,511; Lebanon Al Dys International Company SARL Transportation, storage, mall services 25,511; Lebanon Al Moutatists for Trading and Contributing Building and martherance services 25,511; Lebanon Al Moutatists for Trading and Contributing Building and martherance services 25,541,551; Lebanon Al Rewan for General Contracting Building and martherance services 25,541,551; Lebanon Al Rewan for General Contracting Strading SARL Building and martherance services 25,545,600; Lebanon All Transport Agents, / All Formations 25,545,600; Lebanon Al	Lao People's Democratic Republic	Santiphap Printing	Published products	65,637.35
Las Proposite Democratic Republic Somosphatthana Construction Co., Ltd Bullding and maintenance services 124,731	Lao People's Democratic Republic	SMP Enterprises	Tools and general machinery	256,398.34
Lan Pergeib Democratic Republic Landeron Advanced Car Lebanon Advanced Car Advanced Care Advance	Lao People's Democratic Republic	Somphit Borehold Drilling Service	Building and maintenance services	61,952.27
Les People's Democratic Republic (Les People's Democratic Republic Xaysomathal Construction Ltd Building and maintenance services (9.1.457). Les People's Democratic Republic Xaysomathal Construction Ltd Building and maintenance services (9.2.50,600). Les People's Democratic Republic Xaysomathal Construction Ltd Building and maintenance services (9.2.50,600). Les People Vision (1.1.50). Les P	Lao People's Democratic Republic	Somxayphatthana Construction Co., Ltd	Building and maintenance services	103,650.26
Las People's Democratic Republic Tail Bornehole Building and maintenance services 69,855 Lestenon Actor People's Democratic Republic Xaysomathet Construction Ltd Building and maintenance services 22,9800. Lestenon Accord Design Group and Building and maintenance services 82,9800. Lestenon Accord Design Group and Building and maintenance services 82,9800. Lestenon April Logistics Lestenon AL Tempocration, storage, mail services 62,5113. Lestenon A Dipari international Corepany SARL Pharmaceutilasis, contraceptives, succession 52,5114. Lestenon A Mostar Building and maintenance services 25,546,6701. Lestenon Al Mostaria for Trading and Confracting Building and maintenance services 25,546,6701. Lestenon Al Mostaria for Trading and Confracting Building and maintenance services 25,546,6701. Lestenon Al Mostaria for Trading and Confracting Building and maintenance services 25,546,6701. Lestenon Al Transport Alexan Sarting According to the Confracting Building and maintenance services 25,546,6701. Lestenon An Transport Alexan Sarting According to the Confracting Building and maintenance services 25,546,7701. Lestenon An Transport Alexan Sarting According to the Confracting Building and maintenance services 25,546,7701. Lestenon American University of Beinut Management and admin services 25,547,7401. Lestenon American University of Beinut Management and admin services 25,547,7401. Lestenon Anab Printing Press SAL Building and maintenance services 25,547,7401. Lestenon Anab Printing Press SAL Building and maintenance services 25,547,7401. Lestenon Anab Printing Press SAL Building and maintenance services 25,547,7401. Lestenon Building and maintenance and arts and craft and 224,247,247. Lestenon Building and maintenance and arts and craft and 224,247. Lestenon Building and maintenance and arts and craft and 224,247. Lestenon Building and maintenance and arts and craft and 224,247. Lestenon Building and maintenance and arts and craft and 224,245. Lestenon Building and maintenance and arts and arts and arts and craft and a	Lao People's Democratic Republic	Soukavong Constrution Company Ltd	Building and maintenance services	124,731.90
Lebanon Acost Design Group and Abdishwehold Chebab Consulting Building and maintenance services (25,000.) Lebanon Acost Design Group and Building and maintenance services (81,700.) Lebanon Advanced Case (15,000.) Lebanon Advanced Case (15,000.) Lebanon Advanced Case (15,000.) Lebanon Advanced Case (15,000.) Lebanon Al Advanced Case (15,000.) Lebanon Al Diput International Corepany SARL Pharmacelatals, contampliers, vaccines (15,000.) Lebanon Al Modatar Building and maintenance services (15,000.) Lebanon Al Modatar Building and maintenance services (15,000.) Lebanon Al Olus International Co-SPARL Building and maintenance services (15,000.) Lebanon Al Case (15,000.) Al Transport Algorithm (15,000.) All Transport Algorithm (15				60,635.45
Lebanon Acount Design Group sal Building and maintenance services 23,800. Lebanon Acount Design Group sal Building and maintenance services 81,700. Lebanon Advanced Car Travel, food and lodging 15,233. Lebanon Agilly Logistic Lebanon SAL Travel, food and lodging 15,233. Lebanon Alphanol Carlo				81,497.56
Lebanon Acoust Design Group sail subtrage and maintenance services (8.17.00). Lebanon Agilly Logalistics Lebanon All Moustaffee Trading and Contracting Building and maintenance services 25.88, 8701 Lebanon All Nousian Trading and Contracting Building and maintenance services 55.88, 8701 Lebanon All Rawan for General Contracting & Trading and Contracting Logalistics Contracting & Trading and Contracting Logalistics Contracting & Trading and Contracting & Trading and maintenance services 28.88, 8001. Lebanon All Transport Agency (ATA) Transportation, Loganop and State Contracting & Trading SARL Building and maintenance services 618, 8101. Lebanon American University of Beinst Management and admin services 512.686. Lebanon American University of Beinst Management and admin services 512.686. Lebanon Arab Printing Press SAL Transportation, Loganop and Arab Printing Press SAL Musical Instruments and state and craft and Contracting & Contracti		·	-	
Lebanon Adjust Coglistics Lebanon SAL Travel, food and lodging (15) 2831. Lebanon Agilly Logistics Lebanon SAL Transportation, lorgeng mail services 25, 111, 112, 112, 112, 112, 112, 112,		•	•	
Lebannen Aplijby Logistics Lebannen AT Trasportation, storage, mail services 62,51,131 Lebannen AJ Digar Hermational Company SARL Pharmasecificials, contraceptives, securioses 30,101 Lebannen AJ Mostaff for Trading and Contracting Building and maintenance services 559,867 Lebannen AJ Obas International Cos SARL Building and maintenance services 569,856 Lebannen AJ Pleasar for General of Maintenance 20,886 Lebannen American University of Benut Building and maintenance services 581,856 Lebannen American University of Benut Empereting and research services 581,256 Lebannen Arab Printing Press SAL If and communications orgument 226,987 Lebannen Arab Printing Press SAL Musica internurent and arts and crafts 422,287 Lebannen Arab Printing Press SAL Published podicutes 180,737 Lebannen Arab Printing Press SAL Published podicutes 180,737 Lebannen Arab Printing Press SAL Published podicutes 180,873 Lebannen Barab Printing Press SAL Published podicutes		<u> </u>	9	
Lebanon Al Diger International Company SARL Pharmaceuticolis, contrareptives, vaccines 2,594,870. Lebanon Al Moustafa for Trading and Controlling Building and maintenance services 5,595,556. Lebanon Al Mususfafa for Trading and Controlling Building and maintenance services 655,556. School. Lebanon Al Rawan for General Contracting & Trading SARL Building and maintenance services 655,556. Lebanon Al Rawan for General Contracting & Trading SARL Building and maintenance services 18,880.00 Lebanon Al Tarnaport Appropriate 25,885.00 Lebanon Al Tarnaport Appropriate 25,885.00 Lebanon Al Parting Press SAL Francisco Company and research services 51,286.00 Lebanon Arab Printing Press SAL Francisco Company Arab Printing Printing Press SAL Francisco Company Arab Printing Printin				
Lebanon Al Modar Building and maintenance services 52,888,705. Lebanon Al Moustafa for Trading and Contracting Building and maintenance services 589,156. Lebanon Al Rawar for Ceneral Contracting & Trading SARL Building and maintenance services 2,884,500. Lebanon All Transport Agency (ATA) Transportation, storage, mail services 61,801. Lebanon American University of Berlut Engineering and research services 51,208. Lebanon American University of Berlut Management and administenance services 362,508. Lebanon Amb Printing Press SAL Management and administenance services 362,508. Lebanon Anab Printing Press SAL Published products 2,803,937. Lebanon Assignas SAL Published products 2,803,937. Lebanon Bassoul Henness SAL Building and maintenance services 12,000. Lebanon Bassoul Henness SAL Molor vehicles and parts 313,1516. Lebanon Bursan Services Office SARL Molor vehicles and parts 313,516. Lebanon Bursan Services SAL Building and mainte		~ , ~		
Lebanon Al Moustafa for Trading and Contracting Building and maintenance services 659,555.65. Lebanon Al Rawan for General Contracting & Trading SARL Building and maintenance services 658,555.65. Lebanon Al Rawan for General Contracting & Trading SARL Building and maintenance services 618,850.01. Lebanon American University of Beitut Engineering and research services 512,284.50.01. Lebanon American University of Beitut Engineering and research services 542,748.1. Lebanon American University of Beitut Management and admin services 542,748.1. Lebanon American University of Beitut Management and admin services 542,748.1. Lebanon Arab Printing Press SAL Musical instruments and extra crafts 2,283,873.1. Lebanon Arab Printing Press SAL Building and maintenance services 7,200.00. Lebanon Baryling Press SAL Building and maintenance services 7,200.00. Lebanon Baryling Beauth Management and admin services 7,200.00. Lebanon Bassoul Henence sal Motor vehicles and parts 315,216.1. Lebanon Boyort Reform and Development Irada Engineering and research services 131,516.1. Lebanon Boyort Reform and Development Irada Engineering and research services 131,516.1. Lebanon Bursan Irading pour le Development Management and administrations 449,300.00. Lebanon Bursan Irading pour le Development Management and administrations 450,000.00. Lebanon Bursan Irading pour le Development Management and administrations 450,000.00. Lebanon Bursan Irading pour le Development Management and administrations 450,000.00. Lebanon Bursan Irading pour le Development Management and administrations 450,000.00. Lebanon Construction Services Company sarl Building and maintenance services 662,000.00. Lebanon Construction Services Company sarl Building and maintenance services 662,000.00. Lebanon Construction Services Company sarl Building and maintenance services 662,000.00. Lebanon David Services Company sarl Building and maintenance services 662,000.00. Lebanon Gale SARL Management and administrations 450,000.00. Lebanon Harding Services Company Services Dev		· · ·		
Lebanon Al Ouls International Co SARL Building and maintenance services 2,384,500. Lebanon Al Tarasport Agency (ATA) Transportation, storage, mail services 618,810. Lebanon American University of Beirut Transportation, storage, mail services 518,810. Lebanon American University of Beirut Management and administrations expressed 518,810. Lebanon American University of Beirut Management and administrations of 259,847. Lebanon Amb Printing Press SAL March Management and administrations of 259,847. Lebanon And Printing Press SAL March Mar			-	2,584,870.00
Lebanon Al Rawan for General Contracting & Trading SARL Building and maintenance services 161,806. Lebanon All Transport Agency (ATX) Transportation, storage, mail services 51,206. Lebanon American University of Benrt Engineering and research services 51,206. Lebanon American University of Benrt Management and admin services 54,67,484. Lebanon Arab Printing Priss SAL IT and communications equipment 250,507. Lebanon Arab Printing Priss SAL Musical Instruments and aris and carls 42,2497. Lebanon Arab Printing Priss SAL Musical Instruments and services 2288,3937. Lebanon Arab Printing Priss SAL Building and maintenance services 1280,751. Lebanon Arab Printing Priss SAL Building and maintenance services 72,000. Lebanon Burker Salvices Control Burker SAL Building and maintenance services 72,000. Lebanon Burker Salvices Salvices Office SARL More vehicles and parts 44,855. Lebanon Burker Salvices Salvices Office SARL Building and maintenance services 93,500. Lebanon Burkers Sarvices Office SARL Building and maintenance services 93,500. Lebanon Burkers Sarvices Office SARL Building and maintenance services 94,500. Lebanon Guesto for Lebanoes Surices Engineering and research services 66,400. Lebanon Control for Lebanoes Surices Engineering and research services 64,400. Lebanon Control for Lebanoes Surices Engineering and research services 64,400. Lebanon Control for Lebanoes Surices Engineering and research services 94,4391. Lebanon Control for Lebanoes Surices Engineering and research services 94,4391. Lebanon Control for Lebanoes Surices Company sail Building and maintenance services 94,4391. Lebanon Durker Lebanon Grant Thombor Fort Salvices Lebanon First and Associates Building and maintenance services 94,4391. Lebanon Grant Thombor Fort Salvices Lebanon First Salvices Lebanon			-	559,155.26
Lebanon All Transport Agency (ATA) Transportation, storage, mail services 618.80.00 Lebanon American University of Belrut Engineering and research services 51,228. Lebanon American University of Belrut Management and admin services 5467,848. Lebanon Arab Printing Press SAL IT and communications equipment 256,9687. Lebanon Arab Printing Press SAL Musical instruments and arts and crafts 422,497. Lebanon Arab Printing Press SAL Published products 2888,937. Lebanon Barking Press SAL Building and maintenance services 160,751. Lebanon Barking ELECTRIC Engineering and research services 72,200.01 Lebanon Bassoul Henoire sal Motor vehicles and parts 313,216. Lebanon Beyord Reform and Development Irada Engineering and research services 131,516. Lebanon Boustary United Machimeries Co SAL Motor vehicles and parts 44,555. Lebanon Bureau Tochnique pour lo Developpement Building and maintenance services 49,500.01 Lebanon Bureau Tochnique pour lo Developpement Management and admin services 38,300.01 Lebanon Bureau Tochnique pour lo Developpement Management and admin services 38,300.00 Lebanon Bureau Tochnique pour lo Developpement Management and admin services 38,300.00 Lebanon Control Electric SARL Management and admin services 68,400.00 Lebanon Control Electric SARL Management and admin services 68,400.00 Lebanon Construction Services Office SARL Management and admin services 68,400.00 Lebanon Construction Services Company sall Building and maintenance services 68,200.00 Lebanon Confortic for Lebanees Studies Engineering and research services 68,200.00 Lebanon Dari Klobo SAL IT and communications equipment 124,2839.00 Lebanon Dari Klobo SAL Apparel, Lugage and personal care 200,600.00 Lebanon Dari Klobo SAL Apparel, Lugage and personal care 200,600.00 Lebanon Dari Klobo SAL Apparel, Lugage and personal care 200,600.00 Lebanon Dari Klobo SAL Building and maintenance services 78,800.00 Lebanon Dari Klobo SAL Building and maintenance services 78,800.00 Lebanon Hadde Enterprises Apparel, Lugage and personal care 200,600.00 Leb			-	866,506.00
Lebanon American University of Beinut Engineering and research services 51226. Lebanon American University of Beinut Management and admin services 546,7481. Lebanon Arab Printing Press SAL IT and communications equipment 256,967. Lebanon Arab Printing Press SAL Musical instruments and arts 422,497. Lebanon Arab Printing Press SAL Musical instruments and arts 342,497. Lebanon BARHOS ELECTRIC Engineering and research services 100,751. Lebanon BAKHOS ELECTRIC Engineering and research services 72,000. Lebanon Bassoul Heneine sal Motor vehicles and parts 315,216. Lebanon Beyord Reform and Development Irada Engineering and research services 311,516. Lebanon Buoustary Unled Machineries Co SAL Motor vehicles and parts 446,455. Lebanon Bureau Technique pour le Developpement Building and maintenance services 492,000. Lebanon Bureau Technique pour le Developpement Building and maintenance services 492,000. Lebanon Bureau Technique pour le Developpement Management and admin services 33,300. Lebanon Bureau Technique pour le Developpement Management and admin services 492,000. Lebanon Bureau Technique pour le Developpement Management and admin services 83,8101. Lebanon Bureau Services Office SARI. Building and maintenance services 83,8101. Lebanon Cortes for Lebanese Studies Engineering and research services 606,400. Lebanon Cortes for Lebanese Studies Engineering and research services 606,400. Lebanon Cortes for Lebanese Studies Engineering and research services 606,400. Lebanon Cortes for Lebanese Studies Engineering and research services 606,400. Lebanon Cortes for Lebanese Studies Engineering and research services 606,400. Lebanon Cortes for Lebanese Studies Engineering and research services 606,400. Lebanon Dari Al Massawir Education Services Company said Building and maintenance services 606,400. Lebanon Dari Almassawir Education Services Company said Building and maintenance services 606,400. Lebanon Dari Almassawir Education Services Development SAL Lebanon Garia Thornton Engineering Contracting Company Building and		• •	•	2,384,500.00
Lebanon American University of Beitrut Meinagement and adminis services (256, 987.) Lebanon Arab Printing Press SAL IT and communications equipment (256, 987.) Lebanon Arab Printing Press SAL Musical instruments and arts and crafts (22, 987.) Lebanon Arab Printing Press SAL Published products (288, 987.) Lebanon BAKHOS ELECTRIC Benjamening and research services (1607, 151.) Lebanon Bassoul Henoire sal Motor vehicles and parts (150, 151.) Lebanon Beyord Reform and Development Iradin Engineering and research services (131, 1516.) Lebanon Beyord Reform and Development Iradin Engineering and research services (131, 1516.) Lebanon Bureau Technique pour le Developpement Building and maintenance services (149, 150.) Lebanon Bureau Technique pour le Developpement Management and admini services (149, 150.) Lebanon Bureau Technique pour le Developpement Management and admini services (149, 150.) Lebanon Bureau Technique pour le Developpement Management and admini services (159, 150.) Lebanon Bureau Technique pour le Developpement Management and admini services (159, 150.) Lebanon Contre for Lebanose Studies Engineering and research services (169, 150.) Lebanon Constalfe IT and communications equipment (152, 283) Lebanon Constalfe IT and communications equipment (152, 283) Lebanon Conjulfe Lebanon Conjulfe IT and communications equipment (152, 283) Lebanon Conjulfe Industries S.A.R. IT and communications equipment (152, 283) Lebanon Davis Company sall Building and maintenance services (162, 200, 162, 2	Lebanon	,		618,810.98
Lebanon Arab Printing Press SAL Musical instruments and arafts 422,497. Lebanon Arab Printing Press SAL Published products 2,883,937. Lebanon Arab Printing Press SAL Published products 2,883,937. Lebanon BAKHOS ELECTRIC Engineering and research services 72,000. Lebanon Basoul Heneine sal Motor vehicles and part 313,516. Lebanon Beyond Reform and Development Irada Engineering and research services 131,516. Lebanon Brusta Technique pour le Developpement Building and maintenance services 49,000. Lebanon Bureau Technique pour le Developpement Building and maintenance services 49,000. Lebanon Business Services Office SARIL Building and maintenance services 83,000. Lebanon Business Services Office SARIL Building and maintenance services 83,810. Lebanon Centre for I tebanose Studies Engineering and research services 80,400. Lebanon Centre for I tebanose Studies Engineering and research services 80,400. Lebanon Congrete I and communication	Lebanon	American University of Beirut	Engineering and research services	51,296.17
Lebanon Arab Printing Press SAL Musical instruments and arts and crafts 422,497. Lebanon Arab Printing Press SAL Published products 288,393.7 Lebanon Assiyana SAL Bullding and maintenance services 160,751. Lebanon BAKHOS ELECTRIC Engineering and research services 72,000. Lebanon Beyond Reform and Development Irada Engineering and research services 313,516. Lebanon Broad Technique pour le Developpement Motor vehicles and parts 44,455. Lebanon Bureau Technique pour le Developpement Management and admin services 35,300. Lebanon Business Services Office SARI. Bulliang and maintenance services 38,310. Lebanon Business Services Office SARI. Management and admin services 703,717. Lebanon Centre for Lebaness Studies Engineering and researchs services 68,400. Lebanon Contre for Lebaness Studies Engineering and researchs services 68,200. Lebanon Construction Services Company sarl Bulking and maintenance services 68,200. Lebanon Construction Services Company	Lebanon	American University of Beirut	Management and admin services	546,748.00
Lebanon Arab Printing Press SAL Published products 2,883,937. Lebanon BAKHOS ELECTRIC Engineering and research services 72,000. Lebanon Bassoul Heneine sal Motor Verbieles and part 3 31,516. Lebanon Beyond Reform and Development Irada Engineering and research services 131,516. Lebanon Burden Under Machineres Co SAI. Motor verbieles and part 44,495. 44,955. Lebanon Bursu Technique pour le Developpement Building and maintenance services 439,000. Lebanon Bursu Technique pour le Developpement Building and maintenance services 439,000. Lebanon Business Services Office SARI. Building and maintenance services 83,810. Lebanon Centre for Lebanees Studies Engineering and research services 66,400. Lebanon Centre for Lebanees Studies Engineering and research services 66,400. Lebanon Centre for Lebanees Studies Engineering and research services 66,400. Lebanon Centre for Lebanees Studies Engineering and research services 66,200. Lebanon Lebanon Computer SAL IT and communications exprises 76,840. Lebanon Lebanon Engineering Anna Anna Anna Anna Anna	Lebanon	Arab Printing Press SAL	IT and communications equipment	256,967.30
Liebanon Arab Printing Press SAL Published products 2,883,937. Liebanon Assynan SAL Bulling and maintennes evrices 17,200. Lebanon Bassoul Heneine sal Motor vehicles and part of search services 13,256. Lebanon Beyond Reform and Development Irada Engineering and research services 131,516. Lebanon Brusau Technique pour le Developpement Burguant Technique pour le Developpement 44,945. Lebanon Bursau Technique pour le Developpement Management and adrain services 33,000. Lebanon Business Services Office SARI. Muniquement and adrain services 38,810. Lebanon Centre for Lebanese Studies Engineering and research services 66,400. Lebanon Centre for Lebanese Studies Engineering and research services 66,400. Lebanon Construction Services Company sarl Bulling and maintenance services 66,200. Lebanon Condition Services Company sarl Bulling and maintenance services 66,200. Lebanon Dari Si Kotob SAL Ti and communications equipment 34,2800. Lebanon Dari Si Kotob SA	Lebanon	Arab Printing Press SAL	Musical instruments and arts and crafts	422,497.20
Lebanon Assiyana SAL Bullding and maintenance services 16,751. Lebanon BAKHOS ELECTRIC Engineering and research services 72,000. Lebanon Bassoul Heneine sal Motor vehicles and parts 315,216. Lebanon Beyond Reform and Development India Engineering and research services 131,516. Lebanon Bureau Technique pour le Developpement Buliding and maintenance services 49,000. Lebanon Bureau Technique pour le Developpement Management and admin services 33,300. Lebanon Business Services Office SARL Buliding and maintenance services 83,810. Lebanon Centre for Lebanese Studies Engineering and researchs services 66,400. Lebanon Class SARL IT and communications equipment 152,839. Lebanon Computer IT and communications equipment 342,200. Lebanon Construction Services Company sarl Buliding and maintenance services 68,220. Lebanon Darial Missawir Editorial, design, graphic aprice. 39,700. Lebanon Darial Missawir Editorial, design, graphic aprice.	Lebanon	Ţ.		2,883,937.14
Lebanon BAKHOS ELECTRIC Engineering and research services 37,200. Lebanon Beyond Reform and Development Irada Engineering and research services 131,516. Lebanon Boyond Reform and Development Irada Engineering and research services 131,516. Lebanon Bureau Technique pour le Developpement Building and maintenance services 48,000. Lebanon Bureau Technique pour le Developpement Building and maintenance services 38,300. Lebanon Business Services Office SARL Building and maintenance services 88,818. Lebanon Business Services Office SARL Building and maintenance services 88,818. Lebanon Centre for Lebanese Studies Engineering and research services 66,800. Lebanon Computife Transcription of Computing 11,100. Lebanon Copytech SAL Transcription of Copytech SAL Published products of Copytech SAL Service Salvanon Garactic Salvanon Faiton International SAL Building and maintenance services Transportation Salvanon Salvanon Georgies Hawas East for Agriculture Transportation storium services Salvanon Garactic S			•	
Lebanon Basoul Henènes sal Motor wehicles and parts (Lebanon Beyond Reform and Development Irada Engineering and research services (31), 1516, Lebanon Boustary United Machineries Co SAL Motor wehicles and parts (4,84,950, Lebanon Bureau Technique pour le Developpement Building and maintenance services (490,950, Lebanon Bureau Technique pour le Developpement Building and maintenance services (8,84,050, Lebanon Business Services Office SARL Building and maintenance services (8,84,050, Lebanon Business Services Office SARL Building and maintenance services (8,64,000, Lebanon Coentre for Lebanese Studies Engineering and research services (6,64,000, Lebanon Coentre for Lebanese Studies Engineering and research services (8,64,000, Lebanon Coentre for Lebanese Studies Engineering and research services (8,290, Lebanon Coentruction Services Company sal Building and maintenance services (8,220, Lebanon Coentruction Services Company sal Building and maintenance services (8,220, Lebanon Coentruction Services Company sal Building and maintenance services (8,220, Lebanon David Mussawir Editorial, design, genite services (3,97,000, Lebanon David Mussawir Editorial, design, genite services (3,97,000, Lebanon David Mussawir Editorial, design, genite services (3,97,000, Lebanon David Mussawir Editorial, design, genite services (3,98,000, Lebanon Davide Building and maintenance services (3,98,000, Lebanon Earth Link and Advanced Resources Development SAL Building and maintenance services (3,88,000, Lebanon Earth Link and Advanced Resources Development SAL Building and maintenance services (3,88,000, Lebanon Grant Thrompton Farical International SAL Building and maintenance services (3,88,000, 100, 100, 100, 100, 100, 100, 1		•	-	
Lebanon Beyond Reform and Development Irada Lebanon Bursau Tychinque pour le Development Management and aptars (1,545, Lebanon Bursau Tychinque pour le Developpement Building and maintenance services (1,500, 000). Lebanon Bursau Tychinque pour le Developpement Management and arims envices (1,500, 000). Lebanon Bursau Tychinque pour le Developpement Management and arims envices (1,500, 000). Lebanon Business Services Office SARI. Building and maintenance services (1,530, 000). Lebanon Business Services Office SARI. Management and administrations equipment (1,520, 000). Lebanon Carlot for Lebanese Studies Engineering and research services (1,540, 000). Lebanon Carlot for Lebanese Studies Engineering and research services (1,540, 000). Lebanon Computific (1,550, 000). Lebanon Computific (1,550, 000). Lebanon Construction Services Company sarl Building and maintenance services (1,520, 000). Lebanon Construction Services Company sarl Building and maintenance services (1,520, 000). Lebanon Datal Steel Industries SARL Apparel, Lugage and personal care (2,640, 000). Lebanon Datal Mussawir Editorial, design, gratiservices (1,500, 000). Lebanon Earth Link and Advanced Resources Development SIAL Building and maintenance services (1,500, 000). Lebanon Fairco International SIAL Musical instruments and crafts (1,500, 000). Lebanon Garda Mussawir Construction Siano (1,500, 000). Lebanon Garda Mussawir Construction Sianon Georges Hawa Est. For Agriculture Tools and general marks and crafts (1,500, 000). Lebanon Grat Thomton Fast and Associates Building and maintenance services (1,500, 000). Lebanon Grant Thomton Financial and insurance services (1,500, 000). Lebanon Haddad Enterprises Apparel, Lugage and personal care (1,500, 000). Lebanon Haddad Enterprises (1,500, 000). Lebanon Haddad Enterprises (1,500, 000). Lebanon				
Lebanon Bureau Technique pour le Development Building and maintenance services 433,000. Lebanon Bureau Technique pour le Developpement Building and maintenance services 35,300. Lebanon Buriess Services Office SARL Building and maintenance services 35,300. Lebanon Business Services Office SARL Building and maintenance services 703,717. Lebanon Centre for Lebanese Studies Engineering and research services 66,400. Lebanon Centre for Lebanese Studies Engineering and research services 66,400. Lebanon Computife IT and communications equipment 152,839. Lebanon Computer SAL IT and communications equipment 152,839. Lebanon Computer SAL IT and communications equipment 152,839. Lebanon Dard Mussawir Editorial design equipment 154,800. Lebanon Dard Mussawir Editorial design equipment 154,260. Lebanon Earth Link and Advanced Resources Development SAL Building and maintenance services 154,300. Lebanon Earth Link and Advanced Resources Development SAL Building and maintenance services 154,000. Lebanon Grant Thornton Final International SAL Musical instruments and arts and crafts 1,059,916. Lebanon Grant Thornton Final Transport sal Transport sal Instruments and arts and crafts 2,92,706. Lebanon Grant Thornton Final Transport sal Building and maintenance services 154,070. Lebanon Haddad Enterprises Apparel, luggage and personal care 3,48,801. Lebanon Haddad Enterprises Apparel, luggage and personal care 3,48,802. Lebanon Haddad Enterprises Apparel, luggage and personal care 3,48,002. Lebanon Haddad Enterprises Apparel, luggage and personal care 3,48,002. Lebanon Hadd			·	
Lebanon Bureau Technique pour le Developpement Building and maintenance services 493,000. Lebanon Bureau Technique pour le Developpement Management and admin services 33,300. Lebanon Business Services Office SARL Building and maintenance services 703,717. Lebanon Centre for Lebanese Studies Engineering and research services 66,400. Lebanon Cass SARL If and communications equipment 134,391. Lebanon Computific If and communications equipment 344,391. Lebanon Computific If and communications equipment 344,391. Lebanon Computific If and communications equipment 344,391. Lebanon Construction Services Company sarl Building and maintenance services 82,200. Lebanon Copylech SAL If and communications equipment 344,391. Lebanon Dalai Steel Industries SARL Apparel, luggage and personal care 214,600. Lebanon Dard Hilless SARL Apparel, luggage and personal care 214,600. Lebanon Dard Hilless SARL Apparel, luggage and personal care 214,600. Lebanon Dard El Kotob SAL Published products 303,513. Lebanon Dard El Kotob SAL Building and maintenance services 376,800. Lebanon Earth Link and Advanced Resources Development SAL Building and maintenance services 376,800. Lebanon Fairco International SAL Building and maintenance services 380,200. Lebanon Georges Hawa Est. for Agriculture Tools and general machinery 33,342. Lebanon Georges Hawa Est. for Agriculture Tools and general machinery 33,342. Lebanon Grant Thornton Financial and insurance services 200,751. Lebanon Grant Thornton Financial and insurance services 308,200. Lebanon Grant Thornton Financial and insurance services 4,360,301. Lebanon Hadded Enterprises Apparel, luggage and personal care 3,418,132. Lebanon Hadded Enterprises Apparel, luggage and personal care 3,418,132. Lebanon Hadded Enterprises Apparel, luggage and personal care 3,418,132. Lebanon Hadded Enterprises Apparel, luggage and personal care 3,418,132. Lebanon Hadded Enterprises Apparel, luggage and personal care 3,418,132. Lebanon Hadded Enterprises Apparel, luggage and personal care 3,418,132. Lebanon Hadded				
Lebanon Buriess Services Office SARL Building and maintenance services 13,3,00. Lebanon Business Services Office SARL Building and maintenance services 703,774. Lebanon Centre for Lebanese Studies Engineering and research services 6,400. Lebanon Class SARL Transcription of Computification Computing Co		•	•	
Lebanon Business Services Office SARL Building and maintenance services 703,717. Lebanon Business Services Office SARL Management admin services 66,400. Lebanon Cantre for Lebanese Studies Engineering and research services 66,400. Lebanon Campuifie IT and communications equipment 152,839. Lebanon Compuifie IT and communications equipment 342,800. Lebanon Construction Services Company sarl Building and maintenance services 68,220. Lebanon Construction Services Company sarl Building and maintenance services 68,220. Lebanon Daial Steel Industries SA.R.L Apparel, lugage and personal care 204,600. Lebanon Dar Al Mussawir Editorial, design, graphic services 39,700. Lebanon Dar El Kotob SAL Published products 303,513. Lebanon Dar El Kotob SAL Building and maintenance services 39,700. Lebanon Dar El Kotob SAL Building and maintenance services 76,800. Lebanon Earth Link and Advanced Resources Development SAL Building and maintenance services 43,300. Lebanon Earth Link and Advanced Resources Development SAL Building and maintenance services 43,300. Lebanon Fairco International SAL Building and maintenance services 380,250. Lebanon Gezes Hawa Est, for Agriculture Tools and general machinery 33,422. Lebanon Gezes Hawa Est, for Agriculture Tools and general machinery 33,422. Lebanon Glafar SARL Musical instruments and arts and crafts 2,992,706. Lebanon Grant Thomton Fraince Building and maintenance services 40,075. Lebanon Grant Thomton Fraince Building and maintenance services 54,070. Lebanon Grant Thomton Fraince Building and maintenance services 84,070. Lebanon Grant Thomton Fraince Building and maintenance services 94,070. Lebanon Haddad Enterprises Apparel, luggage and personal care 43,481,323. Lebanon Hatab Bros Engineering Est Building and maintenance services 12,987,668. Lebanon Huseini for Engineering Contracting Building and maintenance services 12,987,668. Lebanon Huseini for Engineering Contracting Building and maintenance services 13,481,320. Lebanon Lebanese Engineering & Contracting Company Building and maint				
Lebanon Business Services Office SARL Management and admin services 703.717. Lebanon Centre for Lebanese Studies Engineering research services 66.4000 (Jeas SARL) IT and communications equipment 152.839. Lebanon Compulife IT and communications equipment 344.391. Lebanon Compulife IT and communications equipment 344.391. Lebanon Construction Services Company sarl Building and maintenance services 88.2201. Lebanon Copytech SAL IT and communications equipment 344.2001. Lebanon Dalal Steel Industries SARL Apparel, luggage and personal care 204.6001. Lebanon Dar If Kotob SAL Published products 39.7001. Lebanon Dar If Kotob SAL Published products 39.7001. Lebanon Dar If Kotob SAL Published products 39.7001. Lebanon Dawlec Lebanon Earth Link and Advanced Resources Development SAL Building and maintenance services 76.8001. Lebanon Fart Link and Advanced Resources Development SAL Building and maintenance services 43.300. Lebanon Fart Link and Advanced Resources Development SAL Building and maintenance services 43.300. Lebanon Fart Link and Advanced Resources Development SAL Building and maintenance services 43.300. Lebanon Georges Hawa Est. for Agriculture Tools and general maintenance services 308.2590. Lebanon Georges Hawa Est. for Agriculture Tools and general maintenance services 308.2590. Lebanon Georges Hawa Est. for Agriculture Tools and general maintenance services 200.7511. Lebanon Gialar SARL Musical instruments and arts and crafts 2.992.706. Lebanon Grant Thomton Financial antierance services 40.0701. Lebanon Grant Thomton Financial antierance services 40.0701. Lebanon Grant Thomton Financial antierance services 40.0701. Lebanon Hadada Enterprises Apparel, luggage and personal care 40.0701. Lebanon Hadada Enterprises Apparel, luggage and personal care 40.0701. Lebanon Haykal Plast sarl Tools and general machinery 40.0701. Lebanon Inforon Engineering Contracting Diministra Maintenance services 34.4001. Lebanon Haykal Plast sarl Tools and general machinery 57.006. Lebanon Medoc Furbasse Engineering & Contractin				
Lebanon Carte for Lebanese Studies Engineering and research services 66,400. Lebanon Class SARL IT and communications equipment 152,839. Lebanon Compulfe IT and communications equipment 344,391. Lebanon Construction Services Company sarl Building and maintenance services 88,220.1 Lebanon Dalal Steel Industries SARL Apparel, lugage and personal care 204,600.1 Lebanon Darf M Mussawir Editional, design, graphic services 39,700.1 Lebanon Darf El Kotob SAL Published products 303,513. Lebanon Dawec Building and maintenance services 39,700.1 Lebanon Dawec Building and maintenance services 43,360.1 Lebanon Earth Link and Advanced Resources Development SAL Building and maintenance services 43,360.1 Lebanon Faircio International SAL Mussical instruments and arts and crafts 1,059,916.1 Lebanon Faircio International SAL Mussical instruments and arts and crafts 1,059,916.1 Lebanon Georges Hawa Est, for Agriculture Tools and genar machinery 33,342.2 Lebanon Georges Hawa Est, for Agriculture Tools and genar machinery 33,342.2 Lebanon Georges Hawa Est, for Agriculture Tools and genar machinery 33,342.2 Lebanon Grant Thornton Grant Thornton Grant Thornton Financial and insurance services 40,751.1 Lebanon Grant Thornton Financial and insurance services 96,6861.1 Lebanon Group 4 Security Services Lebanon Public order and security services 96,6861.1 Lebanon Hadade Enterprises Apparel, lugge and personal care 43,481,232.1 Lebanon Hadade Enterprises Apparel, lugge and personal care 9,481,232.1 Lebanon Hussini for Engineering Cest Engineering Building and maintenance services 12,087,686.1 Lebanon Hussini for Engineering Cest Engineering Building and maintenance services 12,087,686.1 Lebanon Hussini for Engineering Cest Engineering Medical equipment and admini services 12,087,686.1 Lebanon Hussini for Engineering Cest Engineering Apparel, lugge and personal care 43,481,232.1 Lebanon Hussini for Engineering Cest Cest SAL Building and maintenance services 31,348,722. Lebanon Hussini for Engineering & Contracting Company Building and mai	Lebanon		-	83,810.50
Lebanon Class SARL IT and communications equipment 344,391. Lebanon Computife IT and communications equipment 344,391. Lebanon Construction Services Company sarl Building and maintenance services 68,220.1 Lebanon Copytech SAL IT and communications equipment 34,2600.1 Lebanon Dalal Steel Industries S.A.R.L Apparel, Laggage and personal care 204,600.1 Lebanon Dar AI Mussawir Editorial, design, graphic services 39,700.1 Lebanon Dar EI Kotob SAL Published products 303,513. Lebanon Dawtec Building and maintenance services 39,700.1 Lebanon Earth Link and Advanced Resources Development SAL Building and maintenance services 43,300.1 Lebanon Fairco International SAL Building and maintenance services 43,300.1 Lebanon Fairco International SAL Building and maintenance services 390,751.1 Lebanon Georges Hawa Est. for Agriculture Tools and general machinery 33,342.1 Lebanon Georges Hawa Est. for Agriculture Tools and general machinery 33,342.1 Lebanon Gezain Transport sal Transportation, storeage, mail services 200,751.1 Lebanon Gran Thomton Financial and insurance services 54,070.1 Lebanon Gran Thomton Financial and insurance services 54,070.1 Lebanon Gran Haddad Enterprises Apparel, luggage and personal care 3,481,323.1 Lebanon Hatda Bross Engineering Est Building and maintenance services 96,688.1 Lebanon Haddad Enterprises Apparel, luggage and personal care 3,481,323.1 Lebanon Hatlab Bross Engineering Contracting Building and maintenance services 1,407.00.1 Lebanon Haykal Plast sarl Tools and general machinery 46,599.1 Lebanon Hatlab Bross Engineering Contracting Building and maintenance services 3,481,323.1 Lebanon Hatlab Bross Engineering Contracting Building and maintenance services 3,481,323.1 Lebanon Haykal Plast sarl Tools and general machinery 7,50,600.1 Lebanon Horor Engineering Contracting Company Building and maintenance services 3,481,800.1 Lebanon Medco Freight Management and admin services 13,480.00.1 Lebanon Medco Freight Management and admin services 11,480,000.1 Lebanon Medco Fumps Est Building and mainten			-	703,717.48
Lebanon Construction Services Company sarl Building and maintenance services 68.2201, Lebanon Construction Services Company sarl Building and maintenance services 68.2201, Lebanon Copytech SAL IT and communications equipment 34.2601, Lebanon Datal Steel Industries S.A.R.L. Apparel, luggage and personal care 204, 6001, Lebanon Dar Al Mussawir Editorial, design, graphic services 39,7000, Lebanon Dar El Kotob SAL Published products 303,513. Lebanon Dawtec Building and maintenance services 67,8000, Lebanon Earth Link and Advanced Resources Development SAL Building and maintenance services 43,360, Lebanon Earth Link and Advanced Resources Development SAL Building and maintenance services 43,360, Lebanon Fairco International SAL Musical instruments and arts and crafts 1,095,916, Lebanon Georges Hawe Est. for Agriculture Tools and general machinery 53,342; Lebanon Georges Hawe Est. for Agriculture Tools and general machinery 53,342; Lebanon Gearain Transportant sal Transportant, storage, mail services 260,751, Lebanon Gilar SARI, Musical instruments and arts and crafts 2,992,706, Lebanon Gilar SARI, Musical instruments and arts and crafts 2,992,706, Lebanon Gilar SARI, Musical instruments and arts and crafts 2,992,706, Lebanon Gilar SARI, Musical instruments and arts and crafts 2,992,706, Lebanon Gilar SARI, Musical instruments and arts and crafts 2,992,706, Lebanon Grant Thornton Financial and insurance services 54,070, Lebanon Haddad Enterprises Apparel, luggage and personal care 3,481,223, Lebanon Haddad Enterprises Apparel, luggage and personal care 3,481,223, Lebanon Haykal Plast sarl Tools and general machinery 466,999, 807, 608, 608, 608, 608, 608, 608, 608, 608	Lebanon	Centre for Lebanese Studies	Engineering and research services	66,400.00
Lebanon Copytech SAL IT and communications equipment 4,260. Lebanon Copytech SAL IT and communications equipment 34,260. Lebanon Darl Al Mussawir Editorial, design, graphic services 39,700. Lebanon Darl Al Mussawir Editorial, design, graphic services 39,700. Lebanon Darl Al Mussawir Editorial, design, graphic services 39,700. Lebanon Darl El Kotob SAL Published products 303,513. Lebanon Dawtec Barth Link and Advanced Resources Development SAL Building and maintenance services 76,800. Lebanon Earth Link and Advanced Resources Development SAL Building and maintenance services 43,360. Lebanon Fairco International SAL Building and maintenance services 43,360. Lebanon Fast and Associates Building and maintenance services 300,250. Lebanon Gezges Hawa Est. for Agriculture Tools and general machinery 33,422. Lebanon Gezges Hawa Est. for Agriculture Tools and general machinery 33,422. Lebanon Gezges Hawa Est. for Agriculture Tools and general machinery 33,422. Lebanon Grant Thomton Financial and insurance services 54,070. Lebanon Grant Thomton Financial and insurance services 54,070. Lebanon Group 4 Security Services Lebanon Public order and security services 96,688. Lebanon Haddad Enterprises Apparel, lugage and personal care 3,481,323. Lebanon Hatab Bros Engineering Est Building and maintenance services 2,887,688. Lebanon Haykal Plast sarl Tools and general machinery 466,999. Lebanon Haykal Plast sarl Tools and general machinery 466,999. Lebanon Huseini for Engineering Contracting Building and maintenance services 34,800. Lebanon Kredo SAL Building and maintenance services 34,800. Lebanon Kredo SAL Building and maintenance services 34,800. Lebanon Kredo SAL Building and maintenance services 34,800. Lebanon Lebanose German Tanks Company Building and maintenance services 34,800. Lebanon Lebanose German Tanks Company Building and maintenance services 34,800. Lebanon Medic Data Cortacting Company Building and maintenance services 34,800. Lebanon Medic East Car Rental Travel, food and lodging 39,465. Lebanon Medic East Car	Lebanon	Class SARL	IT and communications equipment	152,839.96
Lebanon Copytech SAL Trand communications equipment 34.260. Lebanon Dalal Steel Industries S.A.R.L. Apparel, luggage and personal care 204.600. Lebanon Dar Al Mussawir Editorial, design, graphic services 39.700. Lebanon Dar El Kotob SAL Published products 303.513. Lebanon Dar El Kotob SAL Published products 303.513. Lebanon Earth Link and Advanced Resources Development SAL Building and maintenance services 43.360. Lebanon Fairco International SAL Building and maintenance services 43.360. Lebanon Fairco International SAL Building and maintenance services 300.559. Lebanon Fair and Associates Building and maintenance services 300.250. Lebanon Georges Hawa Est. for Agriculture Tools and general machinery 333.422. Lebanon Gerain Transportation, storage, mail services 200.751. Lebanon Gillar SARL Musical Instruments and arts and crafts 2.992.706. Lebanon Gillar SARL Musical Instruments and arts and crafts 2.992.706. Lebanon Group 4 Security Services Lebanon Public order and security services 6.6,698. Lebanon Haddae Enterprises Apparel Luggage and personal care 3.481.323. Lebanon Haddae Enterprises Apparel Luggage and personal care 3.481.323. Lebanon Haykal Plast sarl Tools and general machinery 466.999. Lebanon Haykal Plast sarl Tools and general machinery 466.999. Lebanon Huseini for Engineering Contracting Building and maintenance services 1.298.676. Lebanon Inforo Engineering and research services 344.872. Lebanon Inforo Engineering According Building and maintenance services 344.872. Lebanon Kredo SAL Building and maintenance services 34.4872. Lebanon Kredo SAL Building and maintenance services 34.800. Lebanon Kredo SAL Building and maintenance services 31.209.867. Lebanon Lebanon Caparel Scotting Company Building and maintenance services 31.700. Lebanon Medico Furpus Est Building and maintenance services 31.400.0 Lebanon Medico Furpus Est Building and maintenance services 31.400.0 Lebanon Medico Furpus Est Building and maintenance services 31.400.0 Lebanon Medico Furpus Est Building and maintenance services 31.4	Lebanon	Compulife	IT and communications equipment	344,391.80
Lebanon Darial Steel Industries S.A.R.L Apparel, luggage and personal care 204, 600. Lebanon Dar Al Mussawir Editorial, design, graphic services 39,700.0 Lebanon Dar El Kotob SAL Published products 303,513. Lebanon Dawtec Building and maintenance services 76,800.0 Lebanon Earth Link and Advanced Resources Development SAL Building and maintenance services 43,360.0 Lebanon Fairco International SAL Musical instruments and arts and crafts 1,095,916.0 Lebanon Fast and Associates Building and maintenance services 38,025,0.0 Lebanon Georges Hawa Est. for Agriculture Tools and general machinery 53,342.1 Lebanon Gerali Transport sal Transportation, storage, mail services 260,751.0 Lebanon Galiar SARL Musical instruments and arts and crafts 2,992,706.1 Lebanon Galiar SARL Musical instruments and arts and crafts 2,992,706.1 Lebanon Galiar SARL Musical instruments and arts and crafts 2,992,706.1 Lebanon Galiar SARL Musical instruments and arts and crafts 2,992,706.1 Lebanon Group 4 Security Services Lebanon Public order and security services 54,070.0 Lebanon Haddad Enterprises Apparel, luggage and personal care 3,481,323.1 Lebanon Haddad Enterprises Apparel, luggage and personal care 3,481,323.1 Lebanon Haddad Enterprises Apparel, luggage and personal care 3,481,323.1 Lebanon Haykail Plasts arl Tools and general machinery 466,999.1 Lebanon Haykail Plasts arl Tools and general machinery 466,999.1 Lebanon Huseini for Engineering Contracting Building and maintenance services 12,987,683.1 Lebanon Infopro Engineering Account and Medical equipment Apparent Appa	Lebanon	Construction Services Company sarl	Building and maintenance services	68,220.00
Lebanon Dar Al Mussawir Editorial, design, graphic services 33 700.1 Lebanon Dar El Kotob SAL Published products 333.513.4 Lebanon Dawtec Bulliding and maintenance services 76,800.1 Lebanon Fairco International SAL Bullding and maintenance services 43,360.0 Lebanon Fairco International SAL Bullding and maintenance services 43,360.0 Lebanon Fairco International SAL Bullding and maintenance services 380,250.0 Lebanon Georges Hawa Est. for Agriculture Tools and general machinery 53,342.2 Lebanon Gezairi Transport sal Transportation, storage, mail services 260,751.0 Lebanon Gilar SARL Musical instruments and arts and crafts 2,992,706.1 Lebanon Gilar SARL Musical instruments and arts and crafts 2,992,706.1 Lebanon Group 4 Security Services Lebanon Financial and Insurance services 54,070.0 Lebanon Group 4 Security Services Lebanon Public order and security services 96,698.1 Lebanon Haddad Enterprises Apparel, lugage and personal care 3,481,323.1 Lebanon Haddad Enterprises Apparel, lugage and personal care 3,481,323.1 Lebanon Haykal Plast sarl Tools and general machinery 466,999.0 Lebanon Huseini for Engineering Contracting Bullding and maintenance services 348,768.1 Lebanon Infopro Engineering Bullding and maintenance services 344,872.1 Lebanon Innovative Solutions International Medical equipment 87,600.1 Lebanon Kredo SAL Building and maintenance services 34,880.0 Lebanon Kredo SAL Building and maintenance services 34,800.0 Lebanon Kredo SAL Building and maintenance services 34,800.0 Lebanon Lebanon Engineering & Contracting Company Building and maintenance services 34,800.0 Lebanon Medico Fire SAL Building and maintenance services 34,800.0 Lebanon Lebanon Medico Fire SAL Building and maintenance services 34,800.0 Lebanon Memac Oglivy Editoral, design, graphic services 31,800.0 Lebanon Memac Oglivy Editoral, design, graphic services 31,800.0 Lebanon Medico Fire Fire SAL Building and maintenance services 30,300,563.1 Lebanon Obeli for Pumps Est Building and maintenance services 30,300,563.1 Lebanon Powerme Mobile Sal	Lebanon	Copytech SAL	IT and communications equipment	34,260.00
Lebanon Dar Al Mussawir Editorial, design, graphic services 39,700. Lebanon Dar El Kotob SAL Published products 303,513. Lebanon Dawtec Barth Link and Advanced Resources Development SAL Building and maintenance services 43,360.1 Lebanon Fairoo International SAL Building and maintenance services 43,360.1 Lebanon Fairoo International SAL Building and maintenance services 43,360.1 Lebanon Fairo and Associates Building and maintenance services 380,250.1 Lebanon Georges Hawa Est. for Agriculture Tools and general machinery 53,342.2 Lebanon Georges Hawa Est. for Agriculture Tools and general machinery 53,342.2 Lebanon Gerari Transport sal Transportation, storage, mail services 260,751.1 Lebanon Grant Thomton Financial and insurance services 45,070.1 Lebanon Grant Thomton Financial and insurance services 54,070.1 Lebanon Group 4 Security Services Lebanon Public order and security services 96,698.1 Lebanon Haddad Enterprises Appare, lugage and personal care 3,481,323.1 Lebanon Haddad Enterprises Appare, lugages and personal care 3,481,323.1 Lebanon Haykal Plast sarl Tools and general machinery 466,699.1 Lebanon Hussini for Engineering Contracting Building and maintenance services 2,887,688.1 Lebanon Infopro Engineering Est Building and maintenance services 34,487.21.1 Lebanon Innovative Solutions International Medical equipment 87,600.1 Lebanon Kredo SAL Building and maintenance services 34,872.1 Lebanon Kredo SAL Building and maintenance services 34,880.0 Lebanon Kredo SAL Building and maintenance services 34,880.0 Lebanon Medico Finance SAL Building and maintenance services 34,800.0 Lebanon Lebanese Engineering & Contracting Company Building and maintenance services 34,800.0 Lebanon Medico Finance SAL Building and maintenance services 34,800.0 Lebanon Medico Finance SAL Building and maintenance services 34,800.0 Lebanon Medico Finance SAL Building and maintenance services 34,800.0 Lebanon Medico Finance SAL Building and maintenance services 34,800.0 Lebanon Medico Finance SAL Building and maintenance services 34,800.	Lebanon	Dalal Steel Industries S.A.R.L	Apparel, luggage and personal care	204,600.00
Lebanon Dar El Kotob SAL Published products 333,513. Lebanon Dawtec Building and maintenance services 76,800.0 Lebanon Earth Link and Advanced Resources Development SAL Building and maintenance services 43,360.0 Lebanon Fairco International SAL Musical instruments and arts and crafts 1,095,916.1 Lebanon Fast and Associates Building and maintenance services 330,250.1 Lebanon Georges Hawa Est, for Agriculture Tools and general machinery 53,342.5 Lebanon Gezairi Transport sal Transport sal Transport sal Transportation, storage, mail services 260,751.1 Lebanon Gilar SARL Musical instruments and arts and crafts 2,992,706.1 Lebanon Grant Thornton Financial and insurance services 54,070.1 Lebanon Group 4 Security Services Lebanon Public order and security services 96,698.1 Lebanon Haddad Enterprises Apparel, luggage and personal care 3,481,323.1 Lebanon Haddad Enterprises Apparel, luggage and personal care 3,481,323.1 Lebanon Haddad Enterprises Building and maintenance services 1,299,867.6 Lebanon Hadkal Plast sarl Tools and general machinery 466,999.1 Lebanon Hadkal Plast sarl Tools and general machinery 466,999.1 Lebanon Huseini for Engineering Contracting Building and maintenance services 1,299,867.6 Lebanon Infooro Engineering and research services 344,870.1 Lebanon Infooro Engineering and research services 344,870.0 Lebanon Keybrands Group Sal Tools and general machinery 57,506.1 Lebanon Kredo SAL Building and maintenance services 34,800.1 Lebanon Keybrands Group Sal Tools and general machinery 32,348,760.0 Lebanon Keybrands Group Sal Tools and general machinery 32,348,760.0 Lebanon Lebanese Engineering & Contracting Company Building and maintenance services 34,800.1 Lebanon Medica Lebanese Engineering & Contracting Company Building and maintenance services 34,800.1 Lebanon Medica East Car Rental Travel, food and lodging 39,465.1 Lebanon Medica East Car Rental Travel, food and lodging 39,465.1 Lebanon Medica East Car Rental Travel, food and lodging 39,465.1 Lebanon Medica East Car Rental Travel, food and lodging	Lebanon	Dar Al Mussawir		39,700.00
Lebanon Barth Link and Advanced Resources Development SAL building and maintenance services 43,860.1 Lebanon Fairco International SAL Building and maintenance services 43,360.1 Lebanon Fairco International SAL Building and maintenance services 1,095,916.1 Lebanon Fast and Associates Building and maintenance services 380,250.1 Lebanon Georges Hawa Est, for Agriculture Tools and general machinery 53,342.2 Lebanon Gezairi Transport sal Transportation, storage, mail services 260,751.1 Lebanon Gilar SARL Musical instruments and arts and crafts 2,992,706.1 Lebanon Grant Thomton Financial and insurance services 54,070.1 Lebanon Grant Thomton Financial and insurance services 54,070.1 Lebanon Group 4 Security Services Lebanon Public order and security services 96,688.1 Lebanon Hatdab Enterprises Building and maintenance services 2,887,668.1 Lebanon Hatdab Fros Engineering Est Building and maintenance services 2,887,668.1 Lebanon Haykal Plast sarl Tools and general machinery 466,999.1 Lebanon Huseini for Engineering Contracting Building and maintenance services 1,209,867.1 Lebanon Infopro Engineering Contracting Building and maintenance services 344,872.1 Lebanon Infopro Engineering Contracting Building and maintenance services 344,872.1 Lebanon Infopro Engineering Contracting Building and maintenance services 344,872.1 Lebanon Kredo SAL Building and maintenance services 344,872.1 Lebanon Kredo SAL Building and maintenance services 34,800.1 Lebanon Kredo SAL Building and maintenance services 34,800.1 Lebanon Kredo SAL Building and maintenance services 34,800.1 Lebanon Lebanese Engineering & Contracting Company Building and maintenance services 31,800.1 Lebanon Medical equipment Magnagement and admin services 31,800.1 Lebanon Medical East Car Rental Travel, food and lodging 34,800.1 Lebanon Medical East Car Rental Travel, food and lodging 34,800.1 Lebanon Medical East Car Rental Travel, food and lodging 34,800.1 Lebanon Medical East Car Rental Travel, food and lodging 34,800.1 Lebanon Professional Printing Solutions Publi	Lebanon	B = 114 () AN	- · · · · · · · · · · · · · · · · · · ·	000 = 10 1=
Lebanon Earth Link and Advanced Resources Development SAL Musical instruments and arts and crafts 1,095,916. Lebanon Fairco International SAL Musical instruments and arts and crafts 1,095,916. Lebanon Fast and Associates Building and maintenance services 380,250. Lebanon Georges Hawa Est, for Agriculture Tools and general machinery 53,342. Lebanon Gelar SARL Musical instruments and arts and crafts 2,992,706. Lebanon Gilar SARL Musical instruments and arts and crafts 2,992,706. Lebanon Grant Thornton Financial and insurance services 54,070. Lebanon Grant Thornton Financial and insurance services 54,070. Lebanon Group 4 Security Services Lebanon Public order and security services 96,688. Lebanon Haddad Enterprises Apparel, lugage and personal care 3,481,323. Lebanon Hattab Bros Engineering Est Building and maintenance services 2,887,6683. Lebanon Halyskal Plast sarl Tools and general machinery 466,999. Lebanon Huseini for Engineering Contracting Building and maintenance services 1,209,867. Lebanon Infopro Engineering and research services 344,872. Lebanon Infopro Engineering and research services 34,4872. Lebanon Keybrands Group Sal Tools and general machinery 57,506. Lebanon Kredo SAL Building and maintenance services 34,800. Lebanon Keybrands Group Sal Tools and general machinery 57,506. Lebanon Kredo SAL Building and maintenance services 34,800. Lebanon Lebanese Engineering & Contracting Company Building and maintenance services 34,800. Lebanon Lebanese Engineering & Contracting Company Building and maintenance services 38,700. Lebanon Lebanese German Tanks Company Tools and general machinery 322,899. Lebanon Medoc Ogilvy Eules and lubricants etc. 1,069,700. Lebanon Medoc Ogilvy Eules and lubricants etc. 1,069,700. Lebanon Medoc Ogilvy Eules and lubricants etc. 1,069,700. Lebanon Mobile interim Company 1 SAL Engineering and research services 61,719. Lebanon Opatra Liban S.A.R.L Engineering and maintenance services 61,719. Lebanon Porters Mobile Sal Editorial, design, graphic services 33,03,653. Lebanon Profess			·	76,800.00
Lebanon Fairco International SAL Musical instruments and arts and crafts 1,095,916, Lebanon Fast and Associates Building and maintenance services 380,250, Lebanon Georges Hawa Est, for Agriculture Tools and general machinery 53,342; Lebanon Gezairi Transport sal Transportation, storage, mail services 260,751, Lebanon Gilar SARL Musical instruments and arts and crafts 2,992,706, Lebanon Grant Thomton Financial and insurance services 54,070, Lebanon Group 4 Security Services Lebanon Public order and security services 96,698, Lebanon Haddad Enterprises Apparel, luggage and personal care 3,481,323, Lebanon Hattab Bros Engineering Est Building and maintenance services 2,887,668, Lebanon Haykal Plast sarl Tools and general machinery 466,999, 162, 162, 162, 163, 163, 163, 163, 163, 163, 163, 163			-	
Lebanon Georges Hawa Est. for Agriculture Tools and general machinery 53,342.5 Lebanon Gezairi Transport sal Transportal Musical instruments and arts and crafts 2,902,766. Lebanon Gilar SARL Musical instruments and arts and crafts 2,992,766. Lebanon Grant Thomton Financial and insurance services 54,070.1 Lebanon Grant Thomton Financial and insurance services 54,070.1 Lebanon Grant Thomton Financial and insurance services 96,698.1 Lebanon Haddad Enterprises Apparel, lugagae and personal care 3,481,323.1 Lebanon Hattab Bros Engineering Est Building and maintenance services 2,887,668.1 Lebanon Haykai Plast sarl Tools and general machinery 466,999. Lebanon Huseini for Engineering Contracting Building and maintenance services 1,209,867. Lebanon Infopro Engineering and research services 1,209,867. Lebanon Infopro Engineering Apparent Medical equipment 87,600.1 Lebanon Keybrands Group Sal Tools and general machinery 57,506. Lebanon Kredo SAL Building and maintenance services 34,800. Lebanon Lebanon Lebanese Engineering & Contracting Company Building and maintenance services 38,700. Lebanon Lebanese German Tanks Company Building and maintenance services 38,700. Lebanon Medco Fuels and lubricants etc. 1,069,700. Lebanon Mobile interim Company 1 SAL Engineering and research services 61,179. Lebanon Mobile interim Company 1 SAL Engineering and research services 61,179. Lebanon Mobile interim Company 1 SAL Engineering and maintenance services 61,179. Lebanon Professional Printing Solutions Published products 35,450. Lebanon Professional Printing Solutions Published products 35,450. Lebanon Professional Printing Solutions Published produc		·	ŭ .	
Lebanon Georges Hawa Est. for Agriculture Tools and general machinery 53,342.8 Lebanon Gezain Transport sal Transportation, storage, mail services 260,751.0 Lebanon Gilar SARL Musical instruments and arts and crafts 2,992,706.1 Lebanon Grant Thornton Financial and insurance services 54,070.0 Lebanon Group 4 Security Services Lebanon Public order and security services 96,698.0 Lebanon Haddad Enterprises Apparel, luggage and personal care 3,3481,323.1 Lebanon Haddad Enterprises Pable Building and maintenance services 2,887,668.1 Lebanon Haykal Plast sarl Tools and general machinery 466,999.0 Lebanon Haykal Plast sarl Tools and general machinery 466,999.0 Lebanon Huseini for Engineering Contracting Building and maintenance services 3,448,723.0 Lebanon Infopro Engineering and research services 344,872.0 Lebanon Infopro Engineering and research services 344,872.0 Lebanon Innovative Solutions International Medical equipment 87,600.0 Lebanon Kredo SAL Building and maintenance services 34,800.0 Lebanon Kredo SAL Building and maintenance services 34,800.0 Lebanon Kredo SAL Building and maintenance services 34,800.0 Lebanon Lebanese Engineering & Contracting Company Building and maintenance services 38,700.0 Lebanon Lebanese Engineering & Contracting Company Building and maintenance services 38,700.0 Lebanon Medico Lebanon Medico Fuels and lubricants etc. 1,069,700.0 Lebanon Medico Fuels and lubricants etc. 1,069,700.0 Lebanon Medico Fuels and lubricants etc. 1,069,700.0 Lebanon Mobile interim Company 1 SAL Engineering and research services 31,1440.0 Lebanon Mobile interim Company 1 SAL Engineering and research services 31,300,563.0 Lebanon Mobile interim Company 1 SAL Engineering and research services 31,300,563.0 Lebanon Poleid for Pumps Est Building and maintenance services 30,303,663.0 Lebanon Poleid for Pumps Est Building and maintenance services 30,303,663.0 Lebanon Parallel Contracting SAL Building and maintenance services 30,303,663.0 Lebanon Professional Printing Solutions Published products 35,450.0 Lebanon Pro				
Lebanon Gezalri Transport sal Transportation, storage, mail services 260,751.Lebanon Gilar SARL Musical instruments and arts and crafts 2,992,706.Lebanon Grant Thomton Financial and insurance services 54,070.Lebanon Group 4 Security Services Lebanon Public order and security services 96,698.Lebanon Haddad Enterprises Apparel, luggage and personal care 3,481,323.Lebanon Hatab Bros Engineering Est Building and maintenance services 2,887,669.Lebanon Haykal Plast sarl Tools and general machinery 466,999.Lebanon Huseini for Engineering Contracting Building and maintenance services 1,209,867.Lebanon Huseini for Engineering Contracting Building and maintenance services 1,209,867.Lebanon Infopro Engineering and research services 344,872.Lebanon Innovative Solutions International Medical equipment 87,600.Lebanon Keybrands Group Sal Tools and general machinery 57,500.Lebanon Kredo SAL Building and maintenance services 34,800.Lebanon Kredo SAL Building and maintenance services 34,800.Lebanon Kredo SAL Building and maintenance services 34,800.Lebanon Lebanese Engineering & Contracting Company Building and maintenance services 31,800.Lebanon Lebanese Engineering & Contracting Company Building and maintenance services 31,800.Lebanon Lebanese Engineering & Contracting Company Building and maintenance services 31,700,700.Lebanon Medco Fuels and lubricants etc. 1,069,700.Lebanon Medco Fuels and lubricants etc. 1,069,700.Lebanon Medco Fuels and lubricants etc. 1,069,700.Lebanon Mobile interim Company 1 SAL Engineering and research services 61,779.Lebanon Obeid for Pumps Est Building and maintenance services 3,030,563.Lebanon Obeid for Pumps Est Building and maintenance services 3,030,563.Lebanon Obeid for Pumps Est Building and maintenance services 652,257. Lebanon Parallel Contracting SAL Building and maintenance services 652,257.			-	
Lebanon Gilar SARL Lebanon Grant Thornton Financial and insurance services 54,070. Lebanon Group 4 Security Services Lebanon Public order and security services 96,698. Lebanon Haddad Enterprises Apparel, luggage and personal care 3,481,323. Lebanon Hattab Bros Engineering Est Building and maintenance services 2,887,6668. Lebanon Haykal Plast sarl Tools and general machinery 466,999. Lebanon Huseini for Engineering Contracting Building and maintenance services 1,209,867. Lebanon Infopro Engineering and research services 1,209,867. Lebanon Innovative Solutions International Medical equipment 87,600. Lebanon Keybrands Group Sal Tools and general machinery 57,506. Lebanon Kredo SAL Building and maintenance services 34,800. Lebanon Kredo SAL Building and maintenance services 34,800. Lebanon Kredo SAL Mangement and admin services 31,800. Lebanon Lebanese Engineering & Contracting Company Building and maintenance services 38,700. Lebanon Lebanese Engineering & Contracting Company Building and maintenance services 38,700. Lebanon Lebanese German Tanks Company Tools and general machinery 32,989. Lebanon Medco Fuels and lubricants etc. 1,069,703. Lebanon Medco Fuels and lubricants etc. 1,069,703. Lebanon Memac Ogilvy Editorial, design, graphic services 131,440. Lebanon Mobile interim Company 1 SAL Engineering and research services 3,030,563. Lebanon Obeid for Pumps Est Building and maintenance services 3,030,563. Lebanon Omatra Liban S.A.R.L Motor vehicles and parts 75,500. Lebanon Parallel Contracting SAL Building and maintenance services 62,257. Lebanon Powerme Mobile Sal Editorial, design, graphic services 652,257. Lebanon Powerme Mobile Sal Editorial, design, graphic services 35,450. Lebanon Porfessional Printing Solutions Published products 45,450. Lebanon Professional Printing Solutions Published products 45,450. Lebanon Professional Printing Solutions Published products 46,450.		y y	•	
Lebanon Grant Thornton Financial and insurance services 54,070.0 Lebanon Group 4 Security Services Lebanon Public order and security services 96,698.0 Lebanon Haddad Enterprises Apparel, luggage and personal care 3,481,323.0 Lebanon Hattab Bros Engineering Est Building and maintenance services 2,887,668.1 Lebanon Haykal Plast sarl Tools and general machinery 466,999.0 Lebanon Haykal Plast sarl Tools and general machinery 466,999.867.0 Lebanon Horporo Engineering Contracting Building and maintenance services 1,209,867.0 Lebanon Infopro Engineering and research services 344,872.0 Lebanon Innovative Solutions International Medical equipment 87,600.0 Lebanon Keybrands Group Sal Tools and general machinery 57,506.0 Lebanon Kredo SAL Building and maintenance services 34,800.0 Lebanon Kredo SAL Building and maintenance services 34,800.0 Lebanon Kredo SAL Building and maintenance services 34,800.0 Lebanon Lebanese Engineering & Contracting Company Building and maintenance services 81,800.0 Lebanon Lebanese German Tanks Company Building and maintenance services 38,700.0 Lebanon Lebanese German Tanks Company Tools and general machinery 332,989.0 Lebanon Medco Fuels and lubricants etc. 1,069,700.0 Lebanon Medco Fuels and lubricants etc. 1,069,700.0 Lebanon Memac Ogilvy Editorial, design, graphic services 131,440.0 Lebanon Molidide East Car Rental Travel, food and lodging 39,465.0 Lebanon Molidide East Car Rental Engineering and maintenance services 61,179.0 Lebanon Molidide Desir Company 1 SAL Engineering and research services 72,123.0 Lebanon Obeid for Pumps Est Building and maintenance services 652,257.0 Lebanon Parallel Contracting SAL Building and maintenance services 652,257.0 Lebanon Parallel Contracting SAL Building and maintenance services 652,257.0 Lebanon Professional Professional Security SARL Building and maintenance services 227,470.0 Lebanon Professional Professional Security SARL Public order and security services 227,470.0 Lebanon Purple Martin sal		·		
LebanonGroup 4 Security Services LebanonPublic order and security services96,698.1LebanonHaddad EnterprisesApparel, luggage and personal care3,481,323.1LebanonHattab Bros Engineering EstBuilding and maintenance services2,887,668.3LebanonHaykal Plast sarlTools and general machinery466,999.0LebanonHuseini for Engineering ContractingBuilding and maintenance services1,209,867.1LebanonInfoproEngineering and research services344,8772.1LebanonInnovative Solutions InternationalMedical equipment87,600.1LebanonKeybrands Group SalTools and general machinery57,506.LebanonKredo SALBuilding and maintenance services34,800.1LebanonKredo SALManagement and admin services38,700.1LebanonLebanese Engineering & Contracting CompanyBuilding and maintenance services38,700.1LebanonLebanese German Tanks CompanyTools and general machinery332,989.1LebanonMedocFuels and lubricants etc.1,069,700.1LebanonMemac OgilvyEditorial, design, graphic services131,440.1LebanonMemac OgilvyEditorial, design, graphic services131,440.1LebanonMobile interim Company 1 SALEngineering and research services30,30,563.1LebanonObeid for Pumps EstBuilding and maintenance services3,303,563.1LebanonParallel Contracting SALBuilding and maintenance services36,520,570.1 <td></td> <td></td> <td></td> <td>2,992,706.00</td>				2,992,706.00
LebanonHaddad EnterprisesApparel, luggage and personal care3,481,323.0LebanonHattab Bros Engineering EstBuilding and maintenance services2,887,668.4LebanonHaykal Plast sarlTools and general machinery466,999.0LebanonHuseini for Engineering ContractingBuilding and maintenance services1,209,867.0LebanonInfoproEngineering and research services344,872.1LebanonInnovative Solutions InternationalMedical equipment87,600.2LebanonKeybrands Group SalTools and general machinery57,506.LebanonKredo SALBuilding and maintenance services34,800.0LebanonKredo SALManagement and admin services81,800.0LebanonLebanese Engineering & Contracting CompanyBuilding and maintenance services38,700.0LebanonLebanese German Tanks CompanyTools and general machinery332,989.0LebanonMedcoFuels and lubricants etc.1,069,700.0LebanonMemac OgilvyEditorial, design, graphic services131,440.0LebanonMiddle East Car RentalTravel, food and lodging39,465.LebanonMobile interim Company 1 SALEngineering and research services31,179.0LebanonMscaManagement and admin services31,31,450.0LebanonObeid for Pumps EstBuilding and maintenance services30,30,563.LebanonOpartra Liban S.A.R.LMotor vehicles and parts75,500.0LebanonPowerme Mobile SalEd				54,070.00
LebanonHattab Bros Engineering EstBuilding and maintenance services2,887,668.8LebanonHaykal Plast sarlTools and general machinery466,999.8LebanonHuseini for Engineering ContractingBuilding and maintenance services1,209,867.LebanonInfoproEngineering and research services344,872.1LebanonInnovative Solutions InternationalMedical equipment87,600.1LebanonKeybrands Group SalTools and general machinery57,506.LebanonKredo SALBuilding and maintenance services34,800.1LebanonKredo SALManagement and admin services81,800.4LebanonLebanese Engineering & Contracting CompanyBuilding and maintenance services38,700.1LebanonLebanose German Tanks CompanyTools and general machinery332,989.1LebanonMedcoFuels and lubricants etc.1,069,700.1LebanonMemac OgilvyEditorial, design, graphic services131,440.1LebanonMiddle East Car RentalTravel, food and lodging39,465.1LebanonMobile interim Company 1 SALEngineering and research services61,179.0LebanonObeid for Pumps EstBuilding and maintenance services61,179.0LebanonObeid for Pumps EstBuilding and maintenance services3,030,563.1LebanonOmatra Liban S.A.R.LMotor vehicles and parts75,500.0LebanonParallel Contracting SALBuilding and maintenance services652,257.0LebanonProfession		· · · · · · · · · · · · · · · · · · ·	•	96,698.08
LebanonHaykal Plast sarlTools and general machinery466,999.0LebanonHuseini for Engineering ContractingBuilding and maintenance services1,209,867.0LebanonInfoproEngineering and research services344,872.0LebanonInnovative Solutions InternationalMedical equipment87,600.0LebanonKeybrands Group SalTools and general machinery57,506.LebanonKredo SALBuilding and maintenance services34,800.0LebanonKredo SALManagement and admin services81,800.0LebanonLebanese Engineering & Contracting CompanyBuilding and maintenance services38,700.0LebanonLebanese German Tanks CompanyTools and general machinery332,989.0LebanonMedcoFuels and lubricants etc.1,069,700.0LebanonMemac OgilvyEditorial, design, graphic services131,440.0LebanonMiddle East Car RentalTravel, food and lodging39,465.0LebanonMobile interim Company 1 SALEngineering and research services61,179.0LebanonMscaManagement and admin services72,123.0LebanonObeid for Pumps EstBuilding and maintenance services30,30,563.0LebanonOmatra Liban S.A.R.LMotor vehicles and parts75,500.0LebanonParallel Contracting SALBuilding and maintenance services652,257.0LebanonProfessional Printing SolutionsPublished products227,470.0LebanonProfessional Printing SolutionsP		·		3,481,323.00
LebanonHuseini for Engineering ContractingBuilding and maintenance services1,209,867.0LebanonInfoproEngineering and research services344,872.0LebanonInnovative Solutions InternationalMedical equipment87,600.0LebanonKeybrands Group SalTools and general machinery57,500.0LebanonKredo SALBuilding and maintenance services34,800.0LebanonKredo SALManagement and admin services81,800.0LebanonLebanese Engineering & Contracting CompanyBuilding and maintenance services38,700.0LebanonLebanese German Tanks CompanyTools and general machinery332,989.0LebanonMedcoFuels and lubricants etc.1,069,700.0LebanonMemac OgilvyEditorial, design, graphic services131,440.0LebanonMemac OgilvyEditorial, design, graphic services131,440.0LebanonMobile interim Company 1 SALEngineering and research services61,179.0LebanonMoscaManagement and admin services72,123.0LebanonObeid for Pumps EstBuilding and maintenance services3,030,563.0LebanonOmatra Liban S.A.R.LMotor vehicles and parts75,500.0LebanonParallel Contracting SALBuilding and maintenance services662,257.0LebanonProfessional Printing SolutionsPublished products35,450.0LebanonProfessional Printing SolutionsPublic order and security services227,470.0LebanonProfessional Prin			•	2,887,668.80
LebanonInfoproEngineering and research services344,872.0LebanonInnovative Solutions InternationalMedical equipment87,600.0LebanonKeybrands Group SalTools and general machinery57,506.LebanonKredo SALBuilding and maintenance services34,800.0LebanonKredo SALManagement and admin services81,800.0LebanonLebanese Engineering & Contracting CompanyBuilding and maintenance services38,700.0LebanonLebanese German Tanks CompanyTools and general machinery332,989.0LebanonMedcoFuels and lubricants etc.1,069,700.0LebanonMemac OgilvyEditorial, design, graphic services131,440.0LebanonMiddle East Car RentalTravel, food and lodging39,465.0LebanonMobile interim Company 1 SALEngineering and research services61,179.0LebanonMscaManagement and admin services72,123.0LebanonObeid for Pumps EstBuilding and maintenance services30,30,563.0LebanonOmatra Liban S.A.R.LMotor vehicles and parts75,500.0LebanonParallel Contracting SALBuilding and maintenance services652,257.0LebanonPowerme Mobile SalEditorial, design, graphic services250,174.0LebanonProfessional Printing SolutionsPublic order and security services227,470.0LebanonProfessional Security SARLPublic order and security services227,470.0	Lebanon	Haykal Plast sarl	Tools and general machinery	466,999.00
LebanonInnovative Solutions InternationalMedical equipment87,600.0LebanonKeybrands Group SalTools and general machinery57,506.7LebanonKredo SALBuilding and maintenance services34,800.0LebanonKredo SALManagement and admin services81,800.0LebanonLebanese Engineering & Contracting CompanyBuilding and maintenance services38,700.0LebanonLebanese German Tanks CompanyTools and general machinery332,989.0LebanonMedcoFuels and lubricants etc.1,069,700.0LebanonMemac OgilvyEditorial, design, graphic services131,440.0LebanonMiddle East Car RentalTravel, food and lodging39,465.0LebanonMobile interim Company 1 SALEngineering and research services61,179.0LebanonMscaManagement and admin services72,123.0LebanonObeid for Pumps EstBuilding and maintenance services3,030,563.0LebanonOmatra Liban S.A.R.LMotor vehicles and parts75,500.0LebanonParallel Contracting SALBuilding and maintenance services652,257.0LebanonPowerme Mobile SalEditorial, design, graphic services250,174.3LebanonProfessional Printing SolutionsPublished products35,450.0LebanonProfessional Security SARLPublic order and security services227,470.0LebanonPurple Martin salManagement and admin services776,459.0	Lebanon	Huseini for Engineering Contracting	Building and maintenance services	1,209,867.00
LebanonInnovative Solutions InternationalMedical equipment87,600.0LebanonKeybrands Group SalTools and general machinery57,506.5LebanonKredo SALBuilding and maintenance services34,800.0LebanonKredo SALManagement and admin services81,800.0LebanonLebanese Engineering & Contracting CompanyBuilding and maintenance services38,700.0LebanonLebanese German Tanks CompanyTools and general machinery332,989.0LebanonMedcoFuels and lubricants etc.1,069,700.0LebanonMemac OgilvyEditorial, design, graphic services131,440.0LebanonMiddle East Car RentalTravel, food and lodging39,465.0LebanonMobile interim Company 1 SALEngineering and research services61,179.0LebanonMscaManagement and admin services72,123.0LebanonObeid for Pumps EstBuilding and maintenance services3,030,563.0LebanonOmatra Liban S.A.R.LMotor vehicles and parts75,500.0LebanonParallel Contracting SALBuilding and maintenance services652,257.0LebanonPowerme Mobile SalEditorial, design, graphic services250,174.3LebanonProfessional Printing SolutionsPublished products35,450.0LebanonProfessional Security SARLPublic order and security services227,470.0LebanonPurple Martin salManagement and admin services776,459.0	Lebanon	Infopro	Engineering and research services	344,872.08
LebanonKredo SALBuilding and maintenance services34,800.0LebanonKredo SALManagement and admin services81,800.0LebanonLebanese Engineering & Contracting CompanyBuilding and maintenance services38,700.0LebanonLebanese German Tanks CompanyTools and general machinery332,989.0LebanonMedcoFuels and lubricants etc.1,069,700.0LebanonMemac OgilvyEditorial, design, graphic services131,440.0LebanonMiddle East Car RentalTravel, food and lodging39,465.0LebanonMobile interim Company 1 SALEngineering and research services61,179.0LebanonMscaManagement and admin services72,123.0LebanonObeid for Pumps EstBuilding and maintenance services3,030,563.0LebanonOmatra Liban S.A.R.LMotor vehicles and parts75,500.0LebanonParallel Contracting SALBuilding and maintenance services652,257.0LebanonProfessional Printing SolutionsPublished products35,450.0LebanonProfessional Printing SolutionsPublished products35,470.0LebanonProfessional Security SARLPublic order and security services227,470.0LebanonPurple Martin salManagement and admin services776,459.8	Lebanon	Innovative Solutions International		87,600.00
LebanonKredo SALBuilding and maintenance services34,800.0LebanonKredo SALManagement and admin services81,800.0LebanonLebanese Engineering & Contracting CompanyBuilding and maintenance services38,700.0LebanonLebanese German Tanks CompanyTools and general machinery332,989.0LebanonMedcoFuels and lubricants etc.1,069,700.0LebanonMemac OgilvyEditorial, design, graphic services131,440.0LebanonMiddle East Car RentalTravel, food and lodging39,465.0LebanonMobile interim Company 1 SALEngineering and research services61,179.0LebanonMscaManagement and admin services72,123.0LebanonObeid for Pumps EstBuilding and maintenance services3,030,563.0LebanonOmatra Liban S.A.R.LMotor vehicles and parts75,500.0LebanonParallel Contracting SALBuilding and maintenance services652,257.0LebanonProfessional Printing SolutionsPublished products35,450.0LebanonProfessional Printing SolutionsPublished products35,470.0LebanonProfessional Security SARLPublic order and security services227,470.0LebanonPurple Martin salManagement and admin services776,459.8				57,506.16
LebanonKredo SALManagement and admin services81,800.0LebanonLebanese Engineering & Contracting CompanyBuilding and maintenance services38,700.0LebanonLebanese German Tanks CompanyTools and general machinery332,989.0LebanonMedcoFuels and lubricants etc.1,069,700.0LebanonMemac OgilvyEditorial, design, graphic services131,440.0LebanonMiddle East Car RentalTravel, food and lodging39,465.0LebanonMobile interim Company 1 SALEngineering and research services61,179.0LebanonMscaManagement and admin services72,123.0LebanonObeid for Pumps EstBuilding and maintenance services3,030,563.0LebanonOmatra Liban S.A.R.LMotor vehicles and parts75,500.0LebanonParallel Contracting SALBuilding and maintenance services652,257.0LebanonPowerme Mobile SalEditorial, design, graphic services250,174.3LebanonProfessional Printing SolutionsPublished products35,450.0LebanonProfessional Security SARLPublic order and security services227,470.0LebanonPurple Martin salManagement and admin services776,459.8		•		34,800.00
LebanonLebanese Engineering & Contracting CompanyBuilding and maintenance services38,700.0LebanonLebanese German Tanks CompanyTools and general machinery332,989.0LebanonMedooFuels and lubricants etc.1,069,700.0LebanonMemac OgilvyEditorial, design, graphic services131,440.0LebanonMiddle East Car RentalTravel, food and lodging39,465.0LebanonMobile interim Company 1 SALEngineering and research services61,179.LebanonMscaManagement and admin services72,123.0LebanonObeid for Pumps EstBuilding and maintenance services3,030,563.0LebanonOmatra Liban S.A.R.LMotor vehicles and parts75,500.0LebanonParallel Contracting SALBuilding and maintenance services652,257.0LebanonPowerme Mobile SalEditorial, design, graphic services250,174.3LebanonProfessional Printing SolutionsPublished products35,465.0LebanonProfessional Security SARLPublic order and security services227,470.0LebanonPurple Martin salManagement and admin services776,459.8			-	81,800.00
LebanonLebanese German Tanks CompanyTools and general machinery332,989.0LebanonMedooFuels and lubricants etc.1,069,700.0LebanonMemac OgilvyEditorial, design, graphic services131,440.0LebanonMiddle East Car RentalTravel, food and lodging39,465.0LebanonMobile interim Company 1 SALEngineering and research services61,179.LebanonMscaManagement and admin services72,123.0LebanonObeid for Pumps EstBuilding and maintenance services3,030,563.0LebanonOmatra Liban S.A.R.LMotor vehicles and parts75,500.0LebanonParallel Contracting SALBuilding and maintenance services652,257.0LebanonPowerme Mobile SalEditorial, design, graphic services250,174.3LebanonProfessional Printing SolutionsPublished products35,465.0LebanonProfessional Security SARLPublic order and security services227,470.0LebanonPurple Martin salManagement and admin services776,459.8			-	
LebanonMedcoFuels and lubricants etc.1,069,700.0LebanonMemac OgilvyEditorial, design, graphic services131,440.0LebanonMiddle East Car RentalTravel, food and lodging39,465.0LebanonMobile interim Company 1 SALEngineering and research services61,179.0LebanonMscaManagement and admin services72,123.0LebanonObeid for Pumps EstBuilding and maintenance services3,030,563.0LebanonOmatra Liban S.A.R.LMotor vehicles and parts75,500.0LebanonParallel Contracting SALBuilding and maintenance services652,257.0LebanonPowerme Mobile SalEditorial, design, graphic services250,174.3LebanonProfessional Printing SolutionsPublished products35,450.0LebanonProfessional Security SARLPublic order and security services227,470.0LebanonPurple Martin salManagement and admin services776,459.3			•	
LebanonMemac OgilvyEditorial, design, graphic services131,440.0LebanonMiddle East Car RentalTravel, food and lodging39,465.0LebanonMobile interim Company 1 SALEngineering and research services61,179.0LebanonMscaManagement and admin services72,123.0LebanonObeid for Pumps EstBuilding and maintenance services3,030,563.0LebanonOmatra Liban S.A.R.LMotor vehicles and parts75,500.0LebanonParallel Contracting SALBuilding and maintenance services652,257.0LebanonPowerme Mobile SalEditorial, design, graphic services250,174.3LebanonProfessional Printing SolutionsPublished products35,450.0LebanonProfessional Security SARLPublic order and security services227,470.0LebanonPurple Martin salManagement and admin services776,459.8		, ,		
LebanonMiddle East Car RentalTravel, food and lodging39,465.0LebanonMobile interim Company 1 SALEngineering and research services61,179.0LebanonMscaManagement and admin services72,123.0LebanonObeid for Pumps EstBuilding and maintenance services3,030,563.0LebanonOmatra Liban S.A.R.LMotor vehicles and parts75,500.0LebanonParallel Contracting SALBuilding and maintenance services652,257.0LebanonPowerme Mobile SalEditorial, design, graphic services250,174.3LebanonProfessional Printing SolutionsPublished products35,450.0LebanonProfessional Security SARLPublic order and security services227,470.0LebanonPurple Martin salManagement and admin services776,459.8				
LebanonMobile interim Company 1 SALEngineering and research services61,179.0LebanonMscaManagement and admin services72,123.0LebanonObeid for Pumps EstBuilding and maintenance services3,030,563.0LebanonOmatra Liban S.A.R.LMotor vehicles and parts75,500.0LebanonParallel Contracting SALBuilding and maintenance services652,257.0LebanonPowerme Mobile SalEditorial, design, graphic services250,174.5LebanonProfessional Printing SolutionsPublished products35,450.0LebanonProfessional Security SARLPublic order and security services227,470.0LebanonPurple Martin salManagement and admin services776,459.8		· .		
Lebanon Msca Management and admin services 72,123.0 Lebanon Obeid for Pumps Est Building and maintenance services 3,030,563.0 Lebanon Omatra Liban S.A.R.L Motor vehicles and parts 75,500.0 Lebanon Parallel Contracting SAL Building and maintenance services 652,257.0 Lebanon Powerme Mobile Sal Editorial, design, graphic services 250,174.3 Lebanon Professional Printing Solutions Published products 35,450.0 Lebanon Professional Security SARL Public order and security services 227,470.0 Lebanon Purple Martin sal Management and admin services 776,459.8				39,465.00
Lebanon Obeid for Pumps Est Building and maintenance services 3,030,563.0 Lebanon Omatra Liban S.A.R.L Motor vehicles and parts 75,500.0 Lebanon Parallel Contracting SAL Building and maintenance services 652,257.0 Lebanon Powerme Mobile Sal Editorial, design, graphic services 250,174.3 Lebanon Professional Printing Solutions Published products 35,450.0 Lebanon Professional Security SARL Public order and security services 227,470.0 Lebanon Purple Martin sal Management and admin services 776,459.1				61,179.00
Lebanon Omatra Liban S.A.R.L Motor vehicles and parts 75,500.0 Lebanon Parallel Contracting SAL Building and maintenance services 652,257.0 Lebanon Powerme Mobile Sal Editorial, design, graphic services 250,174.3 Lebanon Professional Printing Solutions Published products 35,450.0 Lebanon Professional Security SARL Public order and security services 227,470.0 Lebanon Purple Martin sal Management and admin services 776,459.8			-	72,123.00
Lebanon Parallel Contracting SAL Building and maintenance services 652,257.0 Lebanon Powerme Mobile Sal Editorial, design, graphic services 250,174.3 Lebanon Professional Printing Solutions Published products 35,450.0 Lebanon Professional Security SARL Public order and security services 227,470.0 Lebanon Purple Martin sal Management and admin services 776,459.8		·	-	3,030,563.00
Lebanon Powerme Mobile Sal Editorial, design, graphic services 250,174.3 Lebanon Professional Printing Solutions Published products 35,450.0 Lebanon Professional Security SARL Public order and security services 227,470.0 Lebanon Purple Martin sal Management and admin services 776,459.8	Lebanon	Omatra Liban S.A.R.L	Motor vehicles and parts	75,500.00
Lebanon Powerme Mobile Sal Editorial, design, graphic services 250,174.3 Lebanon Professional Printing Solutions Published products 35,450.0 Lebanon Professional Security SARL Public order and security services 227,470.0 Lebanon Purple Martin sal Management and admin services 776,459.8	Lebanon	Parallel Contracting SAL	Building and maintenance services	652,257.00
Lebanon Professional Printing Solutions Published products 35,450.0 Lebanon Professional Security SARL Public order and security services 227,470.0 Lebanon Purple Martin sal Management and admin services 776,459.8		*	-	250,174.32
Lebanon Professional Security SARL Public order and security services 227,470.0 Lebanon Purple Martin sal Management and admin services 776,459.8				35,450.00
Lebanon Purple Martin sal Management and admin services 776,459.8		Ţ.	·	
•		•	·	
(Apparon Palat Printing (From col II and communications agricument 470 000 /	Lebanon	Raidy Printing Group sal	IT and communications equipment	176,999.00



Location of supplier UNICEF continued	Supplier name	Category description	PO value (USD)
Lebanon	Rasamny Younis Motor Company sal	Motor vehicles and parts	39,910.00
Lebanon	Real Estate Development Co. S.A.L.	Management and admin services	169,331.34
Lebanon	Rotana Hotel Gefinor	Travel, food and lodging	82,598.72
Lebanon	Spectrum Engineering Consultants	Building and maintenance services	400,000.00
Lebanon	Starmanship and Associates SARL	Management and admin services	116,853.28
Lebanon	Statistics Lebanon LTD	Engineering and research services	75,852.00
Lebanon	Tala Establishment for Educational	Management and admin services	297,998.93
Lebanon	Tecmo sal	Building and maintenance services	69,300.00
Lebanon	TeleSupport International SAL	Editorial, design, graphic services	46,099.03
Lebanon	Terranet SAL	Engineering and research services	70,848.00
Lebanon	Trad Engineering and Contracting Est	Building and maintenance services	1,052,862.00
Lebanon	Treali for trading and contracting	Building and maintenance services	2,570,907.23
Lebanon	Tricom SARL	Building and maintenance services	61,834.00
Lebanon	UNILOG Liban S.A.L	Engineering and research services	66,550.00
Lebanon	Verdun Hoteliere 5000 S.A.L	Travel, food and lodging	41,396.12
Lebanon	WAHM Productions SARL	Editorial, design, graphic services	45,250.00
Lebanon	WET (Naji Corban Engineering Office)	Building and maintenance services	744,900.00
Lebanon	WET (Naji Corban Engineering Office)	Management and admin services	138,750.00
Lebanon	Yelostudio S.A.R.L.	Editorial, design, graphic services	55,575.00
Lebanon	Younes Bros SARL	Tools and general machinery	2,383,660.00
Lesotho	Quadrant Computers	IT and communications equipment	60,210.83
Liberia	ABRACO Car Rental	Transportation, storage, mail services	367,000.91
Liberia	Alley Printing Press	Apparel, luggage and personal care	32,000.00
Liberia	Alley Printing Press	Published products	173,638.00
Liberia	Alternative Energy, Inc.	Management and admin services	45,370.16
Liberia	Business System Solutions Inc	Published products	237,472.24
Liberia	Cellcom Liberia	Engineering and research services	160,521.11
Liberia	Corina Hotel & Realty Corporation	Travel, food and lodging	51,938.75
Liberia	Development Communications Initiative	Management and admin services	143,515.73
Liberia	Efficient Logistics Services	Management and admin services	60,801.64
Liberia	Efficient Logistics Services	Transportation, storage, mail services	411,162.03
Liberia	Equip Tech Liberia Inc	Building and maintenance services	37,489.70
Liberia	Exclusive Super Store	Published products	40,493.96
Liberia	Foundation for All Ages	Building and maintenance services	253,943.90
Liberia	G-Force	Motor vehicles and parts	85,820.00
Liberia	Gekata One Construction Company	Building and maintenance services	77,757.26
Liberia	Global Logistics Services Inc	Transportation, storage, mail services	92,410.51
Liberia	H & A Corporation	Building and maintenance services	39,750.00
Liberia	Helping Hand Liberia Inc.	Management and admin services	535,911.33
Liberia	IC Incorporated	Management and admin services	91,078.38
Liberia	IC Incorporated	Transportation, storage, mail services	285,633.55
Liberia	Liberia Petroleum Company	Fuels and lubricants etc.	60,949.75
Liberia	Libtelco	Engineering and research services	96,800.00
Liberia	Living Water International	Building and maintenance services	298,465.29
Liberia	Lonestar Communications Corp.	Engineering and research services	43,379.87
Liberia	M & Y Enterprise	Published products	31,960.61
Liberia	Ma-Zommo Construction Co	Building and maintenance services	428,122.70
Liberia	Mano Manufacturing Co	Tools and general machinery	134,400.00
Liberia	Masarco Auto Service	Motor vehicles and parts	57,075.00
Liberia	Master Trading Center	Motor vehicles and parts	32,560.00
Liberia	MTC Garage	Management and admin services	39,373.00
Liberia	National Printers	Published products	250,171.09
Liberia	Office Ideas	IT and communications equipment	53,535.00
Liberia	PricewaterhouseCoopers	Management and admin services	49,250.00
Liberia	Prosperity Inc.	Building and maintenance services	102,849.72
Liberia	Reelin Liberia Inc	Motor vehicles and parts	34,000.00
Liberia	Rural Integrated Development Agency	Building and maintenance services	209,455.00
Liberia	Sabanoh Enterprises Inc.	Published products	139,393.20
Liberia	Safeway Cargo Handling SVC Inc	Transportation, storage, mail services	122,045.57
Liberia	Seatrans Shipping & Stevedoring Co	Management and admin services	156,407.94
Liberia	Seatrans Shipping & Stevedoring Co	Transportation, storage, mail services	106,949.60
Liberia	Security Expert Guard Agency of Liberia (SEGAL)	Public order and security services	93,715.00
Liberia	Sethi Brothers	Editorial, design, graphic services	62,113.80
Liberia	Sethi Brothers	Published products	38,000.00
Liberia	TCM Engineering Services	Building and maintenance services	42,718.51
Liberia	The Khana Group Inc.	Management and admin services	110,973.50
Liberia	Total Liberia Inc	Fuels and lubricants etc.	175,433.25
Libya	Atlas Safety and Security	Public order and security services	54,804.74
Libya	Munira Sereb	Engineering and research services	38,017.38
Luxembourg	Dometic SARL	Management and admin services	270,860.34
Luxembourg	Dometic SARL	Medical equipment	12,493,738.02
Luxembourg	Proman SA	Management and admin services	384,064.50
Madagascar	Atelier Des Techniciens	Building and maintenance services	62,583.72
Madagascar	BATIMAX	Motor vehicles and parts	39,215.81
Madagascar	BATIMAX	Tools and general machinery	148,445.02
Madagascar	BUREAU D'ETUDES MANOVO	Building and maintenance services	32,343.63
Madagascar	BUREAU D ETUDES ILO	Building and maintenance services	39,684.12
Madagascar	BUREAU d ETUDES SOA	Building and maintenance services	56,920.47
Madagascar	Bureau Service Madagascar	Musical instruments and arts and crafts	33,367.42
Madagascar	Bushproof	Building and maintenance services	264,041.75
Madagascar	Bushproof	Tools and general machinery	182,467.98
Madagascar	Chandarana & Cie	Musical instruments and arts and crafts	32,948.17
Madagascar	China Geo-Engineering Corp	Building and maintenance services	186,208.40
Madagascar	Classic Real Stones SARL	Building and maintenance services	237,692.16
,			,



Location of supplier UNICEF continued	Supplier name	Category description	PO value (USD)
Madagascar	Cominor	Office equipment	85,025.92
Madagascar	Ddc - Digital Dvpt Communications	Editorial, design, graphic services	80,467.17
Madagascar	DESIGN TECH	Building and maintenance services	76,272.10
Madagascar	DESIGN TECH	Tools and general machinery	1,230,762.97
Madagascar	E-Mendrika	Published products	33,666.59
Madagascar	ECGF RAKOTOZANDRY	Building and maintenance services	74,581.54
Madagascar	Ecoprim Etude Conception Production Impression	Published products	276,091.63
Madagascar	EGC Fanilo Probat	Building and maintenance services	218,834.36
Madagascar	ENTREPRISE RAVINALA	Building and maintenance services	83,628.00
Madagascar	ENTREPRISE ANDRISOA	Building and maintenance services	31,132.72
Madagascar	Entreprise D'Adduction D'Eau Razafy	Building and maintenance services	104,764.47
Madagascar	ENTREPRISE DE CONSTRUCTION TIANA	Building and maintenance services	87,431.71
Madagascar	ENTREPRISE EBTP	Building and maintenance services	63,206.49
Madagascar	ENTREPRISE EGCR	Building and maintenance services	57,576.19
Madagascar	ENTREPRISE ERAF	Building and maintenance services	141,470.08
Madagascar	ENTREPRISE ETSL	Building and maintenance services	41,340.03
Madagascar	ENTREPRISE FANAMBY	Building and maintenance services	39,474.10
Madagascar	ENTREPRISE FENOSOA	Building and maintenance services	38,932.70
Madagascar	ENTREPRISE FIFANAMPIANA	Building and maintenance services	77,772.62
Madagascar	Entreprise Generale De Construction	Building and maintenance services	231,150.56
Madagascar	ENTREPRISE HAIKA CONSTRUCTION	Building and maintenance services	62,656.20
Madagascar	ENTREPRISE HAIKA CONSTRUCTION	Office equipment	34,767.37
Madagascar	ENTREPRISE JJA RAKOTOBE	Building and maintenance services	72,896.14
Madagascar	ENTREPRISE MAHERY	Building and maintenance services	47,726.60
Madagascar	ENTREPRISE NIRIANTSOA	Building and maintenance services	63,027.87
Madagascar	ENTREPRISE PACK GASC'ART	Building and maintenance services	190,846.98
Madagascar	Entreprise Rabekoto	Building and maintenance services	122,662.50
Madagascar	Entreprise Rambola	Building and maintenance services	35,131.00
Madagascar	ENTREPRISE RIVO	Building and maintenance services	53,707.07
Madagascar	Entreprise Soritra	Building and maintenance services	120,740.48
Madagascar	Entreprise Vonona	Building and maintenance services	31,842.56
Madagascar	ERC	Building and maintenance services	81,401.92
Madagascar	Ernst And Young	Engineering and research services	36,102.52
Madagascar	Ernst And Young	Management and admin services	40,323.91
Madagascar	ESE NIRINA TTRA TIANA MADA LOCATION	Building and maintenance services	87,022.77
Madagascar	ETABLISSEMENT VAVALINTA	Building and maintenance services	40,050.62
Madagascar	ETUDES ET CONSEILS PLUS	Building and maintenance services	37,417.38
Madagascar	GAZKAR AUTOMOTIVE	Motor vehicles and parts	296,721.69
Madagascar	Graphic Land	Published products	41,293.40
Madagascar	HERI MADAGASCAR	Management and admin services	127,727.30
Madagascar	HIE HIGH INNOVATION ENGINEERING	Office equipment	33,613.62
Madagascar	Human Network International	Engineering and research services	60,334.24
Madagascar	Human Network International	Management and admin services	32,529.00
Madagascar	INDUSTRIES DE L'OCEAN INDIEN (I.O.I	Tools and general machinery	222,749.17
Madagascar	Jovenna Madagascar	Fuels and lubricants etc.	32,467.80
Madagascar	Madagascar Automobile	Motor vehicles and parts	43,483.78
Madagascar	MAF MISSION AVIATION FELLOWSHIP	Transportation, storage, mail services	50,044.84
Madagascar	Mega Print	Editorial, design, graphic services	41,237.56
Madagascar	Mega Print	Published products	311,169.55
Madagascar	Menuiserie D'Art	Office equipment	134,924.26
Madagascar	Mi-Print	Published products	164,816.87
Madagascar	Mi Ti Consulting	Building and maintenance services	221,545.31
Madagascar	Mye	Published products	54,856.09
Madagascar	NECMA	Building and maintenance services	156,471.32
Madagascar	Niag Nouvelle Imprimerie Des Arts	Published products	68,196.19
Madagascar	Orange Madagascar	Engineering and research services	34,975.28
Madagascar	PENSER Madagascar	Management and admin services	48,312.50
Madagascar	Plascom	Tools and general machinery	467,304.63
Madagascar	Ravelomanana Justin, Transporteur	Transportation, storage, mail services	52,121.87
Madagascar	S.I.T.A Sarl - Societe Industrielle	Tools and general machinery	42,377.43
Madagascar	SFCG MADAGASCAR	Editorial, design, graphic services	34,642.11
Madagascar	SMEF- SOCIETE MALGACHE D'EQUIPEMENT	Tools and general machinery	34,234.58
Madagascar	SOCIETE APC RESOURCES	Building and maintenance services	491,075.81
Madagascar	Societe D'Etudes Et D'Assistance Au	Building and maintenance services	32,962.72
Madagascar	Société JB	Medical equipment	6,951,684.68
Madagascar	Société Malgache De Transform	Tools and general machinery	158,103.46
Madagascar	Sodim	Musical instruments and arts and crafts	67,932.74
Madagascar	Someca	Tools and general machinery	32,106.73
Madagascar	SOMEEIM	Building and maintenance services	95,178.44
Madagascar	Teknet Group	IT and communications equipment	82,407.51
Madagascar	Toky Tours - Ramaromanana Claude	Transportation, storage, mail services	77,045.34
Madagascar	Total Madagasikara	Fuels and lubricants etc.	71,481.85
Madagascar	Toyota Rasseta	Management and admin services	64,235.96
Madagascar	Transport Randriamasy Emmanuel	Transportation, storage, mail services	109,242.65
Madagascar	Transporteur Razafindratsiety	Transportation, storage, mail services	85,121.04
Madagascar	Vololonindrina Parfaite	Building and maintenance services	30,504.71
Malawi	Airtel Malawi Ltd	Management and admin services	327,499.10
Malawi	AMG Global	Financial and insurance services	35,254.32
Malawi	Apex Rent a Car	Management and admin services	104,892.96
Malawi	Apex Rent a Car	Transportation, storage, mail services	49,965.33
Malawi	Apex Rent a Car	Travel, food and lodging	198,862.69
Malawi	Aquabor International Ltd	Building and maintenance services	584,249.98
Malawi	Arkay Plastics Industry Ltd	Tools and general machinery	92,823.26
Malawi	Budget Car Hire	Management and admin services	150,982.94
	•	•	,



Location of supplier	Supplier name	Category description	PO value (USD)
UNICEF continued	Dudget Car Llina	Troval food and ladaina	40.005.40
Malawi	Budget Car Hire	Travel, food and lodging	49,065.19
Malawi	Capital Furniture Co Ltd	Office equipment	183,750.00
Malawi	Capital Printing Press	Published products	212,613.93
Malawi	China Gansu Engineering Corporation Ltd	Building and maintenance services	737,497.91
Malawi	Country Wide Car Hire	Travel, food and lodging	88,849.88
Malawi	Crossroads Hotel	Travel, food and lodging	48,831.86
Malawi	Dalmem Exclusives	Published products	78,399.95
Malawi	Design Printers	Published products	248,288.61
Malawi	EXP Momentum Ltd	Editorial, design, graphic services	60,030.11
Malawi	Face to Face Marketing Ltd	Editorial, design, graphic services	79,411.45
Malawi	Far Distribution Company Ltd	Motor vehicles and parts	356,755.31
Malawi	Fattani Offset Printers	Published products	183,312.71
Malawi	Globe Internet Ltd	Engineering and research services	105,030.00
Malawi	Goodhope Pharmaceuticals	Pharmaceuticals, contraceptives, vaccines	48,676.35
Malawi	Graham Carr	Financial and insurance services	35,430.60
Malawi	H.H. Wholesalers	Motor vehicles and parts	54,510.82
Malawi	Hallmark Creations Limited	Apparel, luggage and personal care	57,433.52
Malawi	Hardware Shopping Centre	Tools and general machinery	30,963.56
Malawi	Kajala Construction Co.	Building and maintenance services	149,346.12
Malawi	Keiretsu Construction	Building and maintenance services	563,000.00
Malawi	KPMG	Financial and insurance services	41,275.02
Malawi	Link for Citizen Empowerement and D	Management and admin services	183,310.83
Malawi	M & G Industries	Office equipment	214,344.70
Malawi	M & G Industries		43,982.81
		Transportation, storage, mail services	
Malawi	MALAWI INSTITUTE OF EDUCATION	Published products Office equipment	44,658.08
Malawi	Mapanga Furniture Ltd	Office equipment	202,400.00
Malawi	Mercantile International	Published products	47,573.09
Malawi	Mozagua Malawi Ltd	Building and maintenance services	265,667.49
Malawi	Mphatso Metal Works & Building Contractors	Building and maintenance services	160,318.52
Malawi	North End Motors	Management and admin services	44,734.82
Malawi	PricewaterhouseCoopers	Financial and insurance services	109,800.60
Malawi	PricewaterhouseCoopers	Management and admin services	563,818.00
Malawi	Project Peanut Butter	Medical equipment	307,922.84
Malawi	SDV Malawi Ltd	Transportation, storage, mail services	826,749.44
Malawi	Skyband	Engineering and research services	41,690.00
Malawi	SR Nicholas Ltd	Building and maintenance services	752,371.82
Malawi	Sunbird Capital Hotel	Travel, food and lodging	40,497.03
Malawi	Sunbird Livingstonia Beach Hotel	Travel, food and lodging	48,214.06
Malawi	Total Malawi Ltd	Fuels and lubricants etc.	120,341.21
Malawi	Ursa Security International	Public order and security services	42,687.29
Malawi	Valid Nutrition	Medical equipment	3,255,655.17
Malawi	Wadonda Consult	Engineering and research services	136,283.87
			252,006.63
Malawi	World Changers Building	Building and maintenance services	35,317.48
Malaysia	Aks Transport Services	Management and admin services	·
Malaysia	Asian Support Direct Sdn Bhd	Management and admin services	1,659,381.99
Malaysia	Conceptrial Sdn Bhd	Management and admin services	96,970.25
Malaysia	Eminent Creative Sdn Bhd	Management and admin services	174,358.80
Malaysia	Fortitech Asia Pacific Sdn Bhd	Medical equipment	549,028.40
Malaysia	HOFFSET PRINTING SDN BHD	Management and admin services	198,431.91
Malaysia	Macro Kiosk Berhad	Management and admin services	43,586.65
Malaysia	MEP Meeting and Exhibition Planners	Travel, food and lodging	77,175.82
Malaysia	MV Marketing & Consultancy (M) Sdn Bhd	Management and admin services	34,180.35
Malaysia	RANDSTAD SOURCERIGHT SDN BHD	Management and admin services	44,906.34
Malaysia	SG Global Support Services Sdn Bhd	Management and admin services	809,692.85
Malaysia	SM Pharmaceuticals Sdn Bhd	Pharmaceuticals, contraceptives, vaccines	2,653,680.00
Malaysia	STAR REACHER ADVERTISING SDN BHD	Travel, food and lodging	35,270.77
Malaysia	Symphony Bpo Solutions Sdn Bhd	Management and admin services	98,104.14
Malaysia	UTS Marketing Solutions Sdn Bhd	Management and admin services	58,446.84
Maldives	Maldives National University	Management and admin services	46,084.00
Maldives	Maldives Transport and Contracting	Tools and general machinery	64,676.42
Mali	ACM CONSULTANTS SARL	Engineering and research services	40,431.09
Mali	Agence Mali Management	Building and maintenance services	73,619.40
Mali	Agence Mali Management	Public order and security services	446,610.25
Mali	ASSIST SAS	Medical equipment	198,243.02
Mali	Azalai Hotel Salam	Travel, food and lodging	34,987.33
Mali	BIRA SUARL	Building and maintenance services	104,128.33
Mali	Bureau d'Ingenieurs Conseils	Building and maintenance services	47,355.84
Mali			
	Bureau Sahelien d'Hydraulique (BSH)	Building and maintenance services	445,964.97
Mali	Cabinet d'Expertise Comptable et d'Audit Nicolas Kouvahe		167,782.44
Mali	CFAO Motors Mali	Management and admin services	40,940.88
Mali	Chic Afrique	Building and maintenance services	1,641,056.77
Mali	Compagnie Malienne Du Papier	Musical instruments and arts and crafts	83,372.46
Mali	Damco Logistics Mali SA	Transportation, storage, mail services	151,829.48
Mali	Entreprise Aigle Construction	Building and maintenance services	236,366.83
Mali	Entreprise Mamadou Keita	Building and maintenance services	118,883.67
Mali	Entreprise Moulaye Emmanuel TOURE	Building and maintenance services	715,595.57
Mali	Entreprise Nouvelle De Construction SARL	Building and maintenance services	610,630.95
Mali	Entreprise Terist	Building and maintenance services	1,001,209.93
Mali	ESE TRAORE BTP	Building and maintenance services	205,078.67
Mali	Ets Kader Konare	Motor vehicles and parts	32,189.88
Mali	Geotechnologie Service Pour Le Developpement	Building and maintenance services	1,181,630.53
Mali	GETCS SARL	Building and maintenance services	229,909.26
Mali	Groupement SID/SERTAS	Building and maintenance services	317,163.66
Mali	Grt Sinergie Entreprise Naman	Building and maintenance services	64,374.61
	2 2o.g.o Eopoo Hallian		0-1,01-1.01



Location of supplier	Supplier name	Category description	PO value (USD)
UNICEF continued Mali	ICID Afrique Mali CADI	Duilding and maintenance consists	152 260 07
	IGIP Afrique Mali SARL	Building and maintenance services	153,369.97
Mali	Julie Pudlowski Consulting	Editorial, design, graphic services	59,300.00
Mali	Julie Pudlowski Consulting	Published products	120,800.00
Mali	Librairie Papeterie Du Soudan	Musical instruments and arts and crafts	118,996.54
Mali	Matrans	Transportation, storage, mail services	69,015.61
Mali	Quincaillerie de la Paix	Apparel, luggage and personal care	44,377.60
Mali	SDV	Transportation, storage, mail services	186,630.77
Mali	Seeba Sahelienne De L'En. De L'Eau Et Du Bat.	Building and maintenance services	2,622,154.27
Mali	Societe China International	Building and maintenance services	1,504,244.67
Mali	Societe Falaise Mali SARL	Building and maintenance services	273,334.53
Mali	Societe Malienne du Commerce	Transportation, storage, mail services	112,047.59
Mali	Techno-Industrie SARL	Building and maintenance services	563,378.33
Mali	Total Mali	Fuels and lubricants etc.	120,615.03
Malta	BLUE-INFINITY Ltd	Engineering and research services	179,897.55
Mauritania	Agence Zemour Voyage	Transportation, storage, mail services	58,381.54
Mauritania	Azogui Voyage	Transportation, storage, mail services	38,107.83
Mauritania	BUTTERFLY-SARL	Editorial, design, graphic services	45,119.60
Mauritania	DAMCO MAURITANIE S.A		47,088.50
		Transportation, storage, mail services	
Mauritania	EMC	Musical instruments and arts and crafts	43,522.69
Mauritania	Etablissement ETS Tunigui	Building and maintenance services	37,250.78
Mauritania	Ets Ahmedou Ould Melainine	Transportation, storage, mail services	51,367.92
Mauritania	Gie(Entretien- Nettoyage- Service)	Building and maintenance services	48,320.59
Mauritania	IGES ENGINEERING	Building and maintenance services	37,901.20
Mauritania	INFOLOG	IT and communications equipment	32,922.70
Mauritania	Mauricenter Hotel	Travel, food and lodging	54,216.62
Mauritania	Mauritano Suisse Securite	Public order and security services	270,410.07
Mauritania	MAURITEL SA	Engineering and research services	33,390.40
Mauritania	Nds Electrique	Building and maintenance services	39,761.22
	•	-	,
Mauritania Mauritania	Socosaf TP SARL	Building and maintenance services	42,958.82
Mauritania	Star Oil Mauritania	Fuels and lubricants etc.	323,789.30
Mauritania	Top Services	Building and maintenance services	50,845.66
Mauritania	Trans-Logistics	Medical equipment	69,931.19
Mauritius	Buffalo Bicycle Ltd	Motor vehicles and parts	588,265.00
Mauritius	Catalyst Design And Development	Tools and general machinery	34,250.00
Mauritius	SoCha LLC	Engineering and research services	39,512.03
Mexico	Armando Fabricio Cortinas	Building and maintenance services	120,990.63
Mexico	Berumen y Asociados SA de CV	Engineering and research services	31,552.00
Mexico	Creatividad y Espectaculos SA de CV	Travel, food and lodging	47,744.42
Mexico	· ·		
	Daniela Paola Rojas Bernabe	Editorial, design, graphic services	39,751.38
Mexico	DAP LATINOAMERICA SA DE CV	Management and admin services	696,200.18
Mexico	Ecco Servicios De Personal	Management and admin services	90,317.05
Mexico	Empacadora El Fresno SA De CV	Management and admin services	53,281.15
Mexico	EULEN MEXICO DE SERVICIOS	Management and admin services	96,935.25
Mexico	Gobierno Del D.F./ Secretaría De Finanzas/	Building and maintenance services	42,732.16
Mexico	HR MC HOTEL COMPANY S DE RL DE CV	Travel, food and lodging	43,768.64
Mexico	Hub Digital SA De CV	Management and admin services	45,495.93
Mexico	Impresos Publicitarios y Comerciale	Editorial, design, graphic services	96,780.92
Mexico	Koch Overseas De México, S.A. De C.V.	Travel, food and lodging	102,975.56
Mexico	Misioneros Del Espiritu Santo Santo Provincia De Mexico		30,415.04
Mexico	Nazca S and S Mexico SA de CV	Management and admin services	137,576.58
	OPERADORA TURISTICA DE TUXTLA SA DE		
Mexico		Travel, food and lodging	47,058.03
Mexico	ORGANIZACION IDEAL S DE RL DE CV	Travel, food and lodging	49,973.85
Mexico	PRINT LSC COMMUNICATIONS S DE RL DE	Management and admin services	44,630.58
Mexico	Q3 Global SA de CV	IT and communications equipment	46,397.96
Mexico	RCU Sistemas SA de CV	IT and communications equipment	32,821.62
Mexico	RR Donnelley De Mexico	Management and admin services	53,416.08
Mexico	T&Base De Mexico Sa De Cv	Management and admin services	57,562.12
Mexico	W Interactive Marketing SA DE CV	Management and admin services	169,626.71
Mongolia	Best Color International Co Ltd	Published products	61,605.13
Morocco	CONSULTOR	Engineering and research services	50,992.31
Morocco	LA NOUVELLE SOCIETE AVANT SCENE SA	Travel, food and lodging	92,526.00
Morocco	QUADRI Com	Editorial, design, graphic services	47,426.33
Morocco	Societe C I D E	Management and admin services	114,120.26
Morocco	Stradom Gardiennage	Public order and security services	51,044.18
Morocco	WANA CORPORATE	Engineering and research services	66,204.35
Mozambique	Académica Lda	Published products	36,732.72
Mozambique	Académica Lda -Livraria e Papelaria	Musical instruments and arts and crafts	78,015.16
Mozambique	Arkhe Risk Solutions Lda	Public order and security services	43,455.64
Mozambique	Brithol Michcoma (Moc) Lda	Published products	74,332.17
Mozambique	Compuworks Informática Lda	IT and communications equipment	52,860.32
Mozambique	HUMMINGBIRD CONSTRUCTION ENGINEERIN	Building and maintenance services	920,840.28
·		<u> </u>	
Mozambique	J A Carvalho & Cia Lda Minerva Central	Published products	182,253.86
Mozambique	JIANGSU GEOLOGY AND ENGINEERING CO	Building and maintenance services	1,479,735.55
Mozambique	KPMG	Engineering and research services	100,403.10
Mozambique	M & N Servicos, Lda	Published products	63,502.50
Mozambique	Movicargo Lda	Transportation, storage, mail services	66,709.36
Mozambique	MOZAMBIKES, LDA	Motor vehicles and parts	39,104.09
Mozambique	Nunisa Consultor, Lda	Management and admin services	64,216.65
Mozambique	Nweti Comunicacao para a Saude	Editorial, design, graphic services	126,526.73
·	·		
Mozambique	Pixel Comunicação E Imagem	Published products	82,614.98
Mozambique	Population Services International	Tools and general machinery	72,480.22
Mozambique	Real Business Lda	Office equipment	86,772.85
Mozambique	RITA RIBEIRO ARQUITECTURA E	Management and admin services	34,652.11
Mozambique	Royal HaskoningDHV, Lda	Building and maintenance services	121,261.94



Location of supplier	Supplier name	Category description	PO value (USD)
UNICEF continued			
Mozambique	Salomon Lda	Building and maintenance services	90,435.57
Mozambique	Serigrafia Crescente	Apparel, luggage and personal care	44,811.83
Mozambique	SOTUBOS-Tubos de Moçambique Lda	Tools and general machinery	44,403.47
Mozambique	Stuttaford Van Lines	Transportation, storage, mail services	71,798.34
Mozambique	Tanzanite Group, Lda	Motor vehicles and parts	30,646.66
Mozambique	Toyota Auto Maputo SA	Motor vehicles and parts	332,982.00
Mozambique	Transportes E Logística	Transportation, storage, mail services	54,133.12
Mozambique	Tvcabo Comunicações Multimédia Lda	Engineering and research services	109,743.59
Mozambique	Unibasma Lda	Apparel, luggage and personal care	113,074.84
Mozambique	Unibasma Lda	Structures, construction components	136,320.68
Mozambique	We Consult	Engineering and research services	61,683.05
Myanmar	5 Pixels Company Ltd	Published products	70,556.49
Myanmar	Basin International Ltd	Musical instruments and arts and crafts	115,995.37
Myanmar	Basin International Ltd	Structures, construction components	40,021.70
Myanmar	Best Colour Co Ltd	Published products	211,968.45
Myanmar	Bright White Dove Construction	Building and maintenance services	65,520.24
Myanmar	Civil Solution Consultants Ltd	Building and maintenance services	192,500.00
•			
Myanmar	Empower Consultancy Ltd.	Management and admin services	41,832.00
Myanmar	Eternal Victory	Apparel, luggage and personal care	30,193.92
Myanmar	FUKKEN Co Ltd	Building and maintenance services	400,000.00
Myanmar	Golden Tiger One Stop Stationery St	Musical instruments and arts and crafts	48,112.67
Myanmar	Grand Amara Hotel	Travel, food and lodging	43,225.70
Myanmar	Green Field Int'l Co., Ltd	Laboratory and testing equipment	104,000.00
Myanmar	Hlaing Hlaing Phyo	Musical instruments and arts and crafts	66,777.58
Myanmar	Hlwan Gabar Soe Co Ltd	Building and maintenance services	94,420.60
Myanmar	I.E.M Co., Ltd.	Office equipment	44,200.00
Myanmar	Khin Aye Lwin Family Co., Ltd.	Musical instruments and arts and crafts	97,559.19
Myanmar	Khin Myo Oo	Management and admin services	949,278.00
Myanmar	Kmd Co Ltd	IT and communications equipment	35,295.00
Myanmar	Leo Exera Ltd	Public order and security services	508,908.00
Myanmar	M9 Group Company Limited	IT and communications equipment	95,571.43
Myanmar	Mahar Swe Advertising Co Ltd	Published products	54,683.63
-	-		
Myanmar	MDF Asia Myanmar	Management and admin services	83,599.95
Myanmar	Mega Global Green	Building and maintenance services	259,908.86
Myanmar	Mega United Brothers Logistics Co Ltd	Transportation, storage, mail services	368,583.98
Myanmar	Moe Kaung Kin Offset	Published products	95,137.33
Myanmar	Myanma Post & Telecommunications	Engineering and research services	107,481.75
Myanmar	Myanmar Event Management Company	Travel, food and lodging	105,583.00
Myanmar	Myanmar Pipes & Accessories Co Ltd	Tools and general machinery	278,904.00
Myanmar	Myanmar Schemer Co Ltd	Building and maintenance services	106,883.26
Myanmar	Ngwe Kyar Yan Co., Ltd.	Building and maintenance services	160,341.88
Myanmar	Pan Theingi Trading Co Ltd	Motor vehicles and parts	72,395.46
Myanmar	Pann Taing Thit Co Ltd	Building and maintenance services	92,029.01
Myanmar	Pann Taing Thit Co Ltd	Travel, food and lodging	120,250.00
Myanmar	Shay Saung Printing Press	Published products	72,395.17
Myanmar	The Worldwide Moving Services	Transportation, storage, mail services	329,428.32
Myanmar	Theint Theint Aung Co Ltd	Building and maintenance services	226,507.43
Myanmar	Two Dimension Co., Ltd.	Transportation, storage, mail services	47,000.00
Myanmar	U Myat Aung Transport Co Ltd	Transportation, storage, mail services	153,366.61
•	Win Thin & Associates	Financial and insurance services	101,593.00
Myanmar			
Myanmar	Zenith Power Company Limited	IT and communications equipment	30,760.00
Namibia	Seaside Hotel and Spa	Travel, food and lodging	54,147.24
Namibia	Ultimate Risk & Security Management Services (Pty) Ltd	Public order and security services	39,735.46
Nepal	Ambika Rana	Management and admin services	53,010.00
Nepal	BIRA FURNITURE	Building and maintenance services	937,785.06
Nepal	CARGO PACKERS & MOVERS INT'L. P.	Transportation, storage, mail services	677,199.65
Nepal	Creative Press Pvt Ltd	Published products	97,311.61
Nepal	Ecoprise Bio-Solutions Pritvate Lim	Tools and general machinery	56,831.04
Nepal	Fixit Engineering Pvt Ltd	Building and maintenance services	1,140,413.67
Nepal	FOCUSONE NEPAL P. LTD.	Engineering and research services	31,512.21
Nepal	Garud International Pvt Ltd	Building and maintenance services	140,190.10
Nepal	Garud Securities Pvt Ltd	Public order and security services	120,630.77
Nepal	Gorakh SJB Rana	Management and admin services	72,890.00
Nepal	Health Research And Social Development Forum (HERD)	ŭ	41,184.78
Nepal	HEALTHCARE TECHNOLOGIES PVT LTD	Medical equipment	259,195.53
Nepal	Him Trade Link	Apparel, luggage and personal care	432,510.12
Nepal	Himalayan Pre- Fab Pvt.Ltd.	Building and maintenance services	104,259.16
Nepal	Hyatt Regency Hotel	Travel, food and lodging	38,054.64
Nepal	Institute For Integrated Development Studies	Engineering and research services	48,038.27
Nepal	Jhankar Multiple Concern Pvt Ltd	Apparel, luggage and personal care	59,369.43
Nepal	L.M.Suvir Brothers (Nepal) Pvt.Ltd.	Travel, food and lodging	53,192.94
Nepal	Management Innovation Training and	Engineering and research services	30,926.68
Nepal	Max Media Pvt Ltd	Editorial, design, graphic services	762,294.68
Nepal	Microplus Pvt. Ltd	IT and communications equipment	80,650.59
Nepal	Multi Graphics Press P Ltd	Published products	58,073.25
Nepal	Multi Tech Engineering Consultancy	Building and maintenance services	56,112.46
Nepal	Multisys P Ltd	IT and communications equipment	41,207.45
Nepal	National Institute Of Psychology	Musical instruments and arts and crafts	118,810.04
Nepal	Nature s Conservation Pvt Ltd	Engineering and research services	101,634.87
Nepal	Om Surgical Concern Pvt Ltd	Medical equipment	53,869.51
	-		
Nepal	Park Village Hotel	Travel, food and lodging	41,797.72
Nepal	Quality Printers P Ltd	Published products	93,737.87
Nepal	Real Solutions Pvt Ltd	Management and admin services	31,176.60
Nepal	Samyak Diagnostic Pvt Ltd	Engineering and research services	69,793.98



Location of supplier UNICEF continued	Supplier name	Category description	PO value (USD)
Nepal	School of Planning Monitoring	Engineering and research services	32,108.04
Nepal	SITARA CARRIERS P. LTD.	Transportation, storage, mail services	332,387.60
Nepal	Sparklink Enterprises Pvt. Ltd.	Travel, food and lodging	43,026.48
Nepal	Subisu Cablenet P Ltd	Engineering and research services	84,394.66
Nepal	United Traders Syndicate P. Ltd.	Transportation, storage, mail services	39,146.24
Nepal	Web Trading Concern	Medical equipment	393,980.63
Nepal	World Link Communications P Ltd	Engineering and research services	37,995.94
Netherlands	Abbvie Logistics BV	Pharmaceuticals, contraceptives, vaccines	18,192,064.39
Netherlands	Autocar International B.V	Motor vehicles and parts	226,256.98
Netherlands	Bilthoven Biologicals BV	Pharmaceuticals, contraceptives, vaccines	28,149,553.60
Netherlands	Boode BV	Tools and general machinery	84,678.99
Netherlands	CHILD HELPLINE INTERNATIONAL	Engineering and research services	35,120.00
Netherlands	CROSSBOW DRTV	Editorial, design, graphic services	103,343.18
Netherlands	ECORYS	Engineering and research services	201,250.00
Netherlands	EditCompany VOF	Editorial, design, graphic services	30,382.51
Netherlands	Erasmus University Rotterdam	Engineering and research services	84,776.00
Netherlands	Euromex	Laboratory and testing equipment	325,406.54
Netherlands	Flexxolutions GFS B.V. IDA Foundation	Tools and general machinery	115,616.16
Netherlands		Pharmaceuticals, contraceptives, vaccines	5,337,900.53
Netherlands Netherlands	Imres BV Imres BV	Laboratory and testing equipment Medical equipment	1,765,312.90
Netherlands	International Procurement Agency		433,636.03
	International Step by Step Associat	Office equipment	36,400.05 44,321.47
Netherlands Netherlands	IRC International Water & Sanitation Centre	Management and admin services Engineering and research services	399,415.20
Netherlands	Jansen Venneboer B.V.	Tools and general machinery	60,247.82
Netherlands	MAASTRICHT GRADUATE SCHOOL	Engineering and research services	122,480.00
Netherlands	Maastricht Graduate School of Governance	Engineering and research services	85,975.00
Netherlands	Maastricht University	Engineering and research services	50,240.00
Netherlands	Merck Sharp & Dohme BV	Pharmaceuticals, contraceptives, vaccines	997,112.00
Netherlands	Ockham IPS	Engineering and research services	75,824.00
Netherlands	Ricoh International BV	Office equipment	341,759.58
Netherlands	The Medical Export Group BV	Laboratory and testing equipment	1,442,671.37
Netherlands	The Medical Export Group BV	Medical equipment	9,369,732.57
Netherlands	The One Minutes Foundation	Travel, food and lodging	85,330.00
Netherlands	Van Oostveen Medical (Romed)	Medical equipment	46,480.00
Netherlands	War Trauma Foundation	Engineering and research services	75,866.32
New Caledonia	SPC PACIFIC COMMUNITY	Engineering and research services	86,171.90
Nicaragua	SayCel RPW Compania Limitada	Management and admin services	98,031.00
Niger	ABDOU TANKARI	Transportation, storage, mail services	40,809.04
Niger	Agence Croix Du Sud	Travel, food and lodging	40,946.93
Niger	Amadou Nouhou Maiga	Apparel, luggage and personal care	75,212.66
Niger	BATHYR SARL	Building and maintenance services	45,827.44
Niger	BECEXPI BTP	Building and maintenance services	165,700.90
Niger	CABINET RECRUFOR	Building and maintenance services	281,158.16
Niger	CAT Logistics	Transportation, storage, mail services	82,792.50
Niger	CRAMS-EXA	Engineering and research services	49,044.90
Niger	DEP FAST	Published products	311,378.37
Niger	EFOP NIGER	Building and maintenance services	220,686.76
Niger	El Moctar Oumarou Taffa	Medical equipment	31,358.37
Niger	El Moctar Oumarou Taffa	Structures, construction components	209,285.98
Niger	El Moctar Oumarou Taffa	Tools and general machinery	49,808.23
Niger	EMY International	Structures, construction components	85,366.75
Niger	EMY International	Tools and general machinery	42,182.93
Niger	ENCONI BTP H	Building and maintenance services	146,953.60
Niger	ENSE M NOUROU ELH LABO	Building and maintenance services	194,074.78
Niger	ENT IND GROUP DJAMILA BTP H	Building and maintenance services	153,670.84
Niger	Entreprise Baana	Building and maintenance services	470,352.45
Niger	ENTREPRISE BEYINGA	Building and maintenance services	138,769.88
Niger	ENTREPRISE EAH BTP	Building and maintenance services	107,157.84
Niger	ENTREPRISE HAMADOU MADOUGOU	Building and maintenance services	73,544.87
Niger	Entreprise I Kada	Building and maintenance services	150,106.24
Niger	Entreprise Ibrahim Maman Di Malami	Building and maintenance services	154,157.53
Niger	ENTREPRISE ISSA ET FILS EIF	Building and maintenance services	125,931.92
Niger	ENTREPRISE KAIGAM BTP H sarl	Building and maintenance services	129,532.27
Niger	Entreprise Maïga Halidou Aboubacar	Transportation, storage, mail services	88,094.06
Niger	Entreprise Nassirou Siddo Elhadj Amadou	Transportation, storage, mail services	150,007.19
Niger	Entreprise Sidi Amar Inalher	Building and maintenance services	100,423.30
Niger	ETS LARASSOU ETS ALIO ASSOUMANA	Building and maintenance services	138,749.41
Niger Niger	ETS ALIO ASSOUMANA ETS BOUN YAMIN IDRISSA ALTINE	Building and maintenance services Medical equipment	242,595.77 41,725.71
Niger	ETS HAMBALLY DIOUNDOU	Apparel, luggage and personal care	122,235.21
Niger	FABA FALABI/EL ISSA MAHAMADOU HABIB	Structures, construction components	141,901.81
Niger	Gadnet Securite	Public order and security services	310,548.63
Niger	Global Copy Center	Published products	147,937.98
Niger	GTR SARL	Building and maintenance services	62,546.54
Niger	Hamdallaye Transit International	Structures, construction components	201,381.91
Niger	Imprimerie Albarka	Published products	45,127.49
Niger	Imprimerie Anbarka Imprimerie Bon Béri	Published products Published products	36,191.44
Niger	Imprimerie Bori Beri	Published products	41,134.79
Niger	Imprimerie De L'Orilon	Published products Published products	59,156.73
Niger	Kountoumi Commerce Général	Transportation, storage, mail services	136,562.36
Niger	LIBRAIRIE ADDAX	Musical instruments and arts and crafts	62,993.08
Niger	Mondial International Air Services	Management and admin services	65,819.10
Niger	Niger Aplitec	Transportation, storage, mail services	68,889.31
-	· .	, , , ,	,



Location of supplier UNICEF continued	Supplier name	Category description	PO value (USD)
Niger	Nouvelle Imprimerie Du Niger	Published products	78,085.27
Niger	Oriba Petroleum	Fuels and lubricants etc.	78,488.02
Niger	Ratco Transit	Transportation, storage, mail services	74,953.27
Niger	SAHEL HYDRAULIQUE	Building and maintenance services	299,113.77
Niger	Société Transformation Alimentaire	Medical equipment	6,654,556.27
Niger	SOGECI SARL	Building and maintenance services	100,330.65
Niger	Soleils D'Afrique SONITEL	Travel, food and lodging	35,567.59
Niger Niger	Total Niger	Engineering and research services Fuels and lubricants etc.	127,344.72 223,154.77
Niger	Unilever Niger SA	Tools and general machinery	48,852.39
Niger	Unis Niger	Tools and general machinery	124,626.94
Nigeria	A.M. KOLONI NIG LTD	Apparel, luggage and personal care	191,659.88
Nigeria	Abeysteph Globalink Ltd	Office equipment	71,921.38
Nigeria	Abeysteph Globalink Ltd	Published products	771,170.16
Nigeria	Academy Press Plc	Published products	98,610.23
Nigeria	Adeleye, Adeleye & Co (Chart Accts)	Engineering and research services	43,107.52
Nigeria	Adeleye, Adeleye & Co (Chart Accts)	Financial and insurance services	39,877.09
Nigeria	Adeleye, Adeleye & Co (Chart Accts)	Management and admin services	31,954.04
Nigeria	Afribased Project Limited	Building and maintenance services	528,866.38
Nigeria	Airtel Networks Ltd	Engineering and research services	42,578.94
Nigeria	Alh. Ibrahim Gyaran & Sons	Apparel, luggage and personal care	52,268.09
Nigeria	Alh. Ibrahim Gyaran & Sons	Tools and general machinery	234,228.46
Nigeria Nigeria	ALWARITH NIG LTD ANGILI CONSTRUCTION NIGERIA LIMITED	Building and maintenance services Building and maintenance services	33,499.01 162,199.22
Nigeria	AQUA Green Limited	Published products	147,454.56
Nigeria	Bakems Nigeria Ltd	Office equipment	81,718.14
Nigeria	Bakems Nigeria Ltd	Tools and general machinery	102,078.27
Nigeria	BARBEDOS CARS LTD	Motor vehicles and parts	32,226.74
Nigeria	Barmaram Nigeria Limited	Management and admin services	49,024.78
Nigeria	BBC Professionals	Engineering and research services	41,399.89
Nigeria	BBC Professionals	Financial and insurance services	38,622.96
Nigeria	BLACKMATRIX NIGERIA LIMITED	Building and maintenance services	33,339.54
Nigeria	Bollore Africa Logistics Nig Ltd	Management and admin services	111,476.75
Nigeria	Bollore Africa Logistics Nig Ltd	Transportation, storage, mail services	912,411.13
Nigeria	Bollore Africa Logistics Nig Ltd	Travel, food and lodging	110,565.43
Nigeria	Bolton White Hotel	Travel, food and lodging	31,854.32
Nigeria	Ceda Plus Concept Ltd	Published products	61,031.07
Nigeria	CHI Pharmaceuticals Limited	Pharmaceuticals, contraceptives, vaccines	1,129,094.36
Nigeria	Cyberspace Limited Daar Communications Plc	Engineering and research services	40,872.51 90,429.54
Nigeria Nigeria	Damco Logistics Limited	Editorial, design, graphic services Management and admin services	765,373.97
Nigeria	Damco Logistics Limited Damco Logistics Limited	Transportation, storage, mail services	262,122.32
Nigeria	DAN MAIKARFI CONSTRUCTION COMPANY L	Building and maintenance services	186,798.71
Nigeria	De Lawmaco Company	Apparel, luggage and personal care	191,748.93
Nigeria	De Lawmaco Company	Published products	160,016.75
Nigeria	De Lawmaco Company	Structures, construction components	48,067.24
Nigeria	De Lawmaco Company	Tools and general machinery	304,390.60
Nigeria	DISCOVERY CONCEPTS INTERLINKS	Management and admin services	101,190.53
Nigeria	Eaglenet Logistics Services Ltd	Management and admin services	139,173.64
Nigeria	Eaglenet Logistics Services Ltd	Transportation, storage, mail services	67,773.31
Nigeria	Ebony Life TV	Editorial, design, graphic services	36,171.82
Nigeria	Enwereuzo Productions Nig. Ent	Published products	50,933.16
Nigeria	FEDERAL RADIO CORPORATION OF NIGERIA	Editorial, design, graphic services	33,911.08
Nigeria	Gidan Kwara Co. Nig. Ltd Halogen Security Company Ltd	Management and admin services	51,659.77 75,005.50
Nigeria Nigeria	Hammerhead Productions Ltd	Public order and security services Apparel, luggage and personal care	32,805.07
Nigeria	Hammerhead Productions Ltd	Published products	56,546.56
Nigeria	Hanovia Medical Limited	Management and admin services	106,252.98
Nigeria	Intelnet Engineering Limited	Building and maintenance services	65,082.04
Nigeria	JMG Limited	Tools and general machinery	61,964.83
Nigeria	Kay - Graphics Ltd	Published products	43,205.22
Nigeria	Kings Guards Nigeria Limited	Public order and security services	90,443.40
Nigeria	Kings Guards Nigeria Ltd	Management and admin services	37,365.34
Nigeria	LAHEKA NIGERIA LIMITED	Apparel, luggage and personal care	50,888.47
Nigeria	Leadership Newspapers Group Ltd	Editorial, design, graphic services	91,635.27
Nigeria	LG WORLD AND COMPANY LIMITED	Tools and general machinery	89,234.61
Nigeria	Maigaranti General Enterprises	Tools and general machinery	71,895.00
Nigeria	Marveleya Mike Prese Ltd	Building and maintenance services	33,478.19
Nigeria	Marvelous Mike Press Ltd	Musical instruments and arts and crafts	40,287.77
Nigeria Nigeria	Marvelous Mike Press Ltd Marvelous Mike Press Ltd	Office equipment Published products	80,415.67 1,528,718.32
Nigeria Nigeria	MTN Nigeria Communications	Engineering and research services	52,189.08
Nigeria	MUNIR PROJECTS LIMITED	Apparel, luggage and personal care	125,856.01
Nigeria	NASCO FIBRE PRODUCTS LTD	Management and admin services	35,499.21
Nigeria	Nigerian Institute of Social Econom	Management and admin services	42,478.60
Nigeria	OBINNA MINNING	Tools and general machinery	58,507.46
Nigeria	PricewaterhouseCoopers	Financial and insurance services	125,718.45
Nigeria	PricewaterhouseCoopers	Management and admin services	13,164,670.61
Nigeria	PRINTSERVE LIMITED	Published products	91,501.34
Nigeria	Punch Nigeria Limited	Editorial, design, graphic services	68,918.02
Nigeria	PURE ACCESS IT LIMITED	IT and communications equipment	68,479.62
Nigeria	Rockview Hotels Limited	Travel, food and lodging	122,062.77
Nigeria	SADMO ENGINEERING NIGERIA LIMITED	Management and admin services	68,243.26
Nigeria	Santana Security Agency Ltd.	Public order and security services	36,852.00



Location of supplier UNICEF continued	Supplier name	Category description	PO value (USD)
Nigeria	Silverbird Communications Limited	Editorial, design, graphic services	43,044.46
Nigeria	The Guardians Newspapers	Editorial, design, graphic services	81,477.54
Nigeria	Thisday Newspapers Limited	Editorial, design, graphic services	91,387.08
Nigeria	TIMBA OBJECTS TECHNOLOGIES LTD	Management and admin services	203,225.32
Nigeria	TLS Excel Resources Ltd	Published products	768,889.93
Nigeria	Total Nigeria Plc	Fuels and lubricants etc.	73,403.50
Nigeria	Transcorp Hilton	Management and admin services	41,101.23
Nigeria	Ups Nigeria Limited	Management and admin services	89,337.98
Nigeria Nigeria	VODACOM BUSINESS AFRICA NIGERIA LTD Yaliam Press Ltd	Engineering and research services Published products	79,086.44 162,249.42
Norway	FAFO institute of Labour and Social	Engineering and research services	53,600.00
Norway	GC Rieber Compact A/S	Medical equipment	583,702.77
Norway	Half the World Women Knowledge	Engineering and research services	70,092.55
Norway	Laerdal Medical A/S	Medical equipment	96,050.00
Norway	Laerdal Medical A/S	Musical instruments and arts and crafts	364,566.09
Norway	Norwegian People Aid	Management and admin services	342,950.28
Norway	OB Wiik A/S	Tools and general machinery	140,920.00
Norway	University of Oslo	Engineering and research services	539,850.60
Oman	Fahad International Project	Public order and security services	40,461.51
Oman	Security and Safety Services L.L.C	Public order and security services	41,995.01
Pakistan	A.H. Printers	Editorial, design, graphic services	51,062.84
Pakistan	AAN Associates	Engineering and research services	94,940.00
Pakistan	AAN Associates	Management and admin services	185,615.00
Pakistan Pakistan	AGA KHAN University Dept. Agha Jee Printers	Engineering and research services	139,666.00 34,646.36
Pakistan	Agna Jee Printers Agility Logistics Pvt Ltd	Editorial, design, graphic services Transportation, storage, mail services	34,646.36
Pakistan	Akbar & Zikria Pipes (Pvt) Ltd.,	Transportation, storage, mail services Tools and general machinery	31,859.35
Pakistan	Al-Aziz Textile Print	Published products	98,025.34
Pakistan	Al-Imran Traders	Office equipment	144,895.84
Pakistan	AL HAJ FAW MOTORS PVT LTD	Motor vehicles and parts	64,012.97
Pakistan	Apex Consulting Pakistan	Engineering and research services	944,098.07
Pakistan	ASK Development Pvt Ltd	Management and admin services	702,380.63
Pakistan	Ask Facilities Management	Building and maintenance services	75,200.34
Pakistan	Aspire Traders and Contractors Pvt	Tools and general machinery	37,648.02
Pakistan	Avicenna Consulting Pvt Ltd	Management and admin services	59,525.00
Pakistan	Bashir Pipe Industries (Pvt) Ltd.,	Tools and general machinery	38,118.37
Pakistan	Benison Printers	Published products	90,673.74
Pakistan	Bright Business Links	Musical instruments and arts and crafts	141,451.92
Pakistan	Bright Business Links	Tools and general machinery	40,200.00
Pakistan	Bukhari Traders	Office equipment	128,654.88
Pakistan	Buraq Surgical Corp	Medical equipment	335,452.50
Pakistan	Chip Training and Consulting	Management and admin services	28,857,905.00
Pakistan	Colgate Palmolive (Pakistan) Ltd Computer Data Solutions	Tools and general machinery	318,832.58
Pakistan Pakistan	Correcting & Contracting Co	IT and communications equipment Apparel, luggage and personal care	633,951.22 108,270.68
Pakistan	Coral Trading & Contracting Co	Musical instruments and arts and crafts	87,167.57
Pakistan	Diamond Printing Press	Published products	44,275.53
Pakistan	Elink Solutions	Management and admin services	65,934.07
Pakistan	Embassy of France Islamabad	Management and admin services	35,248.22
Pakistan	Empowerment Thru Creative Integrati	Management and admin services	105,914.41
Pakistan	Eycon Pvt Ltd	Engineering and research services	1,960,272.08
Pakistan	Falak International Goods Transport Company	Transportation, storage, mail services	43,684.60
Pakistan	Falcon Surgical Co Pvt Ltd	Medical equipment	129,134.20
Pakistan	Farmers Friend Organization	Building and maintenance services	473,991.34
Pakistan	Foundation for Rural Development	Engineering and research services	112,820.36
Pakistan	Freelance Business International	Medical equipment	129,258.28
Pakistan	Freelance Business International	Musical instruments and arts and crafts	221,271.59
Pakistan	Freelance Business International	Office equipment	55,181.34
Pakistan	General Traders	Office equipment	61,880.08
Pakistan	H Sheikh Noor-Ud-Din & Sons Pvt Ltd	Structures, construction components	122,264.10
Pakistan	H Sheikh Noor-Ud-Din & Sons Pvt Ltd	Tools and general machinery	66,800.00
Pakistan Pakistan	Haris Enterprises Pvt Ltd Health Nutrition Development	Public order and security services Engineering and research services	714,285.72 45,000.00
Pakistan	Health Nutrition Development Helou Tech Janitorial Services (Pvt	Building and maintenance services	31,886.84
Pakistan	HINOPAK MOTORS LIMITED	Motor vehicles and parts	59,147.61
Pakistan	Hma Pumps (Pvt) Ltd.	Building and maintenance services	269,707.57
Pakistan	Human Resources Development Institute HRDI	Management and admin services	183,475.50
Pakistan	Indus Motor Company Ltd.	Motor vehicles and parts	32,192.52
Pakistan	Information Technology University	Management and admin services	99,959.84
Pakistan	Innovative Development Consultants	Management and admin services	70,774.51
Pakistan	Innovative Development Organization	Management and admin services	401,831.80
Pakistan	Insight Solutions	Editorial, design, graphic services	955,265.43
Pakistan	Insight Solutions	Engineering and research services	228,950.38
Pakistan	Instant Print System Pvt Ltd	Published products	76,935.40
Pakistan	Institute of Rural Managment	Management and admin services	578,772.53
Pakistan	Interflow Communications Pvt Ltd	Editorial, design, graphic services	273,373.89
Pakistan	Interflow Communications Pvt Ltd	Management and admin services	277,084.38
Pakistan	International Research Council for Religious Affairs	Engineering and research services	52,388.68
Pakistan	Iqbal Stationery Mart	Musical instruments and arts and crafts	65,833.19
Pakistan	Jaffer Business Systems Pvt Ltd	IT and communications equipment	71,833.75
Pakistan	Jamal PVC Pipe Pvt Ltd	Tools and general machinery	35,560.07
Pakistan	Jers Engineering Consultants	Engineering and research services	272,311.15
Pakistan Pakistan	Kawsar Engineering Pvt Ltd	Tools and general machinery	60,468.34
Pakistan	Khursheed Printers (Pvt) Ltd.	Published products	38,136.28



Location of supplier UNICEF continued	Supplier name	Category description	PO value (USD)
Pakistan	King Faisal Multi Sign Service	Apparel, luggage and personal care	72,398.63
Pakistan	King Faisal Multi Sign Service	Medical equipment	52,469.03
Pakistan	King Faisal Multi Sign Service	Office equipment	96,671.07
Pakistan	King Faisal Multi Sign Service	Published products	31,345.59
Pakistan	Lahore University of Management	Engineering and research services	127,930.93
Pakistan	LAPIS Pakistan PVT LTD	Editorial, design, graphic services	101,515.69
Pakistan	M.A. Polymers,	Tools and general machinery	77,634.41
Pakistan	M/S Printage	Musical instruments and arts and crafts	94,307.51
Pakistan	M3 Technologies Pakistan Pvt. Ltd	Engineering and research services	227,927.21
Pakistan	MA International	Musical instruments and arts and crafts	66,280.42
Pakistan	Makhdooms Printing Press	Published products	60,023.64
Pakistan	MARGALLA TRAVELS	Travel, food and lodging	116,910.15
Pakistan	Maryah Printers	Musical instruments and arts and crafts	34,778.14
Pakistan	Maryah Printers	Published products	116,001.92
Pakistan	Media Mount	Engineering and research services	38,708.59
Pakistan	Mercury Transformations	Editorial, design, graphic services	51,462.80
Pakistan	Micromerger Pvt Ltd	Engineering and research services	1,568,533.57
Pakistan	Midas Communications Pvt Ltd	Editorial, design, graphic services	573,758.83
Pakistan Pakistan	Midas Communications Pvt Ltd Momentum Ventures Pvt Ltd	Engineering and research services	164,592.80
Pakistan	Munir Brothers	Management and admin services IT and communications equipment	41,021.22 73,689.67
Pakistan	National Rural Support Programme	Management and admin services	176,672.04
Pakistan	National Tent House	Apparel, luggage and personal care	64,800.52
Pakistan	National Tent House	Musical instruments and arts and crafts	78,640.08
Pakistan	National Tent House	Structures, construction components	150,544.74
Pakistan	Nauroze Goods Forwarding Agency	Transportation, storage, mail services	118,995.33
Pakistan	New Al-Fareed Stationers & Printers	Musical instruments and arts and crafts	96,214.80
Pakistan	Newtech	Tools and general machinery	100,931.42
Pakistan	Nexlinx Networks Private Limited	Engineering and research services	33,473.26
Pakistan	Nizami Wire Industries Pvt. Ltd.	Musical instruments and arts and crafts	47,462.66
Pakistan	Oxford Policy Management Ltd	Management and admin services	94,936.68
Pakistan	Pak Business International Pvt. Ltd	Tools and general machinery	62,057.75
Pakistan	Panasonic Office Product	Office equipment	41,720.31
Pakistan	Paramount Tarpaulin Industries	Structures, construction components	89,882.75
Pakistan	Paramount Tarpaulin Industries	Tools and general machinery	137,517.88
Pakistan	Pearl Continental Hotel	Travel, food and lodging	81,258.45
Pakistan	Pearl Continental Karachi	Management and admin services	39,608.91
Pakistan	Prime Services	Editorial, design, graphic services	460,643.65
Pakistan	Public Art Press	Published products	40,530.60
Pakistan	Quick Process	Editorial, design, graphic services	254,360.06
Pakistan	Quick Process	Published products	153,309.30
Pakistan	Right to Play	Editorial, design, graphic services	207,718.76
Pakistan	Rural Support Programmes	Management and admin services	399,550.03
Pakistan	Saad Publications	Published products	36,877.39
Pakistan	Saeed-Ud-Din Shah Government Contractor	Building and maintenance services	106,964.14
Pakistan	School of Leadership Foundation	Management and admin services	64,726.00
Pakistan	Shaco Enterprises	Medical equipment	96,701.93
Pakistan	Shani Travels	Travel, food and lodging	189,635.57
Pakistan	Shell Pakistan Limited	Management and admin services	57,958.81
Pakistan	Skyxo Tech	IT and communications equipment	50,120.86
Pakistan	Society for Empowerment	Building and maintenance services	166,093.41
Pakistan	Solar Power Technologies Pvt Ltd	Building and maintenance services	128,222.08
Pakistan	Solar Power Technologies Pvt Ltd	Tools and general machinery	145,038.27
Pakistan	Solar Tech Private Limited	Office equipment	68,233.49
Pakistan	Spectrum Communications	Editorial, design, graphic services	155,013.73
Pakistan	Strengths Innovations	Editorial, design, graphic services	56,061.22
Pakistan	Super Soft Computers	IT and communications equipment	357,717.65
Pakistan	The Brand Partnership	Editorial, design, graphic services	1,353,414.55
Pakistan	The Brand Partnership	Engineering and research services	745,251.79
Pakistan	The Square	Musical instruments and arts and crafts	116,173.79
Pakistan	The Square	Office equipment	60,011.51
Pakistan Pakistan	Thermovision PVT LTD	Building and maintenance services	37,079.57
Pakistan	Time Stationers	Office equipment	35,833.17
Pakistan	Top Star Industries Pvt Ltd	Musical instruments and arts and crafts	30,798.93
Pakistan Pakistan	Tri Tech International	Medical equipment	45,048.13
Pakistan Pakistan	UBC Convertec Pvt Ltd	Editorial, design, graphic services	74,184.60
Pakistan Pakistan	Unique It Solutions	IT and communications equipment	212,023.19 55 207 12
Pakistan	United Printers Weitek Group	Published products Engineering and research services	55,207.12 111,613.44
Pakistan	WFP Pakistan Imprest Account	Transportation, storage, mail services	159,624.47
Pakistan	White Rice Communications	Engineering and research services	50,049.25
Pakistan	Zahra Tents Industries Pvt Ltd	Structures, construction components	149,669.46
Pakistan	Zia Masood Kiani & Co	Editorial, design, graphic services	30,230.68
Pakistan	Zia Masood Kiani & Co Zia Masood Kiani & Co	Engineering and research services	106,520.58
Pakistan	Zia Masood Kiani & Co	Financial and insurance services	385,394.19
Pakistan	Zia Masood Kiani & Co Zia Masood Kiani & Co	Management and admin services	390,676.16
Panama	C and J CORPORATE INVESTMENTS S A	Building and maintenance services	45,600.00
Panama	Compañia Hotelera De Albrook Mall S.A.	Travel, food and lodging	64,260.00
Panama	Disenos E Impresiones Jeico, SA	Musical instruments and arts and crafts	68,000.00
Panama	DISTRIBUIDORA HAMELIN S A	Published products	43,500.00
Panama	Sepprosa	Public order and security services	43,941.84
Papua New Guinea	Foursquare Fresh Water Ministry	Building and maintenance services	78,380.15
Papua New Guinea	G4S Secure Solutions (PNG) Ltd	Travel, food and lodging	44,435.40
Papua New Guinea	Hitron LTD	Engineering and research services	63,392.17
, 34			55,002.11



Location of supplier UNICEF continued	Supplier name	Category description	PO value (USD)
Papua New Guinea	Pricewaterhousecoopers PNG	Management and admin services	142,300.00
Papua New Guinea	Promads Trading Limited	Apparel, luggage and personal care	40,413.89
Paraguay	Brandon S.A.	Editorial, design, graphic services	46,491.02
Paraguay	Marketing Social S.A.	Management and admin services	318,135.70
Paraguay	RUIZ DIAZ SRL	Structures, construction components	154,663.19
Peru	Advantage Consulting Sac	Management and admin services	44,906.66
Peru	Boxer Security S.A.	Public order and security services	30,107.85
Peru	PERSONNEL ADVANTAGE S A C	Management and admin services	131,757.14
Peru	Pontificia Universidad Catolica	Engineering and research services	146,027.20
Philippines	Ace Saatchi and Saatchi Advertising	Travel, food and lodging	39,258.06
Philippines	ACM Graphics	Published products	124,100.04
Philippines	Alliance for Improving Health Outcomes Inc	Engineering and research services	86,876.67
Philippines	Alriz Enterprises	Published products	41,129.36
Philippines	APPCO Direct International	Management and admin services	1,005,547.28
Philippines	Aris Printhaus	Published products	35,117.61
Philippines	Asia Society for Social Improvement & Sustainable	Management and admin services	265,526.82
Philippines	ASIAN INSTITUTE OF MANAGEMENT	Management and admin services	95,731.65
Philippines	Bayview Park Hotel	Travel, food and lodging	229,826.58
Philippines	BCD Pinpoint Direct Marketing Inc	Editorial, design, graphic services	61,384.06
Philippines	CBN Asia Inc	Editorial, design, graphic services	46,158.48
Philippines	CICP Learn Business Management Consult. Co	Management and admin services	34,963.62
Philippines	City Garden Grand Hotel	Travel, food and lodging	65,186.69
Philippines	Davao Luxur Ventures Corporation	Travel, food and lodging	44,835.62
Philippines	De La Salle University Social	Engineering and research services	305,066.51
Philippines	DEMOGRAPHIC RESEARCH AND	Engineering and research services	582,214.25
Philippines Philippines	Dolmar Press Inc	Published products	31,449.24
Philippines Philippines	DRAKE BUSINESS SERVICES ASIA	Management and admin services	101,910.32
Philippines	DRAKE BUSINESS SERVICES ASIA	Transportation, storage, mail services	176,628.16
Philippines Philippines	Ec-Tec Commercial	Published products Tools and general machinery	75,475.43 54 100 85
Philippines	Exal Industries Corporation	Tools and general machinery	54,190.85
Philippines Philippines	Fuld and Company Philippines Inc	Engineering and research services	134,275.38
Philippines Philippines	Goetz Moving & Storage Inc	Transportation, storage, mail services	1,004,438.78
Philippines Philippines	HOTEL DOMINIQUE Isla Lipana & Co	Travel, food and lodging Financial and insurance services	70,457.12 139,244.30
Philippines Philippines	KALUSUGAN NG MAG INA INC	Management and admin services	85,573.53
Philippines	MARCO POLO ORTIGAS MANILA	Travel, food and lodging	53,266.62
Philippines	Nextgen Commercial	Musical instruments and arts and crafts	39,193.58
Philippines	Philippine Postal Corp	Transportation, storage, mail services	40,172.74
Philippines	RedAnts Media	Management and admin services	46,768.84
Philippines	RPJ Development Incorporated	Travel, food and lodging	103,384.13
Philippines	Smart Gard Security Services	Public order and security services	46,088.85
Philippines	St. Francis Square Development Corp	Travel, food and lodging	50,048.10
Philippines	St. Giles Hotel (Manila), Inc.	Travel, food and lodging	67,191.72
Philippines	STRATOS PUBLIC RELATIONS	Editorial, design, graphic services	50,965.15
Philippines	TBWA Santiago Mangada Puno Advertis	Editorial, design, graphic services	82,789.92
Philippines	TG Scientific Equipment Corporation	Medical equipment	78,955.54
Philippines	The Manila Hotel	Travel, food and lodging	43,975.66
Philippines	The Marco Polo Davao	Travel, food and lodging	52,690.98
Philippines	The Pinnacle Hotel And Suites	Travel, food and lodging	33,365.58
Philippines	Transprint Corporation	Published products	135,941.48
Philippines	VJ7 PRINTING	Published products	30,009.30
Philippines	Y2 Rental Management Corp	Travel, food and lodging	44,734.23
Poland	Ecorys Polska Sp z o o	Management and admin services	30,030.30
Poland	Warsaw Pharmaceutical Works Joint Stock	Pharmaceuticals, contraceptives, vaccines	229,341.63
Portugal	DED- Disability, Education & Develo	Management and admin services	71,308.00
Portugal	Norprint Artes Graficas SA	Published products	54,100.94
Qatar	Gulf Professional Clothing	Published products	90,242.00
Republic of Korea	Berna Biotech Korea Corp	Pharmaceuticals, contraceptives, vaccines	54,624,952.50
Republic of Korea	Design Cornerstone Co Ltd	Building and maintenance services	64,256.13
Republic of Korea	EuBiologics Co Ltd	Pharmaceuticals, contraceptives, vaccines	2,006,000.00
Republic of Korea	LG Life Sciences Ltd	Pharmaceuticals, contraceptives, vaccines	15,580,426.40
Republic of Korea	Standard Diagnostics Inc	Laboratory and testing equipment	44,975.00
Republic of Korea	Standard Diagnostics Inc	Medical equipment	8,927,177.50
Republic of Moldova	Centrul de Informare	Management and admin services	32,345.00
Republic of Moldova	Proimagine SRL	Management and admin services	38,596.00
Romania	Alpha Media Print	Published products	43,009.92
Romania	Archidata SRL Milano Sucursala Bucu	Engineering and research services	31,684.82
Romania	Best Travel Solutions SRL	Travel, food and lodging	85,674.52
Romania	Graffiti Bbdo	Editorial, design, graphic services	144,276.08
Romania	Infomed Fluids SRL	Pharmaceuticals, contraceptives, vaccines	1,412,610.12
Romania	INTERNATIONAL CONSULTING	Engineering and research services	73,372.37
Romania Romania	Lugera Makler SRL	Management and admin services	83,144.07
Russian Federation	Nordlogic Software Early Intervention Institute	Engineering and research services Management and admin services	94,860.00 84,300.00
Russian Federation	FSUE of Chumakov IPVE RAMS		16,795,363.20
Russian Federation Russian Federation	Office Group Autonomous	Pharmaceuticals, contraceptives, vaccines Travel, food and lodging	44,879.33
Russian Federation	Public Joint Stock Company	Pharmaceuticals, contraceptives, vaccines	46,909.00
Rwanda	Agespro Security	Management and admin services	79,350.87
Rwanda	Agespro Security Agespro Security	Public order and security services	94,828.84
Rwanda	Caremax Ltd	Building and maintenance services	80,744.19
Rwanda	ERI RWANDA	Musical instruments and arts and crafts	103,104.82
Rwanda	Great Lakes Energy	Structures, construction components	36,652.99
Rwanda	Health Systems Innovationd Ltd	Engineering and research services	37,657.30
Rwanda	Health Systems Innovationd Ltd	Management and admin services	47,700.00
	,		,



Location of supplier UNICEF continued	Supplier name	Category description	PO value (USD)
Rwanda	llogics Systems And Solutions Pvt L	Management and admin services	53,071.03
Rwanda	Imprimerie Printer Set	Published products	196,836.79
Rwanda	LATERITE LTD	Engineering and research services	477,320.00
Rwanda	Partners in Health	Engineering and research services	169,871.00
Rwanda	PIVOT ACCESS LIMITED	Engineering and research services	37,916.92
Rwanda	PricewaterhouseCoopers Rwanda Ltd	Management and admin services	69,447.00
Rwanda	Printex Ltd	Published products	94,437.94
Rwanda	REAL GROUP LIMITED	Engineering and research services	44,188.56
Rwanda	Tigo Rwanda	Engineering and research services	48,716.96
Rwanda	UNIVERSTY OF RWANDA, COLLEGE OF	Engineering and research services	71,622.00
Senegal	AFRICA OUTSOURCING SUARL	Management and admin services	49,595.81
Senegal	CSTT Afrique De L'Ouest	3	125,631.25
Senegal	ERIB SARL	Transportation, storage, mail services Building and maintenance services	130,604.26
ū	Institut Pasteur De Dakar	ŭ .	
Senegal Senegal	Intermed Actions Sarl	Pharmaceuticals, contraceptives, vaccines	3,905,270.50 36,875.51
Ţ.	King Fahd Palace Hotel	Management and admin services	
Senegal	ŭ	Travel, food and lodging	102,464.34
Senegal	La Rochette	Published products	116,448.96
Senegal	LOC-SET SURL	Building and maintenance services	105,089.43
Senegal	MANAGEMENT AND FORMATION	Management and admin services	44,191.00
Senegal	Medical Partner	Medical equipment	65,427.72
Senegal	Neurotech Sa	IT and communications equipment	58,164.57
Senegal	NIAKHAL PMC SA	Building and maintenance services	116,640.79
Senegal	Polykrome	Published products	520,432.02
Senegal	Radisson Blu Hotel	Travel, food and lodging	125,271.54
Senegal	Restaurant La Pointe Des Almadies	Travel, food and lodging	36,714.44
Senegal	Sagam Securite Senegal	Public order and security services	76,784.30
Senegal	SEEE SENEGAL Sa	Building and maintenance services	50,173.01
Senegal	Simpa	Tools and general machinery	42,578.78
Senegal	SKYVISION/CONNECTEO SENEGAL	Engineering and research services	47,205.00
Senegal	TERROU-BI	Travel, food and lodging	58,639.92
Senegal	Total	Fuels and lubricants etc.	37,994.19
Senegal	Transport Sady Sarl	Transportation, storage, mail services	55,511.38
Senegal	UMI3189 Environnement	Engineering and research services	235,501.69
Senegal	Utraplast SARL	Tools and general machinery	83,928.22
Senegal	Vigassistance SA	Public order and security services	45,216.10
Serbia	Forma VS	Apparel, luggage and personal care	92,168.07
Serbia	lpsos Strategic Marketing D.O.O.	Engineering and research services	144,345.14
Serbia	Miross D.O.O. Beograd	Travel, food and lodging	55,131.51
Serbia	Mission Of People Of Good Will	Management and admin services	56,354.50
Serbia	MMS Communications doo	Editorial, design, graphic services	68,006.23
Serbia	Pamucna Galanterija Miljkovic	Apparel, luggage and personal care	58,582.51
Serbia	PRIVREDNO DRUSTVO LOTUS FAMILY DOO	Apparel, luggage and personal care	30,829.55
Serbia	Sport Depot	Apparel, luggage and personal care	159,580.59
Serbia	Stig Doo	Apparel, luggage and personal care	249,200.55
Serbia	SZUR O!PHILIP Danijela Bozic PR	Apparel, luggage and personal care	105,690.90
Serbia	Uni point doo	Building and maintenance services	33,430.02
Seychelles	HR Solutions Ltd	Management and admin services	68,380.00
Seychelles	TLC Trading Ltd.	Motor vehicles and parts	1,538,810.00
Sierra Leone	AFCOM SL Ltd	Engineering and research services	112,000.00
Sierra Leone	Alka Trading Company SL Limited	Engineering and research services	38,413.79
Sierra Leone	Bullom Construction & Gen. Services	Building and maintenance services	47,012.45
Sierra Leone	CAP Construction & Gen. Enterprises	Building and maintenance services	132,193.76
Sierra Leone	Charlies'co Enterprises	Building and maintenance services	36,150.00
Sierra Leone	Covan Construction Services	Building and maintenance services	90,497.31
Sierra Leone	DELS Enterprises	Published products	45,938.76
Sierra Leone	Dreamperfect Solutions	IT and communications equipment	208,575.20
Sierra Leone	E Zone Electronics	Office equipment	38,991.60
Sierra Leone	Emmans Transport & General Services	Transportation, storage, mail services	161,852.92
Sierra Leone	Excellent Government Printing Department	Published products	78,664.52
Sierra Leone	Frederick Bruce & Assocites Eng Jargo Enterprise	Building and maintenance services	48,154.95
Sierra Leone	Gbindi Construction Enterprises	Building and maintenance services	252,168.02
Sierra Leone	Ghassan and Sons Building Materials	Medical equipment	45,985.41
Sierra Leone	Ghassan and Sons Building Materials	Structures, construction components	76,642.34
Sierra Leone	Hariss Construction & Engineering Services	Building and maintenance services	400,206.88
Sierra Leone	Hayat Autotech Auto Center	Management and admin services	198,973.89
Sierra Leone	Index Enterprises	Published products	109,510.88
Sierra Leone	JBS International Construction & Gen. Supplies	Building and maintenance services	276,642.14
Sierra Leone	JGOGS Investment	Management and admin services	34,073.55
Sierra Leone	KaMAZ Construction & Engineering Services Ltd	Building and maintenance services	168,927.72
Sierra Leone	Kan Construction Enterprises	Building and maintenance services	149,474.87
Sierra Leone	Kings Production Sierra Leone Ltd	Management and admin services	111,659.99
Sierra Leone	Landmark Investment Company	Transportation, storage, mail services	64,268.11
Sierra Leone	Light Construction Enterprises	Building and maintenance services	330,240.25
Sierra Leone Sierra Leone	M J & Sons	Ţ.	
		Building and maintenance services	198,264.20
Sierra Leone	Milla Group (SL) Ltd	Tools and general machinery	175,027.75
Sierra Leone	Mount Everest Security Agency	Public order and security services	76,235.32
Sierra Leone	MUSA SHARAFFDEEN AND SONS	Musical instruments and arts and crafts	90,802.91
Sierra Leone	NABS Tech	Published products	159,700.55
Sierra Leone	National Petroleum (SL) Ltd	Fuels and lubricants etc.	58,453.60
Sierra Leone	New Platinum Enterprises	Building and maintenance services	59,856.92
Sierra Leone	Pita Moray Enterprises	Building and maintenance services	293,734.60
Sierra Leone	Print Point Ltd	Published products	100,624.33
Sierra Leone	Robert Claire Trading Company	Transportation, storage, mail services	116,021.72
Sierra Leone	Sab Technologies	Engineering and research services	60,327.26



Location of supplier UNICEF continued	Supplier name	Category description	PO value (USD)
Sierra Leone	Salfaida Construction & Trading Enterprise	Building and maintenance services	97,695.00
Sierra Leone	Sea & Land Services Ltd		
		Transportation, storage, mail services	543,938.69
Sierra Leone	Sulaimatu Enterprises	Published products	35,652.18
Sierra Leone	Sylis Design	Published products	32,627.73
Sierra Leone	Ultimate Insight System Company Ltd	Building and maintenance services	165,635.58
Sierra Leone	Waindu Enterprises Ltd	Building and maintenance services	760,812.72
Sierra Leone	Wings Logistics Ltd	Tools and general machinery	120,000.00
Singapore	Avnet Asia Pte Ltd	IT and communications equipment	47,667.00
9 ,			6,471,864.36
Singapore	BE Vaccines Pte Ltd	Pharmaceuticals, contraceptives, vaccines	
Singapore	Daiei Papers S Pte Ltd	Published products	43,394.40
Singapore	Egentic Asia Pacific Pte Ltd	Management and admin services	37,259.68
Singapore	Fleischhacker LLP	Apparel, luggage and personal care	32,600.00
Singapore	Redington Distribution Pte Ltd	IT and communications equipment	113,870.00
Singapore	Strides Pharma Global Pte Ltd	Pharmaceuticals, contraceptives, vaccines	479,969.70
Singapore	Toyota Tsusho Asia Pacific Pte Ltd	Motor vehicles and parts	306,371.54
Slovakia	•	·	·
	PKP Bardejov SRO	Medical equipment	687,683.41
Slovenia	Legal-Informational Centre for NGOs	Engineering and research services	68,877.00
Slovenia	Slovenska Filantropija	Management and admin services	341,905.30
Somalia	Alnoor Almustaqeem General Trading Co	Building and maintenance services	151,236.11
Somalia	Alnoor Almustageem General Trading Co	Transportation, storage, mail services	82,255.00
Somalia	AW-MAXAMED CONSTRUCTION COM.	Building and maintenance services	123,908.64
Somalia	BUNYAAN CONSTRUCTION/LOG COMPANY	Building and maintenance services	118,375.00
		•	
Somalia	CAL-BARI CONSTRUCTION COMPANY	Building and maintenance services	96,903.04
Somalia	Centre for Consultancy Research & Development Enterpri		395,195.40
Somalia	Daytam Research Consulting Limited	Management and admin services	33,135.00
Somalia	Descon Engineers & Architects	Building and maintenance services	339,975.00
Somalia	Descon Engineers & Architects	Editorial, design, graphic services	116,033.00
Somalia	Eagle Advertisement & Media Agency	Editorial, design, graphic services	600,175.00
Somalia	FATXI CONSTRUCTION COMPANY	Building and maintenance services	133,065.00
		-	
Somalia	Forcier Consulting	Engineering and research services	310,844.65
Somalia	HIMILO RELIEF AND DEVELOPMENT	Building and maintenance services	73,563.93
Somalia	Hodan Construction Company	Building and maintenance services	218,625.38
Somalia	Hone of Africa Organization for	Transportation, storage, mail services	177,834.10
Somalia	International Maritime Shipping Services	Transportation, storage, mail services	317,987.32
Somalia	Meecaad General Trading Co	Office equipment	33,812.00
	-		
Somalia	North Eastern Transporters Co.	Transportation, storage, mail services	274,505.55
Somalia	Physical Risk Solutions	Public order and security services	33,720.00
Somalia	PricewaterhouseCoopers Ltd	Management and admin services	700,695.06
Somalia	Rainbow Security Company	Public order and security services	144,672.00
Somalia	Reality Media Ltd	Editorial, design, graphic services	59,746.00
Somalia	Saaid Contruction Company	Building and maintenance services	123,903.00
Somalia	Shamsa Yassin Nasra Weheliye	Transportation, storage, mail services	65,620.00
Somalia	Shaqodoon Organization	Engineering and research services	85,937.43
Somalia	SOMALI RISK MANAGEMENT LLC	Public order and security services	31,261.50
Somalia	Somkan Trading Co Ltd	Transportation, storage, mail services	603,913.05
Somalia	Somtel International	Engineering and research services	30,725.00
Somalia	WARDI Relief and Development Initia	Building and maintenance services	214,969.35
	•	-	
Somalia	WEHELIYE GENERAL TRADING COMPANY	Building and maintenance services	64,099.04
Somalia	WEHELIYE GENERAL TRADING COMPANY	Transportation, storage, mail services	223,294.00
South Africa	9Needs Pty Ltd	Management and admin services	98,692.93
South Africa	Accelerate Performance Cc	Management and admin services	118,429.12
South Africa	Acmeret Solutions	Management and admin services	38,193.60
South Africa	Beyond Wireless Technology Pty Ltd	Medical equipment	449,859.90
	,		
South Africa	BURGERS PARK HOTEL	Travel, food and lodging	47,297.23
South Africa	Business Print Centre	Apparel, luggage and personal care	31,996.23
South Africa	Business Print Centre	Published products	32,934.76
South Africa	Centre for Justice and Crime Preven	Engineering and research services	262,757.40
South Africa	CHILDRENS RADIO FOUNDATION	Editorial, design, graphic services	64,868.00
South Africa	Control Chemicals Pty Ltd	Laboratory and testing equipment	1,207,688.97
	•		
South Africa	Control Chemicals Pty Ltd	Tools and general machinery	142,040.69
South Africa	Cornerstone Economic Research	Engineering and research services	90,065.80
South Africa	Cornerstone Economic Research	Management and admin services	56,820.00
South Africa	CTP PRINTERS	Published products	645,505.72
South Africa	Diva Nutritional Products Pty Ltd	Medical equipment	11,147,546.72
South Africa	DSM Nutritional Products South Africa Pty Ltd	Medical equipment	4,880,411.22
	•		
South Africa	Economic Policy Research Institute	Engineering and research services	1,828,033.00
South Africa	Economic Policy Research Institute	Management and admin services	313,406.41
South Africa	Foundation for Professional Development	Management and admin services	296,915.04
South Africa	Free To Grow South Africa (Pty) Ltd	Travel, food and lodging	38,058.00
South Africa	Fundraising That Works (Pty) Ltd	Management and admin services	352,036.12
South Africa	, ,,	-	
	GC Rieber Compact South Africa	Medical equipment	3,169,136.00
South Africa	Gordon Institute of Business Science	Management and admin services	43,000.00
South Africa	Human Sciences Research Council	Engineering and research services	63,297.75
South Africa	Institute for Child Witness Research and Training	Engineering and research services	66,124.91
South Africa	International SOS Assistance Pty	Transportation, storage, mail services	74,365.42
South Africa	Khulisa Management Services	Engineering and research services	296,848.23
	•	<u> </u>	
South Africa	Lasec Export Pty Ltd	Laboratory and testing equipment	102,142.85
South Africa	Life Hotels Airport - Johannesburg	Travel, food and lodging	37,334.56
South Africa	mHealth and Ehealth Expert Learning	Engineering and research services	159,726.78
South Africa	MOTHERS TO MOTHERS	Management and admin services	592,244.00
South Africa	Moxy Communications	Editorial, design, graphic services	30,966.90
South Africa	Out of Motion Films	Editorial, design, graphic services	47,466.79
South Africa	Praekelt Foundation		
		Engineering and research services	72,600.00
South Africa	Praekelt Foundation	Management and admin services	33,672.00



Location of supplier UNICEF continued	Supplier name	Category description	PO value (USD)
South Africa	Reboni Furniture Group	Office equipment	83,793.42
South Africa	Rooftop Video Productions CC		98,164.00
South Africa	Saubatech Pty Ltd	Editorial, design, graphic services Medical equipment	383,556.64
South Africa	SLINGSHOT MEDIA		36,616.93
South Africa		Editorial, design, graphic services	75,921.00
	Southern Hemisphere	Engineering and research services	
South Africa	Spatial Intelligence Pty Ltd	Engineering and research services	1,442,125.64
South Africa	Systems Africa cc	Office equipment	45,748.40
South Africa	The Ranger Production	Motor vehicles and parts	57,844.45
South Africa	TLC Engineering Solutions	IT and communications equipment	87,711.46
South Africa	TURNCARD TRADING 111 (PTY) LTD	Apparel, luggage and personal care	35,513.29
South Africa	Universit of Stellenbosch-Foreigh	Engineering and research services	33,610.41
South Africa	VP Health Systems (Pty) Ltd	Engineering and research services	68,972.16
South Africa	Wefco Marketing Cc	Motor vehicles and parts	43,977.60
South Africa	Wings Corporate Travel Pty Ltd	Travel, food and lodging	46,220.82
South Sudan	Action Africa Help International	Management and admin services	1,019,697.60
South Sudan	AES Engeenering Company Ltd	Building and maintenance services	610,768.43
South Sudan	Afri General Trading	Office equipment	74,000.00
South Sudan	Afri Ventures Ltd	Published products	63,960.00
South Sudan	Aron International Hotel	Travel, food and lodging	125,713.22
South Sudan	Blue Flag General Trading	Tools and general machinery	33,492.00
South Sudan	Canaction Enterprise Ltd	Building and maintenance services	335,390.00
South Sudan	Canaction Enterprise Ltd	Management and admin services	46,200.00
South Sudan	Canaction Enterprise Ltd	Office equipment	206,050.10
South Sudan	Canaction Enterprise Ltd	Tools and general machinery	299,100.00
South Sudan	Creative Enterprice Ltd	Building and maintenance services	92,152.00
South Sudan	Dalbit International Ltd	Fuels and lubricants etc.	332,366.60
South Sudan	Davis & Shirtliff Ltd	Tools and general machinery	33,870.00
South Sudan	DIESEL GENERATORS COMPANY LTD	,	44,000.00
		Tools and general machinery	
South Sudan	Dishnet Africa Limited	Engineering and research services	53,867.00
South Sudan	East Africa Aquatech Drilling Ltd	Building and maintenance services	511,000.00
South Sudan	Equatorian Agencies Company Ltd	Building and maintenance services	75,356.78
South Sudan	Ezentus Co Ltd	Motor vehicles and parts	95,229.48
South Sudan	Ezentus Co Ltd	Structures, construction components	43,000.00
South Sudan	Ezentus Co Ltd	Tools and general machinery	567,039.52
South Sudan	Faruza General Trading Co	Management and admin services	780,000.00
South Sudan	Fisehaye Efrem Construction & Trading	Building and maintenance services	163,091.30
South Sudan	Fisehaye Efrem Construction & Trading	Public order and security services	37,922.58
South Sudan	Freight In Time South Sudan Ltd	Transportation, storage, mail services	104,471.50
South Sudan	Ganesh Printer Company Limited	Musical instruments and arts and crafts	45,150.00
South Sudan	Ganesh Printer Company Limited	Published products	2,517,955.16
South Sudan	Gasco Ltd	Building and maintenance services	148,452.23
South Sudan	Global Link Auto Company Limited	Motor vehicles and parts	300,000.00
	i i		
South Sudan	Go Solar Systems Ltd	Structures, construction components Apparel, luggage and personal care	44,373.00
South Sudan	Gt Trading & Investment Co. Ltd	11 7 00 0 1	43,337.50
South Sudan	Gt Trading & Investment Co. Ltd	Musical instruments and arts and crafts	636,568.00
South Sudan	JAGAN DRILLING SS CO.LTD	Building and maintenance services	274,720.00
South Sudan	Jambo Construction & Trading Ltd	Building and maintenance services	814,901.25
South Sudan	JIT Beverages Co	Office equipment	63,888.33
South Sudan	Juba Catering Services Ltd	Building and maintenance services	217,792.80
South Sudan	Juba Catering Services Ltd	Management and admin services	212,800.00
South Sudan	Juba Catering Services Ltd	Travel, food and lodging	519,450.93
South Sudan	Juba Regency Hotel	Travel, food and lodging	34,040.77
South Sudan	Juba Supplies & Maintenance Ltd	Building and maintenance services	617,381.00
South Sudan	Juba Supplies & Maintenance Ltd	IT and communications equipment	34,657.00
South Sudan	Juba Supplies & Maintenance Ltd	Public order and security services	60,500.00
South Sudan	KaGBa Technologies Co Ltd	Engineering and research services	35,154.00
South Sudan	Lalibela Construction & Logistics Co Ltd	Building and maintenance services	1,668,677.00
South Sudan	LOGISTICS LINK LIMITED	Transportation, storage, mail services	97,473.93
South Sudan	MARK CONTRACTOR COMPANY LIMITED	Building and maintenance services	475,688.33
South Sudan	MARTINO FOR ENGINEERING CONTRACTING	Building and maintenance services	513,819.20
South Sudan	MBF Construction Co Ltd	Building and maintenance services	1,164,166.50
South Sudan	MTN South Sudan	Engineering and research services	55,390.00
South Sudan	Nile Fortune Hotel Co Ltd	Travel, food and lodging	45,174.35
South Sudan	Nile Furniture & Office Supplies	Office equipment	481,750.82
South Sudan	Northeast Mechatronic Equipment (Ss) Co Ltd	Tools and general machinery	30,700.00
South Sudan	Omaski Sai Infra Co Ltd	Building and maintenance services	141,250.00
South Sudan	Omaski Sai Infra Co Ltd	Tools and general machinery	168,803.00
South Sudan	Pan-China Construction Group (Juba)	Building and maintenance services	561,338.91
South Sudan	Pharos Architects	Building and maintenance services	51,438.00
South Sudan	POWERMET CO.LTD	Tools and general machinery	67,970.00
South Sudan	Professional Consultants	Building and maintenance services	279,000.00
South Sudan	Quality Hotel	Travel, food and lodging	39,433.58
South Sudan	Rak Media Group	Published products	57,775.75
South Sudan	Rasil Fze	Management and admin services	36,000.00
South Sudan	Redco Co Ltd	Building and maintenance services	976,577.44
South Sudan	Reliance(S) Solution Limited	Office equipment	237,400.00
South Sudan	Reliance(S) Solution Limited	Public order and security services	140,453.00
South Sudan	Royal Park Investments Ltd	Building and maintenance services	133,388.00
	•	-	
South Sudan	South Sudan Atkind Ltd	Building and maintenance services	144,531.21
South Sudan	Sun Shine TE. Company Ltd	Building and maintenance services	499,782.86
South Sudan	Superior Enterprises	Building and maintenance services	610,499.65
South Sudan	SURYA INTERNATIONAL LTD	Building and maintenance services	524,638.80
South Sudan	Techno Relief Sudan Limited	Tools and general machinery	55,960.41
South Sudan	The Great Ruaha Drilling (Ss) Ltd	Building and maintenance services	280,286.95



Location of supplier UNICEF continued	Supplier name	Category description	PO value (USD)
South Sudan	Tianyuan Construction Group	Building and maintenance services	1,513,930.02
South Sudan	Tinnapa Construction and Food Suppl	Building and maintenance services	557,656.97
South Sudan	Transition International	Management and admin services	78,699.00
South Sudan	Trojan Enterprises (SS) Ltd	Building and maintenance services	91,702.00
South Sudan	Trojan Enterprises (SS) Ltd	Fuels and lubricants etc.	222,247.06
South Sudan	Trojan Enterprises (SS) Ltd	Transportation, storage, mail services	2,665,277.81
South Sudan	Universal Hydro Engineers&Contracto	Building and maintenance services	683,591.46
South Sudan	Universal Printers Co Ltd	Medical equipment	61,223.70
South Sudan	Universal Printers Co Ltd	Published products	449,190.36
South Sudan	UNMISS	Fuels and lubricants etc.	249,006.13
South Sudan	VICOMEX ENGINEERING CO.LTD	Public order and security services	62,858.00
South Sudan	Warehousing & Logistics Company Ltd	Transportation, storage, mail services	490,560.83
South Sudan	Warrior Security Services	Public order and security services	1,624,658.69
South Sudan	World Food Programme	Management and admin services	87,388.13
South Sudan	Yabsera Company Ltd	Building and maintenance services	139,050.00
South Sudan	Zahra Bookshop	Musical instruments and arts and crafts	39,417.47
South Sudan	Zeregaber General Trading Ltd	Published products	79,269.96
South Sudan	Zeregaber General Trading Ltd	Tools and general machinery	378,182.50
Spain	Barna Import Medica SA	Medical equipment	837,396.44
Spain	Barna Import Medica SA	Tools and general machinery	50,927.19
Spain	ByFacility SL Domestic Data Streame	Engineering and research services	47,475.00
Spain	Cartay Productos De Acogida SL	Apparel, luggage and personal care	1,002,115.82
Spain	DARYL UPSALL CONSULTING INT'L SL	Management and admin services	105,763.90
Spain	DevStat – Servicios de Consultoria Estadistica S.L.	Engineering and research services	42,557.21
Spain	Fresno Servicios Sociales	Engineering and research services	55,270.00
Spain	Fresno Servicios Sociales SL	Engineering and research services	36,830.00
Spain	Gesaworld SA	Management and admin services	144,255.00
Spain	Hotel Melia Villaitana	Travel, food and lodging	42,977.76
Spain	Jomipsa	Apparel, luggage and personal care	1,198,379.32
Spain	Jomipsa	Musical instruments and arts and crafts	65,276.19
Spain	Jomipsa	Tools and general machinery	277,190.84
Spain	Laboratorio Aldo-Union SA	Pharmaceuticals, contraceptives, vaccines	467,551.26
Spain	Laboratorio Reig Jofre SA	Pharmaceuticals, contraceptives, vaccines	134,970.03
Spain	MDR Meeting Services, S.L.U	Management and admin services	30,952.65
	NEXAR GLOBAL	•	
Spain Sri Lanka		Management and admin services	43,950.00
	Access International (Pvt) Ltd	Tools and general machinery	65,643.13
Sri Lanka	Cinnamon Lakeside Colombo	Travel, food and lodging	42,737.64
Sri Lanka	GENERAL SALES CO PRIVATE LTD	Tools and general machinery	197,562.20
Sri Lanka	Hilton Colombo	Travel, food and lodging	63,854.17
Sri Lanka	KPMG	Management and admin services	33,412.48
Sri Lanka	Lanka Ashok Leyland PLC	Motor vehicles and parts	38,517.09
Sri Lanka	Sign Tech Advertising Services	Published products	56,792.68
Sri Lanka	Singer (Sri Lanka) Plc	Laboratory and testing equipment	267,583.74
Sri Lanka	V S Information Systems Pvt Ltd	IT and communications equipment	162,963.46
Sudan	Abdulelmoneim Salih for Engineering	Building and maintenance services	201,502.60
Sudan	Ahmed Salih for Culture and Industry Inputs	Musical instruments and arts and crafts	325,984.00
Sudan	Al Canar Development Co. Ltd.	Musical instruments and arts and crafts	555,261.34
Sudan	All Hadaf Services Co	Public order and security services	136,509.60
Sudan	Albatrik Trading & Services Co.	Tools and general machinery	38,896.00
Sudan	Alkamin Enigeering Company	IT and communications equipment	46,535.00
Sudan	Alsaid Habib Alla for Drilling	Building and maintenance services	216,000.00
Sudan	Alteni Company	Building and maintenance services	264,208.59
Sudan	Alwaha for Supplies Company Ltd	Musical instruments and arts and crafts	50,600.00
Sudan	Azoom Plastic Factory	Tools and general machinery	30,870.00
Sudan	Bakawi Investment and Petroleum	Building and maintenance services	154,709.04
Sudan	Canar Telecommunication Co. Ltd.	Engineering and research services	44,205.13
Sudan	Darhamra for Egineering and	Building and maintenance services	273,000.00
Sudan	El Seref Tourism and Hotels Co.	Travel, food and lodging	45,594.00
Sudan	El Tigani Omer El Karib	Management and admin services	88,000.00
Sudan	Elmudkhal for Contracting and	Building and maintenance services	139,575.98
Sudan	Eva Ferdinand Mabu	Management and admin services	52,000.00
Sudan	Ezzadin Ibrahim Ahmed Enterprise	Building and maintenance services	30,900.53
Sudan	Faith Organics Import & Export	Musical instruments and arts and crafts	307,000.00
Sudan	Forcier Consulting Llc	Engineering and research services	148,522.81
Sudan	Gabbani Computer Co	IT and communications equipment	30,871.00
Sudan	Gabbani Computer Co	Office equipment	47,066.00
Sudan	HACCP Company for Chemicals and Equipment	Tools and general machinery	30,120.00
Sudan	Hiba External and Internal	Management and admin services	36,421.86
Sudan	Hurria Printing Press	Musical instruments and arts and crafts	109,943.60
Sudan	Hurria Printing Press	Published products	78,405.76
Sudan	Infinity Trading	Published products	32,560.00
Sudan	Isnad Engineering Co. Ltd.	Musical instruments and arts and crafts	52,542.24
Sudan	Jeed for Investment Company LTD.	Tools and general machinery	117,384.00
Sudan	John Anwar	Musical instruments and arts and crafts	33,340.67
Sudan	LAMBDA ENGINEERING	Building and maintenance services	841,249.50
Sudan	Megatrade Company Ltd	Building and maintenance services	1,024,116.25
Sudan	Moawia Elberier Chemical Companies	Tools and general machinery	93,825.20
Sudan	New Life Printing Press	Published products	708,997.58
Sudan	NewTech Consulting Group	Building and maintenance services	92,686.87
Sudan	Omaski Sai Infra Co Ltd	Tools and general machinery	82,300.00
Sudan	Rawaa for Printing and Packing	Published products	59,500.77
Sudan	Samil Industrial Co	Medical equipment	3,868,705.60
Sudan	Samil Industrial Co	Transportation, storage, mail services	218,713.04
Sudan	Sudan Shipping Line Co. Ltd.	Transportation, storage, mail services	458,796.80
	•	. ,	,



Location of supplier UNICEF continued	Supplier name	Category description	PO value (USD)
Sudan	Sudanese Telecommunication Company	Engineering and research services	113,654.43
Sudan	Switch Engineering & Trading Co	Office equipment	125,412.00
Sudan	Tagran for Engineering and	Building and maintenance services	63,500.00
Sudan	Techno Emergency Co Ltd	Apparel, luggage and personal care	150,227.25
Sudan	Techno Emergency Co Ltd	Structures, construction components	286,447.00
Sudan	Techno Emergency Co Ltd	Tools and general machinery	70,842.00
Sudan	Techno for Engineering and Trading	Building and maintenance services	219,500.00
Sudan	Technology of Submersible Pumps	Tools and general machinery	99,243.00
Sudan	Tomak Engineering Co Ltd	Building and maintenance services	93,343.60
Sudan	Top Care for Cleaning	Building and maintenance services	68,525.55
Sudan	United Integrated Solutions	Musical instruments and arts and crafts	62,354.07
Sudan	Wadi El Jundi Company Ltd.	Management and admin services	47,565.01
Sudan	WFP Emergency Operations in Sudan C	Transportation, storage, mail services	122,343.68
Swaziland	Ram Realty	Management and admin services	91,098.97
Swaziland	Swazi Mtn Limited	Engineering and research services	40,015.33
Sweden	BIAB International AB	Musical instruments and arts and crafts	2,165,167.01
Sweden	BIAB International AB	Published products	664,232.16
Sweden	Bording Halmstad AB	Musical instruments and arts and crafts	35,147.40
Sweden	Hemocue AB	Medical equipment	1,085,621.52
Sweden	LCS Promotion International AB	Tools and general machinery	58,550.98
Sweden	Malmo University	Engineering and research services	376,949.00
Sweden	Malmo University	Management and admin services	151,143.00
Sweden	NIRAS Sweden AB	Management and admin services	273,135.99
Sweden	Sibir International AB	Medical equipment	68,894.30
Sweden	Smurfit Kappa Lagamill AB	Medical equipment	1,216,584.00
Sweden	Stockholm International Water Institute	Travel, food and lodging	43,063.61
Sweden	Victoria Scandinavian Soap AB	Tools and general machinery	204,473.32
Sweden	Volvo Car Corporation	Motor vehicles and parts	43,599.79
Sweden	XMOMS Foretagsprofilering AB	Apparel, luggage and personal care	205,484.96
Switzerland	Alcyon Risk Advisors SA	Management and admin services	203,420.53
Switzerland	Arp Suisse Sa	IT and communications equipment	105,659.65
Switzerland	BASF Agro B.V., Arnhem (NL)	Medical equipment	1,544,529.00
Switzerland	Berlinger & Co AG	Management and admin services	58,000.00
Switzerland	Berlinger & Co AG	Medical equipment	1,089,860.05
Switzerland	BRAINJUICER SARL	Engineering and research services	71,064.90
Switzerland	CROSS SYSTEMS SA Crowne Plaza Geneva	Engineering and research services	34,350.20
Switzerland Switzerland	Darest Informatic SA	Travel, food and lodging	45,303.05 88,956.82
Switzerland	DE WILD CONSULTING GmbH	IT and communications equipment Management and admin services	53,522.00
Switzerland	DSM Nutritional Products Europe Ltd	Medical equipment	7,535,097.41
Switzerland	ENTECH	Engineering and research services	151,728.01
Switzerland	GAIN	Medical equipment	258,000.00
Switzerland	GroundWork LLC	Engineering and research services	255,513.00
Switzerland	Hochdorf Swiss Nutrition Ltd	Medical equipment	946,743.60
Switzerland	Hoffmann-La Roche Ltd.	Pharmaceuticals, contraceptives, vaccines	33,160.64
Switzerland	Hotel Chavannes-de-Bogis	Travel, food and lodging	67,723.36
Switzerland	Hotel Warwick	Travel, food and lodging	39,087.40
Switzerland	lkea	Office equipment	33,037.90
Switzerland	Impact Initiative	Engineering and research services	466,884.00
Switzerland	IMPACT Initiatives	Engineering and research services	315,000.00
Switzerland	INTERNATIONAL SOCIAL SERVICE	Engineering and research services	30,475.00
Switzerland	IPSOS SUISSE SA	Engineering and research services	77,924.73
Switzerland	Jetivia SA	Transportation, storage, mail services	56,008.15
Switzerland	KPMG AG	Management and admin services	407,502.95
Switzerland	Lake Geneva Hotel	Travel, food and lodging	56,390.90
Switzerland	Medela AG	Medical equipment	2,115,496.80
Switzerland	MULTISEARCH AG	Engineering and research services	61,308.33
Switzerland	Novartis Pharma Services AG	Pharmaceuticals, contraceptives, vaccines	6,667,059.90
Switzerland	Open Systems AG	Engineering and research services	4,126,563.65
Switzerland	Romande Energie Commerce SA	Building and maintenance services	116,303.22
Switzerland	Safe Host Sa	Engineering and research services	77,279.02
Switzerland	SCHWAB AG	Building and maintenance services	123,984.66
Switzerland	Sharp Electronics Schweiz AG	Management and admin services	41,998.79
Switzerland	Sogeti Suisse SA	Engineering and research services	121,867.61
Switzerland	Sogeti Suisse SA	Management and admin services	37,208.12
Switzerland	Sunrise Communications AG	IT and communications equipment	60,336.83
Switzerland	Sustainable Outreach	Management and admin services	39,160.00
Switzerland	SWISS TPH	Engineering and research services	55,150.00
Switzerland	Swiss Tropical and Public Health	Engineering and research services	135,057.00
Switzerland	Swisscom (Suisse) SA	Engineering and research services	137,587.49
Switzerland	The Global Foresight Group	Engineering and research services	38,280.00
Switzerland	TOPNET SA (Ge)	Building and maintenance services	168,183.12
Switzerland	Vestergaard Frandsen Group SA	Medical equipment	17,222,818.10
Switzerland	Wincasa	Management and admin services	2,240,103.93
Syrian Arab Republic	Abdo Abdulraouf & Sons Co	Office equipment	278,742.60
Syrian Arab Republic	ADONEES ADANA TALEB	Management and admin services	62,000.00
Syrian Arab Republic	Ahead & Food Soffor Trading Co.	Apparel, luggage and personal care	33,900.00
Syrian Arab Republic	Ahmad & Fadi Saffaf Trading Co	Tools and general machinery	46,550.00
Syrian Arab Republic	AJ Birr Assoc Char, and Soc Ser, Org. in Kamishly	Management and admin services	132,000.00
Syrian Arab Republic	Al-Birr Assoc. Char. and Soc. Ser. Org. in Kamishly	Apparel, luggage and personal care	250,030.00
Syrian Arab Republic Syrian Arab Republic	Al-Dabbousi Trading & Contracting Al-mounakkel Monkel Mohamad-Bassem Mahmoud	Tools and general machinery IT and communications equipment	132,000.00 108,600.00
Syrian Arab Republic	Al-mounakkel Monkel Mohamad-Bassem Mahmoud	Musical instruments and arts and crafts	148,401.70
Syrian Arab Republic	Al-mounakkel Monkel Mohamad-Bassem Mahmoud	Published products	206,625.00
Cyari / irab / topublic	/ II modridittor Monto Monamad-Dasselli Manifillud	. abiliotica products	200,020.00



Location of supplier UNICEF continued	Supplier name	Category description	PO value (USD)
Syrian Arab Republic	Al-mounakkel Monkel Mohamad-Bassem Mahmoud	Structures, construction components	284,658.00
Syrian Arab Republic	Al-Naal Limited Liability Company	Apparel, luggage and personal care	2,049,096.40
Syrian Arab Republic	Al-Naal Limited Liability Company	IT and communications equipment	328,200.00
Syrian Arab Republic	Al-Naal Limited Liability Company	Management and admin services	273,000.00
Syrian Arab Republic	Al-Naal Limited Liability Company	Musical instruments and arts and crafts	2,373,856.82
Syrian Arab Republic	Al Nour Co	Building and maintenance services	424,990.24
Syrian Arab Republic	Al Wafaa sewing workshop	Apparel, luggage and personal care	79,809.60
Syrian Arab Republic	AlNada Charity	Apparel, luggage and personal care	30,058.00
Syrian Arab Republic	AlNajah for industrial&trading srv	Tools and general machinery	34,948.45
Syrian Arab Republic	Alraed for Office Equipment	Office equipment	36,574.04
Syrian Arab Republic	Andalusia for Trading Company	Transportation, storage, mail services	109,599.99
Syrian Arab Republic	Armitage Hotel	Travel, food and lodging	30,323.05
Syrian Arab Republic	Awtar Group	Editorial, design, graphic services	227,306.00
Syrian Arab Republic	Baalbaki for Industry and Trade LLC	Musical instruments and arts and crafts	5,129,949.21
Syrian Arab Republic	Center of international Trade	Medical equipment	2,074,351.00
Syrian Arab Republic	Cham Company For Hotels Administrat Touristic Facilities	9 9	40,426.93
Syrian Arab Republic	Diya AL Deen Samir AL Kayyal	Published products	1,380,470.40
Syrian Arab Republic	FAKT L.L.C.	Medical equipment	76,180.00
Syrian Arab Republic	Four Seasons Hotel Damascus	Travel, food and lodging	35,491.77
Syrian Arab Republic	Future Technologies Co Ltd	Building and maintenance services	55,125.00
Syrian Arab Republic	Future Technologies Co Ltd	Engineering and research services	366,552.46
Syrian Arab Republic	Future Technologies Co Ltd	IT and communications equipment	204,346.00
Syrian Arab Republic	Future Technology	Musical instruments and arts and crafts	530,000.00
Syrian Arab Republic	George & Samer Ghossen Trading Co.	Medical equipment	165,600.00
Syrian Arab Republic	Global Surveys LLC	Transportation, storage, mail services	1,450,316.87
Syrian Arab Republic	Go Green Syria	Apparel, luggage and personal care	430,767.96
Syrian Arab Republic	Go Green Syria	Transportation, storage, mail services	576,770.09
Syrian Arab Republic	Jairoudieh Engineering LLC	Building and maintenance services	606,050.00
Syrian Arab Republic	Khaldoun Awad & Partner Company Khaldoun Awad & Partner Company	Building and maintenance services	39,600.00
Syrian Arab Republic	Khaldoun Awad & Partner Company Khaled Zeeb Al Jammal	Tools and general machinery	2,546,400.00
Syrian Arab Republic Syrian Arab Republic		Building and maintenance services	963,119.00
	Khamis and Al-Lail-Sedanah Trading	Medical equipment	1,632,000.00
Syrian Arab Republic Syrian Arab Republic	Land Transport International Maher Mazhar Kahwaji	Transportation, storage, mail services Apparel, luggage and personal care	720,100.89 46,628.10
Syrian Arab Republic	Maher Mazhar Kahwaji	Musical instruments and arts and crafts	3,653,325.00
Syrian Arab Republic	Majed & Mohamed Al-Zayed Co	Apparel, luggage and personal care	9,248,496.27
Syrian Arab Republic	Majed & Mohamed Al-Zayed Co	Management and admin services	328,001.12
Syrian Arab Republic	Majed & Mohamed Al-Zayed Co	Musical instruments and arts and crafts	5,093,520.00
Syrian Arab Republic	Majed & Mohamed Al-Zayed Co	Published products	43,845.00
Syrian Arab Republic	Majed & Mohamed Al-Zayed Co	Structures, construction components	1,052,182.50
Syrian Arab Republic	Majed and Mohamed Al Zayed Company	Management and admin services	37,000.00
Syrian Arab Republic	Masri And Dahla Exp Imp company	Management and admin services	37,000.00
Syrian Arab Republic	Memac Ogilvy Droubi Company Limited	Editorial, design, graphic services	195,461.32
Syrian Arab Republic	Memac Ogilvy Droubi Company Limited	Management and admin services	46,844.00
Syrian Arab Republic	Mohamad Abdul Rahman Al-Habal	Engineering and research services	30,000.00
Syrian Arab Republic	Mohamad Jaafar Khattab	Building and maintenance services	4,066,832.63
Syrian Arab Republic	Mohammad Khier Diab	Engineering and research services	31,666.67
Syrian Arab Republic	Mohammad Mahr Shani Dahhan	Building and maintenance services	183,359.23
Syrian Arab Republic	Moon House for Printing	Musical instruments and arts and crafts	117,924.00
Syrian Arab Republic	Moon House for Printing	Published products	60,350.00
Syrian Arab Republic	Mouhamad Fakher Masri	Building and maintenance services	366,637.20
Syrian Arab Republic	Mtn Syria Mtn Syria	Editorial, design, graphic services	34,522.38
Syrian Arab Republic	Mustafa Masri	Building and maintenance services	41,714.16
Syrian Arab Republic	Nader Hamida	Published products	138,877.00
Syrian Arab Republic	Rami Nizar Alshaar	Management and admin services	57,000.00
Syrian Arab Republic	Red Rose CPS LTD	Management and admin services	170,849.00
Syrian Arab Republic	Red Rose CPS LTD	Published products	33,800.00
Syrian Arab Republic	Safir Homs Hotel	Travel, food and lodging	78,493.75
Syrian Arab Republic	Salhani Printing Est	Published products	178,328.00
Syrian Arab Republic	Samer Kareem trade company	Management and admin services	220,000.00
Syrian Arab Republic	Sanaya Est	Structures, construction components	593,000.00
Syrian Arab Republic	SEEN company	Transportation, storage, mail services	232,581.00
Syrian Arab Republic	Shorouk for Protection and Guarding and Security Service	The state of the s	230,520.00
Syrian Arab Republic	Specialized Syrian Transportation	Transportation, storage, mail services	303,498.82
Syrian Arab Republic	Specialized Syrian Transportation Co	Transportation, storage, mail services	138,129.51
Syrian Arab Republic	Syriatel	Editorial, design, graphic services	36,543.24
Syrian Arab Republic	Tadreeb	Management and admin services	2,821,431.00
Syrian Arab Republic	Taghleb Trading Co	Medical equipment	108,540.00
Syrian Arab Republic	Taghleb Trading Co	Tools and general machinery	34,500.00
Syrian Arab Republic	The Syrian Counsulting Bureau for	Engineering and research services	66,835.00
Syrian Arab Republic	Y2Ad LLC	Editorial, design, graphic services	173,458.00
Syrian Arab Republic	Zaki Dawood Kasho	Management and admin services	66,000.00
Syrian Arab Republic	Zin Alabdeen Brkhan	Management and admin services	57,000.00 58,448,82
Tajikistan	Center of Sociological Researches	Engineering and research services	58,448.82
Tajikistan	LIC Contrast LLC Idea	Published products Travel food and lodging	89,087.94 34,766.72
Tajikistan		Travel, food and lodging	
Tajikistan Tajikistan	Llc Kavkab A LLC M Vector	Office equipment	35,156.95 32,783,17
Tajikistan Tajikistan	Lic Ni Vector Lic Polygraph Group	Engineering and research services Published products	32,783.17 33,083.37
Tajikistan	Rep Medicines Procurement Center	Travel, food and lodging	42,337.98
Thailand	Appeo Ltd	Management and admin services	815,371.52
Thailand	Asia Pacific Dev and Comm Centre	Management and admin services	222,640.00
Thailand	CHANINTR LIVING LIMITED	Office equipment	100,737.96
Thailand	CTC Managed Services Co Ltd	Management and admin services	54,382.41
	- · - · · · · · · · · · · · · · · · · ·		34,002.41



Location of supplier UNICEF continued	Supplier name	Category description	PO value (USD)
Thailand	Datapro Computer Systems Co Ltd	IT and communications equipment	48,475.18
Thailand	Eastern Printing Public Co Ltd	Published products	30,699.16
Thailand	ECPAT International	Engineering and research services	45,768.00
Thailand	First Interbusiness Ltd	IT and communications equipment	49,832.16
Thailand	FUJI XEROX (THAILAND) CO., LTD.	Management and admin services	49,896.62
Thailand	Grande Centre Point Hotel	Travel, food and lodging	48,480.08
Thailand	Guts Investigation Co Ltd	Public order and security services	97,996.20
Thailand	Hua Nam Printing Co., Ltd.	Published products	116,320.60
Thailand	Ideal Approach Co., Ltd.	Management and admin services	136,131.60
Thailand	IPG Advertising Thailand Limited CM	Editorial, design, graphic services	45,542.26
Thailand	Kiyaya Co Ltd	Musical instruments and arts and crafts	43,390.22
Thailand	P S. Generation Co Ltd	Building and maintenance services	37,273.87
Thailand	P.R. Recruitment And Business Management Co., Ltd.	Management and admin services	337,370.06
Thailand	Promotion of Appropriate Technology Co Ltd	Tools and general machinery	57,154.00
Thailand	Public Health Solutions Ltd	Management and admin services	36,277.00
Thailand	Quo Bangkok Co Ltd	Editorial, design, graphic services	68,456.73
Thailand	Royal Orchid Sheraton Hotel	Travel, food and lodging	37,440.19
Thailand	-		
	Scand-Media Corp., Ltd.	Editorial, design, graphic services	34,406.72
Thailand	Smiths Detection (Thailand) Limited	IT and communications equipment	45,626.92
Thailand	Social Media Master Company Limited	Management and admin services	58,723.41
Thailand	Socius Co Ltd	Management and admin services	39,195.84
Thailand	Sopon Lab Center Co.,Ltd.	Laboratory and testing equipment	31,914.89
Thailand	SPVI Public Company Limited	IT and communications equipment	30,632.17
Thailand	Teledirect Telecommerce (Thailand) Ltd	Management and admin services	127,480.47
Thailand	Thammada Press Co Ltd	Published products	30,295.77
Thailand	Thantawan Industry PLC	Medical equipment	124,800.00
Thailand	Thantawan Industry PLC	Musical instruments and arts and crafts	179,641.80
Thailand	TRI PETCH ISUZU SALES CO., LTD.	Motor vehicles and parts	42,059.59
The former Yugoslav Republic of Macedonia	Anol-Impeks	Building and maintenance services	47,241.70
The former Yugoslav Republic of Macedonia	Egzakta dooel Skopje	Management and admin services	75,131.91
The former Yugoslav Republic of Macedonia	IDEA PLUS KOMUNIKEJSHNS DOO SKOPJE	Editorial, design, graphic services	107,545.04
The former Yugoslav Republic of Macedonia	VAK Struzanka DOOEL Skopje	Apparel, luggage and personal care	38,696.94
Timor-Leste	Biamali Unipessoal Lda	Building and maintenance services	362,557.88
Timor-Leste	Cruzada Lda	Ţ.	135,129.00
		Building and maintenance services	
Timor-Leste	East Timor Development Agency	Published products	68,958.00
Timor-Leste	Leste Art Film, Unipessoal Lda	Editorial, design, graphic services	64,580.00
Timor-Leste	Mary Mackillop International (MMI)	Published products	62,545.00
Timor-Leste	Modelo Foun Unipessoal Lda	Building and maintenance services	147,164.96
Timor-Leste	New Star Co Ltd	Tools and general machinery	60,440.50
Timor-Leste	Riri Start Unipessoal Lda	Building and maintenance services	150,015.00
Timor-Leste	Silk Grafica Unipessoal L	Published products	38,752.15
Timor-Leste	Sylvia Dili	Published products	163,172.30
Timor-Leste	TELKOMCEL	Engineering and research services	153,720.00
Togo	ENERGIE STABLE	Building and maintenance services	30,339.03
Togo	Entreprise Moderne De Technologie	Building and maintenance services	40,566.33
Togo	ETABLISSEMENT FIMEX	Public order and security services	62,317.01
Togo	Ets Arts Systemes	Published products	33,215.49
Togo	ETS BANZAI BTP	Building and maintenance services	59,740.65
Togo	Genie Batisseur ETS	Building and maintenance services	80,652.98
Togo	HYDROFORAGE	Building and maintenance services	81,647.64
Togo	Is Afric	Engineering and research services	37,384.99
Togo	LE PHARAON	Building and maintenance services	41,163.87
-	LES AIGLES	•	83,170.64
Togo		Building and maintenance services	
Togo	Ligne Africaine De Distribution	Published products	66,503.57
Togo	SAEG SARL	Building and maintenance services	48,473.78
Togo	SATGURU TRAVELS AND TOURS SERVICES	Engineering and research services	42,725.71
Togo	Sgc	Building and maintenance services	110,320.30
Togo	Togotelecom	Engineering and research services	67,257.30
Tunisia	Agence Thaly International	Editorial, design, graphic services	86,189.02
Tunisia	ARIJ Rent a car	Travel, food and lodging	40,101.00
Tunisia	Deloitte Conseil Tunisie	Management and admin services	79,492.24
Tunisia	REGENCY TUNIS HOTEL	Travel, food and lodging	81,882.18
Tunisia	SNAPSHOT PRODUCTION	Editorial, design, graphic services	71,548.03
Turkey	Adana Ekspres Umumi Nakliyat ve Tic	Transportation, storage, mail services	70,854.73
Turkey	Adim Ank. Tanıtım Org.Tur. Mat. Bas. Yay.Tic. Ltd	Musical instruments and arts and crafts	229,442.44
Turkey	ANKARA UNIVERSITY FACULTY OF	Engineering and research services	39,192.00
Turkey	Armasis Bilgi Teknolojileri	IT and communications equipment	33,854.05
Turkey	ATA KARDESLER INSAAT MUTEA TUR	Building and maintenance services	175,000.00
•	ATA KARDESLER INSAAT MUTEA TUR	-	
Turkey		Management and admin services	66,569.20
Turkey	Atabay Pharmaceuticals Factory A.S.	Pharmaceuticals, contraceptives, vaccines	180,260.00
Turkey	Atapoltrans	Tools and general machinery	608,513.75
Turkey	Bicakcilar Dis Ticaret A.S.	Medical equipment	66,146.64
Turkey	Bilgi Egitim Teknolojileri Ltd	Office equipment	2,045,320.57
Turkey	Ciftcioglu Canta Bekir Ciftci	Musical instruments and arts and crafts	2,797,528.90
Turkey	Eduser Danismanlik Consultancy	Management and admin services	139,443.60
Turkey	Eks-Pa Bilgisayar Pazarlama Ve Tic.	IT and communications equipment	389,334.00
Turkey	ERDAL Dericilik Teks Ltd Sti	Musical instruments and arts and crafts	198,000.00
Turkey	Escudo Grup A S	Apparel, luggage and personal care	73,590.46
Turkey	GENC TAAHHUT GIYIM TEKSTIL INSAAT S	Apparel, luggage and personal care	5,373,372.20
Turkey	Global Turizm Org. Hizmetleri San.	Travel, food and lodging	162,376.13
Turkey	IKADA IK Gelisim Danis. Ltd.Sti	Management and admin services	127,890.42
Turkey	IRIS ILETISIM COZUMLERI	Management and admin services	38,899.26
Turkey	Karmod Moduler Yapi Dis Tic Ltd Sti	Management and admin services	1,649,800.00
Turkey	Karmod Moduler Yapi Dis Tic Ltd Sti	Structures, construction components	57,367.01
y		Su dotaroo, construction components	07,007.01



Location of supplier UNICEF continued	Supplier name	Category description	PO value (USD)
Turkey	KL Yapi Celik Imalat Ve Tic. AS	Structures, construction components	2,051,895.44
Turkey	KUBAN MATBAACILIK YAYINCILIK	Published products	64,443.46
Turkey	LIBRA Turizm Tic. Ltd. Sti.	Travel, food and lodging	42,167.07
Turkey	Men Anorak Tekstil San Tic. Ltd Sti	Apparel, luggage and personal care	3,188,609.95
Turkey	Mert Kirtasiye Ve Tic.Ltd Sti	Musical instruments and arts and crafts	2,686,463.53
Turkey	MTK Bilisim Yazilim Arastirma	Engineering and research services	43,723.90
Turkey	Ricoh Turkiye Baski Cozumleri	Office equipment	781,950.00
Turkey	Senkardes	Apparel, luggage and personal care	369,030.20
Turkey	Serenas Uluslararasi Turizm Kongre Organizasyon A	.S. Travel, food and lodging	64,611.58
Turkey	Simetri Egitim Araclari Harun Bagci	Musical instruments and arts and crafts	393,216.69
Turkey	Siret Turizm ve Sey. Acentasi	Travel, food and lodging	78,225.00
Turkey	SREO Danismanlik Limited Sirketi	Engineering and research services	69,255.81
Turkey	TEM YONETIM GELISTIRME HIZMETLERI A	Travel, food and lodging	36,554.83
Turkey	Temel Kirtasiye	Office equipment	192,308.23
Turkey	TNR PrefabrikYapi Marketi Ins. Taah. Otom. Tur. Sar		3,256,350.80
Turkey	Tugba Canta San. Ve Tic. Ltd Sti	Musical instruments and arts and crafts	2,420,759.92
Turkey	Ultra Turizm Ticaret A.S.	Travel, food and lodging	1,079,968.60
Turkey	VIYA Seyahat Org.Tur.Rek. Dan. Proje.Yon. Tic.Ltd.S		208,863.74
Uganda	Afroplast Enterprises Ltd	Structures, construction components	69,530.11
Uganda	Afroplast Enterprises Ltd	Tools and general machinery	68,362.94
Uganda	Alpha & Beta Investments (U) LTD	Management and admin services	98,883.06
Uganda	Arrow Centre	Motor vehicles and parts	75,764.42
Uganda	BIDCO UGANDA LIMITED	Tools and general machinery	485,884.10
Uganda	Budget Adventure Safaris Ltd	Management and admin services	45,624.21
Uganda	CAPITAL RADIO 2015 LTD	Editorial, design, graphic services	178,466.18
Uganda	ChildFund International	Management and admin services	1,194,898.00
Uganda	CHINA GEO-ENGINEERING CORP (U) LTD	Building and maintenance services	97,059.35
Uganda	City Oil (U) Ltd	Fuels and lubricants etc.	67,509.92
Uganda	Computer Empire Ltd	IT and communications equipment	53,237.53
Uganda	Computer Vision Limited	IT and communications equipment	96,326.29
Uganda	Computer Vision Limited	Office equipment	39,179.70
Uganda	Crestanks	Tools and general machinery	275,180.85
Uganda	Crown Healthcare (U) Ltd	Laboratory and testing equipment	65,649.29
Uganda	D-Mark Company Limited	Engineering and research services	51,500.00
Uganda	Davis & Shirtliff (International) Ltd	Structures, construction components	53,132.09
Uganda	Executive Events Ltd	Travel, food and lodging	99,117.20
Uganda	EXP MOMENTUM U LTD	Travel, food and lodging	67,001.90
Uganda	Express Logistics Group Ltd	Transportation, storage, mail services	347,329.70
Uganda	FARM ENGINEERING INDUSTRIES LIMITED	Building and maintenance services	33,695.39
Uganda	Gaguba (u) Limited	Medical equipment	106,559.37
Uganda	Gentex Enterprises Ltd	Tools and general machinery	145,892.74
Uganda	Hotel Africana Ltd	Travel, food and lodging	60,042.86
Uganda	Hotel Paradise On The Nile Ltd	Travel, food and lodging	31,618.38
Uganda	IBB International Ltd	Building and maintenance services	75,300.00
Uganda	Imperial Botanical Beach Hotel	Travel, food and lodging	48,965.45
Uganda	Imperial Royale Hotel	Travel, food and lodging	85,878.70
Uganda	In-Line Print Services Ltd	Published products	129,273.81
Uganda	Ipsos Ltd	Engineering and research services	77,271.02
Uganda	Ipsos Ltd	Management and admin services	34,975.00
Uganda	KLR UGANDA LIMITED	Building and maintenance services	134,539.77
Uganda	Kuehne & Nagel Inc	Transportation, storage, mail services	174,023.33
Uganda	Lake Victoria Hotel Limited	Travel, food and lodging	43,213.45
Uganda	LM Engineering LTD	Building and maintenance services	201,745.00
Uganda	Logix technical Solution	IT and communications equipment	71,164.65
Uganda	Maad Ltd	Editorial, design, graphic services	564,299.79
Uganda	Makerere University School of Public Health	Management and admin services	301,960.24
Uganda	Mantrac (U) Ltd	Building and maintenance services	71,891.65
Uganda	Motor Care Clinic Ltd	Management and admin services	74,818.00
Uganda	MPK Graphics Ltd	Published products	75,053.11
Uganda	MPK Graphics Ltd	Tools and general machinery	42,106.43
Uganda	MTN Uganda Ltd	Engineering and research services	60,000.00
Uganda	Mukwano Industries Uganda Ltd	Tools and general machinery	452,256.94
Uganda	NBS TELEVISION	Editorial, design, graphic services	74,183.98
Uganda	New Vision Printing & Publishing	Editorial, design, graphic services	247,315.45
Uganda	New Vision Printing & Publishing	Published products	301,841.13
Uganda	Norema Services (U) Ltdtd	Building and maintenance services	79,074.93
Uganda	Ntake Bakery Company Ltd	Management and admin services	108,857.00
Uganda	Nyaruka	Engineering and research services	155,000.00
Uganda	Nyaruka	Management and admin services	148,600.00
Uganda	Orange Uganda	Engineering and research services	34,400.00
Uganda	Pharmaceutical Systems Africa	Engineering and research services	97,327.74
Uganda	Picfare	Musical instruments and arts and crafts	496,955.30
Uganda	Power Products Uganda Ltd	Office equipment	56,553.98
Uganda	RADIX MANAGEMENT CONSULTING U LTD	Management and admin services	42,273.32
Uganda	Rajan Enterprises Uganda Ltd	Tools and general machinery	55,282.19
Uganda	Reliefline (Uganda) Limited	Structures, construction components	51,603.47
Uganda	RHINO FOOTWEAR LIMITED	Tools and general machinery	56,826.22
Uganda	Roadmaster Cycles (U) Ltdtd	Motor vehicles and parts	95,148.55
Uganda	Royal Techno Industries Ltd	Building and maintenance services	230,009.55
Uganda	Service & Computer Industries Ltd	Engineering and research services	54,414.11
Uganda		Fuels and lubricants etc.	
Uganda	Shell Uganda Southern Range Nyanza I td		274,767.56
9	Southern Range Nyanza Ltd	Medical equipment	30,742.98
Uganda	Straight Talk Foundation	Management and admin services	72,753.36
Uganda	Sumadhura Technologies Ltd	Building and maintenance services	348,090.75



Location of supplier	Supplier name	Category description	PO value (USD)
UNICEF continued			
Uganda	TASCO Industries Ltd	Tools and general machinery	664,000.00
Uganda	Teltec Investments Limited	Building and maintenance services	87,254.80
Uganda	Threeways Distribution Ltd	Transportation, storage, mail services	190,793.09
Uganda	Tmk & Company	Engineering and research services	158,251.00
Uganda	Tmk & Company	Financial and insurance services	70,200.00
Uganda	Toyota Uganda Ltd	Management and admin services	44,847.55
Uganda	Uganda Telecom	Engineering and research services	65,058.78
Uganda	Ultimate Multimedia Consult (U) Ltd	Engineering and research services	53,343.66
Uganda	UltraTec(u)Ltd	IT and communications equipment	61,411.30
Uganda	UltraTec(u)Ltd	Structures, construction components	41,595.97
Uganda	UltraTec(u)Ltd	Tools and general machinery	46,852.80
Uganda	Universal for General Construction	Building and maintenance services	1,158,438.83
Uganda	Wamuco Motors (U) Ltd	Management and admin services	49,385.04
Uganda	WHAVE SOLUTION LIMITED	Management and admin services	233,902.04
Uganda	Yo! Uganda Ltd	Engineering and research services	175,556.71
Ukraine	AK ART-BUD	Building and maintenance services	869,291.09
Ukraine	ALC Coagulant	Tools and general machinery	81,485.00
Ukraine	Arena	Tools and general machinery	45,387.00
Ukraine	Arena	• •	640,441.48
		Travel, food and lodging	
Ukraine	Armaturniy zavod Admiral LLC	Tools and general machinery	50,485.44
Ukraine	Auly Chlorine Transfusion Station	Tools and general machinery	33,864.26
Ukraine	BUDARTEL SH65	Building and maintenance services	33,855.56
Ukraine	Burya Fop	Musical instruments and arts and crafts	58,587.98
Ukraine	Burya Fop	Published products	89,360.76
Ukraine	Construction Machinery Ltd	Motor vehicles and parts	476,484.38
Ukraine	Dynasty	Building and maintenance services	1,508,315.78
Ukraine	EKOILLICHPRODUKT	Tools and general machinery	55,077.25
Ukraine	Ekol Logistics	Apparel, luggage and personal care	869,390.83
Ukraine	Ekol Logistics	Musical instruments and arts and crafts	63,579.84
Ukraine	Ekol Logistics	Tools and general machinery	54,954.00
Ukraine	Elite Park LLC	Musical instruments and arts and crafts	36,946.40
Ukraine	Epicentre K	Musical instruments and arts and crafts	137,000.00
Ukraine	Epos	IT and communications equipment	49,685.87
Ukraine	FOP METEK	Motor vehicles and parts	327,754.98
		•	
Ukraine	GlaxoSmithKline Pharmaceuticals	Pharmaceuticals, contraceptives, vaccines	651,936.92
Ukraine	INOKS Ltd.	Management and admin services	57,324.76
Ukraine	JSC "Neruhomist' Stolitsi"	Management and admin services	45,238.56
Ukraine	Limited Liability Company Divicom	Building and maintenance services	985,246.77
Ukraine	LLC "Mindshare"	Editorial, design, graphic services	227,786.04
Ukraine	LLC Action 4	Travel, food and lodging	51,169.47
Ukraine	LLC AVD Plus	Published products	94,682.56
Ukraine	LLC GERA	Tools and general machinery	285,064.80
Ukraine	LLC Grand Engineering	Building and maintenance services	46,017.24
Ukraine	LLC Joma Ukraine	Apparel, luggage and personal care	387,989.00
Ukraine	LLC Rozkom	Musical instruments and arts and crafts	101,455.55
Ukraine	LLC TK-Domashniy tekstyl	Structures, construction components	124,144.43
Ukraine	LLC Torhovyi Dim Eney	Published products	64,597.40
Ukraine	LLC Trade House	Motor vehicles and parts	164,908.13
Ukraine	LLC Ukrplast	Tools and general machinery	57,827.18
Ukraine	LTD Unique Trading Company	Medical equipment	248.460.72
Ukraine		Tools and general machinery	72,105.41
	LTD Unique Trading Company	· · · · · · · · · · · · · · · · · · ·	
Ukraine	MEDIACOM Ukraine	Editorial, design, graphic services	33,801.17
Ukraine	Obnova Company	Office equipment	36,201.32
Ukraine	Obnova Company	Published products	365,443.39
Ukraine	Paper Trade	Musical instruments and arts and crafts	49,234.23
Ukraine	Paper Trade company	Musical instruments and arts and crafts	73,049.77
Ukraine	PE Budremkomplekt	Medical equipment	92,739.21
Ukraine	PE Budremkomplekt	Tools and general machinery	52,638.33
Ukraine	PE Kazanikova N. I.	Travel, food and lodging	117,461.71
Ukraine	PE Legal Firm "KARRAL"	Building and maintenance services	52,809.95
Ukraine	PJSC ATP ATLANT	Motor vehicles and parts	252,750.00
Ukraine	PJSC ATP ATLANT	Tools and general machinery	84,250.00
Ukraine	PJSC Ivano Frankivsk valve plant	Tools and general machinery	35,488.47
Ukraine	PPE Razuvayev Viktor	Building and maintenance services	41,699.00
Ukraine	Prima Trading LLC	Tools and general machinery	61,523.44
Ukraine	Private Company ARSENAL PLUS	Laboratory and testing equipment	207,058.37
Ukraine	Private Enterprise FLOWEX	Tools and general machinery	210,863.41
Ukraine	PRP	Editorial, design, graphic services	46,826.73
Ukraine	Sky Trade Ukraine LLC	Musical instruments and arts and crafts	1,314,254.39
Ukraine	Skykillers		71,025.79
	•	Editorial, design, graphic services	
Ukraine	SPECVOGNEIZOLYACIYA LLC	Building and maintenance services	72,498.06
Ukraine	StarLight Media LLC	Editorial, design, graphic services	308,681.13
Ukraine	START-98	Engineering and research services	53,410.27
Ukraine	TH New Line LTD	Building and maintenance services	49,821.01
Ukraine	TOV Kompaniya Gamayun Ltd	Musical instruments and arts and crafts	2,378,925.73
Ukraine	TOV Kompaniya Gamayun Ltd	Office equipment	282,239.14
Ukraine	UISR After Olexander Yaremenko	Management and admin services	48,072.06
Ukraine	Ukrainian Conference Service Center	Travel, food and lodging	878,823.84
Ukraine	Ukrpolymerconstructia LLC	Tools and general machinery	93,960.94
Ukraine	Ukrvaktsyna	Engineering and research services	46,409.79
Ukraine	Ukrvaktsyna	Transportation, storage, mail services	214,941.72
Ukraine	UZBUDMONTAZH LLC	Building and maintenance services	302,334.55
United Arab Emirates	Abu Dhabi Medical Devices Co LLC	Medical equipment	4,243,610.80
United Arab Emirates	Adpower FZCO	Tools and general machinery	117,865.72
		J,	,



Location of supplier UNICEF continued	Supplier name	Category description	PO value (USD)
United Arab Emirates	Alefy Fze	Tools and general machinery	38,787.50
United Arab Emirates	CTG Global Managed Services	Engineering and research services	43,460.70
		•	
United Arab Emirates	CTG Global Managed Services	Management and admin services	62,208.77
United Arab Emirates	Gulf Pharmaceutical Industries	Pharmaceuticals, contraceptives, vaccines	417,957.80
United Arab Emirates	Jackys Gulf FZE	Motor vehicles and parts	169,960.00
United Arab Emirates	Jackys Gulf FZE	Office equipment	95,000.00
United Arab Emirates	MAHINDRA EMIRATES VEHICLE	Motor vehicles and parts	108,262.50
United Arab Emirates	Meltwater Middle East 2 FZ LLC	Engineering and research services	50,000.00
United Arab Emirates	Mogadishu Stars General Trading LLC	Transportation, storage, mail services	132,449.23
United Arab Emirates	National Plastic & Building	Tools and general machinery	44,386.00
United Arab Emirates	NEFC FZE	Motor vehicles and parts	32,275.75
United Arab Emirates	NEFC FZE	Tools and general machinery	99,383.14
United Arab Emirates	NRS International FZCO	Structures, construction components	2,247,051.00
United Arab Emirates	NRS Relief FZE	Structures, construction components	894,894.34
		•	
United Arab Emirates	NRS Relief FZE	Tools and general machinery	308,224.00
United Arab Emirates	Rasil Fze	Editorial, design, graphic services	61,550.00
United Arab Emirates	Safa ITC General Trading LLC	Engineering and research services	86,580.00
United Arab Emirates	Satguru Travel LLC	Travel, food and lodging	34,025.00
United Arab Emirates	Ska International Group Ltd	Travel, food and lodging	743,760.75
United Arab Emirates	Stellar Trading FZE	Motor vehicles and parts	287,586.15
United Arab Emirates	Stellar Trading FZE	Published products	47,300.00
United Arab Emirates	Tana Netting FZ LLC	Medical equipment	25,629,718.50
United Arab Emirates	United Nations World Food Programme	Public order and security services	56,809.87
United Arab Emirates	World Food Programme (Dubai)	Motor vehicles and parts	286,171.50
	, ,	Tools and general machinery	·
United Kingdom of Great Britain and Northern		,	86,903.89
United Kingdom of Great Britain and Northern		Management and admin services	112,340.00
United Kingdom of Great Britain and Northern		Apparel, luggage and personal care	598,916.80
United Kingdom of Great Britain and Northern	-	Engineering and research services	145,565.00
United Kingdom of Great Britain and Northern	<u> </u>	Engineering and research services	516,058.82
United Kingdom of Great Britain and Northern	In Anthrologica Ltd	Management and admin services	308,798.96
United Kingdom of Great Britain and Northern	In Avery Weigh-Tronix Ltd	Medical equipment	234,500.00
United Kingdom of Great Britain and Northern		Management and admin services	116,029.00
United Kingdom of Great Britain and Northern		Management and admin services	509,055.88
United Kingdom of Great Britain and Northern		Tools and general machinery	296,034.33
United Kingdom of Great Britain and Northern	-	Management and admin services	331,180.00
ŭ		<u> </u>	
United Kingdom of Great Britain and Northern		Engineering and research services	397,784.00
United Kingdom of Great Britain and Northern		Management and admin services	415,067.00
United Kingdom of Great Britain and Northern	· · · · · · · · · · · · · · · · · · ·	Engineering and research services	510,092.00
United Kingdom of Great Britain and Northern	In Communications for Development Ltd	Management and admin services	77,750.00
United Kingdom of Great Britain and Northern	In Coram Children's Legal Centre Ltd	Engineering and research services	351,130.27
United Kingdom of Great Britain and Northern	In Coram Children's Legal Centre Ltd	Management and admin services	57,789.76
United Kingdom of Great Britain and Northern	In CORPORATE LEARNING SOLUTIONS PLC	Management and admin services	537,612.15
United Kingdom of Great Britain and Northern	In Cromwell Tools Ltd	Musical instruments and arts and crafts	32,273.19
United Kingdom of Great Britain and Northern		Office equipment	267,061.07
United Kingdom of Great Britain and Northern		Financial and insurance services	311,021.00
United Kingdom of Great Britain and Northern		Management and admin services	200,342.50
United Kingdom of Great Britain and Northern		Tools and general machinery	218,387.70
-			·
United Kingdom of Great Britain and Northern	, ,	Engineering and research services	544,682.00
United Kingdom of Great Britain and Northern		Medical equipment	2,084,323.73
United Kingdom of Great Britain and Northern		Apparel, luggage and personal care	140,831.99
United Kingdom of Great Britain and Northern		Medical equipment	164,384.50
United Kingdom of Great Britain and Northern	In Durbin PLC	Pharmaceuticals, contraceptives, vaccines	3,339,149.30
United Kingdom of Great Britain and Northern	In Ecorys UK Ltd	Engineering and research services	296,960.00
United Kingdom of Great Britain and Northern	In Education for Change Ltd	Management and admin services	69,300.00
United Kingdom of Great Britain and Northern	In Evenproducts Ltd	Tools and general machinery	722,556.86
United Kingdom of Great Britain and Northern		Tools and general machinery	427,534.93
United Kingdom of Great Britain and Northern	•	Financial and insurance services	38,707.88
United Kingdom of Great Britain and Northern		Engineering and research services	40,000.00
United Kingdom of Great Britain and Northern		Medical equipment	117,562.94
-			
United Kingdom of Great Britain and Northern	, ,	Management and admin services	129,138.67
United Kingdom of Great Britain and Northern		Engineering and research services	287,571.15
United Kingdom of Great Britain and Northern		Medical equipment	528,664.46
United Kingdom of Great Britain and Northern	· · ·	Laboratory and testing equipment	605,249.00
United Kingdom of Great Britain and Northern	In Hydrachem Ltd	Tools and general machinery	176,174.70
United Kingdom of Great Britain and Northern	In Impactready LLP	Engineering and research services	300,000.00
United Kingdom of Great Britain and Northern	In-tend Itd	Engineering and research services	37,640.89
United Kingdom of Great Britain and Northern	In Inline Manual Ltd	Management and admin services	32,967.26
United Kingdom of Great Britain and Northern		Engineering and research services	133,911.30
United Kingdom of Great Britain and Northern		Management and admin services	103,198.00
United Kingdom of Great Britain and Northern	·	Engineering and research services	39,940.00
United Kingdom of Great Britain and Northern			
ŭ		Engineering and research services	521,104.25
-	In J&D Wilkie Ltd T/A Jack Ellis Body Protection	Apparel, luggage and personal care	155,944.76
United Kingdom of Great Britain and Northern		Motor vehicles and parts	1,784,760.39
United Kingdom of Great Britain and Northern		Management and admin services	479,200.00
United Kingdom of Great Britain and Northern	·	Management and admin services	644,234.27
United Kingdom of Great Britain and Northern	In M&C Saatchi World Services LLP	Engineering and research services	85,700.00
United Kingdom of Great Britain and Northern	In Malaria Consortium	Engineering and research services	122,994.58
United Kingdom of Great Britain and Northern	In Mallory International Ltd	Published products	166,062.73
United Kingdom of Great Britain and Northern	-	Engineering and research services	323,284.00
United Kingdom of Great Britain and Northern		Engineering and research services	48,508.43
United Kingdom of Great Britain and Northern		Management and admin services	62,700.00
United Kingdom of Great Britain and Northern		Engineering and research services	60,687.00
-			
United Kingdom of Great Britain and Northern		Engineering and research services	434,288.95
United Kingdom of Great Britain and Northern	III Wodialialii	Management and admin services	56,563.00



Location of supplier UNICEF continued	Supplier name	Category description	PO value (USD)
United Kingdom of Great Britain and No	rthern In Medreich PLC	Pharmaceuticals, contraceptives, vaccines	2,386,797.28
United Kingdom of Great Britain and No	rthern In Mike Colling & Company LTD	Management and admin services	150,733.52
United Kingdom of Great Britain and No	rthern In Mokoro Ltd	Management and admin services	34,830.80
United Kingdom of Great Britain and No	rthern In Montrose International LLP	Engineering and research services	81,368.00
United Kingdom of Great Britain and No		Engineering and research services	234,228.00
United Kingdom of Great Britain and No	•	Financial and insurance services	1,153,342.95
United Kingdom of Great Britain and No		Management and admin services	464,183.35
-	rthern In Morningside Pharmaceuticals Ltd	Medical equipment	1,505,296.66
-	rthern In Morningside Pharmaceuticals Ltd	Pharmaceuticals, contraceptives, vaccines	1,671,930.16
United Kingdom of Great Britain and No		Management and admin services	78,133.19
United Kingdom of Great Britain and No		Management and admin services	153,680.74
	rthern In Overseas Development Institute	Engineering and research services	618,673.97 3,056,342.71
United Kingdom of Great Britain and No United Kingdom of Great Britain and No		Engineering and research services Financial and insurance services	46,379.00
United Kingdom of Great Britain and No	, ,	Management and admin services	250,219.00
United Kingdom of Great Britain and No		Tools and general machinery	150,000.00
United Kingdom of Great Britain and No		Office equipment	34,667.71
United Kingdom of Great Britain and No		Tools and general machinery	392,946.87
United Kingdom of Great Britain and No		Engineering and research services	230,266.40
-	rthern In Patrick Mann & Associates LTD	Building and maintenance services	37,800.00
•	rthern In PENAL REFORM INTERNATIONAL	Engineering and research services	44,850.00
United Kingdom of Great Britain and No		Editorial, design, graphic services	49,584.32
	rthern In Redzebra Integrated Insights UK	Management and admin services	321,010.26
United Kingdom of Great Britain and No		Medical equipment	33,102.75
United Kingdom of Great Britain and No	*	Engineering and research services	323,435.00
United Kingdom of Great Britain and No		Engineering and research services	600,000.00
United Kingdom of Great Britain and No		Engineering and research services	35,022.00
United Kingdom of Great Britain and No	rthern In Soapbox Communications Ltd	Editorial, design, graphic services	36,301.00
United Kingdom of Great Britain and No		Medical equipment	278,020.00
United Kingdom of Great Britain and No	rthern In Strategic Agenda LLP	Editorial, design, graphic services	240,178.10
United Kingdom of Great Britain and No	rthern In Strategic Agenda LLP	Management and admin services	90,944.70
United Kingdom of Great Britain and No	rthern In Synergy Global Consulting Ltd	Management and admin services	61,072.00
United Kingdom of Great Britain and No	rthern In Synermetric	Management and admin services	505,954.00
United Kingdom of Great Britain and No	rthern In Terra Firma Associates	Management and admin services	74,251.71
United Kingdom of Great Britain and No	rthern In The Children's HIV Association	Management and admin services	39,946.34
United Kingdom of Great Britain and No	rthern In The Economist Intelligence Unit	Management and admin services	236,175.00
United Kingdom of Great Britain and No	rthern In The Gap Partnership Limited	Management and admin services	70,605.76
United Kingdom of Great Britain and No	rthern In The Health Bureau Ltd	Management and admin services	77,725.00
United Kingdom of Great Britain and No	rthern In THE MANAGEMENT CENTRE	Management and admin services	219,336.22
United Kingdom of Great Britain and No		Management and admin services	173,264.67
United Kingdom of Great Britain and No		Engineering and research services	36,253.78
-	rthern In Toyota Gibraltar Stockholdings Ltd	Motor vehicles and parts	15,177,923.65
United Kingdom of Great Britain and No		Management and admin services	60,556.88
United Kingdom of Great Britain and No		Medical equipment	2,667,641.71
United Kingdom of Great Britain and No		Management and admin services	41,520.16
United Kingdom of Great Britain and No		Engineering and research services	69,485.00
United Kingdom of Creat Britain and No	•	Engineering and research services Management and admin services	59,486.00
United Kingdom of Great Britain and No United Kingdom of Great Britain and No	•	9	90,043.00 97,546.00
United Kingdom of Great Britain and No		Management and admin services Editorial, design, graphic services	48,000.00
United Kingdom of Great Britain and No		Financial and insurance services	3,341,850.00
	rthern In WISE DEVELOPMENT INTERNATIONAL LIMI	Engineering and research services	214,109.50
-	rthern In World Market Intelligence Limited	Management and admin services	63,799.13
United Kingdom of Great Britain and No	Ţ.	Editorial, design, graphic services	58,393.00
United Republic of Tanzania	AHADI PRODUCTIONS	Management and admin services	90,306.36
United Republic of Tanzania	BAKER TILLY DGP & COMPANY	Financial and insurance services	42,439.25
United Republic of Tanzania	Care Sanitation And Suppliers Ltd	Building and maintenance services	30,753.42
United Republic of Tanzania	CENTRAL LINE RESEARCH ASSOCIATES	Management and admin services	131,291.90
United Republic of Tanzania	Clouds Entertainment Co Ltd	Editorial, design, graphic services	36,301.37
United Republic of Tanzania	COMPUTER CONNECTION LTD	IT and communications equipment	42,569.16
United Republic of Tanzania	CRJE EAST AFRICA LIMITED	Building and maintenance services	1,506,808.00
United Republic of Tanzania	CSI CONSTRUCTION 1997 LIMITED	Building and maintenance services	69,829.00
United Republic of Tanzania	Desktop Production Ltd	Published products	116,983.37
United Republic of Tanzania	Eco Pads Uganda Ltd	Apparel, luggage and personal care	86,700.00
United Republic of Tanzania	FERN TANZANIA COMPANY LIMITED	Travel, food and lodging	39,030.79
United Republic of Tanzania	FIVE STAR PRINTERS LTD	Musical instruments and arts and crafts	189,961.57
United Republic of Tanzania	FREEDOM ELECTRONICS LIMITED	IT and communications equipment	44,434.33
United Republic of Tanzania	Hummer Work Africa International	Tools and general machinery	77,046.63
United Republic of Tanzania	Ikemesa Goods Movers Company Ltd	Transportation, storage, mail services	47,227.38
United Republic of Tanzania	INDEPTH SCIENTIFIC COMPANY LIMITED	Laboratory and testing equipment	74,593.44
United Republic of Tanzania	Jamana Printers Ltd	Published products	1,662,165.94
United Republic of Tanzania	KENYA KAZI SECURITY TANZANIA	Public order and security services	60,937.73
United Republic of Tanzania	Kuehne & Nagel Ltd	Management and admin services	30,843.65
United Republic of Tanzania	Ledger Plaza Bahari Beach	Travel, food and lodging	76,612.47
United Republic of Tanzania	Masumin Printways And Stationers	Musical instruments and arts and crafts	103,192.37
United Republic of Tanzania	MEDICAL STORES DEPARTMENT	Management and admin services	74,579.01
United Republic of Tanzania	Navtej Bains & Harmail Singh Bains	Management and admin services	300,000.00
United Republic of Tanzania	Net Health Ltd	Medical equipment	6,768,784.54
United Republic of Tanzania	Population Services International	Tools and general machinery	226,657.23
United Republic of Tanzania	PricewaterhouseCoopers Ltd	Management and admin services	208,012.00
United Republic of Tanzania	Protea Hotel Courtyard (The Courtyard Limited)	Travel, food and lodging	30,157.57
United Republic of Tanzania	Ramada Encore Dar es Salaam	Management and admin services	30,445.75
United Republic of Tanzania	RAMADA RESORT DAR ES SALAAM	Travel, food and lodging	41,299.46
United Republic of Tanzania	Repoa Ltd	Engineering and research services	234,742.60



Location of supplier UNICEF continued	Supplier name	Category description	PO value (USD)
United Republic of Tanzania	SAMOS KARAFUU HOTEL	Travel, food and lodging	57,972.05
•			
United Republic of Tanzania	SEA CLIFF RESORT AND SPA	Travel, food and lodging	49,517.00
United Republic of Tanzania	Segerea Distributors Limited	Apparel, luggage and personal care	44,056.90
United Republic of Tanzania	Seifi School Centre	Musical instruments and arts and crafts	50,685.66
United Republic of Tanzania	SOAP AND ALLIED	Pharmaceuticals, contraceptives, vaccines	66,552.25
United Republic of Tanzania	Tanzania Printers Limited	Published products	72,357.50
United Republic of Tanzania	TANZANIA TRAINING CENTRE FOR	Management and admin services	103,715.27
United Republic of Tanzania	TECHNOSERVE INC	Management and admin services	50,441.00
United States of America	111-115 Castle Road, Llc	•	34,640.43
		Management and admin services	
United States of America	22Nd Century Technologies, Inc.	Management and admin services	71,994.50
United States of America	Accenture LLP	Management and admin services	868,539.00
United States of America	Access Bio Inc	Medical equipment	3,465,355.92
United States of America	Accounting Principals	Management and admin services	85,385.30
United States of America	Accuity	Financial and insurance services	74,900.00
United States of America	Acquia Inc		112,764.82
	•	IT and communications equipment	
United States of America	AD BOUTIQUE INC.	Editorial, design, graphic services	266,276.97
United States of America	Advanced Computer Concepts	IT and communications equipment	79,165.06
United States of America	AIR: American Insts. for Research	Engineering and research services	159,891.00
United States of America	AKROS INC.	Engineering and research services	3,878,046.00
United States of America	Alexander Wolf and Son		179,947.00
		Building and maintenance services	
United States of America	Alliance Sourcing Inc.	Engineering and research services	83,185.00
United States of America	American Institutes for Research	Engineering and research services	3,124,182.14
United States of America	American Institutes for Research	Management and admin services	77,893.00
United States of America	Arenson Office Furnishings	Office equipment	32,325.65
United States of America	AT&T Corporation	Engineering and research services	216,272.00
	•		
United States of America	Atlantic Business Systems Inc	IT and communications equipment	3,542,884.68
United States of America	B&H Foto & Electronics Corp	IT and communications equipment	112,394.40
United States of America	BAO Systems LLC	Engineering and research services	61,135.00
United States of America	BEHAVIORAL IDEAS LAB INC DBA IDEAS4	Engineering and research services	67,565.00
United States of America	Big Yellow Taxi	Editorial, design, graphic services	58,775.00
United States of America	Black Box Network Services		50,919.12
		Engineering and research services	
United States of America	Bloomberg L.P	Financial and insurance services	58,510.00
United States of America	Blue State Digital Inc	Management and admin services	345,003.00
United States of America	Books Of Hope LLC	Musical instruments and arts and crafts	238,000.00
United States of America	Boston Consulting Group Inc	Management and admin services	901,500.00
United States of America	Butter Beans, Inc.	Travel, food and lodging	34,815.00
United States of America	Cardinal Scale Manufacturing Co	Medical equipment	70,800.00
United States of America	Catherine Rutgers Inc	Editorial, design, graphic services	53,730.00
United States of America	Chembio Diagnostics Systems Inc	Medical equipment	166,941.50
United States of America	Childrens Hospital and Research	Management and admin services	31,800.00
United States of America	Cisco Systems Inc	IT and communications equipment	356,892.95
United States of America	Citibank N.A.	Financial and insurance services	163,736.00
United States of America	Citrix Systems Inc	IT and communications equipment	95,130.64
United States of America	Cloudred	Management and admin services	81,256.00
United States of America	CMGRP, Inc. d/b/a Weber Shandwick	Editorial, design, graphic services	1,024,685.40
United States of America	Collins Building Services Inc	Building and maintenance services	263,576.40
United States of America	Community Counselling Service Co LL	Management and admin services	91,200.00
		-	
United States of America	Community Systems Foundation	Editorial, design, graphic services	92,380.00
United States of America	Community Systems Foundation	Engineering and research services	641,305.00
United States of America	Community Systems Foundation	Management and admin services	59,645.00
United States of America	Compwave Co.	Financial and insurance services	89,600.00
United States of America	Convene 101 Park Avenue LLC	Travel, food and lodging	79,838.73
United States of America	Cracked In The Head Films Llc	Editorial, design, graphic services	39,850.00
United States of America	Culinart Group	Engineering and research services	40,176.40
United States of America	Data Experts Consulting	Engineering and research services	71,500.00
United States of America	Datalink Corporation	IT and communications equipment	275,878.70
United States of America	DCCA LLC	Engineering and research services	150,000.00
United States of America	Dh-Solutions Llc	Editorial, design, graphic services	125,350.00
		, , , ,	
United States of America	DHL EXPRESS (USA) INC	Transportation, storage, mail services	110,005.22
United States of America	DialogueDirect Inc	Management and admin services	553,931.78
United States of America	Disease Control Technologies LLC	Medical equipment	2,354,964.20
United States of America	DLT Solutions Llc	Engineering and research services	55,254.21
United States of America	Drexel University	Engineering and research services	222,113.00
United States of America	E5 Software Llc	IT and communications equipment	45,900.00
United States of America	Edesia	Medical equipment	6,573,022.50
United States of America	EMC	Engineering and research services	266,757.61
United States of America	Emerging Markets Communications LLC	Engineering and research services	1,087,618.01
United States of America	Emerging Markets Communications LLC	Financial and insurance services	274,447.08
United States of America	Emerging Markets Communications LLC	IT and communications equipment	224,099.88
United States of America	Encotech Inc dba EEC USA	Building and maintenance services	93,000.00
United States of America	Encotech Inc dba EEC USA	Management and admin services	924,508.00
United States of America	Extra Packaging LLC	Medical equipment	70,235.00
United States of America	Family Health International	Engineering and research services	371,463.00
	FIELD INTELLIGENCE, LLC	Management and admin services	188,932.26
United States of America		-	
United States of America	Fitch Consulting 11.0	Management and admin services	202,563.40
United States of America	Fitch Consulting LLC		
United States of America United States of America	Fitch Consulting LLC Forrest Solutions	Management and admin services	789,116.91
United States of America	<u> </u>	Management and admin services Engineering and research services	
United States of America United States of America United States of America	Forrest Solutions Foundation for Learning Equality	Engineering and research services	110,400.00
United States of America United States of America United States of America United States of America	Forrest Solutions Foundation for Learning Equality Franklin Covey	Engineering and research services Engineering and research services	110,400.00 34,229.74
United States of America	Forrest Solutions Foundation for Learning Equality Franklin Covey Gaumard Scientific Company Inc	Engineering and research services Engineering and research services Musical instruments and arts and crafts	110,400.00 34,229.74 160,173.30
United States of America	Forrest Solutions Foundation for Learning Equality Franklin Covey Gaumard Scientific Company Inc Global Health Liaisons LLC	Engineering and research services Engineering and research services Musical instruments and arts and crafts Engineering and research services	160,173.30 157,898.00
United States of America	Forrest Solutions Foundation for Learning Equality Franklin Covey Gaumard Scientific Company Inc	Engineering and research services Engineering and research services Musical instruments and arts and crafts	110,400.00 34,229.74 160,173.30 157,898.00
United States of America	Forrest Solutions Foundation for Learning Equality Franklin Covey Gaumard Scientific Company Inc Global Health Liaisons LLC	Engineering and research services Engineering and research services Musical instruments and arts and crafts Engineering and research services	110,400.00 34,229.74 160,173.30 157,898.00 124,601.00
United States of America	Forrest Solutions Foundation for Learning Equality Franklin Covey Gaumard Scientific Company Inc Global Health Liaisons LLC Global Health Liaisons LLC	Engineering and research services Engineering and research services Musical instruments and arts and crafts Engineering and research services Management and admin services	110,400.00 34,229.74 160,173.30



Location of supplier	Supplier name	Category description	PO value (USD)
UNICEF continued United States of America	GRM Information Management	Editorial, design, graphic services	30,000.00
United States of America	Helen Keller International	Engineering and research services	49,696.00
United States of America	Hewlett Packard	IT and communications equipment	1,246,531.63
United States of America	Human Network International	Engineering and research services	53,557.00
United States of America	Humanitas Global Development LLC	Engineering and research services	49,656.09
United States of America	ICF Macro Inc	Editorial, design, graphic services	251,236.66
United States of America	ICF Macro, Inc.	Engineering and research services	484,856.00
United States of America	ICF Resources LLC	Engineering and research services	47,880.00
United States of America	immixTechnology Inc	IT and communications equipment	606,645.50
United States of America	Infor (Us), Inc	IT and communications equipment	32,982.58
United States of America	Inform. Man. & Mine Action Progs. Inc	Engineering and research services	622,144.00
United States of America	Infosys Public Services Inc	Engineering and research services	324,167.00
United States of America	Innovapptive Inc	Engineering and research services	61,175.32
United States of America	Innovations for poverty action IPA	Engineering and research services	38,783.35
United States of America	INSEAD	Management and admin services	75,600.00
United States of America United States of America	Int. Center for Research on Women Integration Partners Corporation	Engineering and research services IT and communications equipment	134,000.00 38,762.34
United States of America	Intellignos, LLC	Engineering and research services	66,756.23
United States of America	International Business Machines	IT and communications equipment	236,943.54
United States of America	International Centre for Missing an	Management and admin services	46,992.00
United States of America	International Food Policy Research Institute	Engineering and research services	124,153.00
United States of America	Ipsos Public Affairs LLC	Engineering and research services	463,057.15
United States of America	J Marshall Event Production Inc	Management and admin services	30,347.00
United States of America	Johns Hopkins University	Editorial, design, graphic services	36,615.00
United States of America	Johns Hopkins University	Engineering and research services	86,946.13
United States of America	Johns Hopkins University	Management and admin services	799,816.00
United States of America	Jonas Software USA LLC	Engineering and research services	48,075.00
United States of America	Kimetrica LLC	Engineering and research services	370,415.00
United States of America	Lauster and Radu Architects PC	Building and maintenance services	229,402.00
United States of America	Level 3 Communications Llc	Engineering and research services	43,250.00
United States of America United States of America	LinkedIn Corporation LLamasoft Inc	Management and admin services	90,146.87 79,980.00
United States of America	M Cooper Associates Inc	Engineering and research services Engineering and research services	60,748.83
United States of America	M&D Consulting Inc	Management and admin services	67,290.50
United States of America	M&R Strategic Services, Inc	Editorial, design, graphic services	95,224.00
United States of America	Maestral International LLC	Engineering and research services	242,267.00
United States of America	Maestral International LLC	Management and admin services	98,762.00
United States of America	Maestral International LLC	Travel, food and lodging	102,132.00
United States of America	Mana Nutritive Aid Products Inc	Medical equipment	10,598,832.00
United States of America	Management & Development Consulting Inc	Editorial, design, graphic services	164,646.00
United States of America	Management & Development Consulting Inc	Engineering and research services	129,770.25
United States of America	Management & Development Consulting Inc	Management and admin services	384,698.00
United States of America	Management And Development	Management and admin services	60,264.52
United States of America	Management Systems International, I	Engineering and research services	286,530.80
United States of America	Manhattan Information Systems Inc	IT and communications equipment	522,063.25
United States of America	Manitou Inc	Engineering and research services	183,503.13
United States of America United States of America	McCann Global Health Merck & Co Inc	Management and admin services Pharmaceuticals, contraceptives, vaccines	590,650.00 32,666,265.14
United States of America	Microsoft Corporation	IT and communications equipment	3,754,216.61
United States of America	Millennium Promise Alliance Inc.	Management and admin services	741,899.60
United States of America	Mirum Inc	Management and admin services	2,323,229.00
United States of America	National Center for Civic Innovatio	Management and admin services	164,786.00
United States of America	Nollywood Workshops	Management and admin services	256,267.27
United States of America	Northern Lights Direct Ltd.	Management and admin services	1,200,000.00
United States of America	Nyaruka	Editorial, design, graphic services	126,250.00
United States of America	Nyaruka	Engineering and research services	601,900.00
United States of America	Nyaruka	Management and admin services	89,500.00
United States of America	Ohio University	Engineering and research services	111,469.48
United States of America	Ohio University	Management and admin services	388,605.24
United States of America	Omega World Travel	Travel, food and lodging	397,057.00
United States of America	One Dream Sound Corporation	Travel, food and lodging	67,324.50
United States of America	ONE UN New York	Travel, food and lodging	49,601.90
United States of America United States of America	Oracle America Inc Orasure Technologies Inc	IT and communications equipment Medical equipment	318,197.87 333,000.00
United States of America	Pangaia Partners LLC	Engineering and research services	110,000.00
United States of America	Patricia & Vincent Enterprises Inc	Editorial, design, graphic services	78,477.46
United States of America	PCI Media Impact	Editorial, design, graphic services	47,612.00
United States of America	PCI Media Impact	Management and admin services	1,270,247.00
United States of America	Pfizer Inc	Pharmaceuticals, contraceptives, vaccines	290,989,657.00
United States of America	Planson International Corp	IT and communications equipment	3,233,106.74
United States of America	Planson International Corp	Office equipment	86,708.00
United States of America	Policy Analysts LLC	Management and admin services	38,500.00
United States of America	Polycom Inc.	Office equipment	297,426.98
United States of America	POPULATION COUNCIL	Engineering and research services	117,971.00
United States of America	POPULATION COUNCIL	Management and admin services	56,614.00
United States of America	Population Media Center Inc	Editorial, design, graphic services	100,000.00
United States of America	Prime for Results International	Engineering and research services	59,500.00
United States of America	Prime for Results International	Management and admin services	32,876.00
United States of America United States of America	Procter & Gamble Co Purpose Campaigns LLC	Laboratory and testing equipment Editorial, design, graphic services	1,404,729.60 150,000.00
United States of America	Purpose Campaigns LLC Purpose Campaigns LLC	Management and admin services	1,094,599.00
United States of America	Quansys Biosciences Inc	Laboratory and testing equipment	238,530.00
United States of America	Quark Software, Inc.	Engineering and research services	297,318.00
United States of America	Quoin Inc	Engineering and research services	569,993.90



Location of supplier	Supplier name	Category description	PO value (USD)
UNICEF continued	Pain Parrol Communication LLC	Editorial design graphic convices	100 120 00
United States of America United States of America	Rain Barrel Communication LLC Rain Barrel Communication LLC	Editorial, design, graphic services Management and admin services	108,139.00 208,849.50
United States of America	Rapid Access Communication	IT and communications equipment	37,768.59
United States of America	Redi4Change Llc	Editorial, design, graphic services	488,068.00
United States of America	Regents of the University of Califo	Engineering and research services	49,383.00
United States of America	Regents of the University of Minnes	Management and admin services	147,156.00
United States of America	Results for Development Institute I	Management and admin services	305,037.00
United States of America	Retractable Technologies Inc	Medical equipment	1,440,000.00
United States of America	Rivanna Strategy	Management and admin services	39,130.00
United States of America	RJL Resources Inc	Management and admin services	214,887.45
United States of America	Robert Half International Inc	Management and admin services	183,116.70
United States of America United States of America	RR DONNELLEY and SONS COMPANY RTI International	Published products Engineering and research services	1,361,072.72
United States of America	Salvage Communications LLC	Editorial, design, graphic services	471,485.00 31,622.66
United States of America	SAMASOURCE INC	Engineering and research services	75,000.00
United States of America	SAP America Inc	IT and communications equipment	2,033,876.39
United States of America	SEI Holding Group Inc	Management and admin services	196,950.00
United States of America	SHI International Corp	IT and communications equipment	445,499.59
United States of America	SIATARA INC	Engineering and research services	59,252.86
United States of America	Silverman Facilitation and Learning International	Engineering and research services	185,258.00
United States of America	SkillSoft Corporation	Management and admin services	117,704.10
United States of America	Softerware Inc	Engineering and research services	160,570.00
United States of America	Softerware Inc	Management and admin services	215,710.00
United States of America	Souktel Inc	Engineering and research services	77,500.00
United States of America	Souktel Inc	Management and admin services	118,250.00
United States of America	Stanton-Hill Research, LLC.	Engineering and research services	90,000.00
United States of America	Stone security Engineering PC	Building and maintenance services	188,040.00
United States of America	Stratman LLC	Engineering and research services	163,002.00
United States of America	Stratman LLC	Management and admin services	668,910.76 365,555.00
United States of America United States of America	Sundanzer Refrigeration Inc	Medical equipment Engineering and research services	1,690,984.00
United States of America	Sungard Availability Services LP Swift Scrl	Financial and insurance services	69,544.44
United States of America	Sword Group	Engineering and research services	389,396.00
United States of America	Symantec Corp	IT and communications equipment	196,800.00
United States of America	Tabatchnick Fine Foods Inc	Medical equipment	409,976.68
United States of America	TARGET ANALYTICS	Engineering and research services	202,117.50
United States of America	Teachers College	Engineering and research services	36,744.00
United States of America	TEIKOKU DATABANK AMERICA, INC.	Engineering and research services	71,048.00
United States of America	The American Scandinavian Foundatio	Travel, food and lodging	41,286.00
United States of America	The Ariston Group	Editorial, design, graphic services	53,453.00
United States of America	The Bassiouni Group	Editorial, design, graphic services	57,631.60
United States of America	The Bassiouni Group	Engineering and research services	172,142.60
United States of America	The Bassiouni Group	Management and admin services	187,747.00
United States of America	The George Washington University	Engineering and research services	214,833.00
United States of America	The Gorkana Group	Management and admin services	145,000.00
United States of America	THE HUMAN STORY INC	Management and admin services	85,982.00
United States of America	The Northern Trust Company	Financial and insurance services	50,000.00
United States of America United States of America	THE POPULATION COUNCIL The University of North Carolina at Chapel Hill	Engineering and research services Engineering and research services	37,018.00 49,077.90
United States of America	The Water Institute	Engineering and research services	98.983.00
United States of America	The Weeks Lerman Group	Published products	67,176.00
United States of America	The Write Way Inc.	Editorial, design, graphic services	39,940.00
United States of America	Thoughtworks Inc	Engineering and research services	262,255.36
United States of America	Time Equities Inc	Management and admin services	443,625.34
United States of America	Tivix Inc	Engineering and research services	344,645.65
United States of America	Trigyn Technologies Inc.	Engineering and research services	43,036.00
United States of America	Trustees of Columbia University	Engineering and research services	84,925.00
United States of America	UltiSat Inc.	Engineering and research services	57,078.00
United States of America	United Nations	Motor vehicles and parts	385,025.10
United States of America	United Nations Development Corporation	Management and admin services	1,507,772.59
United States of America	University of Pennsylvania	Management and admin services	183,164.11
United States of America	Varidesk LLC	Office equipment	61,067.00
United States of America	VIACOM INTERNATIONAL MEDIA NETWORKS	Management and admin services	80,000.00
United States of America	Visual Magnetics	Editorial, design, graphic services	67,730.70
United States of America United States of America	Vmware Inc Vyr Computer Services Inc	IT and communications equipment Engineering and research services	89,573.37 72,722.48
United States of America	Waldners Business Environment	Building and maintenance services	168,745.79
United States of America	Wall Street Language DBA Rennert	Editorial, design, graphic services	36,325.00
United States of America	Water Missions International	Building and maintenance services	577,038.00
United States of America	We Care Solar	IT and communications equipment	259,150.00
United States of America	Webucator Inc.	Management and admin services	91,200.00
United States of America	Winshuttle Inc	IT and communications equipment	87,301.55
United States of America	Wisconsin Aluminum Foundry Co Inc	Medical equipment	753,079.68
United States of America	Words For The World Llc	Editorial, design, graphic services	50,985.00
United States of America	Yale University	Management and admin services	65,776.00
Uruguay	Consultora Tramas Podesta y Rodrigu	Management and admin services	64,304.31
Uruguay	ESECE SOCIEDAD RESPONSABILIDAD LIMI	Management and admin services	191,689.89
Uruguay	Meralir SA	Published products	137,029.83
Uruguay	Renier S.A.	Editorial, design, graphic services	38,651.23
Uruguay	SITC SRL	Engineering and research services	52,081.27
Uruguay	Synapsis S A	Management and admin services	120,743.65
Uruguay	Teomac SA	Management and admin services	283,073.91
Uruguay	Tiempost Uruguay SA	Management and admin services	61,490.16
Uruguay	Wasabi Publicidad Ltda	Management and admin services	40,044.55



Location of supplier UNICEF continued	Supplier name	Category description	PO value (USD)
	Work Office SA	Management and admin services	103,998.18
Uruguay		Management and admin services	
Uzbekistan	Es-Print Private Firm	Published products	57,852.53
Uzbekistan	Jurabek Print Ltd	Published products	95,355.10
Uzbekistan	Megamax Travel LLC	Travel, food and lodging	246,958.67
Uzbekistan	Omega Alfa Shans	Travel, food and lodging	189,223.30
Vanuatu	ADRA Vanuatu	Building and maintenance services	171,246.64
Vanuatu	Jacko s Handyman Services	Building and maintenance services	46,769.85
Vanuatu	Kilson Home Construction	Building and maintenance services	45,933.01
		•	
Vanuatu	MIKADO LIMITED	Management and admin services	119,771.86
Vanuatu	World Vision Vanuatu	Building and maintenance services	572,943.75
Venezuela (Bolivarian Republic of)	Consultor e Inversiones	Management and admin services	43,203.31
Viet Nam	Cong ty co phan To He	Editorial, design, graphic services	34,466.44
Viet Nam	Phu Sy Printing Company	Published products	37,008.03
Viet Nam	Trung tam Dich vu Khoa hoc ky thuat	Medical equipment	65,470.52
Viet Nam	Truong Dai Hoc Y Te cong cong	Engineering and research services	38,995.00
Yemen	Abdulkareem Al-Hazwara Corp	Building and maintenance services	34,312.00
Yemen	Abdullah Dahan Wadeah Corp.	Building and maintenance services	36,997.50
Yemen	Abdullah Hadi Qasem Dokhan corp.	Building and maintenance services	68,767.18
Yemen	Abdullah Hussien Molahi Corp.	Building and maintenance services	114,690.00
Yemen	Abdulwali Al-Khawlani Corp.	Building and maintenance services	148,911.00
Yemen	Abo Mobarak For Contracting	Building and maintenance services	34,177.00
	•	ŭ	
Yemen	Al-Adel for General Trading	Musical instruments and arts and crafts	661,093.18
Yemen	Al-Adel for General Trading	Tools and general machinery	553,581.77
Yemen	Al-Athwari Contracting Center	Building and maintenance services	92,417.24
Yemen	Al-Athwari Contracting Center	Public order and security services	594,957.90
Yemen	Al-Awadhi Furniture & General Service	Musical instruments and arts and crafts	805,059.28
	Al-Awadhi Furniture & General Service		
Yemen		Tools and general machinery	503,430.68
Yemen	Al-Awadhi Furniture & General Service	Transportation, storage, mail services	42,773.13
Yemen	Al-Jeel Al-Jadeed Group	Musical instruments and arts and crafts	32,692.50
Yemen	Al-Noor For Printing & Paper	Published products	140,443.41
Yemen	Al-Sayaghi Printing Press	Published products	132,525.53
Yemen	Al Hadi For Transportation	Fuels and lubricants etc.	44,204.92
	·		
Yemen	Al Husn Contracting Office	Building and maintenance services	63,868.72
Yemen	Alashaer Office for Contracting	Building and maintenance services	52,948.55
Yemen	Ali Ahmed Abdo Al- Hababi Corp.	Building and maintenance services	34,266.50
Yemen	Ali Ali Shaea Ziad Corp.	Building and maintenance services	70,001.00
Yemen	Ali Hussien Ali Al-Hudaigi Corp.	Building and maintenance services	68,153.00
Yemen	Ali Naser Mohamed Alwagdi Corp	Building and maintenance services	42,796.91
		-	
Yemen	Almazen for Computer Accessories	IT and communications equipment	85,491.00
Yemen	AlMokren for Contracting and genera	Building and maintenance services	51,018.50
Yemen	Alnada Center for General Service	Transportation, storage, mail services	147,373.74
Yemen	ALNEBRAS PRINTING PRESS	Published products	82,983.11
Yemen	Arab Furniture Manufacturing Co	Office equipment	607,984.94
Yemen	Asharq Masaood International	IT and communications equipment	34,901.04
	AT AND Alasalah Office		
Yemen		Building and maintenance services	131,875.00
Yemen	Awlad Abuhassan Comp.	Transportation, storage, mail services	194,215.11
Yemen	Bilal Al-Hubaishi for Trading & Agencies	Musical instruments and arts and crafts	121,748.92
Yemen	Bilal Al-Hubaishi for Trading & Agencies	Tools and general machinery	990,167.21
Yemen	Bilal Al-Hubaishi for Trading & Agencies	Transportation, storage, mail services	39,536.28
Yemen	Design Art Presses	Published products	159,938.20
		•	•
Yemen	Digital Technology	IT and communications equipment	66,569.83
Yemen	Dotnotion	Engineering and research services	149,500.00
Yemen	Eco Systems	Tools and general machinery	1,094,194.50
Yemen	Engineering Consultancy Center	Building and maintenance services	75,075.00
Yemen	Fara Saleh Al-Owiary co.	Building and maintenance services	110,384.20
	•	•	
Yemen	Furniture & School Equipment Sector	Office equipment	641,084.65
Yemen	Hezam Ali Hezam Zeyad Corp.	Building and maintenance services	70,628.00
Yemen	KPMG Yemen Mejanni and Co	Financial and insurance services	103,273.00
Yemen	MAM INTERNATIONAL CORP.	IT and communications equipment	34,451.00
Yemen	Masters for Health & Safety Service	Building and maintenance services	286,980.28
Yemen	Mohammad Ali Zeyad Office	Building and maintenance services	93,320.00
	•		
Yemen	Mohammed Ahmed Saad Amran Co.	Building and maintenance services	102,530.21
Yemen	Multaka Al-Karat for Marketing	Tools and general machinery	82,720.00
Yemen	Nabil Alarami Contracting Corporiti	Building and maintenance services	101,414.00
Yemen	National Modern Factory for Office	Office equipment	532,767.00
Yemen	Onex Design and Advert	Apparel, luggage and personal care	155,097.00
Yemen	Orphan's Development Foundation	Office equipment	737,812.69
Yemen	PC Sana'a Company	IT and communications equipment	194,900.00
Yemen	PERCENT Corporation for	Engineering and research services	288,694.43
Yemen	Prodigy Systems	Engineering and research services	1,395,397.00
Yemen	Safer Yemen Company	Editorial, design, graphic services	418,286.47
Yemen	SEINA FOR GEN.TRADE & AGENCIES	Office equipment	102,730.00
Yemen	Silver Filters Co		
		Tools and general machinery	575,220.50
Yemen	Smart Power for Importing	Tools and general machinery	42,000.00
Yemen	Stallion Security & Safety Services	Public order and security services	586,051.95
Yemen	TELEYEMEN	Engineering and research services	296,511.60
Yemen	Thula Office for Eng. & Building	Building and maintenance services	38,744.00
Yemen	<u> </u>	<u> </u>	76,300.00
	Universal Eagles for Security	Apparel, luggage and personal care	
Yemen	Universal Yemen For Logistic Support And Consti	<u> </u>	158,551.06
Yemen	World View for Media Services	Engineering and research services	163,090.36
Yemen	Worldlink International	Fuels and lubricants etc.	50,985.06
Yemen	Worldlink International	Transportation, storage, mail services	531,200.95
Yemen	Yemen Petroleum Company	Fuels and lubricants etc.	126,288.00
	· •		
Yemen	Yempac Cargo Co.	Transportation, storage, mail services	83,944.87



Location of supplier UNICEF continued	Supplier name	Category description	PO value (USD)
Yemen	Yousif Abdullah Al-Sanaani Corp.	Building and maintenance services	34,411.00
Zambia	A+ Urban Technics Ltd	Building and maintenance services	1,675,813.97
Zambia	A+ Urban Technics Ltd	Management and admin services	92,565.59
Zambia	ALIBOATS ZAMBIA LTD	Motor vehicles and parts	38,982.56
Zambia	ANDEES HARDWARE	Apparel, luggage and personal care	67,423.37
Zambia	ANDEES HARDWARE	Tools and general machinery	36,754.61
Zambia	Andrew Chitembo Consultancy	Management and admin services	69,148.00
Zambia	ANSCO Ground Water Ltd	Building and maintenance services	189,872.52
Zambia	ANSCO Ground Water Ltd	Engineering and research services	172,320.37
Zambia Zambia	Bebrin Investments Limited Brand Power Business Solutions	Building and maintenance services	610,825.07 40,003.59
Zambia	Brand Power Business Solutions Brand Power Business Solutions	Apparel, luggage and personal care Musical instruments and arts and crafts	57,777.60
Zambia	Camland Construction Ltd	Building and maintenance services	644,894.44
Zambia	CENTRAL CLOTHING FACTORY	Apparel, luggage and personal care	37,108.13
Zambia	Chaminuka Lodge	Travel, food and lodging	56,278.81
Zambia	China Gansu Engineering Corporation Ltd	Building and maintenance services	512,449.60
Zambia	Deloitte Touche	Financial and insurance services	50,193.90
Zambia	Edinburg Hotel	Travel, food and lodging	45,730.79
Zambia	EXP Zambia Limited	Editorial, design, graphic services	322,699.73
Zambia	Genius Construction Services Limite	Building and maintenance services	1,015,725.44
Zambia	GUARDIAN MOTORS LTD	Motor vehicles and parts	116,009.20
Zambia	Image Promotions	Travel, food and lodging	49,411.04
Zambia	JESMIC INVESTMENTS LIMITED	Building and maintenance services	655,969.49
Zambia	JSI R&T Institute USAID Discover	Tools and general machinery	130,996.14
Zambia	KAMPE INVESTMENTS LTD	Building and maintenance services	852,370.10
Zambia	LAMISE INVESTMENTS LTD	Motor vehicles and parts	633,629.43
Zambia	Legacy Lodge	Travel, food and lodging	108,734.46
Zambia	Lusaka Labour Services	Building and maintenance services	36,137.52
Zambia	Melcome Marketing and Distributors	Apparel, luggage and personal care	50,135.41
Zambia	Melcome Marketing and Distributors	Tools and general machinery	36,116.82
Zambia	Metmin Limited	Laboratory and testing equipment	542,813.71
Zambia	Metmin Limited	Tools and general machinery	75,556.91
Zambia Zambia	Mobile City General Dealers Ltd New Horizon Printing Press	IT and communications equipment Published products	45,071.45 169,176.89
Zambia	Pharmanova Zambia Ltd	Tools and general machinery	32,676.57
Zambia	PJP ASSOCIATES LTD	Engineering and research services	47,643.51
Zambia	Plan Net Jobbing Ltd	Apparel, luggage and personal care	30,703.29
Zambia	PREMIUM INNOVATION RESOURCES	Building and maintenance services	547,929.73
Zambia	Priluc Industrial Supplier Ltd	Building and maintenance services	492,471.96
Zambia	Proprint Ltd	Apparel, luggage and personal care	35,179.83
Zambia	Proprint Ltd	Published products	517,289.67
Zambia	Reliance Technology Ltd	Office equipment	171,093.80
Zambia	Sounds Investments Ltd	Structures, construction components	57,841.60
Zambia	THYLIA INVESTMENT LTD	Apparel, luggage and personal care	241,936.64
Zambia	VERSAFILE ENTERPRISES LTD	Apparel, luggage and personal care	73,017.96
Zambia	VERSAFILE ENTERPRISES LTD	Musical instruments and arts and crafts	47,587.55
Zambia	Zambezi Drilling & Exploration Ltd	Building and maintenance services	852,634.79
Zambia	Zambia Flying Doctor Service	IT and communications equipment	152,665.94
Zimbabwe	Axis Solutions P/L	Management and admin services	36,277.57
Zimbabwe	Benedetto Trading Pvt Ltd	Tools and general machinery	41,055.00
Zimbabwe	Blue Gold Drilling	Management and admin services	43,644.54
Zimbabwe	Bluetek Investments P/L	Medical equipment	40,968.70
Zimbabwe	Burco Zimbabwe Pvt Ltd	Management and admin services	67,986.10
Zimbabwe	CASCADE CONSULTING ENGINEERS	Building and maintenance services	116,065.00
Zimbabwe	China JX International Engineering	Management and admin services	533,124.00
Zimbabwa	Conduit Investments (Pvt) Ltd	Building and maintenance services	332,998.70
Zimbabwe Zimbabwe	Conduit Investments (Pvt) Ltd Crown Agents Zimbabwe	Management and admin services Management and admin services	206,713.91 17,490,831.18
Zimbabwe	Data Control Systems t/a Liquid	Engineering and research services	46,200.00
Zimbabwe	DDNS Security Operations Pvt Ltd	Public order and security services	10,298,461.05
Zimbabwe	Deloitte Advisory Services Pvt Ltd	Engineering and research services	452,193.95
Zimbabwe	Deloitte Advisory Services Pvt Ltd	Management and admin services	137,486.40
Zimbabwe	DIRECTORY PUBLISHERS	Published products	278,530.00
Zimbabwe	Easygas Dot Com (Private) Limited	Fuels and lubricants etc.	102,397.19
Zimbabwe	Energy Resources Africa	Building and maintenance services	204,797.76
Zimbabwe	Energy Resources Africa	Management and admin services	236,561.67
Zimbabwe	Impact Research International	Engineering and research services	121,427.90
Zimbabwe	Intercom Motor Spares PL	Management and admin services	60,000.00
Zimbabwe	J & P Security Services	Public order and security services	344,390.15
Zimbabwe	JIMAT DEVELOPMENT CONSULTANTS	Management and admin services	99,944.50
Zimbabwe	Manica Bikes (Pvt) Limited	Motor vehicles and parts	363,474.00
Zimbabwe	Mega Pak Zimbabwe Pvt Ltd	Tools and general machinery	49,700.00
Zimbabwe	Multiforce Contractors (Pvt) Ltd	Building and maintenance services	1,030,112.85
Zimbabwe	Muthengo Development Studies	Management and admin services	100,080.90
Zimbabwe	National Generics T/A Greenwood Wholesalers	Tools and general machinery	75,000.00
Zimbabwe	Oakbrook Investments t/a The Paper Place	Published products	90,080.00
Zimbabwe	Ort Enterprises Pvt Ltd	Office equipment	31,239.14
Zimbabwe	Ort Enterprises Pvt Ltd	Published products	110,868.38
Zimbabwe	Pacprint Pvt Ltd	Office equipment	85,934.78
Zimbabwe	Pacprint Pvt Ltd	Published products	49,334.29
Zimbabwe	Print Dynamix (Pvt) Ltd	Published products	144,315.40
Zimbabwe	Printworks Pvt Ltd	Published products	41,090.00
Zimbabwe	Priority Printers Publishing	Published products	37,470.00
Zimbabwe	Tencraft Construction	Building and maintenance services	465,610.55



Location of supplier UNICEF continued	Supplier name	Category description	PO value (USD)
Zimbabwe	Tensor System Private Limited	Building and maintenance services	274,745.63
Zimbabwe	Tensor System Private Limited	Management and admin services	192,076.55
Zimbabwe	Tzircalle Bros	Building and maintenance services	319,344.03
Zimbabwe	Tzircalle Bros	Management and admin services	35,484.68
Zimbabwe	United Refineries Limited	Tools and general machinery	132,399.08
Zimbabwe	V & W Engineering	Tools and general machinery	1,735,341.67
Zimbabwe	Volker Huls	Engineering and research services	30,000.00
Zimbabwe	Washroom Care Hygiene Systems	Building and maintenance services	115,327.20
Zimbabwe	Waverley Plastics P/L	Tools and general machinery	53,824.40
Zimbabwe	WILLOWVALE MOTOR INDUSTRIES	Management and admin services	68,274.12
Zimbabwe	Zuva Petroleum (Pvt)Limited	Fuels and lubricants etc.	501,000.00
UNIDO	(,,		50.1,000.00
Afghanistan	United Nations World Food Programme	Building and maintenance services	39,838.98
Algeria	Centre National des Technologies	Environmental services	205,656.00
Arab countries	Business Excellence Services	Management and admin services	180,384.85
Armenia	Enterprise Incubator Foundation EIF	Politics and civic affairs services	43,756.02
Armenia	Suren Ani LLC	Farming, fishing equipment	52,379.14
Armenia	UNDP ARMENIA	Farming, fishing, forestry services	397,553.07
Armenia	Waste Research Center State	Environmental services	338,114.70
Australia	AMC Search LTD	Education and training services	164,885.60
Austria	ALLPLAN GmbH	Politics and civic affairs services	82,984.00
Austria	Amex Export Import GmbH	Laboratory and testing equipment	
		, , , ,	129,383.46
Austria	Arktis Schneeraeumung GesmbH	Building and maintenance services	76,670.00
Austria	Atos IT Solutions and Services GmbH	Engineering and research services	128,523.13
Austria	Bacon Gebaeudetechnik GmbH	Building and maintenance services	292,741.03
Austria	Bauschutz GmbH und Co KG	Building and maintenance services	63,140.00
Austria	Beton und Tiefbau Technik GmbH DO N	Building and maintenance services	73,734.04
Austria	Carlson WagonLits	Travel, food and lodging	3,817,264.00
Austria	Caverion Oesterreich GmbH	Building and maintenance services	67,062.41
Austria	Common Sense eLearning and Training	Education and training services	40,977.63
Austria	ConPlusUltra GmbH	Politics and civic affairs services	80,805.92
Austria	Elektro Polst GmbH	Building and maintenance services	599,728.06
Austria	Elin GmbH Co KG	Building and maintenance services	288,187.16
Austria	Elkatec Consult Engineering GmbH	Building and maintenance services	49,113.90
Austria	EXPOXX Messebau GmbH	Management and admin services	76,666.81
Austria	Felder KG	Industrial manufacturing machinery	126,796.93
Austria	Gaschnitz GmbH	Editorial, design, graphic services	54,511.02
Austria	GLAS LOLEY LUKAS KONSTRUKTIVER	Building and maintenance services	60,163.40
Austria	Held and Francke Baugesellschaft mb	Building and maintenance services	453,897.80
Austria	IAKW Austria Center	Public sector related services	7,379,262.00
Austria	IB Ronge Stria GmbH	Building and maintenance services	84,228.76
Austria	Ing Josef Schaffer	Building and maintenance services	110,681.71
	•		
Austria	Inteco Special Melting Technologies	Engineering and research services	123,802.03
Austria	International Institute for	Environmental services	1,492,778.43
Austria	ISS Servisystem GesmbH	Industrial cleaning services	1,927,356.92
Austria	Kapsch Business Com AG	Building and maintenance services	101,944.20
Austria	Kone Aktiengesellschaft	Building and maintenance services	522,600.90
Austria	Lechner Partner Ingenieure GmbH	Building and maintenance services	48,708.00
Austria	MA 48 Magistrat der Stadt Wien	Building and maintenance services	81,180.00
Austria	NOV24 eU	Education and training services	40,590.00
Austria	Open Text Software Austria GmH	Engineering and research services	35,956.42
Austria	Otis GmbH	Building and maintenance services	300,838.12
Austria	PKE Electronics AG	Building and maintenance services	184,910.00
Austria	Porr Bau GmbH	Building and maintenance services	143,131.03
Austria	PTS Kaelte und Klimatechnik Service	Building and maintenance services	42,394.00
Austria	Renewable Energy and Energy	Engineering and research services	257,832.19
Austria	Renewable Energy and Energy	Management and admin services	80,909.40
Austria	SAP Oesterreich GmbH	Engineering and research services	358,966.13
Austria	Saubermacher Dienstleistung AG	Building and maintenance services	31,570.00
Austria	Schindler Aufzüge und Farhtreppen	Building and maintenance services	366,418.81
Austria	SCHNEIDER TORSYSTEME GESMBH	Building and maintenance services	32,916.69
Austria	Schrack Seconet Sicherheits und	Building and maintenance services	184,910.00
Austria	Universitaet fuer angewandte Kunst	Building and maintenance services	32,462.98
Austria	Vasko Partner Ingenieure	Building and maintenance services	85,594.84
Austria	VWR International GmbH	Financial and insurance services	35,694.49
Austria	VWR International GmbH	Laboratory and testing equipment	117,889.78
Austria	WertGAS GmbH	Management and admin services	38,244.80
Austria	WNT Telecommunication GmbH	Public sector related services	45,100.00
Azerbaijan	EL Company LTD	Transportation, storage, mail services	31,676.17
-	PRAN Dairy Ltd	Industrial manufacturing services	704,970.29
Bangladesh Belarus	JIME	•	
Belgium		Politics and civic affairs services	85,807.26 153.060.40
Belgium	Euro Consultants SA	Farming, fishing, forestry services	153,069.40
Belgium	Ghent University	Engineering and research services	90,071.01
Belgium	Vlaams Instituut voor Biotechnologi	Engineering and research services	175,890.00
Benin	Bureau de Restructuration et de	Management and admin services	34,865.74
Benin	MINISTERE DU CADRE DE VIE ET DU	Environmental services	134,714.15
Bolivia (Plurinational State of)	Min of Environment and Water MoEW	Environmental services	304,609.21
Brazil	Hotur Administracao e Participacao	Management and admin services	49,854.49
Cambodia	Department of Environmental Educati	Environmental services	119,911.10
Canada	Artisanal Gold Council	Environmental services	368,843.58
Canada	Cide	Management and admin services	94,618.96
Canada	Econoler	Financial and insurance services	145,276.88
Cariada			
Canada	MWI Consultants Inc	Mining and well drilling equipment	70,231.64



Location of supplier UNIDO continued	Supplier name	Category description	PO value (USD)
Chile	Biotecsur	Management and admin services	56,839.49
Chile	Chilealimentos	Environmental services	58,440.05
China	Beihang University	Management and admin services	35,800.38
China	BEIJING HOUSING SERVICE CORPORATION	Building and maintenance services	101,301.32
China	Beijing Normal University	Management and admin services	129,455.04
China	China Automotive Technology and	Management and admin services	37,018.08
China	China International Centre for	Management and admin services	31,794.49
China	CHINA SPECIAL EQUIPMENT INSPECTION	Politics and civic affairs services	4,084,887.41
China	Chinese Research Academy of	Environmental services	171,380.00
China	International Centre on Small Hydro	Farming, fishing, forestry services	427,265.86
China	International Centre on Small Hydro	Management and admin services	205,120.27
China	Jiangsu Scitury Allied Investment	Environmental services	90,777.28
China	Jiangsu Zhongtian Technology Co Ltd	Building and maintenance services	135,099.76
China	Lanpec Technologies Limited	Industrial manufacturing services	283,182.90
China	Millenary Manufacturing Industry	Building and construction machinery	66,538.28
China	Ministry of Environmental Protectio	Education and training services	30,073.40
China	Ministry of Environmental Protectio	Environmental services	18,574,476.49
China	Shanghai Sinhao M E Equiment Techno	Building and construction machinery	216,561.18
China	Society of Automotive Engineers of	Management and admin services	37,552.52
China	Useon Extrusion Machinery Co Ltd	Building and construction machinery	2,279,277.27
Colombia	ALLIANCE FOR RESPONSIBLE MINING	Environmental services	142,516.00
Colombia	Centro Nacional de Produccion mas L	Environmental services	142,967.00
Colombia	Ernst and Young SAS	Management and admin services	79,945.26
Colombia Colombia	UNIVERSIDAD NACIONAL DE COLOMBIA YOKOMOTOR SA	Education and training services	112,835.20
Congo	MINISTRY OF TOURISM AND ENVIRONMENT	Motor vehicles and parts Environmental services	30,588.01 156,646.15
Congo	WHO	Environmental services Environmental services	75,808.59
Côte d'Ivoire	ARCHICONCEPT	Environmental services Engineering and research services	329,842.72
Côte d'Ivoire	Cote d Ivoire Construction	Engineering and research services	1,709,350.89
Côte d'Ivoire	ECREAF TP	Engineering and research services	854,368.13
Côte d'Ivoire	ECREAF TP	Structures, construction components	505,765.45
Côte d'Ivoire	EMEB CI sari	Engineering and research services	1,154,649.46
Côte d'Ivoire	ETABLISSEMENT ETS KAMAL	Engineering and research services	489,531.52
Côte d'Ivoire	ETABLISSEMENT ETS KAMAL	Structures, construction components	515,987.13
Côte d'Ivoire	JFR Systems	Management and admin services	126,411.45
Côte d'Ivoire	MOOV	Management and admin services	90,200.00
Côte d'Ivoire	Net Telecom Sarl	Structures, construction components	374,617.10
Côte d'Ivoire	Prestige International	Structures, construction components	44,616.53
Croatia	EKONERG	Environmental services	189,022.54
Czechia	Dekonta AS	Environmental services	136,154.34
Czechia	Dekonta AS	Management and admin services	187,774.80
Czechia	EKOTEZ spol s r o	Industrial manufacturing machinery	301,072.49
Czechia	EKOTEZ spol s r o	Laboratory and testing equipment	61,081.07
Czechia	EKOTEZ spol s r o	Material handling machinery	61,971.70
Czechia	EKOTEZ spol s r o	Transportation, storage, mail services	152,149.35
Democratic Republic of the Congo	UNDP Democratic Rep of Congo	Management and admin services	74,891.48
Democratic Republic of the Congo	VERITCHAD	Politics and civic affairs services	44,448.12
Denmark	AGRAMKOW Fluid Systems	Transportation, storage, mail services	684,889.58
Denmark	Technical University of Denmark	Environmental services	195,198.00
Denmark	UNOPS	Motor vehicles and parts	76,847.69
Egypt	AGQ Labs and Technological Services	Farming, fishing, forestry services	33,714.67
Egypt	Agri Tech	Education and training services	34,417.59
Egypt	Alalameia Scales	Laboratory and testing equipment	50,458.65
Egypt	Biocore International	Management and admin services	34,201.80
Egypt	Cairo Center for Studies KATAM	Management and admin services	104,390.99
Egypt	Chemonics Egypt Consultants	Management and admin services	33,452.55
Egypt	Dcode	Management and admin services	34,746.01
Egypt	Egypt National Cleaner Production C	Electrical systems components	119,934.29
Egypt	Egyptian Environmental Affairs Agen	Management and admin services	248,107.73
Egypt	Hemaity	Education and training services	35,563.44
Egypt	IFP Egypt	Management and admin services	33,203.07
Egypt	Kernel IT Systems	Politics and civic affairs services	31,095.09
Egypt	Meristem for Agricultural Consultan	Education and training services	34,045.61
Egypt	Ministry of Agriculture	Education and training services	34,915.52
Egypt	Outreach Egypt Consultancy Royal Consultants	Editorial, design, graphic services	97,511.79
Egypt	,	Management and admin services	129,080.26
Ethiopia Finland	Cooperazione Internazionale COOPI Aika Group Oy	Farming, fishing, forestry services Industrial manufacturing machinery	126,270.98 75,214.17
Finland	Aika Group Oy Aika Group Oy	Security and safety equipment	86,007.11
France	APROCHIM Groupe CHIMIREC	Management and admin services	
France	Easycube 4 Trading	Furniture	319,235.05 110,564.45
France	Groupe Energies Renouvelables	Management and admin services	116,628.41
France	HYDROCONSEIL	Financial and insurance services	88,329.30
France	Organisation for Economic Cooperati	Management and admin services	45,100.00
France	SAS Smoove	Politics and civic affairs services	311,684.10
France	TREDI SA	Environmental services	170,601.78
Gabon	Ministere de l Economie Forestiere	Environmental services	146,259.30
Gambia	PURA	Management and admin services	81,721.20
Germany	AK Deutsche Handels und Beratungs G	Industrial manufacturing machinery	49,235.81
Germany	Deutsche Akkreditierungsstelle GmbH	Financial and insurance services	94,324.40
Germany	Envidatec GmbH	Engineering and research services	63,000.91
Germany	FICHTNER GmbH and CO	Management and admin services	36,027.23
Germany	GIZ Gmbh	Management and admin services	681,947.18
Germany	HEAT GmbH	Environmental services	45,610.62
			, .



Location of supplier UNIDO continued	Supplier name	Category description	PO value (USD)
Germany	INNOTECH Ingenieursgesellschaft mbH	Farming, fishing equipment	42,154.97
Germany	INTEGRATION Umwelt und Energie Gmb	Environmental services	66,748.00
Germany	LABSCO Laboratory Supply Company	Laboratory and testing equipment	375,980.81
Germany	LABSCO Laboratory Supply Company	Transportation, storage, mail services	83,171.67
Germany	NEMETSCHEK Allplan Deutschland GmbH	Building and maintenance services	71,536.54
Germany	Perspectives Climate Group GmbH	Politics and civic affairs services	54,769.44
Germany	ttz Bremerhaven	Environmental services	115,320.70
Ghana	Ghana Standards Authority	Education and training services	31,538.00
Ghana	SBA Capital Initiative	Management and admin services	39,572.54
Gibraltar	Toyota Gibraltar Stockholdings Ltd	Motor vehicles and parts	71,566.23
Greece	BQC Private Company	Engineering and research services	39,688.00
Guatemala	Fundacion Defensores de la Naturale	Environmental services	314,550.85
Guinea	Direction Nationale de	Environmental services	76,863.93
Guinea Guinea Bissau	GIGC sarlu	Management and admin services	259,153.62
¥ =::::== = :=====	Secretaria de Estado do Ambiente	Environmental services	109,227.69
Honduras	UTOH SERNA Unidad Tecnica De Ozono	Management and admin services	32,508.08
Hungary	Campden BRI Magyarorszag Nonprofit	Politics and civic affairs services	50,621.74
India	Amulfed Dairy Unit of GCMMF Ltd	Distribution equipment	35,990.33
India	ARCADIS INDIA PRIVATE LIMITED	Farming, fishing, forestry services	60,002.41
India India	Atandra Energy Pvt Ltd	Laboratory and testing equipment Environmental services	41,616.85
India	Central Power Research Institute CONFEDERATION OF INDIAN INDUSTRY		608,091.91
India	Confederation of indian industry Confeder of Indian Industry Hydbd	Farming, fishing, forestry services Environmental services	37,852.67 171,335.80
India	Federation of Indian Chamber of	Politics and civic affairs services	35,600.14
India	Gokula Education Foundation	Environmental services	704,538.82
India	Gujarat Cleaner Production Centre	Environmental services Environmental services	108,240.00
India	Hydraform India Pvt Ltd	Building and construction machinery	38,018.71
India	India International Centre	Management and admin services	146,908.60
India	Institute of Pesticide Formulation	Management and admin services	510,116.29
India	International Institute for Energy	Engineering and research services	62,063.73
India	Mahindra Consulting Engineers Ltd	Building and maintenance services	311,190.00
India	Mahindra Consulting Engineers Ltd	Management and admin services	362,868.29
India	National Botanical Research Institu	Management and admin services	1,741,226.42
India	PricewaterhouseCoopers Pvt Ltd	Politics and civic affairs services	98,065.44
Indonesia	Kementerian Perindustrian	Environmental services	41,197.01
Indonesia	UNDP INDONESIA	Management and admin services	59,241.40
Iran (Islamic Republic of)	DAYEREH Institute of Strategic Know	Editorial, design, graphic services	53,270.96
Iran (Islamic Republic of)	UNICEF	Building and maintenance services	67,948.72
Israel	WEITZ CENTER	Environmental services	131,945.46
Italy	Afros S p A	Building and construction machinery	238,482.62
Italy	Afros S p A	Industrial manufacturing machinery	754,130.09
Italy	BioFarm	Industrial manufacturing services	63,995.14
Italy	COBALM	Industrial manufacturing machinery	41,762.60
Italy	DAppolonia S p A	Management and admin services	128,963.45
Italy	EGA SRL	Building and construction machinery	493,419.74
Italy	EKOSYSTEM S R L	Mining and well drilling equipment	297,249.81
Italy	EKOSYSTEM S R L	Transportation, storage, mail services	151,978.67
Italy	Fondazione Giacomo Brodolini	Financial and insurance services	76,877.46
Italy	Food and Agriculture Organization F	Environmental services	56,705.66
Italy	Food and Agriculture Organization F	Management and admin services	532,412.72
Italy	Halieus	Farming, fishing, forestry services	91,184.89
Italy	Immobiliare Paola SRL	Management and admin services	48,708.00
Italy	MAGMA MACCHINE SRL	Building and construction machinery	40,374.54
Italy	NEW Tronic srl	Transportation, storage, mail services	49,345.61
Italy	Sea Marconi Technologies sas	Engineering and research services	216,019.98
Italy	Sicplant International	Engineering and research services	250,299.06
Italy	SIRI SRL	Transportation, storage, mail services	41,379.61
Italy	TEC MAC s r l	Chemicals	80,579.66
Japan	Ingerosec Corporation	Engineering and research services	509,075.58
Japan	International Center for	Management and admin services	35,365.66
Japan	Lilycolor Co Ltd Space Solution Dep	Furniture	32,430.32
Japan	MASE TOFU MACHINE CO LTD	Electrical systems components	160,152.07
Japan	MFCA	Environmental services	31,532.84
Japan	Mitokogyo Co Ltd	Tools and general machinery	55,451.66
Japan	Research Institute of Innovation	Management and admin services	169,936.80 58 833 55
Japan	THE JAPAN REFRIGERATION AND	Environmental services	58,833.55 78,513.00
Japan Jordan	UNITED NATIONS UNIVERSITY Agricultural Engineers Association	Management and admin services Education and training services	78,513.99 43,804.33
Jordan	Alfarez Co	Laboratory and testing equipment	157,141.38
Jordan	Gates of Comprehensive Quality	Management and admin services	93,547.98
Jordan	Royal Scientific Society	Environmental services	123,098.65
Kenya	ESTEC LIMITED	Laboratory and testing equipment	49,031.10
Kenya	Kenya Industrial Research	Management and admin services	152,943.12
Kenya	Kenya National Cleaner Production	Electrical systems components	128,625.20
Kenya	UNITED NATIONS OFFICE AT NAIROBI	Management and admin services	36,369.28
Kuwait	GULF Insulating Materials	Politics and civic affairs services	63,353.16
Kuwait	ISOFOAM Insulating	Politics and civic affairs services	76,344.68
Kuwait	Q Eighty United General Trading and	Laboratory and testing equipment	32,139.12
Kyrgyzstan	Ayaks Telomanit Ltd	Engineering and research services	32,717.48
Lao People's Democratic Republic	Cleaner Production Centre Laos	Politics and civic affairs services	32,508.08
Lao People's Democratic Republic	Pollution Control Department	Environmental services	186,921.70
Lebanon	AFNOR MIDDLE EAST	Politics and civic affairs services	102,246.21
Lebanon	BUMC Boustany United Machineries Co	Material handling machinery	39,555.94
Lebanon	Industrial Research Institute	Environmental services	167,808.08
			,,,,,,,,,,,,



Location of supplier UNIDO continued	Supplier name	Category description	PO value (USD)
Lebanon	Khatib and AlamiConsolidated	Management and admin services	153,335.49
Liberia	HUSSEIN WAZNI	Management and admin services	35,786.85
Madagascar	CMCS madagascar	Farming, fishing, forestry services	160,456.67
Malaysia	First Energy Networks Sdn Bhd	Motor vehicles and parts	162,061.53
Malaysia	Malaysian Green Technology Corporat	Management and admin services	58,254.77
Malaysia	Malaysian Industry Government	Politics and civic affairs services	34,957.33
Malaysia	MIGHT Technology Nurturing Sdn Bhd	Politics and civic affairs services	32,161.49
Malaysia	SIRIM Berhad	Politics and civic affairs services	50,838.16
Mali	Direction Nat Assainissement	Environmental services	46,404.29
Mauritania	Ministere Chargé de l Environnement	Environmental services	116,044.10
Mauritius	On Point Consulting Group	Engineering and research services	36,080.00
Mexico	Geocycle Mexico S A de C V	Environmental services	209,555.35
Morocco	BF3 sarl	Editorial, design, graphic services	36,004.68
Morocco	CABINET SOUAD BELKEZIZ	Politics and civic affairs services	72,614.57
Morocco	FATH IRRIGATION	Politics and civic affairs services	515,251.43
Morocco	ID TERRITOIRES	Editorial, design, graphic services	163,600.55
Morocco	My Events Agency	Politics and civic affairs services	30,330.80
Morocco	OEKOTEC sarl	Tools and general machinery	50,101.13
Mozambique	Ministry of Mineral Resources and E	Environmental services	126,388.57
Nepal	International Centre for Integrated	Management and admin services	53,845.79
Netherlands	Everest Energy	Politics and civic affairs services	36,074.22
Netherlands	Foam Supplies Europe B V	Engineering and research services	96,406.78
Netherlands	Graidco	Building and construction machinery	210,206.68
Netherlands	Graidco	Farming, fishing equipment	32,702.15
Netherlands	Graidco	Laboratory and testing equipment	337,241.26
Netherlands	Pharmaceutical Consultancy	Management and admin services	31,918.17
Netherlands	Public Policy Agency	Management and admin services	40,567.45
Netherlands	SNV Netherlands Development	Environmental services	167,351.47
Netherlands	UNICORN B V	Laboratory and testing equipment	77,419.03
New Caledonia	Pacific Community	Management and admin services	103,730.00
New Zealand	Training and Technology Transfer	Education and training services	44,954.07
New Zealand	Training and Technology Transfer	Transportation, storage, mail services	80,519.03
Nicaragua	ANTDRA	Engineering and research services	31,418.91
Niger	Ministere de l Environnement de la	Politics and civic affairs services	42,484.20
Nigeria	Bank of Industry	Management and admin services	101,861.06
Nigeria	UNDP NIGERIA	Politics and civic affairs services	35,593.92
Norway	Impello Management AS	Politics and civic affairs services	40,590.00
Norway	Institute of Marine Research	Environmental services	479,103.23
Norway	Paper and Fibre Research Institute	Education and training services	45,960.07
Norway	Paper and Fibre Research Institute	Management and admin services	59,472.47
Oman	Ministry of Environment and Climate	Politics and civic affairs services	32,291.60
Pakistan	Dawood Lawrencepur Limited	Politics and civic affairs services	339,960.19
Pakistan	IN CONSULT Pvt Limited		71,200.27
Pakistan	NEC Consultants Pvt Ltd	Engineering and research services Industrial manufacturing services	70,811.42
Pakistan	SMEDA	Financial and insurance services	43,756.02
Pakistan	SMEDA	Management and admin services	59,739.46
Pakistan	UNDP PAKISTAN	Management and admin services	115,814.64
Peru	Centro de Eco Eficiencia	Environmental services	112,636.35
Poland	Abplanalp	Farming, fishing equipment	30,217.00
Poland	EPRD Office for Economic Policy Reg	Management and admin services	125,291.59
Poland	, ,	S .	121,364.10
	Makroterm Agata i Krzysztof Wachala	Distribution equipment	
Republic of Korea	DEXCO Co Ltd	Management and admin services	236,758.26
Republic of Korea	Green Technology Center	Management and admin services	42,191.39
Republic of Korea	Korea Testing Laboratory	Engineering and research services	161,160.34
Republic of Moldova	Energy Efficiency Agency	Politics and civic affairs services	31,570.00
Romania	SC SETCAR S A	Environmental services	72,036.84
Russian Federation	ANO SPEP Fabrika Biznesa	Engineering and research services	116,100.82
Russian Federation	Atmosfera Komforta M OOO	Mining and well drilling equipment	134,566.01
Russian Federation	Bureau Media Solutions LLC	Environmental services	35,642.45
Russian Federation	Consulting and Managment LLC	Farming, fishing, forestry services	33,917.70
Russian Federation	Geolineproject Ltd	Engineering and research services	31,981.54
Russian Federation	NPO Dekanter LLC	Industrial cleaning services	934,494.70
Russian Federation	Oskon LTD	Farming, fishing equipment	38,303.43
Russian Federation	Roscongress Foundation	Management and admin services	58,351.99
Russian Federation	Russian Federationn Energy Agency	Education and training services	227,553.96
Russian Federation	Russian Federationn Energy Agency	Politics and civic affairs services	132,012.21
Russian Federation	TechEcoPlasma LLC	Management and admin services	32,187.87
Senegal	Ametrade Senegal	Editorial, design, graphic services	36,021.47
Senegal	BUREAU DE MISE A NIVEAU	Electrical systems components	117,954.95
Senegal	OMVG	Management and admin services	537,849.97
Senegal	UNDP SENEGAL	Building and maintenance services	31,914.41
Serbia	INTER HERMES TRADE DOO	Distribution equipment	41,736.70
Singapore	Emergent Ventures International Pte	Engineering and research services	38,357.80
Singapore	Quascenta Pte Ltd	Distribution equipment	31,043.14
Singapore	RIM Polymers Industries	Building and construction machinery	221,483.91
Slovenia	LIMNOS Company for applied ecology	Environmental services	75,039.19
South Africa	Automation Techniques Pty Ltd	Industrial manufacturing machinery	136,469.15
South Africa	Cape Advanced Engineering Pty Ltd	Building and maintenance services	80,909.40
South Africa	CSIR Council for Scie and Ind Res	Environmental services	172,151.96
South Africa	Global Carbon Exchange SA Pty Ltd	Building and maintenance services	262,369.25
South Africa	ICE Forestry Consulting	Security and safety equipment	103,146.37
South Africa	LRS Trading Enterprise Pty Ltd	Motor vehicles and parts	57,213.86
South Africa	McCarthy Toyota Arcadia	Motor vehicles and parts	34,585.09
South Africa	Technology Innovation Agency	Management and admin services	87,729.85
	JJ		,



Location of supplier UNIDO continued	Supplier name	Category description	PO value (USD)
South Africa	Technology Innovation Agency	Politics and civic affairs services	34.803.63
South Sudan	Galemma Company Limited	Mining, oil and gas services	248,950.14
South Sudan	Jagan Drilling SS CO LTD	Mining, oil and gas services	85,642.60
South Sudan	Juba Catering Services	Education and training services	57,290.10
South Sudan	Liberty Engineering and Constructio	Building and maintenance services	140,337.31
South Sudan	Universal for General Construction	Mining, oil and gas services	279,363.45
South Sudan	Win HiTech Trade and Engineering	Mining, oil and gas services	74,403.73
Spain	EQO NIXUS ADVISORY MANAGEMENT	Management and admin services	259,494.58
Spain	OIKO LOGICA SL	Management and admin services	110,288.98
Spain	QUADREX SL	IT and communications equipment	45,515.82
Spain	Trama TecnoAmbiental	Management and admin services	62,757.55
Sri Lanka	Ministry of Environment Renewable E	Environmental services	604,855.94
Sri Lanka	Ministry of Mahaweli Development	Environmental services	32,363.76
Sudan	Byblos Bank Africa	Management and admin services	64,175.36
Sweden	InnoVentum AB	Building and maintenance services	40,454.70
Switzerland	Atadore SARL	Management and admin services	36,254.09
Switzerland	CSD Ingenieure und Geologen AG	Environmental services	80,659.39
Switzerland	ERNST AND BASLER PARTNER AG	Management and admin services	104,398.83
Switzerland	Gherzi Textil Organisation AG	Environmental services	36,080.00
Switzerland	Global Infrastructure Basel GIB	Environmental services	33,734.80
Switzerland	Hueni AG Process Controls	Distribution equipment	33,608.52
Switzerland	Hueni AG Process Controls	Engineering and research services	35,178.00
Switzerland	International Trade Centre	Politics and civic affairs services	70,113.26
Switzerland	METTLER TOLEDO AG	Laboratory and testing equipment	84,556.50
Switzerland	SOFIES Sarl	Management and admin services	64,829.36
Switzerland	UNITAR	Environmental services	160,374.77
Switzerland	United Nations Institute	Environmental services	341,740.70
Switzerland	United Nations Institute	Politics and civic affairs services	291,309.83
Switzerland	UNITED NATIONS OFFICE IN GENEVA	Management and admin services	42,260.50
Switzerland	World Health Organization WHO	Environmental services	364,562.08
Syrian Arab Republic	Basel Nasri Adnan	Politics and civic affairs services	31,663.45
Thailand	Department of Industrial Promotion	Politics and civic affairs services	321,937.70
Thailand	Full Advantage Co Ltd	Environmental services	103,325.05
Thailand	National Metal and Materials Techno	Environmental services	133,823.70
The former Yugoslav Republic of Macedonia	ARIAZONE INTERNATIONAL EUROPE	Laboratory and testing equipment	94,578.33
Togo	Direction de L Environnement Minis	Environmental services	193,373.47
Tunisia	ACT International	Management and admin services	270,600.00
Tunisia	Centre National du Cuir et de	Environmental services	288,022.13
Tunisia	Champions Consulting	Farming, fishing, forestry services	246,047.56
Turkey	Bilkent University UNAM	Management and admin services	142,744.21
Turkey	Fenomen Group	Laboratory and testing equipment	102,288.35
Turkey	PURTEK	Management and admin services	32,183.36
Turkey	REFLEKS YANGIN GUVENLIK	Industrial manufacturing machinery	196,462.09
Turkey	TETAS	Printing, photo and AV equipment	33,825.92
Turkey	Tubitak Bursa Test Analiz Lab	Farming, fishing, forestry services	38,027.96
Turkey	TUEITAK Ulusal Metroloji Enstituesu	Management and admin services	109,501.43
Uganda	Agro Genetic Technologies Limited	Farming, fishing, forestry services	57,445.67
Uganda	Ministry of Agriculture Animal Indu	Education and training services	89,204.19
Ukraine	Inteltech Ukraine LLC	Electrical systems components	177,278.63
Ukraine	LLC Company MCT	Politics and civic affairs services	154,480.13
Ukraine	RECPC KCISOE	Environmental services	217,841.12
Ukraine	Selproekt	Farming, fishing equipment	171,109.40
Ukraine	State Ecological Academy of Postgra	Management and admin services	688,805.81
United Arab Emirates	Conformity Globe Technical Professi	Management and admin services	39,485.95
United Arab Emirates United Arab Emirates	•	•	
	Draeger Safety AG Co KGaA	Electronic components	31,269.22
United Arab Emirates	Solution FZE	Management and admin services	32,280.78
United Kingdom of Great Britain and Northern I		Environmental services Engineering and research services	70,325.37
United Kingdom of Great Britain and Northern I United Kingdom of Great Britain and Northern I	•	Furniture	67,415.48 70,665.17
United Kingdom of Great Britain and Northern I			87,918.74
•		Laboratory and testing equipment	66,864.18
United Kingdom of Great Britain and Northern I United Kingdom of Great Britain and Northern I		Laboratory and testing equipment Engineering and research services	30,002.78
•	•	Engineering and research services Environmental services	30,002.78 44,415.48
United Kingdom of Great Britain and Northern I		Editorial, design, graphic services	
United Kingdom of Great Britain and Northern I		, 0,0,1	36,080.00 55,809.45
United Kingdom of Great Britain and Northern I United Kingdom of Great Britain and Northern I		Management and admin services	39,606.32
g .		Distribution equipment	·
United Kingdom of Great Britain and Northern I	·	Farming, fishing equipment	158,724.82
United Kingdom of Creat Britain and Northern I		Laboratory and testing equipment	88,471.77
United Kingdom of Great Britain and Northern I		Education and training services	32,816.91
United Republic of Tanzania	Kiure Engineering Ltd	Building and maintenance services	78,144.45
United Republic of Tanzania	Mkonge Energy Systems Ltd	Politics and civic affairs services	339,873.60
United Republic of Tanzania	NATIONAL BUREAU OF STATISTICS	Politics and civic affairs services	33,000.65
United Republic of Tanzania	Out grower Tanzania Limited	Politics and civic affairs services	985,633.44
United Republic of Tanzania	Renewable Energy Development compan	Politics and civic affairs services	67,974.72
United Republic of Tanzania	Saint Luke Foundation	Management and admin services	86,873.83
United Republic of Tanzania	UNDP TANZANIA	Management and admin services	112,320.39
United Republic of Tanzania	Vice President s Office	Environmental services	54,623.42
United States of America	American Procurement Services	Material handling machinery	1,539,728.68
United States of America	Biodiversity Research Institute	Environmental services	535,772.16
United States of America	BLACKSMITH INITIATIVE Inc	Environmental services	1,289,231.31
United States of America	Cleantech Open	Management and admin services	137,529.50
United States of America	Data Power Inc	Mining and well drilling equipment	61,395.67
United States of America	Food and Agriculture Organization	Politics and civic affairs services	32,599.21
United States of America	Mastercool Inc	Building and construction machinery	76,891.05



United States of America United Nations Populations Population States Venacural Fundamental States Venacural Fundamental States Venacural Fundamental States Venacural Fundamental Fundamental States Venacural Fundamental Fundamental States Venacural Fundamental Fundamental Fundamental States Venacural Fundamental F	Mining and well drilling equipment 54,81
United States of America United Nations Headquarters United States of America United Nations Population Fund United States of America United States of America United States of America United Nations Population Fund VALE UNIVERSITY FUNDACION DR E ACEVEDO Unuguay PARQUE CIENTIFICO TECNO Venezuela (Bolivarian Republic of)	Environmental services 112,00
United States of America United Nations Headquarters United States of America VALE UNIVERSITY FUNDACION DR E ACEVEDO FONDOIN Fondo Venezono Venezuela (Bolivarian Republic of) Venezuela (Bolivarian Republic of) Venezuela (Bolivarian Republic of) Venezuela (Bolivarian Republic of) Venezor Venezo	Mining and well drilling equipment 54,81
Inited States of America Inited States of Amer	Farming, fishing, forestry services 204,99
nited States of America yALE UNIVERSITY FUNDACION DR E ACEVEDO ruguay PARQUE CIENTIFICO TECNO enezuela (Bolivarian Republic of) venacor iet Nam Food Industries Research Instit HaskoningDHV Vietnam Co Ltc iet Nam Vietnam Cleaner Production Ce iet Nam VIXUCO Co LTD	Tools and general machinery 244,02
nited States of America NALE UNIVERSITY FUNDACION DR E ACEVEDO PARQUE CIENTIFICO TECNO enezuela (Bolivarian Republic of) Venacor iet Nam Food Industries Research Instit HaskoningDHv Vietnam Co Ltc iet Nam Vietnam Cleaner Production Ce iet Nam VIXUCO Co LTD	Management and admin services 157,63 Management and admin services 35,60 Environmental services 659,90 FAC AGRON Environmental services 35,80 OGICO PANDO Politics and civic affairs services 40,20 Recon Politics and civic affairs services 231,90 Politics and civic affairs services 51,90 and Environmental services 121,90 Re Engineering and research services 403,00 Management and admin services 170,50
nited States of America nited States of America nited States of America ruguay ruguay ruguay ruguay renezuela (Bolivarian Republic of) renezuela (Bolivarian Republic of) riet Nam renezuela (Bolivarian Republic of) renez	Management and admin services 35,61 Environmental services 659,96 FAC AGRON Environmental services 35,81 OGICO PANDO Politics and civic affairs services 40,21 Pecon Politics and civic affairs services 231,93 Politics and civic affairs services 51,93 and Environmental services 121,91 Re Engineering and research services 403,01 Management and admin services 170,51
Inited States of America Iruguay FUNDACION DR E ACEVEDO FUNDACION DR E ACEVEDO FUNDACION DR E ACEVEDO FONDOIN Fondo Venezolano o FONDOIN FONDO FONDOIN FONDO FONDOIN FONDO FONDOIN FONDO FONDOIN	Environmental services 659,90
ruguay ruguay ruguay PARQUE CIENTIFICO TECNO enezuela (Bolivarian Republic of) enezuela (Bolivarian Republic of) enezuela (Bolivarian Republic of) iet Nam iviet Nam iet Nam iviet Nam i	FAC AGRON Environmental services 35,80 OGICO PANDO Politics and civic affairs services 40,21 Recon Politics and civic affairs services 231,91 Politics and civic affairs services 51,92 and Environmental services 121,92 e Engineering and research services 403,01 Management and admin services 170,51
ruguay PARQUE CIENTIFICO TECNO enezuela (Bolivarian Republic of) FONDOIN Fondo Venezolano o enezuela (Bolivarian Republic of) Venacor let Nam Center for Environment Trainin, feot Nam HaskoningDHV Vietnam Co Lto let Nam Hyperlogy Jsc Vietnam Cleaner Production Ce let Nam VIXUCO Co LTD	OGICO PANDO Politics and civic affairs services 40,2° Recon Politics and civic affairs services 231,9° Politics and civic affairs services 51,9° and Environmental services 121,9° te Engineering and research services 403,0° Management and admin services 170,5°
renezuela (Bolivarian Republic of) venacor Center for Environment Training ret Nam Food Industries Research Instit HaskoningDHV Vietnam Co Ltc ret Nam Hyperlogy Jsc Vietnam Cleaner Production Ce ret Nam VIXUCO Co LTD	Politics and civic affairs services 231,9 Politics and civic affairs services 51,9 and Environmental services 121,9 Engineering and research services 403,0 Management and admin services 170,5
enezuela (Bolivarian Republic of) iet Nam Center for Environment Training iet Nam Food Industries Research Instit iet Nam HaskoningDHV Vietnam Co Ltc iet Nam Hyperlogy Jsc iet Nam Vietnam Cleaner Production Ce iet Nam VIXUCO Co LTD	Politics and civic affairs services 51,9 and Environmental services 121,9 e Engineering and research services 403,0 Management and admin services 170,5
iet Nam Center for Environment Training iet Nam Food Industries Research Instit let Nam HaskoningDHV Vietnam Co Ltd iet Nam Hyperlogy Jsc iet Nam Vietnam Cleaner Production Ce iet Nam VIXUCO Co LTD	and Environmental services 121,9 Engineering and research services 403,0 Management and admin services 170,5
iet Nam Food Industries Research Instit iet Nam HaskoningDHV Vietnam Co Ltd iet Nam Hyperlogy Jsc iet Nam Vietnam Cleaner Production Ce iet Nam VIXUCO Co LTD	Engineering and research services 403,01 Management and admin services 170,51
iet Nam HaskoningDHV Vietnam Co Ltd iet Nam Hyperlogy Jsc iet Nam Vietnam Cleaner Production Ce iet Nam VIXUCO Co LTD NOG	Management and admin services 170,5
iet Nam Hyperlogy Jsc iet Nam Vietnam Cleaner Production Ce iet Nam VIXUCO Co LTD NOG	•
et Nam Vietnam Cleaner Production Ce et Nam VIXUCO Co LTD NOG	Delities and the first of the second
et Nam Vietnam Cleaner Production Ce et Nam VIXUCO Co LTD NOG	Politics and civic affairs services 297,10
NOG	tre Environmental services 36,0
NOG	Motor vehicles and parts 35,20
ab countries WFP - OCCUPIED PALESTINI	N TERRITORY Management and admin services 105,1
elgium REGIE DES BATIMENTS	Management and admin services 124,20
elgium Televic Conference NV	
9	Printing, photo and AV equipment 34,3
3	3
nada Le Groupe-conseil baastel Ltée	Financial and insurance services 59,4
nada Le Groupe-conseil baastel Ltée	Management and admin services 151,4
ad LABORDE	Management and admin services 61,8
ina China Translation Corporation	Editorial, design, graphic services 83,6
te d'Ivoire UNDP-COTE D'IVOIRE	Management and admin services 42,90
mocratic Republic of the Congo ALBERT BOLANGI MULAMBA	Management and admin services 30,00
mocratic Republic of the Congo KASEREKA LUBUNDU PHILIF	•
mocratic Republic of the Congo MONUSCO - INTERNAL UMO	A USE Transportation, storage, mail services 120,50
mocratic Republic of the Congo MULUNDA KASEMBELE	Management and admin services 36,0
mocratic Republic of the Congo UNDP-DEMOCRATIC REPUB	C OF THE CONGO Engineering and research services 30,00
nmark DanOffice Aps (Denmark)	IT and communications equipment 148,73
ypt Shadi Ismail Mohamed	Management and admin services 68,9
Reddy's Enterprises Limited(Ta	,
nce BOSCHER signalétique & imag	
ince CHATEAU DES COMTES DE	•
	, , , , , , , , , , , , , , , , , , , ,
ance EBSCO INFORMATION SERV	,
ance ERI SA	Building and maintenance services 48,5
ance HILTON EVIAN-LES-BAINS / T	, , ,
ance OGER INTERNATIONAL SA	Engineering and research services 1,620,66
ance Pharmacie de la poterie	Pharmaceuticals, contraceptives, vaccines 31,8
ance PREZIOSO LINJEBYGG	Building and maintenance services 268,24
rmany AUDI AG	Motor vehicles and parts 378,7
rmany Ex Libris (Deutschland) GmbH	IT and communications equipment 99,30
rmany Forschungsgesellschaft für Ger	ntol Management and admin services 30,00
oraltar Toyota (Gibraltar) Stockholding	Li Motor vehicles and parts 1,077,98
atemala Proyectos Turísticos Maya, S.A	Travel, food and lodging 121,7
Hishyar Nasruldin Abdulla	Management and admin services 42,0
and Microsoft Ireland Operations Lir	•
and Microsoft Ireland Operations Lir	
y Dimensione S.p.a.	Building and maintenance services 1,570,8
y PRAS Tecnica Edilizia Srl	Engineering and research services 109,76
y WFP-HQ	· ·
oan Nissan Trading Co., Ltd.	Motor vehicles and parts 68,8
dan AL URDONIA AL QUBRUSIA L	· · · · · · · · · · · · · · · · · · ·
dan Elias Eskander Khamis Emsee	Management and admin services 140,6
dan Samman & Co. Public accounts	
dan Shark for Security and Armed F	•
dan UNDP REGIONAL HUB FOR A	
panon Power and Industrial machinery	,
panon UNDP-LEBANON	Public sector related services 136,5
i UNDP-MALI	Engineering and research services 33,00
oal Young Innovations Pvt. Ltd	Engineering and research services 37,62
herlands Ethan Films	Editorial, design, graphic services 66,73
therlands UNI Business Centre BV	IT and communications equipment 30,0
way Astrium Services Enterprises A	
way Marlink Enterprise AS	Engineering and research services 589,2
way Marlink Enterprise AS	IT and communications equipment 80,5
,	
	*
ssian Federation JSC NIIAT	Financial and insurance services 30,00
ssian Federation PEOPLES FRIENDSHIP UNIV	
ssian Federation WHO-RUSSIAN FEDERATION	Management and admin services 79,7
negal African Hotel Development	Travel, food and lodging 45,8
negal Standing Immobilier VDN SUA	Management and admin services 38,99
reden SNL Financial Sweden AB	Engineering and research services 45,00
	Building and maintenance services 39,66
itzerland Adecco Ressources Humaines	
itzerland Adecco Ressources Humaines	Travel, food and lodging 800,78
itzerland Adecco Ressources Humaines itzerland AGEDA COMMUNICATION Sà	Travel, food and lodging 800,74 L Building and maintenance services 544,1
itzerland Adecco Ressources Humaines itzerland AGEDA COMMUNICATION Sà itzerland AGEDA COMMUNICATION Sà	Travel, food and lodging 800,74 L Building and maintenance services 544,1 L Printing, photo and AV equipment 522,93
itzerland Adecco Ressources Humaines itzerland AGEDA COMMUNICATION Sà itzerland AGEDA COMMUNICATION Sà itzerland AIG Europe Limited, London, C	Travel, food and lodging 800,74 L Building and maintenance services 544,1 L Printing, photo and AV equipment 522,93 fikon Financial and insurance services 272,66
itzerland Adecco Ressources Humaines itzerland AGEDA COMMUNICATION Sà ritzerland AGEDA COMMUNICATION Sà	Travel, food and lodging 800,74 L Building and maintenance services 544,1 L Printing, photo and AV equipment 522,93 fikon Financial and insurance services 272,63 ces Financial and insurance services 533,60



Location of supplier UNOG continued	Supplier name	Category description	PO value (USD)
Switzerland	Aprotec SA	Building and maintenance services	43,247.69
Switzerland	Arctica SA	Building and maintenance services	82,332.69
Switzerland	Ascenseurs Schindler SA	Building and maintenance services	36,428.57
Switzerland	B+S Ingénieurs Conseils SA	Engineering and research services	38,953.37
Switzerland	Bechtle Suisse SA,SuccursaledeSuiss	IT and communications equipment	48,359.58
Switzerland	Cablex SA	Building and maintenance services	253,942.48
Switzerland	CENTRE INTERNATIONAL DE CONFERENCES	Travel, food and lodging	111,675.13
Switzerland	Colt Technology Services	Engineering and research services	42,757.94
Switzerland	Colt Technology Services	Public sector related services	51,813.47
Switzerland	Credit Suisse SA	Financial and insurance services	89,594.32
Switzerland	CUNI Luljeta	Personal and domestic services	44,132.40
Switzerland	DAREST INFORMATIC SA (Switzerland	IT and communications equipment	54,186.52
Switzerland	Dell SA	IT and communications equipment	59,669.51
Switzerland	DERATISA SERVICES SA	Building and maintenance services	34,590.32
Switzerland	DHL EXPRESS SCHWEIZ AG	Transportation, storage, mail services	382,083.60
Switzerland	Diffinco SA	Engineering and research services	50,987.90
Switzerland	Dorier SA	Engineering and research services	30,090.27
Switzerland	DuPont de Nemours International Sàr	Management and admin services	492,684.69
Switzerland	DYNAPRESSE MARKETING SA	Public sector related services	56,008.15
Switzerland	DYNAPRESSE MARKETING SA	Published products	56,759.55
Switzerland	EDMOND BAUD SA	Electrical systems components	31,286.67
Switzerland	Eldora SA	Travel, food and lodging	33,898.00
Switzerland	EMC Computer Systems SA	IT and communications equipment	457,138.98
Switzerland	Etavis tsa	Building and maintenance services	164,741.97
Switzerland	FALDY & CIE SA	Distribution equipment	35,905.56
Switzerland	Fischer Papier AG	Paper materials and products	210,699.42
Switzerland	FONDATION DES IMMEUBLES POUR LES	Engineering and research services	110,867.24
Switzerland	FONDATION DES IMMEUBLES POUR LES	Management and admin services	952,204.37
Switzerland	FONDATION DES IMMEUBLES POUR LES	Travel, food and lodging	489,774.44
Switzerland	GEORGES CONSTANTIN SA	Building and maintenance services	223,725.28
Switzerland	Georges Dentan Genève SA	Building and maintenance services	34,898.17
Switzerland	Green Cross International	Management and admin services	39,132.56
Switzerland	Gremlich Frères SA	Building and maintenance services	30,832.48
Switzerland	GULF SERVICE S.A	Transportation, storage, mail services	81,300.81
Switzerland	Heidelberg Schweiz AG	Engineering and research services	77,259.11
Switzerland	HENRI HARSCH HH SA	Transportation, storage, mail services	76,405.30
Switzerland	Hewlett-Packard (Schweiz) GmbH	Engineering and research services	44,070.96
Switzerland	HILL INTERNATIONAL (SWITZERLAND) SA	Management and admin services	1,548,734.12
Switzerland	HSE Conseils SA	-	
Switzerland	Hyprom SA	Industrial cleaning services Building and maintenance services	30,959.75 31,071.43
Switzerland	**	-	
	IBM Switzerland	Engineering and research services	216,692.54
Switzerland	ID INTEGRATED DATA SA	Engineering and research services	110,245.90
Switzerland	INTERNATIONAL COMPUTING CENTRE	Engineering and research services	144,900.00
Switzerland Switzerland	INTERNATIONAL FEDERATION OF CONSULTING	Management and admin services	156,811.45
	ISS Facility Services SA (Switzerla	Industrial cleaning services	4,130,803.17
Switzerland	JB Jardins SA Jetivia S.A.	Building and maintenance services	497,444.06
Switzerland	LALIVE SA	Transportation, storage, mail services	595,692.35
Switzerland		Management and admin services	717,422.68
Switzerland	Lenovo (Schweiz) GmbH	IT and communications equipment	1,788,320.00
Switzerland	Linalis SARL	IT and communications equipment	32,096.29
Switzerland	Lyreco Switzerland SA	Office equipment	148,534.33
Switzerland	m3 Real Estate SA	Management and admin services	3,176,710.12
Switzerland	Max C. Meister AG	Building and maintenance services	30,534.43
Switzerland	Max C. Meister AG	Public order and security services	30,265.16
Switzerland	METALOID SA	Engineering and research services	438,185.64
Switzerland	MICROSOFT SWITZERLAND LTD LIAB.CO	Engineering and research services	160,500.00
Switzerland	MINO SA	Building and maintenance services	1,042,197.43
Switzerland	Net4all.ch	Engineering and research services	35,160.90
Switzerland	OPAL Associates SA	IT and communications equipment	33,606.22
Switzerland	OTIS SA	Building and maintenance services	681,725.04
Switzerland	Post CH AG	Transportation, storage, mail services	707,521.23
Switzerland	PricewaterhouseCoopers AG	Financial and insurance services	101,062.41
Switzerland	Primus SA	Building and maintenance services	35,496.96
Switzerland	Projet9 environmental solutions sar	Building and maintenance services	148,075.02
Switzerland	Roger Seematter SA	Services industry equipment	67,655.77
Switzerland	Romande Energie Commerce SA	Public sector related services	2,801,605.84
Switzerland	Round Office	Furniture	128,026.15
Switzerland	ROYAL PLAZA MONTREUX SA	Travel, food and lodging	104,590.75
Switzerland	Safe Host S.A.	Engineering and research services	92,662.72
Switzerland	Schaerer SA	Building and maintenance services	34,472.25
Switzerland	SCRASA SA	Building and maintenance services	390,160.73
Switzerland	SCRASA SA	Engineering and research services	57,506.10
Switzerland	SEGHOR S.A.	Travel, food and lodging	89,560.78
Switzerland	Services Industriels de Genève	Engineering and research services	170,907.30
Switzerland	Services Industriels de Genève	Public sector related services	1,788,169.46
Switzerland	Sharp Electronics (Schweiz) AG	Engineering and research services	197,849.37
Switzerland	Siemens Schweiz AG	Building and maintenance services	240,316.13
Switzerland	Siemens Schweiz AG	Security and safety equipment	89,653.95
Switzerland	SOFIES SA	Engineering and research services	97,087.38
Switzerland	Sunrise Communications SA	Building and maintenance services	303,397.65
Switzerland	Sunrise Communications SA	Public sector related services	955,636.92
Switzerland	Swisscom (Switzerland) Ltd	Public sector related services	226,956.85
Switzerland	TOPNET SA	Industrial cleaning services	333,627.12
Switzerland	Tulux Lumière SA	Electrical systems components	128,477.30



Location of supplier UNOG continued	Supplier name	Category description	PO value (USD)
Switzerland	Tyco Integrated Fire & Security (Su	Building and maintenance services	281,385.84
Switzerland	VenTek International	Engineering and research services	48,000.00
Switzerland	VISUALS (SWITZERLAND) SARL	Engineering and research services	36,787.56
Switzerland	Xerox AG	Industrial manufacturing services	151,880.78
Switzerland	Xerox AG	Management and admin services	84,789.31
Switzerland	Zurich Compagnie d'Assurances SA, s	Financial and insurance services	35,518.36
Syrian Arab Republic	Mohamed Bachar Al Malki	Management and admin services	40,000.00
Syrian Arab Republic	UNDP-SYRIAN ARAB REPUBLIC	Financial and insurance services	58,600.00
Turkey	DENGE BAGIMSIZ DENETIM SERBEST MUHA	Financial and insurance services	49,500.00
United Arab Emirates	JAMEEL MAHMOUD HAMDAN MADI	Management and admin services	63,034.30
United Arab Emirates	WFP-DUBAI	Engineering and research services	31,982.39
United Arab Emirates	WFP-DUBAI	Motor vehicles and parts	2,380,219.26
United Kingdom of Great Britain and Northern		Motor vehicles and parts	322,226.00
United Kingdom of Great Britain and Northern		Management and admin services	932,863.62
United Kingdom of Great Britain and Northern	•	Financial and insurance services	306,000.00
United Kingdom of Great Britain and Northern		IT and communications equipment	143,915.99
United Kingdom of Great Britain and Northern		IT and communications equipment	88,076.00
United Kingdom of Great Britain and Northern		Education and training services	46,652.11
United Kingdom of Great Britain and Northern		Engineering and research services	31,274,283.64
United Kingdom of Great Britain and Northern	•	Management and admin services	30,000.00
United Kingdom of Great Britain and Northern		Financial and insurance services	152,284.26
United States of America United States of America	Caption First Incorporated	Editorial, design, graphic services	42,402.07
United States of America	Cisco Systems, Inc	Engineering and research services IT and communications equipment	75,375.00 1,782,540.50
United States of America	Cisco Systems, Inc		
United States of America United States of America	Citrix Systems, Inc Curvature LLC	Engineering and research services Engineering and research services	101,130.00 78,771.00
United States of America United States of America	EnCompass LLC	Education and training services	156,491.27
United States of America United States of America	EnvironmentalSystemsResearchInstitu	IT and communications equipment	93,075.00
United States of America United States of America	Gensler Architecture, Design & Plan	Management and admin services	484,125.00
United States of America	ICF Macro, Inc.	Management and admin services	99,940.00
United States of America	Lenovo, Inc.	IT and communications equipment	80,300.00
United States of America	Microsoft Corporation	Engineering and research services	243,750.00
United States of America	SHI International Corp. (United S	IT and communications equipment	198,650.00
United States of America	Symantec Corporation	IT and communications equipment	31,100.00
United States of America	Trigyn Technologies, Inc.	Engineering and research services	969,544.44
United States of America	UNICEF-YEMEN	Management and admin services	144,008.00
Yemen	UNDP-YEMEN	Management and admin services	271,477.56
Yemen	WFP-YEMEN	Fuels and lubricants etc.	40,200.00
UNON			
Afghanistan	UNDP-AFGHANISTAN	Motor vehicles and parts	136,330.20
Afghanistan	WFP-UNHAS AFGHANISTAN	Transportation, storage, mail services	80,400.00
Australia	TierraMar Consulting Pty Ltd	Management and admin services	74,000.00
Belgium	TNS opinion SA	Engineering and research services	140,000.00
Brazil	UNDP-BRAZIL	IT and communications equipment	470,193.42
British Virgin Islands	Camp Operating Group Limited	Management and admin services	226,925.00
British Virgin Islands	CTG Global Limited	Management and admin services	473,103.78
Canada	INTERNATIONAL INSTITUTE FOR SUSTAINABLE	Editorial, design, graphic services	234,503.70
China	Zibo Dongbang Green Tech Co., Ltd	Power generation machinery	163,234.00
Denmark	DanOffice Aps (Denmark)	IT and communications equipment	171,970.00
Egypt	UNDP-EGYPT	Management and admin services	425,000.00
Ethiopia	WFP-ETHIOPIA	Management and admin services	31,059.37
France	Ecedi	Engineering and research services	570,475.40
Germany	Bonn Conference Center Management G	Management and admin services	176,765.70
Germany	NOWAR-security equipment GmbH	Security and safety equipment Management and admin services	53,274.14
Germany Germany	Rodeco Consulting GmbH SHURE Europe GmbH	Building and maintenance services	39,994.00 36,000.00
Germany	SHURE Europe GmbH	Published products	261,728.43
India	Esteem Industries Inc.	Cleaning equipment	150,405.90
Ireland	IBM IRELAND PRODUCT DISTRIBUTION LIMITED	Engineering and research services	60,695.76
Israel	Orad Control Solutions Itd	Building and maintenance services	1,017,325.20
Italy	WIND Telecomunicazion SpA	Public sector related services	57,096.86
Jordan	MADAR AL-NOJOOM LIL-ISTISHARAT WA A	Management and admin services	867,031.76
Kenya	Africa Fleet Management Solutions L	IT and communications equipment	34,980.00
Kenya	Aggreko Kenya Energy Rentals LtdLtd	Public sector related services	30,976.89
Kenya	AGS WORLDWIDE MOVERS LIMITED	Transportation, storage, mail services	49,152.23
Kenya	AMAGER SYSTEMS ENGINEERING LTD	Industrial manufacturing services	90,585.00
Kenya	AMICABRE TRAVEL SERVICES LTD	Transportation, storage, mail services	231,933.93
Kenya	AQUAMIST LIMITED	Food and beverage products	45,571.85
Kenya	Bob Morgan Services Limited	Public order and security services	142,380.23
Kenya	Capte Hotels Limited dba Dusit D2 N	Travel, food and lodging	130,699.16
Kenya	CHANCERYWRIGHTINSURANCEBROKERSLIMIT	Financial and insurance services	339,429.87
Kenya	Computech Ltd	Engineering and research services	395,879.96
Kenya	DAVIS AND SHIRTLIFF LIMITED	Building and maintenance services	34,821.16
Kenya	Diani Flowers & Landscaping Ltd	Building and maintenance services	479,772.29
Kenya	Elite Digital Solutions	Engineering and research services	231,780.00
Kenya	ENGEN KENYA LIMITED	Fuels and lubricants etc.	43,998.04
Kenya	ENKIJABE GENERAL SUPPLIES	Land, building and structures	39,378.26
Kenya	Express Automation (Kenya)	Engineering and research services	130,415.21
Kenya	Falcon Signs Limited	Published products	47,924.06
Kenya	Grayling Kenya Limited	Editorial, design, graphic services	230,000.00
Kenya	Holiday Cars & Tours Limited	Transportation, storage, mail services	760,576.87
Kenya	Infinite Planners Limited	Travel, food and lodging	163,826.13
Kenya	InterContinental Hotels Corporation	Travel, food and lodging	37,972.84
Kenya	IOM - SOMALIA	Management and admin services	147,761.27



Location of supplier UNON continued	Supplier name	Category description	PO value (USD)
Kenya	JATCO TOURS AND TAXIS COMPANY LIM	Transportation, storage, mail services	43,979.06
Kenya	KIM-FAY EAST AFRICA LIMITED	Paper materials and products	107,229.21
Kenya	Liquid Telecommunications Kenya Lim	Engineering and research services	59,119.13
Kenya	Loadline Engineering Services	Engineering and research services	88,774.91
Kenya	Magenta (K) Limited	Security and safety equipment	108,000.00
Kenya	NAIROBI CITY WATER AND SEWERAGE COMPANY	Public sector related services	39,729.84
Kenya	Parapet Limited	Industrial cleaning services	590,541.12
Kenya	Pathcare Kenya Limited	Healthcare services	117,302.05
Kenya	Professional Technologies Ltd	IT and communications equipment	33,180.00
Kenya	RAMBOO COLOURCANE LIMITED	Furniture	32,522.83
Kenya	REALPRIMIUMDAV ENTERPRISE	Distribution equipment	75,382.43
Kenya	REALPRIMIUMDAV ENTERPRISE	Electrical systems components	36,282.70
Kenya	SAFARICOM LIMITED	Engineering and research services	415,874.56
Kenya	SAFARICOM LIMITED	Public sector related services	299,788.32
Kenya	Sarova Hotels Limited	Travel, food and lodging	255,566.47
Kenya	Simba Corporation Limited T/A Villa	Travel, food and lodging	154,904.00
Kenya	SPACE GENERAL SUPPLIES LIMITED	Security and safety equipment	51,055.47
Kenya	Stopless Energy Enterprises Ltd	Electrical systems components	58,575.26
Kenya	Tech Home East Africa Limited	Security and safety equipment	33,520.71
Kenya	TELKOM KENYA LIMITED	Public sector related services	107,595.19
Kenya	THE KENYA POWER & LIGHTING CO	Public sector related services	1,077,055.53
Kenya	TNT EXPRESS WORLDWIDE KENYA LIMITED	Transportation, storage, mail services	80,000.00
Kenya	TOYOTA KENYA LTD	Motor vehicles and parts	56,450.00
Kenya	Uneeco Paper Products Limited	Paper materials and products	37,774.71
Kenya	UNIVERSE FIRE PROTECTION CO.LTD	Security and safety equipment	30,450.03
Kenya	Varsani Enterprises	Building and maintenance services	555,583.11
Kenya	VICTORIA FURNITURES LIMITED	Furniture	263,475.00
Kenya	VIVID PRINTING EQUIPMENT SOLUTIONS	IT and communications equipment	39,900.00
Kenya	WHITE ROSE DRYCLEANERS LTD	Personal and domestic services	41,055.72
Kenya	Wilken Telecommunications Kenya Lim	Building and maintenance services	56,810.93
Kenya	Windsor Golf Hotel and CountryClub	Travel, food and lodging	89,807.77
Lebanon	UNDP-LEBANON	Building and maintenance services	929,508.00
Mali	Afribone Mali	Engineering and research services	30,075.12
Mexico	UNDP-MEXICO	Travel, food and lodging	41,577.81
Myanmar	UNDP-MYANMAR	Motor vehicles and parts	63,722.00
Netherlands	CloudVPS	IT and communications equipment	35,674.47
New Zealand	ARANZ GEO LIMITED	Engineering and research services	45,000.00
Romania	Eau de Web	Engineering and research services	45,000.00
Rwanda	ULTIMATE CONCEPTS LTD	Travel, food and lodging	87,000.00
Saudi Arabia	InterContinental Hotels Group Ltd	Engineering and research services	263,333.33
Sierra Leone	Sinenah Enterprises	Published products	43,631.00
Somalia	CAALAMI Construction, Drilling&Trans	Engineering and research services	599,100.00
Somalia	Tamarta Trading Transportation &Shi	Transportation, storage, mail services	74,340.00
Somalia	UNDP-SOMALIA	Management and admin services	174,333.00
South Africa	WFP-SOUTH AFRICA	Management and admin services	193,265.38
South Sudan	ADVENTIST DEVELOPMENT & RELIEF AGENCY	Management and admin services	120,000.00
South Sudan	WFP-UNHAS SOUTH SUDAN	Transportation, storage, mail services	30,000.00
Spain	FUNDACIO PRIVADA HOSP. DE LA SANTA CREU	Public sector related services	100,213.51
Sri Lanka	GreenTech Consultants (Pvt.) Ltd	Engineering and research services	98,708.85
Sudan	TIHRAGA ENGINEERING FOR BUILDING	Building and maintenance services	52,392.23
Sudan	WFP-SUDAN	Transportation, storage, mail services	30,000.00
Switzerland	FONDATION DES IMMEUBLES POUR LES	Management and admin services	1,206,700.37
Switzerland	Swiss Bankers Prepaid Services AG	Travel, food and lodging	1,626,228.01
United Arab Emirates	GOLDEN RELIEF RESOURCES LLC	Motor vehicles and parts	131,040.00
United Arab Emirates	OKI GENERAL TRADING LLC	Electrical systems components	99,022.96
United Kingdom of Great Britain and Northern I	r QA Limited (United Kingdom)	Education and training services	34,745.60
United Kingdom of Great Britain and Northern I	reRicardo-AEA Ltd	Management and admin services	66,000.00
United States of America	Cisco Systems, Inc	IT and communications equipment	1,392,522.19
United States of America	EMC Corporation	Engineering and research services	91,568.61
United States of America	EnvironmentalSystemsResearchInstitu	IT and communications equipment	125,237.00
United States of America	Lenovo, Inc.	IT and communications equipment	194,514.00
United States of America	PCI-MEDIA IMPACT, INC.	Management and admin services	107,000.00
United States of America	PCI Media Impact, Inc	Building and maintenance services	176,500.00
United States of America	SOME'S UNIFORMS, INC.	Apparel, luggage and personal care	34,729.50
United States of America	Threespot Media LLC	Engineering and research services	685,660.77
UNOPS	APPAN OLOPAN OPPONENTS:	5 "	
Afghanistan	ABRAM GLOBAL GROUP (C)	Building and maintenance services	122,069.64
Afghanistan	Accord Worldwide	Education and training services	49,462.00
Afghanistan	Afghan Construction Compa	Building and maintenance services	1,254,866.00
Afghanistan	Afghan Liberal Logistic S	Furniture	35,413.00
Afghanistan	Afghan National Police	Public order and security services	192,232.96
Afghanistan	Afghan Telecom	Engineering and research services	141,000.00
Afghanistan	Alpha Kabul Construction	Building and maintenance services	172,929.27
Afghanistan	Architectural and Enginee	Land, building and structures	157,579.19
Afghanistan	Azad Construction Company	Building and maintenance services	159,777.35
Afghanistan	Aziz wali Road and Constr	Building and maintenance services	223,459.52
Afghanistan	BAKHTAR PAIROZ CONSTRUCTI	Structures, construction components	61,519.80
Afghanistan	Behnam Construction Compa	Land, building and structures	51,022.80
Afghanistan	Best Star Construction Co	Building and maintenance services	93,600.14
Afghanistan	BORJ E PAMIR LOGISTIC SER	Politics and civic affairs services	520,250.00
Afghanistan	Brand Super Construction	Building and maintenance services	185,534.06
Afghanistan	Buraq International Logis	Fuels and lubricants etc.	108,845.06
Afghanistan	CONSULTANT BUREAU FOR REC	Building and maintenance services	33,359.99
Afghanistan	DANISH DEMINING GROUP	Public order and security services	363,755.00



Location of supplier UNOPS continued	Supplier name	Category description	PO value (USD)
Afghanistan	DEVELOPMENT & EVOLUTION C	Building and maintenance services	1,032,691.21
Afghanistan	Digit Zone LTD	Politics and civic affairs services	207,900.00
Afghanistan	Ehsan Arsalan Ltd.co	Engineering and research services	30,376.00
Afghanistan	ELHAM TAHA CONSTRUCTION R	Building and maintenance services	119,362.76
Afghanistan	EMDAD CONSTRUCTION COMPAN	Building and maintenance services	47,914.36
Afghanistan	Esa Afghan Construction C	Building and maintenance services	93,426.59
Afghanistan	Etabs Construction Compan	Land, building and structures	75,929.35
Afghanistan	Etisalat Afghanistan	Engineering and research services	110,387.20
Afghanistan	Faisal Business Furniture	Furniture	64,845.00
Afghanistan	Faizi Mujadadi Constructi	Building and maintenance services	293,857.36
Afghanistan	Golden Galaxy Constructio	Engineering and research services	986,024.22
Afghanistan	Hamed Warasta Group of Co	Politics and civic affairs services	880,650.00
Afghanistan	Hamza Fayez Construction	Building and maintenance services	111,932.00
Afghanistan	Hilal Zaki Construction C	Building and maintenance services	229,656.49
Afghanistan	Humaira Ayoub Logistics S	Material handling machinery	120,000.00
Afghanistan	IDG Security (Afghanistan	Engineering and research services	78,033.24
Afghanistan	IDG Security (Afghanistan	Public order and security services	789,145.00
Afghanistan	ILYAS WAIS CONSTRUCTION &	Building and maintenance services	56,695.58
Afghanistan	Insaf Fahim Ltd	Furniture	38,780.00
Afghanistan	Jawan Mard Qasab Road and	Building and maintenance services	66,556.37
Afghanistan	JV New Future Constructio	Building and maintenance services	52,083.71
Afghanistan	Khurasan Hilmand Construc	Building and maintenance services	143,134.25
Afghanistan	KHURASSAN SHARQ CONSTRUCT	Building and maintenance services	48,253.98
Afghanistan	MASTERLOGIST CONSTRUCTION	Building and maintenance services	101,149.51
Afghanistan	Megaplus Afghanistan Ltd	IT and communications equipment	35,140.00
Afghanistan	MERAJ CONSTRUCTION CO	Building and maintenance services	47,397.25
Afghanistan	Mir Bacha Koot Constructi	Building and maintenance services	249,383.00
Afghanistan	Mujtaba Walid Logistic Se	Farming, fishing, forestry services	76,470.00
Afghanistan	Mujtaba Walid Logistic Se	Politics and civic affairs services	283,000.00
Afghanistan	Mustafa Co.Ltd	IT and communications equipment	49,650.00
Afghanistan	NAJA TALLAT CONSTRUCTION	Building and maintenance services	46,344.27
Afghanistan	Name Withheld for Security Reasons	Management and admin services	36,000.00
Afghanistan	Name Withheld for Security Reasons	Public sector related services	88,938.06
Afghanistan	National Fuel Corporation	Fuels and lubricants etc.	78,791.13
Afghanistan	NEW PEAK CONSTRUCTION COM	Building and maintenance services	150,052.23
Afghanistan	New United Construction C	Engineering and research services	1,098,290.27
Afghanistan	Nobel Motors Auto Worksho	Transportation, storage, mail services	71,078.00
Afghanistan	Omid Mohmand Construction	Building and maintenance services	113,767.00
Afghanistan	Pirooz Bam Afghan Constru	Land, building and structures	46,258.14
Afghanistan	Quattro Construction Comp	Power generation machinery	3,708,526.00
Afghanistan	Rahim Ahmadzai Road and C	Building and maintenance services	52,374.82
Afghanistan	ROOD-E AAMOO CONSTRUCTION	Building and maintenance services	78,707.03
Afghanistan	Safi Engineering S	Power generation machinery	38,000.00
Afghanistan	Salim Jawid Transportatio	Transportation, storage, mail services	123,000.00
Afghanistan	Samim Wafa Construction C	Building and maintenance services	259,709.74
Afghanistan	Samir Nisar Construction	Building and maintenance services	69,341.00
Afghanistan	Sanjar Consttraction & M.	Building and maintenance services	138,088.88
Afghanistan	Scale Structure Eng. & Co	Engineering and research services	1,709,957.39
Afghanistan	Shamal Haidari Constructi	Building and maintenance services	224,267.73
Afghanistan	Shams Group International	Building and maintenance services	77,700.82
Afghanistan	SHUJA AMEN BUILD & RD CON	Building and maintenance services	118,159.67
Afghanistan	Sodis Hamzah Ltd	Engineering and research services	1,234.80
Afghanistan	Sodis Hamzah Ltd	IT and communications equipment	44,982.00
Afghanistan	Sodis Hamzah Ltd	Material handling machinery	367.50
Afghanistan	Sodis Hamzah Ltd	Office equipment	205.80
Afghanistan	Sudais Hilal Poultry R. C	Farming, fishing, forestry services	201,462.00
Afghanistan	TABISH OMID CONSTURCTION	Building and maintenance services	403,546.67
Afghanistan	Tamim Omar Construction &	Engineering and research services	114,400.00
Afghanistan	Three Dabster Consultancy	Apparel, luggage and personal care	-
Afghanistan	Three Dabster Consultancy	Building and maintenance services	991.00
Afghanistan	Three Dabster Consultancy	Politics and civic affairs services	-
Afghanistan	Three Dabster Consultancy	Public order and security services	31,280.00
Afghanistan	Top Level Construction Co	Land, building and structures	95,210.18
Afghanistan	Trade Box Logistics Tradi	Industrial cleaning services	129,240.00
Afghanistan	Trade Box Logistics Tradi	Public order and security services	292,660.00
Afghanistan	TRUST AND RAHO CONSTRUCTI	Building and maintenance services	168,299.94
Afghanistan	Twenty Four Construction	Building and maintenance services	84,652.83
Afghanistan	UNDP REPRESENTATIVE IN AF	Engineering and research services	80,150.39
Afghanistan	UNDP REPRESENTATIVE IN AF	Public order and security services	279,245.60
Afghanistan	Unique Builders Construct	Building and maintenance services	7,498,989.08
Afghanistan	Uplift Construction Compa	Building and maintenance services	49,043.45
Afghanistan	Wofoq Sama Construction C	Building and maintenance services	307,632.67
Afghanistan	Z PLUS CONSTRUCTION CO	Building and maintenance services	37,610.69
Arab countries	Al-Quds University Librar	Land, building and structures	175,000.00
Arab countries	Human Resource Developmen	Management and admin services	247,850.69
Arab countries	ITLAQ Technologies	Engineering and research services	25,000.00
Arab countries	ITLAQ Technologies	IT and communications equipment	15,000.00
Arab countries	Kian Company for Industry	Public order and security services	983,268.00
Arab countries	MAAN Development Center	Public order and security services	31,800.00
Arab countries	MASSAR CONSULTING AND TEC	Management and admin services	32,765.00
Arab countries	Name Withheld for Security Reasons	Financial and insurance services	37,234.04
Arab countries	PALESTINE CELLULAR COMMUN	Public sector related services	32,991.35
Arab countries	PricewaterhouseCoopers Pa	Financial and insurance services	49,000.00
Arab countries	S.A.A The Specialist Cons	Engineering and research services	34,550.00
	•		



Location of supplier UNOPS continued	Supplier name	Category description	PO value (USD)
Arab countries	Theatre Day Productions	Public order and security services	42,299.00
Arab countries	UNITED NATIONS DEVELOPMEN	Fuels and lubricants etc.	32,253,26
Arab countries	UNITED NATIONS DEVELOPMEN	Public order and security services	84,017.16
Arab countries	Usama J. Kuhail & Partner	Public order and security services	100,880.00
Arab countries	Zoom Advertising Co.	Public order and security services	60,500.00
Argentina	CORPORACIÓN LABORATORIOS	Environmental services	109,533.14
Argentina	Economia y Regiones S.A.	Management and admin services	32,802.00
Argentina	Mantenimiento de Edificio	Building and maintenance services	217,203.31
Australia	CSIRO	Environmental services	57,870.00
Australia	South Austral PTY LTD	Cleaning equipment	1,488.50
Australia	South Austral PTY LTD	Electrical systems components	5,920.00
Australia	South Austral PTY LTD	Furniture	13,330.50
Australia	South Austral PTY LTD	Laboratory and testing equipment	16,343.50
Australia	South Austral PTY LTD	Material handling machinery	3,470.50
Australia	South Austral PTY LTD	Medical equipment	29,538.55
Australia	South Austral PTY LTD	Musical instruments and arts and crafts	516.00
Australia	South Austral PTY LTD	Paper materials and products	262.20
Australia	South Austral PTY LTD	Structures, construction components	1,136.00
Australia	WORKING ON FIRE INTERNATI	Education and training services	81,437.74
Austria	AMEX EXPORT IMPORT GMBH	Laboratory and testing equipment	158,458.50
Austria	AMEX EXPORT IMPORT GMBH	Medical equipment	53,045.88
Austria Austria	AMEX EXPORT IMPORT GMBH AX TRAVEL MANAGEMENT GMBH	Transportation, storage, mail services Transportation, storage, mail services	11,530.00 135,331.21
Austria	EMC Computer Systems Aust	IT and communications equipment	54,666.00
	, ,		
Austria Bangladesh	NOMIK GesmbH DAFFODIL COMPUTERS LTD.	Public sector related services IT and communications equipment	39,351.38 74,414.74
Bangladesh	OTS (Pvt.) Ltd	Engineering and research services	38,016.00
Belgium	BECTON DICKINSON INTERNAT	Medical equipment	1,335,433.40
Belgium	CPS Africa	Motor vehicles and parts	464,306.00
Belgium	HERA (Health Research for	Management and admin services	37,162.81
Belgium	HERA (Health Research for	Transportation, storage, mail services	1,827.39
Belgium	HERA (Health Research for	Travel, food and lodging	-
Belgium	HOA procurement Partners	Education and training services	10,000.00
Belgium	HOA procurement Partners	Motor vehicles and parts	665,000.00
Belgium	M-STUDIO NETSQUARE BUBA	Engineering and research services	63,893.98
Belize	Caribbean Regional Fisher	Management and admin services	100,845.00
Belize	Maheias United Concrete &	Building and maintenance services	466,694.00
Benin	Fiducia Consulting Group	Management and admin services	58,771.00
Bermuda	The Development Initiativ	Engineering and research services	1,738,854.00
Bermuda	The Development Initiativ	Politics and civic affairs services	22,061,409.55
Bermuda	The Development Initiativ	Public order and security services	14,641,991.00
Botswana	HUMAN Gesellschaft fur Bi	Laboratory and testing equipment	47,314.20
Brazil	Agritech Lavrale S.A Maqu	Farming, fishing equipment	221,856.00
Brazil	ARKHITEKTON ASSOCIADOS LD	Engineering and research services	49,512.73
Brazil	Barbosa e Spalding Advoga	Management and admin services	40,000.00
Brazil	MEP Arquitetura e Planeja	Engineering and research services	323,681.23
Brazil	Name Withheld for Security Reasons	Building and maintenance services	1,058,587.10
Brazil	Programa das Nações Unida	Building and maintenance services	33,879.89
Brazil	Programa das Nações Unida	IT and communications equipment	176,249.75
Burundi	BURUNDI CLEANING COMPANY	Industrial cleaning services	151,647.02
Burundi	ENGEN PETROLEUM BURUNDI S	Fuels and lubricants etc.	231,936.28
Burundi	Malex Construction	Building and maintenance services	2,186,785.91
Burundi	PSG	Public order and security services	76,421.00
Cambodia	ANGKORTHOM BOOK CENTER	Paper materials and products	42,470.00
Cambodia	B.I.T.S Solution Co. Ltd	Printing, photo and AV equipment	33,600.00
Cambodia	CAMGSM CO.LTD	Public sector related services	43,200.00
Cambodia	Development Technology Wo	Security and safety equipment	44,519.00
Cambodia	Development Technology Wo	Transportation, storage, mail services	4,800.00
Cambodia	Dynamic Scientific Co. L	Laboratory and testing equipment	77,732.00
Cambodia Cambodia	Europ Continents S.A.R.L FORTE INSURANCE (Cambodia	Laboratory and testing equipment Financial and insurance services	173,915.72 58,575.00
Cambodia			66,000.00
Cambodia	G Gear Co. Ltd ICE	IT and communications equipment Electrical systems components	216,000.00
Cambodia	ICE	IT and communications equipment	73,800.00
Cambodia	ICE	Office equipment	30,900.00
Cambodia	NISSAN TRADING Co.LTD.	Motor vehicles and parts	973,853.03
Cambodia	PHNOM PENH CENTER	Management and admin services	85,910.00
Cambodia	PricewaterhouseCoopers (C	Management and admin services	270,644.00
Cambodia	PTC COMPUTER CO.LTD	IT and communications equipment	268,830.00
Cambodia	Sanofi (Cambodia) Co. Lt	Pharmaceuticals, contraceptives, vaccines	257,371.41
Cambodia	Smart Axiata Co. Ltd	Public sector related services	36,000.00
Cambodia	Sun Advertising Co.Ltd	Musical instruments and arts and crafts	88,077.00
Cambodia	SUNFIX CONSULTING CO. LT	IT and communications equipment	47,170.08
Cambodia	Te Aik Hong Office Machin	IT and communications equipment	57,490.00
Cambodia	Te Aik Hong Office Machin	Office equipment	468,280.00
Cambodia	THE ECONOMIST INTELLIGENC	Education and training services	81,637.50
Cambodia	THE ECONOMIST INTELLIGENC	Management and admin services	247,250.00
Cambodia	VIETTEL (CAMBODIA) PTE.LT	Public sector related services	36,000.00
Canada	CANAMIDEX INTERNATIONAL	Environmental services	226,289.00
Canada	Creatrix Design Group	Editorial, design, graphic services	244,101.64
Canada	DUNDEX	Education and training services	84,341.25
Canada	DUNDEX	Environmental services	93,334.00
Canada	DUNDEX	Financial and insurance services	6,676.91
Canada	DUNDEX	Management and admin services	98,700.00



Location of supplier UNOPS continued	Supplier name	Category description	PO value (USD)
Canada	DUNDEX	Travel, food and lodging	13,180.59
Canada	Global Engineering Compan	Building and maintenance services	49,542.00
Canada	Karis Energy S Inc	Education and training services	4,218.00
Canada	Karis Energy S Inc	IT and communications equipment	6,758.52
Canada	Karis Energy S Inc	Laboratory and testing equipment	38,452.62
Canada	MED-ENG LLC	Education and training services	6,895.00
Canada	MED-ENG LLC	Mining and well drilling equipment	443,983.04
Canada	MED-ENG LLC	Motor vehicles and parts	1,155,810.00
Canada	MED-ENG LLC	Printing, photo and AV equipment	208,064.00
Canada Canada	MED-ENG LLC MED-ENG LLC	Security and safety equipment Transportation, storage, mail services	194,714.50 9,800.00
Canada	MTZ Equipment Ltd	Motor vehicles and parts	144,972.00
Canada	Newcon International LTD	Education and training services	7,498.00
Canada	Newcon International LTD	Public order and security services	119,392.00
Canada	Newcon International LTD	Security and safety equipment	826,560.00
Canada	PHOENIX GEOPHYSICS LIMITE	Engineering and research services	65,405.00
Canada	PHOENIX GEOPHYSICS LIMITE	Financial and insurance services	1,500.00
Canada	PHOENIX GEOPHYSICS LIMITE	Transportation, storage, mail services	6,500.00
Canada	UNIVERSALIA Management Gr	Environmental services	49,717.50
Canada	WSP Canada Inc	Building and maintenance services	245,975.00
Canada	WSP Canada Inc	Education and training services	109,610.00
Canada	WSP Canada Inc	Engineering and research services	1,324,323.63
Canada	WSP Canada Inc	Financial and insurance services	62,046.35
Canada	WSP Canada Inc	Management and admin services	43,624.00
Central African Republic	AEASLP	Food and beverage products	39,902.57
Central African Republic	CENTRE PROFESSIONNEL DON	Education and training services	145,800.00
Central African Republic	CONSORTIUM DES ACTEURS DE DAMECA	Engineering and research services Building and construction machinery	53,328.00 43,994.55
Central African Republic		· ·	,
Central African Republic Central African Republic	ETS ABDOUL WAREIH ABOU SA ETS AKANCHAWA	Food and beverage products Building and maintenance services	180,975.50 43,207.37
Central African Republic	ETS AKANCHAWA	Engineering and research services	184,672.00
Central African Republic	ETS AKANCHAWA	Food and beverage products	30,863.48
Central African Republic	ETS AKANCHAWA	Live plant and animal material	6,221.95
Central African Republic	ETS AKANCHAWA	Transportation, storage, mail services	518.50
Central African Republic	Ets AMG-PI	Politics and civic affairs services	43,840.00
Central African Republic	ETS HOUDOU FRERES	Engineering and research services	90,628.00
Central African Republic	ETS HOUDOU FRERES	Structures, construction components	90,561.73
Central African Republic	ETS LE TOURNEAU	Structures, construction components	52,245.89
Central African Republic	ETS LES CASTORS	Engineering and research services	41,817.00
Central African Republic	Ets les deux frères	Engineering and research services	46,070.00
Central African Republic	Ets Ngaiboye	Food and beverage products	104,966.60
Central African Republic	ETS NOMBALA	Structures, construction components	59,234.00
Central African Republic	ETS NOMBALA	Transportation, storage, mail services	11,254.00
Central African Republic	ETS RAMCO	Engineering and research services	118,188.00
Central African Republic	ETS RENAISSANCE BOUTIQUE	Engineering and research services	40,664.73
Central African Republic	ETS SAINT ESPRIT	Food and beverage products	37,438.94
Central African Republic	ETS SAINT ESPRIT ETS SAINT ESPRIT	Live plant and animal material	62 006 77
Central African Republic Central African Republic	Ets SOUMAINE DOUNGOUSS	Politics and civic affairs services Engineering and research services	63,996.77 77,065.00
Central African Republic	GENERATION DES S	Building and maintenance services	63,329.53
Central African Republic	Global Technology for Af	Food and beverage products	36,778.72
Central African Republic	JEUNESSE PIONNIERE NATION	Education and training services	122,088.00
Central African Republic	Le Moniteur des Travaux d	Building and construction machinery	37,746.45
Central African Republic	Le Moniteur des Travaux d	Engineering and research services	52,641.00
Central African Republic	Magasin BARCELONE	Politics and civic affairs services	233,396.00
Central African Republic	Maxi S	Public order and security services	44,270.20
Central African Republic	MINI QUINCAILLERIE OMWAS	Engineering and research services	47,330.06
Central African Republic	Name Withheld for Security Reasons	Education and training services	37,178.00
Central African Republic	Name Withheld for Security Reasons	Food and beverage products	44,603.72
Central African Republic	Name Withheld for Security Reasons	Politics and civic affairs services	46,657.00
Central African Republic	QUINCAILLERIE AMBASSY	Building and construction machinery	82.52
Central African Republic	QUINCALLERIE AMBASSY	Cleaning equipment	314.61
Central African Republic	QUINCAILLERIE AMBASSY	Engineering and research services	110,404.00
Central African Republic	QUINCALLERIE AMBASSY	Laboratory and testing equipment	412.60
Central African Republic	QUINCALLERIE AMBASSY	Mineral and textile materials	5,879.56
Central African Republic	QUINCALLERIE AMBASSY	Motor vehicles and parts	85.96
Central African Republic Central African Republic	QUINCAILLERIE AMBASSY QUINCAILLERIE AMBASSY	Security and safety equipment Services industry equipment	7,031.41 414.32
Central African Republic	QUINCAILLERIE AMBASSY	Structures, construction components	65,041.36
Central African Republic	QUINCAILLERIE AMBASSY	Tools and general machinery	825.20
Central African Republic	SNCMBA	Building and construction machinery	39,005.41
Central African Republic	TOUKANA FRANCK FREDDY	Manufacturing components	1,333.70
Central African Republic	TOUKANA FRANCK FREDDY	Office equipment	40,086.19
Chile	United Nations Economic C	Management and admin services	66,036.39
China	3Tech Corporate Ltd	Power generation machinery	95,121.00
China	ACHIEVEMENT MARKETING INT	Power generation machinery	95,062.00
China	Beijing CTVLM Advertising	Management and admin services	249,023.72
China	Beijing Dingxin Taihe Inv	Management and admin services	513,393.20
China	Beijing GODO Impression C	Management and admin services	35,365.34
China	Beijing Heli Cultural Cre	Management and admin services	44,857.78
China	Beijing Hinar Internation	Apparel, luggage and personal care	63,600.00
China	Beijing Hinar Internation	Material handling machinery	46,800.00
China	Beijing Hinar Internation	Office equipment	18,720.00
China	Beijing Hinar Internation	Paper materials and products	10,560.00



Location of supplier UNOPS continued	Supplier name	Category description	PO value (USD)
China	Beijing Hinar Internation	Transportation, storage, mail services	1,320.00
China	China New Era Group Corpo	Building and maintenance services	3,500,000.00
China	China New Era Group Corpo	Material handling machinery	22,650.00
China	China New Era Group Corpo	Motor vehicles and parts	40,942.00
China	FUJIAN YAMEI INDUSTRY & T	Sports and recreational equipment	2,100,000.00
China	FUJIAN YAMEI INDUSTRY & T	Transportation, storage, mail services	50,000.00
China	Inverness Medical Innovat	Laboratory and testing equipment	1,832,269.56
China	Inverness Medical Innovat	Medical equipment	48,082.90
China	Inverness Medical Innovat	Transportation, storage, mail services	45,756.22
China	Magic Cultural & Creative	Management and admin services	143,673.84
China	Peak International Trade	Medical equipment	116,648.53
China	Peak International Trade	Transportation, storage, mail services	3,819.60
China	QINGDAO LEFF INTL TRADIN	Medical equipment	187,021.74
China	QINGDAO LEFF INTL TRADIN	Transportation, storage, mail services	1,894.81
China	Raise Global Internationa	Management and admin services	220,488.98
China	Shanghai Koyo-Anp Import	Editorial, design, graphic services	34,163.22
China	Shanghai Koyo-Anp Import	Power generation machinery	40,837.82
China	Shanghai Koyo-Anp Import	Published products	67,952.29
China	Shanghai Koyo-Anp Import	Transportation, storage, mail services	20,819.00
China	Tianyuan Construction Gro	Engineering and research services	2,019,064.31
China	TOP SOURCES TRADING LTD.	Apparel, luggage and personal care	105,600.00
China	Visonmed International Co	Medical equipment	140,233.78
China	Visonmed International Co	Transportation, storage, mail services	17,713.74
China	Yorkool International Lim	Sports and recreational equipment	7,408,800.83
China	Yorkool International Lim	Transportation, storage, mail services	85,404.66
China	Zhejaing Medcines and Hea	Medical equipment	101,775.00
China	ZHEJIANG DERUI LOGISTICS	Medical equipment	279,057.00
Colombia	AVIATUR SA	Transportation, storage, mail services	32,924.34
Colombia	AVIATUR SA	Travel, food and lodging	36,738.44
Colombia	COVECO S.A.S.	Structures, construction components	198,100.78
Colombia	DISEÑO E INGENIERIA ESPEC	Engineering and research services	388,363.22
Colombia	DOS DISEÑO EXHIBICION S.A	Editorial, design, graphic services	33,987.45
Colombia	EcoAnalítica Medición y C	Management and admin services	32,616.62
Colombia	FERRETERIA METROPOLIS S.A	Structures, construction components	195,784.07
Colombia	FORMAS Y CONCEPTOS S.A.S.	Structures, construction components	38,400.05
Colombia	HIERROS Y CEMENTOS DEL CH	Engineering and research services	794.40
Colombia	HIERROS Y CEMENTOS DEL CH	Structures, construction components	43,927.28
Costa Rica	Diseño Inspección y Cons	Engineering and research services	33,385.39
Costa Rica	INDICE X SOCIEDAD ANONIMA	Management and admin services	49,300.00
Costa Rica	KW CONSULTORES AMBIENTALE	Management and admin services	44,974.00
Costa Rica	M.S.D. CONSULTORES Y CONS	Engineering and research services	48,188.50
Costa Rica	PURDY MOTOR S.A.	Motor vehicles and parts	41,150.00
Costa Rica	UNDP Representative in Co	Management and admin services	96,200.00
Côte d'Ivoire	CALLIVOIRE	Education and training services	556,881.99
Côte d'Ivoire	CFCAP FORMATION	Education and training services	60,777.10
Côte d'Ivoire	ENTREPRISE CHOUMAN ALI	Musical instruments and arts and crafts	75,896.55
Côte d'Ivoire	ENTREPRISE COMMERCIALE SA	Musical instruments and arts and crafts	51,151.88
Côte d'Ivoire	ENTREPRISE COULIBALY FANT	Musical instruments and arts and crafts	43,047.02
Côte d'Ivoire	Entreprise de commerce et	Musical instruments and arts and crafts	37,383.56
Côte d'Ivoire	GAMCI-SARL	Structures, construction components	43,972.59
Côte d'Ivoire	INSTITUT NOUVELLES TECHNI	Education and training services	363,531.44
Côte d'Ivoire	ISSAWU RAIMI OSENI	Musical instruments and arts and crafts	131,536.59
Côte d'Ivoire	ISSAWU RAIMI OSENI	Structures, construction components	70,091.02
Côte d'Ivoire	Kone Diago Abass (ETS KDA	Structures, construction components	30,759.46
Côte d'Ivoire	La nouvelle quincaillerie	Musical instruments and arts and crafts	34,158.54
Côte d'Ivoire	Name Withheld for Security Reasons	Musical instruments and arts and crafts	32,173.25
Côte d'Ivoire	NEGOCE DISTRIBUTION GENER	Musical instruments and arts and crafts	87,786.00
Côte d'Ivoire	SARL OPTIMUS CI	Education and training services	48,214.44
Côte d'Ivoire	SARL OPTIMUS CI	Musical instruments and arts and crafts	707,298.02
Côte d'Ivoire	SOCIETE DE GESTION ET DA	Education and training services	49,944.23
Côte d'Ivoire	SOCIETE NOUVELLE PC PLUS	Medical equipment	156,800.81
Côte d'Ivoire	SONET-CI	Education and training services	57,654.80
Côte d'Ivoire	SUARL ZINA SARL	Structures, construction components	119,238.42
Côte d'Ivoire	TWINS IMMOBILIER	Musical instruments and arts and crafts	33,303.29
Côte d'Ivoire	UNIVERSAL TECHNOLOGY	Education and training services	542,706.21
Côte d'Ivoire	ZIAO TRANSPORT	Transportation, storage, mail services	76,805.78
Croatia	AM Produkcija d.o.o.	Editorial, design, graphic services	260,000.00
Democratic Republic of the Congo	ACRIB ONGD	Building and maintenance services	53,031.76
Democratic Republic of the Congo	Action Humanitaire pour l	Building and maintenance services	51,720.41
Democratic Republic of the Congo	ADICO	Building and maintenance services	51,720.41
Democratic Republic of the Congo	AIRTEL DRC	Education and training services	48,129.54
	ALLIANCE DES CONSTRUCTEUR	•	48,129.54 33,900.84
Democratic Republic of the Congo		Building and maintenance services	
Democratic Republic of the Congo	AMAGOR ENGINEERING	Building and maintenance services	54,886.44
Democratic Republic of the Congo	AMICOR spri	Building and maintenance services	150,835.53
Democratic Republic of the Congo	ASS.PAYSANNE LE DEVELOP.I	Building and maintenance services	48,771.95
Democratic Republic of the Congo	ASSOCIATION DES INCENIEUR	Building and maintenance services	51,573.03
Democratic Republic of the Congo	ASSOCIATION DES INGENIEUR	Building and maintenance services	52,323.55
Democratic Republic of the Congo	Association des Ingénieur	Building and maintenance services	56,940.34
Democratic Republic of the Congo	ASSOCIATION LOCALE UNIE P	Building and maintenance services	30,900.00
Democratic Republic of the Congo	Association pour le Dev.	Building and maintenance services	59,005.43
Democratic Republic of the Congo	BERITH CONSTRUCTION	Building and maintenance services	54,476.36
Democratic Republic of the Congo	BUREAU DETUDE ET DE REAL	Engineering and research services	200,603.00
Democratic Republic of the Congo	CIBEC SARL	Building and maintenance services	58,280.05
Democratic Republic of the Congo	CIVIL ENGINEERING CONSULT	Building and maintenance services	44,271.10



Location of supplier UNOPS continued	Supplier name	Category description	PO value (USD)
Democratic Republic of the Congo	CONGO CONSULTING	Building and maintenance services	55,713.73
Democratic Republic of the Congo	CONGO INGENIEUR CONSEIL/C	Building and maintenance services	55,441.16
Democratic Republic of the Congo	CONSES DESIGN SARL	Building and maintenance services	105,436.81
Democratic Republic of the Congo	CONSTRUCTION POUR LE DEVE	Building and maintenance services	42,329.00
Democratic Republic of the Congo	CONSTRUCTION SOLUTION SAR	Building and maintenance services	50,928.60
Democratic Republic of the Congo	CONSULTANCE TECHNIQUES ET	Building and maintenance services	42,145.30
Democratic Republic of the Congo	COSTA ENTREPRISE ETUDES E	Building and maintenance services	48,099.39
Democratic Republic of the Congo	CROSS CORPORATION	Building and maintenance services	120,597.41
Democratic Republic of the Congo	DECORATION ARCHITECTURE T	Building and maintenance services	68,165.02
Democratic Republic of the Congo	DELTA PROTECTION SPRL	Public order and security services	43,200.00
Democratic Republic of the Congo	E.B.C.G.	Building and maintenance services	82,439.14
Democratic Republic of the Congo	ECGA EMERITE SPRL	Building and maintenance services	86,857.00
Democratic Republic of the Congo Democratic Republic of the Congo	ENGEN RDC	Building and maintenance services	34,250.00 132,333.36
Democratic Republic of the Congo	ENTREPRISE CONGOLAISE DE	Fuels and lubricants etc. Building and maintenance services	50,802.04
Democratic Republic of the Congo	ENTREPRISE DE CONSTRUCTIO	Building and maintenance services	59,167.48
Democratic Republic of the Congo	ENTREPRISE DE GENIE CIVIL	Building and maintenance services	163,955.34
Democratic Republic of the Congo	Entreprise de Gestion Etu	Building and maintenance services	40,379.40
Democratic Republic of the Congo	ENTREPRISE DETUDE ET DE	Building and maintenance services	51,587.00
Democratic Republic of the Congo	ENTREPRISE DU BATIMENT ET	Building and maintenance services	57,693.00
Democratic Republic of the Congo	EPRODEV	Building and maintenance services	48,180.79
Democratic Republic of the Congo	ETS BAC (Bureau dArchite	Building and maintenance services	59,827.85
Democratic Republic of the Congo	ETS BATIROAD	Building and maintenance services	52,878.80
Democratic Republic of the Congo	ETS BUILD CONCEPT	Building and maintenance services	41,683.40
Democratic Republic of the Congo	ETS BUILD CONCEPT	Engineering and research services	58,904.45
Democratic Republic of the Congo	ETS BUREAU DARCHITECTURE	Building and maintenance services	60,092.25
Democratic Republic of the Congo	ETS BUSINESS MANAGEMENT A	Building and maintenance services	44,782.80
Democratic Republic of the Congo	ETS CITADELLE CONSTRUCT	Building and maintenance services	57,678.50
Democratic Republic of the Congo	ETS ELIBA BUSINESS CONSTR	Building and maintenance services	137,564.16
Democratic Republic of the Congo	ETS MAISON PHOENIX	Building and maintenance services	344,535.51
Democratic Republic of the Congo	FOTRAC SARL	Engineering and research services	172,072.00
Democratic Republic of the Congo	FRADEC	Building and maintenance services	51,471.30
Democratic Republic of the Congo	General des Voiries et Re	Building and maintenance services	53,068.02
Democratic Republic of the Congo	GEOBATS-Ingénieur sarl	Building and maintenance services	50,851.05
Democratic Republic of the Congo	GF CONSTRUCT SARL	Building and maintenance services	51,602.40
Democratic Republic of the Congo	GICDECO	Building and maintenance services	84,817.96
Democratic Republic of the Congo	GICK ONG	Building and maintenance services	60,677.50
Democratic Republic of the Congo	GICK ONG	Engineering and research services	88,462.00
Democratic Republic of the Congo	GJ TRADING SAFETY & SECUR	Building and maintenance services	130,635.38
Democratic Republic of the Congo	GRACE SARL	Building and maintenance services	45,600.30
Democratic Republic of the Congo Democratic Republic of the Congo	GRAET SARL GRATRAD	Engineering and research services Building and maintenance services	234,266.29 49,780.86
Democratic Republic of the Congo	GROUPE AGRO SANITAIRE ONG	Building and maintenance services	49,760.60
Democratic Republic of the Congo	Groupe des Ingenieurs des	Building and maintenance services	150,075.70
Democratic Republic of the Congo	GROUPE JERMA CONSTRUCTION	Building and maintenance services	49,080.15
Democratic Republic of the Congo	GROUPE MARVIN ET MARLON K	Building and maintenance services	59,510.08
Democratic Republic of the Congo	GROUPE MUTSHI CONSTRUCTIO	Building and maintenance services	65,203.84
Democratic Republic of the Congo	GROUPE SOUVENIR CONSTRUCT	Engineering and research services	246,573.13
Democratic Republic of the Congo	GROUPE TECHNIQUE DETUDE	Building and maintenance services	44,666.45
Democratic Republic of the Congo	IFDT ONG	Building and maintenance services	64,440.87
Democratic Republic of the Congo	IMPRIMERIE PAPETERIE PAPY	Editorial, design, graphic services	30,100.00
Democratic Republic of the Congo	KRIS CONSTRUCTION SARL	Building and maintenance services	58,351.49
Democratic Republic of the Congo	LACH Ets	Building and maintenance services	124,657.75
Democratic Republic of the Congo	LINE CONSTRUCTION Spri	Building and maintenance services	58,170.32
Democratic Republic of the Congo	MAISON AKONKWA LULEMA	Building and construction machinery	40,272.00
Democratic Republic of the Congo	MAISON AKONKWA LULEMA	Structures, construction components	60,480.00
Democratic Republic of the Congo	MAISON DG JUHUDI	Building and construction machinery	40,092.00
Democratic Republic of the Congo	MAISON DG JUHUDI	Structures, construction components	50,160.00
Democratic Republic of the Congo	MB ENGINEERING	Building and maintenance services	73,598.69
Democratic Republic of the Congo	Name Withheld for Security Reasons	Building and maintenance services	70,994.74
Democratic Republic of the Congo	NEW CONSTRUCT SPOTLESS NE	Building and maintenance services	56,983.28
Democratic Republic of the Congo	NOCO SARL	Building and maintenance services	174,476.50
Democratic Republic of the Congo	NOVEL CONSULT	Building and maintenance services	219,057.00
Democratic Republic of the Congo	OFFICE DES ROUTES - BUKAV	Mining and well drilling equipment	40,000.00
Democratic Republic of the Congo	OFFICE DES ROUTES - BUKAV PMC sarl Project Manager	Structures, construction components Building and maintenance services	35,304.00 62,887.20
Democratic Republic of the Congo Democratic Republic of the Congo	, ,	· ·	62,887.20
Democratic Republic of the Congo	POWER SARL Progrès Santé Sans Prix -	Building and maintenance services Building and maintenance services	175,946.86 55,802.95
Democratic Republic of the Congo	PRORECAS	Building and maintenance services	54,611.00
Democratic Republic of the Congo	SOCIETE DE GESTION IMMOBI	Building and maintenance services	35,497.00
Democratic Republic of the Congo	SOCIETE DINSTALLATION EL	Building and maintenance services	42,268.01
Democratic Republic of the Congo	SOCIETE GENERALE DU BAT.	Building and maintenance services	49,505.95
Democratic Republic of the Congo	SOCIETE GENIE CIVIL CONST	Engineering and research services	44,985.42
Democratic Republic of the Congo	TERCO SARL	Building and maintenance services	65,169.17
Democratic Republic of the Congo	THE WILD CONSTRUCTION CON	Building and maintenance services	49,657.15
Democratic Republic of the Congo	TOUT CONSTRUCTION SARL	Building and maintenance services	62,299.03
Democratic Republic of the Congo	TRADING CONSTRUCT ENGINEE	Building and maintenance services	45,806.98
Democratic Republic of the Congo	TRAVAUX DE CONSTRUCTION G	Building and maintenance services	50,745.00
Democratic Republic of the Congo	TSUMAC CONSTRUCT	Building and maintenance services	38,382.50
Democratic Republic of the Congo	UB TELECOM	Editorial, design, graphic services	33,450.00
Democratic Republic of the Congo	UNDP REPRESENTATIVE IN DR	Public order and security services	36,654.64
Democratic Republic of the Congo	Union des Femmes pour le	Building and maintenance services	58,049.20
Democratic Republic of the Congo	UNIVERS ARCHITECT	Building and maintenance services	60,853.22
Democratic Republic of the Congo	UNIVERSAL TECHNOLOGY	Building and maintenance services	50,045.16





Location of supplier UNOPS continued	Supplier name	Category description	PO value (USD)
Democratic Republic of the Congo	VANNY CONSTRUCT SARL	Building and maintenance services	58,775.56
Democratic Republic of the Congo	VODACOM CONGO	Education and training services	31,829.16
Democratic Republic of the Congo	YAMONDIO TRADE SPRL	Building and maintenance services	54,784.96
Denmark	ADINA DENMARK APS	Travel, food and lodging	153,067.70
Denmark	ADVIZING IT Ltd	IT and communications equipment	43,937.70
Denmark	ADVIZING IT Ltd	Transportation, storage, mail services	3,355.00
Denmark	ATEA DANMARK A/S	Electrical systems components	246,960.00
Denmark	ATEA DANMARK A/S	IT and communications equipment	2,656,780.76
Denmark	ATEA DANMARK A/S	Printing, photo and AV equipment	197,275.80
Denmark	Axcess A/S	Engineering and research services	168,937.48
Denmark	Axcess A/S	IT and communications equipment	311,741.53
Denmark	Axcess A/S	Management and admin services	5,910.14
Denmark	Axcess A/S	Motor vehicles and parts	687.49
Denmark	Axcess A/S	Printing, photo and AV equipment	1,872.86
Denmark	Buk Auto A/S	Motor vehicles and parts	1,123,996.82
Denmark	BUKKEHAVE LTD	Motor vehicles and parts	1,031,085.04
Denmark Denmark	Carlson Wagonlit Travel	Management and admin services	128,830.22
Denmark	Carlson Wagonlit Travel - Carlson Wagonlit Travel -	Transportation, storage, mail services Travel, food and lodging	2,160,012.25 810.68
Denmark	COMWELL KLARSKOVGAARD A-S	Travel, food and lodging Travel, food and lodging	67,727.15
Denmark	COPENHAGEN GLOBAL A/S	Motor vehicles and parts	7,330,824.73
Denmark	DAMASEC GLOBAL GROUP	Education and training services	50,648.00
Denmark	DAMASEC GLOBAL GROUP	Security and safety equipment	2,875,292.93
Denmark	DAMASEC GLOBAL GROUP	Transportation, storage, mail services	65,829.00
Denmark	DAN OFFICE APS	Industrial manufacturing machinery	224,204.41
Denmark	DAN OFFICE APS	Material handling machinery	350.00
Denmark	Danimex Communication A/S	Domestic appliances and electronics	55,787.48
Denmark	Danimex Communication A/S	IT and communications equipment	59,964.32
Denmark	Danimex Communication A/S	Power generation machinery	36,588.20
Denmark	Danimex Communication A/S	Transportation, storage, mail services	4,287.00
Denmark	Danoffice IT	IT and communications equipment	697,285.15
Denmark	Danoffice IT	Office equipment	3,065.00
Denmark	Danoffice IT	Power generation machinery	364.00
Denmark	Danoffice IT	Transportation, storage, mail services	20,713.97
Denmark	Deloitte Statsautoriseret	Financial and insurance services	75,000.00
Denmark	Deloitte Statsautoriseret	Management and admin services	756,654.99
Denmark	Deloitte Statsautoriseret	Published products	50,550.11
Denmark	DHI WATER AND ENVIRONMENT	Management and admin services	54,750.00
Denmark	DMP-Nordic ApS	Engineering and research services	7,033.81
Denmark	DMP-Nordic ApS	IT and communications equipment	33,100.28
Denmark	Euro Health Group A/S	Management and admin services	533,564.00
Denmark	Folkekirkens Nødhjælp/Dan	Politics and civic affairs services	1,692,952.00
Denmark	JLT Risk Solutions	Financial and insurance services	730,519.48
Denmark	JOHS GRAM-HANSSEN A/S	Material handling machinery	948.48
Denmark	JOHS GRAM-HANSSEN A/S	Medical equipment	1,613.04
Denmark	JOHS GRAM-HANSSEN A/S	Security and safety equipment	135,147.00
Denmark	JOHS GRAM-HANSSEN A/S	Transportation, storage, mail services	63,923.18
Denmark	JTB Denmark	Transportation, storage, mail services	299,317.33
Denmark	JTB Denmark	Travel, food and lodging	170,579.10
Denmark	KJAER & KJAER A/S	Motor vehicles and parts	2,276,365.54
Denmark	Kuehne+Nagel A/S	Transportation, storage, mail services	6,321,729.02
Denmark	PHOENIX DESIGN AID	Editorial, design, graphic services	66,298.92
Denmark	SCAN GLOBAL LOGISTICS A/S	Transportation, storage, mail services	2,397,098.54
Denmark	Strand- og Badehotel Mari	Travel, food and lodging	51,218.14
Denmark	UNDP Contribution Account	Management and admin services	934,635.00
Denmark	UNDP Contribution Account	Management and admin services	519,686.48
Denmark	UNDP Contribution Account	Politics and civic affairs services	101,049.00
Denmark Denmark	UNDP Contribution Account UNEP DTU PARTNERSHIP DTU	Travel, food and lodging Environmental services	40,573.51 1,809,631.00
Denmark	UNEP DIO PARTNERSHIP DIO UNEP Risoe Centre		1,809,631.00
Denmark	UNEP Risoe Centre UNFPA	Management and admin services Apparel, luggage and personal care	125,986.00
Denmark	UNFPA	Medical equipment	74,178.00
Denmark	UNFPA	Pharmaceuticals, contraceptives, vaccines	64,007.40
Denmark	UNFPA	Transportation, storage, mail services	35,372.98
Denmark	UNICEF COPENHAGEN	Industrial cleaning services	192.38
Denmark	UNICEF COPENHAGEN	Laboratory and testing equipment	370,812.01
Denmark	UNICEF COPENHAGEN	Medical equipment	512,753.73
Denmark	UNICEF COPENHAGEN	Pharmaceuticals, contraceptives, vaccines	629,803.44
Denmark	UNICEF COPENHAGEN	Transportation, storage, mail services	94,590.00
Denmark	UNIT4 Agresso A/S	Engineering and research services	204,000.00
Denmark	UNOPS HQ Accounts	Management and admin services	39,202.46
Denmark	Ventus Publishing ApS	Published products	40,000.00
Djibouti	B.C.B info Service	IT and communications equipment	24,319.64
Djibouti	B.C.B info Service	Office equipment	9,521.76
Djibouti	China Civil Engineering C	Building and maintenance services	202,710.10
Djibouti	Marill Automotive	Motor vehicles and parts	83,324.82
Djibouti	Marill Automotive	Politics and civic affairs services	8,317.73
Djibouti	Pamplemoos EURL	Editorial, design, graphic services	70,020.00
Djibouti	Sovereign Global (Djbouti	Farming, fishing, forestry services	224,800.00
Djibouti	UNDP REPRESENTATIVE DJIBO	Management and admin services	33,164.00
Dominican Republic	Gismarie Ingenieria & Tr	Building and maintenance services	25,941.79
Dominican Republic	Gismarie Ingenieria & Tr	Motor vehicles and parts	19,500.00
Dominican Republic	Hermanos Yarull T. & Co.	Building and maintenance services	49,221.11
Dominican Republic	PROYECTOS ESPECIALES CIMA	Building and maintenance services	45,349.88



Location of supplier	Supplier name	Category description	PO value (USD)
UNOPS continued			
Dominican Republic	TORFESA SRL	Engineering and research services	76,000.00
Ecuador	Hotel Barnard	Management and admin services	31,526.04
Egypt	Apex Consulting	Management and admin services	71,787.50
Egypt	Arabian Group for Integra	Electrical systems components	18,004.32
Egypt	Arabian Group for Integra	Laboratory and testing equipment	273,028.98
El Salvador	Agroconstructora Zelada	Live plant and animal material	279,609.17
El Salvador	Asociación Cooperativa de	Live plant and animal material	588,667.68
El Salvador	COMERCIO Y REPRESENTACION	Medical equipment	240,078.00
El Salvador	CORPORACION NOBLE S.A. D	Medical equipment	49,900.96
El Salvador	ELECTROLAB MEDIC S.A DE C	Medical equipment	273,735.50
El Salvador	Infra de El Salvador S.	Medical equipment	84,110.00
El Salvador	INGENIERIA Y TECNOLOGIA S	Medical equipment	36,719.00
El Salvador	INTERVISION DE EL SALVADO	Furniture	161,860.10
El Salvador	INTERVISION DE EL SALVADO	Medical equipment	27,659.00
El Salvador	Latam Works S.A. DE C.V.	Editorial, design, graphic services	39,385.22
El Salvador	Leonel Avilés y Asociados	Engineering and research services	180,000.00
El Salvador	Meditecnic S.A. DE C.V.	Land, building and structures	18,000.00
El Salvador	Meditecnic S.A. DE C.V.	Medical equipment	13,300.00
El Salvador	MP SERVICE S.A. DE C.V.	Distribution equipment	197,831.00
El Salvador	RAF S.A. DE C.V.	Medical equipment	56,295.00
El Salvador	Representaciones Gumol S	Distribution equipment	56,000.00
El Salvador	Rivera Harrouch S.A. DE	Building and maintenance services	40,000.00
El Salvador	Roberto Salazar y Asociad	Engineering and research services	265,000.00
El Salvador	SEGACORP SA DE CV	IT and communications equipment	237,694.00
El Salvador	SEGACORP SA DE CV	Printing, photo and AV equipment	15,440.00
El Salvador	Servicios Diversos OSMAR	Engineering and research services	41,300.00
El Salvador	SERVICIOS TECNICOS MEDICO	Medical equipment	261,700.95
El Salvador	SERVIOFI S.A. DE C.V.	Distribution equipment	44,895.00
El Salvador	SIEMENS S. A.	Laboratory and testing equipment	152,900.00
El Salvador	SIEMENS S. A.	Medical equipment	17,370.00
El Salvador	STB COMPUTER S. A. DE C.	Domestic appliances and electronics	5,127.12
El Salvador	STB COMPUTER S. A. DE C.	IT and communications equipment	35,860.98
El Salvador	STB COMPUTER S. A. DE C.	Printing, photo and AV equipment	5,216.99
El Salvador	Suelos y Materiales .S.A	Building and maintenance services	49,980.38
El Salvador	UDP Castro-Marroquín-Argu	Live plant and animal material	230,359.84
El Salvador	UDP CONSORCIO HOSPITAL AP	Building and maintenance services	4,516,940.15
Ethiopia	A & A Car Rent Service Co	Transportation, storage, mail services	867,310.14
Ethiopia	AKAKAS LOGISTICS PLC	Transportation, storage, mail services	164,151.31
Ethiopia	ALPHA TOUR AND TRAVEL AGE	Transportation, storage, mail services	464,905.09
Ethiopia	Fadiwayne Transport and C	Transportation, storage, mail services	318,218.30
Ethiopia	Faraj Transport company	Transportation, storage, mail services	235,839.25
Ethiopia	Getachew Molla Car Rental	Transportation, storage, mail services	512,526.29
Ethiopia	Hagbes P.L.C.	Transportation, storage, mail services	61,662.76
Ethiopia	NYG Construction & Genera	Building and construction machinery	827,232.00
Ethiopia	NYG Construction & Genera	Building and maintenance services	2,287,740.67
Ethiopia	Organization for Welfare	Engineering and research services	17,657.51
Ethiopia	Organization for Welfare	Healthcare services	116,022.06
Ethiopia	UN ECONOMIC COMMISSION FO	Healthcare services	34,000.00
Ethiopia	UNDP REPRESENTATIVE IN ET	Land, building and structures	63,252.38
Europe not elsewhere specified	Advocacy Center for Democ	Education and training services	30,453.51
Europe not elsewhere specified	ALB-ARCHITECT SH.P.K	Engineering and research services	247,932.97
Europe not elsewhere specified	COMTRADE COMPUTERS	IT and communications equipment	118,828.57
Europe not elsewhere specified	Elting electronics	Printing, photo and AV equipment	55,370.28
Europe not elsewhere specified	Elting electronics	Security and safety equipment	113,272.02
Europe not elsewhere specified	N.T.SH. RIKON	Office equipment	128,818.28
Europe not elsewhere specified	PBC SH.P.K.	Education and training services IT and communications equipment	22,046.82 63,418.06
Europe not elsewhere specified	PBC SH.P.K.	• •	·
Europe not elsewhere specified	UNDP Representative in Ko	Building and maintenance services	2,246.39 5,953.74
Europe not elsewhere specified	UNDP Representative in Ko	Industrial cleaning services	5,953.74
Europe not elsewhere specified Europe not elsewhere specified	UNDP Representative in Ko	Management and admin services Public order and security services	25,624.22 5,582.72
· ·	UNDP Representative in Ko	Public order and security services Public sector related services	4,635.51
Europe not elsewhere specified France	UNDP Representative in Ko AFRIQUE TELECOM	Education and training services	38,308.06
France	Agence Publics	Politics and civic affairs services	104,850.81
France	Cepheid SAS	Engineering and research services	706,314.00
France	Cepheid SAS	Medical equipment	16,638,632.57
France	Cepheid SAS	Transportation, storage, mail services	234,227.00
France	E.N.M. Sarl	Transportation, storage, mail services Transportation, storage, mail services	117,450.00
France	G Feron et de Clebsattel	Land, building and structures	386,209.92
France	G Feron et de Clebsattel	Transportation, storage, mail services	27,035.40
France	HANDICAP INTERNATIONAL	Engineering and research services	400,000.00
France	HANDICAP INTERNATIONAL	Public order and security services	130,000.00
France	iMMAP France	Engineering and research services	109,033.00
France	IMPRIMERIE NOUVELLE GONNE	Editorial, design, graphic services	123,464.65
France	Jones Lang Lasalle.	Management and admin services	45,000.00
France	Ţ .	Medical equipment	258,640.00
	Levant Overseas Developme		4,452.00
France France	Levant Overseas Developme MANITOU BF	Transportation, storage, mail services	
		Education and training services	6,135.00
France	MANITOU BF	Material handling machinery	109,252.00
France	NOVACOM S S.A	Building and maintenance services	19,380.00
France France	NOVACOM S S.A	Engineering and research services	188,990.00 193,360.00
	NOVACOM S S.A	IT and communications equipment	
France France	NOVACOM S S.A NOVACOM S S.A	Published products	27,000.00 46,600.00
i idiloo	NOVAGOIN G G.A	Security and safety equipment	40,000.00



Location of supplier UNOPS continued	Supplier name	Category description	PO value (USD)
France	NOVACOM S S.A	Transportation, storage, mail services	13,795.00
France	PEUGEOT SODEXA	Motor vehicles and parts	35,884.35
France	SA Aprochim	Building and maintenance services	478,256.50
France	SA Aprochim	Industrial cleaning services	580,812.48
France	SAS BIOCENTRIC	Medical equipment	150,130.33
France	SAS BIOCENTRIC	Transportation, storage, mail services	11,184.00
France	Thales Air Systems SAS	Domestic appliances and electronics	199,930.00
France	Thales Air Systems SAS	Education and training services	104,092.00
France	Thales Air Systems SAS	Electrical systems components	57,620.00
France	Thales Air Systems SAS	IT and communications equipment	649,763.00
France	Thales Air Systems SAS	Power generation machinery	7,554.00
France	Thales Air Systems SAS	Security and safety equipment	466,225.00
France	TTH Divonne	Travel, food and lodging	41,004.78
France	UNESCO	Education and training services	40,000.00
France	UNESCO	Travel, food and lodging	34,398.00
France	Zodiac Milpro Internation	Education and training services	-
France	Zodiac Milpro Internation	Motor vehicles and parts	619,055.00
Germany	Carl Zeiss Microscopy Gmb	Medical equipment	1,753,192.30
Germany	Deutsche Gesellschaft für	Management and admin services	599,062.77
Germany	Deutsche Gesellschaft für	Medical equipment	468,400.63
Germany	Deutsche Gesellschaft für	Politics and civic affairs services	8,710.31
Germany	Deutsche Gesellschaft für	Transportation, storage, mail services	53,693.96
•	F. Undütsch GmbH	, , , , , , , , , , , , , , , , , , , ,	
Germany Germany		Education and training services	3,800.00 2,120.00
,	F. Undütsch GmbH	Electrical systems components	·
Germany	F. Undütsch GmbH	Financial and insurance services	284.82
Germany	F. Undütsch GmbH	IT and communications equipment	611.80
Germany	F. Undütsch GmbH	Laboratory and testing equipment	221,438.87
Germany	F. Undütsch GmbH	Transportation, storage, mail services	9,205.98
Germany	Gloria Haus -and Gartenge	Medical equipment	39,663.00
Germany	Gloria Haus -and Gartenge	Transportation, storage, mail services	216.00
Germany	GWE Pumpenboese Gmbh	Mining and well drilling equipment	87,555.18
Germany	Hain Lifescience GmbH	Medical equipment	1,009,798.71
Germany	HUMAN Gesellschaft fur Bi	Medical equipment	57,439.33
Germany	HUMAN Gesellschaft fur Bi	Transportation, storage, mail services	627.62
Germany	IPC - Internationale Proj	Editorial, design, graphic services	34,780.00
Germany	LMS CONSULT GMBH & CO KG	Laboratory and testing equipment	37,116.15
Germany	Partake AG	Management and admin services	212,960.00
Germany	SEEK Development GmbH	Education and training services	69,104.00
Germany	SOLAR23 GmbH	Electrical systems components	640,567.40
Germany	SOLAR23 GmbH	Power generation machinery	343,876.51
Germany	Stoof International	Mining and well drilling equipment	48,734.50
Germany	Technologie Transfer Marb	Medical equipment	2,802,337.91
Germany	Technologie Transfer Marb	Transportation, storage, mail services	3,670.00
Ghana	Ariwid Company Limited	Building and maintenance services	926,521.00
Ghana	Diagnomedics Ltd	Laboratory and testing equipment	69,747.25
Ghana	LA PALM ROYAL BEACH HOTEL	Travel, food and lodging	50,000.00
Ghana	Medolab International Co.	Distribution equipment	2,932.50
Ghana	Medolab International Co.	Medical equipment	106,670.00
Ghana	Medolab International Co.	Security and safety equipment	1,687.50
Ghana	Name Withheld for Security Reasons	Management and admin services	72,000.00
Ghana	SURGIMED GHANA LIMITED	Laboratory and testing equipment	729,600.00
Ghana	SURGIMED GHANA LIMITED	Medical equipment	7,200.00
Gibraltar	Toyota Gibraltar Stockhol	Motor vehicles and parts	17,884,070.57
Greece	MIO-ECSDE host for GWP ME	Environmental services	80,000.00
Grenada	GEO. F.Huggins (Gda) Ltd	Motor vehicles and parts	32,962.96
Guatemala	APPLUS NORCONTROL GUATEMA	Building and maintenance services	198,556.42
Guatemala	CONTECA	Building and maintenance services	156,793.55
Guatemala	CORPORATIVA DE SERVICIOS	Building and maintenance services	543,311.68
Guatemala	ELEVADORES OTIS S.A. DE	Building and maintenance services	43,249.70
Guatemala	INNOVACIONES MEDICAS	Medical equipment	533,292.14
Guatemala	OTTO EDGAR SARG GARCIA	Building and maintenance services	792,296.62
Guatemala	SERVICIOS Y SOLUCIONES EM	Industrial cleaning services	113,148.50
Guatemala	SERVICIOS Y SOLUCIONES TÉ	Industrial cleaning services	48,537.85
Guatemala	VIGILANCIA Y SEGURIDAD EM	Public order and security services	111,151.83
Guinea	ACIER	Engineering and research services	34,739.00
Guinea	AFRICA GERMANY SARL	Building and maintenance services	37,319.90
Guinea	BUILD AFRICA SARL	Building and maintenance services	36,698.27
Guinea	BUILD AFRICA SARL	Engineering and research services	838,259.06
Guinea	CAEC	Building and maintenance services	31,073.33
Guinea	CEFAC GUINEE	Organizations and clubs	37,178.96
Guinea	CEMO btp	Engineering and research services	40,164.00
Guinea	EAPS	Electrical systems components	74,250.00
Guinea	EAPS	Power generation machinery	106,665.00
Guinea	ECBOPS	Building and maintenance services	60,397.85
Guinea	ECOA (EQUIPEMENT)	Engineering and research services	60,431.89
Guinea	ECR FAMARY	Building and maintenance services	7,267.26
Guinea	ECR FAMARY	Electrical systems components	28,867.55
Guinea	ECR FAMARY	Engineering and research services	828,286.75
Guinea	EDC BTP	Building and maintenance services	30,275.86
Guinea	EGTC ENTREPRISE	<u> </u>	
		Apparel, luggage and personal care	228,810.77 168,753.00
Guinea	EGTC ENTREPRISE	Engineering and research services	168,753.00
Guinea	EGUITRAC SARLU	Building and maintenance services	33,447.19
Guinea	EKTER GUINEE	Building and maintenance services	30,937.33
Guinea	ENACOR BTP-SARLU	Building and maintenance services	31,726.00



Location of supplier UNOPS continued	Supplier name	Category description	PO value (USD)
Guinea	ENID SARL	Building and maintenance services	96,414.06
Guinea	ENTREPRIGE DE CONSTRUCTIO	Building and maintenance services	91,624.08
Guinea	ENTREPRISE FADIMA NET SER	Power generation machinery	43,943.00
Guinea	ENTREPRISE GENERALE DE GE	Building and maintenance services	64,751.22
Guinea	Ets Adama et Frères	Structures, construction components	45,025.03
Guinea	ETS MCK SA	Engineering and research services	833,513.42
Guinea	GUIMPEX SARL	Building and maintenance services	33,572.19
Guinea	INDEX COMMUNICATION	Musical instruments and arts and crafts	35,846.04
Guinea	Name Withheld for Security Reasons	Building and maintenance services	31,473.29
Guinea	SO SAFILS SARL	Engineering and research services	810,448.39
Guinea	Societe Bouka Constructio	Building and maintenance services	30,209.00
Guinea	Societe Bouka Constructio	Engineering and research services	38,340.91
Guinea	TOTRACOM	Building and maintenance services	40,668.14
Guinea	UDEC -Union Developpement	Organizations and clubs	40,543.27
Guinea	UNITED NATIONS DEVELOPMEN	Healthcare services	40,001.62
Guinea	WEST AFRICA TRADING	Building and maintenance services	35,966.93
Haiti	ARTECS	Public sector related services	49,000.00
Haiti	B&R DISTRIBUTION	Fuels and lubricants etc.	133,000.00
Haiti	Bourvil S.A.	Engineering and research services	1,277,075.00
Haiti	Bureca Construction		43,054.40
		Structures, construction components	
Haiti	Entreprise PYRRHON SA	Building and maintenance services	35,130.02
Haiti	GEOTECHSOL	Engineering and research services	63,900.00
Haiti	HAITI JARDIN S.A.	Building and maintenance services	142,474.00
Haiti	ITG International Trading	Electrical systems components	194,500.00
Haiti	ITG International Trading	Transportation, storage, mail services	8,500.00
Haiti	la Sirene de lEau	Transportation, storage, mail services	98,230.00
Haiti	MAGNUM DISTRIBUTION	Mineral and textile materials	5,280.20
Haiti	MAGNUM DISTRIBUTION	Structures, construction components	53,430.00
Haiti	Ministère de la Santé Pub	Healthcare services	191,090.63
Haiti	Name Withheld for Security Reasons	Management and admin services	132,000.00
Haiti	PISACO	Engineering and research services	136,230.00
Haiti	Professional Security Ser	Public order and security services	78,898.99
Haiti	Qualité Auto Parts	Transportation, storage, mail services	98,292.00
Haiti	REGICENTREAU S.A	Transportation, storage, mail services	494,200.00
Haiti	RHT Plaza	Transportation, storage, mail services	82,950.00
Haiti	Royal car Rental	Transportation, storage, mail services	1,596,680.00
Haiti	RYANA IMPEX	Building and maintenance services	116,350.00
Haiti	SEVI	Transportation, storage, mail services	101,960.00
Haiti	Technique et Construction	Engineering and research services	649,832.50
Haiti	YAN S	Building and maintenance services	154,435.21
Haiti	YAN S	· ·	
	YAN S	Fuels and lubricants etc.	44,116.25
Haiti		Material handling machinery	13,800.00
Honduras	Agencia Matamoros S. de R	Medical equipment	90,882.95
Honduras	CHALVER DE HONDURAS S.A.	Pharmaceuticals, contraceptives, vaccines	111,898.44
Honduras	COMPANIA MEDICA DE INGENI	Medical equipment	226,836.37
Honduras	CONSORCIO HELIFARMA-PAILL	Pharmaceuticals, contraceptives, vaccines	257,038.58
Honduras	Construcciones Rodriguez	Building and maintenance services	321,541.44
Honduras	CORPORACION MDP S.A. DE	Medical equipment	45,806.82
Honduras	DISTRIBUIDORA COMERCIAL	Medical equipment	349,290.08
Honduras	DISTRIBUIDORA LETERAGO S.	Pharmaceuticals, contraceptives, vaccines	599,383.96
Honduras	DROGUERIA BENPHARMA S DE	Pharmaceuticals, contraceptives, vaccines	311,881.63
Honduras	DROGUERIA FARSIMAN S. DE	Pharmaceuticals, contraceptives, vaccines	6,453,030.96
Honduras	DROGUERIA HASTHER S. DE R	Pharmaceuticals, contraceptives, vaccines	2,759,733.68
Honduras	DROGUERIA LAB. Y DISTR. A	Pharmaceuticals, contraceptives, vaccines	413,012.33
Honduras	DROGUERIA MEDICA INTERNAC	Pharmaceuticals, contraceptives, vaccines	260,190.16
Honduras	DROGUERIA RISCHBIETH	Pharmaceuticals, contraceptives, vaccines	181,168.35
Honduras	DROGUERIA SERVIMEDICA S.	Pharmaceuticals, contraceptives, vaccines	2,563,576.26
Honduras	DROGUERIA UNIVERSAL	Pharmaceuticals, contraceptives, vaccines	2,387,795.42
Honduras	EYL COMERCIAL S.A	Pharmaceuticals, contraceptives, vaccines	1,077,496.31
Honduras	FARMACEUTICA INTERNACIONA	Pharmaceuticals, contraceptives, vaccines	7,166,160.77
Honduras	FRANCESCA S DE RL DE CV	Pharmaceuticals, contraceptives, vaccines	1,128,123.43
Honduras	GRUPO MEY-KO S.A.	Medical equipment	307,703.88
Honduras	HEALTHCARE PRODUCTS CENTR	Medical equipment	995,963.26
Honduras	HEALTHCARE PRODUCTS CENTR	Pharmaceuticals, contraceptives, vaccines	148,279.26
Honduras	IMAGENES Y FOTOGRAFIAS DE	Laboratory and testing equipment	79,905.26
Honduras	IMAGENES Y FOTOGRAFIAS DE	Medical equipment	139,496.03
Honduras	IMPLEMENTOS DE LABORATORI	Medical equipment	596,440.86
Honduras	INDUSTRIAS PANAVISION	Furniture	125,450.40
Honduras	JETSTEREO	Electrical systems components	3,284.58
Honduras	JETSTEREO	IT and communications equipment	77,764.24
Honduras	LABORATORIO QUIMIFAR S.A.	Pharmaceuticals, contraceptives, vaccines	84,851.19
Honduras	LABORATORIOS FINLAY S.A.	Pharmaceuticals, contraceptives, vaccines	100,372.61
Honduras	LABORATORIOS KARNEL S.A.	Pharmaceuticals, contraceptives, vaccines	55,052.03
Honduras	Laboratorios Pharmaetica	Pharmaceuticals, contraceptives, vaccines	195,869.61
Honduras	MEDICA DENTAL NACIONAL S.	Furniture	101,320.63
Honduras	MEDICA DENTAL NACIONAL S.	Medical equipment	35,243.61
Honduras	MEDICA DENTAL NACIONAL S.	Pharmaceuticals, contraceptives, vaccines	56,769.08
Honduras	MEDICALPHARMA	Pharmaceuticals, contraceptives, vaccines	30,554.85
Honduras	MEDITEK S.A DE C.V	Medical equipment	43,129.27
Honduras	NESTLE HONDUREÑA	Pharmaceuticals, contraceptives, vaccines	116,768.61
Honduras	NIPRO MEDICAL CORPORATION	Medical equipment	72,425.99
Honduras	PROGRAMA DE LAS NACIONES	Industrial cleaning services	87,947.85
Honduras	REPRESENTACIONES LUFERGO	IT and communications equipment	54,922.27
Honduras			4,298.11
rioridulas	Seijiro Yazawa Iwai Hondu	IT and communications equipment	4,290.11



Location of supplier UNOPS continued	Supplier name	Category description	PO value (USD)
Honduras	Seijiro Yazawa Iwai Hondu	Laboratory and testing equipment	32,301.32
Hungary	UNHCR Voluntary Funds No.	Motor vehicles and parts	40,500.00
India	AIRPORTS AUTHORITY OF IND	Education and training services	779,202.00
India	Arkray Healthcare Pvt. Lt	Medical equipment	30,000.00
India	Arkray Healthcare Pvt. Lt	Transportation, storage, mail services	1,200.00
India	Aurobindo Pharma Limited	Pharmaceuticals, contraceptives, vaccines	1,730,103.12
India	Aurobindo Pharma Limited	Transportation, storage, mail services	22,964.70
India	BELLSTONE HI-TECH INTERNA	Material handling machinery	37,843.16
India	CIPLA LIMITED	Pharmaceuticals, contraceptives, vaccines	75,000.00
India	CIPLA LIMITED	Transportation, storage, mail services	750.00
India	COMMUNITY SYSTEMS FOUNDAT	Management and admin services	66,960.47
India	Deloitte Touche Tohmatsu	Financial and insurance services	46,980.00
India	Deloitte Touche Tohmatsu	Management and admin services	1,761,374.67
India	EASTERN SURGICAL COMPANY	Medical equipment	99,620.00
India	EASTERN SURGICAL COMPANY	Transportation, storage, mail services	1,475.00
India	EKI Energy S Limit	Public sector related services	57,070.06
India	Galentic Pharma(India)Pvt	Pharmaceuticals, contraceptives, vaccines	134,089.35
India India	Galentic Pharma(India)Pvt	Transportation, storage, mail services	2,760.60
India	Hetero Labs Limited Hetero Labs Limited	Pharmaceuticals, contraceptives, vaccines	1,695,399.90 25,925.89
India	HINDUSTAN SYRINGES & MEDI	Transportation, storage, mail services Medical equipment	38,941.05
India	HINDUSTAN SYRINGES & MEDI		8,576.00
India	MAALAB SCIENTIFIC EQUIPME	Transportation, storage, mail services Medical equipment	88,343.70
India	MAALAB SCIENTIFIC EQUIPME	Transportation, storage, mail services	4,619.00
India	Macleods Pharmaceuticals	Pharmaceuticals, contraceptives, vaccines	3,015,943.11
India	Macleods Pharmaceuticals	Transportation, storage, mail services	58,697.69
India	Micro Credit Ratings Inte	Management and admin services	99,338.00
India	Micro Labs Ltd	Pharmaceuticals, contraceptives, vaccines	53,908.32
India	Micro Labs Ltd	Transportation, storage, mail services	2,405.52
India	Midas Research & Developm	IT and communications equipment	39,800.00
India	TAGROS CHEMICALS INDIA PV	Medical equipment	46,697.00
India	TAGROS CHEMICALS INDIA PV	Transportation, storage, mail services	953.00
India	Tata Motors Limited	Engineering and research services	49,000.00
India	The Indian Hotels Co Ltd	Travel, food and lodging	135,973.71
India	Track Manufacturing Co. P	Medical equipment	81,194.00
India	Wizcraft International En	Politics and civic affairs services	44,639.27
Indonesia	YAYASAN BINA USAHA LINGKU	Management and admin services	162,176.00
Iraq	AGREEN Co.	Land, building and structures	394,630.00
Iraq	Al Bashar Co. for Electro	Education and training services	16,400.00
Iraq	Al Bashar Co. for Electro	Security and safety equipment	152,875.50
Iraq	AL ETAQ GENERAL CONTRACTI	Power generation machinery	716,500.00
Iraq	Alsoqour Group Company (A	Building and maintenance services	38,136.00
Iraq	Alsoqour Group Company (A	Land, building and structures	650,538.00
Iraq	Ardh Al Makka Company- Ro	Management and admin services	49,500.00
Iraq	artikas company	IT and communications equipment	52,365.00
Iraq	artikas company	Office equipment	14,000.00
Iraq	artikas company	Printing, photo and AV equipment	9,240.00
Iraq	Asiacell	Public sector related services	33,532.84
Iraq	Bustan Association for Ch	Editorial, design, graphic services	53,631.10
Iraq	Erbil International Hotel	Management and admin services	30,000.00
Iraq	Haval Printing Press Comp	Editorial, design, graphic services	34,045.00
Iraq	Haval Printing Press Comp	Politics and civic affairs services	510.67
Iraq	Health and Social Care Or	Public order and security services	241,686.00
Iraq	Name Withheld for Security Reasons	Building and maintenance services	384,000.00
Iraq	Name Withheld for Security Reasons	Engineering and research services	-
Iraq	Name Withheld for Security Reasons	Land, building and structures	956,385.90
Iraq	Orchard Association for C	Politics and civic affairs services	289.50
Iraq	Orchard Association for C	Public order and security services	113,956.00
Iraq	Salar Company	Land, building and structures	102,838.20
Iraq	Saleen Company for Contra	Building and maintenance services	437,973.65
Iraq	Shanica Construction	Chemicals	5,836.44
Iraq	Shanica Construction	Laboratory and testing equipment	840.57
Iraq	Shanica Construction	Material handling machinery	596.13
Iraq	Shanica Construction	Medical equipment	5,275.08
Iraq	Shanica Construction	Security and safety equipment	23,544.75
Iraq	SMB group	Building and maintenance services	142,488.40
Iraq	Talia Limited	Domestic appliances and electronics	496.00
Iraq Iraq	Talia Limited Talia Limited	IT and communications equipment Office equipment	19,848.00 20,904.00
Iraq Iraq	Talia Limited Talia Limited	Printing, photo and AV equipment	1,998.00
Iraq Iraq	UNDP Representative in Ir	Engineering and research services	44,772.00
Iraq Iraq	UNDP Representative in Ir	Management and admin services	264,040.00
Iraq Iraq	UNDP Representative in Ir	Politics and civic affairs services	207,040.00
Iraq	Wadi AlBarari Company	Building and maintenance services	294,845.00
Iraq	Wadi AlBarari Company	Land, building and structures	294,845.00
Iraq	ZARDASHT COMPANY	Building and maintenance services	179,655.90
Ireland	Alere International Limit	Medical equipment	54,940.00
Ireland	Alere International Limit	Transportation, storage, mail services	2,572.00
Ireland	CONCERN Worldwide	Management and admin services	96,274.00
Ireland	Intuition Publishing Ltd.	Education and training services	43,987.46
Ireland	MICROSOFT LICENSING LTD	Engineering and research services	416,569.43
Ireland	MICROSOFT LICENSING LTD	IT and communications equipment	191,259.59
Israel	AL Muezz Lidinallah F. Na	Management and admin services	100,000.00
Israel	Cellebrite Mobile Synchro	Security and safety equipment	58,100.00



Location of supplier UNOPS continued	Supplier name	Category description	PO value (USD)
Israel	Jerusalem District Electr	Public sector related services	30,729.83
Israel	Name Withheld for Security Reasons	Management and admin services	164,562.52
Israel	PRS Geotech Technologies	Structures, construction components	3,497,827.00
Israel	S.B Handling Solutions Lt	Financial and insurance services	2,400.00
Israel	S.B Handling Solutions Lt	Security and safety equipment	525,299.90
Israel	TOP CAR ARMORING LTD.	Motor vehicles and parts	149,000.76
Israel	UNTSO	Management and admin services	67,098.51
Italy	BIOETHIC SRL	Medical equipment	721,122.50
Italy	COELMO SPA	Power generation machinery	534,373.61
Italy	EMWG SRL	Material handling machinery	48,286.03
Italy	FAO Trust Fund	Education and training services	680,000.00
Italy	FAO Trust Fund	Management and admin services	99,900.00
Italy	FAZZINI SRL	Laboratory and testing equipment	61,050.00
Italy	FAZZINI SRL	Medical equipment	288,440.00
Italy	FAZZINI SRL	Motor vehicles and parts	5,250.00
Italy	ITAL TBS TELEMATIC & BIOM	Medical equipment	184,143.59
Italy	KPMG Advisory S.p.A.	Management and admin services	83,051.86
Italy	PRAS TECNICA EDILIZIA SRL	Engineering and research services	300,000.00
Italy	Q & T SPA	Medical equipment	240,541.62
Italy	SETRA SRL	Healthcare services	178,192.40
Italy	Sigma tau IFR SpA	Pharmaceuticals, contraceptives, vaccines	55,126.61
Italy	Sigma tau IFR SpA	Transportation, storage, mail services	4,816.06
Italy	UN World Food Programme (Management and admin services	43,974.62
Italy	Vernipoll srl	Furniture	37,328.98
Jamaica	B & T Heavy Equipment	Structures, construction components	62,557.87
Jamaica	General Construction Deve	Structures, construction components	142,365.74
Jamaica	IMCA Jamaica Limited	Building and maintenance services	44,839.00
Jamaica	Tank-Weld Metals	Structures, construction components	148,746.03
Jamaica	TURBO CONSTRUCTION COMPAN	Building and maintenance services	135,721.95
Japan	J. GERBER AND CO. (JAPAN)	Motor vehicles and parts	7,024,472.26
Japan	J. GERBER AND CO. (JAPAN)	Security and safety equipment	23,708.03
Japan	Japan Convention S	Editorial, design, graphic services	38,124.00
	Mitsubishi Fuso Truck and		831,039.68
Japan	TOYOTA MOTOR CORPORATION	Motor vehicles and parts	
Japan		Motor vehicles and parts	15,011,553.63
Japan	TOYOTA MOTOR CORPORATION	Transportation, storage, mail services	309,287.00
Jordan	Ahmad qayet and partner c	Furniture	126,065.00
Jordan	Al-Shuaa For Office Furni	Furniture	191,714.02
Jordan	Al-Shuaa For Office Furni	Transportation, storage, mail services	677.97
Jordan	Al-Tawazon Construction	Healthcare services	241,973.07
Jordan	AL Nabali Co. Transporta	Transportation, storage, mail services	36,759.89
Jordan	AlFaisaliah Healthcare Sy	Medical equipment	1,296,199.00
Jordan	ALMOTAKAMLEH FOR SPECIALI	Motor vehicles and parts	646,000.00
Jordan	ARAB MEDICAL & SCIENTIFIC	Land, building and structures	52,800.00
Jordan	ARAB MEDICAL & SCIENTIFIC	Medical equipment	503,388.18
Jordan	Common Space Initiative	Management and admin services	74,997.00
Jordan	Common Space Initiative	Organizations and clubs	74,997.00
Jordan	Dijlah Establishment Cons	Structures, construction components	209,314.97
Jordan	Encyclopedia Consulting C	Education and training services	124,549.00
Jordan 	Imdad Co. JV with A.D Tar	Building and maintenance services	49,435.03
Jordan	IMDAD Total Site S	Building and maintenance services	198,335.59
Jordan	INTRA INVESTMENT CO.	Financial and insurance services	2,551.00
Jordan	INTRA INVESTMENT CO.	Management and admin services	144,627.00
Jordan	IRIS Technology LCC	Engineering and research services	-
Jordan	IRIS Technology LCC	IT and communications equipment	120,431.96
Jordan	Issa Jarad Tarawneh & Par	Building and maintenance services	54,378.53
Jordan	Issa Jarad Tarawneh & Par	Mineral and textile materials	109,710.45
Jordan	Jordan Medicare Corp	Medical equipment	199,421.40
Jordan	Jordan Pioneer For Metal	Land, building and structures	2,365,183.62
Jordan	Kempinski Amman Hotel	Education and training services	14,124.29
Jordan	Kempinski Amman Hotel	Travel, food and lodging	34,745.76
Jordan	Kempinski Hotel Ishtar De	Education and training services	2,987.43
Jordan	Kempinski Hotel Ishtar De	Travel, food and lodging	82,398.31
Jordan	Maani and Partner Furnitu	Furniture	451,468.30
Jordan	MADAR trading information	Engineering and research services	42,640.00
Jordan	Masafat Rent a Car	Transportation, storage, mail services	244,997.05
Jordan	Modern United Solutions	Education and training services	3,000.00
Jordan	Modern United Solutions	Financial and insurance services	180.00
Jordan	Modern United Solutions	Laboratory and testing equipment	33,519.85
Jordan	Modern United Solutions	Security and safety equipment	122,500.00
Jordan	Modern United Solutions	Transportation, storage, mail services	4,000.00
Jordan	Motor Vehicle Trading Co.	Motor vehicles and parts	1,926,000.00
Jordan	Name Withheld for Security Reasons	Domestic appliances and electronics	168,107.34
Jordan	Name Withheld for Security Reasons	Management and admin services	162,429.49
Jordan	National Construction Com	Building and maintenance services	2,228,015.68
Jordan	Plaza Holidays	Editorial, design, graphic services	16,056.00
Jordan	Plaza Holidays	Education and training services	-,,,,,,,,,,,,,,,,,,,,,,,,,,,,,,,,,,,,,,
Jordan	Plaza Holidays	Travel, food and lodging	204,128.39
Jordan	science and development c	Medical equipment	73,162.00
Jordan	Shadeed Electronic Establ	Land, building and structures	44,299.00
Jordan	Shark for Security and Ar	Public order and security services	46,050.85
Jordan	Sharket Peterbra Lelmoadd	Public order and security services Power generation machinery	44,800.00
Jordan Jordan	Smart Cube Information Te	Security and safety equipment	525,620.73
Jordan	Smart Cube information re Smart Solution for office	Furniture	63,545.20
Jordan Jordan	Smart Solution for office	Laboratory and testing equipment	5,644.07
oordan	Omart Colution for Office	Editional to and testing equipment	3,044.07



Location of supplier UNOPS continued	Supplier name	Category description	PO value (USD)
Jordan	Smart Solution for office	Structures, construction components	495.76
Jordan	Soltek Elefteradeyah Lelh	Electrical systems components	3,107.34
Jordan	Soltek Elefteradeyah Lelh	Security and safety equipment	202,099.32
Jordan	T.Gargour & Fils Co.	Motor vehicles and parts	2,409,600.00
Jordan	The Jordanian Manufacture	Laboratory and testing equipment	135,971.68
Jordan	Transjordan Trading Co. L	Motor vehicles and parts	236,400.00
Jordan	Wael Barghouti & Company	Medical equipment	134,700.00
Kenya	ACHELIS MATERIAL HANDLING	Material handling machinery	263,879.60
Kenya	African Centre for Techno	Education and training services	30,000.00
Kenya	Association of Local Gove	Education and training services	33,220.00
Kenya	Association of Local Gove	Financial and insurance services	535.70
Kenya Kenya	BCD Travel (Highlight Tra	Transportation, storage, mail services Education and training services	38,616.00 6,000.00
Kenya	Bio-Zeq Kenya LTD Bio-Zeq Kenya LTD	Financial and insurance services	1,250.00
Kenya	Bio-Zeq Kenya LTD	Laboratory and testing equipment	218,550.08
Kenya	Bio-Zeq Kenya LTD	Transportation, storage, mail services	25,200.00
Kenya	Breakthrough Media Networ	Editorial, design, graphic services	35,448.40
Kenya	CANAAN CONSTRUCTION COMPA	Building and maintenance services	2,009,554.85
Kenya	Deloitte Kenya Ltd	Management and admin services	242,000.00
Kenya	DHL WORLDWIDE EXPRESS KEN	Transportation, storage, mail services	49,309.65
Kenya	Eurochamp LTD	Building and maintenance services	44,710.00
Kenya	Gogni Rajope Construction	Farming, fishing equipment	36,880.00
Kenya	HOWARD HUMPHREYS (EAST AF	Engineering and research services	127,654.00
Kenya	IPE Global (Africa) Limit	Management and admin services	347,812.75
Kenya	Kadai King Restaurant	Travel, food and lodging	36,000.00
Kenya	Labour Link Limited	Healthcare services	182,032.82
Kenya	Luminous Invetment Limite	Furniture	44,569.00
Kenya	MFI Office Solutions	Management and admin services	35,000.00
Kenya	Name Withheld for Security Reasons	Transportation, storage, mail services	69,492.52
Kenya	Next Solutions Ltd	Management and admin services	43,800.00
Kenya Kenya	POLICOL INTERNATIONAL CO. PRICEWATERHOUSECOOPERS Ke	Building and maintenance services Management and admin services	355,537.00 212,576.00
Kenya	PULSE HEALTHCARE LIMITED	Medical equipment	105,946.81
Kenya	SANGIRA LALJI KENYA LIMIT	Musical instruments and arts and crafts	37,845.09
Kenya	SANVI INVESTMENTS LIMITED	Management and admin services	207,439.83
Kenya	Sarova Panafric Hotel	Travel, food and lodging	35,207.21
Kenya	SEDPA Ltd	Environmental services	37,925.00
Kenya	Smart Plus Limited	IT and communications equipment	30,530.00
Kenya	Smart Plus Limited	Transportation, storage, mail services	2,400.00
Kenya	Space Explorers Limited	Musical instruments and arts and crafts	35,614.00
Kenya	Space Explorers Limited	Public order and security services	44,945.00
Kenya	Stegra Hotel	Travel, food and lodging	40,549.83
Kenya	The Cradle Limited	Travel, food and lodging	33,378.67
Kenya	TOYOTA KENYA LTD	Mining and well drilling equipment	39,763.00
Kenya	Turkana CountyDrivers and	Transportation, storage, mail services	38,218.59
Kenya	UN HABITAT KENYA	Management and admin services	452,893.00
Kenya	UNEP Trust Fund	Environmental services	320,957.00
Kenya Kenya	UNICEF Somalia UNITED NATIONS OFFICE AT	Management and admin services Engineering and research services	35,153.17 33,582.90
Kenya	UNITED NATIONS SUPPORT OF	Engineering and research services	77,368.62
Kenya	UNITED NATIONS SUPPORT OF	Politics and civic affairs services	19,487.94
Kenya	UNITED NATIONS SUPPORT OF	Transportation, storage, mail services	139,199.61
Kenya	UNOPS KENYA OPERATIONS CE	Financial and insurance services	58,266.98
Kenya	Utilities and Service Eng	Healthcare services	511,196.66
Kenya	VICTORIA FURNITURES LTD	Engineering and research services	3,780.00
Kenya	VICTORIA FURNITURES LTD	Financial and insurance services	600.00
Kenya	VICTORIA FURNITURES LTD	Furniture	93,669.00
Kenya	VICTORIA FURNITURES LTD	Transportation, storage, mail services	43,608.00
Kuwait	Advanced International El	IT and communications equipment	284,695.00
Kuwait	United Nations Assistance	Healthcare services	98.10
Kuwait	United Nations Assistance	Management and admin services	10,548.39
Kuwait	United Nations Assistance	Office equipment	1,436.41
Kuwait	United Nations Assistance	Public order and security services	37,142.84
Kuwait Kuwait	United Nations Assistance	Transportation, storage, mail services Travel, food and lodging	3,406.27
	United Nations Assistance UNITED NATIONS ASSISTANCE	, , ,	149,952.84
Kuwait Kuwait	UNITED NATIONS ASSISTANCE UNITED NATIONS ASSISTANCE	Building and maintenance services Management and admin services	772,973.71 92,102.96
Lao People's Democratic Republic	MANIGNOM AUTO GROUP COMPA	Material handling machinery	30,500.00
Lebanon	Asaco General Trade & Con	Education and training services	37,300.00
Lebanon	Asaco General Trade & Con	Engineering and research services	150,000.00
Lebanon	Asaco General Trade & Con	Power generation machinery	3,571,692.00
Lebanon	Asaco General Trade & Con	Tools and general machinery	7,700.00
Lebanon	CE Group	Education and training services	3,360.00
Lebanon	CE Group	Financial and insurance services	676.81
Lebanon	CE Group	Laboratory and testing equipment	440,483.72
Lebanon	CE Group	Transportation, storage, mail services	6,766.47
Lebanon	INTERTECH BATINORM SAL	Education and training services	14,375.00
Lebanon	INTERTECH BATINORM SAL	Security and safety equipment	553,456.00
Lebanon	TRIPLE K TRADE AND SERVIC	Education and training services	4,000.00
Lebanon	TRIPLE K TRADE AND SERVIC	Engineering and research services	4,000.00
Lebanon	TRIPLE K TRADE AND SERVIC	Politics and civic affairs services	2,500.00
Lebanon	TRIPLE K TRADE AND SERVIC WORLD WIDE TRAVEL & Touri	Security and safety equipment	182,000.00
Lebanon Liberia	AFRIQUE CONSTRUCTION & MA	Travel, food and lodging Building and maintenance services	37,238.67 175,226.94
E.S. SIIG	AT THEOL CONCINCION & IVA	Danaing and maintenance services	110,220.34



Location of supplier UNOPS continued	Supplier name	Category description	PO value (USD)
Liberia	Elite Contractors and Glo	Building and maintenance services	794,446.48
Liberia	GILSA CONSTRUCTION COMPAN	Building and maintenance services	439,650.25
		<u> </u>	
Liberia	Jusmart Engineers (Lib.)	Building and maintenance services	7,800.35
Liberia	Jusmart Engineers (Lib.)	Land, building and structures	245,850.00
Liberia	MODERN CONSTRUCTION COMPA	Building and maintenance services	94,173.67
Liberia	STARKS FOUNDATION INC	Building and maintenance services	208,737.96
Liberia	Stone Construction and Ma	Building and maintenance services	534,834.00
Liberia	THE COR CORPORATION	Management and admin services	36,000.00
Madagascar	FTHM CONSEILS	Management and admin services	139,060.14
Malawi	PLAN INTERNATIONAL MALAWI	Politics and civic affairs services	366,189.42
Malawi	PRICEWATERHOUSECOOPER MAL	Management and admin services	41,375.50
Maldives	SAS E Construction Privat	Engineering and research services	596,974.27
Maldives	UNDP Maldives Resident Re	Industrial cleaning services	40,982.70
Mali	AFRIBONE MALI SA	Engineering and research services	72,589.68
Mali	AFRIQUE DISTRIBUTION ET S	Building and maintenance services	95,461.00
Mali	AFRIQUE DISTRIBUTION ET S	Furniture	27,859.28
Mali	AFRIQUE DISTRIBUTION ET S	Office equipment	3,807.07
Mali	AGENCE MALI MANAGEMENT	Public order and security services	143,594.45
Mali	ALKIT BTP SARL	Healthcare services	46,348.24
Mali	ASDI-BTP	Building and maintenance services	104,345.00
Mali	DAMCO LOGISITICS MALI SA	Transportation, storage, mail services	38,481.00
Mali	Diancoumba Boubacar	Furniture	53,933.46
Mali	E/ SE ASAKAKA - SARL	Building and maintenance services	42,707.40
Mali	Ecole de Maintien de la P	Food and beverage products	2,860.54
Mali	Ecole de Maintien de la P	Travel, food and lodging	43,385.90
Mali	EDG SARL RHAROUS	Building and maintenance services	751,764.68
Mali	EGD sarl	Building and maintenance services	335,123.67
Mali	ENERGIE DU MALI	Public sector related services	38,842.00
Mali	ENTREPRISE BOUBEYE A MAIG	Public sector related services	58,663.00
Mali	Entreprise Elhadji Mahama	Building and maintenance services	422,694.16
	, ,	<u> </u>	422,094.10
Mali	Entreprise Modibo Kane Si	Healthcare services	
Mali	Entreprise Modibo Kane Si	Land, building and structures	75,370.94
Mali	Entreprise Tahorte	Building and maintenance services	133,236.47
Mali	ENTREPRISE TELEMASI FORAG	Building and maintenance services	109,615.82
Mali	ENTREPRISE TERIST SARL	Building and maintenance services	174,876.40
Mali	Entreprise Tilalt Constru	Building and maintenance services	273,649.53
Mali	Etreprise Mohamed Ag Haba	Building and maintenance services	164,929.55
Mali	FDA Sarl	Healthcare services	69,800.00
Mali	FROID CONTINENTAL	Building and maintenance services	47,665.00
Mali	GERCOM	Public sector related services	61,277.00
Mali	GIE BALIMAYA	Public sector related services	130,833.00
Mali	GIE GAKASSINEYE	Public sector related services	48,938.00
Mali	LA MALIENNE DE LAUTOMOBI	Motor vehicles and parts	31,249.71
Mali	LA MALIENNE DE LAUTOMOBI	Transportation, storage, mail services	1,460.00
Mali	Maga Divers sarl	Furniture	378,939.94
Mali	MATRANS	Engineering and research services	30,332.02
Mali	MATRANS		
		Material handling machinery	356,120.34
Mali	MATRANS	Transportation, storage, mail services	137,238.00
Mali	Name Withheld for Security Reasons	Building and maintenance services	47,312.00
Mali	Name Withheld for Security Reasons	Farming, fishing, forestry services	36,887.68
Mali	Name Withheld for Security Reasons	Furniture	46,176.21
Mali	Name Withheld for Security Reasons	Management and admin services	177,945.34
Mali	NOUR TRANSPORT-VOYAGEURS	Building and maintenance services	220,264.32
Mali	ORANGE MALI SA	Engineering and research services	64,139.00
Mali	Plastiques et Elastomères	Furniture	158,182.76
Mali	PNUD Mali	Public order and security services	145,757.88
Mali	Sahel & Co Trading SARL	Building and maintenance services	131,234.43
Mali	SMCT SARL	Transportation, storage, mail services	71,428.86
Mali	SOCIETE DE TRANSPORT DU M	Tools and general machinery	50,857.60
Mali	Société Malienne de Trava	Public sector related services	84,419.00
Mali	Societe Naata sarl	Building and maintenance services	346,586.00
Mali	SOTELMA-SA	Public sector related services	124,697.26
Mali	Telemsi	Building and maintenance services	100,341.00
Mali	WAWA GROUPE INTL	Engineering and research services	1,729.38
		• •	
Mali	WAWA GROUPE INTL	Printing, photo and AV equipment	34,155.26
Martinique	TECHNOCOM	Environmental services	56,290.00
Mauritius	Somcast Networks LIMITED	Engineering and research services	65,000.01
Mexico	Aprotec Mexicana S.A. de	Tools and general machinery	46,879.33
Mexico	Cal y Mayor y Asociados	Engineering and research services	40,207.06
Mexico	COMSA SEGURIDAD INTEGRAL	Motor vehicles and parts	246,140.40
Mexico	Construcciones Integrales	Power generation machinery	388,946.74
Mexico	Impulsora de Muebles para	Building and maintenance services	48,255.96
Mexico		-	
	REYES HUERTA REFORMA S.A	Motor vehicles and parts	39,710.18
Morocco	Editions & Impressions BO	Editorial, design, graphic services	32,311.16
Morocco	Hotel Kenzi Farah	Travel, food and lodging	32,233.83
Morocco	Marriott Fes Jinane Palac	Travel, food and lodging	61,769.38
Morocco	Radisson Blu Hotel Marrak	Travel, food and lodging	47,313.08
Morocco	REZO EVENTS	Management and admin services	39,540.78
Morocco	S Tours Voyages	Transportation, storage, mail services	34,286.42
Morocco	SOCIETE PROJETS TRAVEL	Travel, food and lodging	43,054.61
Morocco	SOCIETE VITAZUR	Travel, food and lodging	54,701.78
Morocco	TERRATOUR	Transportation, storage, mail services	36,151.60
Mozambique	KPMG Auditores e Consulto	Management and admin services	47,000.00
Myanmar	Access Spectrum Co. Ltd	IT and communications equipment	231,505.80



Location of supplier UNOPS continued	Supplier name	Category description	PO value (USD)
Myanmar	ACE DRAGON CO. LTD.	Editorial, design, graphic services	97,419.22
Myanmar	ACE DRAGON CO. LTD.	Food and beverage products	70,551.57
Myanmar	AR MAHN TRADING COMPANY L	Power generation machinery	90,327.80
Myanmar	Aung Myanmar Cooperative	Furniture	40,880.00
Myanmar	AYEYAR NAGAR CONSTRUCTION	Building and maintenance services	129,818.76
Myanmar	Ayeyar Tagon Construction	Building and maintenance services	189,189.72
•	, , ,	<u> </u>	913,016.47
Myanmar	DAWN Construction Company	Building and maintenance services	
Myanmar	Delta Science Company Lim	Laboratory and testing equipment	52,590.00
Myanmar	Delta Science Company Lim	Transportation, storage, mail services	1,695.00
Myanmar	Enlightened Myanmar Resea	Management and admin services	243,222.28
Myanmar	Ever Glory Company limite	Medical equipment	130,188.57
Myanmar	Ever Glory Company limite	Transportation, storage, mail services	12,695.61
Myanmar	Golden Lady Company Limit	Medical equipment	103,352.23
Myanmar	Golden Lady Company Limit	Transportation, storage, mail services	-
Myanmar	GRAND FORTUNA COMPANY LIM	Management and admin services	36,461.52
Myanmar	GRAND FORTUNA COMPANY LIM	Transportation, storage, mail services	165,405.32
Myanmar	Grand Furniture	Furniture	91,423.64
Myanmar	Ingyin Yagon Company Ltd	Management and admin services	48,739.72
Myanmar	Kandaryawati Aung Constru	Building and maintenance services	71,773.14
Myanmar	Kinetic Arts Construction	Building and maintenance services	629,921.22
Myanmar	Loi Mwe Construction Comp	Building and maintenance services	273,172.44
Myanmar	Manawayer Construction Co	Building and maintenance services	421,778.34
Myanmar	Marvels Wealth Constructi	Building and maintenance services	522,000.44
·		Ţ.	
Myanmar	Moon Princess Co Ltd	Motor vehicles and parts	299,318.00
Myanmar	Myanmar Golden Rock Inter	Office equipment	30,854.27
Myanmar	Myanmar Solar Power Tradi	Power generation machinery	49,900.00
Myanmar	MYANMAR SURVEY RESEARCH C	Engineering and research services	74,478.00
Myanmar	Myanmar Zircon Co.Ltd	Medical equipment	1,815,760.00
Myanmar	MYAYARPIN ENGINEERING COM	Engineering and research services	47,008.50
Myanmar	Name Withheld for Security Reasons	Building and maintenance services	143,637.98
Myanmar	Name Withheld for Security Reasons	Travel, food and lodging	40,000.00
Myanmar	National Steel & Construc	Engineering and research services	86,500.00
Myanmar	Nyi Nyi Shin Thant Co. L	Material handling machinery	1,411.77
Myanmar	Nyi Nyi Shin Thant Co. L	Medical equipment	31,218.63
Myanmar	Nyi Nyi Shin Thant Co. L	Security and safety equipment	56.72
Myanmar	Okkar Thiri Co Ltd	Medical equipment	1,985,315.46
Myanmar	Okkar Thiri Co Ltd	Transportation, storage, mail services	68,798.88
Myanmar	Precision Focus Co.Ltd	Power generation machinery	39,952.00
-	PSA Construction Co. Ltd		
Myanmar		Building and maintenance services	229,688.97
Myanmar	Shwe Ou Daung Co. Ltd	Medical equipment	47,786.14
Myanmar	Shwe Ou Daung Co. Ltd	Transportation, storage, mail services	735.17
Myanmar	SOIL ENERGY CO. LTD	Building and maintenance services	243,486.89
Myanmar	SUNRISE ENGINEERING & CON	Building and maintenance services	115,610.00
Myanmar	Tetragon Engineering Co.	Building and maintenance services	155,386.29
Myanmar	The Hotel Royal ACE	Travel, food and lodging	96,840.00
Myanmar	THE WORLDWIDE MOVING SERV	Transportation, storage, mail services	213,365.00
Myanmar	Trust Oo Co. Ltd	Medical equipment	61,494.04
Myanmar	Trust Oo Co. Ltd	Transportation, storage, mail services	2,031.08
Myanmar	UN DEVELOPMENT PROGRAMME	Management and admin services	32,660.05
Myanmar	UN DEVELOPMENT PROGRAMME	Public order and security services	52,271.18
Myanmar	WHO - WORLD HEALTH ORGANI	Healthcare services	50,000.00
Myanmar	Win Aung Decorations	Building and maintenance services	200,000.00
Myanmar	Yadanar Kyaw Co.Ltd	Food and beverage products	43,059.03
Myanmar	Yee Shin Company Limited	Medical equipment	562,958.25
Myanmar	Yee Shin Company Limited		
,	' '	Transportation, storage, mail services	55,196.75
Myanmar	ZAYAR SHWE MYAY CONSTRUCT	Building and maintenance services	818,702.53
Nepal	Alfa Interiors Pvt. Ltd.	Land, building and structures	237,177.48
Nepal	Ashiyana Vehicle Service	Transportation, storage, mail services	73,076.60
Nepal	Bytes Media (P) Ltd.	Material handling machinery	34,613.97
Nepal	Bytes Media (P) Ltd.	Sports and recreational equipment	11,287.84
Nepal	CALL MOBILITY PVT. LTD.	IT and communications equipment	259,054.24
Nepal	CALL MOBILITY PVT. LTD.	Power generation machinery	95,041.77
Nepal	Center For Resource Conse	Electrical systems components	49,724.55
Nepal	Creative Design Architect	Engineering and research services	47,542.34
Nepal	District Development Comm	Management and admin services	168,112.22
Nepal	District Development Comm	Politics and civic affairs services	781,012.78
Nepal	Global Impex Internationa	Electrical systems components	43,686.56
Nepal	Global Impex Internationa Global Impex Internationa	Musical instruments and arts and crafts	952.64
Nepal	HERD INTERNATIONAL PRIVAT	Education and training services	30,967.86
		-	
Nepal	HERD INTERNATIONAL PRIVAT	Management and admin services	1,406,337.62
Nepal	HERD INTERNATIONAL PRIVAT	Transportation, storage, mail services	45.004.55
Nepal	HURDEC Pvt. Ltd.	Education and training services	45,994.52
Nepal	International Development	Education and training services	129,146.67
Nepal	Jagadamba Press (Pvt.) Lt	Editorial, design, graphic services	111,935.74
Nepal	JAYA FURNISHERS	Furniture	63,171.68
Nepal	Kathmandu Living Labs	Engineering and research services	163,062.54
Nepal	Lama Construction Company	Land, building and structures	525,863.25
Nepal	MAHA Sanchar	Editorial, design, graphic services	36,810.04
Nepal	Managerial and Technical	Management and admin services	36,830.00
Nepal	Max International	IT and communications equipment	61,213.61
•			
Nepal	Megatech Trade Group	IT and communications equipment	38,218.70
Nepal	Name Withheld for Security Reasons	Education and training services	49,394.93
Nepal	Ncell Pvt. Ltd.	Engineering and research services	146,409.98
Nepal	Nepal Adarsha Nirman Co.	Land, building and structures	1,273,226.14



Location of supplier	Supplier name	Category description	PO value (USD)
UNOPS continued			
Nepal	Nepal Telecom	Engineering and research services	170,014.74
Nepal	SAMA Printers Pvt .Ltd.	Editorial, design, graphic services	310,182.48
Nepal	SERVE SOLUTION IT HOMES P	Management and admin services	34,000.00
Nepal	SHAH CONSULT INTERNATIONA	Engineering and research services	422,881.23
Nepal	Spark Link Enterprises Pv	Transportation, storage, mail services	39,747.03
Nepal	Summit Trading Company Pv	Electrical systems components	33,821.86
Nepal	Tours Express & Vehicle S	Transportation, storage, mail services	96,796.88
Nepal	Trimax IT Infrastructure	Building and maintenance services	4,299.87
Nepal	Trimax IT Infrastructure	Distribution equipment	5,791.05
Nepal	Trimax IT Infrastructure	Electrical systems components	13,622.69
Nepal	Trimax IT Infrastructure	Engineering and research services	7,680.59
Nepal	Trimax IT Infrastructure	Furniture	2,818.49
Nepal	Trimax IT Infrastructure	IT and communications equipment	67,216.08
Netherlands	Beyond Borders Media		
	,	Management and admin services	47,700.00
Netherlands	CEDI EUROPE B.V.	Furniture	78,447.75
Netherlands	CEDI EUROPE B.V.	Laboratory and testing equipment	103,581.81
Netherlands	CEDI EUROPE B.V.	Medical equipment	136,262.50
Netherlands	CWT Beheermaatschappij B.	Transportation, storage, mail services	481,410.36
Netherlands	DH Industries BV	Education and training services	7,190.27
Netherlands	DH Industries BV	Engineering and research services	2,212.39
Netherlands	DH Industries BV	Financial and insurance services	829.64
Netherlands	DH Industries BV	Laboratory and testing equipment	157,665.93
Netherlands	DH Industries BV	Transportation, storage, mail services	6,913.72
Netherlands	Dutch Health B.V.	Financial and insurance services	4,978.14
Netherlands	Dutch Health B.V.	Healthcare services	533,132.46
Netherlands	Dutch Health B.V.	Medical equipment	5,468.40
Netherlands	Dutch Health B.V.	Motor vehicles and parts	43,331.15
Netherlands	Dutch Health B.V.	Transportation, storage, mail services	64,640.44
Netherlands	G.L.A.	Medical equipment	36,960.00
Netherlands	G.L.A.	Transportation, storage, mail services	3,690.00
Netherlands	IDA Foundation	Engineering and research services	2,200.00
Netherlands	IDA Foundation	Financial and insurance services	1,387.24
Netherlands	IDA Foundation	Laboratory and testing equipment	1,238.72
Netherlands	IDA Foundation	Management and admin services	507,981.20
Netherlands	IDA Foundation	Medical equipment	113,102.93
Netherlands	IDA Foundation	Pharmaceuticals, contraceptives, vaccines	31,813,341.25
Netherlands	IDA Foundation	Transportation, storage, mail services	1,082,470.06
Netherlands	IHS	Engineering and research services	449,096.00
Netherlands	IMRES BV	Medical equipment	272,563.29
Netherlands	IMRES BV	Pharmaceuticals, contraceptives, vaccines	632,129.80
Netherlands	IMRES BV	Transportation, storage, mail services	31,938.46
Netherlands	St.DLO - LEI	Healthcare services	120,000.00
Netherlands	Svizera Europe BV	Medical equipment	1,982,660.46
Netherlands	The Currency Exchange Fun	Management and admin services	5,000,000.00
Netherlands	THE MEDICAL EXPORT GROUP	Financial and insurance services	921.00
Netherlands	THE MEDICAL EXPORT GROUP	Medical equipment	441,996.42
Netherlands	THE MEDICAL EXPORT GROUP		162,128.72
		Pharmaceuticals, contraceptives, vaccines	·
Netherlands	THE MEDICAL EXPORT GROUP	Transportation, storage, mail services	25,420.93
Netherlands	Toshiba Medical Systems E	Medical equipment	1,060,000.00
Netherlands	Wageningen Centre for Dev	Engineering and research services	99,515.00
New Zealand	BIOMED LTD	Pharmaceuticals, contraceptives, vaccines	1,228,155.00
New Zealand	BIOMED LTD	Transportation, storage, mail services	89,865.00
Nigeria	Elizade Nig. Ltd	Management and admin services	49,060.71
Nigeria	PriceWaterhouseCoopers	Management and admin services	387,694.00
Nigeria	Proto Gold Nigeria Limite	Mining and well drilling equipment	84,576.92
Nigeria	UNDP NIGERIA	Public order and security services	48,263.71
•		•	
Norway	DNV GL AS	Environmental services	797,000.00
Norway	Nordic International Supp	Management and admin services	44,800.00
Norway	Norwegian Peoples Aid	Public order and security services	231,439.00
Norway	Norwegian Refugee Council	Politics and civic affairs services	40,000.00
Oman	SAUD BAHWAN AUTOMOTIVE LL	Mining and well drilling equipment	124,932.50
Pakistan	ARSONS PHARMACEUTICAL IND	Pharmaceuticals, contraceptives, vaccines	69,858.19
Pakistan	ARSONS PHARMACEUTICAL IND	Transportation, storage, mail services	7,606.50
Panama	CIVIL WORK S.A.	Building and maintenance services	1,608,063.06
Panama	Proyectos Ejecucion y Con	Building and maintenance services	99,660.00
Panama	SERMUL Management S.A.	Management and admin services	42,795.00
	•	-	
Panama Panua Now Cuinoa	UNDP REPRESENTATIVE ACCOU	Management and admin services	42,148.87
Papua New Guinea	UNDP Representative PGK A	Management and admin services	44,436.00
Paraguay	Armando Ariel Gonzalez Ca	Farming, fishing, forestry services	190,724.00
Paraguay	ATENA S.A.	Farming, fishing, forestry services	734,839.00
Paraguay	AUTO CONTROL SA	Farming, fishing, forestry services	692,537.00
Paraguay	AUTOMOTOR S.A.	Motor vehicles and parts	31,717.80
Paraguay	B&V S.R.L.	Farming, fishing, forestry services	88,353.00
Paraguay	CIRILO ACOSTA ESPINOLA	Farming, fishing, forestry services	125,308.39
Paraguay	COMERCIAL EDY DE GABINO R	Farming, fishing, forestry services	81,581.00
Paraguay	COMITE DE MUJERES SAN ROQ	Farming, fishing, forestry services	162,436.00
Paraguay	Cooperativa Padre Juan An	Farming, fishing, forestry services	77,249.52
Paraguay	INTRA SA	Farming, fishing, forestry services	47,751.10
Paraguay	Name Withheld for Security Reasons	Building and maintenance services	78,874.84
Paraguay	Name Withheld for Security Reasons	Farming, fishing, forestry services	404,641.44
Paraguay	Potenza de Luis Jorge Ren	Farming, fishing, forestry services	190,089.30
Paraguay	SANTIAGO PEREIRA CORREA	Farming, fishing, forestry services	88,283.12
Paraguay	VICOZA S.R.L.	Farming, fishing, forestry services	113,360.00
Paraguay	VPC SERVICOM de Virila Pe	Farming, fishing, forestry services	460,305.91
. a. agaay	C CERTICON GO VIIIIQ I C	. a.ming, norming, torostry sorvices	₹00,000.81



Location of supplier UNOPS continued	Supplier name	Category description	PO value (USD)
Paraguay	YVYPE SRL	Farming, fishing, forestry services	207,880.00
Peru	ALCON PHARMACEUTICAL DEL	Medical equipment	56,238.33
Peru	BIOSYM EIRL	Laboratory and testing equipment	36,909.31
Peru	CONSORCIO CAEM - CES	Management and admin services	38,438.43
Peru	CONSORCIO CENTRO CULTURAL	Building and maintenance services	231,805.69
Peru	CONSORCIO CESEL-SALZGITTE	Engineering and research services	41,202.75
Peru	CONSORCIO CONSTRUCTOR MUN	Building and maintenance services	117,226,100.92
Peru	CONSORCIO CONSTRUCTOR MUN	Engineering and research services	181,099.34
Peru	CONSORCIO GEIP/CYE MEDICA	Medical equipment	2,536,509.72
Peru	CORPORACION PRISMA SAC	Engineering and research services	44,380.12
Peru	FERRER PERU SOCIEDAD ANON	Engineering and research services	158,506.50
Peru	GMI SA INGENIEROS CONSULT	Building and maintenance services	1,580,262.17
Peru	GMI SA INGENIEROS CONSULT	Engineering and research services	161,518.50
Peru	GRUPO TECNOLOGICO DEL PER	Medical equipment	399,841.81
Peru	HIDROSAT Y MEDIO AMBIENTE	Engineering and research services	76,859.75
Peru	HOSPICARE S.A.C.		34,810.00
Peru	J.E. CONSTRUCCIONES GENER	Medical equipment	
		Building and maintenance services	202,753.81
Peru	J.E. CONSTRUCCIONES GENER	Engineering and research services	1,348,247.05
Peru	LEONMARCIAL ARQUITECTOS S	Management and admin services	375,371.48
Peru	MyM Consultores S.R.L.	Management and admin services	162,597.57
Peru	PHILIPS PERUANA S.A.	Medical equipment	230,095.04
Peru	PLATINUM S.R.L	Medical equipment	67,800.00
Peru	REDSA S.A.	Medical equipment	138,480.88
Peru	SURGICAL MEDICAL S.R.LTDA	Medical equipment	33,670.89
Peru	TECNICA INGENIEROS SRL	Building and maintenance services	56,937.08
Peru	TECNICAS METALICAS INGENI	Building and maintenance services	748,362.47
Peru	TECNICAS METALICAS INGENI	Engineering and research services	286,836.67
Peru	TELEFONICA DEL PERU S.A.A	Engineering and research services	107,308.63
Peru	UNDP / PERU	Building and maintenance services	68,440.07
Peru	UNDP / PERU	Engineering and research services	15,833.04
Peru	UNDP / PERU	Industrial cleaning services	36,428.48
Peru	UNDP / PERU	Management and admin services	96,879.01
Peru	UNDP / PERU	Paper materials and products	4,440.50
Peru	UNDP / PERU	Public order and security services	42,144.97
Peru	UNDP / PERU	Public sector related services	15,254.34
Philippines	Anvil Enterprises	Building and maintenance services	44,623.00
Philippines	Esperas Construction and	Building and maintenance services	44,918.31
Republic of Korea	Standard Diagnostics Inc	Laboratory and testing equipment	785,096.50
Republic of Korea	Standard Diagnostics Inc	Medical equipment	60,935.00
Republic of Korea	Standard Diagnostics Inc	Transportation, storage, mail services	56,012.55
Republic of Korea	THE WILLBES & CO.LTD	Furniture	272,379.26
Republic of Korea	USUN CO.LTD	Building and maintenance services	232,255.62
Republic of Moldova	Asociatia Obsteasca "Sper	Politics and civic affairs services	65,000.00
Republic of Moldova	Name Withheld for Security Reasons	Politics and civic affairs services	65,000.00
Saint Lucia	OB Sadoo Engineering Ser	Building and maintenance services	1,304,318.07
Saint Lucia	OECS Commission	Environmental services	263,625.00
Saint Vincent and the Grenadines	Star Garage Ltd.	Motor vehicles and parts	30,829.22
Serbia	AD Novi Pazar Put	Building and maintenance services	451,488.91
Serbia	AD Novi Pazar Put	Engineering and research services	584,420.66
Serbia	AD VOJVODINAPUT-PANCEVO	Building and maintenance services	376,545.72
Serbia	Ami-monter doo	Building and maintenance services	85,127.40
Serbia	ARHIPLAN d.o.o.	Farming, fishing, forestry services	212,127.38
Serbia	CENTAR S d.o.o. Beograd	Motor vehicles and parts	99,224.08
Serbia	CENTAR ZA PRAVA MANJINA	•	31,636.56
		Education and training services	
Serbia Serbia	CENTAR ZA SOCIJALNU POLIT	Politics and civic affairs services	90,471.99
Serbia Serbia	ENERGOPROJEKT HIDROINZENJ ENERGOPROJEKT HIDROINZENJ	Engineering and research services	219,503.59
Serbia Serbia		Farming, fishing, forestry services	44,703.17
Serbia Serbia	Fondacija za nove komunik	Politics and civic affairs services	156,094.36
Serbia	GP KOMPRESOR ING doo	Engineering and research services	1,134,576.51
Serbia	GRADING d.o.o.	Building and maintenance services	242,682.00
Serbia	GRADING d.o.o.	Land, building and structures	493,273.64
Serbia	GTUD HS ISKOP-GRADNJA DOO	Engineering and research services	108,115.95
Serbia	GTUD HS ISKOP-GRADNJA DOO	Farming, fishing, forestry services	100,075.20
Serbia	INSTITUT ZA VODOPRIVREDU	Farming, fishing, forestry services	208,339.28
Serbia	JAPI com doo	IT and communications equipment	32,118.67
Serbia	MEDTECH DOO BELGRADE	Medical equipment	49,138.69
Serbia	MIROSS d.o.o.	Travel, food and lodging	53,304.76
Serbia	MNP 05 DOO	Printing, photo and AV equipment	64,015.42
Serbia	Name Withheld for Security Reasons	Education and training services	40,608.00
Serbia	NGO ENECA	Education and training services	30,645.68
Serbia	Ogranak Institut za gradj	Engineering and research services	273,140.95
Serbia	ORTODENT d.o.o.	Medical equipment	30,112.58
Serbia	PZP Kragujevac doo	Engineering and research services	630,862.84
Serbia	SADE SERBIA	Engineering and research services	184,909.41
Serbia	SAMEX GROUP d.o.o.	Building and maintenance services	127,503.52
Serbia	SAMOSTALNA ZANATSKA RADNJ	Editorial, design, graphic services	39,584.41
Serbia	SAMOSTALNA ZANATSKA RADNJ	Transportation, storage, mail services	3,515.55
Serbia	SIDPROJEKT DOO SID	Engineering and research services	30,997.00
Serbia	SRBIJAPUT AD	Engineering and research services	1,532,428.14
Serbia	STRABAG D.O.O. BEOGRAD	Building and maintenance services	255,172.08
Serbia	STRABAG D.O.O. BEOGRAD	Engineering and research services	343,045.14
Serbia	Termoinzenjering doo Beog	Land, building and structures	1,878,243.46
Serbia	TRAINING & DEVELOPMENT CO	Healthcare services	13,176.52
Serbia	TRAINING & DEVELOPMENT CO	Management and admin services	24,470.68
	& DEVELOR MEINT OO	a.agoon and damin solvidos	27,770.00



Location of supplier UNOPS continued	Supplier name	Category description	PO value (USD)
Serbia	TRIVAX VV DOO	Medical equipment	70,441.69
Serbia	UNOGRADNJA VV doo	Engineering and research services	1,781,896.85
Serbia	WEST-GRADNJA doo	Building and maintenance services	516,777.51
Seychelles	Laxmi Trading	Structures, construction components	60,420.80
Seychelles	Power Marine & Accessorie	Motor vehicles and parts	49,350.00
Sierra Leone	A B NINKA ENTERPRISES	Building and maintenance services	160,150.00
Sierra Leone	APTECH AFRICA LIMITED	Farming, fishing, forestry services	238,322.50
Sierra Leone	Bassel & Alaa Enterprise	Medical equipment	32,080.04
Sierra Leone	Bullom Construction and G	Building and maintenance services	297,106.46
Sierra Leone	CEMMATS GROUP Limited	Engineering and research services	47,950.00
Sierra Leone	DARAMS ENTERPRISES AND CO	Farming, fishing, forestry services	110,404.00
Sierra Leone	DOUBLE PORTION CONVENANT	Farming, fishing, forestry services	52,950.00
Sierra Leone	EMMANS TRANSPORT GENERAL	Building and maintenance services	32,117.80
Sierra Leone	FLS Group (SL) Ltd.	Politics and civic affairs services	49,680.00
Sierra Leone	GIMFASS CONTRACTORS	Farming, fishing, forestry services	106,650.00
Sierra Leone	HARISS CONSTRUCTION AND E	Building and maintenance services	255,351.09
Sierra Leone	HARISS CONSTRUCTION AND E	Land, building and structures	248,388.00
Sierra Leone	JAM HOLDINGS LIMITED	Building and maintenance services	278,220.50
Sierra Leone	Kpange Construction & Gen	Land, building and structures	176,030.19
Sierra Leone	MM&S CONSTRUCTION AND GEN	Farming, fishing, forestry services	75,400.00
Sierra Leone	Name Withheld for Security Reasons	Building and maintenance services	108,000.00
Sierra Leone	Nanefinoh Construction an	Building and maintenance services	42,820.30
Sierra Leone	New Platinum Enterprise	Land, building and structures	175,989.39
Sierra Leone	NORTHERN ENGINEERING AND	Healthcare services	137,869.60
Sierra Leone	NP (SL) LIMITED	Fuels and lubricants etc.	119,034.13
Sierra Leone	PITA MORAY ENTERPRISE	Land, building and structures	175,165.88
Sierra Leone	S&I ENGINEERING &CONSTRUC	Building and maintenance services	37,650.00
Sierra Leone	Sea and Land S Li	Motor vehicles and parts	50,000.00
Sierra Leone	SUMUJEFEH CONSTRUCTION &	Land, building and structures	403,906.00
Sierra Leone	WORLD HOPE	Farming, fishing, forestry services	140,445.00
Singapore	FLEISCHHACKER LLP	Medical equipment	66,218.28
Singapore	FLEISCHHACKER LLP	Transportation, storage, mail services	9,729.19
Singapore	Hitachi Aqua-Tech Enginee	Building and maintenance services	3,450,000.00
Singapore	Name Withheld for Security Reasons	Management and admin services	528,000.00
Singapore	TUV SUD PSB Pte Ltd	Transportation, storage, mail services	83,952.50
Somalia	AAMIN Organisation	Education and training services	65,510.00
Somalia	AAMIN Organisation	Financial and insurance services	982.66
Somalia	Al-Khairat Building Mater	Land, building and structures	2,663,691.83
Somalia	Albashid Construction Com	Building and maintenance services	1,478,486.90
Somalia	Albashid Construction Com	Financial and insurance services	22,177.30
Somalia	Arafat Medical Center	Healthcare services	51,600.00
Somalia	Arafat Medical Center	Politics and civic affairs services	774.00
Somalia	Balqiisa Construction and	Building and maintenance services	105,741.60
Somalia	Balqiisa Construction and	Financial and insurance services	1,586.10
Somalia	Concorde Construction Com	Building and maintenance services	249,120.18
Somalia	Concorde Construction Com	Financial and insurance services	3,250.00
Somalia	Diamond General Trading C	Structures, construction components	38,786.00
Somalia	Docol Construction Rehab	Building and maintenance services	137,826.00
Somalia	Docol Construction Rehab	Transportation, storage, mail services	35,746.64
Somalia	Feynus General Trading an	Electrical systems components	26,880.00
Somalia	Feynus General Trading an	Financial and insurance services	549.68
Somalia	Feynus General Trading an	IT and communications equipment	4,530.00
Somalia	Gure Construction and Sup	Building and maintenance services	91,000.00
Somalia	Gure Construction and Sup	Financial and insurance services	1,592.50
Somalia	HAARUUN LOGISTICS AND CON	IT and communications equipment	39,182.00
Somalia	Hamdi Logistic Company	Healthcare services	39,400.00
Somalia	Hamdi Logistic Company	Politics and civic affairs services	1,054.73
Somalia	Hamdi Logistic Company	Travel, food and lodging	30,915.00
Somalia	Ifka Bay Construction & T	Building and maintenance services	175,838.00
Somalia	Ifka Bay Construction & T	Financial and insurance services	1,946.27
Somalia	Istahil Construction & Lo	Building and maintenance services	104,375.27
Somalia	Istahil Construction & Lo	Financial and insurance services	1,565.62
Somalia	ISXILQAAN CONSTRUCTION CO	Building and maintenance services	137,990.59
Somalia	ISXILQAAN CONSTRUCTION CO	Financial and insurance services	2,069.85
Somalia	KAAH ELECTRONICS COMPANY	Financial and insurance services	566.21
Somalia	KAAH ELECTRONICS COMPANY	IT and communications equipment	32,355.00
Somalia	Markabley Construction T	Financial and insurance services	645.02
Somalia	Markabley Construction T	Tools and general machinery	36,858.00
Somalia	Ministry of Environment &	Education and training services	8,730.00
Somalia	Ministry of Environment &	Financial and insurance services	472.95
Somalia	Ministry of Environment &	Management and admin services	22,800.00
Somalia	Ministry of Interior Loca	Education and training services	68,165.00
Somalia	Ministry of Interior Loca	Financial and insurance services	1,255.30
Somalia	Ministry of Interior Loca	Management and admin services	15,520.00
Somalia	Ministry of Interior Soma	Education and training services	79,550.00
Somalia	Ministry of Interior Soma	Financial and insurance services	1,398.45
Somalia	Ministry of Interior Soma	Management and admin services	13,680.00
Somalia	Ministry of Public Works	Education and training services	231,844.83
Somalia	Ministry of Public Works	Financial and insurance services	2,509.32
Somalia	Ministry of Public Works	Management and admin services	25,998.19
Somalia	MODERN MANAGEMENT COMPANY	Education and training services	170,860.00
Somalia	MODERN MANAGEMENT COMPANY	Financial and insurance services	3,292.40
Somalia	MODERN MANAGEMENT COMPANY	Management and admin services	115,000.00
Somalia	Mogadishu General Service	Financial and insurance services	1,452.50



Location of supplier UNOPS continued	Supplier name	Category description	PO value (USD)
Somalia	Mogadishu General Service	Management and admin services	83,039.87
Somalia	Municipality of Mogadishu	Education and training services	23,370.00
Somalia	Municipality of Mogadishu	Financial and insurance services	539.55
Somalia	Municipality of Mogadishu	Management and admin services	12,600.00
Somalia	Nasteex Construction Comp	Building and maintenance services	39,312.65
Somalia	Nasteex Construction Comp	Financial and insurance services	589.70
Somalia	PRIME GENERAL SUPPLY COMP	Engineering and research services	2,400.00
	PRIME GENERAL SUPPLY COMP	ŭ ŭ	
Somalia Somalia		Financial and insurance services	450.00
	PRIME GENERAL SUPPLY COMP PRIME GENERAL SUPPLY COMP	Management and admin services	12,000.00
Somalia		Politics and civic affairs services	3,600.00
Somalia	PRIME GENERAL SUPPLY COMP	Transportation, storage, mail services	12,000.00
Somalia	Puntland Chamber of Comme	Education and training services	68,300.00
Somalia	Puntland Chamber of Comme	Financial and insurance services	1,024.50
Somalia	Puntland Development Orga	Education and training services	34,440.00
Somalia	Puntland Development Orga	Financial and insurance services	516.60
Somalia	Puntland Highway Authorit	Education and training services	31,140.00
Somalia	Puntland Highway Authorit	Financial and insurance services	1,355.44
Somalia	Puntland Highway Authorit	Management and admin services	59,060.60
Somalia	S3 AUTOMOTIVE LTD	Financial and insurance services	1,955.25
Somalia	S3 AUTOMOTIVE LTD	Motor vehicles and parts	94,880.93
Somalia	S3 AUTOMOTIVE LTD	Transportation, storage, mail services	35,469.07
Somalia	Shabelle Construction &	Building and maintenance services	44,704.00
Somalia	Shabelle Construction &	Financial and insurance services	782.32
Somalia	Som Japan Spares Limited	Financial and insurance services	728.04
Somalia	Som Japan Spares Limited	Motor vehicles and parts	41,602.00
Somalia	Somaliland Roads Developm	Education and training services	86,216.00
Somalia	Somaliland Roads Developm	Financial and insurance services	1,649.04
Somalia	Somaliland Roads Developm	Management and admin services	23,720.00
Somalia	Somtech Engineering & Con	Building and maintenance services	1,608,639.00
Somalia	Tawakal Construction and	Building and maintenance services	104,890.76
Somalia	Tawakal Construction and	Financial and insurance services	1,573.36
Somalia	Tayasiir Construction Com	Building and maintenance services	1,713,414.00
Somalia	Tayasiir Construction Com	Financial and insurance services	25,701.71
Somalia	Towfik Logistics And Gene	Financial and insurance services	606.76
Somalia	Towfik Logistics And Gene	Office equipment	34,672.00
Somalia	Town Construction and Con	Building and maintenance services	94,590.00
Somalia	Town Construction and Con	<u> </u>	804.02
Somalia	Track Business and Genera	Financial and insurance services	97,755.48
		Domestic appliances and electronics	
Somalia	Track Business and Genera	Financial and insurance services	720.34
Somalia	Wabah Trading and General	Building and maintenance services	1,926,083.00
South Africa	DENEL (PTY) LIMITED	Mining and well drilling equipment	114,706.08
South Africa	DENEL (PTY) LIMITED	Motor vehicles and parts	1,624,933.75
South Africa	DENEL (PTY) LIMITED	Public order and security services	1,246,789.00
South Africa	DENEL (PTY) LIMITED	Travel, food and lodging	86,080.98
South Africa	Denel (PTY) Ltd	Building and maintenance services	191,480.00
South Africa	Denel (PTY) Ltd	Mining and well drilling equipment	35,649.96
South Africa	Denel (PTY) Ltd	Public order and security services	10,567,589.40
South Africa	Denel (PTY) Ltd	Transportation, storage, mail services	270.00
South Africa	Denel (PTY) Ltd	Travel, food and lodging	940,720.00
South Africa	Grey Matters Leadership D	Education and training services	39,000.00
South Africa	Microsep Pty Ltd	Education and training services	3,446.00
South Africa	Microsep Pty Ltd	Laboratory and testing equipment	162,016.90
South Africa	OTT TECHNOLOGIES (Pty) Lt	Education and training services	50,000.00
South Africa	OTT TECHNOLOGIES (Pty) Lt	Mining and well drilling equipment	353,495.20
South Africa	OTT TECHNOLOGIES (Pty) Lt	Motor vehicles and parts	3,541,293.56
South Africa	OTT TECHNOLOGIES (Pty) Lt	Security and safety equipment	3,634,829.14
South Africa	OTT TECHNOLOGIES (Pty) Lt	Transportation, storage, mail services	225,325.00
South Africa	Pegasys Strategy and Deve	Engineering and research services	199,418.50
South Africa	Toyota South Africa Motor	Motor vehicles and parts	1,412,544.85
South Sudan	Amoo Holdings Internation	Engineering and research services	34,642.00
South Sudan	ANISA TRADING COMPANY LTD	Building and maintenance services	63,732.44
South Sudan	AP-TECH Contractors Co. L	Power generation machinery	1,962,648.90
South Sudan	CONCRETE WORLD FOR CONSTR	Building and maintenance services	33,529.00
South Sudan	Delta General Trading Co.	Building and construction machinery	852,423.56
South Sudan	Destiny Investment & Supp	Building and maintenance services	35,724.00
South Sudan	East Afro Construction En	Building and maintenance services	154,657.58
South Sudan	Galaxy Star International	Financial and insurance services	263,680.00
South Sudan	Hope Agency for Relief an	Politics and civic affairs services	82,240.50
South Sudan	KIFMAS LIMITED	Transportation, storage, mail services	48,800.00
South Sudan	LIBERTY ENGINEERING AND C	Building and maintenance services	250,201.28
South Sudan	mawaco International comp	Building and maintenance services	105,442.45
South Sudan	·	<u> </u>	
	Pancrop Commercial Tradin	Electrical systems components	5,851.00 51.758.80
South Sudan	Pancrop Commercial Tradin	IT and communications equipment	51,758.80
South Sudan	Rhino Stars Supplies & Co	Building and maintenance services	340,199.00
South Sudan	Tharjath Eng S and	Building and construction machinery	88,000.00
South Sudan	Trade Hook LTD	Building and construction machinery	50,896.70
South Sudan	Trade Hook LTD	Building and maintenance services	582,976.50
South Sudan	Trade Hook LTD	Engineering and research services	80,100.00
South Sudan	Trade Hook LTD	Farming, fishing, forestry services	103,230.00
South Sudan	UNICEF South Sudan Countr	Management and admin services	41,332.00
South Sudan	Win Hi-Tec Trade & Engine	Building and maintenance services	32,775.98
South Sudan	World Food Programme Sout	Engineering and research services	40,164.00
South Sudan	ZHONGHAO OVERSEAS CONSTRU	Building and maintenance services	3,811,720.00
Spain	ARKSUR Planning S.L.	Engineering and research services	41,949.00



Location of supplier UNOPS continued	Supplier name	Category description	PO value (USD)
Spain	Celer PAWLOWSKY SL	Editorial, design, graphic services	46,381.71
Spain	CENTRO DE ALIANZAS PARA E	Editorial, design, graphic services	25,772.26
Spain	CENTRO DE ALIANZAS PARA E	Management and admin services	64,430.66
Spain	GCON4 SPAIN S.L.	Engineering and research services	45,922.12
Spain		Travel, food and lodging	40,000.00
	Halcon Viajes S.A.U. House Matic	, , , , , , , , , , , , , , , , , , , ,	
Spain	House Matic	Financial and insurance services	120.00
Spain		Land, building and structures	24,050.00
Spain	House Matic	Transportation, storage, mail services	18,750.00
Spain	TECNOVE S.L.	Motor vehicles and parts	2,002,237.75
Spain	TELEFONICA MOVILES ESPANA	Public sector related services	84,731.36
Sri Lanka	A N M Engineering Limited	Building and maintenance services	189,052.23
Sri Lanka	Analytical Instruments (P	Laboratory and testing equipment	366,108.76
Sri Lanka	Ancheneye Construction	Building and maintenance services	246,134.75
Sri Lanka	ANURA WIJENAYAKE COMPANY	Building and maintenance services	66,465.68
Sri Lanka	Asiri Contractor & Design	Building and maintenance services	151,086.94
Sri Lanka	Avon Pharmo Chem (Pvt) Lt	Laboratory and testing equipment	44,461.40
Sri Lanka	BASE HP (PVT)LTD.	IT and communications equipment	33,433.59
Sri Lanka	Biomed Scientific (Pvt) L	Laboratory and testing equipment	85,375.61
Sri Lanka	C & C Engineering (Pvt) L	Building and maintenance services	267,288.27
Sri Lanka	Edward & Christie	Building and maintenance services	508,909.35
Sri Lanka	Edward & Christie	Farming, fishing, forestry services	604,496.64
Sri Lanka	Gagi contractors	Building and maintenance services	804,731.44
Sri Lanka	International Water Manag	Management and admin services	49,944.00
Sri Lanka	LANKA ASHOK LEYLAND PLC	Motor vehicles and parts	54,079.60
Sri Lanka	MEDEX Holdings Private Li	Laboratory and testing equipment	30,400.55
Sri Lanka	Microtech Biological (Pvt	Laboratory and testing equipment	30,649.13
Sri Lanka	NEIL FERNANDO & COMPANY (Motor vehicles and parts	305,625.00
Sri Lanka	NEIL FERNANDO & COMPANY (NEIL FERNANDO & COMPANY (Power generation machinery	305,625.00
	,	,	
Sri Lanka	NEIL FERNANDO & COMPANY (Structures, construction components	4,500.00
Sri Lanka	NEIL FERNANDO & COMPANY (Transportation, storage, mail services	45,500.00
Sri Lanka	Photon Technologies (Pvt)	Laboratory and testing equipment	34,368.24
Sri Lanka	S. M. A. Constructions (P	Building and maintenance services	313,784.50
Sudan	Ashraf and salah for Stud	Engineering and research services	155,000.00
Sudan	BAKAWI INVEST. & PETROLEU	Building and maintenance services	456,393.00
Sudan	CANAR	Engineering and research services	30,284.41
Sudan	CANAR	IT and communications equipment	2,373.22
Sudan	Elgroop for Contracting &	Building and construction machinery	540,134.31
Sudan	Golden Arrow co. LTD	Motor vehicles and parts	37,200.00
Sudan	Medical Research and Cons	Education and training services	46,900.00
Sudan	Name Withheld for Security Reasons	Material handling machinery	48,867.52
Sudan	Name Withheld for Security Reasons	Structures, construction components	34,649.39
Sudan	Name Withheld for Security Reasons	Transportation, storage, mail services	72,600.00
	•		
Sudan	NEW SIDE DECORATION	Furniture	36,163.00
Sudan	SEBA Hydrometrie GmbH & C	Tools and general machinery	48,588.08
Sudan	Sudasat	Engineering and research services	282,500.00
Sudan	UM SHALAYA COMPANY FOR BU	Building and maintenance services	471,656.00
Sudan	UM SHALAYA COMPANY FOR BU	Farming, fishing, forestry services	42,000.00
Sudan	UM SHALAYA COMPANY FOR BU	Healthcare services	83,592.86
Sweden	SAAB AB	Transportation, storage, mail services	31,396.00
Switzerland	AirPlus International Ltd	Transportation, storage, mail services	2,533,896.23
Switzerland	AirPlus International Ltd	Travel, food and lodging	78,809.28
Switzerland	BASF Agro B.V. Arnhem (NL	Sports and recreational equipment	2,235,507.50
Switzerland	BASF Agro B.V. Arnhem (NL	Transportation, storage, mail services	53,062.00
Switzerland	COMPTOIR IMMOBILIER SA	Management and admin services	570,131.18
Switzerland	DGDA Switzerland Sarl	Management and admin services	229,036.00
Switzerland	FIPOI-FONDATION DES IMMEU	Building and maintenance services	38,880.16
Switzerland	FIPOI-FONDATION DES IMMEU	Cleaning equipment	304.26
Switzerland	FIPOI-FONDATION DES IMMEU	Engineering and research services	6,934.57
Switzerland	FIPOI-FONDATION DES IMMEU	Industrial cleaning services	14,614.78
Switzerland	FIPOI-FONDATION DES IMMEU	Management and admin services	187,193.45
Switzerland	FONDATION SUISSE DE DEMIN	Politics and civic affairs services	270,942.00
Switzerland	GENEVA INTL CENTRE HUMAN	Education and training services	35,000.00
Switzerland	Global Clearance Solution	Security and safety equipment	152,118.03
Switzerland	Global Clearance Solution	Transportation, storage, mail services	5,602.87
Switzerland	HURIDOCS	Engineering and research services	345,200.00
Switzerland	ID INTEGRATED DATA SA	Engineering and research services	38,658.85
Switzerland	INTERHYVE SARL	Engineering and research services	138,884.53
Switzerland	Netimmo SA	Building and maintenance services	101,048.30
Switzerland	PricewaterhouseCoopers SA	Management and admin services	179,661.50
Switzerland	ROUNDOFFICE & COLLECTIVIT	Furniture	33,687.56
Switzerland	swisscom Fix grandes Entr	Engineering and research services	49,889.44
Switzerland	Swisscom Mobile	Public sector related services	33,329.42
Switzerland	THE GLOBAL FUND TO FIGHT	Management and admin services	339,656.47
Switzerland	The IT Guys Sarl	Management and admin services	115,821.00
Switzerland	UNCTAD Trust Fund	Engineering and research services	707,652.00
Switzerland	UNCTAD Trust Fund	Financial and insurance services	320,548.00
Switzerland	United Nations Office at	Management and admin services	162,584.00
Switzerland	Zoi Environment Network	•	
		Engineering and research services	339,600.00
Syrian Arab Republic	Al Nahda alarabiya associ	Management and admin services	40,299.00
Syrian Arab Republic	ASAS Contracting LTD	Building and maintenance services	314,724.15
Syrian Arab Republic	Greek Orthodox Patriarcha	Motor vehicles and parts	40,351.00
Syrian Arab Republic	Name Withheld for Security Reasons	Building and maintenance services	133,019.05
Syrian Arab Republic	Name Withheld for Security Reasons	Healthcare services	49,235.00
Syrian Arab Republic	Name Withheld for Security Reasons	Management and admin services	81,724.00



Location of supplier	Supplier name	Category description	PO value (USD)
UNOPS continued			
Syrian Arab Republic	Syrian Saudi co.Touristic	Management and admin services	2,026,926.75
Thailand	Jes Interior Co. Ltd.	Building and maintenance services	102,326.84
Thailand	Q Bioscience Co. Ltd.	Medical equipment	2,675,623.00
Thailand	Q Bioscience Co. Ltd.	Transportation, storage, mail services	12,000.00
Thailand	RMA AUTOMOTIVE CO LTD	Motor vehicles and parts	454,200.34
Thailand	Thai Nippon Rubber Indust	Medical equipment	30,215.50
Thailand	Thai Nippon Rubber Indust	Transportation, storage, mail services	489.50
Thailand	UNESCAP	Management and admin services	337,788.00
Trinidad and Tobago	Alvair Limited	Engineering and research services	76,473.20
Trinidad and Tobago	Trinidad Contractors Limi		4,164,950.00
· · · · · · · · · · · · · · · · · · ·		Building and maintenance services	
Tunisia	CAWTAR	Industrial cleaning services	11,588.25
Tunisia	CAWTAR	Management and admin services	27,677.73
Tunisia	CFE TUNISIE	Land, building and structures	1,202,237.47
Tunisia	MCC GOLDEN TULIP CARTHAGE	Travel, food and lodging	47,516.02
Tunisia	Name Withheld for Security Reasons	Management and admin services	117,597.59
Tunisia	SOCIETE DES GRANDS TRAVAU	Land, building and structures	431,315.99
Tunisia	Societe Des Travaux Moder	Building and maintenance services	80,182.91
Tunisia	SOCIETE DTA ARCHITECTES	Land, building and structures	452,210.22
Tunisia	Societe groupement Walid	Land, building and structures	95,307.25
Tunisia	SUBAT	Land, building and structures	287,175.79
Tunisia	TUNISIE ENGINEERING & CON	•	232,890.08
		Management and admin services	
Turkey	EGNATIA DANISMANLIK LOJIS	Politics and civic affairs services	14,659.92
Turkey	EGNATIA DANISMANLIK LOJIS	Security and safety equipment	163,315.40
Turkey	ITS HAVACILIK VE DIS TICA	Medical equipment	47,150.00
Turkey	Mila Group Ulus.Tic.Tur.I	Medical equipment	97,922.00
Turkey	Name Withheld for Security Reasons	Management and admin services	47,400.00
Turkey	Name Withheld for Security Reasons	Transportation, storage, mail services	43,500.00
Turkey	TECIMER DIS TICARET LTD S	Motor vehicles and parts	119,960.00
Uganda	Costa Construction Servic	Building and maintenance services	758,196.00
-	deloitte uganda ltd	Management and admin services	162,655.00
Uganda	9	•	
Uganda 	Prism Construction Co.Ltd	Building and construction machinery	180,066.10
Uganda	Prism Construction Co.Ltd	Building and maintenance services	600,399.00
Uganda	UN Regional Center Entebb	Fuels and lubricants etc.	90,769.93
Uganda	UNDP REPRESENTATIVE IN UG	Domestic appliances and electronics	7,863.00
Uganda	UNDP REPRESENTATIVE IN UG	Editorial, design, graphic services	5,670.00
Uganda	UNDP REPRESENTATIVE IN UG	Engineering and research services	229,265.41
Uganda	UNDP REPRESENTATIVE IN UG	Furniture	2,700.00
Uganda	UNDP REPRESENTATIVE IN UG	Industrial manufacturing services	5,400.00
-		=	
Uganda	UNDP REPRESENTATIVE IN UG	IT and communications equipment	607,596.93
Uganda	UNDP REPRESENTATIVE IN UG	Management and admin services	15,120.00
Uganda	UNDP REPRESENTATIVE IN UG	Office equipment	3,240.00
Uganda	UNDP REPRESENTATIVE IN UG	Transportation, storage, mail services	1,080.00
Uganda	UNDP REPRESENTATIVE IN UG	Travel, food and lodging	3,190.00
Ukraine	Limited Liability Company	Medical equipment	787,993.22
Ukraine	Medgarant Ltd.	Medical equipment	481,750.00
Ukraine	Public Joint Stock Compan	Mining and well drilling equipment	230,000.00
Ukraine	UKROBORONSERVICE State Co	Chemicals	330,800.00
Ukraine	UKROBORONSERVICE State Co	Education and training services	54,900.00
Ukraine		<u> </u>	
	UKROBORONSERVICE State Co	Public order and security services	664,955.75
Ukraine	UKROBORONSERVICE State Co	Security and safety equipment	50,505.15
Ukraine	UKROBORONSERVICE State Co	Transportation, storage, mail services	1,048,826.53
United Arab Emirates	AL AMAL COMMERCIAL BROKER	Financial and insurance services	445,276.10
United Arab Emirates	Allouch distribution FZC	Domestic appliances and electronics	1,250.00
United Arab Emirates	Allouch distribution FZC	IT and communications equipment	44,249.00
United Arab Emirates	Allouch distribution FZC	Office equipment	4,500.00
United Arab Emirates	ANHAM FZCO	Apparel, luggage and personal care	5,768.40
United Arab Emirates	ANHAM FZCO	Motor vehicles and parts	352,465.50
United Arab Emirates	Baker Botts LLP	Management and admin services	300,000.00
United Arab Emirates United Arab Emirates	CTG GLOBAL MANAGED SERVIC	•	
		Building and maintenance services	172,219.16
United Arab Emirates	CTG GLOBAL MANAGED SERVIC	Education and training services	4,264,918.09
United Arab Emirates	CTG GLOBAL MANAGED SERVIC	Management and admin services	230,563.63
United Arab Emirates	CTG GLOBAL MANAGED SERVIC	Politics and civic affairs services	1,766,856.06
United Arab Emirates	CTG GLOBAL MANAGED SERVIC	Public order and security services	4,369,414.36
United Arab Emirates	CTG GLOBAL MANAGED SERVIC	Transportation, storage, mail services	869,283.99
United Arab Emirates	Ecolog International FZE	Politics and civic affairs services	666,410.00
United Arab Emirates	EURPEAN TRUCK PARTS TRADI	IT and communications equipment	29,948.00
United Arab Emirates	EURPEAN TRUCK PARTS TRADI	Office equipment	1,700.00
United Arab Emirates United Arab Emirates			5,000,900.00
	FG WILSON (ENGINEERING) F	Power generation machinery	
United Arab Emirates	International Armored Gro	Motor vehicles and parts	1,339,985.00
United Arab Emirates	LANDMARK RESOURCES FZE	Mining and well drilling equipment	162,987.97
United Arab Emirates	MAHINDRA EMIRATES VEHICLE	Motor vehicles and parts	138,500.00
United Arab Emirates	MOGAS INTERNATIONAL LTD	Fuels and lubricants etc.	260,056.28
United Arab Emirates	NRS RELIEF FZE	Sports and recreational equipment	1,022,312.28
United Arab Emirates	O.K.I General Trading LLC	Apparel, luggage and personal care	449,468.00
United Arab Emirates	O.K.I General Trading LLC	Electrical systems components	27,080.00
United Arab Emirates	O.K.I General Trading LLC	Motor vehicles and parts	401,634.95
	· · · · · · · · · · · · · · · · · · ·	·	
United Arab Emirates	O.K.I General Trading LLC	Structures, construction components	110,434.00
United Arab Emirates	O.K.I General Trading LLC	Transportation, storage, mail services	199,242.00
United Arab Emirates	Olive Group FZ LLC	Engineering and research services	33,129.00
United Arab Emirates	SKA International Group L	Transportation, storage, mail services	45,000.00
United Arab Emirates	Spark city TECH FZE	Management and admin services	80,000.00
United Arab Emirates	STREIT GROUP FZE	Transportation, storage, mail services	183,614.82
United Arab Emirates	Tana Netting FZ-LLC	Sports and recreational equipment	1,270,436.50
United Arab Emirates	Tana Netting FZ-LLC	Transportation, storage, mail services	35,374.00
tou , was all mater			55,574.00



Location of supplier UNOPS continued	Supplier name	Category description	PO value (USD)
	Ving Tochnologies Limited	Management and admin convices	29.075.00
United Arab Emirates	Xing Technologies Limited	Management and admin services	38,075.00
United Arab Emirates	Xtra-Link FZCO	Engineering and research services	4,036.00
United Arab Emirates	Xtra-Link FZCO	Public sector related services	40,360.00
United Kingdom of Great Britain and Norther		Laboratory and testing equipment	71,280.00
United Kingdom of Great Britain and Norther	` ,	Security and safety equipment	59,200.00
United Kingdom of Great Britain and Norther	` ,	Transportation, storage, mail services	3,700.00
United Kingdom of Great Britain and Norther		Distribution equipment	4,544.66
United Kingdom of Great Britain and Norther		Education and training services	143,793.92
United Kingdom of Great Britain and Norther		Electrical systems components	28,160.23
United Kingdom of Great Britain and Norther		Engineering and research services	48,700.39
United Kingdom of Great Britain and Norther		IT and communications equipment	41,925.99
United Kingdom of Great Britain and Norther		Laboratory and testing equipment	33,802.34
United Kingdom of Great Britain and Norther		Mining and well drilling equipment	5,688.31
United Kingdom of Great Britain and Norther		Musical instruments and arts and crafts	5,175.70
United Kingdom of Great Britain and Norther	n In ALLEN-VANGUARD LTD	Security and safety equipment	1,579,750.20
United Kingdom of Great Britain and Norther		Tools and general machinery	670.57
United Kingdom of Great Britain and Norther	n In ALLEN-VANGUARD LTD	Transportation, storage, mail services	39,251.95
United Kingdom of Great Britain and Norther	n In Allied Crowds LTD	Engineering and research services	30,000.00
United Kingdom of Great Britain and Norther	n In Atos IT S UK Ltd	Management and admin services	267,556.00
United Kingdom of Great Britain and Norther	n In Beyond Words Studio Ltd	Editorial, design, graphic services	49,875.00
United Kingdom of Great Britain and Norther	n In Chemring EOD Limited	Electrical systems components	4,575.87
United Kingdom of Great Britain and Norther	n In Chemring EOD Limited	Medical equipment	14,396.70
United Kingdom of Great Britain and Norther	n In Chemring EOD Limited	Printing, photo and AV equipment	8,546.88
United Kingdom of Great Britain and Norther	n In Chemring EOD Limited	Security and safety equipment	15,622.47
United Kingdom of Great Britain and Norther	n In Coffey International Deve	Engineering and research services	47,492.50
United Kingdom of Great Britain and Norther	n In Column Communications Ltd	Editorial, design, graphic services	66,821.00
United Kingdom of Great Britain and Norther	n In Communication Specialists	IT and communications equipment	134,988.00
United Kingdom of Great Britain and Norther	n In Conflict Armament Researc	Public order and security services	121,432.00
United Kingdom of Great Britain and Norther	n In Cteq Ltd	Distribution equipment	56,307.72
United Kingdom of Great Britain and Norther	n In Cteq Ltd	Education and training services	9,000.00
United Kingdom of Great Britain and Norther	n In Cteq Ltd	Financial and insurance services	331.15
United Kingdom of Great Britain and Norther	n In Cteq Ltd	Furniture	8,102.40
United Kingdom of Great Britain and Norther	n In Cteq Ltd	Laboratory and testing equipment	79,839.20
United Kingdom of Great Britain and Norther	n In Cteq Ltd	Land, building and structures	34,406.91
United Kingdom of Great Britain and Norther		Material handling machinery	5,217.50
United Kingdom of Great Britain and Norther	•	Medical equipment	92,274.43
United Kingdom of Great Britain and Norther		Pharmaceuticals, contraceptives, vaccines	100,512.36
United Kingdom of Great Britain and Norther	•	Security and safety equipment	18,851.84
United Kingdom of Great Britain and Norther		Services industry equipment	13,841.55
United Kingdom of Great Britain and Norther	•	Transportation, storage, mail services	9,811.15
United Kingdom of Great Britain and Norther		Education and training services	95,400.00
United Kingdom of Great Britain and Norther		IT and communications equipment	487,550.00
United Kingdom of Great Britain and Norther		Power generation machinery	75,415.71
United Kingdom of Great Britain and Norther		Engineering and research services	1,298,938.01
United Kingdom of Great Britain and Norther		Live plant and animal material	86,400.24
United Kingdom of Great Britain and Norther		Politics and civic affairs services	816,056.00
United Kingdom of Great Britain and Norther		Power generation machinery	40,021.00
United Kingdom of Great Britain and Norther		Public order and security services	25,221,312.10
United Kingdom of Great Britain and Norther		Chemicals	34,700.00
United Kingdom of Great Britain and Norther		Editorial, design, graphic services	29,200.00
United Kingdom of Great Britain and Norther	•	Transportation, storage, mail services	1,203.27
United Kingdom of Great Britain and Norther	3	Management and admin services	127,500.00
United Kingdom of Great Britain and Norther		Public order and security services	16,551,532.00
United Kingdom of Great Britain and Norther	Ţ.	Editorial, design, graphic services	30,731.71
<u> </u>		Management and admin services	49,019.17
United Kingdom of Great Britain and Norther		•	
United Kingdom of Great Britain and Norther		Material handling machinery	4,819.28
United Kingdom of Great Britain and Norther		Security and safety equipment	381,840.83
United Kingdom of Great Britain and Norther		Transportation, storage, mail services	57,878.52
United Kingdom of Great Britain and Norther	• •	Engineering and research services	614,174.43
United Kingdom of Great Britain and Norther		Editorial, design, graphic services	201,847.50 239,000.00
United Kingdom of Great Britain and Norther		Engineering and research services	·
United Kingdom of Great Britain and Norther		Education and training services	32,400.00
United Kingdom of Great Britain and Norther	- · · · · · · · · · · · · · · · · · · ·	Editorial, design, graphic services	240,108.09
United Kingdom of Great Britain and Norther		Management and admin services	35,000.00
United Kingdom of Great Britain and Norther		Management and admin services	211,980.00
United Kingdom of Great Britain and Norther		Travel, food and lodging	30,000.00
United Kingdom of Great Britain and Norther		Management and admin services	79,370.00
United Kingdom of Great Britain and Norther		Transportation, storage, mail services	95.63
United Kingdom of Great Britain and Norther		Travel, food and lodging	6,729.89
United Kingdom of Great Britain and Norther		Engineering and research services	81,901.00
United Kingdom of Great Britain and Norther		Politics and civic affairs services	895,631.76
United Kingdom of Great Britain and Norther		Public order and security services	4,604,537.00
United Kingdom of Great Britain and Norther		Environmental services	91,443.00
United Kingdom of Great Britain and Norther		Financial and insurance services	1,113,007.51
United Kingdom of Great Britain and Norther	n In NIC INSTRUMENTS LTD	Education and training services	10,500.00
United Kingdom of Great Britain and Norther		Security and safety equipment	182,237.76
United Kingdom of Great Britain and Norther		Engineering and research services	7,976,652.84
United Kingdom of Great Britain and Norther	· · · · · · · · · · · · · · · · · · ·	Management and admin services	1,722,781.21
United Kingdom of Great Britain and Norther		Politics and civic affairs services	1,166,777.00
United Kingdom of Great Britain and Norther	n In Organisation Development	Education and training services	316,123.18
United Kingdom of Great Britain and Norther	n In OSPREA LOGISTICS LIMITED	Motor vehicles and parts	583,762.68
United Kingdom of Great Britain and Norther	n In OVE ARUP & PARTNERS INTER	Engineering and research services	689,295.62
United Kingdom of Great Britain and Norther		Travel, food and lodging	22,200.00
United Kingdom of Great Britain and Norther	n In Oxford Policy Management	Management and admin services	176,410.00



2016 Annual Statistical Report on United Nations Procurement

Location of supplier UNOPS continued	Supplier name	Category description	PO value (USD)
United Kingdom of Great Britain and No	orthern In Pearson Engineering Ltd	Building and maintenance services	34,260.21
United Kingdom of Great Britain and No		Management and admin services	200,000.00
United Kingdom of Great Britain and No	orthern In Practical Action Consulti	Environmental services	198,800.00
United Kingdom of Great Britain and No	orthern In PRIME PRODUCTION Ltd	Editorial, design, graphic services	47,385.23
United Kingdom of Great Britain and No	orthern In SIGARIA LTD	Education and training services	31,281.43
United Kingdom of Great Britain and No	orthern In Strategic Agenda UK LTD	Editorial, design, graphic services	153,898.40
United Kingdom of Great Britain and No	orthern In THE HALO TRUST	Building and maintenance services	250,042.00
United Kingdom of Great Britain and No		Education and training services	132,104.00
United Kingdom of Great Britain and No		Electrical systems components	3,264.00
United Kingdom of Great Britain and No		Financial and insurance services	1,404.24
United Kingdom of Great Britain and No		IT and communications equipment	28,338.00
United Kingdom of Great Britain and No		Material handling machinery	18,714.00
United Kingdom of Great Britain and No		Politics and civic affairs services	1,478,699.01
United Kingdom of Great Britain and No		Power generation machinery	32,370.00
United Kingdom of Great Britain and No		Printing, photo and AV equipment	612.00
United Kingdom of Great Britain and No		Public order and security services	1,337,013.67
United Kingdom of Great Britain and No		Security and safety equipment	78,810.00
United Kingdom of Great Britain and No		Sports and recreational equipment	2,028.00
United Kingdom of Great Britain and No	, ,	Engineering and research services	27,635.20
United Kingdom of Great Britain and No		Published products	96,723.20
United Kingdom of Great Britain and No		Medical equipment	34,000.00
United Kingdom of Great Britain and No		Apparel, luggage and personal care	35,130.00
United Kingdom of Great Britain and No		Education and training services	12,460.00
United Kingdom of Great Britain and No		Engineering and research services	375.00
United Kingdom of Great Britain and No		Medical equipment	1,209,965.30
United Kingdom of Great Britain and No		Security and safety equipment	541,465.00
United Kingdom of Great Britain and No		Transportation, storage, mail services	33,281.43
United Kingdom of Great Britain and No	•	Engineering and research services	245,145.00
United Republic of Tanzania	DEZO CIVIL CONTRACTORS	Building and maintenance services	2,650,839.17
United Republic of Tanzania	Innovex Development Consu	Financial and insurance services	16,188.48
United Republic of Tanzania	Innovex Development Consu	Management and admin services	94,870.00
United Republic of Tanzania	Mhandisi Consultancy Limi	Engineering and research services	137,284.66
United Republic of Tanzania	SEBA AND ASSOCIATES	Engineering and research services	35,912.42
United Republic of Tanzania	SGC LIMITED	Engineering and research services	47,618.78
United States of America	708 Third Avenue Associat	Industrial cleaning services	23,858.25
United States of America	708 Third Avenue Associat	Management and admin services	813,277.47
United States of America	A.K. OFFICE SUPPLIES LTD.	Transportation, storage, mail services	40,787.50
United States of America	AIR Worldwide Corp.	Engineering and research services	70,000.00
United States of America	AMBRO Inc.	Engineering and research services	31,967.49
United States of America	American Procurement Serv	Engineering and research services	4,748.00
United States of America	American Procurement Serv	Financial and insurance services	1,000.00
United States of America	American Procurement Serv	Furniture	188,308.14
United States of America	American Procurement Serv	Laboratory and testing equipment	583,243.60
United States of America	American Procurement Serv	Transportation, storage, mail services	18,800.00
United States of America	American Science and Engi	Security and safety equipment	2,732,000.00
United States of America	Aramark	Travel, food and lodging	39,707.68
United States of America	Astrophysics Inc	Security and safety equipment	74,300.00
United States of America	AT&T Mobility	Public sector related services	31,049.46
United States of America	Ayimed International LLC	Healthcare services	47,000.00
United States of America	Batovsky LLC	Education and training services	62,200.00
United States of America	Batovsky LLC	Transportation, storage, mail services	5,314.92
United States of America	BCM One	Engineering and research services	30,511.40
United States of America	BIG TRUCK & EQUIPMENT SAL	Motor vehicles and parts	240,000.00
United States of America	Box Inc.	IT and communications equipment	106,812.00
United States of America	Boyden	Politics and civic affairs services	152,360.00
United States of America	Chembio Diagnostic System	Laboratory and testing equipment	70,965.00
United States of America	Chembio Diagnostic System	Transportation, storage, mail services	5,977.00
United States of America	Climate Policy Initiative	Environmental services	299,960.00
United States of America	CPTS Hotel Lessee LLC d/b	Travel, food and lodging	42,700.00
United States of America	Decade Citizen	Management and admin services	44,767.20
United States of America	Development Gateway Inc.	Engineering and research services	187,450.00
United States of America	Disease Control Technolog	Sports and recreational equipment	4,525,261.66
United States of America	Disease Control Technolog	Transportation, storage, mail services	96,446.84
United States of America	Duggal Visual Solutions	Management and admin services	148,915.00
United States of America	EMERGING MARKETS COMMUNIC	Engineering and research services	427,045.12
United States of America	EMERGING MARKETS COMMUNIC	IT and communications equipment	9,000.00
United States of America	EMERGING MARKETS COMMUNIC	Public sector related services	71,453.44
United States of America	Humanistic Robotics Inc	Mining and well drilling equipment	34,935.53
United States of America	Humanistic Robotics Inc	Transportation, storage, mail services	1,200.00
United States of America	ICF Macro Inc.	Politics and civic affairs services	706,068.80
United States of America	Insomniac Design Inc	Editorial, design, graphic services	91,254.00
United States of America	INTER-MARKETING GROUP USA	Medical equipment	302,860.00
United States of America	INTER-MARKETING GROUP USA	Transportation, storage, mail services	3,985.00
United States of America	International Business an	Land, building and structures	14,883,125.94
United States of America	Janus Global Operations L	Public order and security services	1,411,880.00
United States of America	Kuehne & Nagel S L	Motor vehicles and parts	1,328.15
United States of America	Kuehne & Nagel S L	Transportation, storage, mail services	75,200.00
United States of America	Lanco Trading & Investmen	Financial and insurance services	500.00
United States of America	Lanco Trading & Investmen	IT and communications equipment	73,643.75
United States of America	Lanco Trading & Investmen	Security and safety equipment	25,939.20
United States of America			10,475.00
United States of America United States of America	Lanco Trading & Investmen MAHLE Behr Troy Inc	Transportation, storage, mail services	46,734.00
	Management & Development	Engineering and research services	48,750.00
United States of America United States of America	Mountain Air Engineering	Management and admin services Environmental services	48,750.00 68,263.00
Office Office of Afficient	Wouldan Air Engineering	LITALIONING III SCIVICES	00,203.00



Location of supplier	Supplier name	Category description	PO value (USD)
UNOPS continued United States of America	Nataij LLC	Environmental services	39,375.00
United States of America	Ortho Clinical Diagnostic	Laboratory and testing equipment	39,112.00
United States of America	PACT Institute Inc	Education and training services	331,251.00
United States of America	PLANSON INTERNATIONAL COR	Electrical systems components	52,051.60
United States of America	PLANSON INTERNATIONAL COR	Financial and insurance services	19,971.00
United States of America	PLANSON INTERNATIONAL COR	IT and communications equipment	1,890,647.20
United States of America	PLANSON INTERNATIONAL COR	Office equipment	41,288.00
United States of America	PLANSON INTERNATIONAL COR	Printing, photo and AV equipment	23,689.00
United States of America	PLANSON INTERNATIONAL COR	Transportation, storage, mail services	103,061.00
United States of America	PricewaterhouseCoopers Pu	Financial and insurance services	31,000.00
United States of America	PricewaterhouseCoopers Pu	Management and admin services	385,000.00
United States of America	Ship Tracks LLC	Farming, fishing, forestry services	129,000.00
United States of America	Special Order Inc.	Editorial, design, graphic services	44,232.65
United States of America	The Armored Group LLC	Motor vehicles and parts	2,887,945.02
United States of America United States of America	UN WOMEN UNDP Somalia	Travel, food and lodging Land, building and structures	160,480.25 3,358.14
United States of America	UNDP Somalia	Management and admin services	75,890.70
United States of America	UNDP Somalia	Public order and security services	174,251.72
United States of America	UNICEF	Management and admin services	42,949.71
United States of America	UNICEF	Politics and civic affairs services	3,435.98
United States of America	ZONGE INTERNATIONAL INC.	Education and training services	11,800.00
United States of America	ZONGE INTERNATIONAL INC.	Engineering and research services	91,985.72
United States of America	ZONGE INTERNATIONAL INC.	Financial and insurance services	475.00
United States of America	ZONGE INTERNATIONAL INC.	Transportation, storage, mail services	1,895.00
Uruguay	Banco de Prevision Social	Building and maintenance services	76,619.23
Uruguay	Centro Latinoamericano de	Education and training services	169,632.00
Uruguay	Cia Rioplatense de Hotele	Travel, food and lodging	46,963.10
Uruguay	FABRA S.A.	Building and maintenance services	370,498.74
Uruguay	STILER S.A.	Building and maintenance services	6,995,442.71
Uruguay	UNESCO	Politics and civic affairs services	320,683.99
Yemen Yemen	FALCON TRAVEL & TOURS CO.	Travel, food and lodging	150,277.60 179,367.85
Zimbabwe	UNDP Yemen Country Office ALICE CONTRACTORS	Management and admin services Building and maintenance services	62,900.21
Zimbabwe	CHASE BANK LTD T/A CHASE	Building and maintenance services	53,067.40
Zimbabwe	MAK BOKANO CONTRACTING PV	Building and maintenance services	157,967.65
Zimbabwe	SFI CONSTRUCTORS (PVT) LT	Building and maintenance services	139,756.97
Zimbabwe	THIGTECT ENTERPRISES (PVT	Building and maintenance services	51,981.00
UNOV		J	
Afghanistan	AFGHAN PLANNING AGENCY	Engineering and research services	37,500.00
Afghanistan	ASIX	Engineering and research services	67,800.00
Afghanistan	DAARTT	Building and maintenance services	645,476.50
Afghanistan	IDG Security (Afghanistan) Ltd	Public order and security services	280,355.00
Afghanistan	NATIONAL FUEL CORPORATION LTD	Fuels and lubricants etc.	55,501.02
Afghanistan	UNDP-AFGHANISTAN	Engineering and research services	265,000.00
Afghanistan	UNOPS-AFGHANISTAN	Engineering and research services	236,125.38
Afghanistan	UNOPS-AFGHANISTAN	Management and admin services	511,604.99
Albania	Albania Experience Ltd UNDP-ALGERIA	Travel, food and lodging Travel, food and lodging	45,237.54 32,870.00
Algeria Austria	A1 Telekom Austria AG	Public sector related services	46,223.22
Austria	Compeco Handels-GmbH	IT and communications equipment	34,459.39
Austria	DHL Express Austria GmbH	Transportation, storage, mail services	112,811.79
Austria	EBSCO GmbH	Public sector related services	31,959.00
Austria	ESSECCA GmbH	Building and maintenance services	31,215.16
Austria	Hutchison Drei Austria GmbH	Public sector related services	360,640.64
Austria	IAEA-HQ	Industrial manufacturing services	153,742.90
Austria	MKB Global Mail & Freight GmbH.	Transportation, storage, mail services	98,752.84
Austria	Österreichische Post AG	Transportation, storage, mail services	114,395.01
Austria	Pappas Auto GmbH	Motor vehicles and parts	60,981.04
Austria	Pitagora InformationsmanagementGmbH	Engineering and research services	194,186.84
Austria	Putzerei Bage GesmbH	Personal and domestic services	51,020.33
Austria	SPP HandelsgmbH	Engineering and research services	30,695.65
Austria	ST. TRIMBOS-INSTITUUT - NETHERLANDS UNIDO-HQ	Management and admin services	313,914.00
Austria Austria	UNIDO-HQ UNIDO-HQ	Building and maintenance services Editorial, design, graphic services	33,192.57 183,856.50
Austria	UNIDO-HQ UNIDO-HQ	Financial and insurance services	5,372,591.18
Austria	UNIDO-HQ	Industrial cleaning services	72,541.19
Austria	VIC COMMON FUND FOR MAJOR REPAIRS AND	Financial and insurance services	425,571.13
Austria	WNT Telecommunication GmbH	Public sector related services	66,893.43
Austria	Xerox Austria GmbH	Engineering and research services	33,203.95
Bahamas	VRL (Nassau) Ltd.	Travel, food and lodging	49,342.50
Belgium	Le Nouveau Palace SA	Travel, food and lodging	37,834.71
Belgium	ONCALL EUROPA LANGUAGE SERVICES SPR	Editorial, design, graphic services	38,752.83
Belize	ETON INTERNATIONAL LIMITED	Security and safety equipment	38,550.00
Bolivia (Plurinational State of)	UNDP-BOLIVIA	IT and communications equipment	164,357.28
Brazil	UNDP-BRAZIL	Laboratory and testing equipment	100,312.89
Brazil	UNDP-BRAZIL	Published products	75,165.28
Brazil	UNDP-BRAZIL	Travel, food and lodging	38,167.94
Burkina Faso	SOPATEL SILMANDE SA	Travel, food and lodging	39,451.19
Canada	MDA Geospatial Services Inc.	Published products	45,175.05
China	China Translation Corporation	Editorial, design, graphic services	138,693.00
China Colombia	UNDP-CHINA Alirio Rey Montañez	Travel, food and lodging Transportation, storage, mail services	31,500.00 33,083.22
Colombia	ANDRES IGNACIO ESCOBAR CADAVID	Building and maintenance services	33,428.60
Colombia	ARCA DE NOE FUNDACION SOCIAL Y FORMATIVA	Management and admin services	30,368.01
		3	,



Location of supplier UNOV continued	Supplier name	Category description	PO value (USD)
Colombia	Aria Interamericana S.A.S.	Engineering and research services	34,659.50
Colombia	ARTURO LENIS SATIZABAL OBANDO	Manufacturing components	38,952.73
Colombia	ASOCIACION CRISTIANA DE JOVENES DE BOGOT	Management and admin services	36,225.70
Colombia	ASOCIACION CRISTIANA MENONITA PARA	Management and admin services	39,904.50
Colombia	ASOCIACION DE HUMANISMO TRANSPERSONAL	Management and admin services	34,756.70
Colombia	ASOCIACION DE VECINOS GRANJAS DE	Management and admin services	38,369.71
Colombia	ASOCIACION DEFENSA DE NINAS Y NINOS	Management and admin services	39,113.42
Colombia	cesar augusto mendez aroca	Farming, fishing equipment	36,071.45
Colombia	Comercializadora y Distribuidora de	Office equipment	34,425.88
Colombia Colombia	CORPORACION CAMINOS CORPORACION PARA LA CONSTRUCCION DE	Management and admin services	67,574.76 34,575.98
Colombia	CORPORACION SINTESIS	Management and admin services Management and admin services	33,572.36
Colombia	CORPORACION SURGIR	Management and admin services	35,021.99
Colombia	CORPORACION SUSURROS DEL ALMA	Editorial, design, graphic services	30,712.11
Colombia	CORPORACION VIVIENDO IBAGUE	Management and admin services	35,249.47
Colombia	DINAMICA SOLUCIONES TECNOLOGICAS SA	IT and communications equipment	38,925.79
Colombia	FUNDACION COLOMBIANA PARA LA PREVENCION	Management and admin services	35,279.80
Colombia	FUNDACION ESCUELA POPULAR DE ARTES Y	Education and training services	36,411.78
Colombia	FUNDACION ESCUELA TALLER DE BOGOTA	Management and admin services	35,811.73
Colombia	FUNDACION GRUPO INTERNACIONAL DE PAZ	Management and admin services	39,222.38
Colombia	FUNDACION PARA EL BIENESTAR Y DESARROLLO	Management and admin services	34,166.67
Colombia	FUNDACION PARA LA ORIENTACION FAMILIAR	Management and admin services	32,846.72
Colombia	FUNDACION PEPASO	Education and training services	36,577.30
Colombia	G&G Ingeservice Javier Augusto Góme	Engineering and research services	33,531.27
Colombia	Gestion Vital S.A.S	Transportation, storage, mail services	37,517.05
Colombia	HELISTAR SAS	Transportation, storage, mail services	39,886.04
Colombia	INSTITUTO GEOGRAFICO AGUSTIN CODAZZI	Engineering and research services	30,428.80
Colombia	INVERSIONES C.L.H SA	Engineering and research services	30,141.30
Colombia	JM. Estrada S.A.	Farming, fishing equipment	34,182.94
Colombia	LUMICONSULTORES SAS	Engineering and research services	33,526.07
Colombia	M2 Diseño y Construccion SAS	Distribution equipment	32,089.77
Colombia	MAPIRIPANA YURUPARI OF NEW ENGLAND	Management and admin services	34,063.75
Colombia Colombia	Marketing Vallas SAS MENTOR COLOMBIA	Industrial manufacturing services Management and admin services	31,206.66 33,448.76
Colombia	Meridiano Comercializadora S.A.S	Travel, food and lodging	32,789.90
Colombia	MILTON FELICIANO QUIÑONES	Power generation machinery	30,080.01
Colombia	PROMOTORA DOR S.A.	Management and admin services	439,945.59
Colombia	RSM Colombia S.A.S.	Engineering and research services	39,563.45
Colombia	Sociedad Tecnica Sota Ltda	Engineering and research services	34,436.57
Colombia	SPIN AGENCY SAS	Travel, food and lodging	35,002.53
Colombia	TERRE DES HOMMES	Education and training services	36,073.44
Colombia	TRANSPORTES EJECUTIVOS Y DE TURISMO	Transportation, storage, mail services	39,904.50
Colombia	UNDP-COLOMBIA	Building and maintenance services	1,000,155.61
Colombia	UNDP-COLOMBIA	Editorial, design, graphic services	45,947.26
Colombia	UNDP-COLOMBIA	Engineering and research services	1,038,166.57
Colombia	UNDP-COLOMBIA	Industrial manufacturing machinery	217,766.70
Colombia	UNDP-COLOMBIA	Live plant and animal material	250,047.10
Colombia	UNDP-COLOMBIA	Management and admin services	232,359.40
Colombia	UNDP-COLOMBIA	Manufacturing components	75,734.63
Colombia	UNDP-COLOMBIA	Material handling machinery	103,423.47
Colombia	UNDP-COLOMBIA	Motor vehicles and parts	122,783.08
Colombia	UNDP-COLOMBIA UNDP-COLOMBIA	Services industry equipment	273,873.65 108,009.70
Colombia Colombia	UNIVERSIDAD INDUSTRIAL DE SANTANDER	Travel, food and lodging Management and admin services	68,787.93
Colombia	UNIVERSIDAD INDUSTRIAL DE SANTANDER UNIVERSIDAD PEDAGOGICA NACIONAL	Management and admin services	35,129.60
Croatia	INsig2 limited liability company fo	Security and safety equipment	45,708.00
Denmark	DanOffice Aps (Denmark)	IT and communications equipment	1,523,748.73
Egypt	UNDP-EGYPT	Building and maintenance services	127,084.85
Egypt	UNDP-EGYPT	Editorial, design, graphic services	228,616.68
Egypt	UNDP-EGYPT	Engineering and research services	60,000.00
Egypt	UNDP-EGYPT	Industrial manufacturing services	68,451.15
Egypt	UNDP-EGYPT	IT and communications equipment	360,340.74
Egypt	UNDP-EGYPT	Laboratory and testing equipment	99,558.28
Egypt	UNDP-EGYPT	Management and admin services	233,665.98
Egypt	UNDP-EGYPT	Medical equipment	90,000.00
Egypt	UNDP-EGYPT	Power generation machinery	99,284.78
Egypt	UNDP-EGYPT	Public sector related services	44,589.57
Egypt	UNDP-EGYPT	Published products	34,854.19
Egypt	UNDP-EGYPT	Travel, food and lodging	111,083.98
El Salvador	UDP Productos y Servicios El Volcan	Travel, food and lodging	32,046.80
Ethiopia	VOLONTARIATO INTERNAZIONALE PER LO	Education and training services	155,449.66
France	Airbus DS Geo SA	Editorial, design, graphic services	482,268.57
France	Airbus DS Geo SA	Published products	253,787.25
France	FONDIS ELECTRONIC SAS	Security and safety equipment	39,600.00
Ghana Ghana	ibis styles accra airport city ltd UNDP-GHANA	Travel, food and lodging IT and communications equipment	48,590.00 38,254.00
Guinea Bissau	UNDP-GUINEA-BISSAU	Engineering and research services	76,237.84
Guinea Bissau	UNDP-GUINEA-BISSAU	IT and communications equipment	79,108.28
Guinea Bissau	UNDP-GUINEA-BISSAU	Motor vehicles and parts	200,963.00
Guinea Bissau	UNDP-GUINEA-BISSAU	Security and safety equipment	62,612.02
India	EMBASSY OF THE REPUBLIC OF BULGARIA	Management and admin services	127,389.53
India	UNDP-INDIA	Management and admin services	70,301.43
Iran (Islamic Republic of)	Fanavaran Hamgam Peyvand Ltd.	Security and safety equipment	39,156.71
Iran (Islamic Republic of)	Farzhan Sanat Pouyesh Ltd.	Laboratory and testing equipment	37,454.25
	•		,



Location of supplier UNOV continued	Supplier name	Category description	PO value (USD)
Iran (Islamic Republic of)	PARVIZ MIRDAMADI TEHRANI	Management and admin services	120,000.00
Iran (Islamic Republic of)	UNDP-IRAN	Management and admin services	30,013.32
Iran (Islamic Republic of)	UNDP-IRAN	Security and safety equipment	209,833.91
Israel	Cellebrite Mobile Synchronization L	Security and safety equipment	31,570.00
Israel	UNDP-OCCUPIED PALESTINIAN TERRITORIES	Financial and insurance services	154,338.00
Israel	UNDP-OCCUPIED PALESTINIAN TERRITORIES	Management and admin services	32,060.00
Israel	UNDP-OCCUPIED PALESTINIAN TERRITORIES	Motor vehicles and parts	50,000.00
Italy	UNIVERSITA DEGLI STUDI DI TORINO	Financial and insurance services	31,038.33
Japan		Travel, food and lodging	34,323.57
Japan	Nissan Trading Co., Ltd.	Motor vehicles and parts	64,441.38
Jordan	UNDP-JORDAN	Building and maintenance services	50,000.00
Jordan	UNDP-JORDAN	Engineering and research services	60,000.00
Jordan	UNDP-JORDAN	Furniture	30,160.00
Jordan	UNDP-JORDAN	IT and communications equipment	34,908.20
Jordan	UNDP-JORDAN	Management and admin services	30,000.00
Jordan	UNDP-JORDAN	Security and safety equipment	40,166.66
Jordan	UNDP-JORDAN	Travel, food and lodging	60,734.46
Kenya	GOVERNMENT OF SEYCHELLES	Transportation, storage, mail services	185,000.00
Kenya	IOM - SOMALIA	Management and admin services	147,761.27
Kenya	LENEXY ENTERPRISES	Published products	31,151.07
Kenya	MT KENYA SCHOOL OF ADVENTURE AND	Travel, food and lodging	38,479.34
Kenya	SAFARICOM LIMITED	Public sector related services	44,988.15
•			
Kenya Kenya	SPACE GENERAL SUPPLIES LIMITED UNDP-KENYA	Medical equipment Politics and civic affairs services	36,247.37 100,000.00
•			
Kenya Kenya	UNOPS-KENYA UNOPS-KENYA	Apparel, luggage and personal care	50,000.00
Kenya		Building and maintenance services	2,051,500.00
Kenya	UNOPS-KENYA	Furniture	77,975.99
Kenya	UNOPS-KENYA	Healthcare services	54,000.00
Kenya	UNOPS-KENYA	Industrial cleaning services	40,000.00
Kenya	UNOPS-KENYA	IT and communications equipment	85,000.00
Kenya	UNOPS-KENYA	Motor vehicles and parts	811,998.00
Kenya	UNOPS-KENYA	Power generation machinery	79,315.00
Kenya	UNOPS-KENYA	Security and safety equipment	89,140.00
Kenya	UNOPS-KENYA	Structures, construction components	108,020.00
Kenya	UNOPS-KENYA	Tools and general machinery	32,000.00
Kenya	UNOPS-KENYA	Transportation, storage, mail services	178,650.00
Kenya	UNOPS-KENYA	Travel, food and lodging	191,800.00
Kyrgyzstan	IAANA LLC	Building and maintenance services	31,963.00
Kyrgyzstan	UNDP-KYRGYZSTAN	Building and maintenance services	834,055.69
Kyrgyzstan	UNDP-KYRGYZSTAN	Education and training services	55,000.00
Kyrgyzstan	UNDP-KYRGYZSTAN	Management and admin services	155,000.00
Lao People's Democratic Republic	UNDP-LAO PEOPLE'S DEMOCRATIC REPUBLIC	Material handling machinery	103,168.50
Lao People's Democratic Republic	UNDP-LAO PEOPLE'S DEMOCRATIC REPUBLIC	Transportation, storage, mail services	30,700.00
Lao People's Democratic Republic	UNDP-LAO PEOPLE'S DEMOCRATIC REPUBLIC	Travel, food and lodging	53,000.00
Lebanon	by Merryland pour les projets touri	Travel, food and lodging	30,100.00
Lebanon	UNDP-LEBANON	Building and maintenance services	269,000.00
Lebanon	UNDP-LEBANON	IT and communications equipment	33,968.00
Lebanon	UNDP-LEBANON	Land, building and structures	293,750.00
Lebanon	UNDP-LEBANON	Management and admin services	44,200.00
Lebanon	UNDP-LEBANON	Motor vehicles and parts	181,500.00
Lebanon	UNDP-LEBANON	Public sector related services	37,000.00
Lebanon	UNDP-LEBANON	Services industry equipment	65,000.00
Liberia	BELLA CASA HOTEL & SUITES	Travel, food and lodging	38,490.00
Mali	UNDP-MALI	Building and maintenance services	150,000.00
Mauritius	GOVERNMENT OF MAURITIUS	Management and admin services	37,000.00
Mexico	UNDP-MEXICO	Editorial, design, graphic services	32,991.05
Mexico	UNDP-MEXICO	IT and communications equipment	49,340.00
Mexico	UNDP-MEXICO	Management and admin services	69,317.99
Morocco	UNDP-MOROCCO	Management and admin services	83,022.00
Morocco	UNDP-MOROCCO	Travel, food and lodging	78,866.61
Mozambique	SalvorHotéis Moçambique, S.A.	Travel, food and lodging	33,125.00
Myanmar	CENTRAL COMMITTEE FOR DRUG ABUSE CONTROL		37,077.31
Myanmar	DAW MAY HLA KYI	Management and admin services	120,000.00
Myanmar	UNDP-MYANMAR	Editorial, design, graphic services	47,000.00
Myanmar	UNDP-MYANMAR	Engineering and research services	171,893.92
Myanmar	UNDP-MYANMAR	Farming, fishing equipment	136,066.36
Myanmar	UNDP-MYANMAR	Live plant and animal material	214,615.09
1117411111111	5.12. MIT/MIN/M	z piant and animal material	37,900.00
Myanmar	UNDP-MYANMAR	Management and admin services	
Myanmar Namibia	UNDP-MYANMAR Advanced Technology Medical	Management and admin services Medical equipment	
Namibia	Advanced Technology Medical	Medical equipment	31,165.46
Namibia Netherlands	Advanced Technology Medical Ethan Films	Medical equipment Editorial, design, graphic services	31,165.46 31,635.87
Namibia Netherlands Nigeria	Advanced Technology Medical Ethan Films ADAMU ISMAILA	Medical equipment Editorial, design, graphic services Management and admin services	31,165.46 31,635.87 75,000.00
Namibia Netherlands Nigeria Nigeria	Advanced Technology Medical Ethan Films ADAMU ISMAILA ADMINISTRATIVE STAFF COLLEGE OF NIGERIA	Medical equipment Editorial, design, graphic services Management and admin services Education and training services	31,165.46 31,635.87 75,000.00 35,641.84
Namibia Netherlands Nigeria Nigeria Nigeria Nigeria	Advanced Technology Medical Ethan Films ADAMU ISMAILA ADMINISTRATIVE STAFF COLLEGE OF NIGERIA Capital Hotels Limited	Medical equipment Editorial, design, graphic services Management and admin services Education and training services Travel, food and lodging	31,165.46 31,635.87 75,000.00 35,641.84 34,874.70
Namibia Netherlands Nigeria Nigeria Nigeria Nigeria Nigeria Nigeria	Advanced Technology Medical Ethan Films ADAMU ISMAILA ADMINISTRATIVE STAFF COLLEGE OF NIGERIA Capital Hotels Limited CHELSEA HOTEL LIMITED	Medical equipment Editorial, design, graphic services Management and admin services Education and training services Travel, food and lodging Travel, food and lodging	31,165.46 31,635.87 75,000.00 35,641.84 34,874.70 34,998.10
Namibia Netherlands Nigeria Nigeria Nigeria Nigeria Nigeria Nigeria Nigeria Nigeria	Advanced Technology Medical Ethan Films ADAMU ISMAILA ADMINISTRATIVE STAFF COLLEGE OF NIGERIA Capital Hotels Limited CHELSEA HOTEL LIMITED Colonnade Hotels & Resort Ltd	Medical equipment Editorial, design, graphic services Management and admin services Education and training services Travel, food and lodging Travel, food and lodging Travel, food and lodging	31,165.46 31,635.87 75,000.00 35,641.84 34,874.70 34,998.10 106,077.17
Namibia Netherlands Nigeria Nigeria Nigeria Nigeria Nigeria Nigeria Nigeria Nigeria Nigeria	Advanced Technology Medical Ethan Films ADAMU ISMAILA ADMINISTRATIVE STAFF COLLEGE OF NIGERIA Capital Hotels Limited CHELSEA HOTEL LIMITED Colonnade Hotels & Resort Ltd Ethel Ventures Limited	Medical equipment Editorial, design, graphic services Management and admin services Education and training services Travel, food and lodging Travel, food and lodging Travel, food and lodging Furniture	31,165.46 31,635.87 75,000.00 35,641.84 34,874.70 34,998.10 106,077.17 30,717.60
Namibia Netherlands Nigeria	Advanced Technology Medical Ethan Films ADAMU ISMAILA ADMINISTRATIVE STAFF COLLEGE OF NIGERIA Capital Hotels Limited CHELSEA HOTEL LIMITED Colonnade Hotels & Resort Ltd Ethel Ventures Limited Honeyfountain Consult Ltd	Medical equipment Editorial, design, graphic services Management and admin services Education and training services Travel, food and lodging Travel, food and lodging Furniture Management and admin services	31,165.46 31,635.87 75,000.00 35,641.43 34,874.70 34,998.10 106,077.17 30,717.60 39,586.22
Namibia Netherlands Nigeria	Advanced Technology Medical Ethan Films ADAMU ISMAILA ADMINISTRATIVE STAFF COLLEGE OF NIGERIA Capital Hotels Limited CHELSEA HOTEL LIMITED Colonnade Hotels & Resort Ltd Ethel Ventures Limited Honeyfountain Consult Ltd Livia Soft Technologies Limited	Medical equipment Editorial, design, graphic services Management and admin services Education and training services Travel, food and lodging Travel, food and lodging Furniture Management and admin services IT and communications equipment	31,165.46 31,635.87 75,000.00 35,641.84 34,874.70 34,998.10 106,077.17 30,717.60 39,586.22 30,047.58
Namibia Netherlands Nigeria	Advanced Technology Medical Ethan Films ADAMU ISMAILA ADMINISTRATIVE STAFF COLLEGE OF NIGERIA Capital Hotels Limited CHELSEA HOTEL LIMITED Colonnade Hotels & Resort Ltd Ethel Ventures Limited Honeyfountain Consult Ltd Livia Soft Technologies Limited Mofel's and Associates Limited	Medical equipment Editorial, design, graphic services Management and admin services Education and training services Travel, food and lodging Travel, food and lodging Travel, food and lodging Furniture Management and admin services IT and communications equipment Management and admin services	31,165.46 31,635.87 75,000.00 35,641.84 34,874.70 34,998.10 106,077.17 30,717.60 39,586.22 30,047.58 38,069.35
Namibia Netherlands Nigeria	Advanced Technology Medical Ethan Films ADAMU ISMAILA ADMINISTRATIVE STAFF COLLEGE OF NIGERIA Capital Hotels Limited CHELSEA HOTEL LIMITED Colonnade Hotels & Resort Ltd Ethel Ventures Limited Honeyfountain Consult Ltd Livia Soft Technologies Limited Mofel's and Associates Limited NATIONAL BUREAU OF STATISTICS OF NIGERIA	Medical equipment Editorial, design, graphic services Management and admin services Education and training services Travel, food and lodging Travel, food and lodging Travel, food and lodging Furniture Management and admin services IT and communications equipment Management and admin services Engineering and research services	31,165.46 31,635.87 75,000.00 35,641.84 34,874.70 34,998.10 106,077.17 30,717.60 39,586.22 30,047.58 38,069.35 672,199.48
Namibia Netherlands Nigeria	Advanced Technology Medical Ethan Films ADAMU ISMAILA ADMINISTRATIVE STAFF COLLEGE OF NIGERIA Capital Hotels Limited CHELSEA HOTEL LIMITED Colonnade Hotels & Resort Ltd Ethel Ventures Limited Honeyfountain Consult Ltd Livia Soft Technologies Limited Mofel's and Associates Limited NATIONAL BUREAU OF STATISTICS OF NIGERIA UNDP-NIGERIA	Medical equipment Editorial, design, graphic services Management and admin services Education and training services Travel, food and lodging Travel, food and lodging Travel, food and lodging Furniture Management and admin services IT and communications equipment Management and admin services Engineering and research services Building and maintenance services	31,165.46 31,635.87 75,000.00 35,641.84 34,874.70 34,998.10 106,077.17 30,717.60 39,586.22 30,047.5 38,069.35 672,199.48 69,696.56
Namibia Netherlands Nigeria	Advanced Technology Medical Ethan Films ADAMU ISMAILA ADMINISTRATIVE STAFF COLLEGE OF NIGERIA Capital Hotels Limited CHELSEA HOTEL LIMITED Colonnade Hotels & Resort Ltd Ethel Ventures Limited Honeyfountain Consult Ltd Livia Soft Technologies Limited Mofel's and Associates Limited NATIONAL BUREAU OF STATISTICS OF NIGERIA UNDP-NIGERIA	Medical equipment Editorial, design, graphic services Management and admin services Education and training services Travel, food and lodging Travel, food and lodging Travel, food and lodging Furniture Management and admin services IT and communications equipment Management and admin services Engineering and research services Building and maintenance services Engineering and research services	31,165.46 31,635.87 75,000.00 35,641.84 34,874.70 34,998.10 106,077.17 30,717.60 39,586.22 30,047.58 38,069.35 672,199.48 69,696.56 365,595.80
Namibia Netherlands Nigeria	Advanced Technology Medical Ethan Films ADAMU ISMAILA ADMINISTRATIVE STAFF COLLEGE OF NIGERIA Capital Hotels Limited CHELSEA HOTEL LIMITED Colonnade Hotels & Resort Ltd Ethel Ventures Limited Honeyfountain Consult Ltd Livia Soft Technologies Limited Mofel's and Associates Limited NATIONAL BUREAU OF STATISTICS OF NIGERIA UNDP-NIGERIA	Medical equipment Editorial, design, graphic services Management and admin services Education and training services Travel, food and lodging Travel, food and lodging Travel, food and lodging Furniture Management and admin services IT and communications equipment Management and admin services Engineering and research services Building and maintenance services	31,165.46 31,635.87 75,000.00 35,641.84 34,874.70 34,998.10 106,077.17 30,717.60 39,586.22 30,047.5 38,069.35 672,199.48 69,696.56



Location of supplier UNOV continued	Supplier name	Category description	PO value (USD)
Nigeria	UNDP-NIGERIA	Motor vehicles and parts	74,000.00
Nigeria	WEBCRUISER SYSTEMS LTD	Education and training services	31,500.00
Pakistan	Goldroof Pvt Ltd	Building and maintenance services	32,416.95
Pakistan	H M Abdullah & Sons (PVT) LTD	Building and maintenance services	31,605.36
Pakistan	IBL Unisys (Private) Limited	Engineering and research services	38,363.85
Panama	Compañía Hotelera de Albrook Mall,	Management and admin services	65,459.35
Panama	DATA SERVE, S.A.	IT and communications equipment	39,370.00
Panama	Distribuidora Isol (DAISOL S.A.)	Furniture	30,969.30
Panama	EVOLUSOFT INTERNATIONAL CORPORATION	Engineering and research services	92,688.17
Panama	FURSYS S.A.	Furniture	1,166,827.45
Panama	GRUPO SOLUCIONES IT, S.A.	Printing, photo and AV equipment	39,232.65
Panama	Hoteles del caribe s.a.	Travel, food and lodging	96,812.63
Panama	MULTITEK PACIFICO, S. A.	IT and communications equipment	59,000.00
Panama	TECNASA	IT and communications equipment	32,755.99
Panama	TECNASA	Power generation machinery	69,933.04
Panama	UNDP-PANAMA	Building and maintenance services	155,155.06
Panama	UNDP-PANAMA	Engineering and research services	375,600.00
Panama	UNDP-PANAMA	Furniture	255,415.34
Panama	UNDP-PANAMA	Management and admin services	40,000.00
Panama	UNDP-PANAMA	Security and safety equipment	58,995.07
Panama	UNIMER, S.A.	Engineering and research services	71,450.00
Panama	UNIVERSIDAD LATINA DE PANAMA	Education and training services	81,000.00
Peru	UNDP-PERU	Healthcare services	150,000.00
Philippines	UNDP-PHILIPPINES	Management and admin services	32,557.16
Philippines	UNDP-PHILIPPINES	Travel, food and lodging	40,600.00
Russian Federation	Interdialect+ LLC	Editorial, design, graphic services	163,287.17
Sao Tome and Principe	Pestana Sao Tome	Travel, food and lodging	30,000.00
Senegal	Chain Hotel Company	Travel, food and lodging	71,548.17
Senegal	SEN SERVICES INFORMATIQUE SUARL	IT and communications equipment	30,490.13
Senegal	UNDP-SENEGAL	Building and maintenance services	39,500.00
Seychelles	AVANI Seychelles Barbarons Resort &	Travel, food and lodging	35,530.84
Seychelles	REGIONAL ANTI-PIRACY PROSECUTION	Travel, food and lodging	38,000.00
Seychelles South Africa	Savoy Development Limited	Travel, food and lodging Management and admin services	30,677.10 39,787.80
South Africa	Eris Property Group (Pty) Ltd Sheraton Pretoria Hotel PTY, LTD	Travel, food and lodging	31,345.35
South Africa	Southern Sun The Cullinan	Travel, food and lodging	34,929.10
South Africa	University of Cape Town	Management and admin services	86,094.00
Sri Lanka	TAL LANKA HOTELS PLC	Management and admin services	49,796.00
Swaziland	INTERNATIONAL AIDS SOCIETY - HQ	Travel, food and lodging	68,250.00
Switzerland	LIPOMED AG	Laboratory and testing equipment	101,615.90
Tajikistan	UNDP-TAJIKISTAN	Building and maintenance services	450,000.00
Tunisia	UNDP-TUNISIA	Management and admin services	40,000.00
Tunisia	UNDP-TUNISIA	Travel, food and lodging	74,347.77
United Arab Emirates	EBASCO Trading	Security and safety equipment	61,627.33
United Arab Emirates	Searle Middle East (FZE) Pvt. Ltd.	Education and training services	30,294.00
United Arab Emirates	UNDP-UNITED ARAB EMIRATES	Management and admin services	118,135.43
United Kingdom of Great Britain and Nor	thern In Communication Specialists Ltd.	IT and communications equipment	33,001.00
United Kingdom of Great Britain and Nor	thern In LGC Limited	Laboratory and testing equipment	36,570.28
United Kingdom of Great Britain and Nor	thern In Motorola Solutions UK Limited	Building and maintenance services	33,500.00
United Kingdom of Great Britain and Nor	thern In Rapiscan Systems Limited	Security and safety equipment	109,912.00
United Kingdom of Great Britain and Nor	thern In SMITHS DETECTION-WATFORD LIMITED	Security and safety equipment	299,517.96
United States of America	Check PointSoftwareTechnologiesInc.	IT and communications equipment	213,743.19
United States of America	Cisco Systems, Inc	IT and communications equipment	805,245.50
United States of America	Dell World Trade Lp.	IT and communications equipment	1,729,227.28
United States of America	EMC Corporation	IT and communications equipment	550,000.11
United States of America	Global Fleet Sales, LLC.	Motor vehicles and parts	39,003.93
United States of America	Lenovo, Inc.	IT and communications equipment	333,926.10
United States of America	Strategic Intelligence Group, L.L.C	Education and training services	31,790.00
United States of America	UNDP-UKRAINE	Politics and civic affairs services	50,000.00
United States of America	UNDP-UZBEKISTAN	Building and maintenance services	90,000.00
United States of America	UNDP-UZBEKISTAN	Motor vehicles and parts	40,000.00
United States of America	University Corporation for Atmosphe	Travel, food and lodging	44,964.09
United States of America	UNIVERSITY OF WASHINGTON	Healthcare services	59,999.89
Uzbekistan	AVTOTEXXIZMAT JSC	Motor vehicles and parts	33,904.41
Uzbekistan	Mercury Service Events and Travel M	Travel, food and lodging	30,620.13
Viet Nam	UNDP-VIET NAM	Management and admin services	32,200.00
UNPD Africanistan	ADDIII DACID (IZINDUZ)	Management	00.000.00
Afghanistan	ABDUL BASIR (KUNDUZ)	Management and admin services	30,000.00
Afghanistan	ABDUL KABIR	Management and admin services	110,594.48
Afghanistan	Abdul Walid	Management and admin services	42,000.00
Afghanistan	Abdul Walid	Management and admin services	36,000.00
Afghanistan	ABDUL WASI	Management and admin services	63,000.00
Afghanistan	AFAQ CONSTRUCTION CO.LTD	Building and maintenance services	187,402.00
Afghanistan	Afghan Numu Agriculture and Root Co	Building and maintenance services	170,898.44
Afghanistan	Afghan Numu Agriculture and Pest Co	Building and maintenance services	69,160.00
Afghanistan	Afghan Wireless Communication Compa	Engineering and research services	78,047.40
Afghanistan	Afghan Wireless Communication Compa	Public sector related services	36,289.18
Afghanistan	AHMAD SULAIMAN	Management and admin services	93,600.00
Afghanistan	AMANULLAH Arrow Patraloum	Management and admin services	52,615.70
Afghanistan	Arrow Petroleum	Fuels and lubricants etc.	339,212.00
Afghanistan	ASHOR MOHAMMAD	Management and admin services	31,200.00
Afghanistan	BROTHERS STORES	Public sector related services	42,960.00
Afghanistan	Chahardihi Industrial Printing Pres	Industrial manufacturing services	30,000.00
Afghanistan	Chahardihi Industrial Printing Pres	Paper materials and products	45,059.22



Location of supplier UNPD continued	Supplier name	Category description	PO value (USD)
Afghanistan	Dawi Oil Ltd	Fuels and lubricants etc.	1,600,000.00
Afghanistan	East Power Electricity Engineering	Building and maintenance services	294,256.40
Afghanistan	East Power Electricity Engineering	Industrial cleaning services	35,000.00
Afghanistan	ENAYATULLAH	Management and admin services	370,800.00
Afghanistan	Galaxy Light LogisticServicesCompan	Transportation, storage, mail services	40,000.00
Afghanistan	GHULAM FAROOQ	Management and admin services	69,300.00
Afghanistan	GHULAM HASSAN	Management and admin services	472,500.00
Afghanistan	Jalal Kot Shield Logistic Services	Cleaning equipment	30,938.00
Afghanistan	KABIR AND ZAK LOGISTICS & SERVICES	Industrial cleaning services	31,696.00
Afghanistan	KHURASAN GHAZNA ROAD BUILDING &CONS	Building and maintenance services	144,547.00
Afghanistan	Khurasan Ghazna United Logistic Ser	Distribution equipment	30,472.30
Afghanistan	Khurasan Ghazna United Logistic Ser	Land, building and structures	51,396.00
Afghanistan	KTC International	Industrial cleaning services	166,031.00
Afghanistan	MANSOOR S/O MOHD YOUNUS LNDLRD	Management and admin services	60,000.00
Afghanistan	MIRAJUDDIN	Management and admin services	1,115,100.00
Afghanistan	MOHAMMAD NASIR	Management and admin services	65,723.82
Afghanistan	MOHAMMAD SHARIF	Management and admin services	70,200.00
Afghanistan	MR.FAIZULLAH S/O HAJI MOMIN	Management and admin services	67,320.00
Afghanistan	MUMINA D/O HAJI SALAHUDDIN	Management and admin services	70,166.25
Afghanistan	NATIONAL FUEL CORPORATION LTD	Fuels and lubricants etc.	6,115,000.00
Afghanistan	North Torch Construction Company	Building and maintenance services	185,624.80
Afghanistan	PEAK CONSTRUCTION	Building and maintenance services	164,960.00
Afghanistan	Pioneer Green Global Group	Building and maintenance services	1,494,185.40
Afghanistan	Pioneer Green Global Group	Industrial cleaning services	199,925.90
Afghanistan	Pioneer Green Global Group	Manufacturing components	72,391.50
Afghanistan	POMIR WORKSHOP	Transportation, storage, mail services	30,000.00
Afghanistan	realtech construction solution	Building and maintenance services	177,500.00
Afghanistan	SAHIL INTERNATIONAL TRANSPORTATIONC	Transportation, storage, mail services	210,000.00
Afghanistan	Sayara Levant Seven Research Consul	Engineering and research services	67,814.00
Afghanistan	SAYED ABDUL BASHIR JALILI	Management and admin services	420,000.00
Afghanistan	SHEKIB NAWED CONSTRUCTION COMPANY (Building and maintenance services	78,047.20
Afghanistan	Shoa Panjshir LTD	Electrical systems components	36,010.13
Afghanistan	SUNLIGHT ELECTRICITY SERVICES COMPA	Building and maintenance services	247,086.77
Afghanistan	TELECOM DEVELOPMENT CO. AFGHANISTAN	Engineering and research services	35,400.00
Afghanistan	TELECOM DEVELOPMENT CO. AFGHANISTAN	Public sector related services	107,743.64
Afghanistan	UNDP-AFGHANISTAN	Management and admin services	324,000.00
Afghanistan	WAHEDULLAH	Management and admin services	48,000.00
Afghanistan	WFP-UNHAS AFGHANISTAN	Transportation, storage, mail services	30,000.00
Afghanistan	ZENGER LOGISTICS SERVICES CO	Industrial cleaning services	331,480.55
Afghanistan	Zhakfar Logistics Services	Building and maintenance services	227,502.00
Afghanistan	Zhakfar Logistics Services	Industrial cleaning services	71,769.00
Algeria	CLEAN WORLD	Industrial cleaning services	39,794.91
Algeria	NAFTAL SPA	Fuels and lubricants etc.	40,000.00
Argentina	TGV-ExcelenciaenSolucionesInformáti	Engineering and research services	324,848.00
Australia	Codan Limited (1)	Building and maintenance services	224,075.02
Australia	Codan Limited (1)	IT and communications equipment	8,803,577.63
Australia	Codan Limited (1)	Transportation, storage, mail services	118,487.15
Austria	IAEA-HQ	Travel, food and lodging	41,800.00
Austria	Kreps Handelsgesellschaft Nachfolge	Apparel, luggage and personal care	31,366.97
Austria	Kreps Handelsgesellschaft Nachfolge	Cleaning equipment	1,180,127.30
Austria	Kreps Handelsgesellschaft Nachfolge	Domestic appliances and electronics	34,092.53
Austria	Kreps Handelsgesellschaft Nachfolge	Electrical systems components	100,110.13
Austria	Kreps Handelsgesellschaft Nachfolge	Electronic components	34,159.66
Austria	Kreps Handelsgesellschaft Nachfolge	IT and communications equipment	288,786.00
Austria	Kreps Handelsgesellschaft Nachfolge	Laboratory and testing equipment	40,282.32
Austria	Kreps Handelsgesellschaft Nachfolge	Motor vehicles and parts	582,407.30
Austria	Kreps Handelsgesellschaft Nachfolge	Paper materials and products	203,542.02
Austria	Kreps Handelsgesellschaft Nachfolge	Security and safety equipment	67,983.04
Austria	Kreps Handelsgesellschaft Nachfolge	Sports and recreational equipment	71,459.52
Austria	Rosenbauer International AG	Security and safety equipment	69,590.01
Bahrain	BMMI BSC	Building and maintenance services	451,900.00
Belgium	MR. MULENDA-MBO MILAMBA	Management and admin services	31,200.00
Belgium	Newtec CY N.V.	IT and communications equipment	227,425.29
Belgium	Reibel SA	Transportation, storage, mail services	564,000.00
Belgium	S.W.I.F.T.	Engineering and research services	65,000.00
Belgium	TRANSTEC S.A.	Politics and civic affairs services	471,650.00
Belgium	UNDP-BRUSSELS LIAISON OFFICE	Industrial manufacturing services	35,100.00
Belgium	UNDP-BRUSSELS LIAISON OFFICE	Management and admin services	30,498.63
Belize	ETON INTERNATIONAL LIMITED	Domestic appliances and electronics	43,095.00
Belize	ETON INTERNATIONAL LIMITED	Electrical systems components	48,247.95
Belize	ETON INTERNATIONAL LIMITED	IT and communications equipment	239,274.20
Belize	ETON INTERNATIONAL LIMITED	Manufacturing components	57,913.25
Belize	ETON INTERNATIONAL LIMITED	Material handling machinery	44,091.00
Belize	ETON INTERNATIONAL LIMITED	Medical equipment	79,699.45
Belize	ETON INTERNATIONAL LIMITED	Office equipment	165,902.77
Belize	ETON INTERNATIONAL LIMITED	Paper materials and products	120,600.00
Belize	ETON INTERNATIONAL LIMITED	Power generation machinery	135,711.91
Belize	ETON INTERNATIONAL LIMITED	Security and safety equipment	361,661.88
Belize	ETON INTERNATIONAL LIMITED	Transportation, storage, mail services	49,359.42
Botswana	Archgate Solutions Pty Ltd	Domestic appliances and electronics	146,750.00
Botswana	MRI Botswana PTY/LTD	Education and training services	34,182.86
British Virgin Islands	Camp Operating Group Limited	Management and admin services	2,002,175.00
British Virgin Islands	CTG Global Limited	Management and admin services	5,788,182.91
British Virgin Islands	MDS Arabia Ltd	Material handling machinery	477,405.00
· ·		J J	.,



Location of supplier UNPD continued	Supplier name	Category description	PO value (USD)
Bulgaria	Heli Air Services JSC	Transportation, storage, mail services	10,248,096.96
Burundi	AUTOTECH		
Burundi	ECONET LEO S.A	Transportation, storage, mail services Public sector related services	40,008.53 30,690.83
		Fuels and lubricants etc.	
Burundi Burundi	Engen Petroleum Burundi S A		139,420.49
	KING'S CONFERENCE CENTRE, SURL	Travel, food and lodging	92,224.00
Burundi	MAURIDI AMISSI SIMBA	Management and admin services	162,000.00
Burundi	Nonara Hotels S.A	Management and admin services	120,000.00
Cameroon	S.C.I IMMO 2000	Management and admin services	40,040.93
Canada	AERONAV INC.	Domestic appliances and electronics	100,037.37
Canada	IATA (CANADA)	Education and training services	86,840.00
Canada	IATA Training and Development Insti	Education and training services	47,800.00
Canada	ICAO	Transportation, storage, mail services	39,027.79
Canada	Inscape Corporation	Furniture	1,143,639.85
Canada	Inscape Corporation	Transportation, storage, mail services	90,344.00
Canada	Ivanhoé Cambridge inc.	Management and admin services	771,481.38
Canada	Les Investissements Nolinor Inc.	Transportation, storage, mail services	139,500.00
Canada	Lowe-Martin Company Inc.	Industrial manufacturing services	72,000.00
Canada	Manitex Liftking ULC	Motor vehicles and parts	756,344.17
Canada	MDA Geospatial Services Inc.	Editorial, design, graphic services	64,197.10
Canada	MDA Geospatial Services Inc.	Published products	276,958.09
Canada	Medgate Inc	Engineering and research services	180,383.21
Canada	Medgate Inc	IT and communications equipment	254,500.00
Canada	Nanometrics Inc.	IT and communications equipment	54,606.75
Canada	Ross Video Limited	IT and communications equipment	105,188.00
Canada	Superior Consulting Ltd.	Security and safety equipment	71,781.90
Canada	Superior Consulting Ltd.	Sports and recreational equipment	30,712.30
Canada	TRANS CAPITAL AIR LTD./LTEE.	Transportation, storage, mail services	10,591,431.00
Canada	Tristar Global Logistics Inc	Engineering and research services	882,390.00
Canada	Tristar Global Logistics Inc	Material handling machinery	4,524,617.95
Canada	Voyageur Airways Limited	Transportation, storage, mail services	23,448,139.31
Central African Republic	AC2I (AGENCE CENTRAFRICAINE	Management and admin services	44,349.06
Central African Republic	ASCOMA CENTRAFRIQUE	Financial and insurance services	474,580.67
Central African Republic	AVIATION HANDLING SERVICES (AHS)	Transportation, storage, mail services	464,953.83
Central African Republic	BADICA	Management and admin services	40,612.44
Central African Republic	BOLLORE TRANSPORT&LOGISTICS CENTRAF	Transportation, storage, mail services	236,022.39
Central African Republic	CART SARL	Building and maintenance services	66,652.70
Central African Republic	catadiam	Management and admin services	162,806.43
Central African Republic	CENTRAL AFRICAN TURKISH INTL COLLEGES	Management and admin services	78,432.77
Central African Republic	COMMERCIAL BANK CENTRAFRIQUE	Management and admin services	184,369.49
·			
Central African Republic	DAMECA INDUSTRIE	Manufacturing components	61,578.85
Central African Republic	DHL INTERNATIONAL CENTRAFRIQUE	Transportation, storage, mail services	33,718.68
Central African Republic	ENTREPRISE GB1 INTERNATIONAL	Mineral and textile materials	78,619.79
Central African Republic	ETS ROSAMI (EXPLOITATION ET	Tools and general machinery	66,580.00
Central African Republic	ETS VICTOIRE ETERNEL	Distribution equipment	37,554.18
Central African Republic	Exceeding Grace	Electrical systems components	208,855.12
Central African Republic	FEYROUZ AWAD	Management and admin services	80,924.84
Central African Republic	FOX SECURITE PRIVE	Public order and security services	483,909.68
Central African Republic	GHASSAN FARHAT	Management and admin services	101,156.05
Central African Republic	GROUPE Jean-Marie GUENGOUA	Management and admin services	167,152.45
Central African Republic	GUEGBELET JEAN DE DIEU	Management and admin services	248,452.56
Central African Republic	Huissen Mahamad	Management and admin services	33,843.70
Central African Republic	Le PAYS	Transportation, storage, mail services	34,988.40
Central African Republic	LIBYA EMBASSY	Management and admin services	68,606.29
Central African Republic	MAHYUM FOFUNG STEPHEN	Management and admin services	50,765.54
Central African Republic	Nouvelles Messageries Centrafricain	Paper materials and products	36,083.28
	Ţ.		
Central African Republic	Office National du Matériel	Mineral and textile materials	51,849.47
Central African Republic	Papeterie le Dauphin Royal	Paper materials and products	105,526.93
Central African Republic	Patassé NGakoutou Sylvain	Management and admin services	30,648.68
Central African Republic	S.B-A s.a	Structures, construction components	38,436.95
Central African Republic	SINAFRIKIA SARL	Management and admin services	110,518.16
Central African Republic	SOCACIG	Management and admin services	38,439.30
China	Aerofolks Industrial Co., Ltd.	Apparel, luggage and personal care	153,600.00
China	CHINA ARMS CONTROL AND DISARMAMENT	Services industry equipment	80,075.00
China	China Translation Corporation	Editorial, design, graphic services	575,000.00
China	Co-Working Developing Co., Ltd.	Power generation machinery	207,654.00
China	Co-Working Developing Co., Ltd.	Transportation, storage, mail services	56,425.00
China	HANGZHOU PARADISE IMPORT & EXPORT C	IT and communications equipment	89,126.98
China	Ningbo Jin Mao I/E Co., Ltd.	Tools and general machinery	50,702.00
China	PeakInternationalTrade(Tianjin)Co.,	Cleaning equipment	13,132,395.60
China	PeakInternationalTrade(Tianjin)Co.,	Distribution equipment	3,353,170.72
China			
	PeakInternationalTrade(Tianjin)Co.,	Electrical systems components Manufacturing components	915,162.86 812 159 61
China	PeakInternationalTrade(Tianjin)Co.,	Manufacturing components	812,159.61
China	PeakInternationalTrade(Tianjin)Co.,	Material handling machinery	1,298,986.32
China	PeakInternationalTrade(Tianjin)Co.,	Motor vehicles and parts	1,722,931.62
China	PeakInternationalTrade(Tianjin)Co.,	Office equipment	34,390.20
China	PeakInternationalTrade(Tianjin)Co.,	Power generation machinery	14,664,937.33
China	PeakInternationalTrade(Tianjin)Co.,	Structures, construction components	1,375,750.00
China	PeakInternationalTrade(Tianjin)Co.,	Transportation, storage, mail services	38,820.00
China	QINGDAO HAIKE REFRIGERATION CO., LT	Electrical systems components	39,403.20
China	QINGDAO HAIKE REFRIGERATION CO., LT	Material handling machinery	105,812.00
China	SHANGHAIKOYO-ANPIMPORT&EXPORTCO.,LT	Cleaning equipment	31,216.00
China	SHANGHAIKOYO-ANPIMPORT&EXPORTCO.,LT	Manufacturing components	34,783.50
China	SHANGHAIKOYO-ANPIMPORT&EXPORTCO.,LT	Office equipment	132,838.30
China	Top Sources Trading Ltd.	Farming, fishing equipment	61,591.00
Ţiss	2041.000	g oquipmont	31,331.00



Location of supplier UNPD continued	Supplier name	Category description	PO value (USD)
China	Top Sources Trading Ltd.	Land, building and structures	3,793,529.04
China		Office equipment	
China	Top Sources Trading Ltd.		48,847.40
	Top Sources Trading Ltd.	Paper materials and products	114,196.80
China	Top Sources Trading Ltd.	Security and safety equipment	10,814,494.48
China	Top Sources Trading Ltd.	Structures, construction components	2,843,177.55
China	Visonmed International Co.,Ltd	Sports and recreational equipment	41,050.00
China	Zibo Dongbang Green Tech Co., Ltd	Electrical systems components	78,870.00
China	Zibo Dongbang Green Tech Co., Ltd	Tools and general machinery	33,455.00
China	Zibo Dongbang Green Tech Co., Ltd	Transportation, storage, mail services	136,989.00
Colombia	SOTO SINISTERRA SAS	Management and admin services	82,935.84
Colombia	TELECOMUNICACIONES WARRIOR LTDA	IT and communications equipment	123,425.13
Colombia	UNDP-COLOMBIA	Financial and insurance services	53,851.92
Côte d'Ivoire	AB Consulting CI SARL	Education and training services	31,325.36
Côte d'Ivoire	BAH BLESSON & COMPANY	Education and training services	30,328.55
Côte d'Ivoire	BOLLORE TRANSPORT ET LOGISTICS CI	Transportation, storage, mail services	4,027,056.27
Côte d'Ivoire	CANAL + COTE D'IVOIRE	Public sector related services	30,456.60
Côte d'Ivoire	CENTRE IVOIRIEN DE RECHERCHE ECONOMIQUES	Management and admin services	73,072.11
		-	
Côte d'Ivoire	CIMELEC Ivoire	Distribution equipment	141,343.94
Côte d'Ivoire	CMC	Mineral and textile materials	90,225.41
Côte d'Ivoire	COTE D'IVOIRE TELECOM	Engineering and research services	39,728.81
Côte d'Ivoire	CREPMO SARL	Transportation, storage, mail services	113,542.92
Côte d'Ivoire	EDIPRESSE	Editorial, design, graphic services	37,224.73
Côte d'Ivoire	ENTREPRISE MIDA SARL	Building and maintenance services	152,080.59
Côte d'Ivoire	ENTREPRISE MIDA SARL	Sports and recreational equipment	34,978.28
Côte d'Ivoire	fortex sarl	Material handling machinery	39,864.22
Côte d'Ivoire	Groupe service batiment entretien	Industrial cleaning services	207,770.80
Côte d'Ivoire	IPS-CNPS	Management and admin services	57,451.61
Côte d'Ivoire	Ivoire Broderie SARL	-	49,240.79
	IVOIRE NETTOYAGE SERVICES	Sports and recreational equipment	
Côte d'Ivoire		Industrial cleaning services	362,542.56
Côte d'Ivoire	LA LAVANDIERE	Building and maintenance services	30,137.87
Côte d'Ivoire	LA LAVANDIERE	Industrial cleaning services	349,415.04
Côte d'Ivoire	LOSS CONTROL	Public order and security services	169,343.83
Côte d'Ivoire	MANUTENTION AFRICAINE COTE D'IVOIRE	Building and maintenance services	59,471.92
Côte d'Ivoire	MME BENIAKROU EUGÉNIE CHANTAL	Management and admin services	63,090.81
Côte d'Ivoire	MTN (Côte d'Ivoire)	Engineering and research services	95,840.21
Côte d'Ivoire	MTN (Côte d'Ivoire)	Public sector related services	139,223.83
Côte d'Ivoire	NOUVEAU GARAGE PAGANI	Transportation, storage, mail services	32,284.76
			·
Côte d'Ivoire	PANESS CI SARL	Education and training services	41,479.58
Côte d'Ivoire	PHARMACIE ROND POINT DU CHU	Pharmaceuticals, contraceptives, vaccines	35,412.64
Côte d'Ivoire	PRESTIGE INTERNATIONAL	Live plant and animal material	134,350.08
Côte d'Ivoire	RMO CI	Transportation, storage, mail services	375,206.03
Côte d'Ivoire	SAHAM ASSURANCE COTE D'IVOIRE	Financial and insurance services	107,876.27
Côte d'Ivoire	SAKHIRO ENTREPRISES	Cleaning equipment	207,956.93
Côte d'Ivoire	SCI de la riviera	Management and admin services	63,222.53
Côte d'Ivoire	SCP NOBLY	Management and admin services	30,459.33
Côte d'Ivoire	SECTRONIC (Côte d'Ivoire)	Public order and security services	164,310.98
Côte d'Ivoire	SHILO ENERGY TELECOM SERVICES	Building and maintenance services	52,500.66
Côte d'Ivoire	SOCIDA	Transportation, storage, mail services	33,636.34
Côte d'Ivoire	Société Internationale d'Appui au D	Management and admin services	72,589.26
Côte d'Ivoire	SOCIETE IVOIRIENNE D'ASSISTANCE ET	Motor vehicles and parts	282,516.56
Côte d'Ivoire	SOCIETE IVOIRIENNE D'ASSISTANCE ET	Transportation, storage, mail services	123,741.55
Côte d'Ivoire	SOCIETE IVOIRIENNE DE SECURITE PUIS	Public order and security services	2,498,989.53
Côte d'Ivoire	SOGAFER	Public order and security services	141,519.73
Côte d'Ivoire	SONOMEDIA SARL	Paper materials and products	77,960.00
Côte d'Ivoire	SYRAHOLDING S.U.R.L	Mineral and textile materials	69,768.49
Côte d'Ivoire	TOTAL COTE D'IVOIRE	Fuels and lubricants etc.	6,936,446.81
Côte d'Ivoire	UTB (UNION DES TRANSPORTS DE BOUAKE	Transportation, storage, mail services	33,718.68
Côte d'Ivoire	VEILLE INDUSTRIELLE TECHNOLOGIQUE S	Office equipment	99,906.26
	VIGASSISTANCE		
Côte d'Ivoire		Public order and security services	225,938.71
Côte d'Ivoire	VIPNET SA	Engineering and research services	59,557.04
Cyprus	A. ERACLEOUS ELECTRICALINSTALLATION	Building and maintenance services	105,806.09
Cyprus	A. TSOULOFTAS AND SONS LTD	Industrial cleaning services	175,354.92
Cyprus	A.P.K. Garages Ltd	Transportation, storage, mail services	190,625.03
Cyprus	Akcaba Communications	Engineering and research services	40,000.00
Cyprus	Astra & Petsas Rent a Car J.V	Transportation, storage, mail services	1,540,851.72
Cyprus	B & A THE BEST M.C.C. LIMITED	Industrial cleaning services	289,784.51
Cyprus	BP Eastern Mediterranean Itd	Fuels and lubricants etc.	125,000.00
Cyprus	C.Z. EasyServe Ltd	Building and maintenance services	172,999.99
**	· · · · · · · · · · · · · · · · · · ·	-	
Cyprus	CYBARCO LIMITED	Building and maintenance services	34,933.12
Cyprus	CYTA	Engineering and research services	63,711.43
Cyprus	CYTA	Public sector related services	66,592.67
Cyprus	EXPERT PANEL CONGRESS & EVENTS SERV	Editorial, design, graphic services	40,450.74
Cyprus	Infotrend Innovations Co Ltd	Material handling machinery	73,947.00
Cyprus	LAGROME TRADING LTD	Transportation, storage, mail services	33,185.84
Cyprus	MASSAR LIMITED	Management and admin services	280,000.00
Cyprus	MEHMET CAKIRLI	Industrial cleaning services	45,162.84
Cyprus	NECATI BASMAN VE OGULLARI LIMITED	Fuels and lubricants etc.	97,859.63
	NECIP TOZUN TICARET LIMITED	Personal and domestic services	78,632.73
Cyprus			
Cyprus	NECIP TOZUN TICARET LIMITED	Travel, food and lodging	380,121.31
Cyprus	Petrolina (Holdings) Public Ltd	Fuels and lubricants etc.	1,205,000.00
Cyprus	Relia Trading Ltd	Sports and recreational equipment	31,884.04
Cyprus	SEMESCO COMPANY LIMITED	Building and maintenance services	52,154.19
Cyprus	SMC JOINT VENTURE	Building and maintenance services	110,075.98
Cyprus	STOP FIRE G. TTOFATZIAES LTD	Building and maintenance services	77,664.40
		Ŭ	,



Location of supplier UNPD continued	Supplier name	Category description	PO value (USD)
Cyprus	STYLSON ENGINEERING CO. LTD	Land, building and structures	33,979.59
Cyprus	VICTOIRE INSURANCE AGENCIES LIMITED	Financial and insurance services	38,251.37
Czechia	ComAp a.s.	Electronic components	38,635.87
Czechia	SVOS spol. s r.o.	Motor vehicles and parts	3,314,929.47
Democratic Republic of the Congo	ACTION ET SOUTIEN AU DEVEL	Industrial cleaning services	160,992.00
Democratic Republic of the Congo	ACTION ET SOUTIEN AU DEVEL	Structures, construction components	34,900.00
Democratic Republic of the Congo	ADI ACTIONS POUR LE DEVELOPPEMENT	Management and admin services	54,000.00
Democratic Republic of the Congo	AGENCE MARITIME INTERNATIONALE DU	Management and admin services	72,000.00
Democratic Republic of the Congo	Architecture et Genie Civil ASBL "ASSOCIATION DES PERES	Building and maintenance services	107,910.00
Democratic Republic of the Congo Democratic Republic of the Congo	BANQUE COMMERCIALE DU CONGO	Management and admin services Management and admin services	54,000.00 30,000.00
Democratic Republic of the Congo	BERTRAND BISENGIMANA MUYANGO	Management and admin services	133,660.80
Democratic Republic of the Congo	BISHWEKA NYAMWIRAHIRA VANNY	Management and admin services	48,000.00
Democratic Republic of the Congo	Bollore Africa Logistics RDC	Transportation, storage, mail services	5,450,000.00
Democratic Republic of the Congo	BRALLOY INC	Management and admin services	752,400.00
Democratic Republic of the Congo	BUHENDWA BAGALWA	Mineral and textile materials	63,000.00
Democratic Republic of the Congo	CELTEL CONGO SARL	Engineering and research services	1,737,000.00
Democratic Republic of the Congo	CHARLES NYUNDA MULINGANYA, BUK	Management and admin services	129,000.00
Democratic Republic of the Congo	CIKWANANZI PIA	Management and admin services	40,800.00
Democratic Republic of the Congo	COMITE DE PROTECTION DES PARCELLES	Management and admin services	96,000.00
Democratic Republic of the Congo	COMMUNAUTE HELLENIQUE DE BUNIA	Management and admin services	48,000.00
Democratic Republic of the Congo	CONGO HANDLING SERVICES	Management and admin services	100,194.41
Democratic Republic of the Congo	DELTA PROTECTION SPRL	Public order and security services	2,952,870.00
Democratic Republic of the Congo	DENIS BISHOGO	Management and admin services	96,000.00
Democratic Republic of the Congo	DHL GLOBAL FORWARDING RD CONGO	Transportation, storage, mail services	60,000.00
Democratic Republic of the Congo	DHL INTERNATIONAL CONGO	Transportation, storage, mail services	60,000.00
Democratic Republic of the Congo	DOMAINE DE KATALE	Management and admin services	84,000.00
Democratic Republic of the Congo	E.G.EC SPRL	Building and maintenance services	587,250.00
Democratic Republic of the Congo	EDOUARD KITAMBALA AZWATA	Management and admin services	96,000.00
Democratic Republic of the Congo Democratic Republic of the Congo	ELLICO EMMANUEL TUMUSIIME, UGANDA	Public sector related services Management and admin services	32,820.00 44,000.00
Democratic Republic of the Congo	Entreprise de Genie Civil et de Con	Mineral and textile materials	35,750.00
Democratic Republic of the Congo	ESSELEN JOSE	Management and admin services	138,258.84
Democratic Republic of the Congo	Etablissement FULL BUSINESS COMPANY	Mineral and textile materials	39,999.75
Democratic Republic of the Congo	Etablissement FULL BUSINESS COMPANY	Structures, construction components	131,985.00
Democratic Republic of the Congo	Etablissement KIVUMOTOR	Motor vehicles and parts	34,156.16
Democratic Republic of the Congo	ETS DUNIA BUSINESS SERVICES D.B.S	Mineral and textile materials	233,150.00
Democratic Republic of the Congo	ETS DUNIA BUSINESS SERVICES D.B.S	Tools and general machinery	43,052.00
Democratic Republic of the Congo	ETS LIMIF TRADING	Mineral and textile materials	99,200.00
Democratic Republic of the Congo	Ets MAISON LAVICTOIRE LTD.	Mineral and textile materials	130,672.00
Democratic Republic of the Congo	ETS MALAIKA	Chemicals	873,163.90
Democratic Republic of the Congo	Fabrique Nationale de Meubles et	Management and admin services	117,420.00
Democratic Republic of the Congo	FLEUVE CONGO HOTEL SARL	Management and admin services	44,716.26
Democratic Republic of the Congo	GROUPE BATIMEUBLE S.P.R.L	Mineral and textile materials	103,881.75
Democratic Republic of the Congo	GROUPE JAMBO SAFARI SARL	Management and admin services	198,000.00
Democratic Republic of the Congo	HOPITAL DU CINQUANTENAIRE	Healthcare services	471,549.00
Democratic Republic of the Congo	HOTEL LES CHALETS	Transportation, storage, mail services	40,300.00
Democratic Republic of the Congo	HOTEL LUBUMBASHI	Transportation, storage, mail services	32,736.00
Democratic Republic of the Congo Democratic Republic of the Congo	IMMOBILUX CONGO spri INSTITUT SUPERIEUR PEDAGOGIQUE DE	Management and admin services Management and admin services	137,259.00 84,000.00
Democratic Republic of the Congo	JUSTIN MUSANGANYA KALAMO (MR)	Management and admin services	42,000.00
Democratic Republic of the Congo	KIVU-STARS	Tools and general machinery	87,950.00
Democratic Republic of the Congo	KK SECURITY CONGO SPRL	Public order and security services	3,161,633.91
Democratic Republic of the Congo	KYEMBWA NTABO CATHERINE	Management and admin services	48,000.00
Democratic Republic of the Congo	L ASSOCIATION DES PERES CITERCIENS	Management and admin services	60,000.00
Democratic Republic of the Congo	LE DIOCESE DE GOMA	Management and admin services	120,000.00
Democratic Republic of the Congo	MAISON ELVA	Material handling machinery	31,637.50
Democratic Republic of the Congo	MAISON GRADIE	Transportation, storage, mail services	282,241.85
Democratic Republic of the Congo	MAISON HEISEL	Chemicals	128,700.00
Democratic Republic of the Congo	MAISON HEISEL	Mineral and textile materials	73,050.00
Democratic Republic of the Congo	MAISON M.K.H	Mineral and textile materials	38,100.00
Democratic Republic of the Congo	MAISON M.K.H	Structures, construction components	39,960.00
Democratic Republic of the Congo	MAMBOLEO MUGHUBA	Management and admin services	66,000.00
Democratic Republic of the Congo	MELLE AMZA MAURIDI AMISI	Management and admin services	42,000.00
Democratic Republic of the Congo	MICHEL COHEN	Management and admin services	519,120.00
Democratic Republic of the Congo	MINANI MIGABO	Management and admin services	36,000.00
Democratic Republic of the Congo	MINGLIMMOBILIER	Mineral and textile materials	37,880.50
Democratic Republic of the Congo	MINGI IMMOBILIER	Structures, construction components	39,996.60
Democratic Republic of the Congo Democratic Republic of the Congo	MINOTERIE DE MATADI SARL MME LUBALA NAMAVU JEANNETTE	Management and admin services Management and admin services	60,000.00 66,000.00
Democratic Republic of the Congo	MR VICTOR NGEZAYO	Management and admin services	152,000.00
Democratic Republic of the Congo	MR JACOB ADJUA ODRU LEGUMA	Management and admin services Management and admin services	156,000.00
Democratic Republic of the Congo	MR MWAMI KALINDA NDANDU	Management and admin services	61,109.76
Democratic Republic of the Congo	MR PAULIN BISHAKALYA KOKERE	Management and admin services	36,000.00
Democratic Republic of the Congo	MR. ANTOINE MUSANGANYA LUBONGERA	Management and admin services	96,000.00
Democratic Republic of the Congo	MR.BASHIMBE CHIZA MUKE	Management and admin services	48,000.00
Democratic Republic of the Congo	MUCESO MUNYERENKANA MELCHIADE	Management and admin services	54,000.00
Democratic Republic of the Congo	Nfundiko Lugamba Richard	Management and admin services	76,500.00
Democratic Republic of the Congo	NTAGAHWA MIRENGE PANDA	Industrial cleaning services	223,360.00
Democratic Republic of the Congo	NTAGAHWA MIRENGE PANDA	Transportation, storage, mail services	91,620.00
Democratic Republic of the Congo	NYIRAGONGO SARL	Management and admin services	108,000.00
Democratic Republic of the Congo	OFFICE DES ROUTES DIRECTION PROVINCIALE	Management and admin services	111,090.00
Democratic Republic of the Congo	OFFICE DES ROUTES LAB NORTH KIVU	Engineering and research services	87,600.00
Democratic Republic of the Congo	OFFICE DES ROUTES;DIRTECTION	Management and admin services	69,000.00



Location of supplier UNPD continued	Supplier name	Category description	PO value (USD)
Democratic Republic of the Congo	PEINTURE MAG	Material handling machinery	51,750.00
Democratic Republic of the Congo	PIERRE MBUNZA, DUNGU	Mineral and textile materials	30,303.00
Democratic Republic of the Congo	PYGMA GROUPE S.A.R.L.	Travel, food and lodging	140,770.99
Democratic Republic of the Congo	quaincaillerie gloire à Dieu	Industrial cleaning services	87,200.00
Democratic Republic of the Congo	quaincaillerie gloire à Dieu	Mineral and textile materials	35,200.00
Democratic Republic of the Congo	QUINCAILLERIE LES FRERES	Structures, construction components	34,245.00
Democratic Republic of the Congo	QUINCAILLERIE MAMLAKA	Mineral and textile materials	39,992.50
Democratic Republic of the Congo	QUING MATERIAUX SARL	Manufacturing components	73,740.00
Democratic Republic of the Congo	QUING MATERIAUX SARL	Structures, construction components	39,900.00
Democratic Republic of the Congo	RAGA SAT SARL	Engineering and research services	57,500.00
Democratic Republic of the Congo	RANDY MOTORS	Engineering and research services	166,488.00
Democratic Republic of the Congo	RANDY MOTORS	Public sector related services	310,000.00
Democratic Republic of the Congo	SANI-BEAUTÉ	Industrial cleaning services	1,118,420.09
Democratic Republic of the Congo	SOCIETE AFRICAINE DE CONSTRUCTION A SOCIETE AFRICAINE DE CONSTRUCTION A	Building and maintenance services Structures, construction components	888,025.00
Democratic Republic of the Congo	SOCIETE AFRICAINE DE CONSTRUCTION A SOCIETE AIGLE SERVICES LTD SARL		1,878,024.00
Democratic Republic of the Congo Democratic Republic of the Congo	SOCIETE AIGLE SERVICES LTD SARL	Public order and security services Motor vehicles and parts	946,125.00 318,925.00
Democratic Republic of the Congo	Societe Rime RTA SARL	Motor vehicles and parts	39,750.00
Democratic Republic of the Congo	SOCIETE TEXTILE DE KISANGANI	Industrial manufacturing services	54,000.00
Democratic Republic of the Congo	Ste Grands Hotels du Congo SARL	Travel, food and lodging	91,586.00
Democratic Republic of the Congo	SUCCESSION PRIGOGINE	Management and admin services	345,000.00
Democratic Republic of the Congo	THE AFRICA OF COMMERCE PETROLEUM "	Structures, construction components	480,000.00
Democratic Republic of the Congo	TOLINKI (TOLERIE INDUSTRIELLE DU	Management and admin services	74,400.00
Democratic Republic of the Congo	TRABEMCO sarl	Building and maintenance services	484,657.32
Democratic Republic of the Congo	TRABEMCO sarl	Structures, construction components	126,000.00
Democratic Republic of the Congo	TSONGO KASEREKA	Management and admin services	47,250.00
Democratic Republic of the Congo	UTEXAFRICA SA	Management and admin services	1,296,750.00
Democratic Republic of the Congo	VICTOR NGEZAYO	Management and admin services	260,000.00
Democratic Republic of the Congo	VODACOM CONGO RDC	Engineering and research services	941,100.00
Democratic Republic of the Congo	VUDISA DOLAIN	Editorial, design, graphic services	40,000.00
Democratic Republic of the Congo	YUMA BIABA	Management and admin services	48,000.00
Denmark	CICCI ApS	IT and communications equipment	1,716,929.41
Denmark	Copenhagen Global A/S	Motor vehicles and parts	8,437,861.14
Denmark	Copenhagen Group A/S	Motor vehicles and parts	320,339.00
Denmark	DanOffice Aps (Denmark)	Electrical systems components	689,623.00
Denmark	DanOffice Aps (Denmark)	Engineering and research services	724,738.00
Denmark Denmark	DanOffice Aps (Denmark)	IT and communications equipment	11,925,636.00 126,590.02
Denmark	DanOffice Aps (Denmark) DanOffice Aps (Denmark)	Motor vehicles and parts Office equipment	5,879,182.84
Denmark	DanOffice Aps (Denmark)	Security and safety equipment	99,857.00
Denmark	DanOffice Aps (Denmark)	Transportation, storage, mail services	97,575.00
Denmark	Hecksher Linieagenturer A/S	Transportation, storage, mail services	834,064.84
Denmark	Johs. Gram-Hanssen A/S	Electrical systems components	295,820.92
Denmark	Johs. Gram-Hanssen A/S	Mineral and textile materials	1,443,418.00
Denmark	Johs. Gram-Hanssen A/S	Power generation machinery	2,276,768.76
Denmark	Johs. Gram-Hanssen A/S	Security and safety equipment	2,521,338.32
Denmark	Johs. Gram-Hanssen A/S	Structures, construction components	1,943,336.78
Denmark	Kuehne + Nagel A/S	Transportation, storage, mail services	89,459.54
Denmark	Scan Global Logistics A/S	Transportation, storage, mail services	13,687,228.14
Denmark	Subscription People ApS	IT and communications equipment	32,205.00
Denmark	UNDP-DENMARK	Education and training services	109,050.00
Denmark	UNDP-PROCUREMENT SUPPORT OFFICE - IAPSO	Education and training services	32,000.00
Denmark	UNOPS-HQ	Building and maintenance services	1,137,618.46
Denmark	UNOPS-HQ	Engineering and research services	21,691,928.69
Denmark	UNOPS-HQ	Public order and security services	196,585,055.00
Dominican Republic	A.V. BLANDINO Y CİA., S.A. CEDIMAT	Healthcare services Healthcare services	50,000.00 749,480.13
Dominican Republic Dominican Republic	Helicopteros Dominicanos S.A.	Public order and security services	90,000.00
Dominican Republic	LABORATORIOS BIO-MEDICA MG S.A.	Laboratory and testing equipment	68,570.30
Dominican Republic	MADIG DOMINICANA	Published products	33,960.00
Dominican Republic	SERVAIR.S.A	Transportation, storage, mail services	114,000.00
Egypt	CONNECT ENGINEERING CO. LTD	Building and maintenance services	49,948.50
Egypt	Egyptair Airlines	Transportation, storage, mail services	555,000.00
Egypt	Egyptian Multi-Service Company	Building and maintenance services	84,000.00
Egypt	Egyptian Multi-Service Company	Public order and security services	209,482.50
Egypt	MONTASSER HASSAN MOHAMED	Industrial cleaning services	32,427.26
Ethiopia	AEMRO MOTOR WORKSHOP & ENGINEERING	Transportation, storage, mail services	31,405.11
Ethiopia	APHRODITE INTERNATIONAL HOTEL	Travel, food and lodging	135,337.00
Ethiopia	Ethiopian Airlines Enterprise	Transportation, storage, mail services	46,043,866.53
Ethiopia	MINISTRY OF DEFENSE EFDR	Public order and security services	1,426,024.00
Ethiopia	Tesfaye Teferi & Co	Financial and insurance services	45,675.00
Ethiopia	UNDP-ETHIOPIA	Financial and insurance services	57,215.00
Europe not elsewhere specified	AUTOTRADE SH.P.K.	Motor vehicles and parts	390,642.61
Europe not elsewhere specified	AVC Group sh.p.k.	IT and communications equipment	68,002.56
Europe not elsewhere specified	BUÇAJ sh.p.k	Management and admin services	1,466,649.16
Europe not elsewhere specified	Gani Jashari	Management and admin services	34,292.04
Europe not elsewhere specified	HENDERSON ASSET PROTECTION LLC	Public order and security services	132,668.61
Europe not elsewhere specified	IPKO TELECOMMUNICATIONS L.L.C	Engineering and research services	36,313.43 157 605 48
Europe not elsewhere specified	N.P. "INET" N.P.N. "UNI-PROJECT"	Security and safety equipment Building and maintenance services	157,605.48 107,618.20
Europe not elsewhere specified Europe not elsewhere specified	N.P.N. "UNI-PROJECT"	Building and maintenance services Industrial cleaning services	85,993.45
Europe not elsewhere specified	N.T.SH "MENDI"	Transportation, storage, mail services	101,966.70
Europe not elsewhere specified	NPN Euroing Individual Business Ent	Building and maintenance services	208,149.27
Europe not elsewhere specified	Petrol Company Sh.p.k.	Fuels and lubricants etc.	62,708.10
			52,7 55.10



Location of supplier UNPD continued	Supplier name	Category description	PO value (USD)
Europe not elsewhere specified	Sodex Group LLC	Security and safety equipment	39,973.80
Europe not elsewhere specified	Telekomi i Kosovës SH.A.	Engineering and research services	33,194.79
Europe not elsewhere specified	Telekomi i Kosovës SH.A.	Public sector related services	38,845.73
Finland	Patria Land Services Oy	Motor vehicles and parts	77,682.50
France	AARPI Derains & Gharavi	Management and admin services	210,000.00
France	Agence France-Presse (France)	Public sector related services	80,625.00
France	Airbus DS Geo SA	Editorial, design, graphic services	236,800.43
France	Airbus DS Geo SA	Published products	1,008,105.83
France	ASSOCIATION DE L'ECOLE SUPERIEURE D	Education and training services	36,009.09
France	Cartor Security Printing SAS	Paper materials and products	33,141.50
France	CMA CGM S.A.	Transportation, storage, mail services	338,063.00
France	DAHER TECHNOLOGIES	Transportation, storage, mail services	2,342,555.49
France	DT PROJECT	Transportation, storage, mail services	298,635.36
France	ECONOMAT DES ARMEES	Food and beverage products	13,455,885.91
France	Ernst & Young Actuaires-Conseils	Management and admin services	75,000.00
France	G. Feron - E. de Clebsattel S. A.	Land, building and structures	86,265,902.85
France	G. Feron - E. de Clebsattel S. A.	Material handling machinery	2,939,869.97
France	G. Feron - E. de Clebsattel S. A.	Transportation, storage, mail services	3,923,337.09
France	GEOSYSTEMS France SARL	Engineering and research services	38,047.62
France	GEOSYSTEMS France SARL	IT and communications equipment	40,889.63
France	GROUPE MULLIEZ FLORY	Apparel, luggage and personal care	289,708.22
France	IEC Telecom	Public sector related services	134,303.67
France France	JA DELMAS EXPORT SA Losberger Rapid Deployment Systems	Power generation machinery Land, building and structures	50,076.87 2,801,235.96
France			4,605,356.81
	Losberger Rapid Deployment Systems	Transportation, storage, mail services Motor vehicles and parts	
France France	MANITOU BF MUSTHANE	Motor vehicles and parts	1,983,408.07 672,973.38
France	ORGANIZATION FOR ECONOMIC COOPERATION	Management and admin services	65,490.06
France	PRONAL SAS	Material handling machinery	67,810.00
France	RENAULT TRUCKS SAS	Motor vehicles and parts	466,746.56
France	Safran Electronics & Defense	Building and maintenance services	35,227.77
France	Safran Electronics & Defense	Domestic appliances and electronics	255,798.01
France	Safran Electronics & Defense	Security and safety equipment	276,295.12
France	SPECTRACOM SAS	Timepieces, jewelry and gemstones	49,971.95
Gabon	AMEV COMMUNICATION & GRAPHIQUE	Industrial manufacturing services	44,378.66
Gabon	G4S GABON SECURE SOLUTIONS	Public order and security services	32,449.92
Gabon	M. THIERRY EKOMY KAHIL T/A MOBILIER	Furniture	41,862.85
Gabon	Racine BTP SARL	Building and maintenance services	54,302.33
Germany	BARCO CONTROL ROOMS GMBH	IT and communications equipment	220,350.12
Germany	Boss Pro-Tec GmbH	Motor vehicles and parts	42,046.13
Germany	Boss Pro-Tec GmbH	Tools and general machinery	168,981.25
Germany	DIPOS	Management and admin services	81,000.00
Germany	EuroBogen Training and Consulting	Education and training services	33,129.60
Germany	F. Undütsch GmbH	Laboratory and testing equipment	149,820.00
Germany	FAI rent-a-jet AG	Healthcare services	165,371.81
Germany	FAI rent-a-jet AG	Public order and security services	54,704.60
Germany	FAI rent-a-jet AG	Transportation, storage, mail services	13,906,619.38
Germany	Fleischhacker GmbH & Co. KG	Engineering and research services	254,511.75
Germany	Fleischhacker GmbH & Co. KG	Laboratory and testing equipment	264,831.53
Germany	Fleischhacker GmbH & Co. KG	Medical equipment	2,848,679.09
Germany	Fleischhacker GmbH & Co. KG	Transportation, storage, mail services	68,007.24
Germany	german ercelliance GmbH	Medical equipment	236,875.01
Germany	Heckler & Koch GmbH	Security and safety equipment	176,692.91
Germany	IMCInformationMultimediaCommunicati	Education and training services	32,911.66
Germany	ITO Frankfurt Hans Gerzymisch GmbH	Transportation, storage, mail services	119,369.95
Germany	KASSBOHRER GELANDEFAHRZEUG AG	Motor vehicles and parts	58,275.48
Germany	Losberger GmbH	Land, building and structures	1,701,219.30
Germany	Losberger GmbH	Management and admin services	552,567.00
Germany	M&M air sea cargo GmbH	Transportation, storage, mail services	925,153.36
Germany	NOWAR-security equipment GmbH	Apparel, luggage and personal care	35,717.50
Germany	NOWAR-security equipment GmbH	Laboratory and testing equipment	237,629.42
Germany	NOWAR-security equipment GmbH	Printing, photo and AV equipment	41,469.95
Germany	NOWAR-security equipment GmbH	Security and safety equipment	996,508.06
Germany	NOWAR-security equipment GmbH	Transportation, storage, mail services	67,638.11
Germany Guinea Bissau	StoofInternationalVertriebsgesellsc GUINE-IMPEX	Motor vehicles and parts	59,205.44 38,558.69
		Manufacturing components	·
Guinea Bissau	JORGE COSTA	Management and admin services	35,318.16
Guinea Bissau Guinea Bissau	JULIO MAMADU BALDE MaSa-Segurança	Management and admin services Public order and security services	34,988.40 132,330.61
Guinea Bissau	Petromar - Sociedade de Abastecimen	Fuels and lubricants etc.	
	PRE-LIMPA		349,809.46
Guinea Bissau Haiti	ACCESS HAITI S.A.	Industrial cleaning services Building and maintenance services	48,120.22 250,800.00
Haiti	ACCESS HAITI S.A.	Engineering and research services	114,000.00
Haiti	Access Harris.A. Acra Tires & Co.	Motor vehicles and parts	35,100.00
Haiti	ANTOINE HOGARTH S.A.	Transportation, storage, mail services	282,503.00
Haiti	BOUCARD PEST CONTROL & SANITATIONS.	Industrial cleaning services	1,335,315.00
Haiti	CAPITAL IMMOBILIER S. A.	Management and admin services	156,818.40
Haiti	CAPITOL S.A.	Management and admin services	411,978.00
Haiti	CONVENTION BAPTISTE D'HAITI	Management and admin services	50,582.88
Haiti	CORAIL S.A.	Management and admin services	244,007.65
Haiti	CULLIGAN - CARIBBEAN BOTTLINGCOMPAN	Public sector related services	108,000.00
Haiti	ENTREPRISES GABEL	Management and admin services	54,000.00
Haiti	GIGATECH	Mineral and textile materials	64,314.00
Haiti	Global Parts SA	Motor vehicles and parts	200,842.69
-			200,012.00



Location of supplier UNPD continued	Supplier name	Category description	PO value (USD)
Haiti	GRAPHIC PLUS	Published products	40,300.00
Haiti	HAYTIAN TRACTOR AND EQUIPMENT CO	Public sector related services	2,160,630.28
Haiti	JEDCO SERVICES S.A	Industrial cleaning services	174,400.00
Haiti	LE NOUVEAU MATIN S.A.	Public sector related services	145,800.00
Haiti Haiti	LES ENTREPRISES ANTOINE S.A. MARGARET DEGAND	Management and admin services	132,000.00 38,661.68
Haiti	MARGARET DEGAND	Building and maintenance services Management and admin services	83,651.87
Haiti	MEDIA & COMMUNICATION MEDIACOM)	Public sector related services	524,326.40
Haiti	NADIA R. C. MENELAS	Management and admin services	144,000.00
Haiti	NATCOM S.A	Building and maintenance services	161,490.09
Haiti	OREPA OUEST CTE RMPP	Public sector related services	329,489.40
Haiti	P.R. ENTERPRISE S.A.	Motor vehicles and parts	32,832.00
Haiti	PAP SECURITY SERVICES S.A.	Public order and security services	4,435,402.43
Haiti	PROTECH	Distribution equipment	34,650.00
Haiti Haiti	RADIO HAITI INTER ROCHE JARDIN SERVICE	Building and maintenance services Building and maintenance services	120,000.00 155,167.80
Haiti	RONALD DELATOUR	Management and admin services	54,000.00
Haiti	SAMIR HANDAL	Management and admin services	36,000.00
Haiti	SIBYLLE THEARD MEVS	Management and admin services	54,000.00
Haiti	SOCIETE DU RHUM BARBANCOURT, T. GAR	Management and admin services	346,903.80
Haiti	Unigestion Holding S.A	Engineering and research services	646,200.00
Haiti	Unigestion Holding S.A	Public sector related services	250,000.00
Haiti	Universal Motors SA	Motor vehicles and parts	35,810.10
India	Amanjeet Banga	Management and admin services	147,777.33
India	bellstone hi-tech international	Apparel, luggage and personal care	48,403.00
India India	bellstone hi-tech international bellstone hi-tech international	Laboratory and testing equipment Office equipment	35,998.00 39,913.10
India	bellstone hi-tech international	Security and safety equipment	124,605.65
India	bellstone hi-tech international	Transportation, storage, mail services	64,209.60
India	CONFEDERATION OF INDIAN INDUSTRY	Education and training services	30,694.73
India	Deep Impex	Cleaning equipment	30,655.00
India	Deep Impex	Distribution equipment	95,315.00
India	Deep Impex	Sports and recreational equipment	153,800.00
India	Direct Logistics India Pvt Ltd	Transportation, storage, mail services	76,734.68
India	IEESHAN IMPEX PVT LTD	Tools and general machinery	61,580.00
India India	MAHDI BAGH COMPUTERSPRIVATELIMITED PSM GLOBAL IMPEX	Education and training services Domestic appliances and electronics	39,848.92 34,950.00
India	PSM GLOBAL IMPEX	Electrical systems components	41,484.86
India	PSM GLOBAL IMPEX	Furniture	36,803.22
India	PSM GLOBAL IMPEX	Motor vehicles and parts	47,870.10
India	PSM GLOBAL IMPEX	Power generation machinery	292,310.00
India	TechnoReliefOverseas(India)PrivateL	Distribution equipment	85,713.30
India	ZOHO Corporation Pvt Limited	IT and communications equipment	37,758.00
Indonesia	UNDP-INDONESIA	Travel, food and lodging	36,835.49
Iraq	A. KHUDAIRI TRADING AND CONTRACTING	Transportation, storage, mail services	62,910.00
Iraq Iraq	Abaq Alteeb Company for General Tra ABILITY WITH INNOVATION GENERAL	Building and maintenance services Personal and domestic services	108,250.00 274,078.38
Iraq	ABNAA AL ABDULY COMPANY	Building and maintenance services	1,139,031.21
Iraq	ABNAA AL ABDULY COMPANY	Fuels and lubricants etc.	1,046,794.82
Iraq	ABNAA AL ABDULY COMPANY	Power generation machinery	464,700.00
Iraq	Al-Iraq Al-Moa'ser Company for Gene	Travel, food and lodging	108,829.23
Iraq	AL-RABIA AL-KHADRA'A FOR GEN.T	Paper materials and products	32,322.50
Iraq	Al Sami General Trade Company Ltd.	Engineering and research services	110,250.00
Iraq	Al Sami General Trade Company Ltd.	Industrial cleaning services	149,592.40
Iraq	ALHARITH PALACECOMPANYforGeneralTra	Fuels and lubricants etc.	436,510.41
Iraq	ALMANGRO FOR TRADE AND GENERAL CONT	Building and maintenance services	493,341.26
Iraq	Barza Company for Cleaning Services Barza Company, for Security and Gua	Industrial cleaning services Public order and security services	238,467.08 316,400.00
Iraq Iraq	BASRA INTERNATIONAL HOTEL	Management and admin services	282,125.00
Iraq	BASRA INTERNATIONAL HOTEL	Travel, food and lodging	197,375.00
Iraq	Belad Al Naser for General Trade an	Industrial cleaning services	57,973.60
Iraq	Belad Al Naser for General Trade an	Personal and domestic services	39,195.00
Iraq	BeTel	Engineering and research services	252,000.00
Iraq	DALO CONSTRUCTION COMPANY	Building and maintenance services	124,800.00
Iraq	DALO CONSTRUCTION COMPANY	Engineering and research services	35,250.00
Iraq	DALO GROUP COMPANIES	Building and maintenance services	170,500.00
Iraq Iraq	DALO GROUP COMPANIES DALO GROUP COMPANIES	Industrial cleaning services Manufacturing components	223,344.10 179,144.10
Iraq	FASTIRAQ	Engineering and research services	235,875.00
Iraq	Funoon Al-Rafidain General Contract	Building and maintenance services	47,171.00
Iraq	GSI Business Services Inc.	Industrial cleaning services	717,343.94
Iraq	Investor Solution	Domestic appliances and electronics	49,080.00
Iraq	Investor Solution	Electrical systems components	35,902.20
Iraq	Investor Solution	Public sector related services	177,651.36
Iraq	LAS (lebanese american services)	Industrial cleaning services	109,027.40
Iraq	Missan Engineering Contracting Com	Building and maintenance services	919,140.50
Iraq	SHAD	Public sector related services	38,290.00
Iraq	Xeless General Trading and Services	Industrial cleaning services	64,625.04
Ireland	CDGA Engineering Consultants LTD	Education and training services	38,550.00
Ireland	CDGA EngineeringConsultantsLimited	Education and training services	94,680.00
Ireland Ireland	M.M.I. Group Ltd M.M.I. Group Ltd	Apparel, luggage and personal care Sports and recreational equipment	349,000.00 225,713.42
Ireland	SDL Global Solutions (Ireland) Ltd	Engineering and research services	37,638.00
Israel	A. DINAMIKA AHZAKOT 2002 LTD.	Industrial cleaning services	721,060.94
			1,000.04



Location of supplier UNPD continued	Supplier name	Category description	PO value (USD)
Israel	A.S.T CLEAN WATER TECHNOLOGIES LTD	Distribution equipment	217,180.00
Israel	ABDEL HAFEZ RAJAB ABU RASS	Management and admin services	32,978.40
Israel	ANGELA PETROVSKY	Management and admin services	52,300.00
Israel	ARTNET I.G.P. SYSTEMS LTD.	Building and maintenance services	37,770.00
Israel	Avner Gilad Preservation & Restorat	Land, building and structures	415,049.09
Israel	Avner Gilad Preservation & Restorat	Material handling machinery	425,125.73
Israel	AYALA TRAVEL AND TOURS LTD	Transportation, storage, mail services	215,196.00
Israel	BEZEQ INTERNATIONAL LTD.	Engineering and research services	195,145.00
Israel	Diesel Garage Tiberias LTD	Transportation, storage, mail services	140,219.48
Israel	E.D.T. E-Drive Technology Ltd	Motor vehicles and parts	581,495.20
Israel	EITHAR INSURANCE AGENCY CO. LTD.	Financial and insurance services	98,908.35
Israel	FRITZ COMPANIES ISRAEL T. LTD	Transportation, storage, mail services	100,000.00
Israel	Gilat Satcom Ltd	Engineering and research services	2,016,539.45
Israel	ISRAEL ELECTRIC CORPORATION	Public sector related services	48,604.24
Israel	ISSTA ISRAEL LTD	Transportation, storage, mail services	186,192.00
Israel	Katzrin Community Center	Management and admin services	45,758.75
Israel	Kav Lavan	Industrial cleaning services	56,031.13
Israel	L.A.D.M. Agencies (1998) Ltd.	Cleaning equipment	30,185.85
Israel	L.A.D.M. Agencies (1998) Ltd.	Security and safety equipment	1,988,504.00
Israel	LADM Agencies (1998) Ltd	Security and safety equipment	1,517,625.00
Israel	Lan-Lee International Ltd. Lan-Lee International Ltd.	IT and communications equipment	1,427,013.30
Israel	Lime and Stone Production Ltd.	Material handling machinery Mineral and textile materials	380,831.70 74,373.89
Israel Israel	Mifram Ltd		37,329.00
	Mifram Ltd	Land, building and structures Material handling machinery	
Israel	Mishtalot Polak Igal	,	87,642.00
Israel Israel	MR. KOBY ZITONI	Building and maintenance services Management and admin services	150,265.62 76,500.00
Israel	MUSACH SHIRA HEVRA LETIKUN MASAYOT	Transportation, storage, mail services	35,275.92
Israel	NAEL ZAHWEE	Building and maintenance services	53,567.84
Israel	ODIS Filtering LTD	Cleaning equipment	239,281.89
Israel	PAZ OIL COMPANY LTD.	Fuels and lubricants etc.	876,200.00
Israel	RAMI HOVALOT LTD	Industrial cleaning services	61,200.00
Israel	SEMO YERUCHAM LTD	Motor vehicles and parts	33,100.00
Israel	Tenders System Ltd.	Public sector related services	204,000.00
Israel	THE NEW DORGAS LTD	Fuels and lubricants etc.	33,522.43
Israel	ZIEFF GOVERNMENT HOSPITAL	Healthcare services	153,329.10
Italy	Agmin Italy S.p.a.	Land, building and structures	16,166,323.49
Italy	Agmin Italy S.p.a.	Structures, construction components	224,409.84
Italy	AMA S.p.A. (Italy)	Electronic components	69,254.52
Italy	AMA S.p.A. (Italy)	Land, building and structures	736,876.36
Italy	AMA S.p.A. (Italy)	Material handling machinery	790,856.22
Italy	APRILE SPA	Transportation, storage, mail services	179,702.09
Italy	Bioethic s.r.l.	Sports and recreational equipment	47,400.00
Italy	Bollorè Logistics Italy spa	Transportation, storage, mail services	42,570.00
Italy	BRINDEDIL SRL	Building and maintenance services	599,170.86
Italy	BRUNO S.R.L.	Power generation machinery	985,576.29
Italy	CAVED SRL	Building and maintenance services	55,906.34
Italy	CIANO TRADING & SERVICES-C.T. & S.	Services industry equipment	49,615.86
Italy	CIANO TRADING & SERVICES-C.T. & S.	Travel, food and lodging	374,800.00
Italy	cirillo srl	Structures, construction components	111,309.47
Italy	COELMO S.P.A.	Motor vehicles and parts	99,968.54
Italy	COELMO S.P.A.	Power generation machinery	12,917,315.93
Italy	CONVERTINO SRL (BRINDISI)	Building and maintenance services	499,797.07
Italy	ECO.IMPRESA S.r.I.	Industrial cleaning services	41,861.76
Italy	EDIL.PRO. SRL	Engineering and research services	63,693.10
Italy	EDILSAVI SRL	Building and maintenance services	220,460.09
Italy	EDILSIDER S.P.A.	Land, building and structures	78,590.75
Italy	EDILSIDER S.P.A.	Material handling machinery	330,260.30
Italy	ELCONTROL IMPIANTI SRL	Engineering and research services	54,780.70
Italy	EMC Computer Systems Italia S.p.A.	Engineering and research services	1,014,368.00
Italy	Emerson Network Power Italia S.r.I.	Building and maintenance services	42,730.05
Italy	EMERSON NETWORK POWER SRI	Building and maintenance services	34,004.53
Italy	EMERSON NETWORK POWER SRL	Engineering and research services	48,844.04
Italy	Engineering Ingegneria InformaticaS	Education and training services	34,244.64
Italy	ERRECI S.R.L.	Domestic appliances and electronics	3,091,805.75
Italy	ERRECI S.R.L.	Furniture Management and admin services	7,208,254.40
Italy Italy	ERRECI S.R.L.	Management and admin services	48,957.64 533 537 38
Italy Italy	ERRECI S.R.L. ERRECI S.R.L.	Material handling machinery Services industry equipment	533,537.38
Italy Italy	ERRECI S.R.L. Euro Mec Water Group Srl	Cleaning equipment	411,065.67 6,312,822.98
Italy	Euro Mec Water Group Srl	Distribution equipment	4,520,229.41
Italy	Euro Mec Water Group Srl	Transportation, storage, mail services	131,100.00
Italy	FAGIOLI SPA	Transportation, storage, mail services Transportation, storage, mail services	120,938.10
Italy	FAO-HQ	Engineering and research services	90,000.00
Italy	FAO-HQ FAO-HQ	Management and admin services	59,482.57
Italy	GALA SPA	Public sector related services	1,548,672.57
Italy	Gee Square Holding S.r.I.	Distribution equipment	250,745.50
Italy	Gee Square Holding S.r.l.	Electrical systems components	108,049.80
Italy	Gee Square Holding S.r.I.	Manufacturing components	40,676.60
Italy	Gee Square Holding S.r.l.	Power generation machinery	520,965.48
Italy	Gee Square Holding S.r.I.	Structures, construction components	63,668.50
Italy	GeoGraphics s.r.l.	Engineering and research services	34,500.00
Italy	Gorgoni Srl	Transportation, storage, mail services	1,359,750.88
Italy	GRANDOLFO AUTOVEICOLI SRL	Motor vehicles and parts	397,142.70
,	5.1 5.1. 5.1. 5.1. 5.1. 5.1. 5.1. 5		337,172.70



Location of supplier UNPD continued	Supplier name	Category description	PO value (USD)
Italy	ILO-INTERNATIONAL TRAINING CENTER	Education and training services	152,638.04
Italy	IMPRESA PIEMONTE SRL	Industrial cleaning services	226,120.72
Italy	ISS International S.p.A.	Education and training services	86,600.00
Italy	ITALCOEN S.R.L. Italpulizie srl	Building and maintenance services	58,390.02
Italy Italy	J.A.S. Jet Air Service SPA	Industrial cleaning services Transportation, storage, mail services	176,048.90 3,758,199.02
Italy	JAS FORWARDING WORLDWIDE S.P.A.	Transportation, storage, mail services	56,300.66
Italy	Leonardo S.p.A.	Public order and security services	15,091,326.84
Italy	LIMONGELLI SRL	Material handling machinery	31,315.32
Italy	LIMONGELLI SRL	Security and safety equipment	35,189.97
Italy	LIMONGELLI SRL	Tools and general machinery	69,342.99
Italy	Locatelli Crane S.r.l.	Motor vehicles and parts	249,939.69
Italy	LUIGI BELLONE SAS DI MARRA PIETRO &	Published products	41,788.33
Italy	MAGNA GRECIA COSTRUZIONI DICERVELLE MASTERMAR SPEDIZIONI E CONTROLLI IN	Building and maintenance services Transportation, storage, mail services	106,730.18
Italy Italy	MELORIO IMPIANTISTICA SRL	Building and maintenance services	172,445.18 53,314.14
Italy	MWH SPA	Management and admin services	79,275.20
Italy	NEW-TRONIC SRL	Motor vehicles and parts	170,600.28
Italy	New Star s.r.l.	Building and maintenance services	77,159.55
Italy	O.B. DI ORAZIO BRUNELLI E FIGLI - S	Power generation machinery	38,470.90
Italy	One Team Srl	IT and communications equipment	145,611.54
Italy	PILLER ITALIA S.R.L.	Building and maintenance services	1,685,941.04
Italy	PILLER ITALIA S.R.L.	Engineering and research services	44,247.79
Italy	PRAS Tecnica Edilizia Srl PROGES - Progetti di Sviluppo - S.r	Building and maintenance services	363,060.00
Italy Italy	Punto System S.P.A.	Engineering and research services Transportation, storage, mail services	142,600.00 510,320.48
Italy	R.I. SpA	Land, building and structures	695,875.72
Italy	S.T.S. SERVIZI TECNOLOGIE E SVILUPP	Building and maintenance services	35,510.26
Italy	SAVINO DEL BENE SPA	Transportation, storage, mail services	337,775.50
Italy	Selex ES S.p.A.	Transportation, storage, mail services	5,464,480.87
Italy	SICOM S.p.A.	Material handling machinery	126,422.90
Italy	SICURA SAS DI M. BOVE & C.(CATTOLIC	Financial and insurance services	42,464.38
Italy	Sisam Agenti Srl	Transportation, storage, mail services	101,169.00
Italy Italy	UNIVERSAL SRL UNSSC	Building and maintenance services Education and training services	99,412.37 864,570.00
Italy	WFP-HQ	Transportation, storage, mail services	56,430.00
Italy	WIND Telecomunicazion SpA	Engineering and research services	95,665.06
Italy	WIND Telecomunicazion SpA	Public sector related services	958,675.23
Italy	World Trade Services Srl	IT and communications equipment	34,415.21
Italy	WORLDTRADINGLAB SRLS	Power generation machinery	90,000.00
Japan	KOEKI ZAIDAN HOJIN NAGOYA KOKUSAI SENTA	Management and admin services	3,371,184.74
Japan	NIKKO ASSET MANAGEMENT CO., LTD.	Financial and insurance services	600,000.00
Japan	Nippon Express Co.,Ltd.	Transportation, storage, mail services	4,932,516.07
Japan	Nissan Trading Co., Ltd. THE DAI-ICHI BUILDING CO.,LTD	Motor vehicles and parts	9,589,012.65 88,290.07
Japan Japan	Toyota Motor Corporation (Japan)	Management and admin services Motor vehicles and parts	1,538,054.21
Jordan	Jordan Aviation	Transportation, storage, mail services	18,620,389.00
Jordan	UNDP-JORDAN	Financial and insurance services	256,200.00
Kenya	748 Air Services (K) Ltd.	Transportation, storage, mail services	9,691,313.54
Kenya	AGA KHAN UNIVERSITY - NAIROBI	Healthcare services	986,387.85
Kenya	Allied Wharfage Limited.	Management and admin services	885,737.38
Kenya	ALPHA LOGISTICS SERVICES (EPZ) LTD	Material handling machinery	539,600.00
Kenya	ALPHA LOGISTICS SERVICES (EPZ) LTD ALS LTD	Transportation, storage, mail services	4,068,047.94
Kenya Kenya	ANSELL PHARMACEUTICALS LIMITED	Transportation, storage, mail services Pharmaceuticals, contraceptives, vaccines	1,365,675.89 221,330.49
Kenya	Aushaanair Limited	Material handling machinery	282,923.00
Kenya	BAAM Property LLP	Management and admin services	33,740.68
Kenya	Bollore Transport & Logistics Kenya	Material handling machinery	3,700,000.00
Kenya	Bollore Transport & Logistics Kenya	Transportation, storage, mail services	69,092.70
Kenya	BROWNSOIL KENYA LTD	Building and maintenance services	64,259.00
Kenya	Cosican Engineering Works Ltd	Building and maintenance services	145,325.00
Kenya	DAC Aviation (EA) Limited	Transportation, storage, mail services	990,025.80
Kenya Kenya	DEEQA CONSTRUCTION AND WATER WELL Deloitte Consulting Limited	Building and maintenance services Management and admin services	2,167,157.04 40,385.99
Kenya	EAST AFRICAN SCHOOL OF AVIATION	Education and training services	272,620.00
Kenya	Electrowatts Limited	Engineering and research services	428,812.42
Kenya	Electrowatts Limited	Power generation machinery	66,657.00
Kenya	ENGEN KENYA LIMITED	Fuels and lubricants etc.	44,735.95
Kenya	FAO-SOMALIA	Management and admin services	74,774.40
Kenya	Foremost Limited	Building and maintenance services	71,884.80
Kenya	FREIGHT FORWARDERS KENYA LIMITED	Food and beverage products	312,400.00
Kenya	FREIGHT FORWARDERS KENYA LIMITED	Material handling machinery	436,000.00
Kenya	FREIGHT FORWARDERS KENYA LIMITED	Transportation, storage, mail services	676,692.22
Kenya Kenya	FRONTIER OPTICAL NETWORKS LIMITED G4S KENYA LIMITED	Engineering and research services Public order and security services	253,990.00 30,911.63
Kenya	HASHI ENERGY LIMITED	Fuels and lubricants etc.	43,882,968.38
Kenya	HOME COUNTRY LIMITED	Motor vehicles and parts	270,100.00
Kenya	HOME COUNTRY LIMITED	Power generation machinery	37,768.00
Kenya	HOME COUNTRY LIMITED	Services industry equipment	48,500.00
Kenya	HUMANITARIAN PEACE SUPPORT SCHOOL - HPSS	Travel, food and lodging	42,000.00
Kenya	Indigo Telecom Limited	Public sector related services	122,100.00
Kenya	Infomage Solutions Limited	Engineering and research services	32,333.20
Kenya	InfraEnergy Services Limited	Medical equipment	109,100.00
Kenya	Junjo Commercial Agencies Limited	Building and maintenance services	187,595.00



Location of supplier UNPD continued	Supplier name	Category description	PO value (USD)
Kenya	JUPITER OIL LTD	Building and maintenance services	207,359.25
Kenya	Kenfreight East Africa Limited	Transportation, storage, mail services	655,986.20
Kenya	Kengas link ltd	Transportation, storage, mail services	128,250.00
Kenya	Kenson and Company (K) Limited	IT and communications equipment	36,948.74
Kenya	Kenson and Company (K) Limited	Office equipment	49,105.00
Kenya	Kenson and Company (K) Limited	Sports and recreational equipment	147,060.00
Kenya	KENYA AIRPORT AUTHORITY - KAA	Education and training services	73,060.00
Kenya	KENYA MOTORS AND FOLUMENT LIMITED	Healthcare services	4,052,193.46
Kenya	KENYA MOTORS AND EQUIPMENT LIMITED	Transportation, storage, mail services	53,259.71
Kenya	KENYAN MINISTRY OF DEFENSE KISUMU CONCRETE PRODUCTS LIMITED	Healthcare services Building and maintenance services	274,088.71 547,395.00
Kenya Kenya	KYELENGE GENERAL CONTRACTORS LIMITE	Building and maintenance services	86,670.00
Kenya	LABOUR LINK LIMITED	Building and maintenance services	653,000.00
Kenya	LONA FUNERAL SERVICES	Healthcare services	39,491.58
Kenya	Lusidle Petroleum and LogisticsLTD	Mineral and textile materials	134,000.00
Kenya	MAG TRANSPORTERS SOUTH SUDAN CO.LTD	Travel, food and lodging	626,261.71
Kenya	Mater Misericordiae Hospital.	Healthcare services	986,387.85
Kenya	Max Office international	IT and communications equipment	76,400.00
Kenya	MAZEMBE GENERAL STORES LTD	Building and maintenance services	145,555.22
Kenya	Midview Hotel, Nyali, Mombasa	Travel, food and lodging	78,911.03
Kenya	MOGADISHU STARS GENERAL TRADING CO	Building and maintenance services	2,551,620.37
Kenya	MOGADISHU STARS GENERAL TRADING CO	Engineering and research services	381,146.00
Kenya	MULTICHOICE KENYA LIMITED	Electrical systems components	73,237.35
Kenya	MULTICHOICE KENYA LIMITED	Public sector related services	27,541,201.61
Kenya	MULTICHOICE KENYA LIMITED	Published products	269,739.13
Kenya	Multiple Solutions Limited	Transportation, storage, mail services	49,095.00
Kenya	NEWMAN GROUP LIMITED	Security and safety equipment	75,395.90
Kenya	NIAZ ENGINEERINGENTERPRISESLIMITED	Building and maintenance services	3,279,072.09
Kenya	Norken International Limited	Management and admin services	1,386,720.00
Kenya	Office Garage Limited	Motor vehicles and parts	45,099.00
Kenya	OpenMarket Ltd	IT and communications equipment	43,506.05
Kenya	OpenMarket Ltd	Office equipment	85,410.42
Kenya	Parapet Limited	Material handling machinery	102,603.69
Kenya	PERIMAX KENYA LIMITED	Published products	216,303.49
Kenya	Phoenix Aviation Limited	Public order and security services	4,608,060.00
Kenya	Phoenix Aviation Limited	Transportation, storage, mail services	843,876.00
Kenya	PROFESSIONAL CLEAN CARE LIMITED	Industrial cleaning services	1,322,000.00
Kenya	RILEY SERVICES LIMITED	Public order and security services	115,473.96
Kenya	SAFARICOM LIMITED	Public sector related services	222,603.55
Kenya	SAWA SAWA TRADERS LIMITED	Structures, construction components	143,569.74
Kenya	SHADES OF AFRICA TRAVEL LIMITED	Travel, food and lodging	34,799.61
Kenya	Siglo Enterprises Itd	Printing, photo and AV equipment	37,290.13
Kenya	SIMBANET COM LIMITED	Engineering and research services	264,509.00
Kenya	SOSMUT TRADING COMPANY LIMITED	Building and maintenance services	90,226.47
Kenya	SPACE ENGINEERING LTD	Engineering and research services	31,920.00
Kenya	Techno Relief Services Limited	Cleaning equipment	438,900.00
Kenya	Techno Relief Services Limited	Sports and recreational equipment	301,640.00
Kenya	TECHNOLOGYASSOCIATESEASTAFRICALIMIT	Building and maintenance services	148,196.58
Kenya	TELKOM KENYA LIMITED	Engineering and research services	228,679.25
Kenya	THE KAREN HOSPITAL LIMITED	Healthcare services	1,578,512.53
Kenya	TOYOTA KENYA LTD	Motor vehicles and parts	91,142.23
Kenya	Tradewinds Aviation Services	Transportation, storage, mail services	1,597,684.13
Kenya	UNDP - SOMALIA	Financial and insurance services	122,020.00
Kenya	UNOPS-KENYA	Building and maintenance services	2,969,442.80
Kenya	VERTICAL CONSTRUCTIONS LIMITED	Building and maintenance services	4,266,566.82
Kenya	VICTORIA FURNITURES LIMITED	Domestic appliances and electronics	203,673.00
Kenya	VICTORIA FURNITURES LIMITED	Furniture	719,810.00
Kenya	VICTORIA FURNITURES LIMITED	Material handling machinery	143,800.00
Kenya	WASP SYSTEMS (E.A) LIMITED	Building and maintenance services	176,583.21
Kenya	Xsara Agencies Limited	IT and communications equipment	57,000.00
Kuwait	Agility DGS Logistics Services Co.	Material handling machinery	567,993.55
Kuwait	Agility DGS Logistics Services Co.	Transportation, storage, mail services	50,000.00
Kuwait	DANA & BERKELEY TRADING CO. W.L.L	Industrial cleaning services	138,948.17
Kuwait Kuwait	DANA & BERKELEY TRADING CO. W.L.L DHL EXPRESS (DHL INTERNATIONALTRAN	Transportation, storage, mail services	36,884.44 39,034.32
Kuwait	Gulf Markets General Trading Co. WL	Transportation, storage, mail services Public sector related services	348,378.00
	GULFNET COMMUNICATION CO.		69,600.00
Kuwait Kuwait	INTEGRATED TECHNICAL SERVICES GEN.	Engineering and research services Building and maintenance services	35,475.50
Kuwait	KUWAIT AVIATION FUELLING CO.	Fuels and lubricants etc.	99,009.90
Kuwait	KuwaitandGulfLinkGeneralTradingandC	Food and beverage products	18,149,881.00
Kuwait	MARAFIE KUWAITIA GEN. TRADING &	Public order and security services	206,116.95
Kuwait	National Aviation Services Co.	Transportation, storage, mail services	30,000.00
Lebanon	ALIsraa company for tradinga nd con	Building and maintenance services	66,150.00
Lebanon	ALL TRANSPORT AGENCY (ATA)	Transportation, storage, mail services	317,660.00
Lebanon	AMERICAN UNIVERSITY OF BEIRUT (AUB)	Healthcare services	100,000.00
Lebanon	AQUARIUS SAL	Distribution equipment	57,000.00
Lebanon	AQUATREAT TRADING	Distribution equipment	57,732.00
Lebanon	Assiyana SAL	Industrial cleaning services	31,000.00
Lebanon	Astra Radio communications	Management and admin services	49,470.00
Lebanon	BAROODY GROUP S.A.L.	Management and admin services	31,559.00
Lebanon	BAROODY GROUP S.A.L.	Sports and recreational equipment	39,132.00
Lebanon	CHS design & construction S.A.R.L	Structures, construction components	96,600.00
Lebanon	DABBOUS MEGA SUPPLIES SARL	Electrical systems components	125,300.57
Lebanon	DABBOUS MEGA SUPPLIES SARL	Material handling machinery	146,347.07
		• ,	



Location of supplier UNPD continued	Supplier name	Category description	PO value (USD)
Lebanon	DABBOUS MEGA SUPPLIES SARL	Power generation machinery	181,869.00
Lebanon	DABBOUS MEGA SUPPLIES SARL	Security and safety equipment	259,303.82
Lebanon	DABBOUS MEGA SUPPLIES SARL	Transportation, storage, mail services	108,087.94
Lebanon	DAHER FOR CONTRACTING COMPANY	Building and maintenance services	52,000.00
Lebanon	DECOROSE	Structures, construction components	201,366.00
Lebanon	ENGINEER MAROUN ASSAF ESTABLISHMENT	Building and maintenance services	254,658.00
Lebanon	FAIRCO INTERNATIONAL SARL	Industrial manufacturing services	39,061.00
Lebanon	FAIRCO INTERNATIONAL SARL	Paper materials and products	36,437.50
Lebanon	G4S Security Systems Lebanon sal	Building and maintenance services	38,018.29
Lebanon	Globel Data Network Engineer S.A.R.	Motor vehicles and parts	71,340.02
Lebanon	HAIDAR TRADING EST	Building and maintenance services	34,392.00
Lebanon	Hammoud Hospital University Medical	Healthcare services	270,019.14
Lebanon	HANNA EL KHOURY & BROTHERSFORTRADE	Mineral and textile materials	118,800.00
Lebanon	Hôtel-Dieu de France Hospital	Healthcare services	100,000.00
Lebanon	IncoNet-Data Management SAL (IDMSAL	Engineering and research services	230,720.00
Lebanon	INFORMATION INTERNATIONAL SAL	Engineering and research services	31,075.00
Lebanon	International Logistics Services s.	Structures, construction components	51,796.52
Lebanon	JJS FAMILY FOUNDATION SAL	Management and admin services Mineral and textile materials	580,800.00
Lebanon	mansour group sarl		44,850.00
Lebanon Lebanon	MASHREK MEDICAL DIAGNOSTIC CENTER MECANIX SHOPS SARL	Healthcare services	33,025.10 53,500.00
Lebanon	MEDITERRANEANOILSHIPPING&TRANSPORTC	Motor vehicles and parts	11,259,472.00
Lebanon	MIRAGE CO.	Fuels and lubricants etc. Industrial cleaning services	100,000.00
Lebanon	Mobile Interim Company n2 sal	Public sector related services	264,000.00
Lebanon	National Electrical UtilityCompany	Public sector related services	69,663.21
Lebanon	NEW TRADING AND CONTRACING COMPANY(Industrial cleaning services	324,599.81
Lebanon	Parallel Contracting SAL	Building and maintenance services	60,500.00
Lebanon	POLYMEDICS sarl	Medical equipment	68,816.00
Lebanon	PROTECTRON PARTNERSHIP	Public order and security services	200,891.00
Lebanon	RAFIK HARIRI UNIVERSITY HOSPITAL	Healthcare services	49,537.65
Lebanon	Rim Natural Spring Mineral Water	Public sector related services	74,000.00
Lebanon	SaintGeorgeHospital-UniversityMedi	Healthcare services	96,500.00
Lebanon	SAWA EST	Public sector related services	47,874.03
Lebanon	SIMA INT'L SARL	Mineral and textile materials	52,439.50
Lebanon	Sultan Steel SARL	Structures, construction components	47,024.00
Lebanon	TREE AD SAL	Editorial, design, graphic services	60,000.00
Lebanon	Triple K trade and services SAI Off	Distribution equipment	75,382.19
Lebanon	Tropical Travel International For T	Transportation, storage, mail services	33,400.00
Lebanon	VULCAN INTERNATIONALOFFSHORES.A.L.	Sports and recreational equipment	44,319.00
Liberia	AFRIQUE CONSTRUCTION & MAINTENANCE	Cleaning equipment	54,165.00
Liberia	ANOTHER LEVEL INC.	Editorial, design, graphic services	45,150.00
Liberia	AUTO SPARE SERVICE	Motor vehicles and parts	109,000.40
Liberia	Cellcom Telecommunications Inc	Engineering and research services	194,950.00
Liberia	Cellcom Telecommunications Inc	Management and admin services	124,816.62
Liberia	Cellcom Telecommunications Inc	Public sector related services	362,000.00
Liberia	CENTER FOR THE PROMOTION OF	Editorial, design, graphic services	54,800.00
Liberia	CHINIE SANITATION INC.	Cleaning equipment	47,242.00
Liberia	CICA MOTORS LIBERIA INC	Transportation, storage, mail services	30,000.00
Liberia	D&G OFFICE DEPOT LTD.	IT and communications equipment	36,230.00
Liberia	DHL INTERNATIONAL LTD.	Transportation, storage, mail services	30,000.00
Liberia	ELIAS ANTOINE MOTORS	Transportation, storage, mail services	81,660.00
Liberia	EXECUTIVE SECURITY CONSULTANCY	Public order and security services	2,378,519.99
Liberia	F. M. T. CONSTRUCTION COMPANY	Industrial cleaning services	82,697.17
Liberia	FOFANA QUICK SERVICE SUPPLY	Mineral and textile materials	62,856.00
Liberia	Global Trust Assurance Liberia Ltd	Financial and insurance services	83,000.00
Liberia	Hammer Inc.	IT and communications equipment	61,995.38
Liberia	Hussein Naji Saad	Management and admin services	100,200.00
Liberia	INFORMATION PROVISION INC.	Public sector related services	30,000.00
Liberia	Liberia Airport Authority (LAA)	Transportation, storage, mail services	39,000.00
Liberia	Magna Diversified Corporation	Material handling machinery	120,000.00
Liberia	Matelco Inc.	Laboratory and testing equipment	39,785.00
Liberia	Mega Choice LLC	Motor vehicles and parts	31,401.00
Liberia	MILTON ROBINSON AND SONS INC	Building and maintenance services	56,000.00
Liberia	Mira Gas & Gas Inc.	Fuels and lubricants etc.	124,503.00
Liberia Liberia	MR. TONY T. HAGE	Management and admin services	75,000.00 49,000.00
Liberia	Novafone Inc. PAGS BODY REPAIR & MAINTENANCE	Management and admin services Transportation, storage, mail services	42,500.00
Liberia Liberia	Pan African Real Estate Corporation RASHPAL SINGH	Management and admin services Management and admin services	1,822,189.52 105,000.00
Liberia	RINDA INTERNATIONAL CLEARING AND FO	Material handling machinery	30,000.00
Liberia			218,802.20
Liberia	SALINCO INTERNATIONAL THE SALVATION ARMY (LIBERIA)	Industrial cleaning services Management and admin services	42,000.00
Liberia	TOTAL LIBERIA INC	Fuels and lubricants etc.	1,474,100.00
Liberia	ULTIMATE INVESTMENT & HOLDING	Industrial cleaning services	681,120.06
Liberia	UNIVERSAL VENTURE INC	Editorial, design, graphic services	33,100.00
Liberia	WONDERS INC.	Industrial cleaning services	153,715.63
Liberia	WONDERS INC.	Transportation, storage, mail services	59,939.03
Libya	Diar Al Bahr Tourism Investment	Management and admin services	2,260,643.67
Malaysia	MITD SDN BHD	Education and training services	269,900.00
Mali	2M CONSULT SARL	Building and maintenance services	101,763.44
Mali	ABDOUL AZIZ MANGANE	Management and admin services	680,441.49
Mali	ADAMOU IBRAHIM	Building and maintenance services	61,858.41
Mali	ADAMOU IBRAHIM	Industrial cleaning services	60,491.05
Mali	ADIS SARL	Building and maintenance services	34,842.90
			,



Location of supplier UNPD continued	Supplier name	Category description	PO value (USD)
Mali	ADIS SARL	Domestic appliances and electronics	35,903.38
Mali	Afribone Mali	Engineering and research services	285,204.90
Mali	AFRICA SUSTAINABILITY CENTRE FOUNDATION	Management and admin services	99,493.00
Mali	Agence Immobilière Malienne	Management and admin services	50,760.99
Mali	AGENCE MALIENNE DE PRESSE ET PUBLICITE	Editorial, design, graphic services	42,272.28
Mali	ANGELUS MALI	Structures, construction components	134,576.14
Mali	ARZA NEGOCE SARL	Laboratory and testing equipment	66,870.07
Mali	ARZA NEGOCE SARL	Mineral and textile materials	76,441.68
Mali	ASSISTANCE AEROPORTUAIRE DU MALI (A	Transportation, storage, mail services	3,333,837.09
Mali	AZAR SAMI NOHRA (HOTEL PLAZA)	Management and admin services	138,129.93
Mali	BADINA NORD-SUD SUARL	Mineral and textile materials	84,755.51
Mali			2,204,780.48
Mali	BAMBARA AFRICAN TOURS	Transportation, storage, mail services Building and maintenance services	
	BATIR ISSE TAZIDERT SARL	ŭ	79,634.60
Mali	BATIR ISSE TAZIDERT SARL	Mineral and textile materials	210,402.87
Mali	BATIR ISSE TAZIDERT SARL	Structures, construction components	67,972.71
Mali	Binthily Communication SARL	Industrial manufacturing services	36,178.71
Mali	Binthily Communication SARL	Management and admin services	588,496.35
Mali	Binthily Communication SARL	Published products	411,600.96
Mali	BOLLORE TRANSPORT & LOGISTICS	Management and admin services	438,311.31
Mali	BOLLORE TRANSPORT & LOGISTICS	Material handling machinery	44,986.46
Mali	BOLLORE TRANSPORT & LOGISTICS	Transportation, storage, mail services	2,158,127.63
Mali	Bureau Prive de placement pour l'Em	Mineral and textile materials	41,435.66
Mali	CACTUS - SERVICES SARL	Mineral and textile materials	93,462.48
Mali	CFAO MOTORS	Transportation, storage, mail services	127,621.84
Mali	Cisse et Freres Commerce General	Mineral and textile materials	39,971.53
Mali	CLINIQUE MEDICO-CHIRURGICALE ET DE	Healthcare services	1,133,781.27
Mali	COULIBALY FODE Entreprise de Comm	Building and maintenance services	442,393.38
Mali	CYNTHIA ENTREPRISE	Mineral and textile materials	81,871.21
Mali	DABO ENTREPRISE SARL	Building and maintenance services	12,804,797.03
Mali	Damco Logistic Mali SA	Transportation, storage, mail services	794,163.76
Mali	DHL INTERNATIONAL MALI SARL	Transportation, storage, mail services	30,456.60
Mali	DOUCOURE OUMAR	Management and admin services	30,020.26
Mali	ejrew azawad	Distribution equipment	39,802.66
Mali	EMPIRE KONE SARL	Electrical systems components	39,644.36
Mali	Entreprise bana construction	Manufacturing components	33,988.02
Mali	ENTREPRISE DE CONSTRUCTION BATIMENT	Building and maintenance services	89,287.60
Mali		-	
	Entreprise Nouhou Idrissa MAIGA ENI	Building and maintenance services	192,375.75
Mali	Entreprise Terist Kidal	Mineral and textile materials	115,288.03
Mali	Entreprise Terist Kidal	Structures, construction components	105,675.68
Mali	ESK-BTP (Entreprise Sékou KONATE -B	Building and maintenance services	39,933.98
Mali	ESK-BTP (Entreprise Sékou KONATE -B	Mineral and textile materials	37,223.15
Mali	Etablissement Galilé	Mineral and textile materials	254,314.92
Mali	Etablissement Galilé	Structures, construction components	50,333.68
Mali	ETABLISSEMENT MAMADOU DIALLO COMMER	Mineral and textile materials	96,574.35
Mali	FARIMA SARL	Distribution equipment	42,205.00
Mali	FARIMA SARL	Electrical systems components	176,996.59
Mali	FARIMA SARL	Tools and general machinery	39,932.20
Mali	G.I.E_CIDEN	Mineral and textile materials	97,751.24
Mali	G.I.E_CIDEN	Structures, construction components	124,454.47
Mali	GIE SOURCE DE VIE SARL	Mineral and textile materials	75,741.02
Mali	GIE SOURCE DE VIE SARL	Power generation machinery	44,994.98
Mali	GIE VOUS & NOUS	Public sector related services	501,741.29
Mali	GLOBAL ASSISTANCE	Material handling machinery	448,861.29
Mali	GMC-SARL	Building and maintenance services	89,710.94
Mali	Habitat sans frontières sa	Structures, construction components	154,572.19
Mali	HENRI CONSTRUCTION SARL	Building and maintenance services	284,348.70
Mali	HERDAN SARL	Management and admin services	30,020.26
Mali	HOTEL HENDRINA KHAN	Management and admin services	180,288.81
Mali	IMPRIME4 SARL	Published products	51,526.09
Mali	ISOVISION MALI Sarl	Laboratory and testing equipment	46,638.11
Mali	K-N Services - SARL	Paper materials and products	35,269.48
Mali	KABILABAT SARL	Building and maintenance services	502,174.21
Mali	Kara-Consult	Editorial, design, graphic services	30,165.16
	KORIKA TRAVAUX SARL		
Mali Mali		Building and maintenance services	86,930.50
Mali	Les Entreprises JOKER SARL	Building and maintenance services	236,847.85
Mali	LIBYAN AFRICANINVESTMENTCOMPANY-MAL	Building and maintenance services	720,847.07
Mali	LIBYAN AFRICANINVESTMENTCOMPANY-MAL	Management and admin services	5,380,533.96
Mali	LIMPA SARL	Industrial cleaning services	1,968,097.64
Mali	LY ABDOULAYE (VIAL - MALI_	Structures, construction components	45,285.58
Mali	Maga Divers S.A.R.L	Editorial, design, graphic services	36,634.43
Mali	Maga Divers S.A.R.L	Office equipment	31,598.35
Mali	Maga Divers S.A.R.L	Published products	64,499.82
Mali	Maga Divers S.A.R.L	Security and safety equipment	31,869.00
Mali	Maga Divers S.A.R.L	Transportation, storage, mail services	79,442.53
Mali	MAMADOU SAVANE	Management and admin services	35,532.69
Mali	MOULAYE AHMED OULD MOULAYE	Management and admin services	44,196.00
Mali	Moussa Maiga (Mali Promo 2000)	Published products	31,189.79
Mali	MY SERVICES - S.A.R.L	Industrial cleaning services	416,472.12
Mali	OASIS INTERNATIONAL GROUPE SARL	Public sector related services	46,704.30
Mali	OFFICE DE RADIODIFFUSION TELEVISION	Public sector related services Public sector related services	
			36,020.93
Mali	Orange Mali Sa	Engineering and research services	987,868.13
Mali	Orange Mali Sa	IT and communications equipment	443,535.00
Mali	PACT AFRIQUE	Apparel, luggage and personal care	109,070.67
Mali	PACT AFRIQUE	Published products	140,894.83



Location of supplier UNPD continued	Supplier name	Category description	PO value (USD)
Mali	SAHEL SERVICES MALI SARL	Building and maintenance services	357,381.60
Mali	SAHEL SERVICES MALI SARL	Mineral and textile materials	63,511.56
Mali	SECURICOM Protect SARL	Public order and security services	2,538,277.22
Mali	SERA Mali	Transportation, storage, mail services	119,334.71
Mali	SGEEM-BTP MALI SA	Editorial, design, graphic services	46,910.45
Mali	Société d'Etudes et d'Applications	Management and admin services	100,874.48
Mali	SOCIETE D'INGENIERIE ET DE COMMERCE	Industrial cleaning services	271,731.58
Mali	Societé d'Ingeniérie pour le Dévelo	Engineering and research services	147,473.11
Mali	SOCIETE ESPACE SON ET LUMIERE SARL	Structures, construction components	50,989.62
Mali	Societé Gabero Multi Services	Building and maintenance services	264,877.04
Mali	SOCIETE NAATA SARL	Mineral and textile materials	83,542.05
Mali	SOMAGEC-SARL	Building and maintenance services	1,847,962.61
Mali	SOTELMA S.A	Public sector related services	93,070.16
Mali	Sunu Assurances IARD	Financial and insurance services	204,998.20
Mali	TECHNOSERVICES SARL	Mineral and textile materials	85,319.77
Mali	TIM - CORP SUARL	Building and maintenance services	52,354.35
Mali	United Transit Company (UTC) S.A.	Transportation, storage, mail services	1,335,993.83
Mali	Universal Group SARL	Building and maintenance services	93,536.76
Mali	VIVO ENERGIE MALI	Fuels and lubricants etc.	328,569.41
Mali	WAMINU	Structures, construction components	114,132.28
Mali	YALCOUYE OUSMANE	Mineral and textile materials	55,448.69
Mali	YAYA DEMBELE (SOMONO ENTREPRISE)	Building and maintenance services	105,621.71
Mali	Z TRAVEL SARL	Transportation, storage, mail services	752,912.77
Malta	InternationalTranslationAgencyLimit	Editorial, design, graphic services	250,000.00
Morocco	DAOUFYS TRANSIT	Transportation, storage, mail services	30,816.96
Morocco	DISAKISMAL IMPORT-EXPORT	Cleaning equipment	40,170.23
Morocco Morocco	G4S INTEGRATED SERVICES MOROCCO SA G4S INTEGRATED SERVICES MOROCCO SA	Building and maintenance services Management and admin services	108,746.49 122,927.18
Morocco		Transportation, storage, mail services	
Morocco	G4S INTEGRATED SERVICES MOROCCO SA GIBAS CEMENT ET MARBRE	Management and admin services	61,616.91 144,000.00
Morocco	LES EAUX MINERALES D'OULMES SA	Food and beverage products	76,570.14
Morocco	Mr. Lahcen Ousalah T/A [Garage El-B	Transportation, storage, mail services	48,169.87
Morocco	rabat nettoyage service	Industrial cleaning services	134,428.92
Morocco	SOCIÉTÉ ATLAS SAHARA S.A.	Fuels and lubricants etc.	890,199.84
Morocco	Ste Sahara Interim SARL	Building and maintenance services	72,942.33
Morocco	VIVO ENERGY MAROC	Fuels and lubricants etc.	1,468,618.86
Nepal	Shree Airlines Private Limited	Transportation, storage, mail services	6,098,555.82
Netherlands	Dalsup B.V.	Medical equipment	91,127.68
Netherlands	Det Norske Veritas B.V.	Management and admin services	32,600.00
Netherlands	Devotra B.V.	Motor vehicles and parts	44,548.68
Netherlands	Devotra B.V.	Security and safety equipment	42,790.98
Netherlands	Devotra B.V.	Sports and recreational equipment	135,189.67
Netherlands	GRAIDCO Global Relief Aid and Devel	Furniture	36,072.21
Netherlands	GRAIDCO Global Relief Aid and Devel	Services industry equipment	67,464.45
Netherlands	GRAIDCO Global Relief Aid and Devel	Sports and recreational equipment	30,656.51
Netherlands	Holland Aviation B.V.	Motor vehicles and parts	64,654.00
Netherlands	Imres BV	Laboratory and testing equipment	134,501.25
Netherlands	Imres BV	Live plant and animal material	496,045.10
Netherlands	Imres BV	Medical equipment	155,496.50
Netherlands	Imres BV	Pharmaceuticals, contraceptives, vaccines	2,696,905.72
Netherlands	INMARSAT SOLUTIONS BV	Public sector related services	45,000.00
Netherlands	INTERNATIONALPROCUREMENTAGENCYB.V.	Cleaning equipment	61,494.00
Netherlands	INTERNATIONALPROCUREMENTAGENCYB.V.	Transportation, storage, mail services	149,445.94
Netherlands	Marlink B.V.	Engineering and research services	270,000.00
Netherlands	Marlink B.V.	Public sector related services	306,000.00
Netherlands	NETHERLANDS FORENSIC INSTITUTE	Public order and security services	60,761.90
Netherlands	O3b Sales BV	Engineering and research services	8,783,012.19
Netherlands	O3b Sales BV	IT and communications equipment	3,449,890.07
Netherlands	O3b Sales BV	Management and admin services	1,726,561.76
Netherlands	PERMANENT COURT OF ARBITRATION	Management and admin services	260,000.00
Netherlands	Promisan b.v.	Engineering and research services	265,081.95
Netherlands	Santpoort Project Supplies B.V.	Distribution equipment	59,374.00
Netherlands	Santpoort Project Supplies B.V.	Electrical systems components	82,603.72
Netherlands	Santpoort Project Supplies B.V.	Manufacturing components	41,377.60
Netherlands	Santpoort Project Supplies B.V.	Motor vehicles and parts	83,748.03
Netherlands	Santpoort Project Supplies B.V.	Office equipment	44,091.42
Netherlands	Santpoort Project Supplies B.V.	Power generation machinery	403,841.69
Netherlands	Santpoort Project Supplies B.V.	Printing, photo and AV equipment	62,694.26
Netherlands	Santpoort Project Supplies B.V.	Published products	106,153.73
Netherlands	Santpoort Project Supplies B.V.	Security and safety equipment	835,342.10
Netherlands	SITA NV	Engineering and research services	7,649,610.16
Netherlands	SITA NV	IT and communications equipment	255,496.00
Netherlands	SITA NV	Laboratory and testing equipment	127,554.70
Netherlands	Stichting International Dispensary	Pharmaceuticals, contraceptives, vaccines	121,382.80
Netherlands	Stichting Sanquin Bloedvoorziening The Student Hotel Dep Haag R V	Pharmaceuticals, contraceptives, vaccines	920,748.28
Netherlands	The Student Hotel Den Haag B.V.	Management and admin services	37,999.44
Netherlands	UNOY PEACEBUILDERS	Engineering and research services	60,000.00
New Zealand	4RF Limited	Electrical systems components	33,492.00
New Zealand	4RF Limited	IT and communications equipment	470,824.00
Nigeria	Amagansett Nigeria Itd	Industrial manufacturing services	44,370.00
Nigeria	Beam Systems Limited	Building and maintenance services	510,291.00
Nigeria	Cotoaz Shipping and Logistics Limit	Transportation, storage, mail services	60,622.25
Norway	AS Aircontact	Transportation, storage, mail services	274,800.00
Norway	Geocap AS	Engineering and research services	69,721.00



Location of supplier UNPD continued	Supplier name	Category description	PO value (USD)
Norway	Marlink Enterprise AS	Public sector related services	39,000.00
Norway	NORWEGIAN REFUGEE COUNCIL - NRC	Public order and security services	197,580.13
Norway	W.GIERTSEN HALLSYSTEM A.S	Land, building and structures	846,100.00
Pakistan	BARKHA INTERNATIONAL (PVT) LTD	Building and maintenance services	31,616.38
Pakistan	HAJI GHULAM RASOOL & SONS FILLING	Fuels and lubricants etc.	41,129.76
Pakistan	ISLAMABAD METROPOLIS SERVICES	Industrial cleaning services	40,151.08
Pakistan	KOHSAR FILLING STATION	Fuels and lubricants etc.	33,644.85
Pakistan	MIR & SONS PETROLEUM SERVICES	Fuels and lubricants etc.	34,460.16
Pakistan	MULTI TECH SYSTEMS (PVT) LTD	IT and communications equipment	105,447.64
Pakistan	Security & Management Services (Pvt	Public order and security services	191,493.57
Pakistan	SHAHZEB & WASIF FILLING STATION	Fuels and lubricants etc.	45,152.85
Pakistan	SHAMA SERVICE STATION	Fuels and lubricants etc.	38,418.29
Pakistan	SKARDU FILLING STATION	Fuels and lubricants etc.	44,716.95
Panama	ES-KO International Inc.	Food and beverage products	110,427,677.38
Panama	ES-KO International Inc.	Industrial cleaning services	144,882.24
Panama	ES-KO International Inc.	Travel, food and lodging	611,933.81
Portugal	EUROATLANTIC Airways	Transportation, storage, mail services	2,179,978.00
Republic of Korea	HEESUNG POLYMER CO.,LTD.	Land, building and structures	2,973,117.00
Republic of Korea	HYUNDAI MOBIS	Motor vehicles and parts	38,491.67
Republic of Korea	INCHEON FREE ECONOMIC ZONE - IFEZ Korean Air Lines CoLtd.	Building and maintenance services Transportation, storage, mail services	311,134.45 721,292.00
Republic of Korea	YOUYANG AIRPORT LIGHTING EQUIPMENTI		
Republic of Korea Russian Federation	Aviacon Zitotrans Air Company	Transportation, storage, mail services Transportation, storage, mail services	323,000.00 3,040,746.00
Russian Federation	CJSC Convers Avia Airline	Transportation, storage, mail services Transportation, storage, mail services	1,669,565.00
Russian Federation	Interdialect+ LLC	Editorial, design, graphic services	401,150.00
Russian Federation	JSC Nizhnevartovskavia	Transportation, storage, mail services	39,136,074.72
Russian Federation	JSC Vostok Aviation Company	Transportation, storage, mail services Transportation, storage, mail services	17,329,784.40
Russian Federation	Limited Liabilty Company "Abakan Ai	Transportation, storage, mail services Transportation, storage, mail services	1,739,293.00
Russian Federation	LLC "Airline "VIM-AVIA"	Transportation, storage, mail services	1,150,425.00
Russian Federation	Nord Wind Limited LiabilityCompany	Transportation, storage, mail services	10,699,586.82
Russian Federation	PANH Helicopters	Transportation, storage, mail services	4,506,135.87
Russian Federation	Russian Translation Company	Editorial, design, graphic services	356,884.00
Russian Federation	SKOL Airline, LLC	Transportation, storage, mail services	17,608,286.17
Russian Federation	UTair - Helicopter Services	Transportation, storage, mail services	55,834,595.10
Russian Federation	UTair Aviation, Joint StockCompany	Transportation, storage, mail services	67,000,825.32
Russian Federation	UTair CJSC	Transportation, storage, mail services	20,974,844.31
Rwanda	BELVEDERE LINES	Motor vehicles and parts	180,250.00
Rwanda	CROSSLINK SERVICES (RWANDA) LTD	Management and admin services	480,000.00
Rwanda	KK SECURITY RWANDA SARL	Public order and security services	48,371.20
Rwanda	Magasin Gulam Trading	IT and communications equipment	45,852.00
Rwanda	Magasin Gulam Trading	Mineral and textile materials	72,451.00
Rwanda	Magasin Gulam Trading	Office equipment	74,464.00
Rwanda	Magasin Gulam Trading	Paper materials and products	55,076.00
Rwanda	MUNYANGANIZI BIKORO	Management and admin services	53,690.00
Rwanda	SDC INTERLOGISTICS LTD	Transportation, storage, mail services	266,667.00
Rwanda	VOLCANO LIMITED	Transportation, storage, mail services	60,000.00
Senegal	ALIZES S.A.	Industrial cleaning services	32,335.80
Senegal	CUMMINS AFRIQUE DE L'OUEST SUARL	Power generation machinery	77,920.57
Senegal	SONATEL SA	Engineering and research services	39,910.36
Serbia	Arhi.pro d.o.o.	Building and maintenance services	202,414.08
Serbia	G4S SECURE SOLUTIONS	Public order and security services	43,788.62
Serbia	NEW YORK TRADE D.O.O.	Industrial cleaning services	39,500.00
Sierra Leone	SATGURU TRAVELS AND TOURS SERVICES	Travel, food and lodging	110,400.00
Singapore	CADG Engineering Pte Ltd.	Land, building and structures	1,078,650.00
Singapore	CADG Engineering Pte Ltd.	Transportation, storage, mail services	150,000.00
Singapore	Hills International (Singapore)	Apparel, luggage and personal care	49,500.00
Somalia	BURUNTI REAL ESTATE & GENERAL TRADI	Management and admin services	39,600.00
Somalia	Danwadaag Sanitation and HR Company	Industrial cleaning services	107,250.00
Somalia	Daruro Travel Agency Ltd.	Transportation, storage, mail services	31,960.00
Somalia	Duguf Enterprise Security Services	Public order and security services	317,101.07
Somalia	Favorillo	Transportation, storage, mail services	800,000.00
Somalia	FEDERAL GOVERNMENT OF SOMALIA	Public order and security services	43,800.00
Somalia	Gen. Mohamud Sheikh Ali	Management and admin services	188,200.00
Somalia	Hormuud Telecom Somalia	Public sector related services	43,200.00
Somalia	Horn procurement and logistics Itd	Building and maintenance services	642,139.50
Somalia	HURUSE & BROTHERS PROPERTY LIMITED	Management and admin services	1,479,119.02
Somalia Somalia	I.A.G. INTERNATIONAL CO.L.C	Building and maintenance services	700,000.00
	I.A.G. INTERNATIONAL CO.L.L.C	Structures, construction components	3,488,691.21
Somalia Somalia	Ibrahim Abukar Amin ISTAHIL CONSTRUCTION AND LOGISTIC	Management and admin services Building and maintenance services	159,588.00 77,858.44
Somalia		-	30,000.00
Somalia	Lamey Trading and Construction Comp Marhaba General Trading Company Ltd	Food and beverage products Paper materials and products	31,200.00
Somalia	Mohamed Farah Hersi	Management and admin services	207,000.00
Somalia	Mohamed Shafie and Sons Realstate	Management and admin services	30,000.00
Somalia	MR. AHMED HASSAN EGAL	Management and admin services	60,000.00
Somalia	Nationlink Telecom	Public sector related services	43,200.00
Somalia	Peace Business Group	Transportation, storage, mail services	336,340.00
Somalia	PHYSICAL RISK SOLUTIONS	Public order and security services	576,618.00
Somalia	PUNTLAND SPECIAL PROTECTION UNIT	Public order and security services	76,960.00
Somalia	sicad limited	Industrial cleaning services	75,600.00
Somalia	SOMCAST NETWORKS LTD	Engineering and research services	351,000.00
Somalia	STAR GENERAL TRADING COMPANY	Mineral and textile materials	57,800.00
Somalia	syl hotel inc	Travel, food and lodging	96,330.00
Somalia	The Village Hotels and Restaurants	Travel, food and lodging	40,425.00
			,50



Location of supplier UNPD continued	Supplier name	Category description	PO value (USD)
Somalia	UNDP-SOMALIA	Financial and insurance services	215,246.00
Somalia	UNDP-SOMALIA	Management and admin services	63,285.12
Somalia	UNDP-SOMALIA	Public sector related services	116,590.16
Somalia	VILLA ROSE LTD	Travel, food and lodging	41,800.00
Somalia	Yusuf Ali Mohamed	Management and admin services	120,000.00
South Africa	Aircraft Systems South Africa (Pty)	Transportation, storage, mail services	1,945,289.25
South Africa	BalmOral Central Contracts SA (Pty)	Transportation, storage, mail services	2,471,463.65
South Africa	Business Harmony 48 (Pty) Ltd	Structures, construction components	33,023.00
South Africa	C AND G Air	Transportation, storage, mail services	21,591,296.36
South Africa South Africa	Cem Air (PTY) LTD Cem Air (PTY) LTD	Fuels and lubricants etc.	250,000.00 622,962.50
South Africa	Dangerous Goods Management South Af	Transportation, storage, mail services Education and training services	45,500.00
South Africa	Denel (SOC) Ltd trading as Denel La	Industrial cleaning services	1,269,927.70
South Africa	Denel (SOC) Ltd trading as Denel La	Public order and security services	6,353,370.74
South Africa	Denel (SOC) Ltd trading as Denel La	Travel, food and lodging	7,425,967.44
South Africa	Denel Vehicle Systems (Pty) Ltd	Motor vehicles and parts	113,758.19
South Africa	FRANKLINE ENGINEERING	Manufacturing components	86,540.48
South Africa	FRANKLINE ENGINEERING	Office equipment	57,653.40
South Africa	MECHEM (PTY) LTD	Building and maintenance services	465,691.16
South Africa	MECHEM (PTY) LTD	Travel, food and lodging	225,720.00
South Africa	Misec Advisory PTY Ltd	IT and communications equipment	251,580.00
South Africa	National Airways CorporationPtyLimi	Transportation, storage, mail services	2,838,333.74
South Africa	NETCARE LIMITED	Healthcare services	299,000.00
South Africa	Safair Operations (Pty) Ltd	Transportation, storage, mail services	36,477,680.34
South Africa	tamasha trading pty ltd	Paper materials and products	35,917.23
South Africa	THE ASSOCIATION FOR OPERATIONS	Education and training services	36,085.37
South Africa	TRANSIT FREIGHT FORWARDING (PTY) LT	Transportation, storage, mail services	85,100.00
South Africa	UTair South Africa (PTY) LTD	Transportation, storage, mail services	1,031,833.90
South Sudan	Abraham logistics and construction	Structures, construction components	38,325.00
South Sudan	ADEN LIMITED	Security and safety equipment	51,290.00
South Sudan	ADEN LIMITED	Tools and general machinery	38,838.30
South Sudan	ADVENTIST DEVELOPMENT & RELIEF AGENCY	Management and admin services	240,000.00
South Sudan	AMMARS COMPANY LIMITED	Mineral and textile materials	384,735.00
South Sudan	AMMARS COMPANY LIMITED	Transportation, storage, mail services	2,933,075.00
South Sudan	Amoo Holdings International Itd	Building and maintenance services	84,400.00
South Sudan	Amoo Holdings International Itd	Distribution equipment	49,818.00
South Sudan	Amoo Holdings International Itd	Mineral and textile materials	595,984.30
South Sudan	Amoo Holdings International Itd	Structures, construction components	36,024.40
South Sudan	Amoo Holdings International Itd	Transportation, storage, mail services	3,547,869.63
South Sudan	Aptin Media Sudan Limited	Engineering and research services	30,400.00
South Sudan	AQUASAN LIMITED	Material handling machinery	419,860.00
South Sudan	awet heavy machinery private limite	Mineral and textile materials	76,608.00
South Sudan	BLUE GENERAL TRADING LTD	Mineral and textile materials	39,550.00
South Sudan	BLUE GENERAL TRADING LTD	Structures, construction components	131,322.00
South Sudan	CROWN AUTO TRADE LIMITED	Transportation, storage, mail services	30,000.00
South Sudan	DEPARTMENT OF PUBLIC HEALTH	Industrial cleaning services	95,000.00
South Sudan	EMAHA GENERAL CONSTRUCTION AND TRAD EPHPHATHA INVESTMENT LTD	Building and maintenance services	351,578.60
South Sudan South Sudan		Building and maintenance services Mineral and textile materials	1,366,401.00 92,820.00
South Sudan	HILAAC General Trading company.ltd HOL CONSTRUCTION LTD	Public sector related services	986,712.50
South Sudan	HOL CONSTRUCTION LTD	Structures, construction components	64,500.00
South Sudan	ILONG COMPANY LTD	Transportation, storage, mail services	75,000.00
South Sudan	JAGAN DRILLING SS CO LIMITED	Building and maintenance services	90,900.00
South Sudan	Juba Nabari Water Pump Co. Ltd.	Building and maintenance services	56,540.00
South Sudan	Lado Shogi Khamis Andrew	Management and admin services	36,000.00
South Sudan	Life for Construction Co. Ltd.	Building and maintenance services	74,500.00
South Sudan	MADRAL DEVELOPMENT ORGANIZATION	Industrial cleaning services	109,440.00
South Sudan	Maxim construction & general Trade	Transportation, storage, mail services	366,000.00
South Sudan	MT.SINAI GENERAL TRADING COMPANY LI	Distribution equipment	66,710.00
South Sudan	MT.SINAI GENERAL TRADING COMPANY LI	Structures, construction components	108,350.00
South Sudan	MTN SOUTH SUDAN LTD	Engineering and research services	366,351.20
South Sudan	NATIONAL INSURANCE CORPORATION (SS)	Financial and insurance services	362,349.00
South Sudan	ORIGO AGENCIES LTD	Building and maintenance services	61,373.31
South Sudan	RELIANCE (S) SOLUTION LTD.	Building and maintenance services	794,930.00
South Sudan	SATELLITE VISION COMPANY LTD	Public sector related services	30,864.00
South Sudan	SOUTHERN SUDAN BEVERAGES LIMITED	Management and admin services	379,647.20
South Sudan	SOUTHERN SUDAN BEVERAGES LIMITED	Public sector related services	189,823.60
South Sudan	Universal Printers Company Limited	Editorial, design, graphic services	38,833.00
South Sudan	Upper Nile Construction Limited	Building and maintenance services	590,000.00
South Sudan	Upper Nile Construction Limited	Industrial cleaning services	718,500.00
South Sudan	Upper Nile Construction Limited	Structures, construction components	30,000.00
South Sudan	Virgin General Trading Co. Ltd	Transportation, storage, mail services	380,500.00
South Sudan	WARRIOR SECURITY LIMITED	Public order and security services	17,838,141.16
South Sudan	WFP - SOUTH SUDAN	Management and admin services	33,161.28
South Sudan	Win Hi-tech Trade and Engineering C	Building and maintenance services	71,626.73
Spain	ABC Arquitectura Modular S.L.	Building and maintenance services	260,901.92
Spain	AGROVERT LEVANTE SL	Building and maintenance services	40,433.63
Spain	Air Europa Líneas Aéreas SA	Transportation, storage, mail services	402,500.00
Spain	CETECK TECNOLOGICA, SOCIEDAD LIMITA	Building and maintenance services	47,668.15
Spain	CLECE, S.A.	Building and maintenance services	113,587.31
Spain	COMUNICACIÓN MULTILINGÜE, S.L	Editorial, design, graphic services	623,299.64
Spain	Endesa Energía S.A.	Public sector related services	553,097.35
Spain	EQUIPOS MOVILES DE CAMPANA ARPASAU	Engineering and research services	35,311.77
Spain	EQUIPOS MOVILES DE CAMPANA ARPASAU	Manufacturing components	74,502.17



Location of supplier UNPD continued	Supplier name	Category description	PO value (USD)
Spain	EQUIPOS MOVILES DE CAMPANA ARPASAU	Power generation machinery	105,422.56
Spain	GEDESUR, S.L.	Building and maintenance services	135,533.55
Spain	INES INGENIEROS CONSULTORES, S.L.	Engineering and research services	98,000.00
Spain	ISS Facility Services Multiservicio	Industrial cleaning services	102,660.00
Spain	LOGWARE ESPAÑA S.L.	Engineering and research services	499,320.27
Spain	PROSEGUR SOLUCIONES INTEGRALES DE S	Public order and security services	385,231.86
Spain	REDONDO Y GARCIA, S.A	Electrical systems components	4,848,360.00
Spain	S2 Grupo de Innovación en Procesos	Engineering and research services	1,151,606.15
Spain	Schneider Electric IT Spain S.L. SEGURISA SERVICIOS INTEGRALES DESEG	Engineering and research services	36,172.57
Spain	SOCIEDAD VALENCIANA DE SERVICIOS AL	Public order and security services	90,434.02 83,975.79
Spain Spain	SPECIALIST COMPUTER CENTRES S.L	Building and maintenance services Engineering and research services	54,597.54
Spain	Swiftair	Transportation, storage, mail services	6,647,322.75
Spain	TELEFÓNICA DE ESPAÑA S.A.	Engineering and research services	119,333.55
Spain	TELEFÓNICA DE ESPAÑA S.A.	Public sector related services	327,383.79
Sudan	AGILA ABDEL BAGI OMAR ATTIA	Management and admin services	54,000.00
Sudan	AGRICULTURAL RESEARCH	Management and admin services	48,000.00
Sudan	Ahmed Elghazi For Petroleum And	Distribution equipment	109,929.72
Sudan	Ahmed Elghazi For Petroleum And	Power generation machinery	110,205.00
Sudan	AISHA HUSSAIN IBRAHIM	Management and admin services	31,500.00
Sudan	AL FASHIR UNIVERSITY INVESTMENT	Public sector related services	116,351.23
Sudan	ALGURASHIINTERNATIONALFORSERVICES&I	Transportation, storage, mail services	200,000.00
Sudan	ARAB COMPANY FOR OPTICALS, MEDICINE,	Building and maintenance services	199,238.18
Sudan	Awafi for Agriculture Services & Pu	Healthcare services	75,951.68
Sudan	Ayman Sayed Abdelgadir Elkhabir	Management and admin services	90,000.00
Sudan	AZBAR FOR INDUSTRY, TRANSPORTATION&S	Building and maintenance services	221,529.40
Sudan	BABE ALMADINA FOR ELECTRONICS .Ltd	Services industry equipment	102,342.53
Sudan	BIRAWI INTERNATIONAL FOR	Building and maintenance services	780,000.00
Sudan	BLOCKED-ALPHA GROUP TRADING & SERVICES	Power generation machinery	136,066.45
Sudan	BLOCKED-ALPHA GROUP TRADING & SERVICES	Transportation, storage, mail services	68,296.07
Sudan	BOLLORE AFRICA LOGISTICS (SUDAN)CO.	Transportation, storage, mail services	80,335.76
Sudan	DHL	Transportation, storage, mail services	162,981.00
Sudan	Diesel Heavy Equipment	Motor vehicles and parts	40,017.94
Sudan	dimensiongroupforengineering&servic	Building and maintenance services	370,000.00
Sudan	ELNAWA SERVICES AND INVESTMENTCO.LT	Transportation, storage, mail services	275,000.00
Sudan	Galdamour Trading Co. Ltd.	Fuels and lubricants etc.	77,691.50
Sudan	Glyas Trading and Services	Industrial cleaning services	50,000.00
Sudan	Glyas Trading and Services	Public sector related services	130,000.00
Sudan	GOLDEN ARROW CO., LTD.	Transportation, storage, mail services	31,026.99
Sudan Sudan	HANEER ENGINEERING CO.Ltd	Material handling machinery	50,200.00
Sudan	HassanStoresforEquipmentandServices HassanStoresforEquipmentandServices	Motor vehicles and parts Power generation machinery	33,000.00 49,700.00
Sudan	HAWADIN STORES	Motor vehicles and parts	215,550.00
Sudan	IOM - SUDAN	Building and maintenance services	256,160.83
Sudan	KALZAC CONSOLIDATED SERVICES	Transportation, storage, mail services	50,000.00
Sudan	MANO FOR ROADS & BRIDGES PROJECT	Mineral and textile materials	1,063,427.00
Sudan	MANO FOR ROADS & BRIDGES PROJECT	Structures, construction components	108,550.00
Sudan	MOHAMED ABAKER ABDALLA	Public sector related services	36,794.91
Sudan	MOHAMED ABUZEID QUARRIES	Mineral and textile materials	658,000.00
Sudan	MOHAMMED ADAM ABDALLAH HASSAN	Public sector related services	30,828.42
Sudan	NEW LIFE PRINTING PRESS	Industrial manufacturing services	138,550.00
Sudan	NIEMAT SALEM AHMED	Management and admin services	203,280.00
Sudan	Oil Energy Co. Limited	Fuels and lubricants etc.	74,090,900.00
Sudan	Oneport-MAKS Joint Venture	Transportation, storage, mail services	560,000.00
Sudan	PANCROP COMMERCIAL CO LTD	Building and maintenance services	43,761.75
Sudan	PANCROP COMMERCIAL CO LTD	Cleaning equipment	39,265.00
Sudan	PANCROP COMMERCIAL CO LTD	Furniture	34,149.45
Sudan	PANCROP COMMERCIAL CO LTD	Industrial cleaning services	799,175.75
Sudan	PANCROP COMMERCIAL CO LTD	Industrial manufacturing machinery	49,606.00
Sudan	PANCROP COMMERCIAL CO LTD	IT and communications equipment	49,895.00
Sudan	PANCROP COMMERCIAL CO LTD	Paper materials and products	54,012.00
Sudan	PANCROP COMMERCIAL CO LTD	Power generation machinery	136,507.00
Sudan	PANCROP COMMERCIAL CO LTD	Published products	64,743.50
Sudan	PANCROP COMMERCIAL CO LTD	Security and safety equipment	37,585.50
Sudan	PANCROP COMMERCIAL COLLED	Services industry equipment	33,350.00
Sudan	PANCROP COMMERCIAL CO LTD	Travel, food and lodging	650,000.00
Sudan	PROMARK FOR PROMOTIONS AND	Industrial manufacturing services	100,000.00
Sudan	PROMARK FOR PROMOTIONS AND	Material handling machinery	40,000.00
Sudan	PROMARK FOR PROMOTIONS AND	Published products Management and admin convices	30,000.00
Sudan	RAFIEG FAIG OBIED	Management and admin services	45,762.75
Sudan	Raiba Trans Co. Ltd	Transportation, storage, mail services	100,000.00
Sudan	REPRO COMPANY LTD	Industrial manufacturing services	100,000.00
Sudan	RUSSEL TRANSPORT CO. LTD	Transportation, storage, mail services	993,381.69
Sudan	SANA ABDULLAH ABDULHAY	Management and admin services	134,469.72
Sudan Sudan	SAVANNA INSURANCE COMPANY LTD.	Financial and insurance services Chemicals	943,656.56
	Tajujfordevelopment&investmentcompa		101,956.00
Sudan Sudan	Tajujfordevelopment&investmentcompa TAMURAI FOR INVESTMENT COMPANY LTD	Transportation, storage, mail services Mineral and textile materials	1,796,951.16
Sudan	TARIG MOHAMMED AHMED MOHAMMED	Public sector related services	169,494.00 36,000.00
Sudan	THE GREAT RUAHA DRILLING (SS) LTD	Building and maintenance services	307,800.00
Sudan	UNOPS-SOUTH SUDAN	Management and admin services	108,000.00
Sudan	ZAIN TELEPHONE CO. LTD	Public sector related services	122,939.16
Sweden	BIAB International Aktiebolag	Apparel, luggage and personal care	245,701.40
Sweden	BIAB International Aktiebolag	Cleaning equipment	301,062.37
		•	. ,



Location of supplier	Supplier name	Category description	PO value (USD)
UNPD continued Sweden	BIAB International Aktiebolag	Manufacturing components	770,317.08
Sweden		<u> </u>	
	BIAB International Aktiebolag	Material handling machinery	30,499.67
Sweden	BIAB International Aktiebolag	Paper materials and products	83,925.17
Sweden Sweden	BIAB International Aktiebolag	Sports and recreational equipment	101,343.50
	BIAB International Aktiebolag	Structures, construction components	192,114.88
Sweden	BIAB International Aktiebolag	Tools and general machinery	33,431.98
Sweden	Gratts International AB	Mineral and textile materials	343,222.00
Sweden	Mitel Sweden AB	Education and training services	32,836.96
Sweden	Mitel Sweden AB	IT and communications equipment	994,735.67
Sweden	ROYAL INSTITUTE OF TECHNOLOGY - KUNGLIGA	Management and admin services	41,600.00
Sweden	Saab AB	Engineering and research services	1,608,554.85
Sweden	Saab AB	Transportation, storage, mail services	6,893,912.50
Sweden	SWEDISH NATIONAL FORENSIC CENTRE	Public order and security services	45,066.24
Sweden	Valneva Sweden AB	Pharmaceuticals, contraceptives, vaccines	328,995.01
Switzerland	ASSOCIATION LES RESCAPES	Editorial, design, graphic services	66,749.00
Switzerland	Crypto AG	Building and maintenance services	196,197.33
Switzerland	Crypto AG	IT and communications equipment	431,129.15
Switzerland	Crypto AG	Management and admin services	225,049.31
Switzerland	GSX Groupware Solutions Sàrl	Engineering and research services	43,022.12
	·	<u> </u>	
Switzerland	IATA	Education and training services	295,300.00
Switzerland	International Computing Centre	Engineering and research services	43,238.00
Switzerland	INTERNATIONAL COMPUTING CENTRE	Engineering and research services	2,264,921.00
Switzerland	INTERTRADE INTERNATIONAL SERVICESSA	Apparel, luggage and personal care	319,767.69
Switzerland	INTERTRADE INTERNATIONALSERVICESSA	Distribution equipment	298,834.85
Switzerland	INTERTRADE INTERNATIONALSERVICESSA	Domestic appliances and electronics	43,920.00
Switzerland	INTERTRADE INTERNATIONALSERVICESSA	Electrical systems components	268,644.45
Switzerland	INTERTRADE INTERNATIONALSERVICESSA	Electronic components	36,562.50
Switzerland	INTERTRADE INTERNATIONALSERVICESSA	IT and communications equipment	75,446.34
Switzerland	INTERTRADE INTERNATIONALSERVICESSA	Land, building and structures	3,135,930.00
Switzerland	INTERTRADE INTERNATIONALSERVICESSA	Manufacturing components	1,949,039.33
Switzerland	INTERTRADE INTERNATIONALSERVICESSA	Material handling machinery	584,360.88
Switzerland	INTERTRADE INTERNATIONALSERVICESSA	Mineral and textile materials	132,549.50
Switzerland	INTERTRADE INTERNATIONAL SERVICESSA	Motor vehicles and parts	117,791.67
Switzerland	INTERTRADE INTERNATIONALSERVICESSA	Office equipment	30,085.00
Switzerland	INTERTRADE INTERNATIONAL SERVICESSA	Paper materials and products	35,484.34
Switzerland	INTERTRADE INTERNATIONALSERVICESSA	Power generation machinery	727,057.88
Switzerland	INTERTRADE INTERNATIONALSERVICESSA	Security and safety equipment	81,602.00
Switzerland	INTERTRADE INTERNATIONALSERVICESSA	Services industry equipment	70,661.00
Switzerland	INTERTRADE INTERNATIONALSERVICESSA	Structures, construction components	218,595.40
Switzerland	INTERTRADE INTERNATIONALSERVICESSA	Transportation, storage, mail services	70,189.00
Switzerland	Mannet Sarl	Financial and insurance services	297,201.78
Switzerland	Open Systems AG	IT and communications equipment	1,269,013.78
Switzerland	Supreme Foodservice GmbH	Food and beverage products	13,864,350.02
Switzerland	Supreme Foodservice GmbH	Travel, food and lodging	290,618.44
Switzerland	swisspeace	Management and admin services	56,890.24
Switzerland	WHO-HQ	Management and admin services	35,252.00
Switzerland	WIPO-HQ	Editorial, design, graphic services	144,723.10
Syrian Arab Republic	Ali Esmael Sole Establishment	Distribution equipment	40,753.08
Syrian Arab Republic	Jupiter Investment Co.,Ltd.,"FONDOK	Building and maintenance services	37,236.30
Syrian Arab Republic	•	· · · · · · · · · · · · · · · · · · ·	1,428,356.00
	Jupiter Investment Co.,Ltd.,"FONDOK	Management and admin services	10 100 50
Syrian Arab Republic	Kumai Hilai	Building and maintenance services	46,433.50
Syrian Arab Republic	Kumai Hilal	Land, building and structures	175,115.10
Syrian Arab Republic	Kumai Hilal	Public order and security services	49,754.19
Syrian Arab Republic	MOHAMMED MAHER AL-MADFAI	Transportation, storage, mail services	65,000.00
Syrian Arab Republic	Nader Hamida Co.	Structures, construction components	38,419.40
Syrian Arab Republic	Rami Ghonem	Building and maintenance services	118,193.65
Syrian Arab Republic	RIAD HAMDI KOUSAIBATI	Management and admin services	120,000.00
Syrian Arab Republic	Syrian Saudi for touristic investme	Management and admin services	2,182,943.06
Syrian Arab Republic	Thaer Ali Al Younes	Industrial cleaning services	131,381.02
Tunisia	HB Aviation Training Services	Education and training services	46,800.00
Tunisia	IC SECURITY SYSTEMS OF TUNISIA	Public order and security services	90,987.93
Tunisia	STUNAS INDUSTRIES	Management and admin services	1,140,411.28
Turkey	AKAN-SEL NAKLIYATPETROLSANAYIVETICA	Transportation, storage, mail services	35,000.00
Turkey	ANT INSAAT MADEN SANAYI LTD. STI.	Building and maintenance services	194,500.00
Turkey	ITS HAVACILIK VE DIS TIC LTD STI	Distribution equipment	75,880.00
Turkey	MehmetGokdemirInsaatSanayiTicaretLi	Building and maintenance services	472,766.99
•	•	•	
Turkey	MehmetGokdemirInsaatSanayiTicaretLi	Structures, construction components	431,146.92
Turkey	TECIMER DIS TICARET LIMITEDSIRKETI	Cleaning equipment	177,000.00
Turkey	UNDP-TURKEY	Financial and insurance services	96,253.60
Uganda 	A & M EXECUTIVE CLEANING SERVICESCO	Industrial cleaning services	3,411,316.00
Uganda	AERO-PIONEER OF AFRICA LIMITED	Material handling machinery	296,887.03
Uganda	AQUA COOLERS LTD.	Public sector related services	60,300.00
Uganda	AQUA COOLERS LTD.	Services industry equipment	180,900.00
Uganda	BOLLORE AFRICA LOGISTICS UGANDA	Transportation, storage, mail services	428,913.26
Uganda	CIRCULAR SUPPLY (U) LIMITED	Cleaning equipment	155,353.98
Uganda	CIRCULAR SUPPLY (U) LIMITED	Laboratory and testing equipment	120,078.91
Uganda	CIRCULAR SUPPLY (U) LIMITED	Medical equipment	203,452.93
Uganda	CMM MOTOR SPARES LTD	Distribution equipment	39,800.00
-			
Uganda	CMM MOTOR SPARES LTD	Power generation machinery	53,650.00
Uganda	DIMENSION DATA (UGANDA) LIMITED.	Building and maintenance services	295,905.20
-	Prince Control of the		70 757 00
Uganda	edieengineering co ltd	Laboratory and testing equipment	79,752.00
Uganda Uganda	ENTEBBE HANDLING SERVICES LIMITED	Education and training services	248,208.00
Uganda			



Location of supplier UNPD continued	Supplier name	Category description	PO value (USD)
Uganda	EXCEL CONSTRUCTION LIMITED	Building and maintenance services	3,348,750.26
Uganda	FLEXI HEALTHCARE LIMITED	Laboratory and testing equipment	32,983.10
Uganda	Gach Services Limited	Transportation, storage, mail services	458,103.20
Uganda	GENTEX ENTERPRISES LIMITED	Distribution equipment	222,944.00
Uganda	GLOBAL TECHNOLOGIES UGANDA LIMITED	Building and maintenance services	62,744.79
Uganda	IMPERIAL BOTANICAL BEACH HOTEL	Transportation, storage, mail services	37,752.00
Uganda	KAMUA ENGINEERING INTERNATIONAL JAN	Industrial cleaning services	370,320.00
Uganda	KILOBI INTERNATIONAL LIMITED	Material handling machinery	36,861.00
Uganda	KWIK COMPUTING LIMITED	Industrial manufacturing services	2,698,890.00
Uganda	KWIK COMPUTING LIMITED	Transportation, storage, mail services	32,000.00
Uganda	LAKE VICTORIA HOTEL	Travel, food and lodging	73,840.00
Uganda	MANAGEMENT AND CAPACITY DEVELOPMENT	Education and training services	70,000.00
Uganda	Nakasero Hospital Limited	Healthcare services	81,781.71
Uganda	Newrest Uganda Inflight Services Li	Travel, food and lodging	782,712.00
Uganda	Pinnacle Security Limited	Public order and security services	370,581.75
Uganda	Rikard Developments Limited	Distribution equipment	755,277.06
Uganda	SAFI CLEANING SERVICES LTD	Industrial cleaning services	62,750.53
Uganda	Sekanyolya Systems Ltd	Building and maintenance services	38,262.48
Uganda	Semliki Rift TradingCompanyLimited	Transportation, storage, mail services	687,400.00
Uganda	SENFUMA ELECTRICAL COMPANY	Electrical systems components	6,861,609.24
Uganda	SENFUMA ELECTRICAL COMPANY	Power generation machinery	1,176,323.82
Uganda	SEROMA LTD	Structures, construction components	910,560.49
Uganda	SEYANI BROTHERS AND COMPANY (U) LIMITED	Building and maintenance services	288,216.70 33,821.90
Uganda	SHOP TWENTY FOUR SEVEN (U) LIMITED	Services industry equipment	
Uganda	SHORE LIMITED (Uganda)	Travel, food and lodging	48,200.00
Uganda	Spedag Interfreight Uganda Limited	Transportation, storage, mail services	375,000.00
Uganda Uganda	SUNSET ENGINEERING LIMITED	Motor vehicles and parts	30,598.07
Uganda Uganda	super medic limited T AND D CLEANERS LIMITED	Pharmaceuticals, contraceptives, vaccines Industrial cleaning services	167,106.42 585,172.88
Uganda		<u> </u>	40,047.30
Uganda	Target Link Uganda Limited	Cleaning equipment	32,867.50
Uganda	Target Link Uganda Limited Target Link Uganda Limited	Electrical systems components Furniture	101,120.00
Uganda	Target Link Uganda Limited Target Link Uganda Limited	Power generation machinery	158,540.00
Uganda	Target Link Uganda Limited Target Link Uganda Limited	Security and safety equipment	58,846.00
Uganda	TECHNO SM ENTERPRISES (U) LIMITED	Medical equipment	39,499.60
Uganda	THE CENTRE FOR LIFELONG LEARNING	Education and training services	45,025.00
Uganda	TOYOTA UGANDA LIMITED.	Motor vehicles and parts	50,302.00
Uganda	UGANDA TELECOM LIMITED	Engineering and research services	72,000.00
Uganda	ULTO ENGINEERING LIMITED	Building and maintenance services	247,899.34
Ukraine	ANTONOV Company	Transportation, storage, mail services	11,375,000.00
Ukraine	PJSCAviationCompany"UKRAINIANHELICO	Transportation, storage, mail services	36,031,361.16
Ukraine	PRIVATE CORPORATION"INTERNATIONAL	Transportation, storage, mail services	19,707,497.89
Ukraine	VALENTINA ARSAN	Building and maintenance services	39,980.00
Ukraine	VALENTINA ARSAN	Mineral and textile materials	202,540.00
Ukraine	VALENTINA ARSAN	Public sector related services	52,718.96
United Arab Emirates	Al mrasim General Trading FZE	Distribution equipment	40,550.65
United Arab Emirates	Al mrasim General Trading FZE	Electrical systems components	32,410.00
United Arab Emirates	Al mrasim General Trading FZE	Motor vehicles and parts	42,800.00
United Arab Emirates	Al mrasim General Trading FZE	Office equipment	30,156.00
United Arab Emirates	Al mrasim General Trading FZE	Services industry equipment	65,120.00
United Arab Emirates	Al mrasim General Trading FZE	Transportation, storage, mail services	165,414.00
United Arab Emirates	Atlantean Somalia Limited	Management and admin services	3,502,688.00
United Arab Emirates	Automotive Management Services FZ-L	Building and maintenance services	42,860.24
United Arab Emirates	Automotive Management Services FZ-L	Engineering and research services	607,372.97
United Arab Emirates	Avalon General Trading L.L.C.	Distribution equipment	100,130.00
United Arab Emirates	Avalon General Trading L.L.C.	IT and communications equipment	94,583.65
United Arab Emirates	Avalon General Trading L.L.C.	Tools and general machinery	152,716.80
United Arab Emirates	AVALON INTERNATIONAL GENERAL TRADIG	Apparel, luggage and personal care	39,786.04
United Arab Emirates	AVALON INTERNATIONAL GENERAL TRADIG	Domestic appliances and electronics	44,678.60
United Arab Emirates	AVALON INTERNATIONAL GENERAL TRADIG	Material handling machinery	97,240.44
United Arab Emirates	AVALON INTERNATIONAL GENERAL TRADIG	Power generation machinery	36,436.00
United Arab Emirates	Bidi Steel Building	Land, building and structures	316,360.00
United Arab Emirates	Cygnus Telecom LLC	IT and communications equipment	48,043.00
United Arab Emirates	Darka For Trading &ServicesCo.ltd.	Material handling machinery	61,675.98
United Arab Emirates	Darka For Trading &ServicesCo.ltd.	Transportation, storage, mail services	1,285,316.46
United Arab Emirates	EBASCO Trading	Apparel, luggage and personal care	55,982.76
United Arab Emirates	EBASCO Trading	Distribution equipment	51,442.73
United Arab Emirates	EBASCO Trading	Motor vehicles and parts	91,130.22
United Arab Emirates	EBASCO Trading	Power generation machinery	160,289.08
United Arab Emirates	EBASCO Trading	Security and safety equipment	88,580.88
United Arab Emirates	Eco Fuel FZE	Fuels and lubricants etc.	28,923,741.10
United Arab Emirates	Ecolog International FZE	Building and maintenance services	8,097,486.97
United Arab Emirates	Ecolog International FZE	Food and beverage products	87,388,162.20
United Arab Emirates	Ecolog International FZE	Industrial cleaning services	8,046,556.69
United Arab Emirates	Ecolog International FZE	Management and admin services	2,123,815.95
United Arab Emirates	Ecolog International FZE	Travel, food and lodging	253,233.72
United Arab Emirates	ESTRADA GENERAL TRADING LLC	Structures, construction components	78,900.00
United Arab Emirates	Global Logistic Services Co. LLC	Travel, food and lodging	3,438,171.00
United Arab Emirates	GOLDEN RELIEF RESOURCES LLC	Building and maintenance services	6,105,089.99
United Arab Emirates	GOLDEN RELIEF RESOURCES LLC	Domestic appliances and electronics	51,997.06
United Arab Emirates	GOLDEN RELIEF RESOURCES LLC	Electrical systems components	47,337.00
United Arab Emirates	GOLDEN RELIEF RESOURCES LLC	Material handling machinery	31,666.65
United Arab Emirates	GOLDEN RELIEF RESOURCES LLC	Power generation machinery	84,157.00
United Arab Emirates	GOLDEN RELIEF RESOURCES LLC	Security and safety equipment	56,007.00



Location of supplier	Supplier name	Category description	PO value (USD)
UNPD continued			
United Arab Emirates	GOLDEN RELIEF RESOURCES LLC	Sports and recreational equipment	375,753.23
United Arab Emirates	GulfCateringCompanyforGeneralTradea	Food and beverage products	65,822,691.87
United Arab Emirates	IDG Security Middle East (FZC)	Public order and security services	177,000.00
United Arab Emirates United Arab Emirates	IMMPEK General Trading LLC.	IT and communications equipment	31,563.40 121,821,578.90
United Arab Emirates	InchcapeShippingServices(Dubai)LLC International Armoured Group FZE	Food and beverage products Motor vehicles and parts	148,172.04
United Arab Emirates	INTERTECH FZC	Laboratory and testing equipment	44,844.00
United Arab Emirates	INVOGUE GENERAL TRADING LLC	Security and safety equipment	38,150.00
United Arab Emirates	ISAT AFRICA LTD. FZC	Engineering and research services	455,000.00
United Arab Emirates	JETEX FZCO	Fuels and lubricants etc.	30,600.00
United Arab Emirates	MOGADISHU STARS GENERAL TRADING	Building and maintenance services	833,690.81
United Arab Emirates	MRC INTERNATIONAL FZE.	Fuels and lubricants etc.	37,352.10
United Arab Emirates	MRC INTERNATIONAL FZE.	IT and communications equipment	68,701.00
United Arab Emirates	MRC INTERNATIONAL FZE.	Manufacturing components	124,564.83
United Arab Emirates	MRC INTERNATIONAL FZE.	Paper materials and products	71,105.84
United Arab Emirates	NRS INTERNATIONAL FZCO	Material handling machinery	32,000.00
United Arab Emirates	NRS Relief FZE	Material handling machinery	48,810.00
United Arab Emirates	OKI GENERAL TRADING LLC	Apparel, luggage and personal care	44,425.00
United Arab Emirates	OKI GENERAL TRADING LLC	Cleaning equipment	139,744.60
United Arab Emirates	OKI GENERAL TRADING LLC	Distribution equipment	726,261.55
United Arab Emirates	OKI GENERAL TRADING LLC	Electrical systems components	161,946.20
United Arab Emirates	OKI GENERAL TRADING LLC	Fuels and lubricants etc.	123,206.00
United Arab Emirates	OKI GENERAL TRADING LLC	Furniture	58,090.00
United Arab Emirates	OKI GENERAL TRADING LLC	IT and communications equipment	343,144.79
United Arab Emirates	OKI GENERAL TRADING LLC	Laboratory and testing equipment	79,700.00
United Arab Emirates	OKI GENERAL TRADING LLC	Live plant and animal material	78,182.50
United Arab Emirates	OKI GENERAL TRADING LLC	Manufacturing components	674,563.90
United Arab Emirates	OKI GENERAL TRADING LLC	Mineral and textile materials	47,000.00
United Arab Emirates	OKI GENERAL TRADING LLC	Motor vehicles and parts	56,848.96
United Arab Emirates	OKI GENERAL TRADING LLC	Office equipment	30,300.00
United Arab Emirates	OKI GENERAL TRADING LLC	Power generation machinery	335,640.03
United Arab Emirates	OKI GENERAL TRADING LLC	Published products	40,110.55
United Arab Emirates	OKI GENERAL TRADING LLC	Security and safety equipment	170,195.50
United Arab Emirates	OKI GENERAL TRADING LLC	Sports and recreational equipment	1,311,575.00
United Arab Emirates	OKI GENERAL TRADING LLC	Structures, construction components	843,488.08
United Arab Emirates	Oriental Elite Trading LLC	Office equipment	35,070.00
United Arab Emirates	PRIME PROJECTS INTERNATIONAL (CONST	Land, building and structures	3,575,000.00
United Arab Emirates	R O I C GENERAL TRADING L.L.C	Apparel, luggage and personal care	57,615.93
United Arab Emirates	R O I C GENERAL TRADING L.L.C	IT and communications equipment	57,092.08
United Arab Emirates	R O I C GENERAL TRADING L.L.C	Security and safety equipment	81,442.54
United Arab Emirates	R.S.S. TRADING INC.	Cleaning equipment	120,690.50
United Arab Emirates	R.S.S. TRADING INC.	Distribution equipment	62,115.00
United Arab Emirates	RA International FZCO	Building and maintenance services	27,355,813.32
United Arab Emirates	RA International FZCO	Land, building and structures	1,547,897.10
United Arab Emirates	RA International FZCO	Management and admin services	2,817,870.00
United Arab Emirates	RA International FZCO	Structures, construction components	942,000.00
United Arab Emirates	Resource Chain L.L.C.,	Distribution equipment	276,328.18
United Arab Emirates	Resource Chain L.L.C.,	Domestic appliances and electronics	62,514.70
United Arab Emirates	Resource Chain L.L.C.,	Material handling machinery	32,584.74
United Arab Emirates	Resource Chain L.L.C.,	Paper materials and products	216,004.65
United Arab Emirates	Resource Chain L.L.C.,	Power generation machinery	41,814.50
United Arab Emirates	Resource Chain L.L.C.,	Security and safety equipment	103,519.74
United Arab Emirates	Resource Chain L.L.C.,	Tools and general machinery	30,819.50
United Arab Emirates	Resource Chain L.L.C.,	Transportation, storage, mail services	32,744.71
United Arab Emirates	RMSI Holdings FZC	Healthcare services	6,323,490.00
United Arab Emirates	SKA International Group Limited	Management and admin services	1,619,300.00
United Arab Emirates	Supreme Fuels Trading FZE	Fuels and lubricants etc.	82,810,274.14
United Arab Emirates	TASHYEED TRADING FZE	Distribution equipment	89,146.00
United Arab Emirates	TASHYEED TRADING FZE	Domestic appliances and electronics	38,000.00
United Arab Emirates	Track24 FZE	Building and maintenance services	92,046.00
United Arab Emirates	Track24 FZE	Public sector related services	52,752.00
United Arab Emirates	TRILOK MARKETING & TRADING LLC	Apparel, luggage and personal care	47,680.00
United Arab Emirates	TRILOK MARKETING & TRADING LLC	Electrical systems components	44,340.40
United Arab Emirates	TRILOK MARKETING & TRADING LLC	IT and communications equipment	84,543.00
United Arab Emirates	TRILOK MARKETING & TRADING LLC	Security and safety equipment	121,210.82
United Arab Emirates	Tristar Transport LLC	Fuels and lubricants etc.	173,433,933.57
United Arab Emirates	TRUEBELL MARKETING & TRADING LLC	Cleaning equipment	39,996.00
United Arab Emirates	TRUEBELL MARKETING & TRADING LLC	Distribution equipment	155,807.50
United Arab Emirates	TRUEBELL MARKETING & TRADING LLC	Electrical systems components	31,070.00
United Arab Emirates	TRUEBELL MARKETING & TRADING LLC	IT and communications equipment	184,568.50
United Arab Emirates	TRUEBELL MARKETING & TRADING LLC	Motor vehicles and parts	147,885.60
United Arab Emirates	TRUEBELL MARKETING & TRADING LLC	Office equipment	43,468.00
United Arab Emirates	TRUEBELL MARKETING & TRADING LLC	Security and safety equipment	234,428.75
United Arab Emirates	TRUEBELL MARKETING & TRADING LLC	Structures, construction components	56,520.00
United Arab Emirates	UNITED AVIATION SERVICES FZCO	Fuels and lubricants etc.	168,705.91
United Arab Emirates	UNITED AVIATION SERVICES FZCO	Transportation, storage, mail services	363,832.37
United Arab Emirates	WFP-DUBAI	Engineering and research services	36,329.82
United Kingdom of Great Britain and		Cleaning equipment	54,422.40
-	Northern In Aegis Defence Services Limited	Editorial, design, graphic services	12,078,123.30
-	Northern In AERONAUTICAL & GENERAL	Motor vehicles and parts	180,019.68
United Kingdom of Great Britain and		Transportation, storage, mail services	9,012,899.00
•	Northern In Albany Associates International	Public sector related services	335,666.70
United Kingdom of Great Britain and	Ţ.	IT and communications equipment	700,934.75
United Kingdom of Great Britain and	Northern it Allen vanguaru Limiteu	Transportation, storage, mail services	591,558.51



Location of supplier UNPD continued	Supplier name	Category description	PO value (USD)
United Kingdom of Great Britain and	Northern In Barrett Europe Ltd	IT and communications equipment	86,204.53
<u> </u>	Northern In Bloomberg Index Services Limited	Financial and insurance services	50,000.00
United Kingdom of Great Britain and	Northern In Brandcontact (UK) Limited	Distribution equipment	58,564.40
United Kingdom of Great Britain and	Northern In Capitoline Ltd.	Education and training services	34,000.00
-	Northern In CATERPILLAR (NI) LIMITED	Electronic components	31,752.99
•	Northern In CATERPILLAR (NI) LIMITED	Power generation machinery	13,396,256.71
_	Northern In CATERPILLAR (NI) LIMITED	Tools and general machinery	118,016.84
	Northern In Chapman Freeborn Airchartering	Transportation, storage, mail services	5,169,250.00
_	Northern In Chartered Institute of Procurement	Education and training services	164,076.60
United Kingdom of Great Britain and United Kingdom of Great Britain and		Tools and general machinery Services industry equipment	94,271.35 96,154.00
	Northern In De La Rue International Limited	Published products	348,700.00
-	Northern In DHL Global Forwarding (UK) Limited	Transportation, storage, mail services	163,101.00
United Kingdom of Great Britain and		IT and communications equipment	39,910.00
United Kingdom of Great Britain and	, , ,	Power generation machinery	1,153,955.15
	Northern In GEFCO Forwarding UK Ltd	Transportation, storage, mail services	94,928.29
United Kingdom of Great Britain and	Northern In HESCO BASTION LIMITED	Transportation, storage, mail services	109,037.14
United Kingdom of Great Britain and	Northern In Highmark Protection Limited	Security and safety equipment	150,000.00
United Kingdom of Great Britain and	Northern In INTELSAT GLOBAL SALES AND MARKETING	Building and maintenance services	44,497,699.37
United Kingdom of Great Britain and	Northern In INTELSAT GLOBAL SALES AND MARKETING	Engineering and research services	167,750.00
United Kingdom of Great Britain and	Northern In INTETRADE LTD.	Security and safety equipment	227,781.21
United Kingdom of Great Britain and	Northern In J & S Franklin Ltd	Land, building and structures	870,053.00
United Kingdom of Great Britain and		Sports and recreational equipment	184,725.65
_	Northern In Jankel Armouring Limited	Motor vehicles and parts	1,255,789.60
	Northern In Mediworld Itd (United Kingdom)	Laboratory and testing equipment	32,780.00
United Kingdom of Great Britain and	·	Power generation machinery	49,263.30
	Northern In Motorola Solutions UK Limited	Building and maintenance services	4,514,821.42
•	Northern In Motorola Solutions UK Limited	Education and training services	486,450.00
-	Northern In Motorola Solutions UK Limited	Electrical systems components	980,942.58
-	Northern In Motorola Solutions UK Limited Northern In Motorola Solutions UK Limited	Engineering and research services IT and communications equipment	327,380.00 20,772,763.58
	Northern In Motorola Solutions UK Limited	Laboratory and testing equipment	960,140.87
_	Northern In Motorola Solutions UK Limited	Power generation machinery	943,359.35
<u> </u>	Northern In Motorola Solutions UK Limited	Transportation, storage, mail services	390,550.00
_	Northern In Overseas Development Institute	Management and admin services	42,600.00
United Kingdom of Great Britain and	·	Public sector related services	74,150.00
-	Northern In OXFORD UNIVERSITY PRESS	Public sector related services	103,555.00
<u> </u>	Northern In Rainbo Supplies & Services Ltd.	Cleaning equipment	132,516.00
_	Northern In Rainbo Supplies & Services Ltd.	Motor vehicles and parts	2,462,682.90
-	Northern In Rainbo Supplies & Services Ltd.	Printing, photo and AV equipment	32,841.00
United Kingdom of Great Britain and	Northern In Rainbo Supplies & Services Ltd.	Security and safety equipment	350,910.63
United Kingdom of Great Britain and	Northern In Rainbo Supplies & Services Ltd.	Tools and general machinery	846,109.36
United Kingdom of Great Britain and	Northern In REED BUSINESS INFORMATION	Management and admin services	34,748.00
United Kingdom of Great Britain and	Northern In REED BUSINESS INFORMATION	Published products	35,793.00
United Kingdom of Great Britain and		Management and admin services	1,693,102.42
United Kingdom of Great Britain and		Building and maintenance services	53,041.54
United Kingdom of Great Britain and	-	Cleaning equipment	185,370.00
United Kingdom of Great Britain and	· ·	Distribution equipment	257,384.80
United Kingdom of Great Britain and	· · · · · · · · · · · · · · · · · · ·	Domestic appliances and electronics	65,870.30
United Kingdom of Great Britain and	· ·	Electrical systems components	73,498.90 425,323.22
United Kingdom of Great Britain and		IT and communications equipment	
United Kingdom of Great Britain and United Kingdom of Great Britain and	-	Laboratory and testing equipment	42,342.60 248,668.91
United Kingdom of Great Britain and		Manufacturing components Material handling machinery	193,622.00
United Kingdom of Great Britain and	-	Medical equipment	33,350.40
United Kingdom of Great Britain and		Motor vehicles and parts	364,122.30
United Kingdom of Great Britain and	•	Office equipment	45,137,352.37
United Kingdom of Great Britain and		Paper materials and products	94,150.00
United Kingdom of Great Britain and	9	Power generation machinery	340,309.62
United Kingdom of Great Britain and		Printing, photo and AV equipment	116,003.78
United Kingdom of Great Britain and	-	Published products	39,870.00
United Kingdom of Great Britain and		Security and safety equipment	355,403.08
United Kingdom of Great Britain and	Northern In Sheargold Limited.	Services industry equipment	140,673.00
United Kingdom of Great Britain and	Northern In Sheargold Limited.	Sports and recreational equipment	241,369.82
United Kingdom of Great Britain and	Northern In Sheargold Limited.	Structures, construction components	303,370.00
United Kingdom of Great Britain and	Northern In Sheargold Limited.	Tools and general machinery	65,140.00
United Kingdom of Great Britain and		Engineering and research services	208,100.00
-	Northern Irt TEX N TRADE UK LIMITED	Mineral and textile materials	61,875.00
United Kingdom of Great Britain and		Public order and security services	22,378,260.00
-	Northern In The Wyedean Weaving Co Ltd	Apparel, luggage and personal care	30,318.00
United Kingdom of Great Britain and		Management and admin services	267,530.40
United Kingdom of Great Britain and		Industrial manufacturing services	39,770.00
United States of America	275 Technology Solutions, Inc	Building and maintenance services	270,000.00
United States of America	304 E. 45TH ASSOCIATES	Management and admin services	5,772,379.37
United States of America	A-1 International, Inc.	Building and maintenance services	783,320.00
United States of America	A R Richburg, LLC	Engineering and research services	33,600.00
United States of America	A. W. & S. Construction Co Inc.	Building and maintenance services Transportation, storage, mail services	3,988,292.16 5,642,866,76
United States of America	AAR Airlift Group	Transportation, storage, mail services	5,642,866.76
United States of America	ABM Janitorial Services Northeast,	Industrial cleaning services	9,979,750.00
United States of America United States of America	Accenture Federal Services LLC Accuity Inc.	Engineering and research services Public sector related services	17,792,794.99 167,090.00
United States of America	Accuity Inc. Acquire Media Ventures Inc.	Public sector related services Public sector related services	99,768.00
United States of America	Acquire Media Ventures Inc. Agility International Inc.	Land, building and structures	203,200.00
United States of America	Agility International Inc.	Transportation, storage, mail services	670,139.93
CSu States of America	riging international inc.	Transportation, storage, mail services	070,109.93



Location of supplier UNPD continued	Supplier name	Category description	PO value (USD)
United States of America	AJ Images, Inc.	Transportation, storage, mail services	40,910.00
United States of America	Amazon Web Services LLC	Engineering and research services	180,000.00
United States of America	American Bank Note Company	Published products	91,715.00
United States of America	AMERICAN EXPRESS TRAVEL RELATED SVC	Transportation, storage, mail services Education and training services	44,075,652.00
United States of America United States of America	APICS, Inc. Arenson Office Furnishings Inc	Furniture	237,771.00 466,979.83
United States of America	Arenson Office Furnishings Inc	Management and admin services	116,184.00
United States of America	Artex Inc.	Transportation, storage, mail services	68,371.00
United States of America	ASTROPHYSICS INC.	Building and maintenance services	91,055.00
United States of America	ASTROPHYSICS INC.	Security and safety equipment	2,229,726.00
United States of America	AT&T Corp	Engineering and research services	2,536,866.69
United States of America	AT&T Mobility 11 C	Public sector related services Public sector related services	494,475.15
United States of America United States of America	AT&T Mobility, LLC AUSCHWITZ INSTITUTE FOR PEACE AND	Management and admin services	2,073,355.19 40,000.00
United States of America	Avant Business Services	Transportation, storage, mail services	66,834.60
United States of America	Aviat Networks Inc	Building and maintenance services	220,000.00
United States of America	Aviat Networks Inc	IT and communications equipment	3,314,451.29
United States of America	Aysling LLC	Engineering and research services	59,096.00
United States of America	B&H Foto & Electronics Corp	Printing, photo and AV equipment	36,169.80
United States of America	Baker Tilly Virchow Krause, LLP	Management and admin services	77,440.00
United States of America United States of America	Bancroft Global Development Bancroft Global Development	Management and admin services Public order and security services	1,088,850.00
United States of America	Beers Enterprises LLC	Public sector related services	1,964,072.00 81,600.00
United States of America	Bloomberg Finance L.P.	Financial and insurance services	2,643,314.52
United States of America	Bollore Logistics USA Inc	Transportation, storage, mail services	604,448.31
United States of America	Books International Inc.	Published products	497,000.00
United States of America	Books International Inc.	Transportation, storage, mail services	300,000.00
United States of America	Bottomless Well Films	Editorial, design, graphic services	39,424.00
United States of America	Brighton Inc	Building and maintenance services	14,760,799.87
United States of America United States of America	Brightcove Inc. Buck Consultants, LLC	Engineering and research services Financial and insurance services	183,079.32 155,574.00
United States of America	Buck Consultants, LLC	Management and admin services	426,000.00
United States of America	BureauvanDijkElectronicPublishing,	IT and communications equipment	162,800.00
United States of America	C Global Consulting, LLC	Education and training services	102,400.00
United States of America	CANAAN MEDIA LLC	Editorial, design, graphic services	150,000.00
United States of America	Canon Solutions America,Inc.	Engineering and research services	720,000.00
United States of America	Carahsoft Technology Corp.	Engineering and research services	272,584.20
United States of America	Carahsoft Technology Corp.	IT and communications equipment	164,234.43
United States of America United States of America	CATERPILLAR INC. CATERPILLAR INC.	Building and construction machinery Motor vehicles and parts	520,039.12 336,351.07
United States of America	CBT NUGGETS LLC	IT and communications equipment	62,994.13
United States of America	CDW Government LLC	Engineering and research services	71,944.36
United States of America	CDW Government LLC	IT and communications equipment	78,206.80
United States of America	Cellco Partnership d/ba Verizon Wir	Public sector related services	676,201.00
United States of America	Certified Moving & Storage Co.,LLC	Transportation, storage, mail services	167,655.67
United States of America United States of America	CHAMPLAIN OIL COMPANY INC CHARLES RIVER SYSTEMS, INC.	Transportation, storage, mail services Financial and insurance services	81,500.00 270,890.00
United States of America	Charrier, Gibson & Associates, Inc.	Transportation, storage, mail services	1,347,502.88
United States of America	Check PointSoftwareTechnologiesInc.	Building and maintenance services	379,666.86
United States of America	Check PointSoftwareTechnologiesInc.	Education and training services	85,450.00
United States of America	Check PointSoftwareTechnologiesInc.	Engineering and research services	694,565.77
United States of America	Check PointSoftwareTechnologiesInc.	IT and communications equipment	2,262,031.98
United States of America	Cisco Systems Capital Corporation	Engineering and research services	1,702,815.00
United States of America	Cisco Systems, Inc	Building and maintenance services	4,255,063.23
United States of America United States of America	Cisco Systems, Inc Cisco Systems, Inc	Education and training services Engineering and research services	384,660.00 684,575.00
United States of America	Cisco Systems, Inc	IT and communications equipment	31,287,904.00
United States of America	Cisco Systems, Inc	Printing, photo and AV equipment	1,339,528.23
United States of America	Cisco Systems, Inc	Security and safety equipment	465,547.50
United States of America	Cisco Systems, Inc	Transportation, storage, mail services	37,419.22
United States of America	Citibank N.A.	Financial and insurance services	1,008,000.00
United States of America	Citrix Systems, Inc	Engineering and research services	1,176,642.06
United States of America United States of America	Citrix Systems, Inc Coast 2 Coast Captioning LLC	IT and communications equipment Editorial, design, graphic services	194,317.50 37,500.00
United States of America	Color ID, LLC	Office equipment	481,059.14
United States of America	comindware, inc	Engineering and research services	34,385.00
United States of America	CON EDISON	Public sector related services	1,554,000.00
United States of America	Concentric Security, LLC	Building and maintenance services	34,000.00
United States of America	Consolidated Carpet Workroom, LLC	Building and maintenance services	150,000.00
United States of America	CPFilms Inc.	Security and safety equipment	249,282.78
United States of America	Credit Suisse Securities USA LLC	Financial and insurance services	263,655.00
United States of America United States of America	CulinArt, Inc. Curtis, Mallet-Prevost, Colt&MosleL	Travel, food and lodging Management and admin services	423,042.08 500,000.00
United States of America	Curvature LLC	Engineering and research services	637,174.84
United States of America	DACC Associates LLC	Education and training services	61,209.04
United States of America	David Shuldiner, Inc.	Building and maintenance services	33,750.00
United States of America	Debevoise & Plimpton LLP	Management and admin services	385,000.00
United States of America	Deloitte Consulting LLP	Engineering and research services	688,398.50
United States of America	DHL EXPRESS (USA) INC.	Transportation, storage, mail services	5,568,430.09
United States of America	DHL Express (USA), Inc.	Transportation, storage, mail services	880,671.00
United States of America United States of America	di Domenico + Partners, LLP DieboldEnterpriseSecuritySystems,In	Structures, construction components Public order and security services	583,173.84 408,816.18
United States of America	Digital Piscataway, LLC	Management and admin services	656,888.09
United States of America	DocuSafe LLC	Transportation, storage, mail services	52,887.00
			,



Location of supplier UNPD continued	Supplier name	Category description	PO value (USD)
United States of America	Dow Jones & Company, Inc.	Public sector related services	377,568.26
United States of America	DragonEye Technology, LLC	Security and safety equipment	47,968.00
United States of America	Eagle Transfer Corporation	Transportation, storage, mail services	75,217.92
United States of America	East Coast Power and Gas LLC	Public sector related services	2,071,233.68
United States of America	EBSCO Industries Inc.	Public sector related services	144,157.20
United States of America	EEG Enterprises, Inc.	IT and communications equipment	266,040.00
United States of America	EMC Corporation	Engineering and research services	2,934,939.36
United States of America	EMC Corporation	IT and communications equipment	3,186,842.42
United States of America	EmergingMarketsCommunications,Inc(E	Engineering and research services	236,715.11
United States of America	EnCompass LLC	Education and training services	1,583,273.91
United States of America	Entrust, Inc.	Public order and security services	50,000.00
United States of America	EnvironmentalSystemsResearchInstitu	Education and training services	132,014.11
United States of America	EnvironmentalSystemsResearchInstitu	Engineering and research services	790,497.83
United States of America	EnvironmentalSystemsResearchInstitu	IT and communications equipment	60,776.00
United States of America	Evans Heintges Architects PLLC dba	Building and maintenance services	162,500.00
United States of America	Everbridge, Inc.	Engineering and research services	48,081.00
United States of America	EZ PASS	Public order and security services	40,600.00
United States of America	Facilitated Learning	Education and training services	210,687.50
United States of America	Farrar Filter Co, Inc.	Building and maintenance services	246,015.91
United States of America	Fiduciary Trust Company Internation	Financial and insurance services	300,000.00
United States of America	Firecom, Inc.	Building and maintenance services	130,000.00
United States of America United States of America	Fischer Francis Trees & Watts, Inc.	Financial and insurance services	350,000.00
United States of America	Five Star Carting, Inc Forrest Solutions Inc.	Industrial cleaning services	214,449.00 304,959.98
United States of America	FOURTH FREEDOM FORUM	Management and admin services Travel, food and lodging	
United States of America	Fourth Freedom Forum, Inc.	, , , , , , , , , , , , , , , , , , , ,	291,725.00
United States of America	Gannett Fleming Engineers & Architec	Travel, food and lodging Engineering and research services	120,000.00 479,416.00
United States of America	Gardinett Flerning Engineers & Architec	Building and maintenance services	283,244.42
United States of America	Garrett Electronics, Inc.	Security and safety equipment	209,016.00
United States of America	Gartner, Inc.	Engineering and research services	422,175.00
United States of America	Gartner, Inc.	Public sector related services	64,100.00
United States of America	GBT US LLC	Transportation, storage, mail services	2,025,000.00
United States of America	Gensler Architecture, Design & Plan	Building and maintenance services	1,160,000.00
United States of America	Gimco U.S.A.	IT and communications equipment	33,395.00
United States of America	Gimco U.S.A.	Laboratory and testing equipment	97,977.00
United States of America	Gimco U.S.A.	Paper materials and products	33,715.00
United States of America	Gimco U.S.A.	Security and safety equipment	39,894.00
United States of America	Gimco U.S.A.	Tools and general machinery	31,377.50
United States of America	Gimmal LLC	Engineering and research services	48,100.00
United States of America	Glen Cove Mansion Holding Company L	Travel, food and lodging	321,998.80
United States of America	Global Cargo Logistics Limited	Transportation, storage, mail services	11,563,591.48
United States of America	Global Fleet Sales, LLC.	Motor vehicles and parts	2,173,716.75
United States of America	GLOBAL TRADING AND DISTRIBUTIONINC	Electrical systems components	124,000.00
United States of America	GLOBAL TRADING AND DISTRIBUTIONINC	IT and communications equipment	163,373.00
United States of America	GLOBAL TRADING AND DISTRIBUTIONINC	Material handling machinery	30,325.00
United States of America	GLOBAL TRADING AND DISTRIBUTIONINC	Office equipment	56,528.00
United States of America	GLOBAL TRADING AND DISTRIBUTIONINC	Power generation machinery	69,365.00
United States of America	GLOBAL TRADING AND DISTRIBUTIONINC	Security and safety equipment	32,000.00
United States of America	GLOBAL TRADING AND DISTRIBUTIONINC	Services industry equipment	40,206.00
United States of America	GLOBAL TRADING AND DISTRIBUTIONINC	Transportation, storage, mail services	61,793.40
United States of America	GLOBECOMM SYSTEMS INC.	IT and communications equipment	2,297,104.00
United States of America	Government Properties Income Trust	Management and admin services	12,417,823.83
United States of America	GRAEBEL COMPANIES, INC.	Transportation, storage, mail services	693,486.73
United States of America	Gramercy Group, Inc.	Building and maintenance services	16,761,000.00
United States of America	Graphnet Inc	Public sector related services	115,992.00
United States of America	Harvard Maintenance, Inc.	Industrial cleaning services	201,064.51
United States of America	Hatzel & Buehler, Inc.	Engineering and research services	1,192,813.00
United States of America	HB Communications Inc.	Electrical systems components	142,850.00
United States of America	HCL Technologies Ltd.	Engineering and research services	1,528,552.00
United States of America	Healthy Buildings International, HENRY L. STIMSON CENTER	Environmental services	69,999.74
United States of America		Travel, food and lodging	85,179.00
United States of America	Hewlett Packard Enterprise Company	Engineering and research services	111,209.04 50,000.00
United States of America	Hill Rivkins LLP	Management and admin services Building and maintenance services	288,992.00
United States of America United States of America	HLW International LLP Humanscale Corporation	Furniture	355,061.80
United States of America	IDESCO CORP	Office equipment	36,270.00
United States of America	IGT International, Inc.	Industrial cleaning services	100,000.00
United States of America	IHS Global Inc	Public sector related services	320,136.86
United States of America	Image Access, Inc	IT and communications equipment	37,357.00
United States of America	Imagine Communications Corp.	Building and maintenance services	189,567.00
United States of America	Information Builders Inc	Engineering and research services	58,939.41
United States of America	INTEGRATED TECHNICAL SYSTEMS INC.	Building and maintenance services	110,000.00
United States of America	International Business Machines Cor	Engineering and research services	1,144,349.91
United States of America	International Business Machines Cor	IT and communications equipment	199,894.50
United States of America	International Transport Solutions	Transportation, storage, mail services	90,000.00
United States of America	Iron Mountain Inc	Transportation, storage, mail services	35,822.28
United States of America	JAMESTOWN 47TH AVENUE, LP	Management and admin services	752,299.00
United States of America	JB International Inc	Printing, photo and AV equipment	441,052.00
United States of America	Johnson Controls Inc	Building and maintenance services	622,966.46
United States of America	Kelco Construction, Inc.	Building and maintenance services	120,000.00
United States of America	Kone Inc	Building and maintenance services	796,350.00
United States of America	KPMG LLP	Management and admin services	1,218,774.61
United States of America	KPMG LLP	Politics and civic affairs services	1,199,999.96
United States of America	KRATOS NETWORKS INC. (FORMER	Building and maintenance services	147,902.34



Location of supplier UNPD continued	Supplier name	Category description	PO value (USD)
United States of America	Lanco Trading & Investment Inc	IT and communications equipment	89,006.95
United States of America	Lanco Trading & Investment Inc	Security and safety equipment	63,760.00
United States of America	Lawmen Supply Company of NJ, Inc.	Security and safety equipment	33,750.00
United States of America	Lenovo, Inc.	IT and communications equipment	9,688,419.51
United States of America	Liebert Corporation	Manufacturing components	41,892.00
United States of America	LinkedIn Corporation	Education and training services	100,000.00
United States of America	LR Architects P.C	Engineering and research services	478,763.78
United States of America	LUMAL CLEANERS INC.	Personal and domestic services	30,000.00
United States of America	MAG DS CORP.	Transportation, storage, mail services	935,000.00
United States of America United States of America	Magic Software Enterprises, Inc	Engineering and research services	33,822.60
United States of America	Management Systems International,In MCGRAW HILL FINANCIAL, INC.	Education and training services Public sector related services	106,280.81 95,535.00
United States of America	Mechanical Technologies, LLC	Building and maintenance services	34,166.00
United States of America	Media Vision USA	Building and maintenance services	260,000.00
United States of America	Mercer (US) Inc.	Management and admin services	39,500.00
United States of America	Miami Air International	Transportation, storage, mail services	345,562.24
United States of America	Michaels Electrical Supply Corp	Electrical systems components	57,600.00
United States of America	Microsoft Corporation	Engineering and research services	2,824,088.66
United States of America	Microsoft Corporation	IT and communications equipment	6,812,240.33
United States of America	Monarch Group International, LLC	Transportation, storage, mail services	114,444.00
United States of America	MSCI Inc.	Financial and insurance services	118,491.00
United States of America	Nasatka Barrier, Inc.	Land, building and structures	157,370.00
United States of America	Nasco Construction Services Inc.	Management and admin services	100,000.00
United States of America	New Wave People, Inc.	Engineering and research services	701,307.10
United States of America	NEW YORK CITY WATER BOARD	Public sector related services	493,980.50
United States of America	New York Funeral Supply Inc.	Services industry equipment Financial and insurance services	157,248.00 600,000.00
United States of America United States of America	Norton Rose Fulbright US LLP OAG Aviation Worldwide LLC	Public sector related services	34,000.00
United States of America	Oceus Networks. Inc.	Building and maintenance services	229,962.51
United States of America	OnsiteOccupationalHealth&Safety,Inc	Healthcare services	207,680.00
United States of America	OPEX Corporation	Engineering and research services	79,800.00
United States of America	Opus 3 Artists, LLC	Travel, food and lodging	100,000.00
United States of America	Oracle America, Inc.	Engineering and research services	3,619,416.05
United States of America	Oracle America, Inc.	IT and communications equipment	2,035,376.23
United States of America	Paper Mart Inc	Paper materials and products	108,148.00
United States of America	Park Surgical Co., Inc	Pharmaceuticals, contraceptives, vaccines	49,921.25
United States of America	Penguin Maintenance and Service,Inc	Building and maintenance services	603,228.89
United States of America	Penguin Maintenance and Service,Inc	Distribution equipment	80,738.24
United States of America	Phase2 Technology, LLC	Engineering and research services	881,049.50
United States of America	Pitney Bowes Inc.	Transportation, storage, mail services	240,000.00
United States of America	PLANSON INTERNATIONAL CORPORATIONAL CORPORAT	• •	437,914.00
United States of America	PLANSON INTERNATIONAL CORPORATIONAL CORPORAT	o o	35,259.98
United States of America United States of America	PLANSON INTERNATIONAL CORPORATION Plaza Towers LLC	TION IT and communications equipment Management and admin services	51,116.00 7,157,013.49
United States of America	PM OF FRANCE TO THE UNITED NATIO		20,552,752.16
United States of America	PM OF FRANCE TO THE UNITED NATIO	0 0	4,290,000.00
United States of America	PM OF ISRAEL TO THE UNITED NATION		3,008,369.70
United States of America	PM OF THE K OF THE NETHERLANDS	•	8,713,779.69
United States of America	Polycom Inc.	Building and maintenance services	106,556.00
United States of America	Preferred Media Inc.	IT and communications equipment	50,000.00
United States of America	Preferred Media Inc.	Transportation, storage, mail services	48,000.00
United States of America	PricewaterhouseCoopers LLP	Education and training services	142,629.00
United States of America	PricewaterhouseCoopers Public Secto	Financial and insurance services	343,961.00
United States of America	ProQuest LLC	Public sector related services	363,340.00
United States of America	QED Consulting, LLC	Education and training services	136,875.00
United States of America	Quality Positioning Services, Inc	Engineering and research services	37,158.00
United States of America United States of America	R. A. HEINTGES & ASSOCIATES CONSI Radiant Resources, Inc.	ULTANTS Building and maintenance services Engineering and research services	36,781.00 66,503.00
United States of America	Rain Barrel Communications, LLC	Management and admin services	38,678.75
United States of America	Ramac Corporation	Building and maintenance services	39,000.00
United States of America	Rapid Focus Security, Inc.	Manufacturing components	35,570.56
United States of America	RELX Inc.	Public sector related services	85,536.00
United States of America	RELX Inc.	Published products	81,648.00
United States of America	RiskMetrics Solutions, LLC	Financial and insurance services	1,140,969.00
United States of America	RODEN INDUSTRIES INC	IT and communications equipment	31,781.00
United States of America	RODEN INDUSTRIES INC	Power generation machinery	53,650.00
United States of America	RODEN INDUSTRIES INC	Security and safety equipment	74,617.60
United States of America	ROHN Products, LLC.	IT and communications equipment	1,118,579.00
United States of America	RSA Security, LLC	IT and communications equipment	36,330.00
United States of America	Runzheimer International Ltd.	Management and admin services	31,100.00
United States of America	RX Tooling Corporation	Electrical systems components	36,910.03
United States of America	RX Tooling Corporation	Furniture	70,483.50
United States of America United States of America	RX Tooling Corporation RX Tooling Corporation	IT and communications equipment Material handling machinery	90,372.23 149,077.60
United States of America	RX Tooling Corporation	Motor vehicles and parts	38,478.98
United States of America	RX Tooling Corporation	Office equipment	35,360.40
United States of America	RX Tooling Corporation	Security and safety equipment	254,816.40
United States of America	RX Tooling Corporation	Transportation, storage, mail services	105,405.45
United States of America	Samiro Services, Inc.	Industrial cleaning services	36,016.50
United States of America	SAP Public Services, Inc.	Education and training services	300,000.00
United States of America	SAP Public Services, Inc.	Engineering and research services	7,728,837.00
United States of America	Schneider Electric IT USA, Inc	Building and maintenance services	419,846.55
United States of America	Sconda Canvas Products	Public order and security services	121,423.40
United States of America	Securitas Electronic Security, Inc.	Building and maintenance services	1,051,802.45



Location of supplier UNPD continued	Supplier name	Category description	PO value (USD)
United States of America	Security Detection Inc.	Public order and security services	186.420.00
United States of America	SHI International Corp. (United S	IT and communications equipment	108,675.00
United States of America	Siemens Industry Inc.	Building and maintenance services	183,072.50
United States of America	Sintel Satellite Services, Inc.	Engineering and research services	102,400.00
United States of America	Sirsi Corporation	IT and communications equipment	62,493.59
United States of America	Skae Power Solutions, LLC	Engineering and research services	353,000.00
United States of America	Skanska USA Building Inc.	Building and maintenance services	26,006,222.72
United States of America	SLG 220 NEWS OWNER LLC	Management and admin services	2,224,491.09
United States of America	Social Science Research Council	Travel, food and lodging	83,200.00
United States of America	SOME'S UNIFORMS, INC.	Apparel, luggage and personal care	34,729.50
United States of America	SOME'S UNIFORMS, INC.	Security and safety equipment	57,451.23
United States of America	SONY ELECTRONICS INC	Building and maintenance services	750,041.00
United States of America	SONY ELECTRONICS INC	Engineering and research services	151,225.00
United States of America	Spigit Inc.	IT and communications equipment	54,400.00
United States of America	SpringerNature	Public sector related services	68,841.00
United States of America	Standard & Poor's Financial Service	Financial and insurance services	80,000.00
United States of America	STEPSTONE GROUP LP	Financial and insurance services	750,000.00
United States of America	Stone Security Engineering,PC	Building and maintenance services	72,440.00
United States of America	Stratfor Enterprises, LLC	Public sector related services	43,110.00
United States of America	Supreme Systems Inc.	Management and admin services	177,361.50
United States of America	Supreme Systems Inc.	Transportation, storage, mail services	570,048.00
United States of America	SWAHILI AVIATION AEROSPACE, LLC	Transportation, storage, mail services	58,955.31
United States of America	Symantec Corporation	Engineering and research services	666,356.57
United States of America	SYSCOM, Inc.	Engineering and research services	36,171.25
United States of America	Syska Hennessy Group	Building and maintenance services	1,856,258.60
United States of America	T-MOBILE USA, INC.	Public sector related services	618,953.55
United States of America	Telemetries Inc	Travel, food and lodging	5,516,885.00 265,000.00
United States of America	Telemetrics Inc.	Engineering and research services	
United States of America	Teletrax USA, Inc.	Public sector related services	46,400.00
United States of America	TGI Office Automation	Management and admin services	1,681,726.69
United States of America	The AIM Group Incorporated	Management and admin services	187,250.00
United States of America	The Boston Consulting Group Inc	Financial and insurance services	328,855.00
United States of America	The Economist IntelligenceUnit,NA,I	Public sector related services	486,526.00
United States of America	The Newberry Group, Inc.	Engineering and research services	920,904.00
United States of America	The Northern Trust Company (Unite	Financial and insurance services	3,236,000.00
United States of America	The Winthrop Group, Inc.	Management and admin services	145,925.75
United States of America	Thomson Reuters (Markets) LLC	Public sector related services	85,236.00
United States of America	Time Moving & Storage Inc.	Transportation, storage, mail services	774,245.95
United States of America	Time Warner Cable Enterprises, LLC	Public sector related services	30,000.00
United States of America	Total Records Information Managemen	Transportation, storage, mail services	35,000.00
United States of America	Townsend Holdings, LLC previously T	Management and admin services	450,000.00
United States of America	Transfair North America Internation	Transportation, storage, mail services	162,436.83
United States of America			30,778.00
	Transportation Technology, Inc.	Engineering and research services	19,990,821.90
United States of America	Trigyn Technologies, Inc.	Building and maintenance services	
United States of America	Trigyn Technologies, Inc.	Engineering and research services	52,111,521.53
United States of America	Trigyn Technologies, Inc.	Management and admin services	78,400.00
United States of America	Trinity Consultants, Inc.	IT and communications equipment	69,317.75
United States of America	ULM II Holding Corp	Management and admin services	8,442,395.64
United States of America	UNDP-HQ	Management and admin services	2,018,772.14
United States of America	UNFCU Financial Services, LLC, AUnit	Management and admin services	3,311,998.10
United States of America	UNFPA-HQ	Management and admin services	45,000.00
United States of America	UNITED FOOD COMMERCIAL WORKERS UNION	Management and admin services	392,700.00
United States of America	UNITED NATIONS DEVELOPMENT CORPORATION	Management and admin services	30,461,583.83
United States of America	UNITED NATIONS STAFF COLLEGE - NY	Education and training services	107,500.00
United States of America	UNITED STATES POSTAL SERVICE	Transportation, storage, mail services	185,000.00
United States of America	UpstateWholesaleSupply,Inc	Engineering and research services	506,880.00
United States of America	UPTIME INSTITUTE PROFESSIONAL	Financial and insurance services	90,000.00
United States of America	UPTIME INSTITUTE PROFESSIONAL	Management and admin services	45,000.00
United States of America	VERINT SYSTEMS INC.	Engineering and research services	88,952.17
United States of America	Veritas Technologies LLC	Engineering and research services	741,186.69
	Veritas Technologies LLC Verizon Business Network Services I	0 0	171,186.69
United States of America		Engineering and research services	
United States of America	Verizon Business Network Services I	Public sector related services	464,336.00
United States of America	Video Corporation of America Inc.	Electronic components	40,000.00
United States of America	Vitech Systems Group, Inc.	Engineering and research services	950,000.00
United States of America	VMware, Inc.	Engineering and research services	3,863,572.04
United States of America	VMware, Inc.	IT and communications equipment	52,752.00
United States of America	w2001 Metropolitan Hotel Operating	Travel, food and lodging	42,010.00
United States of America	William S. Hein & Co., Inc.	Public sector related services	122,595.95
United States of America	WISE COMPONENTS, INC.	IT and communications equipment	37,621.75
United States of America	Wolters Kluwer Financial Services,	Engineering and research services	79,380.00
United States of America	WORLD BANK PUBLICATIONS	Public sector related services	52,111.00
Uruguay	Romalur S.A. t/a Four Points by She	Travel, food and lodging	52,583.00
Western Sahara	Mr. Mohamed Khayati	Management and admin services	37,089.10
Yemen	UNDP-YEMEN	Financial and insurance services	179,200.00
UNRWA			,200.00
Arab countries	A/Fattah Hasan Safi & Sons Co.	Food and heverage products	2,354,137.50
		Food and beverage products	
Arab countries	Abu Olba for Tours & Travel Co.	Food and beverage products	2,107,731.60
Arch countries	Abu Olba for Tours & Travel Co.	Transportation, storage, mail services	41,818.19
		BA-di-dd	16,200.00
Arab countries	Advanced Co. For Trade & Marketing	Medical equipment	
Arab countries	Advanced Co. For Trade & Marketing Advanced Co. For Trade & Marketing	Pharmaceuticals, contraceptives, vaccines	119,617.00
Arab countries Arab countries	Advanced Co. For Trade & Marketing		
Arab countries Arab countries Arab countries	Advanced Co. For Trade & Marketing Advanced Co. For Trade & Marketing	Pharmaceuticals, contraceptives, vaccines	119,617.00 30,000.00
Arab countries Arab countries Arab countries Arab countries Arab countries Arab countries Arab countries	Advanced Co. For Trade & Marketing Advanced Co. For Trade & Marketing Advanced Technology Co.	Pharmaceuticals, contraceptives, vaccines Medical equipment	119,617.00



Location of supplier UNRWA continued	Supplier name	Category description	PO value (USD)
Arab countries	Aisha Association for Woman & Child Protection	Travel, food and lodging	100,340.00
Arab countries	Al-Eswed Company For Building & Dev.	Building and maintenance services	1,922,000.00
Arab countries	Al-Jala' Pharmaceutical Co.	Pharmaceuticals, contraceptives, vaccines	66,080.00
Arab countries	Al-Jazeera For Medical Supplies & Cosm.	Pharmaceuticals, contraceptives, vaccines	98,205.29
Arab countries	Al-Makassed Charitable Hospital	Healthcare services	124,914.00
Arab countries Arab countries	Al-Mashreq Trading Co. Ltd. Al-Mathaf Recreational & Cultural House	Office equipment	88,562.00 35,000.00
Arab countries Arab countries	Al-Multaga Co. For Contracting	Education and training services Building and maintenance services	1,950,000.00
Arab countries	Al-Raid For Medical Equipment Co.	Laboratory and testing equipment	321,600.00
Arab countries	Al-Razi Hospital	Healthcare services	413,168.00
Arab countries	Al-Saqqa Electrical Equipments Co.	Domestic appliances and electronics	64,960.00
Arab countries	Al Arqam Trading for Printing Co.	Editorial, design, graphic services	68,560.36
Arab countries	Al Awawda Co.	Material handling machinery	55,000.00
Arab countries	Al Azamiya Co. for General Trade & Contracting	Building and maintenance services	137,129.97
Arab countries	Al Haj Ibrahim El Yazji and Sons Co.	Published products	63,549.30
Arab countries	Al Quds For Engineering Const. & Cont.	Building and maintenance services	135,000.00
Arab countries Arab countries	Al Rasiat Co. for General Contracting Al Shahd Water Station	Building and maintenance services Education and training services	350,591.27 33,800.00
Arab countries Arab countries	Al Shaheen Contracting	Building and maintenance services	144,000.00
Arab countries Arab countries	Al Tafadol Company for General Trade	Transportation, storage, mail services	39,449.42
Arab countries	Al Yamak Undertaking & Investment Co.	Building and maintenance services	128,861.20
Arab countries	Alma Co. For Medical Supplies, Devices & Laboratory Pr	9	54,520.00
Arab countries	Altin Co. for General Trade & Construction	Building and maintenance services	38,314.00
Arab countries	Amjad Fuad Mohd Froukh	Management and admin services	120,000.00
Arab countries	Arab Medical Instruments & Equip. (AMIE)	Medical equipment	98,345.00
Arab countries	Arcomed Medical Supplies Co.	Laboratory and testing equipment	33,756.60
Arab countries	Arcomed Medical Supplies Co.	Medical equipment	173,800.00
Arab countries	Arcomed Medical Supplies Co.	Pharmaceuticals, contraceptives, vaccines	850.50
Arab countries	Ard Al Mwasem Co.	Food and beverage products	5,398,624.00
Arab countries	Asdaa El Sharq Co. for Trading & Contracting	Building and maintenance services	35,119.94
Arab countries	Atta Son's Co. for General Trading & Contracting	Building and maintenance services	659,927.70
Arab countries	Bait Darass Co. For Trade	Paper materials and products	92,755.32
Arab countries Arab countries	Barqouni & Zibaq Co.	Healthcare services Healthcare services	96,185.00
Arab countries Arab countries	Basma Center for Audiology & Speech Therapy BCI Communications & Advanced Technology	Engineering and research services	112,598.60 80,500.00
Arab countries Arab countries	Beit Hanoun Municipality	Management and admin services	45,000.00
Arab countries	Bethlehem Arab Society for Rehabilitation & Surgery	Healthcare services	279,343.36
Arab countries	Birzeit. University-Center for Continuing Education	Politics and civic affairs services	42,700.00
Arab countries	Birzet Pharmaceuticals Co.	Pharmaceuticals, contraceptives, vaccines	439,237.38
Arab countries	Canat Al-Sues Co.	Building and maintenance services	1,322,222.00
Arab countries	Children's Relief Bethlehem-Caritas	Healthcare services	262,800.00
Arab countries	Coastal Municipalities Water Utility-Gaza	Education and training services	51,720.00
Arab countries	Creative Technology Solutions (CTS)	Domestic appliances and electronics	35,375.00
Arab countries	Creative Technology Solutions (CTS)	IT and communications equipment	54,215.00
Arab countries	Creative Technology Solutions (CTS)	Material handling machinery	264,360.00
Arab countries	Da'aour Trading & Contracting Co.	Building and maintenance services	282,750.00
Arab countries	Dajani Co.	Furniture	68,018.50
Arab countries Arab countries	Deloitte & Touche (M.E.) Diab Ibraheem El Balawi	Financial and insurance services	50,000.00 53,640.00
Arab countries Arab countries	Diab Ibraheem El Balawi	Food and beverage products Furniture	97,081.92
Arab countries Arab countries	East Gaza Association for Family Development	Education and training services	33,890.00
Arab countries	East Gaza Association for Family Development	Personal and domestic services	41,670.00
Arab countries	Eibal Dent. Co. Zeyad Abu Shakdam	Medical equipment	32,754.10
Arab countries	Eibal Dent. Co. Zeyad Abu Shakdam	Pharmaceuticals, contraceptives, vaccines	8,705.00
Arab countries	El-Dahshan Trading Shop	Domestic appliances and electronics	34,991.00
Arab countries	El-Eman Mills Co.	Food and beverage products	6,566,814.57
Arab countries	El-Essi Co. For Gen. Trad. & Cons.	Building and maintenance services	277,999.72
Arab countries	El-Mashharawi Trading Co. Ltd.	Services industry equipment	52,200.00
Arab countries	El-Salam Mills Co.	Food and beverage products	5,243,390.01
Arab countries	El Qaoud Co. for General Trading & Contracting	Industrial cleaning services	173,126.24
Arab countries	EL Rabee Co. for General Contracting	Industrial cleaning services	200,700.00
Arab countries	El Rabita Co. for Engineering, Trading & General Contracting		3,759,927.78
Arab countries Arab countries	El Ta'sies Co. For Trading & General Contracting Electro Co. for Trading & Contracting	Building and maintenance services Power generation machinery	180,000.00 193,050.00
Arab countries Arab countries	Emad Ameen Mohammed Ashor	Management and admin services	40,000.00
Arab countries	Eng. Mostafa Mourtaga & Sons Co.	Distribution equipment	24,000.00
Arab countries	Eng. Mostafa Mourtaga & Sons Co.	Security and safety equipment	6,450.00
Arab countries	Fusion For Internet & Communication Systems	Engineering and research services	48,440.00
Arab countries	Fusion For Internet & Communication Systems	IT and communications equipment	42,900.00
Arab countries	Future Bridge Co. for Engineering & Contracting	Building and maintenance services	273,605.35
Arab countries	Gaza Central Drug Store	Pharmaceuticals, contraceptives, vaccines	84,322.94
Arab countries	GESCO	Management and admin services	1,164,689.97
Arab countries	Global United Insurance Co. (GUI)	Healthcare services	49,828.92
Arab countries	Golden Jump Co. for Construction & Building	Building and maintenance services	749,429.00
Arab countries	Golden Steps Co. for General Trading & Contracting	Building and maintenance services	150,510.22
Arab countries	Hafel Co. For Transport. & Travel	Transportation, storage, mail services	131,617.65
Arab countries	Hamad Co. for General Trading & Contracting	Building and maintenance services	499,468.10
Arab countries	Hamad Saeed Salem Al-Najjar (Light Beach Resort)	Education and training services	38,692.50
Arab countries	Hammad Sons Co.	Building and maintenance services	3,106,545.07
Arab countries	Haram El-Emar Co. for Contacting, Industry & G. Trading	-	860,860.00
Arab countries Arab countries	Hard Rock Co. Gen. Trad. Const. Hi Moudco Co.	Office equipment Medical equipment	48,025.00 29,331.55
Arab countries Arab countries	Hi Moudco Co.	Pharmaceuticals, contraceptives, vaccines	14,006.00
Arab countries Arab countries	Hirbawi Investment & Int.Trade Co.	Office equipment	168,216.00
		1.1 "	



Location of supplier UNRWA continued	Supplier name	Category description	PO value (USD)
Arab countries	Holy Family Hospital-Bethlehem	Healthcare services	407,459.49
Arab countries	Ibrahim Abdallah Aweidah	Building and maintenance services	53,350.00
Arab countries	Ilia Al Tyba Co.	Transportation, storage, mail services	48,297.05
Arab countries	Imad El Ashqar Co. For General Trading & Contracting	Building and maintenance services	2,000,386.24
Arab countries	Imad Hassouna & Partner Co. for General Trading & Con	t Building and maintenance services	208,429.96
Arab countries	Infrasoft Technologies FZ LLC	Engineering and research services	80,000.00
Arab countries	Intermed Co.	Laboratory and testing equipment	49,436.00
Arab countries	Intermed Co.	Medical equipment	788.00
Arab countries	Intermed Co.	Paper materials and products	1,200.00
Arab countries	Jabal Tareq Co. for General Trading & Contracting	Building and maintenance services	3,449,454.72
Arab countries	Jabalia Rehabilitation Society	Healthcare services	48,150.00
Arab countries	Jamal Ismail Eid El Essi Jodeh & His Partners Co.	Management and admin services	50,000.00
Arab countries Arab countries	Joint Services Council-Solid Waste-Beth	Building and maintenance services Industrial cleaning services	875,190.07 65,901.92
Arab countries Arab countries	Joint Services Council-Solid Waste-Beth-Hebron	Industrial cleaning services	62,580.48
Arab countries Arab countries	Joint Services Council-Solid Waste-Jenin	Public order and security services	99,703.55
Arab countries	Khalil Ahmad Mohãd Hasani	Building and maintenance services	145,470.00
Arab countries	Khwaiter Co. for Trad, Industry & Contracting	Building and maintenance services	1,329,469.60
Arab countries	L Kell' Co.	Building and maintenance services	1,039,476.05
Arab countries	La Mirage International Trading Co.	Food and beverage products	192,230.00
Arab countries	Lemix	Laboratory and testing equipment	32,000.00
Arab countries	Ma'ayeh Manufacturing Co.	Furniture	112,599.20
Arab countries	Ma'ayeh Manufacturing Co.	Printing, photo and AV equipment	1,456.00
Arab countries	Maan Development Center	Travel, food and lodging	69,100.00
Arab countries	Mansour Bookshop & Press	Editorial, design, graphic services	63,695.94
Arab countries	Mansour Bookshop & Printing House Co.	Editorial, design, graphic services	30,076.19
Arab countries	Medical Supplies & Services (MSS)	Pharmaceuticals, contraceptives, vaccines	43,680.00
Arab countries	Midan Co. for General Trading & Contracting	Building and maintenance services	576,000.00
Arab countries	Middle East Development Associates	Building and maintenance services	1,466,250.00
Arab countries	Minaret For Transportation & Investment	Industrial cleaning services	103,079.55
Arab countries	Ministry of Education (Ramallah)	Published products	301,164.00
Arab countries	Mirkaz Al-Ram	Pharmaceuticals, contraceptives, vaccines	45,032.43
Arab countries	Modern Industrial Investment Helding Croup	Furniture	85,027.29
Arab countries Arab countries	Modern Industrial Investment Holding Group	Furniture Office equipment	227,314.73 4,092.41
Arab countries Arab countries	Modern Industrial Investment Holding Group Modern Industrial Investment Holding Group	Office equipment Printing, photo and AV equipment	4,735.55
Arab countries Arab countries	Modern Industrial Investment Holding Group	Structures, construction components	175.00
Arab countries	Mohammad Abdel-Rahem Rezeg Abdel - Malek	Management and admin services	33,500.00
Arab countries	Mohammed Juma Yousef Abdullah Al-Sa	Management and admin services	40,000.00
Arab countries	Moneer Samir Mohammed Naser	Medical equipment	302,100.00
Arab countries	Muian Hamdouna Co. For General Trading	Food and beverage products	139,400.00
Arab countries	Murtaja For Electrical & Air Conditioning	Material handling machinery	136,416.00
Arab countries	Mussa Hemaid Sons Co. Ltd.	Food and beverage products	1,112,232.60
Arab countries	Mustafa Hunaideq & Partners Co. for General Contracting	Building and maintenance services	115,314.49
Arab countries	Nablus Medical Appliances Co. Ltd.	Medical equipment	78,400.00
Arab countries	Nablus Surgical Hospital (NSH)	Healthcare services	737,000.00
Arab countries	Naim Brothers Co. & Bookshop	Chemicals	2,636.67
Arab countries	Naim Brothers Co. & Bookshop	Laboratory and testing equipment	7.85
Arab countries	Naim Brothers Co. & Bookshop	Manufacturing components	8,183.23
Arab countries	Naim Brothers Co. & Bookshop	Musical instruments and arts and crafts	11,101.23
Arab countries	Naim Brothers Co. & Bookshop	Office equipment	23,946.10
Arab countries	Naim Brothers Co. & Bookshop	Paper materials and products	21,755.15
Arab countries	Naim Brothers Co. & Bookshop	Printing, photo and AV equipment	133.40
Arab countries	Naim Brothers Co. & Bookshop	Published products	20.93
Arab countries Arab countries	National Insurance Co. Nezar Jamil Hassouna	Financial and insurance services Education and training services	858,793.10 35,910.00
Arab countries Arab countries	Om El-Rashrash Co.	Building and maintenance services	45,153.50
Arab countries Arab countries	Palestine Red Crescent Society (PRCS)-Al Amal Hospital	-	125,955.70
Arab countries Arab countries	Palestine Red Crescent Society (PRCS)-Al Quds Hospital		179,951.40
Arab countries	Palestine Red Crescent Society Hospital Al-Bireh	Healthcare services	534,979.93
Arab countries	Palestine Telecommunications Co.	Engineering and research services	54,000.00
Arab countries	Palestinian Tractor & Equipment Co.	Power generation machinery	62,000.00
Arab countries	Palsolar for Mechanics & Energy Solution	Building and maintenance services	572,765.03
Arab countries	Paper Industries Co. Ltd.	Paper materials and products	1,406,783.33
Arab countries	Parakouni Print Shop	Editorial, design, graphic services	99,567.17
Arab countries	Patient's Friend Society	Healthcare services	1,212,922.48
Arab countries	Pharmacare PLC	Medical equipment	5,221.00
Arab countries	Pharmacare PLC	Pharmaceuticals, contraceptives, vaccines	211,302.50
Arab countries	PIEDCO	Management and admin services	503,516.04
Arab countries	PSM for Protection, Safety and Security	Material handling machinery	1,171,580.00
Arab countries	Public Aid Society.	Healthcare services	72,000.00
Arab countries	Qaraman Office Automation Co. Ltd.	Office equipment	51,700.00
Arab countries	Quick Fix For Transport & General T. Co.	Transportation, storage, mail services	621,465.34
Arab countries	Qwaider For General Trading Co.	Apparel, luggage and personal care	21,630.00
Arab countries	Qwaider For General Trading Co.	Distribution equipment	1,005.00
Arab countries	Qwaider For General Trading Co.	Industrial manufacturing machinery	17,645.00
Arab countries	Qwaider For General Trading Co.	Manufacturing components	2,500.00
Arab countries	Qwaider For General Trading Co.	Material handling machinery	140.00
Arab countries	Qwaider For General Trading Co.	Mineral and textile materials	5,250.00
Arab countries	Qwaider For General Trading Co.	Office equipment	957.00
Arab countries	Qwaider For General Trading Co.	Security and safety equipment	9,575.00
Arab countries Arab countries	Qwaider For General Trading Co. Qwaider For General Trading Co.	Structures, construction components Tools and general machinery	5,542.00 9,187.00
Arab countries Arab countries	Ramallah Municipality	Management and admin services	33,000.00
, and doubling	. amanan manopanty	a.agomoni ana aamiin sorvices	55,000.00



Location of supplier UNRWA continued	Supplier name	Category description	PO value (USD)
Arab countries	Rami Zeidan Hasouna	Management and admin services	40,000.00
Arab countries	Ramlawi Plastic Industry & Trade	Medical equipment	78,786.00
Arab countries	Rebhi Abu Rmeileh Drug Stores	Pharmaceuticals, contraceptives, vaccines	174,111.76
Arab countries	Rida Al Eswed Co. for General Contracting	Building and maintenance services	1,474,000.00
Arab countries	Ritaj Business Solutions Ltd.	Electrical systems components	3,340.00
Arab countries	Ritaj Business Solutions Ltd.	Furniture	5,985.00
Arab countries	Ritaj Business Solutions Ltd.	IT and communications equipment	96,525.00
Arab countries	Ritaj Business Solutions Ltd.	Material handling machinery	83,100.00
Arab countries	Sa'di Shuhaiber Sons Co.	Transportation, storage, mail services	94,494.24
Arab countries	Sadi Shuhaibar & Sons Co.	Transportation, storage, mail services	370,697.26
Arab countries Arab countries	Salama El-Emmar for Industry, General Trade & Contra Saleh Muhamad Saed Nemer Daoud	-	317,495.00
Arab countries Arab countries	Sama El Madinah Co. for General Trading & Contractir	Management and admin services ng Building and maintenance services	70,000.00 330,932.60
Arab countries	Samir Mansur Bookshop	Published products	61,161.00
Arab countries	Satarco Co. For Industries & General Trading	Farming, fishing equipment	61,500.00
Arab countries	Satarco Co. For Industries & General Trading	Food and beverage products	202,253.48
Arab countries	Satarco Co. For Industries & General Trading	Live plant and animal material	130.45
Arab countries	Shakaãa & Khatib Contracting Co.	Building and maintenance services	1,995,000.00
Arab countries	Shanan Sons Co. for Contracting	Building and maintenance services	119,990.32
Arab countries	Sharq International Technology (SITTCO)	Laboratory and testing equipment	80,000.00
Arab countries	Sport King	Apparel, luggage and personal care	38,985.00
Arab countries	Sport King	Sports and recreational equipment	45,990.65
Arab countries	Sports World	Apparel, luggage and personal care	604.80
Arab countries	Sports World	Musical instruments and arts and crafts	11,496.00
Arab countries	Sports World	Sports and recreational equipment	38,865.65
Arab countries	St. John Eye Hospital Jerusalem	Healthcare services	474,150.00
Arab countries	Sultan Co. For Electronic Equipments	Office equipment	31,200.00
Arab countries	Sunrise Co. For General Trading & Contracting	Building and maintenance services	136,096.54
Arab countries	SuperTex Co.	Material handling machinery	54,980.10
Arab countries	Tabaria Co. for General Trading & Ind.	Building and maintenance services	252,123.32
Arab countries	Tadmor L.T.D. Co.	Paper materials and products	46,125.00
Arab countries Arab countries	Tal El Eslam Co.	Building and maintenance services	418,624.50
Arab countries Arab countries	Tareq Kardash & Brothers Co. Tawfiq Taher Abu Kishek	Transportation, storage, mail services Building and maintenance services	34,366.20 85,500.00
Arab countries Arab countries	The Lutheran World Federation - Aug	Healthcare services	88,438.25
Arab countries Arab countries	The Society of Women Graduates	Travel, food and lodging	304,587.50
Arab countries	Three Brothers Co. For Contracting	Building and maintenance services	1,327,204.61
Arab countries	Union Of Health Work Committees (UHWC)	Healthcare services	490,457.30
Arab countries	United Motor Trade Co.	Motor vehicles and parts	149,500.00
Arab countries	United Nations World Food Programme (WFP)	Politics and civic affairs services	102,426.00
Arab countries	UTI Logistic Israel Ltd.	Management and admin services	1,421,063.99
Arab countries	UTI Logistic Israel Ltd.	Transportation, storage, mail services	750,753.74
Arab countries	Wefaq Society for Child & Women Care	Travel, food and lodging	146,722.50
Arab countries	Women's Affairs Center	Travel, food and lodging	31,082.00
Arab countries	X Overseas Co. For General Trading	Distribution equipment	110.00
Arab countries	X Overseas Co. For General Trading	Industrial manufacturing machinery	270.00
Arab countries	X Overseas Co. For General Trading	Laboratory and testing equipment	900.00
Arab countries	X Overseas Co. For General Trading	Structures, construction components	32,400.00
Arab countries	X Overseas Co. For General Trading	Tools and general machinery	1,790.00
Arab countries	Zahra El-Wadi Co. for General Trading & Contracting	Building and maintenance services	1,394,994.60
Arab countries	Zakat Hospital Zakout For Metal Works	Healthcare services	227,500.00 31,060.57
Arab countries Arab countries	Zakout For Metal Works Zant Textile Co.	Furniture Material handling machinery	162,171.17
Arab countries Arab countries	Zant Textile Co.	Structures, construction components	49,325.00
Arab countries Arab countries	Zegar Co. For General Trading & Contracting	Building and maintenance services	8,321,677.00
Australia	Australia Milling Group PTY	Food and beverage products	693,000.00
Austria	AMEX Export-Import GmbH	Chemicals	14,906.05
Austria	AMEX Export-Import GmbH	Distribution equipment	1,979.00
Austria	AMEX Export-Import GmbH	Electrical systems components	1,796.80
Austria	AMEX Export-Import GmbH	Furniture	41,936.00
Austria	AMEX Export-Import GmbH	Laboratory and testing equipment	1,076,482.20
Austria	AMEX Export-Import GmbH	Material handling machinery	11,804.20
Austria	AMEX Export-Import GmbH	Medical equipment	1,130,181.36
Austria	AMEX Export-Import GmbH	Pharmaceuticals, contraceptives, vaccines	10,779.34
Austria	AMEX Export-Import GmbH	Printing, photo and AV equipment	785.50
Austria	AMEX Export-Import GmbH	Sports and recreational equipment	2,755.80
Austria	AMEX Export-Import GmbH	Structures, construction components	234.00
Bahrain	Noorsat W.L.L	Politics and civic affairs services	252,866.00
Bangladesh	Eskayef Bangladesh Limited	Pharmaceuticals, contraceptives, vaccines	558,227.31
Canada	Saskcan Pulse Trading Inc.	Food and beverage products	758,750.00
Cyprus	Medochemie	Pharmaceuticals, contraceptives, vaccines	183,895.50
Cyprus	Remedica Ltd.	Pharmaceuticals, contraceptives, vaccines	2,377,888.80
Denmark Denmark	Baltic Control Ltd. Baltic Control Ltd.	Engineering and research services Transportation, storage, mail services	188,723.20 10,798.68
Denmark	Danimex Communication A/S	IT and communications equipment	37,080.69
Denmark	Danimex Communication A/S Danimex Communication A/S	Power generation machinery	1,687.46
Denmark	Danish Royal Library (DRL)	Management and admin services	38,750.00
Denmark	Kuehne + Nagel A/S	Transportation, storage, mail services	709,989.50
Denmark	Missionpharma A/S	Pharmaceuticals, contraceptives, vaccines	57,976.40
Denmark	Novo-Nordisk A/S	Pharmaceuticals, contraceptives, vaccines	2,036,207.10
Denmark	UNFPA	Apparel, luggage and personal care	37,432.05
Denmark	UNFPA	Medical equipment	6,800.00
Denmark	UNFPA	Pharmaceuticals, contraceptives, vaccines	56,659.15
Denmark	UNOPS	Engineering and research services	40,000.00



Location of supplier UNRWA continued	Supplier name	Category description	PO value (USD)
Egypt	Egyptian Red Crescent Society	Healthcare services	178,048.62
France	Institut National Audiovisual (INA)	Management and admin services	73,174.10
Germany	F. Undutsch Gmbh	Laboratory and testing equipment	63,413.30
Germany	Human Ges. Biochemica & Diagnostica	Laboratory and testing equipment	41,758.14
Germany	Human Ges. Biochemica & Diagnostica	Pharmaceuticals, contraceptives, vaccines	626.25
Germany	Sysmex Europe GmbH	Management and admin services	299,920.01
India	Cachet Pharmaceuticals Pvt. Ltd.	Pharmaceuticals, contraceptives, vaccines	213,584.05
India	Cipla Ltd.	Pharmaceuticals, contraceptives, vaccines	418,737.28
India	Deloitte & Touche Tohmatsu India LL		
		Management and admin services	190,826.01
India	Deloitte & Touche Tohmatsu India LL	Travel, food and lodging	11,300.00
India	Galentic Pharma (India) Pvt. Ltd.	Pharmaceuticals, contraceptives, vaccines	191,492.87
India	Ipca Laboratories Limited	Pharmaceuticals, contraceptives, vaccines	1,286,085.65
India	Macleods Pharma	Pharmaceuticals, contraceptives, vaccines	703,695.89
India	Milan Laboratories (India) Pvt. Ltd	Pharmaceuticals, contraceptives, vaccines	557,298.60
India	Psychotropics India Limited	Pharmaceuticals, contraceptives, vaccines	381,344.25
India	Umedica Laboratories Pvt. Ltd.	Pharmaceuticals, contraceptives, vaccines	195,963.83
Israel	Bezek Ben Leumi	Engineering and research services	36,288.65
Israel	Computer Media Center Ltd. (CMC)	Electrical systems components	252.00
Israel	Computer Media Center Ltd. (CMC)	Electronic components	17.70
Israel	Computer Media Center Ltd. (CMC)	IT and communications equipment	2,249,150.92
Israel	Computer Media Center Ltd. (CMC)	Office equipment	106,601.00
Israel	Computer Media Center Ltd. (CMC)	Printing, photo and AV equipment	137,104.00
Israel	Conterm Ltd.	Management and admin services	186,956.28
		•	
Israel	Conterm Ltd.	Politics and civic affairs services	121,116.40
Israel	Conterm Ltd.	Transportation, storage, mail services	3,238,940.77
Israel	Diocese of Jerusalem Episcopal Church	Management and admin services	45,000.00
Israel	· · · · · · · · · · · · · · · · · · ·	Motor vehicles and parts	90,655.50
Israel	PAZ Lubricants & Chemicals Ltd.	Fuels and lubricants etc.	37,987.31
Israel	Paz Oil Co.	Fuels and lubricants etc.	4,818,456.09
Israel	Perfect Parts Ltd.	Building and construction machinery	79,700.00
Israel	Rais Middle East Ltd.	Management and admin services	2,729,126.53
Israel	Rais Middle East Ltd.	Transportation, storage, mail services	1,728,596.84
Israel	Safety & Security Center	Public order and security services	40,226.36
Israel	Sigma Advanced System	Building and maintenance services	30,000.00
Italy	Capgemini Italia SpA	Management and admin services	2,414,630.57
Italy	Capgemini Italia SpA	Politics and civic affairs services	264,568.35
Italy	Fiat Group Automobiles SPA	Distribution equipment	13,339.07
· ·	•		·
Italy	Fiat Group Automobiles SPA	Electrical systems components	112.94
Italy	Fiat Group Automobiles SPA	Laboratory and testing equipment	2,170.12
Italy	Fiat Group Automobiles SPA	Manufacturing components	4,558.84
Italy	Fiat Group Automobiles SPA	Material handling machinery	159.44
Italy	Fiat Group Automobiles SPA	Motor vehicles and parts	181,232.88
Italy	Fiat Group Automobiles SPA	Power generation machinery	70,395.71
Italy	Fiat Group Automobiles SPA	Structures, construction components	7,998.16
Italy	KPMG Advisory S.P.A	Management and admin services	36,980.00
Italy	Sap Italian S.P.A	IT and communications equipment	447,342.15
Italy	United Nations World Food Programme (WFP)	Management and admin services	43,399.93
Italy	UNRWA Italia	Financial and insurance services	49,509.07
Japan	RESULTS Japan	Management and admin services	96,000.00
Jordan	Advanced Furniture Industry Co. Ltd.	Furniture	100,193.52
Jordan	Advanced Furniture Industry Co. Ltd.	Structures, construction components	11,144.07
Jordan	Ahmad Hussein Abdallah	Management and admin services	33,965.62
		•	
Jordan	Ahmad Khalil Mohammed Al-Marei	Management and admin services	45,066.67
Jordan	Ahmad Suhail Ahmad Al- Kharoof	Industrial cleaning services	38,524.01
Jordan	Al-Ashhab Contracting Est.	Building and maintenance services	663,899.80
Jordan	Al-Awadi for Scaffolding & Prefabricated Houses	Building and maintenance services	86,710.45
Jordan	Al-Kattan For Advertising & Marketing	Editorial, design, graphic services	34,270.00
Jordan	Al Ghad Medical Supplies Est.	Medical equipment	33,174.00
Jordan	Al Mada for Construction Contracting Co.	Building and maintenance services	254,662.00
Jordan	AL Rusaifa Municipality	Personal and domestic services	77,683.62
Jordan	Amman Drugs & Trading Co.	Pharmaceuticals, contraceptives, vaccines	38,270.85
Jordan	Amman Marriott Hotel	Travel, food and lodging	34,424.58
Jordan	Arab Australian Dairy Goods & Pack Co.	Food and beverage products	2,098,904.40
Jordan		Medical equipment	44,409.62
Jordan	Arab Orient Insurance Co.	Financial and insurance services	110,000.00
Jordan	Arafat Awad Abed Al-Qader	Building and maintenance services	93,459.66
		-	148,903.00
Jordan		Land, building and structures Management and admin services	
Jordan	Awa Ahad Al Chari Assaf	Management and admin services	36,353.11
Jordan	•	Management and admin services	34,751.67
Jordan	Bader Al Jadedah	Distribution equipment	43,708.17
Jordan	Blue Men For Building Maintenance	Building and maintenance services	79,363.90
Jordan	Commission Of Charitable Waqaf for of land No.416 block	-	42,372.88
Jordan	Consolidated Co. for Engineering & Contracting	Building and maintenance services	1,728,483.68
Jordan	Consolidated Co. for Engineering & Contracting	Power generation machinery	489,380.00
Jordan	Dara for Computers	IT and communications equipment	34,463.28
Jordan	Delta Industrial Co.	Food and beverage products	1,173,750.00
Jordan	Department of Administrative Support UNRWA HQ Amm	y ,	47,785.00
Jordan	Director of Medical Insurance	Politics and civic affairs services	505,600.28
Jordan	ECO Engineering & Energy Solutions	Power generation machinery	75,701.13
Jordan	Fire Rocks Co.	Printing, photo and AV equipment	84,079.09
Jordan	Fourth Dimension System Chafra Salman Atlah Al Hamaydah	IT and communications equipment	39,108.76
Jordan	Ghafra Salman Atieh Al Hamaydeh	Management and admin services	71,988.03
Jordan	Ghayad Hassan Ghayad Al-Hamaideh	Management and admin services	31,125.56
Jordan	Halimah Ali Mohammad Nofal	Management and admin services	46,926.73



Location of supplier UNRWA continued	Supplier name	Category description	PO value (USD)
Jordan	Handicap International	Management and admin services	89,238.17
Jordan	Heat for Engineering & Technology	IT and communications equipment	33,560.59
Jordan	Husam Mohammad Al Zyoud	Land, building and structures	45,553.29
	Hussam & Maher Saba Furniture	-	32,182.20
Jordan Jordan	Imad Jundi & Partners Co.	Furniture	44,382.98
	Infinity Construction Contracting Co.	Building and maintenance services	
Jordan	, ,	Building and maintenance services	744,560.00
Jordan	International Business Partner (IBP)	Management and admin services	269,500.00
Jordan	Jamal Bazlamit	Building and maintenance services	871,133.38
Jordan	Jordan Data Communications Co. Ltd. (Orange)	Engineering and research services	77,744.58
Jordan	Jordan Insurance Co.	Financial and insurance services	6,759,254.24
Jordan	Jordan Mobile Telephone Services Pr Shareholding Co	· · · · · · · · · · · · · · · · · · ·	230,000.00
Jordan	Jordan Sweden Medical Sterilization	Pharmaceuticals, contraceptives, vaccines	224,024.64
Jordan	Kareem Logistics L.L.C	Management and admin services	15,967.51
Jordan	Kareem Logistics L.L.C	Transportation, storage, mail services	109,306.50
Jordan	Kawar Energy	Power generation machinery	78,107.34
Jordan	Lion Heart CO.	Industrial cleaning services	32,203.36
Jordan	Mahmoud Naem Kana'an & Partner Co.	Building and maintenance services	402,639.60
Jordan	Malibu General Trading LLC	Material handling machinery	53,827.69
Jordan	Ministry Of Education	Published products	2,773,182.95
Jordan	Model Co.For Maintenance & Service	Industrial cleaning services	66,949.15
Jordan	Moh'd Salim & Moh'd Adawi Co.	Building and maintenance services	163,538.30
Jordan	Mohammad Awad Mustafa Abu Hilal	Management and admin services	32,288.14
Jordan	Mu'ath Bin Jabal Municipality	Management and admin services	66,282.48
Jordan	Najee Jamil Hussein Saleh Suleiman	Management and admin services	42,372.88
Jordan	Nasr Awwadeh Factory For Fire Fighting & Safety Equi	ipm Building and maintenance services	115,716.10
Jordan	OFFTEC Systems Ltd.	IT and communications equipment	78,625.00
Jordan	Omar Nafe` Hardan	Building and maintenance services	70,974.41
Jordan	Pharma International Co. Jordan	Pharmaceuticals, contraceptives, vaccines	57,000.00
Jordan	Pharmacy One	Pharmaceuticals, contraceptives, vaccines	102,178.01
Jordan	PRO Technology	IT and communications equipment	58,000.00
Jordan	Rahma Integrated Systems Co.	IT and communications equipment	30,112.98
Jordan	Regeneration Of Industries Co. LLC	Furniture	327,111.58
Jordan	Rida Jardaneh Drugstore (RJDS)	Pharmaceuticals, contraceptives, vaccines	35,942.40
Jordan	Specialized Technical Services (STS)	Building and maintenance services	60,711.88
Jordan	Specialized Technical Services (STS)	Domestic appliances and electronics	18,832.51
Jordan	Specialized Technical Services (STS)	Electrical systems components	25,932.35
Jordan	Specialized Technical Services (STS)	Electronic components	4,489.49
Jordan	Specialized Technical Services (STS)	IT and communications equipment	1,110,276.56
Jordan	Specialized Technical Services (STS)	Power generation machinery	15,739.60
Jordan	Specialized Technical Services (STS)		38,517.29
	• • • • • • • • • • • • • • • • • • • •	Printing, photo and AV equipment	
Jordan	Specialized Technical Services (STS)	Services industry equipment	22,244.87
Jordan	Specialized Technical Services (STS)	Structures, construction components	1,271.19
Jordan	Suhail For Cleaning & Maintenance Services	Industrial cleaning services	32,000.00
Jordan	Synaptic Technologies	IT and communications equipment	37,189.97
Jordan	Technical Manufacturing Co. LLC	Motor vehicles and parts	88,755.00
Jordan	United Nations World Food Programme (WFP)	Politics and civic affairs services	90,190.94
Jordan	Universal Thermal Equipment Co. Ltd.	Distribution equipment	106,382.77
Jordan	Wa'el & Moh'd Al-Sharif Co.	Building and maintenance services	37,752.33
Jordan	Zahra Sabouh Mohammad Al-Shishani	Management and admin services	30,367.23
Jordan	Zawati Brothers Co.	Industrial cleaning services	405,878.97
Jordan	Zuhdi & Wajeeh Kan'an Contracting Co.	Building and maintenance services	1,803,335.75
Lebanon	ABAAD - Resource Centre for Gender Equality	Management and admin services	49,180.00
Lebanon	Abboud Sport	Apparel, luggage and personal care	37,091.50
Lebanon	Abboud Sport	Domestic appliances and electronics	486.00
Lebanon	Abboud Sport	Laboratory and testing equipment	248.00
Lebanon	Abboud Sport	Material handling machinery	714.00
Lebanon	Abboud Sport	Sports and recreational equipment	2,582.00
Lebanon	Abboud Sport	Timepieces, jewelry and gemstones	360.00
Lebanon	Adel Jaber Asaad	Transportation, storage, mail services	207,847.38
Lebanon	Ahmad Ismail Amayri	Building and maintenance services	738,862.00
Lebanon	Ahmed Mustafa El-Masri	Domestic appliances and electronics	50.00
Lebanon	Ahmed Mustafa El-Masri	Electrical systems components	30,628.05
Lebanon	Ahmed Mustafa El-Masri	Electronic components	344.00
Lebanon	Ahmed Mustafa El-Masri	Power generation machinery	2,266.60
Lebanon	Al Madar Trading & Contracting Co. S.A.R.L	Building and maintenance services	6,614,634.37
Lebanon	Amine Aour Middle East Foods S.A.L.	Food and beverage products	6,867,227.13
Lebanon	Arab Printing Press S.A.L	Editorial, design, graphic services	219,124.25
Lebanon	Biocare S.A.R.L	Laboratory and testing equipment	49,450.00
Lebanon	Chamas For Printing & Publishing S.A.L.	Published products	104,376.25
Lebanon	Chehab Brothers S.A.L	Industrial manufacturing machinery	186,535.00
Lebanon	Chehab Brothers S.A.L	Tools and general machinery	2,450.00
Lebanon	Couvent Notre Dame De La Deliverance	Personal and domestic services	31,767.96
Lebanon	Dar Al-Ajaza Al-Islamia Hospital	Personal and domestic services	57,879.09
Lebanon	Dar Al Handasah Nazih Taleb & Partn S.A.L	Editorial, design, graphic services	138,089.42
Lebanon	Dental Tech S.A.R.L	Medical equipment	105,900.00
Lebanon	Engineer Elie Naim Maalouf Co.	Land, building and structures	13,512,394.47
Lebanon	Engineer Elle Naim Maalour Co. Engineering Design & Manufacturing S.A.R.L	Electrical systems components	44,532.00
Lebanon	Fairco International	Medical equipment	154,920.21
Lebanon	Fairco International	Paper materials and products	50,344.15
Lebanon	GlobalCom Data Services (GDS)	Engineering and research services	304,010.00
Lebanon	GlobalCom Data Services (GDS)	Public sector related services	98,040.00
Lebanon	Hassanein Co. Trading & Industry	Power generation machinery	171,500.00
Lebanon	HICON S.A.R.L	Building and maintenance services	645,635.79
Lebanon	Hussam Ali Tukly	Building and maintenance services	121,555.50



Location of supplier	Supplier name	Category description	PO value (USD)
UNRWA continued			
Lebanon	I.D Machinery & Tools S.A.R.L	Industrial manufacturing machinery	33,900.00
Lebanon	Imad Mouhieddine Loubani	Building and maintenance services	209,364.21
Lebanon	IMADCO	Building and maintenance services	197,411.00
Lebanon	Int'l Computer & Communication Systems ICC S.A.L	IT and communications equipment	73,125.00
Lebanon	International Power Group (IPG)	Power generation machinery	52,000.00
Lebanon	Issa Sadik	Building and maintenance services	123,760.00
Lebanon	K Fleifel Ind Co S.A.R.L	Furniture	48,440.00
Lebanon	K Fleifel Ind Co S.A.R.L	Material handling machinery	520.00
Lebanon	Karam Ahmed Younis	Building and maintenance services	42,630.00
Lebanon	Khalil Fattal & Fils	Laboratory and testing equipment	85,900.00
Lebanon	Kidz S.A.L	Travel, food and lodging	157,070.00
Lebanon	Lebanese International University	Education and training services	95,000.00
Lebanon	Lebeco S.A.L.	Furniture	39,000.00
Lebanon	Lebeco S.A.L.	Tools and general machinery	138,200.00
Lebanon	Librairie du Liban Publishers S.A.L	Published products	71,334.93
Lebanon	Mahmoud Ali Akawi	Building and maintenance services	59,033.00
Lebanon	Mansour Malaeb EST.	Motor vehicles and parts	45,000.00
Lebanon	Med Pro-Pharma Co. Ltd.	Politics and civic affairs services	520,000.00
Lebanon	Mediterranean Oil Shipping & Tran. Co.	Fuels and lubricants etc.	251,223.26
Lebanon	Mersaco S.A.L	Pharmaceuticals, contraceptives, vaccines	59,636.35
Lebanon	Moh'd Saleh Suleiman	Building and maintenance services	30,690.00
Lebanon	Mohamad Mubarak Al Ali		138,426.50
		Building and maintenance services	
Lebanon	Mohamad Said Abdul Aal	Land, building and structures	32,172.00
Lebanon	Mohamad Shehadi El Sayyed	Building and maintenance services	139,741.00
Lebanon	Mohammad Al Bedrawi Joudah Nassar	Industrial cleaning services	7,560.00
Lebanon	Mohammad Al Bedrawi Joudah Nassar	Transportation, storage, mail services	57,864.00
Lebanon	Mohammad Nayef Daoud	Building and maintenance services	41,717.00
Lebanon	Mustafa S.E Adada Est.	Building and maintenance services	7,318,765.34
Lebanon	Net Logistics co.	Transportation, storage, mail services	82,827.00
Lebanon	Promopharm S.A.R.L	Pharmaceuticals, contraceptives, vaccines	36,267.91
Lebanon	Raidy Printing Group S.A.L	IT and communications equipment	4,407.02
Lebanon	Raidy Printing Group S.A.L	Printing, photo and AV equipment	32,618.73
Lebanon	Raymond Feghali Machinery & Tools S	Industrial manufacturing machinery	99,000.00
Lebanon	Riad Ghaleb Al Musa	Building and maintenance services	104,500.00
Lebanon	Robert Kashouh Trading & Manufacturing Co. S.A.R.L	Structures, construction components	38,463.56
Lebanon	Rody Rizk Klayany	Travel, food and lodging	38,000.00
Lebanon	Said Gomaa Est.	Material handling machinery	115,000.00
Lebanon	Saleh Mohamad Said	Building and maintenance services	81,272.00
Lebanon	Saleh Suliman Al Aogli	Politics and civic affairs services	69,600.00
	Star Contractors Starcom		
Lebanon		Building and maintenance services	512,195.11
Lebanon	Tawfic Harami & Sons Co.	Building and maintenance services	90,657.00
Lebanon	Tawfiq Abdul Majid Taha	Building and maintenance services	114,283.40
Lebanon	Thunder Lift	Building and maintenance services	32,500.00
Lebanon	Tracksparco Bachalany & Co.	Building and construction machinery	142,000.00
Lebanon	Tracksparco Bachalany & Co.	Motor vehicles and parts	157,000.00
Lebanon	Venus Drugstore S.A.R.L	Pharmaceuticals, contraceptives, vaccines	58,584.40
Lebanon	Wafic Nabih Omar Agha	Building and maintenance services	34,005.00
Lebanon	Walid Abed Abu Khaled	Building and maintenance services	42,625.00
Lebanon	Ziad khaled Al Khatib	Building and maintenance services	79,263.50
Netherlands	Amstelfarma B.V	Pharmaceuticals, contraceptives, vaccines	293,601.23
Netherlands	BeDataDriven	Engineering and research services	75,947.79
Netherlands	Hoogwegt International B.V.	Food and beverage products	9,544,013.02
Netherlands	Limako Suiker BV	Food and beverage products	1,419,008.27
Netherlands	Stichting International Dispensary Association	Medical equipment	337,848.53
Netherlands	Stichting International Dispensary Association	Pharmaceuticals, contraceptives, vaccines	1,543,275.40
Netherlands	The Medical Export Group	Laboratory and testing equipment	33,788.60
Netherlands	The Medical Export Group	, , ,	9,062.20
		Medical equipment	
Nigeria	Zeit Luxury Ice Ventures	Apparel, luggage and personal care	39,340.75
Norway	Marlink Enterprise A/S	Engineering and research services	301,372.00
Norway	Marlink Enterprise A/S	Politics and civic affairs services	72,800.00
Oman	National Pharmaceutical Industries	Pharmaceuticals, contraceptives, vaccines	374,051.25
Oman	Saud Bahwan Automotive LLC	Distribution equipment	17,188.84
Oman	Saud Bahwan Automotive LLC	Electrical systems components	4,268.01
Oman	Saud Bahwan Automotive LLC	Fuels and lubricants etc.	3,076.11
Oman	Saud Bahwan Automotive LLC	IT and communications equipment	962.00
Oman	Saud Bahwan Automotive LLC	Laboratory and testing equipment	103.11
Oman	Saud Bahwan Automotive LLC	Manufacturing components	4,498.40
Oman	Saud Bahwan Automotive LLC	Motor vehicles and parts	59,642.26
Oman	Saud Bahwan Automotive LLC	Power generation machinery	25,795.63
Pakistan	Chappal Traders	Food and beverage products	2,153,539.40
Portugal	Atral Co.	Pharmaceuticals, contraceptives, vaccines	99,235.96
Qatar	Al-Jazeera Network	Editorial, design, graphic services	55,000.00
Republic of Korea	Hankook Tire Co. Ltd.	Motor vehicles and parts	98,094.87
Singapore	EG Innovations Pte Ltd.	IT and communications equipment	65,377.00
Spain	Daryl Upsall	Management and admin services	170,265.31
Spain	The United Nations Global Service Centre (UNGSC)	Engineering and research services	
•	,	•	480,806.18
Spain	UNRWA Spain	Financial and insurance services	905,552.49
Spain	UNRWA Spain	Politics and civic affairs services	100,000.00
Switzerland	RBL Group SA	Food and beverage products	705,755.00
Syrian Arab Republic	Aae'd Mohammad Huda Orabi	Building and maintenance services	30,063.00
Syrian Arab Republic	Abd Al Hamid Mohammad Al Kek	Food and beverage products	
		Food and beverage products Fuels and lubricants etc.	434,737.51 53,018.92
Syrian Arab Republic	Abd Al Hamid Mohammad Al Kek	~ ·	

Location of supplier UNRWA continued	Supplier name	Category description	PO value (USD)
Syrian Arab Republic	Al Naal Co.	Domestic appliances and electronics	330,850.00
Syrian Arab Republic	Al Naal Co.	Furniture	198,773.80
Syrian Arab Republic	Al Naal Co.	Mineral and textile materials	40,543.20
Syrian Arab Republic	Al Naal Co.	Musical instruments and arts and crafts	11,868.00
Syrian Arab Republic	Al Naal Co.	Sports and recreational equipment	900.00
Syrian Arab Republic	Al Naal Co.	Structures, construction components	155,920.44
Syrian Arab Republic	Al-Bassel Hospital - Damascus	Healthcare services	162,629.39
Syrian Arab Republic	Al-Kindi Hospital - Damascus	Healthcare services	220,856.08
Syrian Arab Republic	Al-Tawleed University Hospital - Damascus	Healthcare services	42,980.25
Syrian Arab Republic	Al Amani Medical Surgical Hospital	Healthcare services	69,213.90
Syrian Arab Republic	Al Hussein Mahmoud Salami	Fuels and lubricants etc.	56,324.86
Syrian Arab Republic	Al Khalemeh Hospital - Aleppo	Healthcare services	69,184.49
Syrian Arab Republic	Al Shareq Hospital	Healthcare services	40,106.95
Syrian Arab Republic	Al Watania Station	Fuels and lubricants etc.	49,130.65
Syrian Arab Republic	Ala'a Mo'ein Ismaeil	Building and maintenance services	189,133.35
Syrian Arab Republic	Assad University	Healthcare services	152,205.88
Syrian Arab Republic	Basel Mahmoud Lutfi Al Nashef	Building and maintenance services	88,788.00
Syrian Arab Republic	Bashar Mohammd Kreshan	Food and beverage products	748,489.92
Syrian Arab Republic	Bassam Madallah Hajeer	Building and maintenance services	189,000.00
Syrian Arab Republic	Bisan Hospital	Healthcare services	110,695.19
Syrian Arab Republic	Emad AlDin Establishment For Trading	Laboratory and testing equipment	142,134.00
Syrian Arab Republic	Gaby Michael Khoury	IT and communications equipment	47,000.00
Syrian Arab Republic	General Est. for Printed & Txt (GOV)	Published products	310,900.57
Syrian Arab Republic	General Estab. for Electricity	Public sector related services	179,588.49
Syrian Arab Republic	Gezairi Transport Co.	Management and admin services	199,926.78
Syrian Arab Republic	Gezairi Transport Co.	Transportation, storage, mail services	464,217.10
Syrian Arab Republic	Ghawi & Taki Co.	Material handling machinery	98,200.00
Syrian Arab Republic	Ghossen Trading Co.	Apparel, luggage and personal care	106,191.00
Syrian Arab Republic	Hikmeh Hospital	Healthcare services	80,213.90
Syrian Arab Republic	Intralasik International Center of Ophthalmology	Healthcare services	205,663.37
Syrian Arab Republic	Issam Ziad Al Sebaie	Apparel, luggage and personal care	40,370.25
Syrian Arab Republic	Khaled Ahmad Fattash (Sham Food Co.)	Food and beverage products	137,223.72
Syrian Arab Republic	Khalil Yousef Dalloul	Building and maintenance services	189,000.00
Syrian Arab Republic	Maher Esam Abu al Naser	Material handling machinery	35,357.40
Syrian Arab Republic	Mahmoud Ahmad Abd Al-Ghani	Food and beverage products	39,250.00
Syrian Arab Republic	Majed & Mohammad Al Zayed	Apparel, luggage and personal care	175,400.00
Syrian Arab Republic	Majed Mohammad Mohammad	Building and maintenance services	34,949.25
Syrian Arab Republic	Medical Supply and Service Co. (MEDICO)	Medical equipment	43,980.00
Syrian Arab Republic	Mezar Mohammad Al Khuby (Rwad AlGhad for Industry &	Food and beverage products	97,300.00
Syrian Arab Republic	Mohamad Gyath Mohamad SaefAldin AlB	Furniture	135,000.00
Syrian Arab Republic	Mohamad Samir Mohamad Salim Bani AlMarji	Furniture	225,000.00
Syrian Arab Republic	Mohammad Khaldoun & Izat Al Homsi	Furniture	37,016.00
Syrian Arab Republic	Mohammed Hisham Ziad Al Sebaei	Sports and recreational equipment	31,197.20
Syrian Arab Republic	Mutaz Salah Al-Deen Al-Boukai	Power generation machinery	90,000.00
Syrian Arab Republic	Nabil Adel Al Shaabi	Building and maintenance services	32,760.00
Syrian Arab Republic	Nader Mohammad Basheer Bouka	Building and maintenance services	109,895.00
Syrian Arab Republic	Palestine Hospital	Healthcare services	681,187.20
Syrian Arab Republic	Qasioun Security Services	Public order and security services	105,043.72
Syrian Arab Republic	Safoh Sairawan & Brothers	Material handling machinery	72,600.00
Syrian Arab Republic	Salim Mohammad Said	Building and maintenance services	49,035.00
Syrian Arab Republic	Salim Mohammad Said	Electrical systems components	96,000.00
Syrian Arab Republic	Samer Omar Jawish	Apparel, luggage and personal care	43,760.00
Syrian Arab Republic	Sbeiy Co.	Furniture	441,060.00
Syrian Arab Republic	Specialized Syrian Transportation	Transportation, storage, mail services	135,920.28
Syrian Arab Republic	Talal Zyad Obeid	Fuels and lubricants etc.	42,978.16
Syrian Arab Republic	Tri United Food Co.	Food and beverage products	77,875.00
Syrian Arab Republic	United Nations Development Programme (UNDP)	Education and training services	48,431.00
Syrian Arab Republic	Wael Rustom For Trading	Fuels and lubricants etc.	41,500.63
Syrian Arab Republic	Wahib Economic Group (Mr. Wahib Marii)	Food and beverage products	263,700.01
Syrian Arab Republic	Wardet Al-Khateeb LLC	Apparel, luggage and personal care	169,380.00
Turkey	Arbel Pulse Grain Industry	Food and beverage products	2,537,793.25
Turkey	Armada Gida Tic. San. Ltd. Sti.	Food and beverage products	38,808.00
Turkey	Doruk Marmara UN	Food and beverage products	2,921,346.00
Turkey	Doruk Un Sanayi A.S.	Food and beverage products	5,240,218.50
Turkey	Erisler Gida Sanayi Ve Ticaret A.S	Food and beverage products	2,998,343.76
Turkey	Kucukbay Yag Ve Deterjan Sanayi	Food and beverage products	1,519,506.40
Turkey	Memisoglu Tarim Tic.	Food and beverage products	4,519,455.89
Turkey	Merice Gida Sanayi Ve Ticaret A.S.	Food and beverage products	674,714.71
Turkey	Mersin Seker Dogal Minerlalli	Food and beverage products	148,500.00
Turkey	Sedef Etkinlik Yonetimi Ve Turizm Hizmetleri San Ve Tic	<u> </u>	32,815.80
Turkey	Ulusoy Un Sanayi Ve Ticaret A.S.	Food and beverage products	1,220,042.18
United Arab Emirates	Aspen Healthcare FZ LLC	Pharmaceuticals, contraceptives, vaccines	114,103.00
United Arab Emirates	Gulf Pharmaceutical Industries	Pharmaceuticals, contraceptives, vaccines	2,285,927.01
United Arab Emirates United Arab Emirates	O.K.I General Trading LLC	Distribution equipment	16,946.05
United Arab Emirates United Arab Emirates	O.K.I General Trading LLC	Electrical systems components	845.45
United Arab Emirates United Arab Emirates	O.K.I General Trading LLC	Industrial manufacturing machinery	812.00
United Arab Emirates United Arab Emirates	O.K.I General Trading LLC	IT and communications equipment	1,194.72
United Arab Emirates United Arab Emirates	O.K.I General Trading LLC O.K.I General Trading LLC	Laboratory and testing equipment	2,892.99
United Arab Emirates	O.K.I General Trading LLC	Manufacturing components Material handling machinery	12,170.73
United Arab Emirates	O.K.I General Trading LLC	Material handling machinery	1,104.47
United Arab Emirates	O.K.I General Trading LLC	Mining and well drilling equipment Motor vehicles and parts	1,244.50
United Arab Emirates	O.K.I General Trading LLC	·	35,520.20
United Arab Emirates	O.K.I General Trading LLC	Power generation machinery	30,711.73
United Kingdom of Great Britain and Northern I	IN COMMOD INTERNATIONAL	Motor vehicles and parts	56,820.00



Location of supplier	Supplier name	Category description	PO value (USD)
UNRWA continued United Kingdom of Great Britain and Northern II	Digital Explorer CIC	Editorial, design, graphic services	75,690.00
United Kingdom of Great Britain and Northern I	• '	Engineering and research services	109,040.00
United Kingdom of Great Britain and Northern I	• •	Politics and civic affairs services	64,845.00
United Kingdom of Great Britain and Northern I	• •	Food and beverage products	1,146,324.88
United Kingdom of Great Britain and Northern I	<u> </u>	Engineering and research services	708,732.00
United Kingdom of Great Britain and Northern I		Engineering and research services	72,626.79
United Kingdom of Great Britain and Northern I	•	Management and admin services	77,424.11
United Kingdom of Great Britain and Northern I	•	Management and admin services	360,745.39
United Kingdom of Great Britain and Northern I		Public sector related services	56,960.23
United States of America	KPMG LLP	Financial and insurance services	65,000.00
United States of America	Organization of American States	Management and admin services	71,193.94
UNU			
China	JM Engineering & Construction Ltd	Structures, construction components	99,033.07
China	United Victory International Limited	Management and admin services	296,484.91
Finland	LM Tietopalvelut Oy	Editorial, design, graphic services	38,224.70
Finland	Scandic Hotels Oy	Education and training services	77,858.39
Finland	SOL Palvelut Oy	Building and maintenance services	1,715.40
Finland	SOL Palvelut Oy	Industrial cleaning services	29,254.19
Ghana	GlobalTrot Travel	Transportation, storage, mail services	41,744.71
Japan	Azbil	Transportation, storage, mail services	63,170.73
Japan	Nissin Travel Service Co., Ltd.	Transportation, storage, mail services	131,486.37
Japan	Prime International CO., LTD	Education and training services	75,456.01
Japan	Sanko Inc.	Management and admin services	162,107.92
Japan	Sanko Inc.	Public order and security services	1,024,543.08
Japan	TEPCO Energy Partner, Incorporated	Public sector related services	315,267.99
Japan	Tokyo Gas Co., Ltd	Public sector related services	67,828.55
Japan	Tokyo Metropolitan Government Bureau of	Public sector related services	40,313.69
Kenya	Discount Tours and Travel Limited	Transportation, storage, mail services	39,760.00
Kenya	Fairmont the Norfolk	Education and training services	48,682.75
Kenya	Witu Tech	Education and training services	64,923.00
Mexico	Operadora Hotel Centro Historico	Education and training services	31,136.40
Netherlands	BELVEDERE WIJKONTWIKKELINGSMAATSCHAPPIJ	Management and admin services	311,754.32
Netherlands	Elsevier B. V. Elsevier Inc.	Editorial, design, graphic services	34,268.38
Netherlands	Elsevier B. V. Elsevier Inc.	IT and communications equipment	78,036.66
South Africa	Protea Hotel Fire & Ice! Menlyn	Education and training services	35,824.73
	•	Ţ.	30,490.08
Spain	Fundacio Privada Hospital De La Santa	Building and maintenance services	
Spain UNV	Fundacio Privada Hospital De La Santa	Public sector related services	8,687.27
Brazil	MAIS FILMES LTDA	Editorial, design, graphic services	32,534.00
Canada	ELIZABETH SOLTIS	Management and admin services	37,400.00
Canada	NATASHA FERNANDO	Management and admin services	62,400.00
Denmark	ATEA A/S	IT and communications equipment	57,112.00
Denmark	ATEA A/S	Transportation, storage, mail services	100.00
France	Isabelle BLANC	Management and admin services	30,741.70
Gambia	AMENAWON NJILAN ESANGBEDO	Management and admin services	35,000.00
Germany	Axians Networks & Solutions GmbH	Electrical systems components	1,737.43
Germany	Axians Networks & Solutions GmbH	Engineering and research services	5,611.46
Germany	Axians Networks & Solutions GmbH	IT and communications equipment	248,773.13
Germany	Ayesha Khan	Management and admin services	31,847.13
Germany	Bilfinger HSG FM Rhein-Ruhr GmbH	Engineering and research services	66,623.27
•			= 4 = 00 = 0
Germany	Bonn Conference Center Management GmbH	Management and admin services	/1,529.59
Germany	Bonn Conference Center Management GmbH	Travel, food and lodging	103,181.47
Germany	BROICH PREMIUM CATERING GMBH	Travel, food and lodging	92,260.29
Germany	BRUNNER GmbH	Cleaning equipment	8,476.18
Germany	BRUNNER GMBH	Furniture	173,877.56
Germany	DELL COMPUTER GMBH	IT and communications equipment	66,666.60
Germany	DELL COMPUTER GMBH	Management and admin services	163,394.31
Germany	DFN-VEREIN	Engineering and research services	38,208.62
Germany	GUSTAV-STRESEMANN-INSTITUT EV	Travel, food and lodging	31,035.66
Germany	INIT AG FUER DIGITALE KOMMUNIKATION	Engineering and research services	167,959.20
Germany	KUCHEM KONFERENZ TECHNIK	Domestic appliances and electronics	23,163.38
Germany	KUCHEM KONFERENZ TECHNIK	Engineering and research services	42,483.99
Germany	KUCHEM KONFERENZ TECHNIK	IT and communications equipment	54,506.98
Germany	KUCHEM KONFERENZ TECHNIK	Printing, photo and AV equipment	232,248.37
Germany	ROUETTE ESSER GMBH	Domestic appliances and electronics	6,882.02
Germany	ROUETTE ESSER GMBH	Electrical systems components	13,018.34
Germany	ROUETTE ESSER GMBH	Engineering and research services	1,237.89
Germany	ROUETTE ESSER GMBH	Furniture	194,573.27
Germany	ROUETTE ESSER GMBH	Structures, construction components	15,125.33
	SUSANN TISCHENDORF	Management and admin services	49,550.00
Germany		-	
		Management and admin services	,10 74.1 (10
Germany	Susanne Gabriele SALZ	Management and admin services Public sector related services	30,243.00 94.038.76
Germany Germany	Susanne Gabriele SALZ T-Systems International GmbH - GK Grossk	Public sector related services	94,038.76
Germany Germany Germany	Susanne Gabriele SALZ T-Systems International GmbH - GK Grossk W.I.S. Sicherheit GmbH & Co.KG	Public sector related services Engineering and research services	94,038.76 78,093.93
Germany Germany Germany Germany	Susanne Gabriele SALZ T-Systems International GmbH - GK Grossk W.I.S. Sicherheit GmbH & Co.KG W.I.S. Sicherheit GmbH & Co.KG	Public sector related services Engineering and research services Management and admin services	94,038.76 78,093.93 2,352,928.22
Germany Germany Germany Germany Italy	Susanne Gabriele SALZ T-Systems International GmbH - GK Grossk W.I.S. Sicherheit GmbH & Co.KG W.I.S. Sicherheit GmbH & Co.KG LS graphic design srl	Public sector related services Engineering and research services Management and admin services Editorial, design, graphic services	94,038.76 78,093.93 2,352,928.22 36,200.00
Germany Germany Germany Germany Italy Spain	Susanne Gabriele SALZ T-Systems International GmbH - GK Grossk W.I.S. Sicherheit GmbH & Co.KG W.I.S. Sicherheit GmbH & Co.KG LS graphic design srl Centro GLOBALCAD 3.0. SL	Public sector related services Engineering and research services Management and admin services Editorial, design, graphic services Management and admin services	94,038.76 78,093.93 2,352,928.22 36,200.00 31,124.00
Germany Germany Germany Germany Italy Spain United Arab Emirates	Susanne Gabriele SALZ T-Systems International GmbH - GK Grossk W.I.S. Sicherheit GmbH & Co.KG W.I.S. Sicherheit GmbH & Co.KG LS graphic design srl Centro GLOBALCAD 3.0. SL Annette Louise ITTIG	Public sector related services Engineering and research services Management and admin services Editorial, design, graphic services Management and admin services Management and admin services	94,038.76 78,093.93 2,352,928.22 36,200.00 31,124.00 33,720.00
Germany Germany Germany Germany Italy Spain United Arab Emirates United Kingdom of Great Britain and Northern In	Susanne Gabriele SALZ T-Systems International GmbH - GK Grossk W.I.S. Sicherheit GmbH & Co.KG W.I.S. Sicherheit GmbH & Co.KG LS graphic design srl Centro GLOBALCAD 3.0. SL Annette Louise ITTIG	Public sector related services Engineering and research services Management and admin services Editorial, design, graphic services Management and admin services Management and admin services Editorial, design, graphic services	94,038.76 78,093.93 2,352,928.22 36,200.00 31,124.00 33,720.00 74,500.00
Germany Germany Germany Italy Spain United Arab Emirates United Kingdom of Great Britain and Northern In	Susanne Gabriele SALZ T-Systems International GmbH - GK Grossk W.I.S. Sicherheit GmbH & Co.KG W.I.S. Sicherheit GmbH & Co.KG LS graphic design srl Centro GLOBALCAD 3.0. SL Annette Louise ITTIG CMGRP UK LTD (WEBER SHANDWICK HEALTH)	Public sector related services Engineering and research services Management and admin services Editorial, design, graphic services Management and admin services Management and admin services Editorial, design, graphic services Education and training services	94,038.76 78,093.93 2,352,928.22 36,200.00 31,124.00 33,720.00 74,500.00 49,970.00
Germany Germany Germany Germany Italy Spain United Arab Emirates United Kingdom of Great Britain and Northern In United Kingdom of Great Britain and Northern In United States of America	Susanne Gabriele SALZ T-Systems International GmbH - GK Grossk W.I.S. Sicherheit GmbH & Co.KG W.I.S. Sicherheit GmbH & Co.KG LS graphic design srl Centro GLOBALCAD 3.0. SL Annette Louise ITTIG CMGRP UK LTD (WEBER SHANDWICK HEALTH) Rosetta Stone UK Ltd Community Systems Foundation (CSF)	Public sector related services Engineering and research services Management and admin services Editorial, design, graphic services Management and admin services Management and admin services Editorial, design, graphic services Education and training services Engineering and research services	94,038.76 78,093.93 2,352,928.22 36,200.00 31,124.00 74,500.00 49,970.00 493,550.00
Germany Germany Germany Germany Italy Spain United Arab Emirates United Kingdom of Great Britain and Northern In United Kingdom of Great Britain and Northern In United States of America United States of America	Susanne Gabriele SALZ T-Systems International GmbH - GK Grossk W.I.S. Sicherheit GmbH & Co.KG W.I.S. Sicherheit GmbH & Co.KG LS graphic design srl Centro GLOBALCAD 3.0. SL Annette Louise ITTIG CMCRP UK LTD (WEBER SHANDWICK HEALTH) ROsetta Stone UK Ltd Community Systems Foundation (CSF) DEVEX	Public sector related services Engineering and research services Management and admin services Editorial, design, graphic services Management and admin services Management and admin services Editorial, design, graphic services Education and training services Engineering and research services Management and admin services	94,038.76 78,093.93 2,352,928.22 36,200.00 31,124.00 33,720.00 74,500.00 49,970.00 493,550.00 41,200.00
Germany Germany Germany Germany Italy Spain United Arab Emirates United Kingdom of Great Britain and Northern In United Kingdom of America	Susanne Gabriele SALZ T-Systems International GmbH - GK Grossk W.I.S. Sicherheit GmbH & Co.KG W.I.S. Sicherheit GmbH & Co.KG LS graphic design srl Centro GLOBALCAD 3.0. SL Annette Louise ITTIG CMGRP UK LTD (WEBER SHANDWICK HEALTH) Rosetta Stone UK Ltd Community Systems Foundation (CSF)	Public sector related services Engineering and research services Management and admin services Editorial, design, graphic services Management and admin services Management and admin services Editorial, design, graphic services Education and training services Engineering and research services	94,038.76 78,093.93 2,352,928.22 36,200.00 31,124.00 74,500.00 49,970.00 493,550.00



Location of supplier UNV continued	Supplier name	Category description	PO value (USD)
United States of America	POLYCOM INC	Engineering and research services	943.50
United States of America	POLYCOM INC	IT and communications equipment	8,841.96
United States of America	POLYCOM INC	Politics and civic affairs services	6,341.92
United States of America	POLYCOM INC	Printing, photo and AV equipment	17,577.06
United States of America	POLYCOM INC	Transportation, storage, mail services	475.00
United States of America	Stephanie Zito and Associates	Management and admin services	45,050.00
UNWTO			.,,,,,,,
Belgium	Vanbreda	Financial and insurance services	1,146,159.76
France	Adoneo Conseil	Engineering and research services	284,471.87
Spain	Carballal.C.S.I.C, S.L.	Building and maintenance services	114,489.68
Spain	Delaware	Engineering and research services	199,713.79
Spain	Endesa Energía, S.A	Public sector related services	59,857.49
Spain	Euroviconser, S.L.	Building and maintenance services	43,698.13
Spain	Gar y Asociados Consult.	Financial and insurance services	66,665.34
Spain	Impacto Creativo	Editorial, design, graphic services	48,489.02
Spain	Limpiezas Alarcon	Industrial cleaning services	86,807.61
Spain	Orange Espagne SAU	Public sector related services	66,390.07
Spain	SEMIC	IT and communications equipment	135,235.96
Spain	Visegur	Public order and security services	167,645.37
·	<u> </u>	The state of the s	
Spain United States of America	Xerox Renting, SAU Atypon Systems, Inc.	Management and admin services	30,655.03
	,, , , , , , , , , , , , , , , , , , ,	Engineering and research services	57,444.77
United States of America UPU	U.S. Travel Association	Management and admin services	56,112.28
	ACIA DACIFIC	Delities and sivis affairs services	84 060 26
Australia	ASIA PACIFIC	Politics and civic affairs services	81,960.26
Barbados	Barbados Postal Service	Management and admin services	42,778.11
Barbados	BROOME HOLDINGS INC	Travel, food and lodging	42,313.43
Belgium	Market Probe	Management and admin services	63,899.58
Belgium	PostEurop	Politics and civic affairs services	31,170.36
Canada	Organisation de l'aviation civile internationale	Politics and civic affairs services	40,512.52
China	Development Research Center of State Post Bureau	Management and admin services	128,101.56
China	State Post Bureau P.R. China	Management and admin services	36,908.30
Denmark	UNOPS	Politics and civic affairs services	114,346.57
France	Ilona Sudres	Editorial, design, graphic services	34,211.47
France	Mediapost	Management and admin services	32,801.77
Germany	Quotas Gmbh	Management and admin services	453,878.69
Ireland	Afilias Limited	Financial and insurance services	46,677.02
Ireland	Microsoft Irland Operations Limited	Management and admin services	146,146.34
Malta	Agiloft	Management and admin services	92,056.17
Morocco	STE SPT MOHAMED V "IBIS" S.A	Travel, food and lodging	55,040.75
Netherlands	AYANI	Management and admin services	49,200.00
Qatar	General Postal Corporation	Politics and civic affairs services	30,307.69
Russian Federation	Federal State Unitary Entreprise	Management and admin services	31,427.86
Russian Federation	moscow technical university of communications and inf	•	63,138.24
Senegal	M. Ndiaye Omar	Management and admin services	30,353.45
Singapore	Mr. Huang Li Chung	Politics and civic affairs services	100,338.68
Singapore	Ms. Bui Bang Tam	Politics and civic affairs services	110,255.87
Slovakia	Ján Bojnanský	Management and admin services	98,045.44
Switzerland	Abilene Advisors sàrl	Management and admin services	93,504.10
Switzerland	AIRPLUS INTERNATIONAL AG	Travel, food and lodging	3,012,691.55
Switzerland	ALTRAN AG	Management and admin services	434,995.31
Switzerland	Axa Winterthur	Management and admin services	43,175.56
Switzerland	BEDAG RNIC Rusings Natural Communications SA	Management and admin services	71,454.05
Switzerland	BNC Business Network Communications SA	Management and admin services	67,799.03
Switzerland	Bürowelt Schiff AG	Office equipment	34,201.38
Switzerland	Carlson Wagonlit Travel	Travel, food and lodging	82,490.00
Switzerland	CHG-Meridian	Management and admin services	59,845.11
Switzerland	Cigna	Management and admin services	6,635,690.24
Switzerland	CONSEILS ET DEVELOPPEMENTS INFORMATIQUE	•	35,517.92
Switzerland	Darest	Management and admin services	40,838.02
Switzerland	Dell SA	Management and admin services	46,912.54
Switzerland	EB-Qual	Management and admin services	54,684.52
Switzerland	Eidgenössisches Departement für	Financial and insurance services	369,747.84
Switzerland	ELEKTRO BURKHALTER AG	Electrical systems components	55,403.73
Switzerland	ENERGIE WASSER BERN	Fuels and lubricants etc.	87,301.56
Switzerland	Ernst & Young	Financial and insurance services	132,121.68
Switzerland	Fincons Group	Management and admin services	372,665.57
Switzerland	Furer Eléna	Electrical systems components	30,336.72
Switzerland	G. Padula GmbH	Electrical systems components	39,723.00
Switzerland	Gammenthaler Béatrice	Management and admin services	31,547.43
Switzerland	Groupe E SA	Fuels and lubricants etc.	59,435.37
Switzerland	Insentia	Management and admin services	37,682.48
Switzerland	International Labour Office Geneva	Management and admin services	37,456.28
Switzerland	Jakob Ruth	Management and admin services	31,547.43
Switzerland	K2NE GmbH	Management and admin services	32,823.97
Switzerland	Kehrli+Oeler SA	Management and admin services	47,593.23
Switzerland	Keramik Elia AG	Tools and general machinery	59,056.92
Switzerland	La Poste Suisse SA	Engineering and research services	61,231.12
Switzerland	Labeltech AG		
		Electrical systems components Management and admin services	44,270.11
Switzerland Switzerland	LANEXPERT SA	Management and admin services	35,567.66
Switzerland	LOMBART ET ODIER	Financial and insurance services	53,653.96
Switzerland	MTF Quadra SA	Management and admin services	380,282.45
Switzerland	MUESMATT AG	Tools and general machinery	36,167.17
Switzerland	Navixia SA	Management and admin services	42,887.64
Switzerland	Paranor Engineering AG	Management and admin services	194,241.60



JPU continued	Supplier name	Category description	PO value (USD)
witzorland	Pictot at Cia	Management and admin a	44.070.44
witzerland	Pictet et Cie	Management and admin services	41,078.11
witzerland	PricewaterhouseCoopers AG	Financial and insurance services	105,484.80
witzerland	Quantis Sàrl	Management and admin services	67,763.16
witzerland	ReinhardPartner	Management and admin services	48,548.05
witzerland	Riyads Catering	Travel, food and lodging	63,101.85
witzerland	SCHALLER-ISENSCHMID	Management and admin services	31,547.43
witzerland	Schindler AG	Cleaning equipment	60,198.61
		- ' '	
witzerland	SCIGILITY AG	Management and admin services	68,690.68
witzerland	SERIAL S.A.	Management and admin services	94,523.04
witzerland	Sprachraum-Thun	Management and admin services	112,049.06
witzerland	Steve Vergères SA	Office equipment	145,109.88
witzerland	SWISS POST SOLUTIONS AG	Engineering and research services	543,396.68
witzerland	SWISSCOM (SUISSE) SA	Management and admin services	307,432.60
	VEBEGO SERVICE AG	Ţ.	
witzerland		Engineering and research services	194,834.21
witzerland	XEROX AG	IT and communications equipment	236,499.23
unisia	La poste Tunisienne	Management and admin services	69,738.51
Inited Kingdom of Great Britain and Northern	In Coe Alison	Management and admin services	53,406.60
Inited Kingdom of Great Britain and Northern	In OAG Aviation Group Ltd	Management and admin services	41,623.20
Inited States of America	Organisation des Nations Unies	Politics and civic affairs services	145,648.33
	Ţ.		
Inited States of America	Schoeman Mark - The Colography Group Inc	Editorial, design, graphic services	125,625.03
Iruguay	APPU	Politics and civic affairs services	280,244.53
Iruguay	UPAEP	Education and training services	994,419.55
iet Nam	Grand Tourane Hôtel	Travel, food and lodging	38,090.54
VFP			
ıfghanistan	AFGHAN NATIONAL PETROLEUM LTD	Fuels and lubricants etc.	212,564.04
-	AFGHAN NATIONAL PETROLEUM LTD	Public sector related services	7,392.92
fghanistan			
fghanistan	AFGHAN SOCIAL WELFARE DEVELOPMENT O	Education and training services	43,983.00
fghanistan	AFGHAN TELECOM	Engineering and research services	52,872.00
fghanistan	AFGHANAID	Public sector related services	37,961.58
fghanistan	ARROW PETROLEM	Fuels and lubricants etc.	1,420,824.82
ıfghanistan	BAKHTAR FLOUR MILLS	Industrial manufacturing services	89,430.91
-			38,323.27
fghanistan	Big International Transit and Forwd	Transportation, storage, mail services	
fghanistan	BLACK WHITE CONSTRUCTION	Building and maintenance services	318,393.85
fghanistan	BLACK WHITE CONSTRUCTION	Security and safety equipment	93,258.57
fghanistan	BLACK WHITE CONSTRUCTION	Transportation, storage, mail services	66,704.88
fghanistan	CHARLIE TANGO GOLF C T G	Engineering and research services	220,770.00
fghanistan	CHARLIE TANGO GOLF C T G	Management and admin services	1,324,542.97
		Ţ.	
fghanistan	CHARLIE TANGO GOLF C T G	Transportation, storage, mail services	441,540.00
fghanistan	DARYA VILLAGE LOGISTIC SERVICES COM	Management and admin services	767,382.54
fghanistan	DAWI OIL CO LTD	Fuels and lubricants etc.	373,645.00
fghanistan	DWA Pvt Ltd.	IT and communications equipment	158,354.81
fghanistan	DWA Pvt Ltd.	Office equipment	21,062.32
.fghanistan	Eng Abdul Ghafar	Management and admin services	151,200.00
-	•		
fghanistan	FKH MEDIA	Management and admin services	194,512.00
fghanistan	Haji Mohammad Ishaq	Management and admin services	65,750.04
fghanistan	HAJI MOHAMMAD SADEEQ	Management and admin services	117,000.00
fghanistan	HASIB QASIMI LOGISTIC SERVICES COMP	Services industry equipment	31,230.00
fghanistan	IDG SECURITY (AFGHANISTAN) LTD	Public order and security services	3,152,175.42
fghanistan	IDS HAMKAAR	Management and admin services	522,378.44
~	INSURANCE CORPORATION OF AFGANISTAN	Financial and insurance services	70,560.00
fghanistan			
tghanistan	MADERA	Management and admin services	276,007.85
fghanistan	MAIWAND ATAL TRANSPORTATION UNION	Transportation, storage, mail services	52,761.90
fghanistan	Ministry of Education	Public sector related services	72,419.42
fghanistan	Mohammad Hashim	Transportation, storage, mail services	30,417.12
fghanistan	National Fuel Corporation Ltd	Fuels and lubricants etc.	834,888.00
ıfghanistan	National Fuel Corporation Ltd	Public sector related services	540.00
•	·		
fghanistan	Rural Rehabilitation Association fo	Management and admin services	388,813.39
fghanistan	SEDIQULLAH KHAN	Transportation, storage, mail services	144,772.20
fghanistan	STRATEX HOSPITALITY	Management and admin services	2,861,791.00
fghanistan	Toyota Habib Gulzar Motors Limited	Motor vehicles and parts	45,826.00
ıfghanistan	UNDP Representatives in Afghanistan	Management and admin services	214,918.15
-		Ţ.	
fghanistan	UNDP Representatives in Afghanistan	Politics and civic affairs services	43,575.28
fghanistan	UNDP Representatives in Afghanistan	Public order and security services	211,081.40
fghanistan	UNDP Representatives in Afghanistan	Transportation, storage, mail services	7,093.65
fghanistan	Unspecified Vendor	Food and beverage products	25,086,818.00
lgeria	AGROSOLUTION	Land, building and structures	89,814.54
lgeria	ALGERIAN RED CRESCENT	Building and maintenance services	87,530.00
lgeria	ALGERIAN RED CRESCENT	Transportation, storage, mail services	84,938.14
-			
lgeria	Association des Femmes Algeriennes	Building and maintenance services	79,469.00
lgeria	CISP	Management and admin services	235,699.00
lgeria	HAFIDA BENFAKHA	Management and admin services	96,713.12
lgeria	SARL SOCIETE DE GARDIENNAGE ET DE S	Public order and security services	33,598.68
lgeria	Unspecified Vendor	Food and beverage products	7,234,292.61
~	,	Ÿ .	
Intigua and Barbuda	Unspecified Vendor	Food and beverage products	34,110.00
rab countries	Axizo Investment	IT and communications equipment	34,480.06
rab countries	BCI-WIRELESS NETWORK SOLUTIONS	Distribution equipment	20,713.00
	BCI-WIRELESS NETWORK SOLUTIONS	Furniture	41,808.30
	BCI-WIRELESS NETWORK SOLUTIONS	IT and communications equipment	99,553.98
rab countries		and communications equipment	33,333.90
rab countries rab countries		Office equipme t	04 477 00
rab countries rab countries rab countries	BCI-WIRELESS NETWORK SOLUTIONS	Office equipment	21,177.60
rab countries rab countries		Office equipment Management and admin services	21,177.60 162,000.00
rab countries rab countries rab countries	BCI-WIRELESS NETWORK SOLUTIONS		
rab countries rab countries rab countries rab countries rab countries rab countries	BCI-WIRELESS NETWORK SOLUTIONS Mohammad Abdul Fatah Sbeih	Management and admin services Management and admin services	162,000.00 98,058.00
rab countries rab countries rab countries rab countries	BCI-WIRELESS NETWORK SOLUTIONS Mohammad Abdul Fatah Sbeih Palestine Economic Policy Research	Management and admin services	162,000.00



Location of supplier WFP continued	Supplier name	Category description	PO value (USD)
Arab countries	United Nations Development Programm	Politics and civic affairs services	224,503.99
Argentina	Unspecified Vendor	Food and beverage products	1,604,539.50
Armenia	Armenia Hotel Complex CJSC	Education and training services	89,982.39
Asia not elsewhere specified	Abadir Cof Trading Plc	Transportation, storage, mail services	310,975.18
Asia not elsewhere specified	ABAKAR MOUSSA Chaffa ABAMWE TRANSPORTERS LIMITED	Transportation, storage, mail services	47,624.36
Asia not elsewhere specified Asia not elsewhere specified	Abbarci Darfur United Road Transp	Transportation, storage, mail services Transportation, storage, mail services	444,968.00 1,305,797.95
Asia not elsewhere specified	Abbarci Transport Co. LTD	Transportation, storage, mail services	1,267,118.56
Asia not elsewhere specified	ABDOURAHAMANE SEYDOU	Transportation, storage, mail services	38,614.16
Asia not elsewhere specified	ABDULLAH FLOUR MILLS	Industrial manufacturing services	33,361.22
Asia not elsewhere specified	Abdulsamad and Partners Co for Gene	Politics and civic affairs services	712,824.92
Asia not elsewhere specified	Abdulsamad and Partners Co for Gene	Transportation, storage, mail services	360,922.72
Asia not elsewhere specified	ABR AL AQTAR FOR TRANSPORTING , CLE	Politics and civic affairs services	740,426.17
Asia not elsewhere specified	ABR AL AQTAR FOR TRANSPORTING , CLE	Transportation, storage, mail services	195,288.08
Asia not elsewhere specified	ABRANTES TRANSPORTES E OFICINAS, SO	Transportation, storage, mail services	33,660.00
Asia not elsewhere specified Asia not elsewhere specified	ABU ALI AL ORABI FOR TRADING AND ABU ALI AL ORABI FOR TRADING AND	Politics and civic affairs services Transportation, storage, mail services	795,832.12 267,080.11
Asia not elsewhere specified	Abu El Hassan El Arabi Transportati	Transportation, storage, mail services Transportation, storage, mail services	151,084.38
Asia not elsewhere specified	ABU HAWA FOR TRANSPORT	Transportation, storage, mail services	234,239.73
Asia not elsewhere specified	ABU REEM TRANSPORTATION	Transportation, storage, mail services	1,532,866.16
Asia not elsewhere specified	Abyssinian Flight Services plc	Financial and insurance services	25,000.00
Asia not elsewhere specified	Abyssinian Flight Services plc	Transportation, storage, mail services	2,076,973.70
Asia not elsewhere specified	ADEN PORTS DEVELOPMENT COMPANY	Transportation, storage, mail services	530,107.70
Asia not elsewhere specified	ADLIN INVESTMENT CO.LTD	Transportation, storage, mail services	720,640.14
Asia not elsewhere specified	ADULAI BADORA SARL	Transportation, storage, mail services	64,888.40
Asia not elsewhere specified	AFNET DURBAN PTY LTD	Transportation, storage, mail services	696,068.45
Asia not elsewhere specified	AFRICAN HORE TRADING COLUMN	Transportation, storage, mail services	44,000.00
Asia not elsewhere specified	AFRICAN HOPE TRADING CO LTD	Transportation, storage, mail services	225,544.81
Asia not elsewhere specified	AFRO FOR TRANSPORT & INVESTMENT LTD	Transportation, storage, mail services	94,080.00
Asia not elsewhere specified Asia not elsewhere specified	AGEFAL - SPA AGENCE TAWHIDE	Transportation, storage, mail services Transportation, storage, mail services	133,636.78 32,230.83
Asia not elsewhere specified	AGENCIA ADUANERA Y MARITIMA ROGERCA	Transportation, storage, mail services	217,777.17
Asia not elsewhere specified	AGILITY LIMITED	Transportation, storage, mail services	237,698.03
Asia not elsewhere specified	Agricultural Bank of Sudan	Transportation, storage, mail services	36,000.00
Asia not elsewhere specified	Agro Fuel Investments Limited	Transportation, storage, mail services	49,056.00
Asia not elsewhere specified	AHAM INVESTMENTS COMPANY LIMITED	Transportation, storage, mail services	85,380.00
Asia not elsewhere specified	Ahmadaye Souleymane Ibrahim	Transportation, storage, mail services	31,108.84
Asia not elsewhere specified	AHMAT MAHAMAT SALEY	Transportation, storage, mail services	40,288.64
Asia not elsewhere specified	AHMED NASSER AHMED AL SUBBARY	Transportation, storage, mail services	45,000.00
Asia not elsewhere specified	AID AFRICA U LTD	Transportation, storage, mail services	255,829.77
Asia not elsewhere specified	AIR-TEC MAURITIUS LTD.	Transportation, storage, mail services	3,803,486.44
Asia not elsewhere specified	Air Charter Service Plc	Transportation, storage, mail services	1,104,777.00
Asia not elsewhere specified	AIR PARTNER PLC	Transportation, storage, mail services	63,000.00
Asia not elsewhere specified Asia not elsewhere specified	AIR SERV LIMITED AIR SERV LIMITED	Financial and insurance services	9,880.40 1,581,095.71
Asia not elsewhere specified	AIRWORKS (K) LIMITED	Transportation, storage, mail services Financial and insurance services	6,000.00
Asia not elsewhere specified	AIRWORKS (K) LIMITED	Transportation, storage, mail services	377,070.00
Asia not elsewhere specified	Akad Company	Transportation, storage, mail services	58,396.03
Asia not elsewhere specified	AKAI COMPANY LIMITED	Transportation, storage, mail services	185,835.87
Asia not elsewhere specified	AKAN SEL NAKLIYAT PETROL SANAYI VE	Transportation, storage, mail services	172,017.60
Asia not elsewhere specified	AKDENIZ SHIPPING LTD	Industrial cleaning services	44,657.81
Asia not elsewhere specified	AKDENIZ SHIPPING LTD	Transportation, storage, mail services	313,226.63
Asia not elsewhere specified	Al-Gammal for Transportation	Politics and civic affairs services	44,658.96
Asia not elsewhere specified	Al-Gammal for Transportation	Transportation, storage, mail services	184,352.32
Asia not elsewhere specified	Al-Jehan Flour Mill	Industrial manufacturing services	31,830.67
Asia not elsewhere specified	Al-Mahdi Transport & Construction P Al Duraibi General Services	Transportation, storage, mail services Politics and civic affairs services	2,491,175.54 679,757.80
Asia not elsewhere specified Asia not elsewhere specified	Al Duraibi General Services Al Duraibi General Services	Transportation, storage, mail services	154,470.21
Asia not elsewhere specified	AL BAZIM FOR EXPRESS RAILWAY CARGO	Transportation, storage, mail services Transportation, storage, mail services	44,000.00
Asia not elsewhere specified	AL Hadi Co for Transport and Logist	Politics and civic affairs services	3,090,029.36
Asia not elsewhere specified	AL Hadi Co for Transport and Logist	Transportation, storage, mail services	845,327.72
Asia not elsewhere specified	AL KAWAFEL COMPANY	Transportation, storage, mail services	130,227.95
Asia not elsewhere specified	Al Nada Center for General Services	Politics and civic affairs services	75,128.60
Asia not elsewhere specified	Al Nada Center for General Services	Transportation, storage, mail services	2,120,726.38
Asia not elsewhere specified	AL NASAR TRADING	Transportation, storage, mail services	113,350.00
Asia not elsewhere specified	AL NASEEM GENERAL TRANSPORT CO LTD	Transportation, storage, mail services	139,499.17
Asia not elsewhere specified	AL NIBRASFOR TRANSPORT&TRADING	Transportation, storage, mail services	1,607,305.76
Asia not elsewhere specified	AL RASHAD SHIPPING AGENCY	Politics and civic affairs services	95,943.48
Asia not elsewhere specified	AL RASHAD SHIPPING AGENCY	Transportation, storage, mail services	791,636.24
Asia not elsewhere specified	Al Sharjabi for Custom Clearance	Politics and civic affairs services	643,035.38
Asia not elsewhere specified Asia not elsewhere specified	Al Sharjabi for Custom Clearance Al Tanmya	Transportation, storage, mail services Transportation, storage, mail services	264,384.18 330,366.25
Asia not elsewhere specified Asia not elsewhere specified	ALASAFF GENERAL TRADING CONTRACTING	Transportation, storage, mail services Transportation, storage, mail services	469,200.00
Asia not elsewhere specified	ALGERIAN RED CRESCENT	Transportation, storage, mail services Transportation, storage, mail services	279,258.43
Asia not elsewhere specified	ALHAMADA LOGISTICS INTERNATIONAL CO	Transportation, storage, mail services	111,648.00
Asia not elsewhere specified	ALI AHMED ALI SULIEMAN	Transportation, storage, mail services	108,000.00
Asia not elsewhere specified	Ali Hama	Transportation, storage, mail services	32,230.88
Asia not elsewhere specified	Ali Mohammed Mukred Al-Hammadi	Transportation, storage, mail services	87,000.00
Asia not elsewhere specified	ALISON ADE COMPANY LTD	Transportation, storage, mail services	937,286.00
Asia not elsewhere specified	ALLIED TRANSPORT AGENT	Transportation, storage, mail services	865,811.68
Asia not elsewhere specified	Ally Juma Ramadhan	Transportation, storage, mail services	140,143.00
Asia not elsewhere specified	ALMABTHOUTH INTERNATIONAL FOR AND T	Transportation, storage, mail services	69,475.50
Asia not elsewhere specified	ALNOOD ALMISTA OF M CENERAL TRADING	Transportation, storage, mail services	495,553.48
Asia not elsewhere specified	ALNOOR ALMUSTAQEEM GENERAL TRADING	Politics and civic affairs services	35,000.00



Location of supplier WFP continued	Supplier name	Category description	PO value (USD)
Asia not elsewhere specified	ALNOOR ALMUSTAQEEM GENERAL TRADING	Transportation, storage, mail services	1,181,152.44
Asia not elsewhere specified	ALS LIMITED	Transportation, storage, mail services	12,097,485.55
Asia not elsewhere specified	ALTUNSA COMPANY	Transportation, storage, mail services	268,333.00
Asia not elsewhere specified	ALWAHIB GROUP	Industrial manufacturing services	3,117,728.82
Asia not elsewhere specified	ALWAHIB GROUP	Transportation, storage, mail services	602,105.88
Asia not elsewhere specified	AMA GUINEE AMADOU SAMBO	Land, building and structures	49,500.00
Asia not elsewhere specified Asia not elsewhere specified	AMIIN TRANSPORTER LIMITED	Transportation, storage, mail services Transportation, storage, mail services	82,522.84 31,320.00
Asia not elsewhere specified	AMINA AHMEDIN SIRAJ	Transportation, storage, mail services	197,853.16
Asia not elsewhere specified	AMM - Agence Mali Management	Transportation, storage, mail services	106,308.87
Asia not elsewhere specified	AMOO HOLDINGS INTERNATIONAL LTD	Transportation, storage, mail services	277,173.69
Asia not elsewhere specified	Anil Nirman Khadhyanna Sewa	Transportation, storage, mail services	32,382.73
Asia not elsewhere specified	ANIWE COMPANY LTD	Transportation, storage, mail services	350,000.00
Asia not elsewhere specified	Approprise Appropriate Appropr	Transportation, storage, mail services	122,335.81
Asia not elsewhere specified	APRODEV ASSOCIATION INTERNATIONALE	Transportation, storage, mail services	48,322.24
Asia not elsewhere specified Asia not elsewhere specified	AQUAHOLIC INC AQUAHOLIC INC	Industrial cleaning services Transportation, storage, mail services	103,066.15 820,616.75
Asia not elsewhere specified	ARLADI TRADING COMPANY	Transportation, storage, mail services	95,873.82
Asia not elsewhere specified	ARLAS SHIPPING COMPANY INTERNATIONA	Transportation, storage, mail services	997,218.75
Asia not elsewhere specified	ARSLAN PETROL LTH. LHR TIC LTD STI	Transportation, storage, mail services	451,520.00
Asia not elsewhere specified	ASAL GENERAL TRADING COMPANY LTD	Transportation, storage, mail services	520,940.50
Asia not elsewhere specified	ASHRAF BROTHERS TRANSPORT TRADE CO.	Transportation, storage, mail services	93,301.60
Asia not elsewhere specified	ASI SHIPPING LTD	Industrial cleaning services	385,377.31
Asia not elsewhere specified	ASI SHIPPING LTD	Transportation, storage, mail services	818,104.10
Asia not elsewhere specified	ASIAN TREKKING P LTD ASSOCIACAO DE ESTIVADORES DE MATEMA	Mining, oil and gas services	355,515.01
Asia not elsewhere specified Asia not elsewhere specified	ASSOCIAÇÃO DE ESTIVADORES DE MATEMA ASSOCIATION ASTN	Transportation, storage, mail services Transportation, storage, mail services	48,391.99 262,328.92
Asia not elsewhere specified	ASSOCIATION DES MANUTENTIONNAIRE DE	Transportation, storage, mail services	53,575.46
Asia not elsewhere specified	ATHWAL'S TRANSPORT & TIMBER	Transportation, storage, mail services	158,693.28
Asia not elsewhere specified	AUTOCAT LLC	Transportation, storage, mail services	55,383.63
Asia not elsewhere specified	AVIATION COMMUNICATION UK LTD	Financial and insurance services	1,080,500.00
Asia not elsewhere specified	AVIATION COMMUNICATION UK LTD	Transportation, storage, mail services	35,263,454.43
Asia not elsewhere specified	AVIATION HANDLING (GH) LTD	Transportation, storage, mail services	102,150.00
Asia not elsewhere specified	AVIATION SANS FRONTIERS	Transportation, storage, mail services	415,162.52
Asia not elsewhere specified	AWALE TRANSPORTERS LTD	Transportation, storage, mail services	609,577.36
Asia not elsewhere specified Asia not elsewhere specified	AWALE TRANSPORTERS LTD Awel Ansha Agricultural Development	Transportation, storage, mail services Transportation, storage, mail services	35,840.00 150,857.76
Asia not elsewhere specified	AWLAD ABU HASSAN COMP. TRADE AND	Politics and civic affairs services	1,234,654.08
Asia not elsewhere specified	AWLAD ABU HASSAN COMP. TRADE AND	Transportation, storage, mail services	228,976.81
Asia not elsewhere specified	Awlad Abusilka for Trading and Tran	Transportation, storage, mail services	30,917.77
Asia not elsewhere specified	AZAN LOGISTICS TRANSPORT	Transportation, storage, mail services	85,406.25
Asia not elsewhere specified	AZRA COMPANY	Transportation, storage, mail services	171,706.52
Asia not elsewhere specified	B AND S GROUP OF COMPANIES LIMITED	Transportation, storage, mail services	1,239,013.65
Asia not elsewhere specified	BABUH FREIGHTERS	Transportation, storage, mail services	482,899.91
Asia not elsewhere specified	BACHOUROU TOURE	Transportation, storage, mail services	148,486.81
Asia not elsewhere specified Asia not elsewhere specified	BAGUMA AND SONS (U) LTD BAHCHU TRADING CO. LTD	Transportation, storage, mail services Transportation, storage, mail services	1,840,842.00 131,842.85
Asia not elsewhere specified	BAHCHU TRADING COMPANY LTD	Transportation, storage, mail services	264,033.04
Asia not elsewhere specified	BAK LOGISTICS (PRIVATE) LIMITED	Transportation, storage, mail services	198,527.88
Asia not elsewhere specified	BANA ROUKBI	Industrial manufacturing services	8,312,936.17
Asia not elsewhere specified	BANA ROUKBI	Transportation, storage, mail services	967,212.24
Asia not elsewhere specified	BARWIL AGENCIES LTD. FOR SHIPPING	Transportation, storage, mail services	145,494.51
Asia not elsewhere specified	BATCOM Batiment et commerce genera	Transportation, storage, mail services	32,230.90
Asia not elsewhere specified	BAYT ALMAQDIS CRANES	Transportation, storage, mail services	95,692.08
Asia not elsewhere specified	BEACH CONSULTANCY COMPANY PVT LTD T	Transportation, storage, mail services	63,000.00
Asia not elsewhere specified Asia not elsewhere specified	BEKELCHA TRANSPORT SHARE COMPANY BEKELE WOLDE LOCAL INLAND LEVEL 4 F	Transportation, storage, mail services Transportation, storage, mail services	3,623,648.21 68,407.98
Asia not elsewhere specified	BEN KADI TRANSPORT SERVICE	Transportation, storage, mail services Transportation, storage, mail services	69,047.00
Asia not elsewhere specified	BEN RAJEH CORPORATION FOR TRANSPORT	Politics and civic affairs services	472,031.12
Asia not elsewhere specified	BEN RAJEH CORPORATION FOR TRANSPORT	Transportation, storage, mail services	275,763.08
Asia not elsewhere specified	BENEN FOR MULTI ACTIVATES CO. LTD	Transportation, storage, mail services	32,644.64
Asia not elsewhere specified	BERGE MARITIMA S.L.	Transportation, storage, mail services	219,438.05
Asia not elsewhere specified	Bhawani Roadways	Transportation, storage, mail services	35,378.46
Asia not elsewhere specified	BIG BOSS TRANSPORT	Transportation, storage, mail services	130,819.75
Asia not elsewhere specified	BILKHEIR INVESTMENT LTD	Transportation, storage, mail services	160,921.93
Asia not elsewhere specified Asia not elsewhere specified	BILLY RAY ENTERPRISES (PRIVATE) LIM BIREHANU WUHIB KIDANE	Transportation, storage, mail services Transportation, storage, mail services	38,900.00 43,537.61
Asia not elsewhere specified	BIRHAN CROSS BORDER LEVEL 2 A FREIG	Transportation, storage, mail services Transportation, storage, mail services	1,009,135.80
Asia not elsewhere specified	Bissam pour la construction et les	Transportation, storage, mail services	47,859.04
Asia not elsewhere specified	BIVAC NORTH AMERICA	Transportation, storage, mail services	31,605.00
Asia not elsewhere specified	BIZIMUNGU GERARD	Transportation, storage, mail services	79,942.13
Asia not elsewhere specified	BLUE NILE CROSS BORDER LEVEL 2-A	Transportation, storage, mail services	265,775.32
Asia not elsewhere specified	BOKUM ENTERPRISE	Transportation, storage, mail services	179,805.44
Asia not elsewhere specified	BOLLORE AFRICA LOGISTICS	Transportation, storage, mail services	7,245,702.89
Asia not elsewhere specified	BOLLORE AFRICA LOGISTICS ZAMBIA LIM	Transportation, storage, mail services	63,520.38
Asia not elsewhere specified	BOLLORE LOCISTICS LLC	Transportation, storage, mail services	1,658,668.96
Asia not elsewhere specified Asia not elsewhere specified	BOLLORE LOGISTICS LLC BOLLORE TRANSPORT AND LOGISTICS	Transportation, storage, mail services Transportation, storage, mail services	101,514.00 465,174.70
Asia not elsewhere specified	Bomak Traders Ltd.	Transportation, storage, mail services Transportation, storage, mail services	652,600.00
Asia not elsewhere specified	BORALGY CONSTRUCTION COMPANY LIMITE	Transportation, storage, mail services	159,600.00
Asia not elsewhere specified	BOUCH TRANSPORTATION	Transportation, storage, mail services	80,629.61
Asia not elsewhere specified	BROTHERS TRANSPORT SERVICES	Transportation, storage, mail services	43,790.28
Asia not elsewhere specified	BROYLES SHIPPING LIMITED	Financial and insurance services	14,962.50
Asia not elsewhere specified	BROYLES SHIPPING LIMITED	Industrial cleaning services	72,126.86





Location of supplier WFP continued	Supplier name	Category description	PO value (USD)
Asia not elsewhere specified	BROYLES SHIPPING LIMITED	Transportation, storage, mail services	1,592,261.18
Asia not elsewhere specified	BSB TRADING 0001 CC	Transportation, storage, mail services	30,953.47
Asia not elsewhere specified	Budget Movers Company LIMITED	Transportation, storage, mail services	385,538.10
Asia not elsewhere specified	BURETA ENTERPRISES LTD	Transportation, storage, mail services	85,581.50
Asia not elsewhere specified	BURGAL INVESTMENT AND TRANSPORTERS	Transportation, storage, mail services	98,814.23
Asia not elsewhere specified	BUTHARY TRADE, TRANSPORT & CONSTRUC	Transportation, storage, mail services	516,305.84
Asia not elsewhere specified Asia not elsewhere specified	CADEB (COORDINATION DES ASSOCIATION CADEB (COORDINATION DES ASSOCIATION	Industrial manufacturing services Transportation, storage, mail services	10,531.08 24,590.73
Asia not elsewhere specified	Cadise	Transportation, storage, mail services	54,308.53
Asia not elsewhere specified	CAPOEIRA SHIPPING INCORPORATED	Industrial cleaning services	263,745.61
Asia not elsewhere specified	CAPOEIRA SHIPPING INCORPORATED	Transportation, storage, mail services	1,412,969.96
Asia not elsewhere specified	CAVERTON HELICOPTERS LIMITED	Transportation, storage, mail services	170,055.88
Asia not elsewhere specified	CENTRAL AFRICAN ROAD SERVICES PTY L	Transportation, storage, mail services	279,308.75
Asia not elsewhere specified Asia not elsewhere specified	CENTRE DE FORMATION ET D CENTRE DE FORMATION ET D	Industrial manufacturing services Transportation, storage, mail services	3,114.81 99,454.22
Asia not elsewhere specified	CHAPMAN FREEBORN AIRCHARTERING	Financial and insurance services	219,721.72
Asia not elsewhere specified	CHAPMAN FREEBORN AIRCHARTERING	Transportation, storage, mail services	15,179,997.98
Asia not elsewhere specified	CHATELAIN CARGO SERVICES S.A.	Transportation, storage, mail services	93,064.00
Asia not elsewhere specified	CHC Commodities	Transportation, storage, mail services	32,931.08
Asia not elsewhere specified	Chilallo Enterprise PLC	Transportation, storage, mail services	738,562.99
Asia not elsewhere specified	CHRISILDA TRADING CC T/A	Transportation, storage, mail services	109,336.65
Asia not elsewhere specified	CMA CGM DJIBOUTI	Transportation, storage, mail services	36,967.57
Asia not elsewhere specified Asia not elsewhere specified	CNINE INTERNATIONAL PVT LTD COAST TERMINAL EAST AFRICA LIMITED	Transportation, storage, mail services Transportation, storage, mail services	109,398.84 581,016.00
Asia not elsewhere specified	COLTANQUES S A S	Transportation, storage, mail services	36,077.24
Asia not elsewhere specified	COMPANGNIE DE TRANSPORT TCHAD CAMER	Transportation, storage, mail services	46,594.54
Asia not elsewhere specified	COMPLANT INTERNATIONAL TRANSPORTATI	Transportation, storage, mail services	63,510.00
Asia not elsewhere specified	CONEX REAL ESTATE COMPANY LIMITED	Transportation, storage, mail services	789,300.00
Asia not elsewhere specified	COOPERATIVA DE TRANSPORTADORES DEL	Transportation, storage, mail services	53,343.72
Asia not elsewhere specified	CORNELDER DE MOÇAMBIQUE, S.A.R.L.	Transportation, storage, mail services	30,720.80
Asia not elsewhere specified	CP PROPERTIES CREDIBLE SERVICES LTD	Land, building and structures	280,840.50
Asia not elsewhere specified Asia not elsewhere specified	CTG GLOBAL MANAGED SERVICES DMCC	Transportation, storage, mail services Transportation, storage, mail services	150,400.00 247,778.11
Asia not elsewhere specified	CTG GLOBAL MANAGEMENT SERVICES CO L	Transportation, storage, mail services Transportation, storage, mail services	1,650,745.09
Asia not elsewhere specified	CYKA MANPOWER SERVICES LIMITED	Transportation, storage, mail services	476,108.47
Asia not elsewhere specified	DAC AVIATION (EA) LIMITED	Financial and insurance services	25,975.42
Asia not elsewhere specified	DAC AVIATION (EA) LIMITED	Transportation, storage, mail services	1,258,885.26
Asia not elsewhere specified	DAISY GENERAL TRADING CO. LTD	Transportation, storage, mail services	224,889.95
Asia not elsewhere specified	DALMAR TRANSPORTERS LTD	Transportation, storage, mail services	159,852.96
Asia not elsewhere specified Asia not elsewhere specified	DAMCO BENIN DAMCO LOGISTICS (U) LTD	Transportation, storage, mail services Transportation, storage, mail services	1,118,497.85 118,764.00
Asia not elsewhere specified	DAMCO LOGISTICS (d) LTD DAMCO LOGISTICS GHANA LTD	Transportation, storage, mail services Transportation, storage, mail services	73,762.00
Asia not elsewhere specified	DAMCO LOGISTICS LIMITED	Transportation, storage, mail services	211,659.19
Asia not elsewhere specified	DAMCO MAURITANIE SA	Transportation, storage, mail services	473,088.54
Asia not elsewhere specified	DAMCO TANZANIA LIMITED	Transportation, storage, mail services	194,895.07
Asia not elsewhere specified	DAMCO TOGO SA	Transportation, storage, mail services	1,315,372.62
Asia not elsewhere specified	Damco UAE FZE	Transportation, storage, mail services	41,504.73
Asia not elsewhere specified Asia not elsewhere specified	DAMEY TRADING CO.LIMITED DANKIE TRANSPORT PTY LTD	Transportation, storage, mail services Transportation, storage, mail services	49,965.59 92,865.32
Asia not elsewhere specified	Danzas AEI Emirates LLC	Transportation, storage, mail services	38,718.68
Asia not elsewhere specified	DARKA FOR TRADING AND SERVICES COMP	Transportation, storage, mail services	204,000.00
Asia not elsewhere specified	DARUL IMAN LOCAL INLAND LEVEL 3B F	Transportation, storage, mail services	233,299.05
Asia not elsewhere specified	DAW KHIN MYO OO	Transportation, storage, mail services	43,076.92
Asia not elsewhere specified	DAYAH DOMESTIC FREIGHT TRANSPORT OW	Transportation, storage, mail services	278,314.27
Asia not elsewhere specified	DELTA GENERAL TRADING LTD	Transportation, storage, mail services	435,567.02
Asia not elsewhere specified	DELTA LOGISTICS AFRICA CO. LTD. DESERT LOCUST CONTROL ORGANIZATION(Transportation, storage, mail services	461,019.10 284,899.20
Asia not elsewhere specified Asia not elsewhere specified	DESERT STAR TRANSPORTER LIMITED	Transportation, storage, mail services Transportation, storage, mail services	315,800.00
Asia not elsewhere specified	DHL YEMEN LTD	Transportation, storage, mail services	236,896.50
Asia not elsewhere specified	DHOFAR FOR SERVICE LAND TRANSPORT	Politics and civic affairs services	170,123.86
Asia not elsewhere specified	DHOFAR FOR SERVICE LAND TRANSPORT	Transportation, storage, mail services	123,545.70
Asia not elsewhere specified	DIEU EXISTE PARTOUT	Transportation, storage, mail services	33,274.00
Asia not elsewhere specified	DIEU PARTAGE	Transportation, storage, mail services	32,512.50
Asia not elsewhere specified Asia not elsewhere specified	DIRE DAWA TEXTILE FACTORY DJIBERA TRANSPORT ROUTIER DTR	Transportation, storage, mail services Transportation, storage, mail services	66,935.96 234,121.44
Asia not elsewhere specified	DJIBOUTI DRY PORT FZCO	Transportation, storage, mail services Transportation, storage, mail services	98,279.17
Asia not elsewhere specified	DORNIER AVIATION NIGERIA AIEP LTD	Transportation, storage, mail services	3,651,600.00
Asia not elsewhere specified	DOWNLINK COMPANY LIMITED	Transportation, storage, mail services	39,525.69
Asia not elsewhere specified	DROP GENERAL CLEANING SERVICE PLC	Transportation, storage, mail services	148,741.10
Asia not elsewhere specified	EAST AFRICA RENAISSANCE LEVEL 1 A C	Transportation, storage, mail services	1,738,858.47
Asia not elsewhere specified	EAST AFRICAN ROADWAYS LTD	Transportation, storage, mail services	211,008.00
Asia not elsewhere specified	East African Traders & Brokers LLC	Transportation, storage, mail services	1,149,881.25
Asia not elsewhere specified Asia not elsewhere specified	Edget Behibret Share Company EDGEWICK INVESTMENTS PVT LTD	Transportation, storage, mail services Transportation, storage, mail services	34,248.65 45,000.00
Asia not elsewhere specified	EDOMIAS INTERNATIONAL PRIVATE LIMIT	Transportation, storage, mail services	72,125.29
Asia not elsewhere specified	EFFICIENT LOGISTIC SERVICES	Transportation, storage, mail services	57,421.00
Asia not elsewhere specified	ENAT GIBE LEVEL 2A CROSS BORDER FRE	Transportation, storage, mail services	31,649.86
Asia not elsewhere specified	Endurance Private Limited Company	Transportation, storage, mail services	99,110.30
Asia not elsewhere specified	Entreprise de Gardiennage de Survei	Transportation, storage, mail services	32,924.41
Asia not elsewhere specified	ENTREPRISE HASKE TECH	Transportation, storage, mail services	40,288.56
Asia not elsewhere specified Asia not elsewhere specified	ENTREPRISE SAID EPSILON UGANDA LIMITED	Transportation, storage, mail services Transportation, storage, mail services	32,230.88 72,781.27
Asia not elsewhere specified Asia not elsewhere specified	EQUITY LOGISTICS LTD	Transportation, storage, mail services Transportation, storage, mail services	76,189.34
Asia not elsewhere specified	Erisler Gida Sanayi Ve Ticaret AS	Industrial manufacturing services	30,950.00
	•	•	.,



Location of supplier WFP continued	Supplier name	Category description	PO value (USD)
Asia not elsewhere specified	ES MAITIN COMMERCIAL TANSPORT	Transportation, storage, mail services	48,286,71
Asia not elsewhere specified	ESRI STAR LTD	Transportation, storage, mail services	115,072.26
Asia not elsewhere specified	ETABLISSEMENT GUAGNA NGA	Transportation, storage, mail services	81,703.77
Asia not elsewhere specified	Etefaq Balkh Loading and Transport	Transportation, storage, mail services	65,339.28
Asia not elsewhere specified	ETS Ahmedou Ould Melainine	Transportation, storage, mail services	122,057.36
Asia not elsewhere specified	ETS AKIPHAR	Transportation, storage, mail services	30,000.00
Asia not elsewhere specified Asia not elsewhere specified	ETS ALBERT MWENDA M'SIRI ETS BWANA ASIFIWE	Transportation, storage, mail services Transportation, storage, mail services	43,500.00 30,589.80
Asia not elsewhere specified	ETS GUINASSOU	Transportation, storage, mail services	84,339.54
Asia not elsewhere specified	ETS Hamadou Bachirou	Transportation, storage, mail services	930,621.89
Asia not elsewhere specified	ETS LA PAIX	Transportation, storage, mail services	105,814.57
Asia not elsewhere specified	ETS Musanganya Lubongera	Transportation, storage, mail services	30,000.00
Asia not elsewhere specified	ETS NZUDIE JEAN CLAUDE	Transportation, storage, mail services	62,959.61
Asia not elsewhere specified	ETS SYSTEME DE PRODUCTION	Transportation, storage, mail services	36,529.50
Asia not elsewhere specified	EWALA CONSTRUCTORS & SUPPLIERS COMP	Transportation, storage, mail services	31,564.41
Asia not elsewhere specified Asia not elsewhere specified	EXPEDITIONARY SUPPORT AND STABILIZA EXPEDITIONARY SUPPORT AND STABILIZA	Financial and insurance services Transportation, storage, mail services	58,023.54 4,439,390.29
Asia not elsewhere specified	EXPORT TRADING COMPAGNY	Transportation, storage, mail services	78,652.52
Asia not elsewhere specified	Export Trading Company Limited	Transportation, storage, mail services	242,550.00
Asia not elsewhere specified	EXPORT TRADING COMPANY Ltd	Transportation, storage, mail services	40,477.88
Asia not elsewhere specified	FAA CO LTD	Transportation, storage, mail services	155,359.26
Asia not elsewhere specified	Fafan Transport & Construction Co.	Transportation, storage, mail services	2,281,277.82
Asia not elsewhere specified	FALCON ESTATES LTD	Transportation, storage, mail services	518,656.00
Asia not elsewhere specified	Federation Handicap International	Mining, oil and gas services	186,095.00
Asia not elsewhere specified	Fermak Trading FETAN CROSS BORDER LEVEL 1 A FREIGH	Transportation, storage, mail services	200,934.84
Asia not elsewhere specified Asia not elsewhere specified	FIKADU YILMA AZULE FREIGHT TRANSPOR	Transportation, storage, mail services Transportation, storage, mail services	210,745.32 318,534.74
Asia not elsewhere specified	FIRST TECHNICAL SUPPORT LOGISTIC CO	Transportation, storage, mail services	458,644.09
Asia not elsewhere specified	Food Management Unit	Transportation, storage, mail services	110,594.00
Asia not elsewhere specified	Freight and Passenger services ltd	Transportation, storage, mail services	897,693.49
Asia not elsewhere specified	FREIGHT WORLD	Transportation, storage, mail services	53,000.00
Asia not elsewhere specified	G4S SECURITY SERVICES (CAMBODIA) LT	Transportation, storage, mail services	87,951.60
Asia not elsewhere specified	GAC PAKISTAN (PRIVATE) LTD	Transportation, storage, mail services	587,701.24
Asia not elsewhere specified	GAC Shipping (I) Pvt Ltd.	Transportation, storage, mail services	132,040.08
Asia not elsewhere specified	GALLAD SHIPPING, CLEARANCE AND	Transportation, storage, mail services	537,447.36
Asia not elsewhere specified Asia not elsewhere specified	Gamal for Transportation Shipment a Gamal for Transportation Shipment a	Politics and civic affairs services Transportation, storage, mail services	956,494.54 323,233.75
Asia not elsewhere specified	GANDAY GENERAL TRADING AND TRANSPOR	Transportation, storage, mail services Transportation, storage, mail services	620,960.00
Asia not elsewhere specified	GARAGE CITY MOTORS	Transportation, storage, mail services	467,777.67
Asia not elsewhere specified	GARANTIE SECURITE PRIVEE	Transportation, storage, mail services	363,977.44
Asia not elsewhere specified	GARDEN FORK CO. LTD	Industrial cleaning services	313,000.00
Asia not elsewhere specified	GARDEN FORK CO. LTD	Transportation, storage, mail services	2,114,177.93
Asia not elsewhere specified	GARUD SECURITIES P. LTD	Transportation, storage, mail services	59,990.51
Asia not elsewhere specified	GENERAL TRANSPORT SERVICES - GTS	Transportation, storage, mail services	80,392.20
Asia not elsewhere specified Asia not elsewhere specified	GEODIS FREIGHT FORWARDING LLC	Transportation, storage, mail services	35,186.00
Asia not elsewhere specified	GEODIS WILSON USA Inc. GET-AS INTERNATIONAL P.L.C.	Transportation, storage, mail services Transportation, storage, mail services	18,367,874.51 132,818.07
Asia not elsewhere specified	GETMA Cameroun	Transportation, storage, mail services	2,178,261.16
Asia not elsewhere specified	Gezairi Transport Overseas S A L	Transportation, storage, mail services	959,848.48
Asia not elsewhere specified	GHAZI HOTAIT	Transportation, storage, mail services	120,000.00
Asia not elsewhere specified	GIETH TRANSPORT CO LTD	Transportation, storage, mail services	323,386.08
Asia not elsewhere specified	Global Consulting Group s.a	Transportation, storage, mail services	169,132.94
Asia not elsewhere specified	GLOBAL CROSS BORDER FREIGHT TRANSPO	Transportation, storage, mail services	1,013,089.88
Asia not elsewhere specified	GLOBAL HELICOPTER SERVICE GmbH	Financial and insurance services	3,709.68
Asia not elsewhere specified Asia not elsewhere specified	GLOBAL HELICOPTER SERVICE GmbH GLOBAL SURVEYS LLC	Transportation, storage, mail services	1,296,125.51 124,800.00
Asia not elsewhere specified	GLOBAL TRUCKS LTD	Transportation, storage, mail services Transportation, storage, mail services	137,984.00
Asia not elsewhere specified	GLOBE MERIDIAN AEROSPACE LTD	Transportation, storage, mail services	3,997,270.44
Asia not elsewhere specified	GLOBE TROTTERS LIMITED	Transportation, storage, mail services	441,599.87
Asia not elsewhere specified	GODIBA TRANSPORT	Transportation, storage, mail services	82,620.00
Asia not elsewhere specified	GOLDEN WHEAT MILLS PLC	Transportation, storage, mail services	107,500.00
Asia not elsewhere specified	GRAIN BULK HANDLERS LTD	Financial and insurance services	75,039.53
Asia not elsewhere specified	GRAIN BULK HANDLERS LTD	Transportation, storage, mail services	282,061.64
Asia not elsewhere specified	GREAT UPPER NILE COMPANY	Transportation, storage, mail services	396,106.30
Asia not elsewhere specified Asia not elsewhere specified	GROUP 4 SECURICOR GUARDIAN HELICOPTERS INC	Transportation, storage, mail services	37,400.76 15,857.03
Asia not elsewhere specified	GUARDIAN HELICOPTERS INC	Financial and insurance services Transportation, storage, mail services	492,367.07
Asia not elsewhere specified	GULF AGENCY COMPANY - DUBAI	Industrial cleaning services	14,021.40
Asia not elsewhere specified	GULF AGENCY COMPANY - DUBAI	Transportation, storage, mail services	174,725.90
Asia not elsewhere specified	GULF AGENCY DENIZCILIK A.S.	Transportation, storage, mail services	2,080,425.13
Asia not elsewhere specified	GUMATER TRADING CO LTD	Transportation, storage, mail services	37,782.82
Asia not elsewhere specified	HAFSA TRADING CO. LTD	Transportation, storage, mail services	79,800.00
Asia not elsewhere specified	HALWICK INVESTMENTS T/A WHELSON TRA	Transportation, storage, mail services	234,957.21
Asia not elsewhere specified	Hammeid Hussein Al-Kaboos	Transportation, storage, mail services	120,000.00
Asia not elsewhere specified	HAMOS ENTERPRISES LIMITED	Transportation, storage, mail services	303,819.85
Asia not elsewhere specified Asia not elsewhere specified	HANIF MOHAMED LTD Hanlou Vervoer	Transportation, storage, mail services Transportation, storage, mail services	47,193.00 31,800.20
Asia not elsewhere specified Asia not elsewhere specified	Hanuman Roadways	Transportation, storage, mail services Transportation, storage, mail services	176,821.33
Asia not elsewhere specified	HARATIO SHIPPING COMPANY LIMITED	Transportation, storage, mail services Transportation, storage, mail services	233,327.59
Asia not elsewhere specified	HC CHARTERING GMBH	Financial and insurance services	62,000.00
Asia not elsewhere specified	HC CHARTERING GMBH	Transportation, storage, mail services	274,941.02
Asia not elsewhere specified	HEAVYWEIGHT AIR EXPRESS FZCO	Transportation, storage, mail services	473,825.00
Asia not elsewhere specified	HELI AIR SERVICES	Transportation, storage, mail services	1,170,000.00
Asia not elsewhere specified	HEVILIFT LIMITED	Transportation, storage, mail services	554,518.80



Location of supplier WFP continued	Supplier name	Category description	PO value (USD)
Asia not elsewhere specified	Hilal Al Khair Company for Transpo	Transportation, storage, mail services	77,696.92
Asia not elsewhere specified	Hossana Freight Transport	Transportation, storage, mail services	1,800,826.33
Asia not elsewhere specified	HUMAY ULUSLARARASI LOJISTIK GIDA NA	Transportation, storage, mail services	3,788,132.56
Asia not elsewhere specified	Humayun & Company	Transportation, storage, mail services	36,722.41
Asia not elsewhere specified	HUSSEIN S. MJILI	Transportation, storage, mail services	153,851.00
Asia not elsewhere specified Asia not elsewhere specified	IBCO GENERAL TRADING AND CLEARANCE IBCO GENERAL TRADING AND CLEARANCE	Politics and civic affairs services Transportation, storage, mail services	28,396.20 1,246,683.34
Asia not elsewhere specified	IBRAHIM ABDOURAHAMANE	Transportation, storage, mail services	102,365.80
Asia not elsewhere specified	IBRAHIM ABOUBAKER	Transportation, storage, mail services	30,367.23
Asia not elsewhere specified	Idil Transport and Trading Plc	Transportation, storage, mail services	377,100.19
Asia not elsewhere specified	IGNAZIO MESSINA & C. S.P.A.	Transportation, storage, mail services	138,942.73
Asia not elsewhere specified	IMPERIAL MANAGED LOGISTICS	Transportation, storage, mail services	390,824.49
Asia not elsewhere specified	INCHCAPE SHIPPING SERVICES	Transportation, storage, mail services	73,524.03
Asia not elsewhere specified	INDUSTRIAL MARITIME CARRIERS LLC	Transportation, storage, mail services	1,186,325.15
Asia not elsewhere specified	INSBURG AGENCIES (PVT) LIMITED T/A	Transportation, storage, mail services	91,805.10
Asia not elsewhere specified Asia not elsewhere specified	INTEGRATED SHIPPING SERVICES BERBER INTERNATIONAL SHIPPING CO. LTD	Transportation, storage, mail services Transportation, storage, mail services	48,775.40 114,962.28
Asia not elsewhere specified	INTERNATIONAL TRADE SOLUTIONS	Transportation, storage, mail services	169,073.03
Asia not elsewhere specified	IQBAL TRANSPORTERS LIMITED	Transportation, storage, mail services	136,960.00
Asia not elsewhere specified	ISKASHI COMMERCIAL & TRADING CO. IT	Transportation, storage, mail services	37,440.00
Asia not elsewhere specified	J.J. KOTHARI & CO LTD Djibouti	Transportation, storage, mail services	304,366.75
Asia not elsewhere specified	J4U AIR SERVICES	Transportation, storage, mail services	130,700.00
Asia not elsewhere specified	JACKY LINE LOGISTIC LTD	Transportation, storage, mail services	116,116.77
Asia not elsewhere specified	JAKLINE COMPANY LTD	Transportation, storage, mail services	59,124.43
Asia not elsewhere specified	JAM GOODS CARRIAGE CONTRACTOR	Transportation, storage, mail services	143,881.17
Asia not elsewhere specified	Jordan International Air Cargo	Transportation, storage, mail services	200,000.00
Asia not elsewhere specified Asia not elsewhere specified	K.K TRANSPORTERS LIMITED Kahia Transporters Ltd	Transportation, storage, mail services	1,294,046.62 972,283.00
Asia not elsewhere specified	KAIBO	Transportation, storage, mail services Transportation, storage, mail services	160,845.39
Asia not elsewhere specified	KAMAL MAHJOUB FOR TRANSPORT CO. LTD	Transportation, storage, mail services	123,909.70
Asia not elsewhere specified	Kamaz express LTD	Transportation, storage, mail services	37,170.35
Asia not elsewhere specified	KAMO TRANSPORT	Transportation, storage, mail services	429,595.61
Asia not elsewhere specified	KARKAR TRANSPORT CO. LTD.	Transportation, storage, mail services	353,183.81
Asia not elsewhere specified	KAROI COMPANY LIMITED	Industrial cleaning services	19,762.85
Asia not elsewhere specified	KAROI COMPANY LIMITED	Transportation, storage, mail services	29,644.27
Asia not elsewhere specified	KARVUNA LTD	Industrial cleaning services	103,282.55
Asia not elsewhere specified	KARVUNA LTD	Transportation, storage, mail services	509,670.45
Asia not elsewhere specified	KASAS LIMITED	Financial and insurance services	6,402.00
Asia not elsewhere specified	KASAS LIMITED	Transportation, storage, mail services	2,699,449.50
Asia not elsewhere specified	KAVULAMUNGU BARGAIN CENTRE	Transportation, storage, mail services	283,342.50
Asia not elsewhere specified Asia not elsewhere specified	Kebir Husen Wako Grain Trade Enterp KEMPSTON LOGISTICS	Transportation, storage, mail services Transportation, storage, mail services	106,033.95 37,757.20
Asia not elsewhere specified	KENGAS LINK LIMITED	Transportation, storage, mail services Transportation, storage, mail services	287,220.00
Asia not elsewhere specified	KENSOS GENERAL TRADING AND TRANSPOR	Transportation, storage, mail services	81,021.03
Asia not elsewhere specified	KESI INVESTMENTS LTD	Transportation, storage, mail services	72,481.99
Asia not elsewhere specified	KEYD ABDILLAHI HANDULE	Transportation, storage, mail services	693,772.40
Asia not elsewhere specified	KHASRO ALI JABBAR	Transportation, storage, mail services	65,493.00
Asia not elsewhere specified	Khulud Sirri Halaby	Industrial manufacturing services	2,900,757.08
Asia not elsewhere specified	Khulud Sirri Halaby	Transportation, storage, mail services	368,333.32
Asia not elsewhere specified	KILINDINI WAREHOUSES K LTD.	Transportation, storage, mail services	290,862.18
Asia not elsewhere specified Asia not elsewhere specified	KING AND SONS A Division of Sturro KIROSHO Zuberi	Transportation, storage, mail services	727,081.51
Asia not elsewhere specified Asia not elsewhere specified	Kishengena Transport Company	Management and admin services Transportation, storage, mail services	31,387.43 53,965.00
Asia not elsewhere specified	KONMART SHIP AGENTS LTD	Transportation, storage, mail services Transportation, storage, mail services	31,062.91
Asia not elsewhere specified	KUEHNE + NAGEL A/ S	Transportation, storage, mail services	144,770.30
Asia not elsewhere specified	KUEHNE+NAGEL JORDAN LTD	Transportation, storage, mail services	504,747.04
Asia not elsewhere specified	KYEVALUKI SERVICES LIMITED	Transportation, storage, mail services	292,128.00
Asia not elsewhere specified	KYOGA HAULIERS (K) LTD	Transportation, storage, mail services	338,496.00
Asia not elsewhere specified	L H A IMPORT EXPORT & TRANSPORTATIO	Transportation, storage, mail services	108,886.54
Asia not elsewhere specified	LAGUNE TRANSIT ABIDJAN	Transportation, storage, mail services	85,862.25
Asia not elsewhere specified	LAND TRANSPORT INTERNATIONAL	Transportation, storage, mail services	396,505.55
Asia not elsewhere specified	LAND TRANSPORT INTERNATIONAL-LTI	Transportation, storage, mail services	3,954,425.59
Asia not elsewhere specified	LAZA TRANSPORTERS LIMITED Lebanese International Inspection C	Transportation, storage, mail services	61,940.81 92,787.76
Asia not elsewhere specified Asia not elsewhere specified	LEOPACK MARKETING (PVT) LTD	Transportation, storage, mail services Transportation, storage, mail services	92,787.76 32,445.00
Asia not elsewhere specified	LIBERTY COMMERCIAL TRANSPORTERS	Transportation, storage, mail services Transportation, storage, mail services	86,014.41
Asia not elsewhere specified	LIBERTY GLORY CORPORATION	Industrial cleaning services	184,500.00
Asia not elsewhere specified	LIBERTY GLORY CORPORATION	Transportation, storage, mail services	14,983,292.50
Asia not elsewhere specified	LIMALIMO LOCAL INLAND LEVEL 3B FR	Transportation, storage, mail services	38,222.97
Asia not elsewhere specified	LINK LIBERIA INC	Transportation, storage, mail services	56,330.61
Asia not elsewhere specified	LION SECURITY SERVICE PLC	Transportation, storage, mail services	44,811.05
Asia not elsewhere specified	LOGITEC CONGO	Transportation, storage, mail services	101,118.36
Asia not elsewhere specified	Loid Investments Ltd	Transportation, storage, mail services	158,625.48
Asia not elsewhere specified	LUSIDLE PETROLEUM AND LOGISTICS LTD	Transportation, storage, mail services	731,479.00
Asia not elsewhere specified	M. ABBAS AND CO	Transportation, storage, mail services	1,916,425.25
Asia not elsewhere specified	M.A.CARGO TRUCKERS AND FORWARDERS C	Transportation, storage, mail services	68,391.00
Asia not elsewhere specified Asia not elsewhere specified	M.H.M CLEARING & FORWARDING M.M MUSE LIMITED	Transportation, storage, mail services Transportation, storage, mail services	122,904.50 239,989.60
Asia not elsewhere specified	MAEEN FOR OIL & GAS COMPANIES SERVI	Politics and civic affairs services	1,206,680.72
Asia not elsewhere specified	MAEEN FOR OIL & GAS COMPANIES SERVI	Transportation, storage, mail services	173,074.38
Asia not elsewhere specified	MAERSK DJIBOUTI SARL	Transportation, storage, mail services	617,061.63
Asia not elsewhere specified	MAFUIA COMERCIAL LDA	Transportation, storage, mail services	37,749.00
Asia not elsewhere specified	MAHAMAT ABBA MALLOUM	Transportation, storage, mail services	49,554.62
	MAHAMAT BARADINE	Transportation, storage, mail services	34,366.13



Location of supplier WFP continued	Supplier name	Category description	PO value (USD)
Asia not elsewhere specified	MAHAMAT CHERIF MAHAMAT	Transportation, storage, mail services	31.642.34
Asia not elsewhere specified	Maher Kheir Eddin Boulad and Partne	Transportation, storage, mail services	136,047.36
Asia not elsewhere specified	MAHMOUD TOURE	Transportation, storage, mail services	39,736.17
Asia not elsewhere specified	MAHMUT CAN EGERCI KARGO	Industrial cleaning services	2,760.42
Asia not elsewhere specified	MAHMUT CAN EGERCI KARGO	Transportation, storage, mail services	1,116,047.80
Asia not elsewhere specified	MAINEORT CEDAR LTD	Transportation, storage, mail services	92,975.39
Asia not elsewhere specified Asia not elsewhere specified	MAINPORT CEDAR LTD MAKUNDI TRANSPORT & COMPANY	Transportation, storage, mail services Transportation, storage, mail services	571,961.36 119,590.96
Asia not elsewhere specified	MALIYA MUNGU EXTRA	Transportation, storage, mail services	1,138,740.00
Asia not elsewhere specified	MAMADOU KOMOTA	Transportation, storage, mail services	34,497.59
Asia not elsewhere specified	MANICA FREIGHT SERVICES MOÇAMBIQUE	Transportation, storage, mail services	634,817.06
Asia not elsewhere specified	MANICA SOUTH AFRICA (PTY) LTD	Transportation, storage, mail services	50,872.50
Asia not elsewhere specified	MANICA ZIMBABWE	Transportation, storage, mail services	312,414.34
Asia not elsewhere specified Asia not elsewhere specified	MANSONS (U) LTD Maritime Transport International	Transportation, storage, mail services Transportation, storage, mail services	427,953.22 4,696,918.46
Asia not elsewhere specified	MARORDIT INTERNATIONAL CO.	Transportation, storage, mail services Transportation, storage, mail services	40,087.05
Asia not elsewhere specified	MATRANS MALI	Transportation, storage, mail services	490,540.60
Asia not elsewhere specified	MAWATA TRANSPORT	Politics and civic affairs services	30,000.00
Asia not elsewhere specified	MAWATA TRANSPORT	Transportation, storage, mail services	371,311.75
Asia not elsewhere specified	MAXFAIR TRADING CO. LTD	Transportation, storage, mail services	85,596.61
Asia not elsewhere specified	MAXX RENTALS INC	Transportation, storage, mail services	118,575.38
Asia not elsewhere specified	MBOTE AUGUSTIN FRED	Transportation, storage, mail services	45,152.25
Asia not elsewhere specified Asia not elsewhere specified	MEARSK LINE MEDIN CROSS BORDER LEVEL 1 A FREIGH	Transportation, storage, mail services Transportation, storage, mail services	47,090.23 146,485.93
Asia not elsewhere specified	MEDLOG CORP LIMITED	Industrial cleaning services	22,208.88
Asia not elsewhere specified	MEDLOG CORP LIMITED	Transportation, storage, mail services	222,742.50
Asia not elsewhere specified	Mehmooda Maqbool Mills Limited	Industrial manufacturing services	36,167.51
Asia not elsewhere specified	MER TRADING AND SERVICES CO LTD	Transportation, storage, mail services	366,800.96
Asia not elsewhere specified	MESSRS BASIR AHMED	Transportation, storage, mail services	34,400.69
Asia not elsewhere specified	MIDNIMO Labour Association	Transportation, storage, mail services	50,135.87
Asia not elsewhere specified	MIDNIMO LOCAL INLAND FREIGHT TRANSP	Transportation, storage, mail services	278,397.22
Asia not elsewhere specified Asia not elsewhere specified	MINOLTA LIMITED Misoma Bosset P.L.C.	Transportation, storage, mail services Transportation, storage, mail services	155,968.00 265,193.03
Asia not elsewhere specified	MJOMBA AGENCIES LTD	Transportation, storage, mail services	108,257.14
Asia not elsewhere specified	MLB Manfred Lauterjung Befrachtung	Transportation, storage, mail services	103,843.24
Asia not elsewhere specified	MLE LOGISTIC AND CHARTERING CORPORA	Transportation, storage, mail services	991,350.20
Asia not elsewhere specified	MMJ TRANSPORT	Transportation, storage, mail services	288,209.61
Asia not elsewhere specified	MODERN COAST BUILDERS & CONTRACTORS	Transportation, storage, mail services	263,915.70
Asia not elsewhere specified	MOHAMED YUSUF ABSHIR	Transportation, storage, mail services	267,724.80
Asia not elsewhere specified	MOHAMMAD IQBAL	Transportation, storage, mail services	335,047.13
Asia not elsewhere specified Asia not elsewhere specified	Mohammed A Kromah Transport Service MOHAMMED ABDULLAH FAHEM	Transportation, storage, mail services Transportation, storage, mail services	46,180.55 171,396.00
Asia not elsewhere specified	MOUSSA NOMAO	Transportation, storage, mail services	40,233.49
Asia not elsewhere specified	MOVILEY HAMISHA LTD	Transportation, storage, mail services	115,983.60
Asia not elsewhere specified	MS LOUISA BOLTEN SCHIFFAHRTSGESELLS	Industrial cleaning services	7,989.10
Asia not elsewhere specified	MS LOUISA BOLTEN SCHIFFAHRTSGESELLS	Transportation, storage, mail services	701,612.80
Asia not elsewhere specified	MSC DJIBOUTI SARL	Transportation, storage, mail services	293,113.06
Asia not elsewhere specified	MSC MEDITERRANEAN SHIPPING COMPANY	Transportation, storage, mail services	121,881.00
Asia not elsewhere specified Asia not elsewhere specified	MTENDE ENTERPRISES MUBAREK LOCAL IN LAND L3 B FREIGHT	Transportation, storage, mail services Transportation, storage, mail services	80,175.60 113,716.36
Asia not elsewhere specified	MUKAKIMENYI EMMERANCE	Transportation, storage, mail services	130,273.01
Asia not elsewhere specified	MULTIPLE SOLUTIONS LIMITED	Transportation, storage, mail services	383,670.00
Asia not elsewhere specified	MURAD & CO.	Transportation, storage, mail services	77,527.63
Asia not elsewhere specified	MUSTAFA SERVET	Transportation, storage, mail services	61,710.00
Asia not elsewhere specified	MYSERU GENERAL TRADING P.L.C	Transportation, storage, mail services	245,108.26
Asia not elsewhere specified	NAPAKU ENTERPRISES LTD	Transportation, storage, mail services	534,258.03
Asia not elsewhere specified	NAPEIMAIT COMPANY LIMITED	Transportation, storage, mail services	31,799.17
Asia not elsewhere specified Asia not elsewhere specified	NASAI TRANSPORT NASRULLAH KHAN & CO	Transportation, storage, mail services Transportation, storage, mail services	120,151.00 901,257.28
Asia not elsewhere specified	NATIONAL AIRWAYS CORPORATION (PTY)	Financial and insurance services	32,333.11
Asia not elsewhere specified	NATIONAL AIRWAYS CORPORATION (PTY)	Transportation, storage, mail services	7,639,559.24
Asia not elsewhere specified	NATIONAL GRAIN SILOS LTD	Transportation, storage, mail services	950,681.42
Asia not elsewhere specified	National Port Authority	Land, building and structures	79,471.76
Asia not elsewhere specified	NATIONAL TRANSPORT COMPANY LTD	Transportation, storage, mail services	119,874.00
Asia not elsewhere specified	Nationwide Transport	Transportation, storage, mail services	213,180.60
Asia not elsewhere specified	NAZHA LOCISTICS	Industrial manufacturing services	5,275,622.88
Asia not elsewhere specified Asia not elsewhere specified	NAZHA LOGISTICS Negadras General Trading Company pl	Transportation, storage, mail services Transportation, storage, mail services	1,068,739.26 47,619.26
Asia not elsewhere specified	NEW SIGNATURE CO. LTD	Transportation, storage, mail services	308,013.31
Asia not elsewhere specified	NILE BARGES FOR RIVER TRANSPORT CO	Transportation, storage, mail services	1,014,000.00
Asia not elsewhere specified	NIPPON EXPRESS CO. LTD.	Transportation, storage, mail services	969,446.92
Asia not elsewhere specified	NIYIBIZI Gaston	Transportation, storage, mail services	241,148.25
Asia not elsewhere specified	NORTHERN KING TRANSPORTER LTD	Transportation, storage, mail services	193,540.46
Asia not elsewhere specified	NTAKARUTIMANA NESTOR	Management and admin services	31,281.39
Asia not elsewhere specified Asia not elsewhere specified	NUBRI MANASLU TREKS AND EXPEDITION Nur Sultan Mohammed	Mining, oil and gas services Transportation, storage, mail services	178,717.07 35,510.37
Asia not elsewhere specified Asia not elsewhere specified	Nuredin Aliye Freight Transport	Transportation, storage, mail services Transportation, storage, mail services	1,715,007.73
Asia not elsewhere specified	Nuurshil Construction, clearance an	Transportation, storage, mail services Transportation, storage, mail services	632,183.98
Asia not elsewhere specified	O- MART DISTRIBUTION	Transportation, storage, mail services	36,158.20
Asia not elsewhere specified	O.S.F.GENERAL SUPPLY LIMITED	Transportation, storage, mail services	31,280.00
Asia not elsewhere specified	Office Congolais de Controle	Transportation, storage, mail services	30,096.24
Asia not elsewhere specified	Offshore Support Vessels 20 B V	Transportation, storage, mail services	1,780,628.38
Asia not elsewhere specified	OLIVIER ESSELEN	Transportation, storage, mail services	100,665.00
Asia not elsewhere specified	Olympic Aran General Trading LLC	Transportation, storage, mail services	192,100.00



Location of supplier WFP continued	Supplier name	Category description	PO value (USD)
Asia not elsewhere specified	Omaar International CO.	Transportation, storage, mail services	237,149.86
Asia not elsewhere specified	OMER ALI DUALEH and CO	Transportation, storage, mail services	372,090.00
Asia not elsewhere specified	ONCOURSE LOGISTICS T/A LOGISTICS MA	Transportation, storage, mail services	735,128.10
Asia not elsewhere specified	Orient bridge Company	Transportation, storage, mail services	365,711.92
Asia not elsewhere specified	OUMAR DIALLO	Transportation, storage, mail services	41,720.47
Asia not elsewhere specified Asia not elsewhere specified	OVERSEAS COMMERCE LTD. P.N. MASHRU LTD	Transportation, storage, mail services Transportation, storage, mail services	61,626.90 73,155.00
Asia not elsewhere specified	PACIFIC INTERNATIONAL LINES AGENCIE	Transportation, storage, mail services Transportation, storage, mail services	49,200.00
Asia not elsewhere specified	PACIFIC TRADERS and MANUFACTURING C	Land, building and structures	105,418.48
Asia not elsewhere specified	PAGE CLOSE PROPS 2 CC T A LOADMASTE	Transportation, storage, mail services	157,264.96
Asia not elsewhere specified	PANCROP COMMERCIAL CO LTD	Transportation, storage, mail services	102,760.00
Asia not elsewhere specified	PANDEYA DHUWANI SEWA	Transportation, storage, mail services	120,353.67
Asia not elsewhere specified	PAOLO SCERNI S.P.A.	Transportation, storage, mail services	2,341,635.17
Asia not elsewhere specified	PARC INDUSTRIEL SHODECOSA	Transportation, storage, mail services	90,000.00
Asia not elsewhere specified	PELCRAVIA ENTERPRISES T/A STAR INTE	Transportation, storage, mail services	51,342.00
Asia not elsewhere specified Asia not elsewhere specified	PELICAN HAULAGE CONTRACTORS LIMITED PERUGINA INVESTMENT CO LTD	Transportation, storage, mail services Transportation, storage, mail services	163,145.00 31,280.00
Asia not elsewhere specified	PG3 LOGISTICS & GRAPHICS	Transportation, storage, mail services	3,398,730.00
Asia not elsewhere specified	PIONEER INT'L FORWARDING	Transportation, storage, mail services	132,289.29
Asia not elsewhere specified	PLANES FOR AFRICA LTD	Transportation, storage, mail services	711,881.29
Asia not elsewhere specified	POLUCON SERVICES KENYA LTD	Transportation, storage, mail services	215,750.79
Asia not elsewhere specified	Pool Carriers Schiffahrtsgesellscha	Transportation, storage, mail services	1,306,386.44
Asia not elsewhere specified	PORTSERV International Ltd	Transportation, storage, mail services	2,463,509.34
Asia not elsewhere specified	Pride Milling Co (Pty) Ltd	Industrial manufacturing services	101,638.87
Asia not elsewhere specified	PRIMETIME LOGISTICS QURESHI FLOUR MILL	Transportation, storage, mail services	56,680.12
Asia not elsewhere specified Asia not elsewhere specified	R. GAFFAR TRANSPORT LIMITED	Industrial manufacturing services Transportation, storage, mail services	130,126.69 79,483.33
Asia not elsewhere specified	R.T.C. COMPANY LTD.	Transportation, storage, mail services	47,632.23
Asia not elsewhere specified	RAIBA TRANS LTD.	Transportation, storage, mail services	973,756.12
Asia not elsewhere specified	Raise Middle East LTD	Transportation, storage, mail services	65,597.20
Asia not elsewhere specified	Ramitha Maritime Services	Transportation, storage, mail services	757,216.59
Asia not elsewhere specified	RANDRIAMASY EMMANUEL	Transportation, storage, mail services	135,567.71
Asia not elsewhere specified	RAPID TRANSPORT COMPANY LTD	Transportation, storage, mail services	79,942.13
Asia not elsewhere specified	RASHID AMIR TRANSPORTERS LTD	Transportation, storage, mail services	151,552.00
Asia not elsewhere specified	RAY MONT LOGISTICS CANADA INC	Transportation, storage, mail services	103,163.59
Asia not elsewhere specified Asia not elsewhere specified	RAZAFINDRATAFIKA BENJAMIN FENOHERY Region 5 Transport and Constructio	Transportation, storage, mail services Transportation, storage, mail services	39,384.03 563,737.45
Asia not elsewhere specified	RELIANCE BULK CARRIERS LLC	Industrial cleaning services	171,025.00
Asia not elsewhere specified	RELIANCE BULK CARRIERS LLC	Transportation, storage, mail services	1,519,808.50
Asia not elsewhere specified	RH2P	Transportation, storage, mail services	35,320.36
Asia not elsewhere specified	Rhenus Intermodal Systems LLC	Transportation, storage, mail services	943,907.50
Asia not elsewhere specified	RHENUS LOGISTIC BV	Transportation, storage, mail services	30,101.59
Asia not elsewhere specified	RHENUS LOGISTICS NV	Transportation, storage, mail services	1,032,061.19
Asia not elsewhere specified	RIZIGALA JUST COMPANY LIMITED	Transportation, storage, mail services	41,280.00
Asia not elsewhere specified	Road Transport Operators Associatio	Transportation, storage, mail services	113,819.89
Asia not elsewhere specified Asia not elsewhere specified	ROGERS INTERNATIONAL DISTRIBUTION ROLE MODEL LOGISTICS LTD	Transportation, storage, mail services Transportation, storage, mail services	30,647.32 770,074.20
Asia not elsewhere specified	ROLEX 3000	Transportation, storage, mail services	41,904.69
Asia not elsewhere specified	Ropani International	Transportation, storage, mail services	1,081,110.07
Asia not elsewhere specified	ROY HAULIERS LTD	Transportation, storage, mail services	79,936.00
Asia not elsewhere specified	RUBYA INVESTORS LTD.	Transportation, storage, mail services	40,440.26
Asia not elsewhere specified	RUSSEL TRANSPORT CO.LTD	Transportation, storage, mail services	93,301.60
Asia not elsewhere specified	S.S. DHILLON TRANSPORTERS	Transportation, storage, mail services	88,725.00
Asia not elsewhere specified	SAAHIB ENTERPRISES LTD	Transportation, storage, mail services	31,360.00
Asia not elsewhere specified	SABA GIFCO UGANDA LIMITED	Transportation, storage, mail services	43,072.00
Asia not elsewhere specified Asia not elsewhere specified	SAFETRA PRIVATE LIMITED COMPANY SAGA - TOGO	Transportation, storage, mail services Transportation, storage, mail services	41,679.80 41,658.78
Asia not elsewhere specified	SAGAL GENERAL TRADING COMPANY	Transportation, storage, mail services	181,103.17
Asia not elsewhere specified	SAHEL AVIATION SERVICES	Building and maintenance services	1,000.00
Asia not elsewhere specified	SAHEL AVIATION SERVICES	Transportation, storage, mail services	6,323,029.74
Asia not elsewhere specified	SAHID TRANSPORT	Transportation, storage, mail services	350,142.72
Asia not elsewhere specified	SALE AGENCY LIMITED	Transportation, storage, mail services	42,560.00
Asia not elsewhere specified	Samad Trading Company Limited	Transportation, storage, mail services	702,473.93
Asia not elsewhere specified	SAMMY'S TRANSPORT	Transportation, storage, mail services	31,195.20
Asia not elsewhere specified	SAR FOR RAILWAYS SERVICES CO. LTD	Transportation, storage, mail services	44,000.00
Asia not elsewhere specified	SARA COMPANY	Transportation, storage, mail services	58,396.03
Asia not elsewhere specified Asia not elsewhere specified	Saudi Jordanian Industrial Developm SCALE FOODSTUFF TR. CO. LTD	Transportation, storage, mail services Transportation, storage, mail services	255,816.00 187,214.19
Asia not elsewhere specified	SCAN GLOBAL LOGISTICS	Transportation, storage, mail services	1,950,015.38
Asia not elsewhere specified	SCHUYLER LINE NAVIGATION	Transportation, storage, mail services	1,178,008.76
Asia not elsewhere specified	SCI TIMA	Transportation, storage, mail services	36,740.81
Asia not elsewhere specified	SCORPIO TELECOMMUNICATIONS LTD	Transportation, storage, mail services	118,776.50
Asia not elsewhere specified	SDC BERBERA FZCO	Transportation, storage, mail services	150,000.00
Asia not elsewhere specified	SEA TECH LIMITED	Transportation, storage, mail services	67,311.11
Asia not elsewhere specified	SEAAT PLC	Transportation, storage, mail services	226,819.23
Asia not elsewhere specified	Seatrans Shipping & Stevedoring	Transportation, storage, mail services	120,000.00
Asia not elsewhere specified	SECRETARIAT SOCIAL D ORGANISATION D	Transportation, storage, mail services	346,022.56 354,029.76
Asia not elsewhere specified Asia not elsewhere specified	SECURICOR ETHIOPIA P.L.C. Securite Centrafricaine de Gardienn	Transportation, storage, mail services Transportation, storage, mail services	354,029.76 187,075.82
Asia not elsewhere specified	SEE ME TRANSPORT	Transportation, storage, mail services Transportation, storage, mail services	284,088.03
Asia not elsewhere specified	Sekou Diarra	Transportation, storage, mail services	228,804.65
Asia not elsewhere specified	Semien Cross Border Level 1A Freigh	Transportation, storage, mail services	386,498.78
Asia not elsewhere specified	SERETH LOGISTICS PTY LTD	Transportation, storage, mail services	180,597.32
Asia not elsewhere specified	SERVE AIR SARL	Transportation, storage, mail services	513,343.80



Location of supplier WFP continued	Supplier name	Category description	PO value (USD)
Asia not elsewhere specified	SEVEN FOUR EIGHT AIR SERVICES (K) L	Building and maintenance services	300.00
Asia not elsewhere specified	SEVEN FOUR EIGHT AIR SERVICES (K) L	Transportation, storage, mail services	8,680,217.20
Asia not elsewhere specified	Seydou A Touré	Transportation, storage, mail services	39,503.97
Asia not elsewhere specified	SEYDOU MALAM LAOUALI	Transportation, storage, mail services	42,570.31
Asia not elsewhere specified Asia not elsewhere specified	SGCET SOCIETE GENERALE DE CONSTRUC SGS (KENYA) LIMITED	Transportation, storage, mail services Transportation, storage, mail services	91,729.17 109,859.69
Asia not elsewhere specified	SHAD COMPANY	Transportation, storage, mail services	377,871.58
Asia not elsewhere specified	SHEWAYE W MARIAM LOCAL INLAND DRY F	Transportation, storage, mail services	87,443.48
Asia not elsewhere specified	SHIMZAL PRIVATE LIMITED COMPANY	Transportation, storage, mail services	218,229.15
Asia not elsewhere specified	SHUMENDI T MARIAM STORAGE RENT	Transportation, storage, mail services	42,177.06
Asia not elsewhere specified	SIGINON GROUP LIMITED	Transportation, storage, mail services	2,229,432.80
Asia not elsewhere specified Asia not elsewhere specified	SII (SOLUTION FOR INTERNATIONAL INV SIKU TRANSPORT LTD	Transportation, storage, mail services Transportation, storage, mail services	344,568.24 125,396.67
Asia not elsewhere specified	SILOS CANARIOS S.A.U	Transportation, storage, mail services	101,254.56
Asia not elsewhere specified	SIMON FOR MULTIACTIVITIES CO. LTD	Transportation, storage, mail services	304,231.25
Asia not elsewhere specified	SINDH GREEN LOGISTICS	Transportation, storage, mail services	69,436.63
Asia not elsewhere specified	SKY BOSASO SHIPPING AGENCY	Transportation, storage, mail services	35,861.23
Asia not elsewhere specified	Snase.sarl	Transportation, storage, mail services	463,995.60
Asia not elsewhere specified	SOCIETE CONTRAT SOCIETE D'AUTOPROMOTION FAMILIALE	Transportation, storage, mail services	504,172.74
Asia not elsewhere specified Asia not elsewhere specified	SOCIETE DE COMMERCE DE REPRESENTATI	Transportation, storage, mail services Transportation, storage, mail services	85,120.71 407,263.55
Asia not elsewhere specified	Societe Djiboutienne de Gestion du	Transportation, storage, mail services	2,951,058.26
Asia not elsewhere specified	SOCIETE GENERALE DE TRANSPORT	Transportation, storage, mail services	54,792.11
Asia not elsewhere specified	SOCIETE MAIGA ABDOU ET FRERES	Transportation, storage, mail services	32,402.43
Asia not elsewhere specified	SOCIETE TANDOYE	Transportation, storage, mail services	142,872.45
Asia not elsewhere specified	SOCOTEC INTERNATIONAL SERVICES -Zim	Transportation, storage, mail services	74,800.00
Asia not elsewhere specified Asia not elsewhere specified	SODEICO SOGEDIPA S.A.	Transportation, storage, mail services Transportation, storage, mail services	188,794.00 150,000.00
Asia not elsewhere specified	SOKACOGET SARL	Transportation, storage, mail services Transportation, storage, mail services	118,292.49
Asia not elsewhere specified	SOLENTA AVIATION (PTY) LTD	Financial and insurance services	245,422.68
Asia not elsewhere specified	SOLENTA AVIATION (PTY) LTD	Transportation, storage, mail services	2,245,368.00
Asia not elsewhere specified	SOLUTION QUICK SERVICE CO. LTD	Transportation, storage, mail services	531,567.88
Asia not elsewhere specified	Somali Region Guards Limited Associ	Transportation, storage, mail services	98,564.40
Asia not elsewhere specified	SOUTH SIOUX FARMS LTD	Transportation, storage, mail services	241,651.75
Asia not elsewhere specified Asia not elsewhere specified	SPECIALIZED SYRIAN TRANSPORTATION C SPEDAG INTERFREIGHT KENYA LIMITED	Transportation, storage, mail services Transportation, storage, mail services	685,813.31 1,240,756.37
Asia not elsewhere specified	SPEDAG INTERFREIGHT UGANDA LTD	Transportation, storage, mail services	76,188.00
Asia not elsewhere specified	SPEEDNOTS HAULIERS LIMITED	Transportation, storage, mail services	44,800.00
Asia not elsewhere specified	STALWART SHIPPING INC.	Industrial cleaning services	103,037.04
Asia not elsewhere specified	STALWART SHIPPING INC.	Transportation, storage, mail services	1,584,861.55
Asia not elsewhere specified	STAR LOCAL INLAND LEVEL 3 B FREIGHT	Transportation, storage, mail services	116,091.82
Asia not elsewhere specified	STATE COMPANY FOR FODDSTUFF TRADING STE JOB HOUSE NIGER	Transportation, storage, mail services	31,144.28
Asia not elsewhere specified Asia not elsewhere specified	STE TRANSPORT KAMIS	Transportation, storage, mail services Transportation, storage, mail services	40,077.50 50,292.32
Asia not elsewhere specified	Ste Transport Routier Garaye	Transportation, storage, mail services	52,184.77
Asia not elsewhere specified	STEPHEN & SONS LOGISTICS LTD.	Transportation, storage, mail services	186,560.00
Asia not elsewhere specified	STOL AIR SOLUTIONS LIMITED	Transportation, storage, mail services	4,022,975.00
Asia not elsewhere specified	SUDANESE FOOTWEAR MANUFACTURING	Transportation, storage, mail services	35,454.00
Asia not elsewhere specified	SUPERLINKS A DIVISON OF SUPER GROUP	Transportation, storage, mail services	374,393.88 198,341.11
Asia not elsewhere specified Asia not elsewhere specified	Supreme Carriage International Syed Abdul Wali & Co	Transportation, storage, mail services Transportation, storage, mail services	40,330.55
Asia not elsewhere specified	Syrian International Superintendenc	Transportation, storage, mail services	43,607.50
Asia not elsewhere specified	TAHER SAID SEIF	Transportation, storage, mail services	36,158.19
Asia not elsewhere specified	Taib Abdullah	Transportation, storage, mail services	213,840.00
Asia not elsewhere specified	TAJ FREIGHT AND LOGISTICS	Transportation, storage, mail services	145,324.39
Asia not elsewhere specified	TAJUJ FOR DEVELOPMENT & INVESTMENT	Transportation, storage, mail services	945,522.31
Asia not elsewhere specified Asia not elsewhere specified	TALHA TRANSPORT AND LOGISTICS LIMIT TANAD TRANSPORTERS LTD	Transportation, storage, mail services Transportation, storage, mail services	159,600.00 219,673.00
Asia not elsewhere specified	Tanzania International Container	Transportation, storage, mail services Transportation, storage, mail services	63,292.52
Asia not elsewhere specified	TANZANIA RAILWAYS LIMITED	Transportation, storage, mail services	39,485.50
Asia not elsewhere specified	TARAN TRANSPORT CO LTD	Transportation, storage, mail services	1,034,775.72
Asia not elsewhere specified	TASAM LOGISTICS LTD	Transportation, storage, mail services	285,000.00
Asia not elsewhere specified	TASLIM TRANSPORT LTD	Transportation, storage, mail services	462,564.20
Asia not elsewhere specified	TAWAKAL TRADING COMPANY LIMITED	Transportation, storage, mail services	59,520.00
Asia not elsewhere specified Asia not elsewhere specified	TEMA GENERAL TRADERS Tenagnework Transport	Transportation, storage, mail services Transportation, storage, mail services	848,167.23 1,298,739.46
Asia not elsewhere specified	TERMIPEST LTD	Transportation, storage, mail services	296,777.22
Asia not elsewhere specified	THURDIT TRADING AND INVESTMENT CO L	Transportation, storage, mail services	281,010.66
Asia not elsewhere specified	TIBA FREIGHT FORWARDERS LTD	Transportation, storage, mail services	91,837.58
Asia not elsewhere specified	TILTON INVESTMENTS (U) LTD	Transportation, storage, mail services	131,816.26
Asia not elsewhere specified	TIMELY LOGISTICS COMPANY LTD	Transportation, storage, mail services	223,890.00
Asia not elsewhere specified	TIRUNESH MUARTANI AFURTA	Transportation, storage, mail services	85,578.62
Asia not elsewhere specified Asia not elsewhere specified	TKY CONSTRUCTION AND TRANSPORT CO L TLHA KY INTERNATIONAL FOR TRADE & I	Transportation, storage, mail services Transportation, storage, mail services	393,590.50 890,740.95
Asia not elsewhere specified	TONJA FOR TRADING AND INVESTMENT LT	Transportation, storage, mail services Transportation, storage, mail services	256,355.65
Asia not elsewhere specified	TOP SERVICES ENTERPRISE LTD	Transportation, storage, mail services	398,279.46
Asia not elsewhere specified	TOTAL MALAWI LIMITED	Transportation, storage, mail services	48,348.25
Asia not elsewhere specified	TOURISTIQUE COLIS ET COURRIER EXPRE	Transportation, storage, mail services	791,164.11
Asia not elsewhere specified	TOWFIK PORTERS LOADING & UNLOADING	Transportation, storage, mail services	36,633.94
Asia not elsewhere specified	TRADEWINDS SHIPPING, INC.	Industrial cleaning services	215,277.78
Asia not elsewhere specified Asia not elsewhere specified	TRADEWINDS SHIPPING, INC. TRANS AFRICA CONTAINER TRANSPORT LT	Transportation, storage, mail services Transportation, storage, mail services	1,573,595.00 85,816.69
Asia not elsewhere specified	TRANS ETHIOPIA PRIVATE LIMITED COMP	Transportation, storage, mail services	2,316,526.79
Asia not elsewhere specified	TRANS HORN TRANSPORT COMPANY	Transportation, storage, mail services	139,579.00



Location of supplier WFP continued	Supplier name	Category description	PO value (USD)
Asia not elsewhere specified	TRANS TECH LOGISTICS PTY LTD	Transportation, storage, mail services	1,882,895.89
Asia not elsewhere specified	TRANSIMEX	Transportation, storage, mail services	904,632.67
Asia not elsewhere specified	TRANSIT MARITIME CONGOLAIS (TMC)	Transportation, storage, mail services	380,087.16
Asia not elsewhere specified	TRANSPORTES CARLOS MESQUITA-LDA	Transportation, storage, mail services	519,588.89
Asia not elsewhere specified	TRANSPORTES CARLOS OLIVEIRA-TCO	Transportation, storage, mail services	30,600.00
Asia not elsewhere specified	TRANSPORTES GARCIA, S DE R.L DE C.V	Transportation, storage, mail services	34,552.79
Asia not elsewhere specified	Trojan Enterprises (South Sudan) Lt	Transportation, storage, mail services	325,421.22
Asia not elsewhere specified	TROPICANA AIRLINES LIMITED	Transportation, storage, mail services	138,341.51
Asia not elsewhere specified	TWINWAY LOGISTICS COMPANY LTD	Transportation, storage, mail services	49,470.00
Asia not elsewhere specified	U SOE KHANT	Transportation, storage, mail services	30,901.29
Asia not elsewhere specified	U Thein Aung U.S. OCEAN LLC	Transportation, storage, mail services	34,975.61 1,993,805.31
Asia not elsewhere specified Asia not elsewhere specified	UBA investment co. Ltd.	Transportation, storage, mail services Transportation, storage, mail services	48,900.00
Asia not elsewhere specified	UGANDA PROPERTY HOLDINGS LTD	Transportation, storage, mail services	284,651.29
Asia not elsewhere specified	Uguro's Sons for transportation	Transportation, storage, mail services	205,602.27
Asia not elsewhere specified	UKRAINIAN HELICOPTERS	Transportation, storage, mail services	9,541,385.60
Asia not elsewhere specified	UM DAFASO TRANSPORTATION	Transportation, storage, mail services	30,030.00
Asia not elsewhere specified	UM DRABA TRADING & TRANSPORTAION	Transportation, storage, mail services	1,502,724.98
Asia not elsewhere specified	UMER HASSEN DRY FREIGHT PRIVATE TRA	Transportation, storage, mail services	1,463,967.91
Asia not elsewhere specified	UNICARGO LDA	Transportation, storage, mail services	137,461.28
Asia not elsewhere specified	United International Moving Service	Transportation, storage, mail services	93,053.15
Asia not elsewhere specified	UNITED MINING SUPPLY	Transportation, storage, mail services	209,656.00
Asia not elsewhere specified	UNITRADE S.A.R.L.	Transportation, storage, mail services	135,690.10
Asia not elsewhere specified	URANUS TRANSPORTATION	Transportation, storage, mail services	163,598.69
Asia not elsewhere specified Asia not elsewhere specified	USRA TRADING PLC UTair Aviation PJSC	Transportation, storage, mail services Transportation, storage, mail services	94,969.18 808,508.45
Asia not elsewhere specified	VALAN INTERNATIONAL CARGO CHARTER	Financial and insurance services	33,495.00
Asia not elsewhere specified	VALAN INTERNATIONAL CARGO CHARTER	Transportation, storage, mail services	5,068,866.90
Asia not elsewhere specified	VOYAGEUR AIRWAYS LIMITED	Transportation, storage, mail services	2,278,299.00
Asia not elsewhere specified	W S TRANSPORT	Transportation, storage, mail services	270,321.07
Asia not elsewhere specified	W. CHATAMA GENERAL SUPPLIES	Transportation, storage, mail services	100,519.29
Asia not elsewhere specified	WANDA FOR TRADING AND CONSTRUCTION	Transportation, storage, mail services	450,018.70
Asia not elsewhere specified	WEST AFRICA TRANSPORT SERVICES	Transportation, storage, mail services	132,602.38
Asia not elsewhere specified	WEST EUROPEAN CONTAINER LINES	Transportation, storage, mail services	30,000.00
Asia not elsewhere specified	Wilsons Transport	Transportation, storage, mail services	125,865.35
Asia not elsewhere specified	WOL ENGINEERING WORKERS CO. LIMITED	Transportation, storage, mail services	102,225.60
Asia not elsewhere specified	WORLD LINK	Politics and civic affairs services	2,168,903.71
Asia not elsewhere specified Asia not elsewhere specified	WORLD LINK YAR ALEC FOR TRANSPORT Co	Transportation, storage, mail services Transportation, storage, mail services	436,619.43 877,628.70
Asia not elsewhere specified	YASAHH INVESTMENT AND CO. LTD	Transportation, storage, mail services	85,380.00
Asia not elsewhere specified	YASSIN SHIPPING AGENCY & CONTRACTIN	Transportation, storage, mail services	52,851.92
Asia not elsewhere specified	Yemen International Food Industries	Transportation, storage, mail services	523,573.96
Asia not elsewhere specified	YEROSEN COMMERCIAL CENTER PLC	Transportation, storage, mail services	69,056.03
Asia not elsewhere specified	Youssouf Salamanta	Transportation, storage, mail services	128,824.63
Asia not elsewhere specified	ZAM ZAM ENTERPRISES LTD	Transportation, storage, mail services	44,473.60
Asia not elsewhere specified	ZE YAR MIN TRANSPORT	Transportation, storage, mail services	33,367.51
Asia not elsewhere specified	ZEMEN CROSS BORDER F T O ASSOCIATIO	Transportation, storage, mail services	101,877.75
Asia not elsewhere specified Australia	ZONE FOUR INTERNATIONAL ARB Corporation Limited	Transportation, storage, mail services Motor vehicles and parts	300,000.00 160,599.34
Australia	Codan Limited	IT and communications equipment	572,778.81
Australia	INFINITY LEADERSHIP	Management and admin services	659,700.00
Australia	REDR AUSTRALIA	Management and admin services	59,261.69
Australia	Unspecified Vendor	Food and beverage products	504,121.49
Bangladesh	AEGIS SERVICES LIMITED	Public order and security services	48,152.98
Bangladesh	AEGIS SERVICES LIMITED	Transportation, storage, mail services	15,200.38
Bangladesh	BHOLA AUTO RICE MILLS LTD	Industrial manufacturing services	76,782.63
Bangladesh	BRAC CENTRE FOR DEVELOPMENT MANAGEM	Education and training services	48,524.35
Bangladesh	Computer Source Ltd	IT and communications equipment	36,284.40
Bangladesh	Data Management Aid	Management and admin services	48,257.82
Bangladesh Bangladesh	DEVELOPMENT RESEARCH INITIATIVE (DR G4S SECURE SOLUTIONS BANGLADESH (P)	Management and admin services Management and admin services	49,134.04 152,869.52
Bangladesh	Grameen Phone Ltd	Engineering and research services	40,714.60
Bangladesh	Helen Keller International	Management and admin services	105,257.96
Bangladesh	Khaleque Service Station	Fuels and lubricants etc.	41,239.43
Bangladesh	M S MEGHNA AUTO RICE MILL	Industrial manufacturing services	94,317.25
Bangladesh	M/S JANATA AUTO AND DRYER RICE MILL	Industrial manufacturing services	54,142.49
Bangladesh	M/S R.S. COLOR SORTER	Industrial manufacturing services	107,173.60
Bangladesh	NANO INFORMATION TECHNOLOGY	Management and admin services	53,217.63
Bangladesh	PORTICO EMPREENDIMENTOS E NEGOCIOS	Building and maintenance services	129,732.25
Bangladesh	Quantum Consumer Solutions Limited	Management and admin services	44,000.00
Bangladesh	Smart Services Ltd.	Management and admin services	149,483.87
Bangladesh Bangladesh	UNDP Dhaka	Management and admin services	580,851.39
Bangladesh Bangladesh	UNDP Dhaka UNDP Dhaka	Politics and civic affairs services Public order and security services	26,920.00 24,255.00
Bangladesh	Unspecified Vendor	Food and beverage products	1,317,981.71
Belgium	COLLECTIF STRATEGIES ALIMENTAIRES (Management and admin services	149,854.00
Belgium	FLEISHMAN HILLARD SA	Management and admin services	162,556.05
Belgium	GEODIS WILSON USA Inc.	Transportation, storage, mail services	164,102.84
Belgium	KING AND SONS A Division of Sturro	Transportation, storage, mail services	68,086.29
Belgium	Loyaltek	IT and communications equipment	60,750.00
Belgium	NIPPON EXPRESS CO. LTD.	Transportation, storage, mail services	262,891.51
Belgium	OXFAM	Management and admin services	51,328.00
Belgium	PAOLO SCERNI S.P.A.	Industrial cleaning services	81,806.02
Belgium	S.W.I.F.T SCRL	Financial and insurance services	31,847.13



Belgum SCAN CLORAL DOISTICS Tresportation, storage, mail services Belgum Unspecified Verdor Food and beverage products bernin Hotel Eas Obs Provided Food and beverage products bernin Hotel Eas Obs Provided Food and beverage products bernin Hotel Eas Obs Provided Food and beverage products bernin Hotel Eas Obs Provided Food and beverage products bernin Hotel Eas Obs Provided Food and beverage products bernin Hotel Eas Obs Provided Food and beverage products being Privated Food and Privated Privated Food and Beverage products being Privated Food and Privated Food and Privated Privated Food and Privated Food and Privated Privated Food and Privated Food Food and Privated Food and Privated Food Food And Privated Food Food And Privated Food Food Food Food Food Food Food Fo	upplier	cation of supplier FP continued	Supplier name	Category description	PO value (USD)
Belgium Hotel Eda Oba Benn Hotel Eda Oba Hotel Eda Oba Benn Hotel Eda Oba Benn Hotel Eda Oba Benn Hotel Eda Oba Benn Hotel Eda Oba Benn Hotel Eda Oba Benn Hotel Eda Oba Hotel Eda Oba Benn Hotel Eda Oba Benn Hotel Eda Oba Benn Hotel Eda Oba Benn Hotel Eda Oba Benn Hotel Eda Oba Benn Hotel Eda Oba Hotel Eda Oba Benn Hotel Eda Oba Benn Hotel Eda Oba Benn Hotel Eda Oba Benn Hotel Eda Oba Benn Hotel Eda Oba Benn Hotel Eda Oba Hotel Eda Oba Benn Hotel	CAN GLO		CAN GLOBAL LOGISTICS	Transportation, storage, mail services	30,367.32
Benin Hold Eda Oba Published products in Management and admin services Benin LATOUNDI EPSE DO REGO ROUKAYATOU Management and admin services Benin Mas ASARI. Unique cities in Mas ASARI. Public crofer and security services Food and beeringe products Booking (Purisational State of) JUNN MANTA QUISPER Management and admin services Management and admin services Booking (Purisational State of) JUNN MANTA QUISPER Management and admin services Management and admin services Package and State of) Unspecified Vendor Food and beerings products Booking (Purisational State of) Unspecified Vendor Food and beerings products Booking (Purisational State of) Unspecified Vendor Food and beerings products Booking (Purisational State of) Unspecified Vendor Food and beerings products Booking (Purisational State of) Unspecified Vendor Food and beerings products Booking (Purisational State of) Unspecified Vendor Food and beerings products Booking (Purisational State of) Unspecified Vendor Food and beerings products Booking (Purisational State of) Unspecified Vendor Food and beerings products Budgaria Unspecified Vendor Food and beerings products Budgaria Unspecified Vendor Food and beerings products Budgaria Unspecified Vendor Food and beerings products Budgaria Unspecified Vendor Food and beerings products Budgaria Unspecified Vendor Food and beerings products Budgaria Budgaria Unspecified Vendor Food and beerings products Budgaria Unspecified Vendor Food and beerings products Budgaria Unspecified Vendor Food and beerings products Budgaria Budgaria Unspecified Vendor Food and beerings products Budgaria	specifie		Inspecified Vendor		60,425,432.98
Benin LATOUNDJI EPSE DO REGO ROUKAYATOU Management and admin services Benin MSA SARI Unspecified Verodr Food and beverage products Biblinia (Pluminational State of) JUAN MAYTA CUISPE Mining and well criting equipment Bothias (Pluminational State of) TOYOSA S.A. Motor verbices and parts Bothias (Pluminational State of) TOYOSA S.A. Motor verbices and parts Bothias (Pluminational State of) TOYOSA S.A. Motor verbices and parts Bothias (Pluminational State of) TRAVERSO VISCARRA JORGE ALDO Public sector related services Bothias (Pluminational State of) TRAVERSO VISCARRA JORGE ALDO Public sector related services Bothias (Pluminational State of) Toyosa S.A. Motor verbices and parts Bothias (Pluminational State of) Motor verbices and parts Bothias (Pluminational State of) Motor verbices and parts Bothias (Pluminational State of) Motor verbices and parts Brazil Jose Martins Solucose em Desembrohi Brazil Jose Martins Solucose em Desembrohi Brazil LEVEL 3 CORMUNICACOGES DO BRASIL LTDA Public socrat ordinal derivices Brazil LEVEL 3 CORMUNICACOGES DO BRASIL LTDA Public socrat ordinal derivices Brazil LINES (PROVICES CORTINATION DEVelopment Programm Politics and druce diffusion services Brazil LINES (PROVICES CORTINATION DEVelopment Programm Politics and druce diffusion services Bustinan Faso Bustinan Faso Bustinan Faso BENEWENDE SERVICES Bustinan Faso Bustinan Faso Bustinan Faso Bustinan Faso Bustinan Faso DONO XIM MACHINERY OU LTD Farming, fishing equipment Bustinan Faso DONO XIM MACHINERY OU LTD Farming, fishing equipment Bustinan Faso MACGA ELECTAL SCHION ET DETUDE EN Environmental services Bustinan Faso MATCG	tel Eda	nin	lotel Eda Oba	ų,	5,177.17
Been MSA SARIL Been Linspecified Vendor Food and Deverage products Delivis (Pulvirational State of) JUAN MAYTA QUISPE Mining and well drilling equipment Motor Vehicles and parts Delivis (Pulvirational State of) TOYOSA S. Delivis (Pulvirational State of) TOYOSA S. Delivis (Pulvirational State of) TOYOSA S. Delivis (Pulvirational State of) TRAVERSO VISCORRA JORGE ALDO Public sector related services Delivis (Pulvirational State of) TRAVERSO VISCORRA JORGE ALDO Public sector related services Delivis (Pulvirational State of) TOYOSA S. Delivis (Pulvirational State of) TOYOSA S. Delivis (Pulvirational State of) TOYOSA S. Delivis (Pulvirational State of) TOYOSA S. Delivis (Pulvirational State of) TOYOSA S. Delivis (Pulvirational State of) TOYOSA S. Delivis (Pulvirational State of) TOYOSA S. Delivis (Pulvirational State of) Toyosa S. Deliv	tel Eda	nin	lotel Eda Oba	Published products	45,559.11
Benn Bohia (Plurinational State of) JUAN MAYTA GUISPE Mining and water diffug equipment blowlay (Plurinational State of) TOYOSA S.A. Motor vehicles and parts blowlay (Plurinational State of) TOYOSA S.A. Motor vehicles and parts blowlay (Plurinational State of) Unspecified Vertodr Food and beverage products blowlay (Plurinational State of) Unspecified Vertodr Food and beverage products blowlay (Plurinational State of) Unspecified Vertodr Food and beverage products blowlay (Plurinational State of) Unspecified Vertodr Food and beverage products blowlay (Plurinational State of) Unspecified Vertodr Food and beverage products blowlay (Plurinational State of) Unspecified Vertodr Food and beverage products blowlay (Plurinational State of) Unspecified Vertodr Food and beverage products blowlay (Plurinational State of) Unspecified Vertodr Food and beverage products blowlay (Plurinational State of) Unspecified Vertodr Food and beverage products blowlay (Plurinational State of) Unspecified Vertodr Food and beverage products blowlay (Plurinational State of) Unspecified Vertodr Food and beverage products blowlay (Plurinational State of) Unspecified Vertodr Food and beverage products blowlay (Plurinational State of) Unspecified Vertodr Food and beverage products blowlay (Plurinational State of) Unspecified Vertodr Food and beverage products blowlay (Plurinational State of) Unspecified Vertodr Food and beverage products blowlay (Plurinational State of) Unspecified Vertodr Food and beverage products blowlay (Plurinational State of) Unspecified Vertodr Food and beverage products blowlay (Plurinational State of) Unspecified Vertodr Food and beverage products blowlay (Plurinational State of) Unspecified Vertodr Food and beverage products blowlay (Plurinational State of) Unspecified Vertodr Food and beverage products blowlay (Plurinational State of) Unspecified Vertodr Food And Ver	TOUND	nin	ATOUNDJI EPSE DO REGO ROUKAYATOU	Management and admin services	34,023.00
Bolhis (Piuritational State of) JUAN MAYTA QUISPE Bolhis (Piuritational State of) TOYOSA S. Bolhis (Piuritational State of) TOYOSA S. Bolhis (Piuritational State of) TRAVERSO VISCARA, JORGE ALDO Public sector related services POWER SERV PTV LTD More vehicles and parts Bolhis (Piuritational State of) Lospediard Vendor Food and beverage products More vehicles and parts Bollid Jose Martine Solucious on Diseasewith Management and admits services Bollid Jose Martine Solucious on Diseasewith Management and admits services Bollid Jose Martine Solucious on Diseasewith Management and admits services Bollid Jose Martine Solucious on Diseasewith Management and admits services Bollid Jose Martine Solucious on Diseasewith Management and admits services Bollid Lexe I Lough College Solucious International Coll	SA SARI	nin	ISA SARL	Public order and security services	60,640.98
Belavia (Phirmatorian State of) TOYOSA S.A. Motor vehicles and parts Delivia (Phirmatorian State of) TRAYERSO VISCARRA, QORGE ALDO Public selbori reluted services Delivia (Phirmatorian State of) Unspecified Vendor Control de Eductos e Affaciaca da Management and admin services Management and services Management services Management and services Management services Management services Management services Management services Management services Management servi	specifie		nspecified Vendor	Food and beverage products	361,006.64
Bolivia (Pluriantional State of) ITAVERSO VISCARRA JORGE ALDO Public sector related services Bolivia (Pluriantional State of) Unspecified Variotr Power SERV PTV LTD Motor Pool and beverage products of Bolivia (Pluriantional State of) Unspecified Variotr Active State of Sta		,		9 , ,	31,472.02
Bolton (Purimatornal State of) Bolton (Purimatornal State of) POWER SERV FTY LTD Britzil Centro de Estudos e Anticulacia da Management and admin services Britzil Jose Maritris Solucioses em Desenvolvi Public sercior related services Britzil Jose Maritris Solucioses em Desenvolvi Public sercior related services Britzil LEVELS COMUNICACCOSE SIO BRASIL LTDA Britzil LUPILA SOLUCIONES CONTROLLA CON		,		·	49,125.47
Botswann POWER SERV PTV LTD Centro de Estudos e Affundacio da Management and admin services Brazil Centro de Estudos e Affundacio da Management and admin services Brazil Jose Martins Solucoses em Desenvolvi Management and admin services Brazil LEVEL 3 COMUNICACOES DO BRASIL LTDA Engineering and research services Brazil LEVEL 3 COMUNICACOES DO BRASIL LTDA Engineering and research services Brazil United Nations Development Programm Politics and vice daffatis reservices Brazil Unispecified Vendor HEL JAR SERVICES Transportation, storage, mail services Brazil Unispecified Vendor HEL JAR SERVICES Transportation, storage, mail services Brazil Unispecified Vendor HEL JAR SERVICES Brazil Unispecified Vendor HEL JAR SERVICES Brazil Unispecified Vendor Food and beverage products Brazil Brazi		,			42,862.52
Brazil Jose Martins Solucoses and Desenvolvi Brazil Jose Martins Solucoses and Desenvolvi Public sector related services Brazil LEVEL 3 COMUNICACOES DO BRASIL LTDA Brazil LEVEL 3 COMUNICACOES DO BRASIL LTDA United Nations Development Programm Politics and civic affairs services Bidgaria HELI AIR SERVICES Transportation, strape, mail services Budgaria HELI AIR SERVICES Transportation, strape, mail services Budgaria HELI AIR SERVICES Transportation, strape, mail services Burkmar Faso AGECOM BENEVER SERVICES BENEVER SERVICES BENEVER SERVICES BENEVER SERVICES BENEVER SERVICES BUdgaria divelori BENEVER SERVICES BENEVER SERVICES BUdgaria divelori BURGARIA BUDGARIA BENEVER SERVICES BUdgaria divelori BURGARIA BUDGARIA BURGARIA BUDGARIA BURGARIA BUDGARIA BURGARIA BUDGARIA BURGARIA BUDGARIA BURGARIA BUDGARIA BURGARIA BURGARIA BUDGARIA BURGARIA BURGARIA BUDGARIA BURGARIA BURGARIA BUDGARIA BURGARIA BUDGARIA BURGARIA BUDGARIA BURGARIA BUDGARIA BURGARIA BUDGARIA BURGARIA BUDGARIA BURGARIA BURGA	•	,	•	<u> </u>	489,107.82
Brazil Jose Martins Solucose em Desenvolvi Management and admin services Brazil Jose Martins Solucose em Desenvolvi Publis aestor naletid services Brazil LEVEL 3 COMUNICACOES DO BRASIL LTDA Engineering and research services Brazil Unispecified Vendor Politics and victor affairs services Brazil Unispecified Vendor Politics and victor affairs services Bibligaria HELL IAR SERVICES Transportation, storage, mail services Bibligaria Unispecified Vendor Food and beverage products Bibligaria Bibligaria Unispecified Vendor Food and beverage products Bibligaria Bibliga				•	30,314.00
Brazzil Jose Martins Solucos em Desenvolvi Public sector related services Brazzil LEVEL 3 COMUNICACOES DO BRASILL LTDA Engineering and research services Brazzil United Nations Development Programm Politics and civic affairs services Brazzil Unisepedifical Vendor Politics and civic affairs services Blazzil Unisepedifical Vendor Food and beverage products Unisepedifical Vendor Food and beverage products Burkina Fasio AGECOM Environmental services Blaufina Fasio BENEWENDE SERVICES Building and maintenance services Blaufina Fasio BENEWENDE SERVICES Building and maintenance services Blaufina Fasio BENEWENDE SERVICES Farming, fishing equipment Markina Fasio Deuthra Fasio GROUPE DE REALISATION ET DEUTHRA TONAL Burkina Fasio GROUPE DE REALISATION ET DEUTHRA TONAL Engineering and research services Burkina Fasio MEGA ELECTRIC SERVICE INTERNATIONAL Engineering and research services Burkina Fasio ONATEL (Office National de Télécon. Building and maintenance services Burkina Fasio SMTGC Environmental services Burkina Fasio SOICITE BUILAPA SARL ENGINEER ET LAC Burkina Fasio SOICITE BUILAPA SARL EURIFICATION FOUR ALL LUMBER ET LAC BURKINA EQUIPMENT SA SErvices industry equipment Burkina Fasio SOICITE BUILAPA SARL EQUIPMENT SA Services industry equipment Burkina Fasio SOICITE BUILAPA SARL EQUIPMENT SA Services industry equipment Burkina Fasio SOICITE BUILAPA SARL EQUIPMENT SA Services industry equipment Gurkina Burkina Fasio SOICITE BUILAPA SARL EQUIPMENT SA Services industry equipment Gurkina Burkina Fasio SOICITE BUILAPA SARL EQUIPMENT SA Services industry equipment Gurkina Burkina					46,302.81
Brazil LEVEL 3 COMUNICACOES DO BRASIL LIDA Ingineering and research services Brazil United Nations Development Programm Politics and dvice faffairs evices Brazil Unspecified Vendor Food and beverage products Bulgaria HEL JAIR SERVICES Bulgaria Unspecified Vendor Food and beverage products Bulgaria Bunkina Faso BENEWENDE SERVICES Bulding and maintenance services Bulkina Faso DONG XIM AGMINERY CO LTD Farming, fahing equipment Bulkina Faso DONG XIM AGMINERY CO LTD Farming, fahing equipment Bulkina Faso CROUPE OF REALISATION ET DETUDE EN Forming, fahing equipment Bulkina Faso CROUPE OF REALISATION ET DETUDE EN Forming fasion Bulkina Faso CROUPE OF REALISATION ET DETUDE EN Forming fasion Bulkina Faso CROUPE OF REALISATION ET DETUDE EN Forming fasion Bulkina Faso CROUPE OF REALISATION ET DETUDE EN Forming fasion Bulkina Faso CROUPE OF REALISATION ET DETUDE EN Forming fasion Bulkina Faso CROUPE OF REALISATION ET DETUDE EN Forming fasion Bulkina Faso CROUPE OF REALISATION ET DETUDE EN Forming fasion Bulkina Faso CROUPE OF REALISATION ET DETUDE EN Forming fasion Bulkina Faso CROUPE OF REALISATION ET DETUDE EN Forming fasion Bulkina Faso CROUPE OF REALISATION ET DETUDE EN Forming fasion Bulkina Faso CROUPE OF REALISATION ET DETUDE EN Forming fasion Bulkina Faso CROUPE OF REALISATION ET DETUDE EN Forming fasion Bulkina Faso CROUPE OF REALISATION ET DETUDE EN Forming fasion Bulkina Faso CROUPE OF REALISATION ET DETUDE EN Forming fasion Bulkina Faso CROUPE OF REALISATION ET DETUDE EN Forming fasion Bulkina Faso CROUPE OF REALISATION FOUR EN Forming fasion Bulkina Faso CROUPE OF REALISATION FOUR EN Forming fasion Bulkina Faso CROUPE OF REALISATION FOUR EN Forming fasion Bulkina Faso CROUPE OF REALISATION FOUR EN Forming fasion Bulkina Faso CROUPE OF REALISATION FOUR EN Forming fasion Bulkina Faso C				•	97,737.90
Brazil Unised Nations Development Programm Politics and dvice affairs services Bitgaria Unspecified Vendor HELI AIR SERVICES Transportation, storage, mail services Bitgaria Unspecified Vendor HELI AIR SERVICES Unspecified Vendor Food and bewrage products Burkina Faso BENEWENDE SERVICES Burkina Faso BENEWENDE SERVICES Burkina Faso BENEWENDE SERVICES Burkina Faso BENEWENDE SERVICES Burkina Faso DAMCO TOGO SA Transportation, storage, mail services Burkina Faso DONG XIN MACHINERY CO LTD Farming, fishing equipment Burkina Faso Burkina Faso GROUPE DE REALISATION ET D ETUDE EN Burkina Faso GROUPE DE REALISATION ET D ETUDE EN Burkina Faso MEGA ELECTRIC SERVICE INTERNATIONAL Burkina Faso MEGA ELECTRIC SERVICE INTERNATIONAL Burkina Faso SANTGC Burkina Faso SANTGC Burkina Faso SANTGC Burkina Faso SANTGC Burkina Faso SANTGC Burkina Faso SANTGC Burkina Faso SOCIETE BURKINA EQUIPEMENT SA SOCIETE BURKINA EQUIPEMENT SA SOCIETE BURKINA EQUIPEMENT SA SOCIETE BURKINA EQUIPEMENT SA SOCIETE BURKINA EQUIPEMENT SA SOCIETE BURKINA EQUIPEMENT SA SOCIETE BURKINA EQUIPEMENT SA SOCIETE BURKINA EQUIPEMENT SA Burudi BURUDI BANCOBU MCASH Burudi BURUDI BANCOBU MCASH BURUDI BURU					2,885.48 30,480.00
Bitazial Unspecified Vendor Food and beverage products bulgaria HEL JAR SERVICES Transportation, storage, mail services bulgaria Unspecified Vendor Food and beverage products burkina Faso BENEWENDE SERVICES Environmental services Burkina Faso BENEWENDE SERVICES Building and maintenance services Burkina Faso DAMCO TOGO SA Transportation, storage, mail services Burkina Faso DONG XIM MACHINERY CO LTD Farming, fishing equipment Burkina Faso DONG XIM MACHINERY CO LTD Farming, fishing equipment Burkina Faso Control of Corp. Services Burkina Faso Control of Corp. Services Burkina Faso Corp. De REALISATION ET DE TUDE EN Environmental services Burkina Faso GROUPE DE REALISATION ET DE TUDE EN Environmental services Burkina Faso MAGA ELECTRIC SERVICE BITERNATIONAL Engineering and research services Burkina Faso MAGA ELECTRIC SERVICE BUTERNATIONAL Engineering and research services Burkina Faso SAMTGC Burkina Faso SAMTGC Burkina Faso SAMTGC Burkina Faso SAMTGC Burkina Faso SAMTGC Burkina Faso SAMTGC Burkina Faso SOCIETE BURKINA EQUIPEMENT SA SERVICES Environmental services Burkina Faso SOCIETE BURKINA EQUIPEMENT SA Services industry equipment Burkina Faso SOCIETE BURKINA EQUIPEMENT SA Services industry equipment Burkina Faso SOCIETE BURKINA EQUIPEMENT SA Services industry equipment Burkina Faso Unspecified Vendor Food and beverage products Burund BURCAU DI CULTUS TRAVAUX ROUTIERS AD Building and maintenance services Burund BURCAU DI CULTUS TRAVAUX ROUTIERS AD Building and maintenance services Burund BURCAU DI CULTUS TRAVAUX ROUTIERS AD Building and maintenance services Burund COTRAC BURNADI JOUANTY STOYE S. A Building and maintenance services Burund COTRAC BURNADI JOUANTY STOYE S. A Building and maintenance services Burundi CENTRE BURNADAIS DE L'INTERNET CIBIN Engineering and research services Burundi CENTRE BURNADAIS DE L'INTERNET CIBIN Engineering and research services Burundi ENGENAPETROLEUM FINADAIS DE L'INTERNET CIBIN Engineering and maintenance services Burundi ENGENAPETROLEUM FINADAIS DE L'INTERNET CIBIN Engineering a				• •	73,968.34
Bulgaria Unspecified Vendor Growth Food and beverage products Bulkina Faso AGECOM Environmental services Bulkina Faso BENEWENDE SERVICES Bulkina Faso BENEWENDE SERVICES Bulkina Faso BENEWENDE SERVICES Bulkina Faso BENEWENDE SERVICES Bulkina Faso DAMCO TOGO SA DAMCO SERVICES BURKINA Faso GROUPE DE REALISATION ET DE TUDE EN ENVirian Faso MEGA ELECTRIC SERVICE INTERNATIONAL BURKINA Faso MEGA ELECTRIC SERVICE INTERNATIONAL BURKINA Faso MEGA ELECTRIC SERVICE INTERNATIONAL BURKINA Faso MEGA ELECTRIC SERVICE INTERNATIONAL BURKINA Faso MEGA ELECTRIC SERVICE INTERNATIONAL BURKINA Faso MITCC BURKINA Faso SAMTOC BURKINA Faso SAMTOC BURKINA Faso SAMTOC BURKINA Faso SOCIETE BURKINA EQUIPEMENT SA Services mickely equipment BURKINA DI ALLUMIERE ET L AC Management and services BURKINA Faso Unspecified Vendor ASSOCIATE BURKINA EQUIPEMENT SA Services mickely equipment BURKINA DI ALLUMIERE ET L AC MANAGEMENT ALLUMIERE ET L AC MANAGEMENT ALLUMIERE SURGEMENT SA BURKINA BURKINA DI ALLUMIERE ET L AC MANAGEMENT ALLUMIERE SURGEMENT SA BURKINA BURKINA DI ALLUMIERE STANAUX ROUTIERS AD BURKINA DI BURKINA DI ALLUMIERE STANAUX ROUTIERS AD BURKINA DI ALLUMIERE STANAUX ROUTIERS AD BURKINA DI BURKINA DI ALLUMIERE STANAUX ROUTIERS AD BURKINA DI ALLUMIERE SURGEMENT SA BURKINA DI ALLUMIERE SURGEMENT SA BURKINA DI ALLUMIERE SURGEMENT SA BURKINA DI ALLUMIERE SURGEMENT SA BURKINA DI ALLUMIERE SURGEMENT SA BURKINA DI ALLUMIERE SURGEMENT SA BURKINA DI ALLUMIERE SURGEMENT SA BURKINA DI ALLUMIERE SURGEMENT SA BURKINA DI ALLUMIERE SURGEMENT SA BURKINA DI ALLUMIERE SURGEMENT SA BURKINA DI ALLUMIERE SURGEMENT SA BURK			, ,		1,204,330.55
Bulgaria Unspecified Vendor Food and beverage products Burkina Faso AGECOM Environmental services Burkina Faso BENEWENDE SERVICES Bullding and maintenance services Burkina Faso DAMCO TOGO SA Transportation, storage, mail services Burkina Faso DONG XIM MACHINERY CO LTD Farming, fishing equipment Patrians Comments and	•		•	ų,	1,638,000.00
Bukina Faso BENEWENDE SERVICES Building and maintenance services Bukina Faso BENEWENDE SERVICES Building and maintenance services Bukina Faso DAMCO TOGO SA Transportation, storage, mail services Bukina Faso DONG XIN MACHINERY CO LTD Faming, fishing equipment Bukina Faso DONG XIN MACHINERY CO LTD Faming, fishing equipment Bukina Faso Bukina Faso GROUPE DE REALISATION ET D ETUDE EN Bukina Faso Bukina Faso GROUPE DE REALISATION ET D ETUDE EN Bukina Faso Bukina Faso MEGA ELECTRIC SERVICE INTERNATIONAL Engineering and research services Bukina Faso Bukina Faso MEGA ELECTRIC SERVICE INTERNATIONAL Engineering and research services Bukina Faso Bukina Faso SMTGC Bukina Faso Bukina Faso SMTGC Bukina Faso Bukina Faso SMTGC Bukina Faso SOCIETE BURINA EQUIPMENT SA Services industry equipment Bukina Faso SOCIETE BURINA EQUIPMENT SA Services industry equipment Bukina Faso SOCIETE BURINA EQUIPMENT SA Services industry equipment Bukina Faso SOCIETE BURINA EQUIPMENT SA Services industry equipment Bukina Faso SOCIETE BURINA EQUIPMENT SA Services industry equipment Bukina Faso Unspecified Vendor ASSOCIATION POUR LA LUMIERE ET L AC Management and anine services Burundi BANCOBU MCASH Burundi BURCAU D ETUDES TRAVAUX ROUTIERS AD Burundi BURCAU D ETUDES TRAVAUX ROUTIERS AD Burundi BURCAU D ETUDES TRAVAUX ROUTIERS AD Burundi BURCAU D ETUDES TRAVAUX ROUTIERS AD Burundi BURCAU D ETUDES TRAVAUX ROUTIERS AD Burundi CENTRE BURUNDAIS DE L'INTERNET CBIN Equipment services Burundi CENTRE BURUNDAIS DE L'INTERNET CBIN Equipment services Burundi CENTRE BURUNDAIS DE L'INTERNET CBIN Equipment services Burundi ENGEN-PETROLEUM Transportation, storage, mail services Burundi ENGEN-PETROLEUM Transportation, storage, mail services Burundi ENGEN-PETROLEUM Transportation, storage, mail services Burundi ENGEN-PETROLEUM Transportation, storage, mail services Burundi ENGEN-PETROLEUM Transportation, storage, mail services Burundi ENGEN-PETROLEUM Transportation, storage, mail services Burundi ENGEN-PETROLEUM Transportation, storage, mail services Burundi ENGEN-PE		~			9,113,730.00
Beixina Paso BENEWENDE SERVICES Faming, fishing aupment Beixina Paso DAMCO TOGO SA Transportation, storage, mail services Beixina Paso DAMCO TOGO SA Transportation, storage, mail services Beixina Paso DONG XIN MACHINERY CO LTD Faming, fishing aupment Beixina Paso Entreprise de Gardiennage de Survei Transportation, storage, mail services Beixina Paso Entreprise de Gardiennage de Survei Transportation, storage, mail services Beixina Paso Beixina Paso KANTA GLOBAL TRADE SARL Services industry equipment Beixina Paso MEGA ELECTRIC SERVICE INTERNATIONAL Engineering and research services Bulkina Paso ONATEL (Office National de Télécom. Bulkina Paso ONATEL (Office National de Télécom. Bulkina Paso ONATEL (Office National de Télécom. Bulkina Paso ONATEL (Office National de Télécom. Bulkina Paso SOCIETE BURKINA PASARL Faming, fishing equipment Bulkina Paso SOCIETE BURKINA EQUIPEMENT SA Services industry equipment Bulkina Paso SOCIETE BURKINA EQUIPEMENT SA Services industry equipment Bulkina Paso SOCIETE BURKINA EQUIPEMENT SA Services industry equipment Bulkina Paso SOCIETE BURKINA POUR LA LUMIERE ET L AC Management and admini services Bulkina Paso Bulkina Paso Bulkina Paso Bulkina Paso Bulkina Paso SOCIETE BURKINA POUR LA LUMIERE ET L AC Management and admini services Bulkina Paso Bulkina BANCOBI MCASH Politics and civic affairs services Bulkina BURCAU DE TUDES TRAVAUX ROUTIERS AD Bulking and maintenance services Bulkind BURCAU DE TUDES TRAVAUX ROUTIERS AD Bulking and maintenance services Bulkind CENTRE BURKUNDAIS DE L'INTERNET CBIN CENTRE BURKUNDAIS DE L'INTERNET CBIN CENTRE BURKUNDAIS DE L'INTERNET CBIN CENTRE BURKUNDAIS DE L'INTERNET CBIN Fightering and research services Bulkind CENTRE BURKUNDAIS DE L'INTERNET CBIN Fightering and research services Bulkind CENTRE BURKUNDAIS DE L'INTERNET CBIN Fightering and research services Bulkind CENTRE BURKUNDAIS DE L'INTERNET CBIN Fightering Augustry Carlos Carlos CBIN CARLOS CARLOS CARLOS CARLOS CARLOS CARLOS CARLOS CARLOS CARLOS CARLOS CARLOS CARLOS CARLOS CARLOS CARLOS CARLOS C	•	•		ų,	58,623.54
Beixhen Faso DAMCO TOGO SA Transportation, storage, mail services Burkina Faso DAMCO TOGO SA Transportation, storage, mail services Burkina Faso DONG XIN MACHINERY CO LTD Farming, fishing equipment Burkina Faso Burkina Faso GROUPE DE REALISATION ET D ETUDE EN Burkina Faso Burkina Faso KANTA GLOBAL TRADE SARI. Services industry equipment Burkina Faso MEGA ELECTRIC SERVICE INTERNATIONAL Engineering and research services Burkina Faso MITCA Burkina Faso SINTGC Burkina Faso Burkina Faso SINTGC Burkina Faso Burkina Faso SINTGC Burkina Faso Burkina Faso SINTGC Burkina Faso Burkina Faso SOCIETE BURLINA EQUIPMENT SA Services industry equipment Burkina Faso SOCIETE BURLINA EQUIPMENT SA Services industry equipment Burkina Faso SOCIETE BURLINA EQUIPMENT SA Services industry equipment Burkina Faso SOCIETE BURLINA EQUIPMENT SA Services industry equipment Burkina Faso SOCIETE BURLINA EQUIPMENT SA Services industry equipment Burkina Faso Unspecified Vendor ASSOCIATION POUR LA LUMIERE ET L AC Management and anine services Burundi BANCOBU MCASH BURLINA DI STURLITY STOVE SA Burlidi BURRAU DETIDES TRAVAUX ROUTIERS AD Burlidi BURRAU DETIDES TRAVAUX ROUTIERS AD Burlidi BURRAU DETIDES TRAVAUX ROUTIERS AD Burlidi BURRAU DETIDES TRAVAUX ROUTIERS AD Burlidi BURRAU DETIDES TRAVAUX ROUTIERS AD Burlidi GENTER BURLINDAIS DE L'INTERNET GBIN EBurundi BURRAUDI GUALITY STOVE SA Burlidi CENTRE BURLINDAIS DE L'INTERNET GBIN EBurundi ENGEN-PETROLEUM Fransportation, storage, mail services Burundi GARAGE CITY MOTORS Fransportation, storage, mail services Burundi Hurrich Hurrich Fransportation, storage, mail services Burundi Hurrich Hurrich Fransportation, storage, ma					12,508.51
Burkina Fase DAMCO TOGO SA Transportation, storage, mail services Burkina Fase DONG XIN MACHINERY CO LTD Farming, fishing equipment Burkina Fase Entreprise de Gardiennage de Survei Transportation, storage, mail services Burkina Fase GROUPE DE REALSATION ET DE ETUDE EN Burkina Fase MEGA ELECTRIC SERVICE INTERNATIONAL Burkina Fase MEGA ELECTRIC SERVICE INTERNATIONAL Burkina Fase ONATEL (Office National de Télécom. Burkina Fase ONATEL (Office National de Télécom. Burkina Fase ONATEL (Office National de Télécom. Burkina Fase ONATEL (Office National de Télécom. Burkina Fase SMTGC Burkina Fase SMTGC Burkina Fase SMTGC Burkina Fase SMTGC Burkina Fase SOCIETE BURKINA EQUIPEMENT SA Exprives industry equipment Burkina Fase SOCIETE BURKINA EQUIPEMENT SA Services industry equipment Burkina Fase SOCIETE BURKINA EQUIPEMENT SA Services industry equipment Burkina Fase SOCIETE BURKINA EQUIPEMENT SA Services industry equipment Burkina Fase Burundi ASSOCIATION POUR LA LUMIERE ET L AC Management and admini services Burundi BUREAU D ETUDES TRAVAUX ROUTIERS AD Burkina Burkina BUREAU D ETUDES TRAVAUX ROUTIERS AD Burkina Burkina BUREAU D ETUDES TRAVAUX ROUTIERS AD Burkina Burkina BUREAU D ETUDES TRAVAUX ROUTIERS AD Burkina Burkina GENTER BURKIND OLULATY STOYE S A Burkina BURKIND OLULATY STOYE S A Burkina BURKIND OLULATY STOYE S A Burkina BURKIND OLULATY STOYE S A Burkina BURKIND OLULATY STOYE S A Burkina BURKIND OLULATY STOYE S A Burkina BURKIND OLULATY STOYE S A Burkina BURKIND OLULATY STOYE S A Burkind CENTRE BURKIND OLULATY STOYE S A Burkind CENTRE BURKIND OLULATY STOYE S A Burkind GENTER BURKIND OLULATY STOYE S A Burkind GENTER BURKIND OLULATY STOYE S A Burkind GENTER BURKIND OLULATY STOYE S A Burkind GENTER BURKIND OLULATY STOYE S A Burkind GENTER BURKIND OLULATY STOYE S A Burkind GENTER BURKIND OLULATY STOYE S A Burkind GENTER BURKIND OLULATY STOYE S A Burkind GENTER BURKIND OLULATY STOYE S A Burkind GENTER BURKIND OLULATY STOYE S A Burkind GENTER BURKIND OLULATY STOYE S A Burkind GENTER BURKIND OLULATY STOYE S A BURKIND STO				•	20,055.67
Burkina Faso Burkina Faso Burkina Faso Burkina Faso Burkina Faso Burkina Faso Burkina Faso Burkina Faso Burkina Faso Burkina Faso Burkina Faso MATA GLOBAL TRADE SARL Burkina Faso MEGA ELECTRIC SERVICE BUTERNATIONAL Burkina Faso Burkina Faso MATA GLOBAL TRADE SARL Burkina Faso MATA GLOBAL TRADE SARL Burkina Faso MATA GLOBAL TRADE SARL Burkina Faso ONATEL (Office National de Télécom. Burkina Faso Burkina Faso SMTGC Burkina Faso SMTGC Burkina Faso SMTGC Burkina Faso SMTGC Burkina Faso SMTGC Burkina Faso SMTGC Burkina Faso SMTGC Burkina Faso SOCIETE BURKINA EQUIPEMENT SA SOCIETE BURKINA EQUIPEMENT SA SOCIETE BURKINA EQUIPEMENT SA SOCIETE BURKINA EQUIPEMENT SA SOCIETE BURKINA EQUIPEMENT SA SOCIETE BURKINA EQUIPEMENT SA SOCIETE BURKINA EQUIPEMENT SA SOCIETE BURKINA EQUIPEMENT SA SURVINAI ASSOCIATION POUR LA LUMIERE ET L.C Food and beverage products Burkinal BANCOBU MCASH BURKINAI BURKIND IQUALITY STOVE S.A. Burkinal BURKIND IQUALITY STOVE S.A. Burkinal BURKIND IQUALITY STOVE S.A. Burkinal CENTRE BURKINDAIS DE L'INTERNET CBIN CENTRE BURKINDAIS DE L'INTERNET CBIN Burkind CENTRE DIVERSTIARE DE RECHERCHE D COTRAC Burkind ENEMPETROLEUM CENTRE DIVERSTIARE DE RECHERCHE D ENEMPETROLEUM ENEMPETROLEUM ENEMPETROLEUM ENEMPETROLEUM ENEMPETROLEUM ENEMPETROLEUM ENEMPETROLEUM ENES Burkind ENEMPETROLEUM ENEMPETROLEUM ENEMPETROLEUM ENEMPETROLEUM ENEMPETROLEUM ENEM BURKINDAIS DE L'INTERNET CBIN Burkind ENEMPETROLEUM ENEMPETROLEUM ENEM BURKINDAIS DE L'INTERNET CBIN Burkind ENEMPETROLEUM				0. 0 1 1	129,700.61
Burkina Faso Burkina Faso GROUPE DE REALSATION ET DE TUDE EN Burkina Faso Burkina Faso KANTA GLOBAL TRADE SARI. Burkina Faso MEGA ELECTRIC SERVICE INTERNATIONAL GROUPE DE REALSTROIN ET DE TUDE EN EMPRIA Faso MEGA ELECTRIC SERVICE INTERNATIONAL GROUPE DE REALSTROIN ET DE TUDE EN EMPRIA Faso MEGA ELECTRIC SERVICE INTERNATIONAL Engineering and research services Burkina Faso SMTGG Burkina Faso SMTGG Burkina Faso SMTGG Burkina Faso SOCIETE BURKINA EGUIPEMENT SA SWING ETWINOMENTE SERVICES Burkina Faso SOCIETE BURKINA EGUIPEMENT SA SOCIETE BURKINA EGUIPEMENT SA SOCIETE BURKINA EGUIPEMENT SA SOCIETE BURKINA EGUIPEMENT SA SOCIETE BURKINA EGUIPEMENT SA SOCIETE BURKINA EGUIPEMENT SA SOCIETE BURKINA EGUIPEMENT SA SOCIETE BURKINA EGUIPEMENT SA SOCIETE BURKINA EGUIPEMENT SA SOCIETE BURKINA EGUIPEMENT SA SOCIETE BURKINA EGUIPEMENT SA SOCIETE BURKINA EGUIPEMENT SA SOCIETE BURKINA EGUIPEMENT SA SOCIETE BURKINA EGUIPEMENT SA SOCIETE BURKINA EGUIPEMENT SA SOCIETE BURKINA EGUIPEMENT SA SOCIETE BURKINA EGUIPEMENT SA SOCIETE BURKINA EGUIPEMENT SA SURINDI BURKINA FASO SURINDI BURKINA FASO SURINDI BURKINA FASO SURINDI BURKINA FASO SURINDI BURKINA EGUIPEMENT SA BURKINA EGU					35,800.41
Burkina Faso KANTA GLOBAL TRADE SARL Burkina Faso KANTA GLOBAL TRADE SARL Burkina Faso MEGA ELECTRIC SERVICE INTERNATIONAL Burkina Faso MEGA ELECTRIC SERVICE INTERNATIONAL Burkina Faso ONATEL (Offici National de Télécom. Burkina Faso SMTGC Burkina Faso SMTGC Burkina Faso SMTGC Burkina Faso SMTGC Burkina Faso SMTGC Burkina Faso SMTGC Burkina Faso SMTGC Burkina Faso SOCIETE BURKINA EQUIPEMENT SA Services industry equipment Burkina Faso SOCIETE BURKINA EQUIPEMENT SA Services industry equipment Burkina Faso SOCIETE BURKINA EQUIPEMENT SA Services industry equipment Burkina Faso SOCIETE BURKINA EQUIPEMENT SA Services industry equipment Burkina Faso SOCIETE BURKINA EQUIPEMENT SA Services industry equipment Burkina Faso Burundi ASSOCIATION POUR ALUMIERE ET L C Management and admin services Burundi BURCAU D ETUDES TRAVAUX ROUTIERS AD Burlindi CENTRE BURNIDASI DE L'INTERNET CBIN Burundi ENCEN-PETROLEUM FINES AUTORIA FASO Burundi ENCEN-PETROLEUM FINES AUTORIA FASO Burundi ENCEN-PETROLEUM FINES AUTORIA FASO Burundi ETS NOORICIMPA Jean Bosco Transportation, storage, mail services Burundi GARAGE CITY MOTORS Transportation, storage, mail services Burundi GARAGE CITY MOTORS Transportation, storage, mail services Burundi GARAGE CITY MOTORS Transportation, storage, mail services Burundi FRONIANUT INTERNATIONS DEVELOPMENT PROGRAM Management and services Burundi DRONIANUT INTERNATIONS DEVELOPMENT PROGRAM PROTECTION-SURVELLANCE-GARDIENNAGE Burundi DRONIANUT INTERNATIONS DEVELOPMENT PROGRAM PROTECTION-SURVELLANCE-GARDIENNAGE Burundi Bu				· · · · · · · · · · · · · · · · · · ·	66,667.01
Burkina Faso MEGA ELECTRIC SERVICE INTERNATIONAL Engineering and research services Burkina Fase ONATEL (Office National de Télécom. Engineering and research services Burkina Fase SMTGC Burkina Faso SMTGC SURKina Faso SOCIETE BURKINA EQUIPEMENT SA Burkina Faso SOCIETE BURKINA EQUIPEMENT SA SOCIETE BURKINA EQUIPEMENT SA SOCIETE BURKINA EQUIPEMENT SA SOCIETE BURKINA EQUIPEMENT SA SOCIETE BURKINA EQUIPEMENT SA SOCIETE BURKINA EQUIPEMENT SA SOCIETE BURKINA EQUIPEMENT SA SOCIETE BURKINA EQUIPEMENT SA SOCIETE SURKINA					46,436.28
Burkina Faso SMTGC SMTGC SMTGC SUrkina Faso SMTGC SUrkina Faso SMTGC SUrkina Faso SMTGC SUrkina Faso SMTGC SUrkina Faso SMTGC SUrkina Faso SMTGC SUrkina Faso SOCIETE BURKINA EQUIPEMENT SA SCIETE SOUTH SARL SURKINA Faso SOCIETE BURKINA EQUIPEMENT SA SERVices infishing equipment Surkina Faso SURKINA Faso Unspecified Vendor Surkina Faso Unspecified Vendor Surkina Faso Unspecified Vendor Surkina Faso SOCIETE BURKINA EQUIPEMENT SA SERVices infishing equipment Surkina Faso SURKINA Faso Unspecified Vendor Surkina Faso SURKINA Faso SURKINA Faso SURKINA EQUIPEMENT SA SERVICES SA SURKINA SURKI	NTA GI	rkina Faso	ANTA GLOBAL TRADE SARL	Services industry equipment	33,639.97
Burkina Faso SMTGC Surkina Faso SMTGC Surkina Faso SMTGC Surkina Faso SMTGC SURKINA EQUIPEMENT SA Services industry equipment Surkina Faso SOCIETE BURKINA EQUIPEMENT SA Services industry equipment Surkina Faso Unspecified Vendor ASSOCIATION POUR LA LUMIERE ET LAC Management and admin services Burundi BANCOBU MCASH Burundi BUREAU D ETUDES TRAVAUX ROUTIERS AD Bulding and maintenance services Burundi BUREAU D ETUDES TRAVAUX ROUTIERS AD Bulding and maintenance services Burundi CENTRE BURUNDI QUALITY STOVE S.A. Bulding and maintenance services Burundi CENTRE BURUNDI OUALITY STOVE S.A. Burundi CENTRE BURUNDI SURKINA SURK	EGA ELI	rkina Faso	IEGA ELECTRIC SERVICE INTERNATIONAL	Engineering and research services	50,853.53
Surkina Faso SOCIETE BURKINA EQUIPEMENT SA Services industry equipment Burkina Faso SOCIETE BURKINA EQUIPEMENT SA Services industry equipment Surkina Faso SOCIETE BURKINA EQUIPEMENT SA Services industry equipment Surkina Faso SOCIETE BURKINA EQUIPEMENT SA Services industry equipment Surkina Faso SOCIETE BURKINA EQUIPEMENT SA Services industry equipment Surkina Faso SOCIETE BURKINA EQUIPEMENT SA Services industry equipment Surkina Faso SOCIETE BURKINA EQUIPEMENT SA Services industry equipment Surkina Faso SURKINA	NATEL (rkina Faso	NATEL (Office National de Télécom.	Engineering and research services	40,407.31
Burkina Faso SOCIETE BURKINA EQUIPEMENT SA Services industry equipment Burkina Faso Unspecified Vendor ASSOCIATION POUR LA LUMIERE ET L.AC Management and admin services Burundi BANCOBU MGASH Politics and civic affairs services Burundi BUREAU D ETUDES TRAVAUX ROUTIERS AD Building and maintenance services Burundi BURUNDI QUALITY STOYE S.A. Building and maintenance services Burundi BURUNDI QUALITY STOYE S.A. Building and maintenance services Burundi CENTRE BURUNDAIS DE L'INTERNET CBIN Engineering and research services Burundi CENTRE UNIVERSITAIRE DE RECHERCHE D Industrial cleaning services COTRAC Transportation, storage, mail services Burundi ENGEN-PETROLEUM Fuels and lubricants etc. Burundi ENGEN-PETROLEUM Fuels and lubricants etc. Burundi ENGEN-PETROLEUM Fuels and lubricants etc. Burundi ENGEN-PETROLEUM Fuels and lubricants etc. Burundi ENGEN-PETROLEUM Fuels and lubricants etc. Burundi ENGEN-PETROLEUM Fuels and lubricants etc. Burundi ENGEN-PETROLEUM Fransportation, storage, mail services Burundi ETS NDORICIMPA Jean Bosco Management and admin services Burundi GARAGE CITY MOTORS Transportation, storage, mail services Burundi GARAGE CITY MOTORS Transportation, storage, mail services Burundi GIObal Consulting Group s.a Transportation, storage, mail services Burundi PROMANUT FUELDATION-SURVEILLANCE-GARDIENNAGE Burundi PROMANUT PROTECTION-SURVEILLANCE-GARDIENNAGE Burundi Unspecified Vendor PROMANUT FUELDATION-SURVEILLANCE-GARDIENNAGE Burundi Unspecified Vendor PROMANUT FUELDATION DEVELOPMENT PROGRAM Management and admin services Burundi Unspecified Vendor Food and security services Burundi Amstrong Engineering Co. Ltd Public send vivic affairs services Cambodia Amstrong Engineering Co. Ltd Transportation, storage, mail services Cambodia BURUNDI Cambodia HASTER FREIGHT CAMBODIA CO LTD Transportation, storage, mail services Cambodia PHALLY CHHEANG Management and admin services Cambodia PHALLY CHHEANG Management and admin services Transportation, storage, mail services Cambodia PHALLY CHHEANG Transportation, storage, ma	/ITGC	rkina Faso	MTGC	Building and maintenance services	57,641.15
Burkina Faso Unspecified Vendor ASSOCIATION POUR LA LUMIERE ET L.AC Burundi Burkina Faso Unspecified Vendor ASSOCIATION POUR LA LUMIERE ET L.AC Burundi BANCOSU MCASH Burundi BUREAU D ETUDES TRAVAUX ROUTIERS AD Burundi BUREAU D ETUDES TRAVAUX ROUTIERS AD Building and maintenance services Burundi BURUNDI QUALITY STOVE S.A. Building and maintenance services Burundi CENTRE BURUNDAIS DE L'INTERNET CBIN Burundi CENTRE UNIVERSITAIRE DE RECHERCHE D Industrial cleaning services Burundi COTRAC Transportation, storage, mail services Burundi ENGEN-PETROLEUM ENGEN-PETROLEUM Transportation, storage, mail services Burundi ENGEN-PETROLEUM Transportation, storage, mail services Burundi ENGEN-PETROLEUM Transportation, storage, mail services Burundi ETS NDORICIMPA Jean Bosco Management and admin services Burundi ETS NDORICIMPA Jean Bosco Transportation, storage, mail services Burundi GARAGE CITY MOTORS Transportation, storage, mail services Burundi GARAGE CITY MOTORS Transportation, storage, mail services Burundi GIOBAL Consulting Group s.a Transportation, storage, mail services Burundi TRANSPORTION-SURYEILLANCE-GARDIENNAGE Burundi PRONIANUT PRONIANUT PROTECTION-SURYEILLANCE-GARDIENNAGE Burundi UNITED NATIONS DEVELOPMENT PROGRAM Management and admin services Burundi UNITED NATIONS DEVELOPMENT PROGRAM UNITED NATIONS OEVELOPMENT TO LTD Transportation, storage, mail services Cambodia Amstrong Engineering Co., Ltd Amstrong Engineering Co., Ltd Transp	/ITGC	rkina Faso	MTGC	Environmental services	68,222.32
Burundi ASSOCIATION POUR LA LUMIERE ET LAC Management and admin services Burundi BNURGASH POIlltes and civic affairs services Burundi BUREAU D ETUDES TRAVAUX ROUTIERS AD Building and maintenance services Burundi BURUNDI QUALITY STOYE S.A. Building and maintenance services Burundi CENTRE BURUNDIALITY STOYE S.A. Building and maintenance services Burundi CENTRE BURUNDIALITY STOYE S.A. Building and maintenance services Burundi CENTRE UNIVERSITAIRE DE RECHERCHE D Industrial cleaning services Burundi CENTRE UNIVERSITAIRE DE RECHERCHE D Industrial cleaning services Burundi COTRAC Transportation, storage, mail services Burundi ENGEN-PETROLEUM Fuels and lubricants etc. Burundi ENGEN-PETROLEUM Fuels and lubricants etc. Burundi ETS NDORICIMPA Jean Bosco Management and admin services Burundi ETS NDORICIMPA Jean Bosco Transportation, storage, mail services Burundi GIObal Consulting Group s.a Transportation, storage, mail services Burundi GARAGE CITY MOTORS Transportation, storage, mail services Burundi GIObal Consulting Group s.a Transportation, storage, mail services Burundi GIObal Consulting Group s.a Transportation, storage, mail services Burundi PRONIANUT Industrial cleaning services Burundi PRONIANUT Industrial cleaning services Burundi PROTECTION-SURVEILLANCE-GARDIENNAGE Public order and security services Burundi UNITED NATIONS DEVELOPMENT PROGRAM Politics and civic affairs services Burundi Unspecified Vendor Food and beverage products European Cambodia Amstrong Engineering Co.,Ltd Transportation, storage, mail services Cambodia ECAM SOLUTION CO LTD Transportation, storage, mail services Cambodia PHALLY CHHEANG MANAGEMENT Transportation, storage, mail services Cambodia PHALLY CHHEANG Management and admin services Cambodia SRK RESEARCH AND DEVELOPMENT CO LTD Transportation, storage, mail services Cambodia SY & NTRANSPORT CO L Transportation, storage, mail services Cambodia SY & TRANSPORT CO L Transportation, storage, mail services Cambodia TYY CONSTRUCTION AND TRANSPORT CO L Transportation, storage, mail services Camer	CIETE	rkina Faso	OCIETE BOUTAPA SARL	Farming, fishing equipment	35,685.67
Burundi BANCOBU MCASH BURUNDI GUALITY STOVE S.A. Burundi BURUNDI QUALITY STOVE S.A. Burundi CENTRE BURUNDAIS DE L'INTERNET CBIN Enginering and research services Burundi CENTRE UNIVERSITAIRE DE RECHERCHE D Burundi COTRAC Burundi COTRAC ENGEN-PETROLEUM Fuels and lubricants etc. Burundi ENGEN-PETROLEUM Fuels and lubricants etc. Burundi ENGEN-PETROLEUM Fuels and lubricants etc. Burundi ETS NDORICIMPA Jean Bosco Management and admin services Burundi ETS NDORICIMPA Jean Bosco Transportation, storage, mail services Burundi GARAGE CITY MOTORS Transportation, storage, mail services Burundi GIOBAL Consulting Group s.a Latif Saleh ADAM PROTECTION-SURVEILLANCE-GARDIENNAGE Burundi PROTECTION-SURVEILLANCE-GARDIENNAGE Burundi DINTED NANTIONS DEVELOPMENT PROGRAM PUblic order and security services Burundi UNSPECIFIED YEARD BURUND B	CIETE	rkina Faso	OCIETE BURKINA EQUIPEMENT SA	Services industry equipment	48,648.03
Burundi Burndi CENTRE BURUNDIAS DE L'INTERNET CBIN CENTRE BURUNDIAS DE L'INTERNET CBIN Egineering and research services Burundi CENTRE BURUNDIAS DE L'INTERNET CBIN Engineering and research services Burundi CENTRE BURUNDIAS DE L'INTERNET CBIN Engineering and research services Burundi COTRAC Transportation, storage, mail services Burundi ENGEN-PETROLEUM ENGEN-PETROLEUM Transportation, storage, mail services Burundi ENGEN-PETROLEUM Transportation, storage, mail services Burundi ETS NOORICIMPA Jean Bosco Management and admin services Burundi ETS NOORICIMPA Jean Bosco Transportation, storage, mail services Burundi GARAGE CITY MOTORS Transportation, storage, mail services Burundi GARAGE CITY MOTORS Transportation, storage, mail services Burundi Global Consulting Group s.a Transportation, storage, mail services Burundi PRONIANUT Burundi PRONIANUT PRONIANUT PRONIANUT PRONIANUT PRONIANUT PROTECTION-SURVEILLANCE-GARDIENNAGE Publics and civic affairs services Burundi UNITED NATIONS DEVELOPMENT PROGRAM Politics and civic affairs services Burundi UNITED NATIONS DEVELOPMENT PROGRAM Politics and civic affairs services Burundi UNITED NATIONS DEVELOPMENT PROGRAM Politics and civic affairs services Burundi UNITED NATIONS DEVELOPMENT PROGRAM Politics and civic affairs services Cambodia Amstrong Engineering Co.,Ltd Public sector related services Cambodia ECAM SOLUTION CO LTD Transportation, storage, mail services Cambodia ECAM SOLUTION CO LTD Transportation, storage, mail services Cambodia BASER FREIGHT CAMBODIA CO LTD Transportation, storage, mail services Cambodia SKR RESEARCH AND DEVELOPMENT CO LTD Management and admin services Cambodia SKR RESEARCH AND DEVELOPMENT CO LTD Transportation, storage, mail services Cambodia Transportation, storage, mail services Transportation, storage, mail services Cambodia Transportation, storage, mail services Cambodia Transportation, storage, mail services Transportation, storage, mail services Cambodia Transpor	specifie	rkina Faso	Inspecified Vendor	Food and beverage products	752,629.21
Burundi Burndi CENTRE BURUNDAIS DE L'INTERNET CBIN Engineering and research services Burundi CENTRE UNIVERSITAIRE DE RECHERCHE D Engineering and research services Burundi CENTRE UNIVERSITAIRE DE RECHERCHE D Endit COTRAC Transportation, storage, mail services Burundi ENGEN-PETROLEUM Fuels and lubricants etc. Burundi ENGEN-PETROLEUM Fuels and lubricants etc. Burundi ETS NDORICIMPA Jean Bosco Management and admin services Burundi ETS NDORICIMPA Jean Bosco Management and admin services Burundi GARAGE CITY MOTORS Transportation, storage, mail services Burundi GARAGE CITY MOTORS Transportation, storage, mail services Burundi Global Consulting Group s.a Transportation, storage, mail services Burundi Global Consulting Group s.a Transportation, storage, mail services Burundi PRONIANUT Industrial cleaning services Burundi PRONIANUT Industrial cleaning services Burundi UNITED NATIONS DEVELOPMENT PROGRAM Public order and security services Burundi UNISED NATIONS DEVELOPMENT PROGRAM Public order and security services Burundi Unspecified Vendor Transportation, storage, mail services Burundi Unspecified Vendor Transportation, storage, mail services Burundi DEBURUNDI DEBU	SOCIA		SSOCIATION POUR LA LUMIERE ET L AC	Management and admin services	59,330.68
Burundi Burundi CENTRE BURUNDI QUALITY STOVE S.A. Burundi CENTRE BURUNDAIS DE L'INTERNET CBIN Engineering and research services Burundi CENTRE UNIVERSITAIRE DE RECHERCHE D Industrial cleaning services Burundi COTRAC Fuels and lubricants etc. Burundi ENGEN-PETROLEUM Fuels and lubricants etc. Burundi ENGEN-PETROLEUM Fuels and lubricants etc. Burundi ETS NDORICIMPA Jean Bosco Transportation, storage, mail services Burundi ETS NDORICIMPA Jean Bosco Transportation, storage, mail services Burundi ETS NDORICIMPA Jean Bosco Transportation, storage, mail services Burundi GARAGE CITY MOTORS Transportation, storage, mail services Burundi Global Consulting Group s.a Transportation, storage, mail services Burundi Global Consulting Group s.a Transportation, storage, mail services Burundi PRONIANUT P				Politics and civic affairs services	43,415.62
Burundi CENTRE BURUNDAIS DE L'INTERNET CBIN Industrial cleaning and research services Burundi CENTRE UNIVERSITAIRE DE RECHERCHE DINDUSTRIGUENT INDUSTRIA (CANTRE) IND		rundi		Building and maintenance services	225,099.35
Burundi CCHTRE UNIVERSITAIRE DE RECHERCHE D Industrial cleaning services Burundi COTRAC Transportation, storage, mail services Burundi ENGEN-PETROLEUM Fuels and lubricants etc. Burundi ENGEN-PETROLEUM Transportation, storage, mail services Burundi ENGEN-PETROLEUM Transportation, storage, mail services Burundi ETS NDORICIMPA Jean Bosco Management and admin services Burundi GARAGE CITY MOTORS Transportation, storage, mail services Burundi GARAGE CITY MOTORS Transportation, storage, mail services Burundi GIOBAI Consulting Group s.a Transportation, storage, mail services Burundi GIOBAI CONSULTION SURVEILLANCE-GARDIENNAGE Public order and security services Burundi PRONIANUT Industrial cleaning services Burundi PRONIANUT Industrial cleaning services Burundi UNITED NATIONS DEVELOPMENT PROGRAM Politics and civic affairs services Burundi Unspecified Vendor Food and beverage products Burundi Unspecified Vendor Food and beverage products Burundi ZENITH Transportation, storage, mail services Cambodia Amstrong Engineering Co.,Ltd Public sector related services Cambodia ECAM SOLUTION CO LTD Transportation, storage, mail services Cambodia MASTER FREIGHT CAMBODIA CO LTD Transportation, storage, mail services Cambodia PHALLY CHHEANG Management and admin services Cambodia SBK RESEARCH AND DEVELOPMENT CO LTD Transportation, storage, mail services Cambodia SPAR RESEARCH AND DEVELOPMENT CO L Transportation, storage, mail services Cambodia TKY CONSTRUCTION AND TRANSPORT CO L Transportation, storage, mail services Cambodia TRANSPORT CO, LTD Transportation, storage, mail services Cambodia TRANSPORT CO, LTD Transportation, storage, mail services Cambodia TRANSPORT CO, LTD Transportation, storage, mail services Cambodia TRANSPORT CO, LTD Transportation, storage, mail services Cambodia TRANSPORT CO, LTD Transportation, storage, mail services Cambodia TRANSPORT CO, LTD Transportation, storage, mail services Cambodia TRANSPORT CO, LTD Transportation, storage, mail services Cambodia TRANSPORT CO, LTD Transportation, storage, mail services				<u> </u>	550,000.00
Burundi ENGEN-PETROLEUM Fuels and lubricants etc. Burundi ENGEN-PETROLEUM Fuels and lubricants etc. Burundi ENGEN-PETROLEUM Transportation, storage, mail services Burundi ETS NDORICIMPA Jean Bosco Management and admin services Burundi ETS NDORICIMPA Jean Bosco Transportation, storage, mail services Burundi GARAGE CITY MOTORS Transportation, storage, mail services Burundi GIobal Consulting Group s.a Transportation, storage, mail services Burundi Burundi Latif Saleh ADAM Management and admin services Burundi PRONIANUT Industrial cleaning services Burundi PROTECTION-SURVEILLANCE-GARDIENNAGE Public order and security services Burundi PROTECTION-SURVEILLANCE-GARDIENNAGE Public order and security services Burundi United National United National Devetage products Burundi Unspecified Vendor Food and beverage products Burundi Unspecified Vendor Food and beverage products Burundi Unspecified Vendor Food and beverage products Cambodia Armstrong Engineering Co., Ltd Public sector related services Cambodia ECAM SOLUTION CO LTD IT and communications equipment Cambodia L H A IMPORT EXPORT & TRANSPORTATIO Transportation, storage, mail services Cambodia MASTER FREIGHT CAMBODIA CO LTD Transportation, storage, mail services Cambodia SKIK PHALLY CHHEANG Management and admin services Cambodia SKIK PHALLY CHHEANG Management and admin services Cambodia SKIK PHALLY CHHEANG Management and admin services Cambodia TY & N TRANSPORT CO , LTD Transportation, storage, mail services Cambodia TY CONSTRUCTION AND TRANSPORT CO L Transportation, storage, mail services Cambodia TY Y CONSTRUCTION AND TRANSPORT CO L Transportation, storage, mail services Cameroon APRODEV ASSOCIATION INTERNATIONALE Transportation, storage, mail services Cameroon CAMEROON BUILDING GROUP Transportation, storage, mail services Cameroon CAMEROON BUILDING GROUP Transportation, storage, mail services Cameroon CAMEROON BUILDING GROUP Transportation, storage, mail services Cameroon CAMEROON EVELOPMENT Motor vehicles and parts Cameroon DAK SERVICES Transportation, storage, ma					49,455.52
Burundi ENGEN-PETROLEUM Transportation, storage, mail services Burundi ENGEN-PETROLEUM Transportation, storage, mail services Burundi ETS NDORICIMPA Jean Bosco Management and admin services Burundi ETS NDORICIMPA Jean Bosco Transportation, storage, mail services Burundi GARAGE CITY MOTORS Transportation, storage, mail services Burundi GARAGE CITY MOTORS Transportation, storage, mail services Burundi GIObal Consulting Group s.a Transportation, storage, mail services Burundi Latif Saleh ADAM Management and admin services Burundi PROTECTION-SURVEILLANCE-GARDIENNAGE Public order and security services Burundi UNITED NATIONS DEVELOPMENT PROGRAM Politics and civic affairs services Burundi UNITED NATIONS DEVELOPMENT PROGRAM Politics and civic affairs services Burundi Unspecified Vendor Food and beverage products Enundi ZENITH Transportation, storage, mail services Cambodia Armstrong Engineering Co.,Ltd Public sector related services Cambodia ECAM SOLUTION CO LTD IT and communications equipment L H A IMPORT EXPORT & TRANSPORTATIO Transportation, storage, mail services Cambodia MASTER FREIGHT CAMBODIA CO LTD Transportation, storage, mail services Cambodia SIK RESEARCH AND DEVELOPMENT CO LTD Management and admin services Cambodia SIK RESEARCH AND DEVELOPMENT CO LTD Management and admin services Cambodia TYY CONSTRUCTION AND TRANSPORT CO L Transportation, storage, mail services Cambodia TYY CONSTRUCTION AND TRANSPORT CO L Transportation, storage, mail services Cambodia TYY CONSTRUCTION AND TRANSPORT CO L Transportation, storage, mail services Cambodia TYY CONSTRUCTION NIDTENNATIONALE Transportation, storage, mail services Cameroon APRODEV ASSOCIATION INTERNATIONALE Transportation, storage, mail services Cameroon CAMEROON BUILDING GROUP Transportation, storage, mail services Cameroon CAMEROON BUILDING GROUP Transportation, storage, mail services Cameroon CAMEROON BUILDING GROUP Transportation, storage, mail services Cameroon CAMEROON BUILDING GROUP Transportation, storage, mail services Cameroon CAMEROON CAMEROON Public cec				Ţ.	79,824.78
Burundi ENGEN-PETROLEUM Transportation, storage, mail services Burundi ETS NDORICIMPA Jean Bosco Management and admin services Burundi ETS NDORICIMPA Jean Bosco Transportation, storage, mail services Burundi GARAGE CITY MOTORS Transportation, storage, mail services Burundi Global Consulting Group s.a Transportation, storage, mail services Burundi Global Consulting Group s.a Transportation, storage, mail services Burundi PRONIANUT Industrial cleaning services Burundi PRONIANUT Industrial cleaning services Burundi PROTECTION-SURVEILLANCE-GARDIENNAGE Public order and security services Burundi UniTED NATIONS DEVELOPMENT PROGRAM Politics and civic affairs services Burundi Unspecified Vendor Food and beverage products Burundi ZENITH Transportation, storage, mail services Cambodia Armstrong Engineering Co.,Ltd Public sector related services Cambodia ECAM SOLUTION CO LTD Transportation, storage, mail services Cambodia ECAM SOLUTION CO LTD Transportation, storage, mail services Cambodia MASTER FREIGHT CAMBODIA CO LTD Transportation, storage, mail services Cambodia BRK RESEARCH AND DEVELOPMENT CO LTD Management and admin services Cambodia SBK RESEARCH AND DEVELOPMENT CO LTD Transportation, storage, mail services Cambodia TKY CONSTRUCTION AND TRANSPORT CO L Cambodia TKY CONSTRUCTION AND TRANSPORT CO L Cambodia TKY CONSTRUCTION AND TRANSPORT CO L Cambodia TKY CONSTRUCTION AND TRANSPORT CO L Cambodia TKY CONSTRUCTION AND TRANSPORT CO L Cambodia TKY CONSTRUCTION AND TRANSPORT CO L Cameroon APRODEV ASSOCIATION INTERNATIONALE Cameroon CAMEROON BUILDING GROUP CAMEROON GAMEROON Transportation, storage, mail services Cameroon CAMEROON BUILDING GROUP CAMEROON GAMEROON Fransportation, storage, mail services Cameroon CAMEROON GAMEROON CAMEROON GAMEROON CAMEROON GAMEROON CAMEROON GAMEROON CAMEROON GAMEROON CAMEROON CAMERO					49,823.31
Burundi ETS NDORICIMPA Jean Bosco Management and admin services Burundi ETS NDORICIMPA Jean Bosco Transportation, storage, mail services Burundi GARAGE CITY MOTORS Transportation, storage, mail services Burundi Global Consulting Group s.a Transportation, storage, mail services Burundi Latif Saleh ADAM Management and admin services Burundi PRONIANUT Industrial Industrial cleaning services Burundi PROTECTION-SURVEILLANCE-GARDIENNAGE Public order and security services Burundi UNITED NATIONS DEVELOPMENT PROGRAM Politics and civic affairs services Burundi Unspecified Vendor Politics and civic affairs services Burundi ZENITH Transportation, storage, mail services Burundi ZENITH Transportation, storage, mail services Cambodia Armstrong Engineering Co.,Ltd Public sector related services Cambodia ECAM SOLUTION CO LTD Transportation, storage, mail services Cambodia HAMPORT EXPORT & TRANSPORTATIO Transportation, storage, mail services Cambodia MASTER FREIGHT CAMBODIA CO LTD Transportation, storage, mail services Cambodia SBK RESEARCH AND DEVELOPMENT CO LTD Management and admin services Cambodia SBK RESEARCH AND DEVELOPMENT CO LTD Transportation, storage, mail services Cambodia SOKLY Transportation, storage, mail services Cambodia TKY CONSTRUCTION AND TRANSPORT CO L Transportation, storage, mail services Cambodia TKY CONSTRUCTION AND TRANSPORT CO L Transportation, storage, mail services Cambodia TKY CONSTRUCTION INTERNATIONALE Transportation, storage, mail services Cameroon APRODEV ASSOCIATION INTERNATIONALE Transportation, storage, mail services Cameroon CAMEROON BUILDING GROUP Transportation, storage, mail services Cameroon CAMEROON BUILDING GROUP Transportation, storage, mail services Cameroon CAMEROON BUILDING GROUP Transportation, storage, mail services Cameroon CAMEROON BUILDING GROUP Transportation, storage, mail services Cameroon CAMEROON GROUP Transportation, storage, mail services Cameroon CAMEROON GROUP Transportation, storage, mail services Cameroon CAMEROON GROUP Transportation, storage, mail services Cameroon					193,757.77
Burundi GARAGE CITY MOTORS Transportation, storage, mail services Burundi GARAGE CITY MOTORS Transportation, storage, mail services Burundi Global Consulting Group s.a Transportation, storage, mail services Burundi Latif Saleh ADAM Management and admin services Industrial cleaning services Burundi PRONIANUT Industrial cleaning services Burundi PROTECTION-SURVEILLANCE-GARDIENNAGE Public order and security services Burundi UNITED NATIONS DEVELOPMENT PROGRAM Politics and civic affairs services Burundi Unspecified Vendor Food and beverage products Burundi Unspecified Vendor Food and beverage products Burundi ZENITH Transportation, storage, mail services Cambodia Armstrong Engineering Co.,Ltd Public sector related services Cambodia ECAM SOLUTION CO LTD IT and communications equipment Cambodia ECAM SOLUTION CO LTD IT and communications equipment Cambodia MASTER FREIGHT CAMBODIA CO LTD Transportation, storage, mail services Cambodia BAMSTER FREIGHT CAMBODIA CO LTD Transportation, storage, mail services Cambodia SOKLY IT and communications equipment Cambodia SOKLY IT and communications equipment Cambodia SOKLY IT and communications equipment Cambodia SOKLY IT and communications equipment Cambodia TKY CONSTRUCTION AND TRANSPORT CO L Transportation, storage, mail services Cambodia TKY CONSTRUCTION AND TRANSPORT CO L Transportation, storage, mail services Cameroon APRODEV ASSOCIATION INTERNATIONALE Transportation, storage, mail services Cameroon BOLLORE AFRICA LOGISTICS Transportation, storage, mail services Cameroon CAMEROON BUILDING GROUP Transportation, storage, mail services Cameroon CAMEROON BUILDING GROUP Transportation, storage, mail services Cameroon CAMEROON BUILDING GROUP Transportation, storage, mail services Cameroon CAMEROON BUILDING GROUP Transportation, storage, mail services Cameroon CAMEROON BUILDING GROUP Transportation, storage, mail services Cameroon CAMEROON BUILDING GROUP Transportation, storage, mail services Cameroon DAK SERVICES Public order and security services Cameroon CAMEROON BUILDING GROUP P					8,676.38
Burundi GARAGE CITY MOTORS Transportation, storage, mail services Burundi Global Consulting Group s.a Transportation, storage, mail services Burundi PRONIANUT Industrial cleaning services Burundi PRONIANUT Industrial cleaning services Burundi PRONIANUT Industrial cleaning services Burundi PROTECTION-SURVEILLANCE-GARDIENNAGE Public order and security services Burundi UNITED NATIONS DEVELOPMENT PROGRAM Politics and civic affairs services Burundi Unspecified Vendor Food and beverage products Burundi ZENITH Transportation, storage, mail services Cambodia Armstrong Engineering Co.,Ltd Public sector related services Cambodia ECAM SOLUTION CO LTD IT and communications equipment Cambodia L H A IMPORT EXPORT & TRANSPORTATIO Transportation, storage, mail services Cambodia MASTER FREIGHT CAMBODIA CO LTD Transportation, storage, mail services Cambodia PHALLY CHHEANG Management and admin services Cambodia SBK RESEARCH AND DEVELOPMENT CO LTD Management and admin services Cambodia SOKLY IT and communications equipment Cambodia TKY CONSTRUCTION AND TRANSPORT CO L Cambodia TKY CONSTRUCTION AND TRANSPORT CO L Cambodia TY & N TRANSPORT CO., LTD Transportation, storage, mail services Cameroon APRODEV ASSOCIATION INTERNATIONALE Transportation, storage, mail services Cameroon Cadise Transportation, storage, mail services Cameroon CAMEROON BUILDING GROUP Transportation, storage, mail services Cameroon CAMITOVOTA Motor vehicles and parts Cameroon CENTRALE D'INSTALLATIONS INDUSTRIEL Transportation, storage, mail services Cameroon CENTRALE D'INSTALLATIONS INDUSTRIEL Transportation, storage, mail services Cameroon DAK SERVICES Public order and security services Cameroon DAK SERVICES Public order and security services Cameroon ENERGY OF CAMEROON Transportation, storage, mail services Cameroon ENERGY OF CAMEROON Transportation, storage, mail services					22,500.00
Burundi Latif Saleh ADAM Management and admin services Burundi Latif Saleh ADAM Management and admin services Burundi PRONIANUT Industrial cleaning services Burundi PRONIANUT Industrial cleaning services Burundi PROTECTION-SURVEILLANCE-GARDIENNAGE Public order and security services Burundi UNITED NATIONS DEVELOPMENT PROGRAM Politics and civic affairs services Burundi Unspecified Vendor Food and beverage products Burundi ZENITH Transportation, storage, mail services Burundi ZENITH Transportation, storage, mail services Cambodia Armstrong Engineering Co.,Ltd Public sector related services Cambodia ECAM SOLUTION CO LTD IT and communications equipment Cambodia ECAM SOLUTION CO LTD Transportation, storage, mail services Cambodia MASTER FREIGHT CAMBODIA CO LTD Transportation, storage, mail services Cambodia MASTER FREIGHT CAMBODIA CO LTD Transportation, storage, mail services Cambodia PHALLY CHHEANG Management and admin services Cambodia SBK RESEARCH AND DEVELOPMENT CO LTD Management and admin services Cambodia SOKLY IT and communications equipment Cambodia TKY CONSTRUCTION AND TRANSPORT CO L Transportation, storage, mail services Cameroon APRODEV ASSOCIATION INTERNATIONALE Transportation, storage, mail services Cameroon BOLLORE AFRICA LOGISTICS Transportation, storage, mail services Cameroon CAMEROON BUILDING GROUP Transportation, storage, mail services Cameroon CAMEROON BUILDING GROUP Transportation, storage, mail services Cameroon CAMEROON BUILDING STOUP Transportation, storage, mail services Cameroon DAK SERVICES Transportation, storage, mail services Cameroon DAK SERVICES Transportation, storage, mail services Cameroon ENERGY OF CAMEROON Transportation, stora					22,500.00
Burundi PRONIANUT Industrial cleaning services Burundi PRONIANUT Industrial cleaning services Burundi PROTECTION-SURVEILLANCE-GARDIENNAGE Public order and security services Burundi UNITED NATIONS DEVELOPMENT PROGRAM Public order and security services Burundi UNITED NATIONS DEVELOPMENT PROGRAM Politics and civic affairs services Burundi Unspecified Vendor Food and beverage products Burundi ZENITH Transportation, storage, mail services Cambodia Armstrong Engineering Co.,Ltd Public sector related services Cambodia ECAM SOLUTION CO LTD IT and communications equipment Cambodia ECAM SOLUTION CO LTD IT and communications equipment Cambodia L H A IMPORT EXPORT & TRANSPORTATIO Transportation, storage, mail services Cambodia MASTER FREIGHT CAMBODIA CO LTD Transportation, storage, mail services Cambodia PHALLY CHHEANG Management and admin services Cambodia SBK RESEARCH AND DEVELOPMENT CO LTD Management and admin services Cambodia SOKLY IT and communications equipment Cambodia TKY CONSTRUCTION AND TRANSPORT CO L Transportation, storage, mail services Cambodia Y & N TRANSPORT CO., LTD Transportation, storage, mail services Cambodia Y & N TRANSPORT CO., LTD Transportation, storage, mail services Cameroon APRODEV ASSOCIATION INTERNATIONALE Transportation, storage, mail services Cameroon BOLLORE AFRICA LOGISTICS Transportation, storage, mail services Cameroon CAMEROON BUILDING GROUP Transportation, storage, mail services Cameroon CAMEROON BUILDING GROUP Transportation, storage, mail services Cameroon CAMI TOYOTA Motor vehicles and parts Cameroon CAMI TOYOTA Transportation, storage, mail services Cameroon DAK SERVICES Public order and security services Cameroon DAK SERVICES Transportation, storage, mail services Cameroon DAK SERVICES Transportation, storage, mail services Cameroon ENERGY OF CAMEROON Transportation, storage, mail services Cameroon ENERGY OF CAMEROON Transportation, storage, mail services					476,212.46 38,105.16
Burundi PRONIANUT Industrial cleaning services Burundi PROTECTION-SURVEILLANCE-GARDIENNAGE Public order and security services Burundi UNITED NATIONS DEVELOPMENT PROGRAM Politics and civic affairs services Burundi Unspecified Vendor Food and beverage products Burundi ZENITH Transportation, storage, mail services Cambodia Armstrong Engineering Co.,Ltd Public sector related services Cambodia ECAM SOLUTION CO LTD IT and communications equipment Cambodia L H A IMPORT EXPORT & TRANSPORTATIO Transportation, storage, mail services Cambodia MASTER FREIGHT CAMBODIA CO LTD Transportation, storage, mail services Cambodia PHALLY CHHEANG Management and admin services Cambodia SBK RESEARCH AND DEVELOPMENT CO LTD Management and admin services Cambodia SOKLY IT and communications equipment Cambodia TKY CONSTRUCTION AND TRANSPORT CO L Cambodia TKY CONSTRUCTION AND TRANSPORT CO L Cambodia Y & N TRANSPORT CO., LTD Transportation, storage, mail services Cameroon APRODEV ASSOCIATION INTERNATIONALE Transportation, storage, mail services Cameroon Cadise Transportation, storage, mail services Cameroon Cadise Transportation, storage, mail services Cameroon CAMEROON BUILDING GROUP Transportation, storage, mail services Cameroon CAMEROON BUILDING GROUP Transportation, storage, mail services Cameroon CAMEROON BUILDING GROUP Transportation, storage, mail services Cameroon CAMEROON BUILDING GROUP Transportation, storage, mail services Cameroon CAMEROON BUILDING GROUP Transportation, storage, mail services Cameroon CAMEROON BUILDING GROUP Transportation, storage, mail services Cameroon CAMEROON BUILDING GROUP Transportation, storage, mail services Cameroon DAK SERVICES Transportation, storage, mail services Cameroon DAK SERVICES Transportation, storage, mail services Cameroon DAK SERVICES Transportation, storage, mail services Cameroon ENERGY OF CAMEROON Transportation, storage, mail services Cameroon ENERGY OF CAMEROON Transportation, storage, mail services					120,000.00
Burundi PROTECTION-SURVEILLANCE-GARDIENNAGE Public order and security services Burundi UNITED NATIONS DEVELOPMENT PROGRAM Politics and civic affairs services Burundi Unspecified Vendor Food and beverage products Burundi ZENITH Transportation, storage, mail services Cambodia Armstrong Engineering Co.,Ltd Public sector related services Cambodia ECAM SOLUTION CO LTD IT and communications equipment Cambodia L H A IMPORT EXPORT & TRANSPORTATIO Transportation, storage, mail services Cambodia MASTER FREIGHT CAMBODIA CO LTD Transportation, storage, mail services Cambodia PHALLY CHHEANG Management and admin services Cambodia SBK RESEARCH AND DEVELOPMENT CO LTD Management and admin services Cambodia SOKLY IT and communications equipment Cambodia TKY CONSTRUCTION AND TRANSPORT CO L Cambodia TKY CONSTRUCTION AND TRANSPORT CO L Cambodia Y & N TRANSPORT CO., LTD Transportation, storage, mail services Cambodia Y & N TRANSPORT CO., LTD Transportation, storage, mail services Cameroon APRODEV ASSOCIATION INTERNATIONALE Transportation, storage, mail services Cameroon Cadise Transportation, storage, mail services Cameroon Cadise Transportation, storage, mail services Cameroon CAMEROON BUILDING GROUP Transportation, storage, mail services Cameroon CAMEROON BUILDING GROUP Transportation, storage, mail services Cameroon CFAO EQUIPMENT Motor vehicles and parts Cameroon CFAO EQUIPMENT Motor vehicles and parts Cameroon DAK SERVICES Public order and security services Cameroon DAK SERVICES Transportation, storage, mail services Cameroon DAK SERVICES Transportation, storage, mail services Cameroon ENERGY OF CAMEROON Transportation, storage, mail services				•	98,528.29
Burundi UNITED NATIONS DEVELOPMENT PROGRAM Politics and civic affairs services Burundi Unspecified Vendor Food and beverage products Burundi ZENITH Transportation, storage, mail services Cambodia Armstrong Engineering Co.,Ltd Public sector related services Cambodia ECAM SOLUTION CO LTD IT and communications equipment Cambodia L H A IMPORT EXPORT & TRANSPORTATIO Transportation, storage, mail services Cambodia MASTER FREIGHT CAMBODIA CO LTD Transportation, storage, mail services Cambodia PHALLY CHHEANG Management and admin services Cambodia SBK RESEARCH AND DEVELOPMENT CO LTD Management and admin services Cambodia SOKLY IT and communications equipment Cambodia SOKLY IT and communications equipment Cambodia TKY CONSTRUCTION AND TRANSPORT CO L Transportation, storage, mail services Cameroon APRODEV ASSOCIATION INTERNATIONALE Transportation, storage, mail services Cameroon BOLLORE AFRICA LOGISTICS Transportation, storage, mail services Cameroon Cadise Transportation, storage, mail services Cameroon CAMEROON BUILDING GROUP Transportation, storage, mail services Cameroon CAMEROON BUILDING GROUP Transportation, storage, mail services Cameroon CAMI TOYOTA Motor vehicles and parts Cameroon CFAO EQUIPMENT Motor vehicles and parts Cameroon DAK SERVICES Public order and security services Cameroon DAK SERVICES Transportation, storage, mail services Cameroon DAK SERVICES Transportation, storage, mail services Cameroon ENERGY OF CAMEROON Transportation, storage, mail services Cameroon DAK SERVICES Transportation, storage, mail services Cameroon DAK SERVICES Transportation, storage, mail services Cameroon DAK SERVICES Transportation, storage, mail services Cameroon ENERGY OF CAMEROON Transportation, storage, mail services					74,006.02
Burundi Unspecified Vendor Food and beverage products Burundi ZENITH Transportation, storage, mail services Cambodia Armstrong Engineering Co.,Ltd Public sector related services Cambodia ECAM SOLUTION CO LTD IT and communications equipment Cambodia L H A IMPORT EXPORT & TRANSPORTATIO Transportation, storage, mail services Cambodia MASTER FREIGHT CAMBODIA CO LTD Transportation, storage, mail services Cambodia PHALLY CHHEANG Management and admin services Cambodia SBK RESEARCH AND DEVELOPMENT CO LTD Management and admin services Cambodia SOKLY IT and communications equipment Cambodia SOKLY IT and communications equipment Cambodia TKY CONSTRUCTION AND TRANSPORT CO L Transportation, storage, mail services Cambodia Y & N TRANSPORT CO., LTD Transportation, storage, mail services Cameroon APRODEV ASSOCIATION INTERNATIONALE Transportation, storage, mail services Cameroon BOLLORE AFRICA LOGISTICS Transportation, storage, mail services Cameroon Cadise Transportation, storage, mail services Cameroon CAMEROON BUILDING GROUP Transportation, storage, mail services Cameroon CAMI TOYOTA Motor vehicles and parts Cameroon CFAO EQUIPMENT Motor vehicles and parts Cameroon DAK SERVICES Public order and security services Cameroon DAK SERVICES Transportation, storage, mail services Cameroon ENERGY OF CAMEROON Transportation, storage, mail services Cameroon ENERGY OF CAMEROON Transportation, storage, mail services				•	186,819.13
Burundi ZENITH Transportation, storage, mail services Cambodia Armstrong Engineering Co.,Ltd Public sector related services Cambodia ECAM SOLUTION CO LTD IT and communications equipment Cambodia L H A IMPORT EXPORT & TRANSPORTATIO Transportation, storage, mail services Cambodia MASTER FREIGHT CAMBODIA CO LTD Transportation, storage, mail services Cambodia PHALLY CHHEANG Management and admin services Cambodia SBK RESEARCH AND DEVELOPMENT CO LTD Management and admin services Cambodia SOKLY IT and communications equipment Cambodia TKY CONSTRUCTION AND TRANSPORT CO L Transportation, storage, mail services Cambodia Y & N TRANSPORT CO., LTD Transportation, storage, mail services Cameroon APRODEV ASSOCIATION INTERNATIONALE Transportation, storage, mail services Cameroon BOLLORE AFRICA LOGISTICS Transportation, storage, mail services Cameroon Cadise Transportation, storage, mail services Cameroon CAMEROON BUILDING GROUP Transportation, storage, mail services Cameroon CAMI TOYOTA Motor vehicles and parts Cameroon CENTRALE D'INSTALLATIONS INDUSTRIEL IT and communications equipment Cameroon DAK SERVICES Public order and security services Cameroon DAK SERVICES Transportation, storage, mail services Cameroon DAK SERVICES Transportation, storage, mail services Cameroon DAK SERVICES Transportation, storage, mail services Cameroon DAK SERVICES Transportation, storage, mail services Cameroon ENERGY OF CAMEROON Transportation, storage, mail services Cameroon ENERGY OF CAMEROON Transportation, storage, mail services					2,179,959.48
Cambodia Armstrong Engineering Co.,Ltd Public sector related services Cambodia ECAM SOLUTION CO LTD IT and communications equipment Cambodia L H A IMPORT EXPORT & TRANSPORTATIO Transportation, storage, mail services Cambodia MASTER FREIGHT CAMBODIA CO LTD Transportation, storage, mail services Cambodia PHALLY CHHEANG Management and admin services Cambodia SBK RESEARCH AND DEVELOPMENT CO LTD Management and admin services Cambodia SOKLY IT and communications equipment Cambodia TKY CONSTRUCTION AND TRANSPORT CO L Transportation, storage, mail services Cambodia TKY CONSTRUCTION AND TRANSPORT CO L Transportation, storage, mail services Cambodia TY & N TRANSPORT CO ., LTD Transportation, storage, mail services Cameroon APRODEV ASSOCIATION INTERNATIONALE Transportation, storage, mail services Cameroon BOLLORE AFRICA LOGISTICS Transportation, storage, mail services Cameroon Cadise Transportation, storage, mail services Cameroon CAMEROON BUILDING GROUP Transportation, storage, mail services Cameroon CAMEROUR SERVICES Transportation, storage, mail services	•		•		38,604.21
ECAM SOLUTION CO LTD IT and communications equipment Cambodia L H A IMPORT EXPORT & TRANSPORTATIO Transportation, storage, mail services Cambodia MASTER FREIGHT CAMBODIA CO LTD Transportation, storage, mail services Cambodia PHALLY CHHEANG Management and admin services Cambodia SBK RESEARCH AND DEVELOPMENT CO LTD Management and admin services Cambodia SOKLY IT and communications equipment Cambodia TKY CONSTRUCTION AND TRANSPORT CO L Transportation, storage, mail services Cambodia Y & N TRANSPORT CO., LTD Transportation, storage, mail services Cameroon APRODEV ASSOCIATION INTERNATIONALE Transportation, storage, mail services Cameroon BOLLORE AFRICA LOGISTICS Transportation, storage, mail services Cameroon Cadise Transportation, storage, mail services Cameroon CAMEROON BUILDING GROUP Transportation, storage, mail services Cameroon CAMI TOYOTA Motor vehicles and parts Cameroon CENTRALE D'INSTALLATIONS INDUSTRIEL IT and communications equipment Cameroon DAK SERVICES Public order and security services Cameroon DAK SERVICES Transportation, storage, mail services Cameroon DAK SERVICES Transportation, storage, mail services Cameroon DAK SERVICES Transportation, storage, mail services Cameroon DAK SERVICES Transportation, storage, mail services Cameroon DAK SERVICES Transportation, storage, mail services Cameroon DAK SERVICES Transportation, storage, mail services Cameroon ENERGY OF CAMEROON Public sector related services Cameroon ENERGY OF CAMEROON Transportation, storage, mail services					37,759.50
Cambodia L H A IMPORT EXPORT & TRANSPORTATIO Transportation, storage, mail services Cambodia MASTER FREIGHT CAMBODIA CO LTD Transportation, storage, mail services Cambodia PHALLY CHHEANG Management and admin services Cambodia SBK RESEARCH AND DEVELOPMENT CO LTD Management and admin services Cambodia SOKLY IT and communications equipment Cambodia TKY CONSTRUCTION AND TRANSPORT CO L Transportation, storage, mail services Cambodia Y & N TRANSPORT CO., LTD Transportation, storage, mail services Cameroon APRODEV ASSOCIATION INTERNATIONALE Transportation, storage, mail services Cameroon BOLLORE AFRICA LOGISTICS Transportation, storage, mail services Cameroon Cadise Transportation, storage, mail services Cameroon CAMEROON BUILDING GROUP Transportation, storage, mail services Cameroon CAMI TOYOTA Motor vehicles and parts Cameroon CENTRALE D'INSTALLATIONS INDUSTRIEL IT and communications equipment Cameroon DAK SERVICES Public order and security services Cameroon DAK SERVICES Transportation, storage, mail services Cameroon DAK SERVICES Transportation, storage, mail services Cameroon DAK SERVICES Transportation, storage, mail services Cameroon DAK SERVICES Transportation, storage, mail services Cameroon DAK SERVICES Transportation, storage, mail services Cameroon DAK SERVICES Transportation, storage, mail services Cameroon ENERGY OF CAMEROON Public sector related services	_				32,525.70
Cambodia PHALLY CHHEANG Management and admin services Cambodia SBK RESEARCH AND DEVELOPMENT CO LTD Management and admin services Cambodia SOKLY IT and communications equipment Cambodia TKY CONSTRUCTION AND TRANSPORT CO L Transportation, storage, mail services Cambodia Y & N TRANSPORT CO., LTD Transportation, storage, mail services Cameroon APRODEV ASSOCIATION INTERNATIONALE Transportation, storage, mail services Cameroon BOLLORE AFRICA LOGISTICS Transportation, storage, mail services Cameroon Cadise Transportation, storage, mail services Cameroon CAMEROON BUILDING GROUP Transportation, storage, mail services Cameroon CAMI TOYOTA Motor vehicles and parts Cameroon CENTRALE D'INSTALLATIONS INDUSTRIEL IT and communications equipment Cameroon CFAO EQUIPMENT Motor vehicles and parts Cameroon DAK SERVICES Public order and security services Cameroon DAK SERVICES Transportation, storage, mail services Cameroon ENERGY OF CAMEROON Public sector related services Cameroon ENERGY OF CAMEROON Transportation, storage, mail services				• •	70,398.52
Cambodia PHALLY CHHEANG Management and admin services Cambodia SBK RESEARCH AND DEVELOPMENT CO LTD Management and admin services Cambodia SOKLY IT and communications equipment Cambodia TKY CONSTRUCTION AND TRANSPORT CO L Transportation, storage, mail services Cambodia Y & N TRANSPORT CO., LTD Transportation, storage, mail services Cameroon APRODEV ASSOCIATION INTERNATIONALE Transportation, storage, mail services Cameroon BOLLORE AFRICA LOGISTICS Transportation, storage, mail services Cameroon Cadise Transportation, storage, mail services Cameroon CAMEROON BUILDING GROUP Transportation, storage, mail services Cameroon CAMI TOYOTA Motor vehicles and parts Cameroon CENTRALE D'INSTALLATIONS INDUSTRIEL IT and communications equipment Cameroon DAK SERVICES Public order and security services Cameroon DAK SERVICES Transportation, storage, mail services Cameroon DAK SERVICES Transportation, storage, mail services Cameroon DAK SERVICES Transportation, storage, mail services Cameroon ENERGY OF CAMEROON Public sector related services Cameroon ENERGY OF CAMEROON Transportation, storage, mail services					114,433.00
Cambodia SOKLY IT and communications equipment Cambodia TKY CONSTRUCTION AND TRANSPORT CO L Transportation, storage, mail services Cambodia Y & N TRANSPORT CO , LTD Transportation, storage, mail services Cameroon APRODEV ASSOCIATION INTERNATIONALE Transportation, storage, mail services Cameroon BOLLORE AFRICA LOGISTICS Transportation, storage, mail services Cameroon Cadise Transportation, storage, mail services Cameroon CAMEROON BUILDING GROUP Transportation, storage, mail services Cameroon CAMI TOYOTA Motor vehicles and parts Cameroon CENTRALE D'INSTALLATIONS INDUSTRIEL IT and communications equipment Cameroon CFAO EQUIPMENT Motor vehicles and parts Cameroon DAK SERVICES Public order and security services Cameroon DAK SERVICES Transportation, storage, mail services Cameroon ENERGY OF CAMEROON Public sector related services Cameroon ENERGY OF CAMEROON Transportation, storage, mail services	HALLY C	mbodia	HALLY CHHEANG		52,000.00
Cambodia TKY CONSTRUCTION AND TRANSPORT CO L Transportation, storage, mail services Y & N TRANSPORT CO., LTD Transportation, storage, mail services Cameroon APRODEV ASSOCIATION INTERNATIONALE Transportation, storage, mail services Cameroon BOLLORE AFRICA LOGISTICS Transportation, storage, mail services Cameroon Cadise Transportation, storage, mail services Cameroon CAMEROON BUILDING GROUP Transportation, storage, mail services Cameroon CAMI TOYOTA Motor vehicles and parts Cameroon CENTRALE D'INSTALLATIONS INDUSTRIEL IT and communications equipment Cameroon CFAO EQUIPMENT Motor vehicles and parts Cameroon DAK SERVICES Public order and security services Cameroon DAK SERVICES Transportation, storage, mail services Cameroon DAK SERVICES Transportation, storage, mail services Cameroon ENERGY OF CAMEROON Public sector related services Transportation, storage, mail services Transportation, storage, mail services Cameroon Cameroon ENERGY OF CAMEROON Transportation, storage, mail services	K RESE	ımbodia	BK RESEARCH AND DEVELOPMENT CO LTD	Management and admin services	230,121.39
Cambodia Y & N TRANSPORT CO., LTD Transportation, storage, mail services Cameroon APRODEV ASSOCIATION INTERNATIONALE Transportation, storage, mail services Cameroon BOLLORE AFRICA LOGISTICS Transportation, storage, mail services Cameroon Cadise Transportation, storage, mail services Cameroon CAMEROON BUILDING GROUP Transportation, storage, mail services Cameroon CAMI TOYOTA Motor vehicles and parts Cameroon CENTRALE D'INSTALLATIONS INDUSTRIEL IT and communications equipment Cameroon CFAO EQUIPMENT Motor vehicles and parts Cameroon DAK SERVICES Public order and security services Cameroon DAK SERVICES Transportation, storage, mail services Cameroon ENERGY OF CAMEROON Public sector related services Cameroon ENERGY OF CAMEROON Transportation, storage, mail services	OKLY	mbodia	OKLY	IT and communications equipment	39,800.00
APRODEV ASSOCIATION INTERNATIONALE Transportation, storage, mail services BOLLORE AFRICA LOGISTICS Transportation, storage, mail services Cameroon Cadise Transportation, storage, mail services Cameroon CAMEROON BUILDING GROUP Transportation, storage, mail services Cameroon CAMI TOYOTA Motor vehicles and parts Cameroon CENTRALE D'INSTALLATIONS INDUSTRIEL IT and communications equipment Cameroon CFAO EQUIPMENT Motor vehicles and parts Cameroon DAK SERVICES Public order and security services Cameroon DAK SERVICES Transportation, storage, mail services Cameroon ENERGY OF CAMEROON Public sector related services Cameroon ENERGY OF CAMEROON Transportation, storage, mail services	Y CON	mbodia	KY CONSTRUCTION AND TRANSPORT CO L	Transportation, storage, mail services	35,740.07
Cameroon BOLLORE AFRICA LOGISTICS Transportation, storage, mail services Cameroon Cadise Transportation, storage, mail services Cameroon CAMEROON BUILDING GROUP Transportation, storage, mail services Cameroon CAMI TOYOTA Motor vehicles and parts Cameroon CENTRALE D'INSTALLATIONS INDUSTRIEL IT and communications equipment Cameroon CFAO EQUIPMENT Motor vehicles and parts Cameroon DAK SERVICES Public order and security services Cameroon DAK SERVICES Transportation, storage, mail services Cameroon ENERGY OF CAMEROON Public sector related services Cameroon ENERGY OF CAMEROON Transportation, storage, mail services	& N TRA	mbodia	& N TRANSPORT CO., LTD	Transportation, storage, mail services	53,448.77
Cameroon Cadise Transportation, storage, mail services Cameroon CAMEROON BUILDING GROUP Transportation, storage, mail services Cameroon CAMI TOYOTA Motor vehicles and parts Cameroon CENTRALE D'INSTALLATIONS INDUSTRIEL IT and communications equipment Cameroon CFAO EQUIPMENT Motor vehicles and parts Cameroon DAK SERVICES Public order and security services Cameroon DAK SERVICES Transportation, storage, mail services Cameroon ENERGY OF CAMEROON Public sector related services Cameroon ENERGY OF CAMEROON Transportation, storage, mail services	PRODEV	meroon	PRODEV ASSOCIATION INTERNATIONALE	Transportation, storage, mail services	102,034.38
Cameroon CAMEROON BUILDING GROUP Transportation, storage, mail services Cameroon CAMI TOYOTA Motor vehicles and parts Cameroon CENTRALE D'INSTALLATIONS INDUSTRIEL IT and communications equipment Cameroon CFAO EQUIPMENT Motor vehicles and parts Cameroon DAK SERVICES Public order and security services Cameroon DAK SERVICES Transportation, storage, mail services Cameroon ENERGY OF CAMEROON Public sector related services Cameroon ENERGY OF CAMEROON Transportation, storage, mail services	DLLORE	meroon	OLLORE AFRICA LOGISTICS	Transportation, storage, mail services	3,498,643.60
Cameroon CAMI TOYOTA Motor vehicles and parts Cameroon CENTRALE D'INSTALLATIONS INDUSTRIEL IT and communications equipment Cameroon CFAO EQUIPMENT Motor vehicles and parts Cameroon DAK SERVICES Public order and security services Cameroon DAK SERVICES Transportation, storage, mail services Cameroon ENERGY OF CAMEROON Public sector related services Cameroon ENERGY OF CAMEROON Transportation, storage, mail services	idise	meroon	adise	Transportation, storage, mail services	35,451.07
Cameroon CENTRALE D'INSTALLATIONS INDUSTRIEL IT and communications equipment Cameroon CFAO EQUIPMENT Motor vehicles and parts Cameroon DAK SERVICES Public order and security services Cameroon DAK SERVICES Transportation, storage, mail services Cameroon ENERGY OF CAMEROON Public sector related services Cameroon ENERGY OF CAMEROON Transportation, storage, mail services	MERO	meroon	AMEROON BUILDING GROUP	Transportation, storage, mail services	56,683.46
Cameroon CFAO EQUIPMENT Motor vehicles and parts Cameroon DAK SERVICES Public order and security services Cameroon DAK SERVICES Transportation, storage, mail services Cameroon ENERGY OF CAMEROON Public sector related services Cameroon ENERGY OF CAMEROON Transportation, storage, mail services	AMI TOY	meroon	AMI TOYOTA	Motor vehicles and parts	219,171.43
Cameroon DAK SERVICES Public order and security services Cameroon DAK SERVICES Transportation, storage, mail services Cameroon ENERGY OF CAMEROON Public sector related services Cameroon ENERGY OF CAMEROON Transportation, storage, mail services	ENTRAL	meroon	ENTRALE D'INSTALLATIONS INDUSTRIEL	IT and communications equipment	123,218.06
Cameroon DAK SERVICES Transportation, storage, mail services Cameroon ENERGY OF CAMEROON Public sector related services Cameroon ENERGY OF CAMEROON Transportation, storage, mail services				•	143,878.52
Cameroon ENERGY OF CAMEROON Public sector related services Cameroon ENERGY OF CAMEROON Transportation, storage, mail services				·	293,484.39
Cameroon ENERGY OF CAMEROON Transportation, storage, mail services					50,487.22
1 7 97					28,007.50
					4,811.10
Cameroon Ets CBE/BD Industrial cleaning services				Ţ.	46,517.98
Cameroon ETS DECONKA Transportation, storage, mail services					37,894.67
Cameroon ETS DRALYX Transportation, storage, mail services					33,999.35
Cameroon ETS Hamadou Bachirou Transportation, storage, mail services					490,387.04
Cameroon ETS INNOVANTE CONSTRUCTION Building and maintenance services				<u> </u>	45,582.27
Cameroon ETS INNOVANTE CONSTRUCTION Transportation, storage, mail services					91,649.63
Cameroon ETS NZUDIE JEAN CLAUDE Transportation, storage, mail services					307,320.73
Cameroon GETMA Cameroun Transportation, storage, mail services					308,077.39
Cameroon LES AEROPORTS DU CAMEROUN S.A (ADC) Transportation, storage, mail services Cameroon MANU CYCLE Domestic appliances and electronics			, ,		67,345.92 53,496.56



Location of supplier WFP continued	Supplier name	Category description	PO value (USD)
Cameroon	MANU CYCLE	Motor vehicles and parts	85,528.56
Cameroon	MATRIX TELECOMS SA	Engineering and research services	54,807.97
Cameroon	MTN Camerroon LTD	IT and communications equipment	86,458.89
Cameroon	MTN Camerroon LTD	Politics and civic affairs services	31,021.13
Cameroon	SIMTECH-3D SARL	Electrical systems components	21,320.82
Cameroon Cameroon	SIMTECH-3D SARL SOCIETE DE COMMERCE DE REPRESENTATI	IT and communications equipment Transportation, storage, mail services	21,320.82 432,865.63
Cameroon	TOTAL CAMEROUN	Fuels and lubricants etc.	146,751.65
Cameroon	TOTAL CAMEROUN	Transportation, storage, mail services	7,438.30
Cameroon	TOURISTIQUE COLIS ET COURRIER EXPRE	Transportation, storage, mail services	372,680.88
Cameroon	TRANSIMEX	Transportation, storage, mail services	1,168,820.58
Cameroon	United Nations Development Programm	Politics and civic affairs services	116,240.60
Cameroon	Unspecified Vendor	Food and beverage products	5,405,190.65
Canada	DUNDEX	Industrial cleaning services	50,000.00
Canada	DUNDEX	Management and admin services	50,000.00
Canada Canada	GUARDIAN HELICOPTERS INC GUARDIAN HELICOPTERS INC	Building and maintenance services	20,000.00
Canada	GUARDIAN HELICOPTERS INC	Financial and insurance services Transportation, storage, mail services	21,760.69 1,808,955.61
Canada	Medgate Inc.	Industrial cleaning services	93,000.00
Canada	Medgate Inc.	IT and communications equipment	183,482.77
Canada	MIST MOBILITY INTEGRATED SYSTEMS TE	Transportation, storage, mail services	3,163,321.27
Canada	PORTSERV International Ltd	Transportation, storage, mail services	2,201,573.83
Canada	SUPLAY INC	Farming, fishing equipment	179,774.82
Canada	TECHNOLOGIES DEVALTO INC	Management and admin services	625,500.00
Canada	Universalia Management Group Ltd	Management and admin services	474,678.00
Canada	Unspecified Vendor	Food and beverage products	16,947,763.00
Canada Canada	VOTO MOBILE INC VOYAGEUR AIRWAYS LIMITED	Management and admin services Building and maintenance services	35,673.00 20,000.00
Canada	VOYAGEUR AIRWAYS LIMITED	Transportation, storage, mail services	1,219,260.90
Canada	WHAT WORLD STRATEGIES LTD	Management and admin services	74,625.00
Central African Republic	ASECNA	Public sector related services	11,046.51
Central African Republic	ASECNA	Transportation, storage, mail services	186,705.11
Central African Republic	AVIATION HANDLING SERVICES-CENTRAFR	Transportation, storage, mail services	115,592.68
Central African Republic	BOLLORE AFRICA LOGISTICS	Transportation, storage, mail services	1,232,812.54
Central African Republic	Densic Auto Parts	Power generation machinery	48,283.11
Central African Republic	ETS BOWEYA ISOTO	Transportation, storage, mail services	49,007.20
Central African Republic	ETS DROSIER CONSEIL	Security and safety equipment	33,137.94
Central African Republic Central African Republic	ETS JEBN ETS VAPA	Transportation, storage, mail services Transportation, storage, mail services	46,135.23 45,793.06
Central African Republic	FOX SECURITE	Public order and security services	68,622.26
Central African Republic	GETMA Cameroun	Transportation, storage, mail services	1,668,470.50
Central African Republic	IMRIMERIE CENTRAFRICAINE	Politics and civic affairs services	78,378.68
Central African Republic	MAISON VGF INTERNATIONALE DU BTP	Transportation, storage, mail services	121,311.13
Central African Republic	NOVACOM SERVICES	Transportation, storage, mail services	37,532.88
Central African Republic	ORANGE CENTRAFRIQUE	Engineering and research services	34,587.65
Central African Republic	Papeterie le Dauphin Royal	Management and admin services	31,186.27
Central African Republic Central African Republic	PNUD PNUD	Politics and civic affairs services Public order and security services	41,851.70 46,836.00
Central African Republic	PNUD	Transportation, storage, mail services	15,448.94
Central African Republic	POWERS SECURITE	Public order and security services	107,455.43
Central African Republic	POWERS SECURITE	Security and safety equipment	46,000.00
Central African Republic	RESIDENCES ANDRE LEMONNIER	Public sector related services	91,409.96
Central African Republic	Securite Centrafricaine de Gardienn	Transportation, storage, mail services	212,456.36
Central African Republic	TOTAL CENTRAFRIQUE	Fuels and lubricants etc.	994,355.52
Central African Republic	TRANSIMEX CENTRAFRIQUE	Industrial cleaning services	31,993.58
Central African Republic	UNION FAIT LA FORCE	Building and maintenance services	33,346.07
Central African Republic	UNION FAIT LA FORCE	Transportation, storage, mail services	72,578.30
Central African Republic Central African Republic	UNIVERSAL SALES MEDIA Unspecified Vendor	Editorial, design, graphic services Food and beverage products	47,963.14 90,834.88
Chad	ABAKAR MOUSSA Chaffa	Transportation, storage, mail services	33,945.26
Chad	AIRTEL	Engineering and research services	192,086.87
Chad	Al Tanmya	Transportation, storage, mail services	126,423.61
Chad	ASECNA	Transportation, storage, mail services	274,026.38
Chad	BOLLORE AFRICA LOGISTICS	Transportation, storage, mail services	8,382,996.97
Chad	CFAO Motors	Motor vehicles and parts	41,979.75
Chad	CHUTO and FRERES	Building and maintenance services	50,877.26
Chad	Climatchad	Distribution equipment	48,873.35
Chad	COPGARD	Management and admin services	164,945.29
Chad Chad	Diagnose Auto DJIBERA TRANSPORT ROUTIER DTR	Transportation, storage, mail services Transportation, storage, mail services	35,087.66 182,769.44
Chad	EMPLOI SERVICE TCHAD	Transportation, storage, mail services	221,346.79
Chad	ENTREPRISE LE ROC SARL	Building and maintenance services	30,595.08
Chad	ETS GUINASSOU	Transportation, storage, mail services	36,146.64
Chad	ETS KHALIL ALI MAHAMAT (EKAM)	Transportation, storage, mail services	60,613.14
Chad	GARANTIE SECURITE PRIVEE	Public order and security services	408,720.28
Chad	GARANTIE SECURITE PRIVEE	Transportation, storage, mail services	75,345.76
Chad	KAIBO	Transportation, storage, mail services	219,912.45
Chad	Le Balai Magique	Industrial cleaning services	331,052.46
Chad	Libya Oil CHAD S.A.	Fuels and lubricants etc.	832,532.89
Chad	LOGISTICS INTERNATIONAL	Transportation, storage, mail services	82,235.61
Chad	MAHAMAT ABBA MALLOUM	Transportation, storage, mail services	44,315.88 33 577 56
Chad Chad	MAHAMAT CHERIF MAHAMAT MALACK Sarl	Transportation, storage, mail services Building and maintenance services	33,577.56 162,553.23
Chad	MALACK Sarl	Security and safety equipment	45,121.67
	L. 1011 Guil	sam, and sam, oquipmont	10,121.07



Date	N. S. G. E. E NOUVELLE SOLIFIE CONERA PAPETERIS SALAMA PARETERIS SALAMA PARETE	Location of supplier WFP continued	Supplier name	Category description	PO value (USD)
Description	N. S. G. E. E NOUVELLE SOLITÉ CENERA PAPETERIS SAJAMA PARTETIS SAJAMA PART		N.S.G.E.E - NOUVELLE SOCIETE GENERA	Building and maintenance services	30.993.88
Dead	PAPE TERIE SALAMA Office equipment 2,9,312.03 PAPE TERIE SALAMA SOCIET SOCIETÉ GENERALE DE CONSTRU Transportation, storage, mai services 65,588.00 Sines sain Construction Constructi			-	
PAPETERIS SALAMA Softer SOCIET GENERALE DE CONSTRUC Chad Softer SOCIET GENERALE DE CONSTRUC Chad Softer SOCIET GENERALE DE CONSTRUC Chad Softer SOCIET CONTRAT Transportation, storage, mail services SOCIET CONTRAT Chad Chad SOCIET CONTRAT Chad Chad Chad Chad Chad Chad Chad Chad	PAPETERIE SALAMA Services inclusive southment 29.943.61	Chad	PAPETERIE SALAMA	Laboratory and testing equipment	3,307.84
Data	SCICET SOLIETE GENERALE DE CONSTRUC Transportation, storage, mail services 193,807.95	Chad	PAPETERIE SALAMA	Office equipment	24,312.63
Chad Sness earl Public order and security services 193.6 Chad SOCIETE CONTRAT Transportation, storage, mail services 257.6 Chad SOCIETE CONTRAT Transportation, storage, mail services 277.6 Chad SOCIETE CONTRAT Transportation, storage, mail services 277.6 Chad SOCIETE CONTRAT Transportation, storage, mail services 278.6 Chad SOCIETE CONTRAT Transportation, storage, mail services 278.6 Chad SOCIETE CONTRAT TRANSPORTATION SOCIETE TRANS	Strate and Public order and security services 193,807-30	Chad	PAPETERIE SALAMA	Services industry equipment	28,943.61
Charle	Sanas.asi				
Chaid SOCIETE CONTRAT Transportation, stronge, mail services 88.0 Chaid Societe Nationale del Electricities Public sector residuel services 88.0 Chaid SOCIATE TAMODYE Transportation, stronge, mail services 44.4 Chaid SOCIATE TAMODYE Transportation, stronge, mail services 14.2 Chaid SOCIATE TAMODYE Transportation, stronge, mail services 14.2 Chaid SOCIATE TAMODYE TRANSPORTATION SOCIETY TAMODY TRANSPORTATION SOCIETY TAMODY TRANSPORTATION SOCIETY TAMODY TRANSPORTATION SOCIETY TRAN	SOCIETE CONTRAT Transportation, atorage, mail services 60.0073			•	
Obad SOCIETE TARROTOYE Transportation, storage, mail services 4.44. Chad SOCIETE TARROTOYE Transportation, storage, mail services 4.44. Chad SOCIETE TARROTOYE Transportation, storage, mail services 4.46. Chad SOLAM Fransport Routier Gavye Transportation, storage, mail services 4.67. Chad SIR Transport Routier Gavye Transportation, storage, mail services 1.02. Chad TOLAM Marketing Trhad TOLAM International Congress Transportation, storage, mail services 1.02. Chad TRAMES SARI, Transportation, storage, mail services 1.02. Chad Transport Routier Gavye Transportation, storage, mail services 1.02. Chad Transport Routier Tarrotoy Transportation, storage, mail services 1.03. Chad Transport Routier Tarrotoy Transportation, storage, mail services 1.03. Chad Transport Routier Transport Routier Tarrotoy Transportation, storage, mail services 1.03. Chad Unscorded Venoce Chad Unscorded Venoce Chad ECLAN-ECONOMIC COMMISSION FOR LATIN ELGUARD and transportation, storage, mail services 1.04. China ELGUAR, ELGUAR HIVE YE AUTOROTUE T Routing Transportation, storage, mail services 1.04. China ELGUAR, ELGUAR HIVE YE AUTOROTUE T Routing Transportation, storage, mail services 1.04. China ELGUAR, ELGUAR HIVE YE AUTOROTUE T Routing Transportation, storage products 1.05. China ELGUAR HIVE YE AUTOROTUE T Routing Transportation and Electric Transportation, storage products 1.05. China ELGUAR HIVE YE AUTOROTUE T Routing Transportation and Electric Transportation and training services 1.07. China ELGUAR HIVE YE AUTOROTUE T Routing Transportation and Electric Transportation and training services 1.07. China ELGUAR HIVE YEAR AUTOROTUE T Routing Transportation and Electric Transportation and training services 1.07. China ELGUAR HIVE YEAR AUTOROTUE T Routing Transportation and training services 1.07. China ELGUAR HIVE YEAR AUTOROTUE T ELGUAR HIVE YEAR AUTOROTUE T ELGUAR HIVE YEAR AUTOROTUE T ELGUAR HIVE YEAR AUTOROTUE T ELGUAR HIVE YEAR AUTOROTUE T ELGUAR HIVE YEAR AUTOROTUE T ELGUAR HIVE YEAR AUTOROTUE T ELGUAR HIVE YEAR AUTOROTUE T ELGUAR HI	Society March Society Society Society Society Transportation, storage, mail services 4.617.31			• • •	
Chaid SOCIETE TANDOYE Transportation, storage, mail services 142,	SOCIETE TANDOYE Transportation, storage, mail services 144,776.58				
Chad	SOKACOGET SARL Transportation, storage, mail services 14.2766 aprivation Services industry equipment 4.6,528.15 SPP TCHAD SA Fuels and lubricants etc. 369.909.84 Stel Transport Routier Caraye Transportation, storage, mail services 269.909.84 TCHAD HANDLING SERVICES Transportation, storage, mail services 10,269.71 TRAMES SARI. Transport Routier Transportation, storage, mail services 10,269.71 TRAMES SARI. Transportation, storage, mail services 34,520.00 UNDP TCHAD Politice and vice fairs services 34,820.00 UNSP TCHAD Politice and vice fairs services 34,820.00 UNSP TCHAD Politice and vice fairs services 34,867.36 Unspecified Vendor Fold of the service of the services 44,512.00 ELLANCE/COMINC COMMISSION FOR LATIN Education and training services 20,000.00 ELLANCE/COMINC COMMISSION FOR LATIN Motor vehicle and parts 42,000.00 ELLANCE/COMINC COMMISSION FOR LATIN Motor vehicle and parts 42,000.00 UNDER TCHAD Politice Fold of the service of the services 34,500.00 ELLANCE/COMINC COMMISSION FOR LATIN Education and training services 227,003.54 ELLANCE/COMINC COMMISSION FOR LATIN Education and training services 227,003.54 ELLANCE/COMINC COMMISSION FOR LATIN Education and training services 227,003.54 ELLANCE/COMINC COMPANI AND FOR LATIN Education and training services 227,003.54 EDANDONO, JIPHUT FADROR COL LTD Material handling machinery 171,247.50 EDANDONO, JIPHUT FADROR COL LTD Material handling machinery 171,247.50 EDANDONO, JIPHUT FADROR COL LTD Material handling machinery 171,247.50 EDANDONO, JIPHUT FADROR COL LTD Material handling machinery 10,003.51 EDANDONO, JIPHUT FADROR COL LTD Material handling machinery 10,003.51 EDANDONO, JIPHUT FADROR COL LTD Material handling machinery 10,003.51 EDANDONO, JIPHUT FADROR COL LTD Material handling machinery 10,003.51 EDANDONO, JIPHUT FADROR COL LTD Material handling machinery 10,000.51 EDANDONO, JIPHUT FADROR COL LTD				
Chad	Soluze International de Production Services industry equipment 46,6281 Sept TCHAD PASCO Fuels and Unitroriants lect. 838,900.96 Sept Transport Routin Carraye Transportation, storage, mail services 82,500,38 TCHAD HANDLING SERVICES Transportation, storage, mail services 10,684,915 TCHAD HANDLING SERVICES Transportation, storage, mail services 10,684,915 TCHAD HANDLING SERVICES Transportation, storage, mail services 1,684,915 TCHAD HANDLING SERVICES Transportation, storage, mail services 33,687,932 TCHAD HANDLING SERVICES Transportation, storage, mail services 31,887,933 TCHAD HANDLING SERVICES TCHAD HANDLING S				
Chaid SPP TCHAD SA Fulia and lubricantia etc. 399, Chaid TCHAD HANDLING SERVICES Transportation, storage, mail services 102, Chaid TCHAD HANDLING SERVICES Transportation, storage, mail services 102, Chaid TCHAD HANDLING SERVICES Transportation, storage, mail services 102, Chaid TRANSES SARL Transportation, storage, mail services 333, Chaid TANSES SARL Transportation, storage, mail services 334, Chaid UNDP-TCHAD Politics and civic affairs services 344, Chaid UNDP-TCHAD Politics and civic affairs services 349, Chaid UNDP-TCHAD Politics and civic affairs services 349, Chaid ECALOGEOCOMMC COMMISSION FOR LATIN Chaid and services 349, Chaid ECALOGEOCOMMC COMMISSION FOR LATIN Chaid and services 349, China BELING JIN SHI WE IY & AUTOMOTIVE Laure Chaid and services 349, China BELING JIN SHI WE IY & AUTOMOTIVE Laure Chaid and services 349, China BUILLER FOOD (WUX) CO. LTD Food and beverage products 330, China DANDONS JILL TRADING CO LTD Material handling machinery 171, China DANDONS JILL TRADING CO LTD Material handling machinery 171, China DANDONS JIN-LIT TRADE CO LTD Material handling machinery 171, China DANDONS JIN-LIT TRADE CO LTD Material handling machinery 171, China Dandong Zhongwei Industrial Trading Material handling machinery 171, China Dandong Zhongwei Industrial Trading Material handling machinery 171, China Dandong Zhongwei Industrial Trading Material handling machinery 171, China Dandong Zhongwei Industrial Trading Material handling machinery 171, China Dandong Zhongwei Industrial Company Spots and recreational equipment 50, China Dandong Zhongwei Industrial Company Spots and recreational equipment 50, China Dandong Zhongwei Industrial Company Spots and recreational equipment 50, China Unspecified Vendor Food and beverage products 50, China Dandong Zhongwei Industrial Company Spots and recrea	SPP TCHAD SA Fuels and lubricants etc. 389,909.58 SE Tarsaport Router Carraye Transportation, storage, mail services 25,500.88 TCHAD HANDLING SERVICES Transportation, storage, mail services 100,209.171 Total Markeling Tchad Fuels and tubricants etc. 1,004,910.04 TRAMES SARI. Transportation, storage, mail services 33,429.30 Transport Router Tchaden TRT SARI. Transportation, storage, mail services 34,512.30 UND TOTAL CONTROL COMMISSION FOR LATIN Fuels and tubricants etc. 1,004,910.04 ECLIA-ECOROMIC COMMISSION FOR LATIN Fuels and survives 4,200.070,40 ECLIA-ECOROMIC COMMISSION FOR LATIN Fuels and tubricants every expense 4,200.070,40 ECLIA-ECOROMIC COMMISSION FOR LATIN Fuels and tubricants every expense 4,200.070,40 ECLIA-ECOROMIC COMMISSION FOR LATIN Fuels and tubricants every expense 4,200.070,40 ELIANDER SARIA Fuel AutoMOTIVE T Motor vehicles and parts 34,510.14 Beging Yurpu Mechanic and Electric Transportation, straining services 227,008,34 EVALUATION FOR SARIA Fuels Fuel AutoMOTIVE T Fuel and communications equipment 47,270.95 EVALUATION FOR SARIA Fuels Fuel AutoMOTIVE T Fuel and communications equipment 47,270.95 EVALUATION FOR SARIA Fuels Fuel AutoMOTIVE T Fuel and communications equipment 47,270.95 EVALUATION FOR SARIA Fuels Fuel AutoMOTIVE T Fuel and communications equipment 47,270.95 EVALUATION FOR SARIA Fuel AutoMOTIVE T Fuel and communications equipment 47,270.95 EVALUATION FOR SARIA Fuel AutoMOTIVE T				
Chaid Ste Tramport Routier Garaye	Sel Transport Routier Cararye Transportation, storage, mail services 2,2500 82 TCHAD HANDLING SERVICES Transportation, storage, mail services 10,269 717 Total Marketing Tchad Fusia and lubricants etc. 1,694 916 A4 TRAMES SARI Transport Routier Total Transportation, storage, mail services 3,3429.30 Transport Routier Total Transportation, storage, mail services 34,512,00 UNDP 1-CRAD Transportation, storage, mail services 34,512,00 UNDP 1-CRAD Transportation, storage, mail services 34,500,070 A4 DELAN ECONOMIC COMMISSION FOR LATIN Education Services 4,700,070 A4 DELING, IN SHI WE! YE AUTOMOTIVE T Motor vehicles and print 34,510,14 Beiling Yunpu Mechanic and Electric Frod and beverage products 32,000,000 A4 DELING, IN SHI WE! YE AUTOMOTIVE T Motor vehicles and print 34,510,14 DELING, IN SHI WE! YE AUTOMOTIVE T Motor vehicles and print 34,700,000 A4 DELING, IN SHI WE! YE AUTOMOTIVE T Motor vehicles and print 34,700,000 A4 DELING, IN SHI WE! YE AUTOMOTIVE T Motor vehicles and print 34,700,000 A4 DELING, IN SHI WE! YE AUTOMOTIVE T Motor vehicles and print 34,700 A4 DELING, IN SHI TARDING COL TD Motor vehicles and print 34,700 A4 DELING, IN SHI TARDING COL TD Motor vehicles and print 34,700 A4 DELING, IN SHI TARDING COL TD Motor vehicles and print 34,700 A4 DELING, IN SHI TARDING COL TD Motor vehicles and print 34,700 A4 DELING, IN SHI TARDING COL TD Motor vehicles and print 34,700 A4 DELING, IN SHI TARDING COL TD Motor vehicles and print 34,700 A4 DELING, IN SHI TARDING COL TD Motor vehicles and print 34,700 A4 DELING, IN SHI TARDING COL TD Motor vehicles and print 34,700 A4 DELING, IN SHI TARDING COL TD Motor vehicles and print 34,700 A4 DELING, IN SHI TARDING COL TD Motor vehicles and print 34,700 A4 DELING, IN SHI TARDING COL TD Motor vehicles and print 34,700 A4 DELING, IN SHI TARDING COL TD Motor vehicles and print 34,700 A4 DELING, IN SHI TARDING CO			* * *	
Chaid TOAM MARKeling Tchad Fuels and Unbricants etc. 1,894 Chaid TRAMSS SARL Transportation, storage, mail services 33, 174 Chaid Transport Router Tchaden TRT SARL Transportation, storage, mail services 34, 174 Chaid UNDP - TCHAD Politics and vice affairs services 319, 174 Chaid UNDP - TCHAD Politics and vice affairs services 319, 174 Chaid UNDP - TCHAD Politics and vice affairs services 319, 174 Chaid Chaid UNDP - TCHAD Politics and parts 220, 174 Chaid	Total Marketing Tchad Fuels and lubricants etc. 1.049,4196 TRAMES SARL Transportation, storage, mail services 33,429.30 Transport Router Tchaden TRT SARL Transportation, storage, mail services 34,529.30 Unspecified Vendor Policy and vice affairs services 310,887.35 Policy and vice affairs services 22,000.00 Policy and vice affairs services 20,000.00 Policy and		Ste Transport Routier Garaye		
TRAMES SARIL Transportation, storage, mail services 34.4	TRAMES SARL	Chad	TCHAD HANDLING SERVICES	Transportation, storage, mail services	102,697.17
Chad	Transport Routier Chalden TRT SARL Transportation, storage, mail services 319,887.35	Chad	Total Marketing Tchad	Fuels and lubricants etc.	1,694,916.94
Chad	UNDP -TCHAD		TRAMES SARL	Transportation, storage, mail services	
Chald Unspecified Vendor Food and bewrage products 4,203 China BELING JIN SHI WEI YE AUTOMOTIVE T Motor vehicles and parts 34.4 China BELING JIN SHI WEI YE AUTOMOTIVE T Motor vehicles and parts 34.4 China BUHLER FOOD (WUXI) CO. LTD Food and beverage products 138. China Center of International Cooperation Education and training services 227. China DANDONG JIN LITRADIRS CO. LTD Material handling machinery 173.6 China DANDONG JIN-LUT IRADE CO. LTD Mining and well drilling equipment 173.7 China DANDONG JIN-LUT IRADE CO. LTD Mining and well drilling equipment 173.7 China Dandong Zhorgweis Industrial Trading Rod and well drilling equipment 173.7 China Dandong Zhorgweis Industrial Trading Manger and well drilling equipment 830.0 China Dandong Zhorgweis Industrial Trading Manger and well drilling equipment 93.0 China Dandong Zhorgweis Industrial Trading Manger and well drilling equipment 93.0 China Dandong Zhorgweis Industrial Trading Mang	Unspecified Vendor Food and beverage products 4,203,078		·		
China BEINING NISH HUE YE AUTOMOTIVE Motor vehicles and parts 3.44	ECIAC-ECONOMIC COMMISSION FOR LATIN Education and training services 21,000.00				
China Belijn Yupup Mechanic and Electric T and communications equipment 47.6 China Beling Yupup Mechanic and Electric T and communications equipment 47.6 China BUHLER FOOD (WUXI) CO. LTD Food and beverage products 138.6 China Center of International Cooperation Education and training services 227.6 China DANDONG JILI TRADING CO. LTD Material handling machinery 136.6 China DANDONG JILI TRADING CO. LTD Material handling machinery 171.2 China DANDONG JINHUI TRADE CO. LTD Material handling machinery 171.2 China DANDONG JINHUI TRADE CO. LTD Material handling machinery 193.6 China Dandong Zhongwei Industrial Trading Food and beverage products 30.0 China Dandong Zhongwei Industrial Trading Food and beverage products 30.0 China Dandong Zhongwei Industrial Trading Mining and well drilling equipment 9.0 China Dandong Zhongwei Industrial Trading Mining and well drilling equipment 9.0 China POREIGN ECONOMIC COOPERATION CENTER Education and training services 30.0 China Shangkal Yangfain Industrial Company Spots and recreational equipment 9.0 China UNDP China Unspecified Vendor Food and beverage products 10.388 (Colombia AEROVIA)LES PACIFICO DE BOGOTA S A Education and training services 9.6 Colombia AEROVIA)LES PACIFICO DE BOGOTA S A Education and training services 9.6 Colombia AEROVIA)LES PACIFICO DE BOGOTA S A Transportation, storage, mail services 9.6 Colombia COLTANQUES S AS Transportation, storage, mail services 9.7 Colombia Del Colombia INC Transportation, storage, mail services 9.7 Colombia Del Colombia INC Transportation, storage, mail services 10.2 Colombia COLOMBIA SA MANDERIA SA Management and admin services 10.2 Colombia COLOMBIA SA MANDERS POlitics and crive affairs services 10.2 Colombia COLOMBIA SA MANDERS POlitics and crive affairs services 10.2 Colombia COLOMBIA SA MANDERS POlitics and crive affairs services 10.2 Colombia COLOMBIA SA MANDERS POlitics and crive affairs services 10.2 Colombia COLOMBIA SA MANDERS POlitics and crive affairs services 10.2 Colombia COLOMBIA SA MANDERS POLITICS COLOMBIA SA MANDERS	BEUING JIN SHI WEI YE AUTOMOTIVE T Beiging Yunpu Mechanic and Electric T and communications equipment 4,270.05 BUHLER FOOD (WUXI) CO. LTD Food and beverage products 13,800,00.00 Center of International Cooperation Education and training services 227,093.46 DANDONS JIL TRADING CO LTD Meterial Pandling machinery 136,012.50 DANDONS JINHUI TRADE CO. LTD Meterial Pandling machinery 17,1247.50 DANDONS JINHUI TRADE CO. LTD Meterial Pandling machinery 17,1247.50 DANDONS JINHUI TRADE CO. LTD Meterial Pandling machinery 130,364.60 Dandong Zhongwei Industrial Trading Meterial Pandling machinery 130,364.60 Dandong Zhongwei Industrial Trading Meterial Pandling machinery 130,563.17 Dandong Zhongwei Industrial Trading Meterial Pandling machinery 130,563.17 Dandong Zhongwei Industrial Trading Meterial Pandling neutroners 130,564.60 Dandong Zhongwei Industrial Trading Meterial Pandling neutroners 130,568.60 Shangfieli Windfan Industrial Company Sports and recreational equipment 77,7452.67 UINDE China Management and admin services 39,868.80 Shangfieli Windfan Industrial Company Sports and recreational equipment 77,7452.67 UINDE China Management and admin services 57,419.67 UINDE China Management and admin services 59,604.94 Almagarios SA Transportation, storage, mail services 59,604.94 Almagarios SA Transportation, storage, mail services 57,408.25 Del Colombia NC Transportation, storage, mail services 57,408.25 Del Colombia NC Transportation, storage, mail services 57,408.25 Del Colombia NC Transportation, storage, mail services 50,000.00 ACTED MABULO S A S Management and admin services 132,007.27 UINSpecified Vendor Food and beverage products 123,007.27 UINSpecified Vendor Food and beverage products 132,007.27 UINSpecified Vendor Food and beverage products 132,007.27 UINSPECIFIED FOOD FOOD FOOD FOOD FOOD FOOD FOOD FO		,	· .	
China Belging Yuppu Mechanic and Electric IT and communications equipment 47.7 China BUHLER FOOD (WUXD) C. LTD Food and beverage products 138.1 China Center of International Cooperation Education and saining services 22.7 China DANDONG JINHUI TRADE CO. LTD Material handling machinery 171.2 China DANDONG JINHUI TRADE CO. LTD Mining and well driling equipment 113.1 China Dandong Zhongwei Industrial Trading Food and beverage products 30.0 China Dandong Zhongwei Industrial Trading Mare in American and Park Industrial Trading Food and beverage products 30.0 China Dandong Zhongwei Industrial Trading Mare in American and Park Industrial Trading Mining and well driling equipment 50.0 China Dandong Zhongwei Industrial Trading Mining and well driling equipment 50.0 China Dandong Zhongwei Industrial Trading Mining and well driling equipment 50.0 China Line College Mode College	Beijing Yunpu Mechanic and Electric IT and communications equipment 47,270,95 BUHLER FOOD (WIXI) CO. ITD Food and beverage products 138,000,00 Center of International Cooperation Education and Training services 227,903,54 DANDONG JUL TRADING CO. ITD Material handling machinery 138,012,00 DANDONG JUL TRADING CO. ITD Material handling machinery 17,427,50 DANDONG JINHUI TRADE CO. ITD Material handling machinery 17,427,50 DANDONG JINHUI TRADE CO. ITD Mining and well drilling equipment 113,577,85 Dandong Zhongwel Industrial Trading Food and beverage products 30,304,60 DANDONG JONGWel Industrial Trading Food and beverage products 30,304,60 DANDONG JONGWel Industrial Trading Material handling machinery 30,053,17 Dandong Zhongwel Industrial Trading Material handling machinery 30,053,17 DANDONG JONGWel Industrial Trading Material handling machinery 30,053,17 DANDONG JONGWel Material Trading Material handling machinery 30,053,17 DANDONG JONGWEL MATERIAL STATES AND JONGWEL A			<u> </u>	
China BUHLER FOOD (WUXI) CO. LTD Food and bewarage products 138. China Center of International Cooperation Education and training services 227. China DANDONS JIHU TRADING CO. LTD Material handling machinery 136. China DANDONS JIHU TRADE CO. LTD Marerial handling machinery 137. China DANDONS JIHU TRADE CO. LTD Mining and well drilling equipment 133. China Dandong Zhongwel Industrial Trading Mode and bewrage products 303. China Dandong Zhongwel Industrial Trading Marerial handling machinery 93. China FOREIGN ECONOMIC COOPERATION CENTER Education and training services 39. China Sharpfeli Vargfan Industrial Company Sport and recreational equipment 717. China UNDP China Management and admin services 93. Colombia AEROVIALES PACIFICO DE BOGOTA S A Education and training services 95. Colombia AEROVIALES S AS Transportation, storage, mail services 95. Colombia COLTANGUES S AS Transportation, storage, mail services 115.	BUHLER FOOD (WIXI) CO. LTD			·	
China Center of International Cooperation Education and training services 227.6 China DANDONG JIHAU TRADE CO. LTD Material handing machinery 171.2 China DANDONG JIHHU TRADE CO. LTD Mining and well drilling equipment 171.3 China Dandong Zhongwei Industrial Traiding Food and beverage products 30.3 China Dandong Zhongwei Industrial Traiding Material handing machinery 93.3 China Dandong Zhongwei Industrial Traiding Mining and well drilling equipment 50.7 China POREIGN ECOMMOR COOPERATION CENTER Education and training services 39.8 China Shanghei Yangfan Industrial Company Sports and recreational equipment 77.7 China UNDP China Management and admining services 39.3 China UNDP China Management and admining services 9.5 Colombia AFROYALES PACIFICO DE BOGOTA S A Education and training services 9.5 Colombia AFROYALES PACIFICO DE BOGOTA S A Education and training services 9.5 Colombia AIMagranio S A Transportation, storage, mail services <td>Center of International Cooperation Education and training services 27,003.54 DANDONS JUL TRADING CO LTD Material handling machinery 136,012.50 DANDONS JUN-IUTRADE CO. LTD Material handling machinery 17,1247.50 DANDONS JUN-IUTRADE CO. LTD Mining and well drilling equipment 113,577.85 Dandong Zhongwei Industrial Trading Food and beverage products 30,30,46.00 Dandong Zhongwei Industrial Trading Material handling machinery 93,053.17 Dandong Zhongwei Industrial Trading Material handling machinery 93,053.17 Dandong Zhongwei Industrial Trading Material handling machinery 93,053.17 Dandong Zhongwei Industrial Trading Material handling machinery 93,053.17 Dandong Zhongwei Industrial Trading Material handling machinery 93,053.17 Dandong Zhongwei Industrial Trading Material handling machinery 93,053.17 Dandong Zhongwei Industrial Company Sports and recreational equipment 717,432.67 UNDP China Management and admin services 93,731.97 UNSPECIAL SPACIFICO DE BOGOTA S A Education and training services 95,064.4 Almagrario S.A Transportation, storage, mail services 95,064.4 Almagrario S.A Transportation, storage, mail services 95,064.4 Almagrario S.A Transportation, storage, mail services 97,409.25 Dali Colombia INC Transportation, storage, mail services 97,409.25 Dali Colombia INC Transportation, storage, mail services 97,409.25 Dali Colombia INC Transportation, storage, mail services 115,740.00 NABUCO S.A S Management and admin services 115,740.00 NABUCO S.A S Management and admin services 102,137.81 SQLUCIONES EMPUNTO S.A.S Farming, fathing equipment 12,007.77 Unspecified Vendor Food and beverage products 125,873.88 UNDP COMORES Politics and civic affairs services 100,000.00 NACTED Management and admin services 100,000.00 NACTED Management and admin services 100,000.00 NACTED Management and admin services 100,000.00 NACTED Management and admin services 100,000.00 NACTED Management and admin services 102,301.87 NACTED Management and admin services 102,301.87 NACTED NACTED NACTED NACTED NACTED NACTED NACTED NACTED NACTED NACTE</td> <td></td> <td>, ,</td> <td></td> <td></td>	Center of International Cooperation Education and training services 27,003.54 DANDONS JUL TRADING CO LTD Material handling machinery 136,012.50 DANDONS JUN-IUTRADE CO. LTD Material handling machinery 17,1247.50 DANDONS JUN-IUTRADE CO. LTD Mining and well drilling equipment 113,577.85 Dandong Zhongwei Industrial Trading Food and beverage products 30,30,46.00 Dandong Zhongwei Industrial Trading Material handling machinery 93,053.17 Dandong Zhongwei Industrial Trading Material handling machinery 93,053.17 Dandong Zhongwei Industrial Trading Material handling machinery 93,053.17 Dandong Zhongwei Industrial Trading Material handling machinery 93,053.17 Dandong Zhongwei Industrial Trading Material handling machinery 93,053.17 Dandong Zhongwei Industrial Trading Material handling machinery 93,053.17 Dandong Zhongwei Industrial Company Sports and recreational equipment 717,432.67 UNDP China Management and admin services 93,731.97 UNSPECIAL SPACIFICO DE BOGOTA S A Education and training services 95,064.4 Almagrario S.A Transportation, storage, mail services 95,064.4 Almagrario S.A Transportation, storage, mail services 95,064.4 Almagrario S.A Transportation, storage, mail services 97,409.25 Dali Colombia INC Transportation, storage, mail services 97,409.25 Dali Colombia INC Transportation, storage, mail services 97,409.25 Dali Colombia INC Transportation, storage, mail services 115,740.00 NABUCO S.A S Management and admin services 115,740.00 NABUCO S.A S Management and admin services 102,137.81 SQLUCIONES EMPUNTO S.A.S Farming, fathing equipment 12,007.77 Unspecified Vendor Food and beverage products 125,873.88 UNDP COMORES Politics and civic affairs services 100,000.00 NACTED Management and admin services 100,000.00 NACTED Management and admin services 100,000.00 NACTED Management and admin services 100,000.00 NACTED Management and admin services 100,000.00 NACTED Management and admin services 102,301.87 NACTED Management and admin services 102,301.87 NACTED NACTED NACTED NACTED NACTED NACTED NACTED NACTED NACTED NACTE		, ,		
China DANDONS JINHUI TRADING CO LTD Material handling machinery 134.6 China DANDONS JINHUI TRADE CO LTD Material handling machinery 137.4 China DANDONS JINHUI TRADE CO LTD Mining and well drilling equipment 133.6 China Dandong Zhongwei Industrial Trading Food and beverage products 30.0 China Dandong Zhongwei Industrial Trading Food and beverage products 30.0 China Dandong Zhongwei Industrial Trading Mining and well drilling equipment 50.0 China Dandong Zhongwei Industrial Trading Mining and well drilling equipment 50.0 China Port Company China Dandong Zhongwei Industrial Trading Mining and well drilling equipment 50.0 China Port Company China Management and adminis aervices 39.9 China Shaqida Yangfan Industrial Company Spots and recervational equipment 717.7 China UNDP China UNDP China Management and adminis aervices 93.0 China Management and adminis aervices 93.0 China Management and adminis aervices 95.0 China Management American Management and adminis aervices 95.0 China AEROVIALES PACIFICO DE BOGOTA S A Education and training services 95.0 Chombia AEROVIALES PACIFICO DE BOGOTA S A Education and training services 95.0 Chombia AIMAGEMENT AMERICAN MANAGEMENT AMERICAN	DANDONG JIHLI TRADIS CO LTD Material handling machinery 17;247.50 DANDONG JINHUI TRADE CO LTD Material handling machinery 17;247.50 DANDONG JINHUI TRADE CO LTD Mining and well drilling equipment 13,577.85 Dandong Zhongwel industrial Trading Food and beverage products 30,364.60 Dandong Zhongwel industrial Trading Mining and well drilling equipment 50,729.72 FOREIGN ECONOMIC COOPERATION CENTER Education and training services 39,868.80 Shanghal 4 yangfan industrial Company Sports and recreational equipment 717,432.61 Vinepecified Vendor Long and Vendor Company Sports and recreational equipment 717,432.61 Vinepecified Vendor Company Vinepecified Vendor Company Vinepecified Vendor Vinepecified		,	<u> </u>	
China DANDONG JINHUI TRADE CO. LTD Material handrule quaturent 113.1 China Dandong Zhongwei Industrial Trading Food and beverage products 30.3 China Dandong Zhongwei Industrial Trading Material handrule quipment 93.3 China Dandong Zhongwei Industrial Trading Material handrule gevices 39.3 China FOREIGNE CONDING COOPERATION CENTER Education and train services 39.3 China Shanghal Yangfan Industrial Company Sports and recreational equipment 717.4 China UNDP China Management and min services 93.3 China Unspecified Vendor Food and beverage products 1.038.6 Colombia AEROVIALES PACIFICO DE BOGOTA S A Education and train services 95.7 Colombia AImagratio S A Transportation, storage, mail services 95.7 Colombia COLTANOLES S A S Transportation, storage, mail services 95.7 Colombia Del Colombia in C IT and communications equipment 31.5 Colombia SOLUCIONES EM PUNTO S A.S Farming, fishing equipment 31.2	DANDONG JINHUI TRADE CO. LTD Minterial handling machinery 171,247.50		•	-	
China DANDONG JINHUI TRADE CO. LTD Mining and well drilling equipment 113.3 China Dandong Zhongwei Industrial Trading Food and between products 30.3 China Dandong Zhongwei Industrial Trading Mining and well drilling equipment 50.3 China FOREIGN ECONOMIC COOPERATION CENTER Education and training services 39.3 China Long Politic Manual Products Education and training services 39.3 China UNDP China Management and admin services 9.3 China Unspecified Vendor Food and between products 1.03.8 Colombia AEROVIALES PACIFICO DE BOGOTA S A Education and training services 9.5 Colombia AEROVIALES PACIFICO MERICA SA Transportation, storage, mail services 4.3 Colombia COLTANOUES SA S Transportation, storage, mail services 5.7 Colombia Del Colombia ING IT and communications equipment 3.15 Colombia ABBUCO S A S Management and admin services 1.15 Colombia NABUCO S A S Management and admin services 1.22	DANDONG JINHUI TRADE CO. LTD			• •	
China Dandong Zhongwei Industrial Trading Meterial handing with machinery 9.33. China Dandong Zhongwei Industrial Trading Meterial handing with machinery 9.33. China Dandong Zhongwei Industrial Trading Mining and well drilling equipment 5.0. China FOREIGNE CONDMIC COOPERATION CENTER Education and training services 39. China UNDP China UNDP China UNDP China UNDP China Undper China	Dandong Zhongwei Industrial Trading				
China Dandong Zhongwei Industrial Trading Mining and well dining equipment 5.50. China Brodge Zhongwei Industrial Trading Mining and well dining equipment 5.50. China FOREIGN ECONOMIC COOPERATION CENTER Education and training services 3.9. China Shanghai Yangfan Industrial Company Sports and recreational equipment 7.17. China UNDP China Unspecified Vendor Food and beverage products 1.036. Industrial Company Food and beverage products 1.036. China Unspecified Vendor Food and beverage products 1.036. Colombia AEROYALES PACIFICO DE BOGOTA S.A Education and training services 9.50. Colombia AIROGENIA S.A Transportation, storage, mail services 4.33. Colombia COLTANIQUES S.A.S Transportation, storage, mail services 5.7. Colombia Del Colombia INC IT and communications equipment 3.15. Colombia Del Colombia INC IT and communications equipment 3.15. Colombia Econometria S.A Management and admin services 1.15. Colombia NABUCO S.A.S Management and admin services 1.15. Colombia SOLUCIONES EN PUNTO S.A.S Farming, fishing equipment 3.13. Colombia Unspecified Vendor Food and beverage products 1.29. Comoros UNDP COMORES Politics and civic affirs services 8.00. Congo ACTED Management and admin services 1.05. Colombia Unspecified Vendor Food and beverage products 1.29. Congo ETS LA PAIX Transportation, storage, mail services 1.05. Congo ETS LA PAIX Transportation, storage, mail services 1.05. Congo TRANSIMEX Transportation, storage, mail services 1.05. Color drivore Gradivore GROUP 4 SECURICOR Public order and security services 3.4. Color drivore SARL OPTINUS CI Industrial cleaning services 3.4. Color drivore SARL OPTINUS CI Industrial cleaning services 4.3. Color drivore SARL OPTINUS CI Industrial cleaning services 4.3. Color drivore SARL OPTINUS CI Industrial cleaning services 4.3. Color drivore SARL OPTINUS CI Industrial cleaning services 4.3. Colo	Dandong Zhongwei Industrial Trading			0 1 1	
China Shanghal Yanghan industrial Company Sports and realning services 338. China Shanghal Yanghan industrial Company Sports and recreational equipment 717. China UNDP China Unspecified Vendor Food and beverage products 1,038. Colombia AEROVIAJES PACIFICO DE BOGOTA S A Education and training services 95. Colombia AEROVIAJES PACIFICO DE BOGOTA S A Education and training services 95. Colombia COLTANOUES S A Transportation, storage, mail services 43.3. Colombia COLTANOUES S A Transportation, storage, mail services 57. Colombia Dell Colombia INC II and communications equipment 31.1. Colombia Econometria S A Management and admin services 112. Colombia NABUCO S A S Management and admin services 112. Colombia SOLUCIONES EN PUNTO S A S Management and admin services 112. Colombia SOLUCIONES EN PUNTO S A S Farming, fishing equipment 132. Colombia Unspecified Vendor Food and beverage products 129. Congo ACED MARCO DISTRIBUTION Food and beverage products 129. Congo ACED MARCO DISTRIBUTION Fuels and tutional services 106. Congo ACC DISTRIBUTION Fuels and tution, storage, mail services 106. Congo TRANSIMEX Transportation, storage, mail services 106. Colde d'Ivoire GROUPE SCHEKINA Transportation, storage, mail services 106. Cole d'Ivoire Noire Calivoire Food and beverage products 106. Cole d'Ivoire SARL OPTINIUS CI Transportation, storage, mail services 107. Cole d'Ivoire SARL OPTINIUS CI Industrial services 107. Cole d'Ivoire SARL OPTINIUS CI Product and security services 107. Cole d'Ivoire SARL OPTINIUS CI Product and security services 107. Cole d'Ivoire SARL OPTINIUS CI Product and security services 107. Cole d'Ivoire SARL OPTINIUS CI Product Adversage products 107. Cole d'Ivoire SARL OPTINIUS CI Product Adversage products 107. Coloma GRUPO BININC Francia and inmuserace services 107. Coloma GRUPO BININC Francia and inmuserace services 107. Coloma	FOREIGN ECONOMIC COOPERATION CENTER			9 ,	
China UNDP China UNDP China UNDP China UNDP China UNDP China Unspecified Vendor Management and admis nervices 9.3. China Unspecified Vendor Food and beverage products 1.038. Colombia AEROVIAJES PACIFICO DE BOGOTA S A Education and training services 9.5. Colombia AImagrario S A Transportation, storage, mail services 5.7. Colombia COLTANOLES S A S Transportation, storage, mail services 5.7. Colombia Dell Colombia INC III and communications equipment 3.1. Colombia Dell Colombia INC III and communications equipment 3.1. Colombia BE Connentria S A Management and admin services 115. Colombia NABUCO S A S Management and admin services 116. Colombia NABUCO S A S Management and admin services 102. Colombia Unspecified Vendor Food and beverage products 129. Comoros UNDP COMORES PUNTO S A S Farming, fishing equipment 132. Comoros UNDP COMORES Politics and civic affairs services 80.0 Congo ACTED Management and admin services 106. Congo ACTED Management and admin services 106. Congo ETS LA PAIX Transportation, storage, mail services 106. Congo ETS LA PAIX Transportation, storage, mail services 106. Congo TRANSIMEX Transportation, storage, mail services 106. Congo TRANSIMEX Transportation, storage, mail services 106. Congo TRANSIMEX Transportation, storage, mail services 106. Cote d'Ivoire GROUP 4 SECURICOR Public order and security services 43.0 Côte d'Ivoire GROUP 4 SECURICOR Public order and security services 31.4 Côte d'Ivoire No FLAST Material Management and admin services 31.4 Côte d'Ivoire SARL OPTIMUS CI Industrial Celaning services 31.4 Côte d'Ivoire SARL OPTIMUS CI Industrial Celaning services 34.0 Côte d'Ivoire SARL OPTIMUS CI Industrial Celaning services 4.3 Côte d'Ivoire SARL OPTIMUS CI Industrial Celaning services 4.3 Côte d'Ivoire SARL OPTIMUS CI Personal and services 4.3 Côte d'Ivoire SARL OPTIMUS CI Industrial Celaning services 4.3 Côte d'Ivoire SARL OPTIMUS CI Personal and services 4.4 Côte d'Ivoire SARL OPTIMUS CI Personal and services 5.4 Côte d'Ivoire SCIETE VOIRIENNE DE MANUTENTION E Farming, fishing eq	Shanghia Yangfan Industrial Company Sports and recreational equipment 717.432.67 UNDP China Management and admin services 9.373.197 Unspecified Vendor Food and beverage products 1,038.612.00 AEROVIALES PACIFICO DE BOGOTA S A Education and training services 9.5 694.94 Almagrario S A Transportation, storage, mail services 57.408.25 Dell Colombia INC Transportation, storage, mail services 115,710.00 NABUCO S A Management and admin services 115,710.00 NABUCO S A Management and admin services 115,710.00 NABUCO S A Management and admin services 115,710.00 NABUCO S A Management and admin services 129,573.88 UNDP COMORES Politics and chive affairs services 80,000.00 ACTED Management and admin services 160,920.00 AOGC DISTRIBUTION Fuels and lubricants etc. 72,467.73 ETS LA PAIX Transportation, storage, mail services 30,733.38 TRANSIMEX Transportation, storage, mail services 162,308.15 Callivoire Food and beverage products 30,383.79 GROUP SCHIKINA Transportation, storage, mail services 183,792.51 Callivoire Food and beverage products 30,383.79 GROUP SCHIKINA Transportation, storage, mail services 34,492.50 Callivoire Food and beverage products 30,383.79 GROUP SCHIKINA Transportation, storage, mail services 34,492.50 Callivoire Food and beverage products 30,383.79 GROUP SCHIKINA Transportation, storage, mail services 34,492.50 Callivoire Food and beverage products 30,383.79 GROUP SCHIKINA Transportation, storage, mail services 34,492.50 Callivoire Food and beverage products 34,492.50 Callivoire Food and beverage products 34,492.50 Callivoire Food and beverage products 34	China		Mining and well drilling equipment	
China UNDP China Unspecified Vendor Food and beverage products 1.0388 (Colombia AEROVIAJES PACIFICO DE BOGOTA S.A Education and training services 95.6 (Colombia AEROVIAJES PACIFICO DE BOGOTA S.A Transportation, storage, mail services 57.4 (Colombia COLTANQUES S.A.S Transportation, storage, mail services 57.4 (Colombia COLTANQUES S.A.S Transportation, storage, mail services 57.4 (Colombia Dell'Colombia INC IT and communications equipment 31.5 (Colombia Econometria S.A. Management and admin services 115.5 (Colombia NABUCO S.A.S Management and admin services 110.2 (Colombia SOLUCIONES EN PUNTO S.A.S Farming, fishing equipment 132.2 (Colombia Unspecified Vendor Food and beverage products 129.5 (Colombia Unspecified Vendor Food and beverage products 129.5 (Congo ACTED Management and admin services 106.6 (Congo ACTED Management and admin services 106.6 (Congo ACTED Management and admin services 106.6 (Congo ACTED Management and admin services 106.6 (Congo ACTED Management and admin services 106.6 (Congo TRANSIMEX Transportation, storage, mail services 106.6 (Congo TRANSIMEX Transportation, storage, mail services 106.6 (Congo TRANSIMEX Transportation, storage, mail services 106.6 (Congo TRANSIMEX Transportation, storage, mail services 106.6 (Congo TRANSIMEX Transportation, storage, mail services 106.6 (Congo TRANSIMEX Transportation, storage, mail services 106.6 (Congo TRANSIMEX Transportation, storage, mail services 106.6 (Congo TRANSIMEX Transportation, storage, mail services 106.6 (Congo TRANSIMEX Transportation, storage, mail services 106.6 (Congo TRANSIMEX Transportation, storage, mail services 106.6 (Congo Transportation) storage, mail services 106.6 (Congo Transportation) storage, mail services 106.6 (Congo Transportation) storage, mail services 106.6 (Congo Transportation) storage, mail services 106.6 (Congo Transportation) storage, mail services 106.6 (Congo Transportation) storage, mail services 106.6 (Congo Transportation) storage, mail services 106.6 (Congo Transportation) storage, mail services 106.6 (Con	UNDP China Unspecified Vendor One Food and beverage products AEROVIALES PACIFICO DE BOGOTA S A Education and training services AEROVIALES PACIFICO DE BOGOTA S A Education and training services AI Almagrario S A COLTANQUES S A S Transportation, storage, mail services Dell Colombia INC Transportation, storage, mail services Transp	China	FOREIGN ECONOMIC COOPERATION CENTER	Education and training services	39,858.80
China Unspecified Vendor Food and beverage products 1,338, Colombia Colombia AEROVIALES PACIFICO DE BOGOTA S A Education training services 95, Colombia Colombia Almagrario S.A Transportation, storage, mail services 43, 2 Colombia Dell Colombia INC IT and communications equipment 31, 1 Colombia Econometria S.A Management and admin services 115, 1 Colombia NABUCO S.A S Management and admin services 102, 2 Colombia SOLUCIONES EN PUNTO S.A.S Farming, fishing equipment 132, 1 Colombia Unspecified Vendor Food and beverage products 129, 2 Comoros UNDP COMORES Politics and civic affairs services 80, 6 Congo ACTED Management and admin services 106, 6 Congo ACTED Management and admin services 106, 6 Congo ACTED Management and admin services 106, 6 Congo ETS LA PAIX Transportation, storage, mail services 102, 6 Congo TES LA PAIX Transportation, storage, mai	Unspecified Vendor ACROVALES PACIFICO DE BOGOTA S A Education and training services 95,064 Al Almagrario S A COLTANQUES S A S Transportation, storage, mail services 43,221,90 COLTANQUES S A S Transportation, storage, mail services 57,406,25 Dell Colombia INC IT and communications equipment 31,534,20 Econometria S A Management and admin services 115,710,00 NABUCO S A S Management and admin services 115,710,00 NABUCO S A S Management and admin services 115,710,00 NABUCO S A S Management and admin services 112,9573,88 UND COMORES Politics and civic affairs services 80,000,00 ACTED Management and admin services 80,000,00 ACTED Management and admin services 80,000,00 ACTED Management and admin services 80,000,00 ACTED Management and admin services 106,192,00 ACTED Management and admin services 102,303,38 TRANSIMEX Transportation, storage, mail services 102,303,38 TRANSIMEX TRANSIMEX Transportation, storage, mail services 102,303,38 TRANSIMEX TRANSIMEX Transportation, storage, mail services 102,303,38 GROUP 4 SECURICOR Public order and security services 133,992,51 Callivore Food and beverage products 30,383,79 GROUP 5 SCHEKINA Transportation, storage, mail services 43,696,74 Noire Cartes Systemes Editorial, design, graphic services 31,449,25 OK PLAST Material handling machinery 31,673,479,90 SARL OPTIMUS CI Food and beverage products 34,479,90 SARL OPTIMUS CI Food	China	ShangHai Yangfan Industrial Company	Sports and recreational equipment	717,432.67
Colombia AEROVIAJES PACIFICO DE BOGOTA S A Education and training services 95.0 Colombia Almagratio S A Transportation, storage, mail services 57.4 Colombia Dell Colombia INC IT and communications equipment 31.5 Colombia Econometria S A Management and admin services 115.5 Colombia NABUCO S A S Management and admin services 102.7 Colombia SOLUCIONES EN PUNTO S A S Farming, fishing equipment 132.7 Colombia Unspecified Vendor Food and beverage products 129.9 Comoros UNDP COMORES Politics and civic affairs services 80.0 Congo ACTED Management and admin services 106.7 Congo ACTED Management and admin services 106.7 Congo TRANSIT MARITIME CONCOLAIS (TMC) Transportation, storage, mail services 106.7 Congo TRANSIT MARITIME CONCOLAIS (TMC) Transportation, storage, mail services 162.7 Cothe d'Ivoire Callivoire Food and beverage products 30.3 Côte d'Ivoire GROUP 4 SECURICOR	AEROVIALES PACIFICO DE BOGOTA S A Almagratio S A COLTANOUES S A S Transportation, storage, mail services 3, 221,90 COLTANOUES S A S Transportation, storage, mail services 57, 408,25 Dell Colombia INC Transportation, storage, mail services 57, 408,25 Dell Colombia INC Transportation, storage, mail services 115,710.00 NABUCO S A S Management and admin services 115,710.00 NABUCO S A S Management and admin services 112,173,781 SOLUCIONES EN PUNTO S A.S Farming, fishing equipment 13,20,07,277 Unspecified Vendor Food and beverage products 129,573,88 UNDP COMORES Politics and civic affairs services 106,192,00 ACTED Management and admin services 106,192,00 ACTED Management and admin services 106,192,00 ACTED Management and admin services 106,192,00 ACTED Management and admin services 106,192,00 ACTED Management and admin services 106,192,00 ACTED Management and admin services 106,192,00 ACTED Management and admin services 106,192,00 ACTED ACTED Management and admin services 106,192,00 ACTED ACTED Management and admin services 106,192,00 ACTED ACTED Management and admin services 106,192,00 ACTED ACTED Management and admin services 106,290,15 CT STANSIMEX Transportation, storage, mail services 106,290,15 TRANSIT MARITIME CONGOLAIS (TMC) Transportation, storage, mail services 183,792,51 Callivorie Food and beverage products 30,383,79 GROUP 4 SECURICOR Public order and security services 183,792,51 Viorie Carles Systemes Editorial, design, graphic services 31,492,25 OK PLAST Material Park Management Material handling machinery 31,473,84 ARAL OPTIMUS CI Material handling machinery 31,473,84 ARAL OPTIMUS CI Material handling machinery 31,473,84 ARAL OPTIMUS CI Material handling machinery 31,473,84 ARAL OPTIMUS CI Material handling machinery 31,473,84 ARAL OPTIMUS CI Material handling machinery 31,473,84 ARAL OPTIMUS CI Material Handling machinery 31,473,84 ARAL OPTIMUS CI Material Handling equipment 47,403,88 ARAL OPTIMUS CI Material Handling equipment 47,403,88 ARAL OPTIMUS CI Material Handling equipment 47,403,88 ARAL OPTIM	China	UNDP China	Management and admin services	93,731.97
Colombia Almagrario S.A Transportation, storage, mail services 57, Colombia COLTANQUES S.A.S Transportation, storage, mail services 57, Colombia Dell Colombia INC IT and communications equipment 31, Colombia Econometria S.A Management and admin services 115, Colombia NABUCO S.A.S Management and admin services 110, Colombia S.G.LUCIONES EN PUNTO S.A.S Farming, fishing equipment 132, Colombia Unspecified Vendor Food and beverage products 123, Colombia Unspecified Vendor Food and beverage products 123, Comoros UNDP COMORES PUNTO S.A.S Politics and civic affairs services 80, Congo ACTED Management and admin services 80, Congo ACTED Management and admin services 80, Congo ACTED Management and admin services 80, Congo ETS LA PAIX Transportation, storage, mail services 106, Congo ETS LA PAIX Transportation, storage, mail services 106, Congo TRANSIMEX Transportation, storage, mail services 106, Congo TRANSIMEX Transportation, storage, mail services 106, Congo TRANSIMEX Transportation, storage, mail services 106, Cold d'Ivoire Callivoire Callivoire Collivoire GROUP 4 SECURICOR Public order and security services 43, Côte d'Ivoire GROUP 4 SECURICOR Public order and security services 31, Côte d'Ivoire Noire Cartes Systemes Editorial, design, graphic services 31, Côte d'Ivoire Noire Cartes Systemes Editorial, design, graphic services 31, Côte d'Ivoire SARL OPTIMUS CI Industrial cleaning services 22, Côte d'Ivoire SARL OPTIMUS CI Industrial cleaning services 24, Côte d'Ivoire SARL OPTIMUS CI Industrial cleaning services 24, Côte d'Ivoire SARL OPTIMUS CI Personal and domestic services 24, Côte d'Ivoire SARL OPTIMUS CI Personal and domestic services 24, Côte d'Ivoire SARL OPTIMUS CI Personal and domestic services 34, Côte d'Ivoire SARL OPTIMUS CI Personal and domestic services 34, Côte d'Ivoire SARL OPTIMUS CI Personal and domestic services 34, Côte d'Ivoire SARL OPTIMUS CI Personal and domestic services 34, Côte d'Ivoire SCILIMA Transportation, storage, mail services 34, Côte d'Ivoire SCILIMA Framing, fishing equipment 35, Cô	Almagrario S.A COLTANQUES S.A S Transportation, storage, mail services 57,408.25 Dell Colombia INC IT and communications equipment 31,534.20 Econometria S.A Management and admin services 115,710.00 MABUCO S.A S Management and admin services 115,710.00 MABUCO S.A S Management and admin services 112,978.18 SOLUCIONES BN PUNTO S.A.S Farming, fishing equipment 132,007.27 Unspecified Vendor Food and beverage products 129,573.88 UNDP COMORES Politics and civic affairs services 80,000.00 ACTED Management and admin services 106,192.00 ACTED TANASIMEX Transportation, storage, mail services 30,373.38 TRANSIMEX Transportation, storage, mail services 162,308.15 TRANSIMEX Transportation, storage, mail services 162,308.15 TRANSIMEX Transportation, storage, mail services 162,308.15 Callivorie Food and beverage products 30,383.79 GROUP 4 SECURICOR Public order and security services 43,696.74 Noire Cartes Systems Editorial, design, graphic services 34,292.74 Noire Cartes Systems Editorial, design, graphic services 34,279.74 Noire Cartes Systems Editorial, design, graphic services 34,479.90 SARL OPTIMUS CI Industrial eleaning services 2,551.72 SARL OPTIMUS CI Industrial eleaning services 2,551.72 SARL OPTIMUS CI Industrial eleaning services 4,470.90 SCITIMA Transportation, storage, mail services 2,551.72 SARL OPTIMUS CI Industrial eleaning services 4,470.90 SCITIMA Fransportation, storage, mail services 2,551.72 SARL OPTIMUS CI Industrial eleaning services 3,547.72 SARL OPTIMUS CI Industrial eleaning services 3,548.74 SOCIETE (VOIRLEIMMOBILIERE LA GRACE Public sector related services 4,410.00 SCI TIMA Transportation, storage, mail services 5,541.72 Unspecified Vendor Food and beverage products 1,037,188.27 CES Co.Ltd. Financial and insurance services 18,762.47 GRUPO BM INC Financial and insurance services 18,762.47 GRUPO BM INC Financial and insurance services 18,762.47 GRUPO BM INC Financi		•	Food and beverage products	1,038,612.00
Colombia Dell Colombia Dell Colombia INC IT and communications equipment 31, Colombia Dell Colombia INC IT and communications equipment 31, Colombia Econometria S.A. Management and admin services 115, Colombia NABUCO S.A.S. Management and admin services 115, Colombia SOLUCIONES EN PUNTO S.A.S. Farming, fishing equipment 132, Colombia Unspecified Vendor Food and beverage products 129, Colombia Unspecified Vendor Food and beverage products 129, Comoros UNDP COMORES Politics services 80, Congo ACTED Management and admin services 106, Congo ETS LA PAIX Transportation, storage, mail services 162, Congo TRANSIT MARITIME CONGOLAIS (TMC) Transportation, storage, mail services 162, Congo TRANSIT MARITIME CONGOLAIS (TMC) Transportation, storage, mail services 162, Congo TRANSIT MARITIME CONGOLAIS (TMC) Transportation, storage, mail services 162, Côte d'Ivoire GROUP 4 SECURICOR Public order and security services 33, Côte d'Ivoire GROUP 4 SECURICOR Public order and security services 34, Côte d'Ivoire GROUP 5 SCHEKINA Transportation, storage, mail services 34, Côte d'Ivoire Noire Carles Systemes Editoria (seign, graphic services 34, Côte d'Ivoire OK PLAST Material handling machinery 31, Côte d'Ivoire OK PLAST Material handling machinery 31, Côte d'Ivoire SARL OPTIMUS CI Industrial cleaning services 22, Côte d'Ivoire SARL OPTIMUS CI Industrial cleaning services 54, Côte d'Ivoire SARL OPTIMUS CI Personal and domestic services 54, Côte d'Ivoire SARL OPTIMUS CI Personal and domestic services 54, Côte d'Ivoire SOCIETE (VIIILE IMMOBILLERE LA GRACE Public services 15, 16, Côte d'Ivoire SOCIETE (VIIILE IMMOBILLERE LA GRACE Public services 15, 16, Côte d'Ivoire SOCIETE (VIIILE IMMOBILLERE LA GRACE Public services 15, 16, Côte d'Ivoire SOCIETE (VIIILE IMMOBILLERE LA GRACE Public services 15, 16, Côte d'Ivoire SOCIETE (VIIILE IMMOBILLERE LA GRACE Public services 15, 16, Côte d'Ivoire SOCIETE (VII	COLTANQUES S A S			<u> </u>	
Colombia Dell Colombia INC IT and communications equipment 31.5 Colombia Econometria S.A Management and admin services 11.5 Colombia NABUCO S.A.S Management and admin services 102.7 Colombia SULUCIONES EN PUNTO S.A.S Farming, fishing equipment 13.2 Colombia Unspecified Vendor Food and beverage products 12.9 Comoros UNDP COMORES Politics and civic affairs services 80.0 Comgo ACTED Management and admin services 106.6 Congo ACTED Management and admin services 80.0 Congo ACTED Management and admin services 80.0 Congo ACTED Management and admin services 80.0 Congo ETS LA PAIX Transportation, storage, mail services 30.0 Congo TRANSIME MARSIME Transportation, storage, mail services 62.2 Congo TRANSIME Congo Transportation, storage, mail services 183.2 Cote d'Ivoire GRUP 4 SECURICOR Public order and security services <td> Dell Colombia INC</td> <td></td> <td><u> </u></td> <td></td> <td></td>	Dell Colombia INC		<u> </u>		
Colombia Econometria S.A Management and admin services 115,	Econometria S A Management and admin services 115,710,00				
Colombia NABUCO S A S Management and admin services 102, Colombia SOLUCIONES EN PUNTO S.A.S Farming, fishing equipment 132,0 Colombia Unspecified Vendor Food and beverage products 129,1 Comoros UNDP COMORES Politics and civic affairs services 80,0 Congo ACTED Management and admin services 106,6 Congo ACGEDISTRIBUTION Fuels and lubricants etc. 72,4 Congo ETS LA PAIX Transportation, storage, mail services 162,2 Congo TRANSIT MARITIME CONGOLAIS (TMC) Transportation, storage, mail services 162,2 Congo TRANSIT MARITIME CONGOLAIS (TMC) Transportation, storage, mail services 183,3 Côte d'Ivoire GROUP 4 SECURICOR Public order and security services 43,6 Côte d'Ivoire GROUPE SCHEKINA Transportation, storage, mail services 34,6 Côte d'Ivoire GROUPE SCHEKINA Transportation, storage, mail services 34,6 Côte d'Ivoire OK PLAST Material handling machinery 31,2 Côte d'Ivoire SARL	NABUCO S A S Management and admin services 102,137.81				
Colombia SOLUCIONES EN PUNTO S.A.S Farming, fishing equipment 13.2. Colombia Unspecified Vendor Food and beverage products 129.8 Comoros UNDP COMORES Politics and civic affairs services 80.0 Congo ACTED Management and admin services 106.7 Congo AOGC DISTRIBUTION Fuels and lubricants etc. 72.2 Congo ETS LA PAIX Transportation, storage, mail services 30.0 Congo TRANSIMEX Transportation, storage, mail services 182.3 Côtg of Woire Callivoire Food and beverage products 30.3 Côte d'Noire Callivoire Food and beverage products 30.3 Côte d'Noire GROUP 4 SECURICOR Public order and security services 43.4 Côte d'Noire GROUPE SCHEKINA Transportation, storage, mail services 34.4 Côte d'Noire OK PLAST Material handling mechinery 31.4 Côte d'Noire OK PLAST Material handling mechinery 31.4 Côte d'Noire SARL OPTIMUS CI Industrial cleaning services <td< td=""><td>SOLUCIONES EN PUNTO S.A.S UNDP COMORES UNDP COMORES UNDP COMORES Politics and ovice affairs services UNDP COMORES Politics and ovice affairs services 80,000,00 ACTED Management and admin services 106,192,00 ACGE DISTRIBUTION Fuels and lubricants etc. 72,467,73 ETS LA PAIX Transportation, storage, mail services 102,308,15 TRANSIMEX Transportation, storage, mail services 162,308,15 TRANSIT MARITIME CONGOLAIS (TMC) Transportation, storage, mail services 183,792,51 Callivoire Food and beverage products 30,333,79 GROUP S SCHEKINA Transportation, storage, mail services 43,696,74 GROUPE SCHEKINA Transportation, storage, mail services 43,696,74 GROUPE SCHEKINA Transportation, storage, mail services 43,496,74 Vioire Cartes Systemes Editorial, design, graphic services 31,449,25 OK PLAST Material handling machinery 31,973,84 SARL OPTIMUS CI Industrial cleaning services 34,479,90 SARL OPTIMUS CI Industrial cleaning services 34,479,90 SARL OPTIMUS CI Industrial cleaning services 34,479,90 SARL OPTIMUS CI Personal and domestic services 34,479,90 SCIETTE CVILLE IMMOBILLERE LA GRACE Public sector related services 43,696,74 SOCIETTE VOVILLE IMMOBILLERE LA GRACE Public sector related services 43,696,74 CES CO.Ltd. Financial and insurance services 11,037,188,27 CES CO.Ltd. Financial and insurance services 11,037,182,27 CES CO.Ltd. Financial and insurance services 11,03,00,00 Fine Congo Africom Fine Service Bureau Fuel Station Fine Service Bureau Fuel Station Fine Service Bureau Fuel Station Fine Service Bureau Fuel Station Fine Service Bureau Fuel Station Fine Service Bureau Fuel Station Fine Service Bureau Fuel Station Fine Congo Africom Fine Service Bureau Fuel Station Fine Servic</td><td></td><td></td><td><u> </u></td><td></td></td<>	SOLUCIONES EN PUNTO S.A.S UNDP COMORES UNDP COMORES UNDP COMORES Politics and ovice affairs services UNDP COMORES Politics and ovice affairs services 80,000,00 ACTED Management and admin services 106,192,00 ACGE DISTRIBUTION Fuels and lubricants etc. 72,467,73 ETS LA PAIX Transportation, storage, mail services 102,308,15 TRANSIMEX Transportation, storage, mail services 162,308,15 TRANSIT MARITIME CONGOLAIS (TMC) Transportation, storage, mail services 183,792,51 Callivoire Food and beverage products 30,333,79 GROUP S SCHEKINA Transportation, storage, mail services 43,696,74 GROUPE SCHEKINA Transportation, storage, mail services 43,696,74 GROUPE SCHEKINA Transportation, storage, mail services 43,496,74 Vioire Cartes Systemes Editorial, design, graphic services 31,449,25 OK PLAST Material handling machinery 31,973,84 SARL OPTIMUS CI Industrial cleaning services 34,479,90 SARL OPTIMUS CI Industrial cleaning services 34,479,90 SARL OPTIMUS CI Industrial cleaning services 34,479,90 SARL OPTIMUS CI Personal and domestic services 34,479,90 SCIETTE CVILLE IMMOBILLERE LA GRACE Public sector related services 43,696,74 SOCIETTE VOVILLE IMMOBILLERE LA GRACE Public sector related services 43,696,74 CES CO.Ltd. Financial and insurance services 11,037,188,27 CES CO.Ltd. Financial and insurance services 11,037,182,27 CES CO.Ltd. Financial and insurance services 11,03,00,00 Fine Congo Africom Fine Service Bureau Fuel Station Fine Service Bureau Fuel Station Fine Service Bureau Fuel Station Fine Service Bureau Fuel Station Fine Service Bureau Fuel Station Fine Service Bureau Fuel Station Fine Service Bureau Fuel Station Fine Congo Africom Fine Service Bureau Fuel Station Fine Servic			<u> </u>	
Colombia Unspecified Vendor UNDP COMORES Politics and divic affairs services 80,0 Compo ACTED Management and admin services 106, Congo ACTED Management and admin services 106, Congo ACG DISTRIBUTION Fuels and lubricants etc. 72, Congo ETS LA PAIX Transportation, storage, mail services 162, Congo TRANSIMEX Transportation, storage, mail services 162, Congo TRANSIT MARITIME CONGOLAIS (TMC) Transportation, storage, mail services 183, Côte d'Ivoire Callivoire GROUP 4 SECURICOR Public order and security services 43, Côte d'Ivoire GROUPE SCHEKINA Transportation, storage, mail services 43, Côte d'Ivoire GROUPE SCHEKINA Transportation, storage, mail services 34, Côte d'Ivoire Noire Cartes Systemes Editorial, design, graphic services 31, Côte d'Ivoire Noire Cartes Systemes Editorial, design, graphic services 31, Côte d'Ivoire Noire Cartes Systemes Editorial, design, graphic services 31, Côte d'Ivoire SARL OPTIMUS CI Food and beverage products 34, Côte d'Ivoire SARL OPTIMUS CI Industrial cleaning services 2, Côte d'Ivoire SARL OPTIMUS CI Industrial cleaning services 2, Côte d'Ivoire SARL OPTIMUS CI Industrial cleaning services 24, Côte d'Ivoire SARL OPTIMUS CI Personal and domestic services 24, Côte d'Ivoire SCI TIMA Transportation, storage, mail services 54, Côte d'Ivoire SCI TIMA Transportation, storage, mail services 54, Côte d'Ivoire SCI TIMA Transportation, storage, mail services 54, Côte d'Ivoire SCI TIMA Transportation, storage, mail services 54, Côte d'Ivoire SCI TIMA Transportation, storage, mail services 54, Côte d'Ivoire SCI TIMA Transportation, storage, mail services 54, Côte d'Ivoire SCI TIMA Transportation, storage, mail services 54, Côte d'Ivoire SCI TIMA Transportation, storage, mail services 54, Côte d'Ivoire SCI TIMA Transportation, storage, mail services 54, Côte d'Ivoire SCI TIMA SCI TIMA TRANSTRIA TRANSTRIA SCI TIMA SCI TIMA	UNDP COMORES Polltics and civic affairs services 80,000.00 ACTED Management and admin services 100,192.00 ACTED Management and admin services 100,192.00 ACGC DISTRIBUTION Fuels and lubricants etc. 72,467.73 ETS LA PAIX Transportation, storage, mail services 162,308.15 TRANSIMEX Transportation, storage, mail services 162,308.15 TRANSIT MARITIME CONGOLAIS (TMC) Callivoire Food and beverage products 30,383.79 GROUP 4 SECURICOR Public order and security services 43,596.74 ROUPE SCHEKINA Transportation, storage, mail services 43,596.74 Vioire Cartes Systemes Editorial, design, graphic services 31,449.25 OK PLAST Material handling machinery 31,973.84 SARL OPTIMUS CI Industrial cleaning services 34,479.90 SARL OPTIMUS CI Industrial cleaning services 34,479.90 SARL OPTIMUS CI Industrial cleaning services 34,479.90 SARL OPTIMUS CI Industrial cleaning services 34,479.90 SARL OPTIMUS CI Industrial cleaning services 34,479.90 SCITIMA Transportation, storage, mail services 43,696.74 Transportation, storage, mail services 43,696.74 Transportation, storage, mail services 43,696.74 Transportation, storage, mail services 43,696.74 Transportation, storage, mail services 43,696.74 Transportation, storage, mail services 43,696.74 Transportation, storage, mail services 43,696.74 Transportation, storage, mail services 43,696.74 Transportation, storage, mail services 43,696.74 Transportation, storage, mail services 43,696.74 Transportation, storage, mail services 43,696.74 Transportation, storage, mail services 43,696.74 Transportation, storage, mail services 43,696.74 Transportation, storage, mail services 43,696.74 Transportation, storage, mail services 43,696.74 Transportation, storage, mail services 43,696.74 Transportation, storage, mail services 43,696.74 Transportation, storage, mail services 43,696.74 Transportation, storage, mail services 43,696.74 Transportation, storage, mail services 42,200.00 The Congo ACTION SOCIALE CHECHE Transportation, storage, mail services 42,300.00 The Congo ACTION SOCIALE CHECHE Transportation, s			-	
Compo ACTED Management and admin services 80.0 Congo ACTED Management and admin services 106, Congo ACGE DISTRIBUTION Fuels and lubricants etc. 72.4 Congo ETS LA PAIX Transportation, storage, mail services 30.0 Congo TRANSIMEX Transportation, storage, mail services 162, Congo TRANSIMEX Transportation, storage, mail services 162, Congo TRANSIMEX Transportation, storage, mail services 162, Congo TRANSIMEX Transportation, storage, mail services 162, Congo TRANSIMEX Transportation, storage, mail services 162, Congo TRANSIMEX Transportation, storage, mail services 162, Cote d'Ivoire Callivoire GROUP 4 SECURICOR Public order and security services 433, Côte d'Ivoire GROUP 4 SECURICOR Public order and security services 34, Côte d'Ivoire GROUPE SCHEKINA Transportation, storage, mail services 34, Côte d'Ivoire Ivoire Cartes Systemes Editorial, design, graphic services 34, Côte d'Ivoire Ivoire Cartes Systemes Editorial, design, graphic services 34, Côte d'Ivoire OK PLAST Material handling machinery 31, Côte d'Ivoire SARL OPTIMUS CI Food and beverage products 34, Côte d'Ivoire SARL OPTIMUS CI Industrial cleaning services 2, Côte d'Ivoire SARL OPTIMUS CI Industrial cleaning services 2, Côte d'Ivoire SARL OPTIMUS CI Personal and domestic services 24, Côte d'Ivoire SARL OPTIMUS CI Personal and domestic services 24, Côte d'Ivoire SCITIMA Transportation, storage, mail services 54, Côte d'Ivoire SCITIMA Transportation, storage, mail services 54, Côte d'Ivoire SCITIMA Transportation, storage, mail services 54, Côte d'Ivoire SCITIETE IVOIRIENNE DE MANUTENTION E Transportation, storage, mail services 54, Côte d'Ivoire SCITIMA Framing, fishing equipment 654, Cuba CES Co.Ltd. Financial and insurance services 18, Cuba GRUPO BM INC Financial and insurance services 17, Cyptus CAMP OPERATING GROUP LTD Management and admin services 17, Cyptus CAMP OPERATING GROUP LTD Management and parts 1, 1918, Substrait People's Republic of Korea Service Bureau Fuel Station Fuels and lubricants etc. 58, Democratic People's Republic of the Congo Africom	UNDP COMORES ACTED Management and admin services 106,192.00 ACTED AOGC DISTRIBUTION Fuels and lubricants etc. 72,467.73 ETS LA PAIX Transportation, storage, mail services 30,733.38 TRANSIMEX Transportation, storage, mail services 162,308.15 TRANSIT MARITIME CONGOLAIS (TMC) Transportation, storage, mail services 183,792.51 Callivoire Food and beverage products 30,383.79 GROUP 4 SECURICOR Public order and security services 43,596.74 GROUPE SCHEKINA Transportation, storage, mail services 43,292.74 Ivoire Cartes Systemes Editorial, design, graphic services 31,449.25 OK PLAST Material handling machinery 31,973.84 SARL OPTIMUS CI Food and beverage products AAL OPTIMUS CI Industrial cleaning services 3AL OPTIMUS CI SARL OPTIMUS CI Personal and domestic services 3AL 110.00 SCI TIMA Transportation, storage, mail services 4A,479.90 SARL OPTIMUS CI Personal and domestic services 4A,179.90 SCICITE IVOIRIENNE DE MANUTENTION E Transportation, storage, mail services 4A,596.74 SOCIETE CVILE IMMOBILIERE LA GRACE Unspecified Vendor Food and beverage products 1,037,188.27 CES CO.Ltd. Financial and insurance services 1,380.05 GRUPO BM INC Financial and insurance services 1,380.05 GRUPO BM INC Financial and insurance services 1,380.05 GRUPO BM INC Financial and insurance services 1,380.05 GRUPO BM INC Financial and insurance services 1,189.972.40 Republic of Korea Service Bureau Fuel Station Fuels and lubricants etc. 53,400.00 of the Congo Africom Transportation, storage, mail services 54,400.00 of the Congo Africom Transportation, storage, mail services 7,360.00 of the Congo Africom Transportation, storage, mail services 9,367.40 CES CO.Ltd. Financial and insurance services 9,367.64 CES CO.Ltd. Financial and insurance services 9,367.64 CES CO.Ltd. Financial and insurance services 9,367.64 CES CO.Ltd. Financial and insurance services 9,360.00 CES CO.Ltd. Financ			0. 0	
Congo AOGE DISTRIBUTION Fue and lubricants etc. 72.4 Congo ETS LA PAIX Transportation, storage, mail services 30.7 Congo TRANSIMEX Transportation, storage, mail services 30.7 Congo TRANSIMEX Transportation, storage, mail services 16.2. Congo TRANSIMEX Transportation, storage, mail services 16.2. Congo TRANSIMEX Transportation, storage, mail services 16.2. Congo TRANSIT MARITIME CONGOLAIS (TMC) Transportation, storage, mail services 18.3. Côte d'Ivoire Callivoire GROUPE SCHEKINA Public order and security services 43.6. Côte d'Ivoire GROUPE SCHEKINA Transportation, storage, mail services 34.6. Côte d'Ivoire Voire Cartes Systemes Editorial, design, graphic services 34.6. Côte d'Ivoire OK PLAST Material handling machinery 31.5. Côte d'Ivoire OK PLAST Material handling machinery 31.5. Côte d'Ivoire SARL OPTIMUS CI Food and beverage products 34.4. Côte d'Ivoire SARL OPTIMUS CI Industrial cleaning services 2.6. Côte d'Ivoire SARL OPTIMUS CI Industrial cleaning services 2.6. Côte d'Ivoire SARL OPTIMUS CI Personal and domestic services 2.4. Côte d'Ivoire SARL OPTIMUS CI Personal and domestic services 34.6. Côte d'Ivoire SCI TIMA Transportation, storage, mail services 34.6. Côte d'Ivoire SCI TIMA Transportation, storage, mail services 34.6. Côte d'Ivoire SCI TIMA Transportation, storage, mail services 34.6. Côte d'Ivoire SCI TIMA Transportation, storage, mail services 34.6. Côte d'Ivoire SCI ELIVILE IMMOBILIERE LA GRACE Public sector related services 34.6. Côte d'Ivoire SCI ELIVILE IMMOBILIERE LA GRACE Public sector related services 34.6. Côte d'Ivoire SCI ELIVILE IMMOBILIERE LA GRACE Public sector related services 34.6. Côte d'Ivoire SCI ELIVILE IMMOBILIERE LA GRACE Public sector related services 34.6. Côte d'Ivoire SCI ELIVILE IMMOBILIERE LA GRACE Public sector related services 34.6. Côte d'Ivoire SCI ELIVILE IMMOBILIERE LA GRACE Public sector related services 34.6. Côte d'Ivoire SCI ELIVILE IMMOBILIERE LA GRACE Public services 34.6. Côte d'Ivoire SCI ELIVILE IMMOBILIERE LA GRACE Public services 34.6. Côte d'Ivoire SCI	ACTED AOGC DISTRIBUTION Fuels and lubricants etc. 72,467.73 ETS LA PAIX Transportation, storage, mail services 30,733.38 TRANSIMEX TRANSIMEX Transportation, storage, mail services 162,308.15 TRANSIT MARITIME CONGOLAIS (TMC) Transportation, storage, mail services 163,308.15 Callivoire Food and beverage products 30,383.79 GROUP 4 SECURICOR Public order and security services 43,696.74 Noric Cartes Systemes GROUPE SCHEKINA Transportation, storage, mail services 43,292.74 Noric Cartes Systemes Editorial, design, graphic services 31,449.25 OK PLAST Material handling machinery 31,973.84 SARL OPTIMUS CI Food and beverage products 34,479.90 SARL OPTIMUS CI Food and beverage products 34,479.90 SARL OPTIMUS CI Food and beverage products 34,479.90 SARL OPTIMUS CI Food and beverage products 34,479.90 SARL OPTIMUS CI Food and beverage products 34,479.90 SARL OPTIMUS CI Food and beverage products 34,479.90 SARL OPTIMUS CI Food and beverage products 34,479.90 SCIETTE IVIDIRIEM CI Food and domestic services 24,110.00 SCI TIMA Transportation, storage, mail services 34,420.96 SOCIETE CIVILE IMMOBILIERE LA GRACE Public sector relates ervices 34,696.74 SOCIETE IVOIRIENNE DE MANUTENTION E Transportation, storage, mail services 34,696.74 CES CO.Ltd. Farming, fishing equipment 554,287.30 CES CO.Ltd. Financial and insurance services 38,478.40 GES CO.Ltd. Financial and insurance services 38,487.40 GENUPO BM INC Financial and insurance services 37,788.01 CES CO.Ltd. Financial and insurance services 38,487.40 GENUPO BM INC Financial and insurance services 37,260.00 Financial and insurance services 38,497.40 Republic of Korea Service Bureau Fuel Station Fuels and Univical cleaning services 41,300.00 Financial and insurance services 42,300.00 Financial and insurances services 42,300.00 Financial and insurances services 42,300.00		·	• ·	
Congo ETS LA PAIX Transportation, storage, mail services 30,000 Congo ETS LA PAIX Transportation, storage, mail services 162,000 TRANSIMEX Transportation, storage, mail services 162,000 TRANSIMEX Transportation, storage, mail services 162,000 TRANSIMEX Transportation, storage, mail services 163,000 Transportation, storage, mail services 183,000 Cote d'Ivoire Callivoire GROUP 4 SECURICOR Public order and security services 30,000 Côte d'Ivoire GROUP 4 SECURICOR Public order and security services 30,000 Côte d'Ivoire GROUP 5 SCHEKINA Transportation, storage, mail services 31,000 Côte d'Ivoire Voire Cartes Systemes Editorial, design, graphic services 31,000 Côte d'Ivoire Voire Cartes Systemes Editorial, design, graphic services 31,000 Côte d'Ivoire NC PLAST Material handling machinery 31,000 Côte d'Ivoire SARL OPTIMUS CI Food and beverage products 34,000 Côte d'Ivoire SARL OPTIMUS CI Industrial cleaning services 22,000 Côte d'Ivoire SARL OPTIMUS CI Industrial cleaning services 32,000 Côte d'Ivoire SARL OPTIMUS CI Industrial cleaning services 32,000 Côte d'Ivoire SARL OPTIMUS CI Personal and domestic services 32,000 Côte d'Ivoire SARL OPTIMUS CI Personal and domestic services 32,000 Côte d'Ivoire SOCIETE (VILE IMMOBILIERE LA GRACE Public sector related services 34,000 Côte d'Ivoire SOCIETE (VILE IMMOBILIERE LA GRACE Public sector related services 43,000 Côte d'Ivoire Unspecified Vendor Transportation, storage, mail services 54,000 Côte d'Ivoire Unspecified Vendor Food and beverage products 10,137,000 Cote d'Ivoire Unspecified Vendor Food and beverage products 10,137,000 Cote d'Ivoire Unspecified Vendor Food and beverage products 10,137,000 Cote d'Ivoire Unspecified Vendor Food and beverage products 10,137,000 Cote d'Ivoire Unspecified Vendor Food and beverage products 10,137,000 Cote d'Ivoire Unspecified Vendor Food and beverage food cote services 10,137,000 Cote d'Ivoire Unspecified Vendor Food Cote deviage products 10,137,000 Cote d'Ivoire 10,137,000 Cote d'Ivoire 10,137,000 Cote d'Ivoire 10,137,000 Cote d'Ivoire	AOGC DISTRIBUTION				
Congo ETS LA PAIX Transportation, storage, mail services 30,7 Congo TRANSIMEX Transportation, storage, mail services 162,3 Congo TRANSIT MARITIME CONGOLAIS (TMC) Transportation, storage, mail services 183,3 Côte d'Ivoire Callivoire Food and beverage products 30,3 Côte d'Ivoire GROUP 4 SECURICOR Public order and security services 43,6 Côte d'Ivoire GROUPE SCHEKINA Transportation, storage, mail services 34,4 Côte d'Ivoire OK PLAST Material handling machinery 31,6 Côte d'Ivoire OK PLAST Material handling machinery 31,8 Côte d'Ivoire SARL OPTIMUS CI Food and beverage products 34,4 Côte d'Ivoire SARL OPTIMUS CI Mining and well drilling equipment 47,4 Côte d'Ivoire SARL OPTIMUS CI Personal and domestic services 24,4 Côte d'Ivoire SARL OPTIMUS CI Personal and domestic services 24,4 Côte d'Ivoire SCI TIMA Transportation, storage, mail services 34,4 Côte d'Ivoire SCI TIMA	ETS LA PAIX TRANSIMEX TRANSPORTATION	-		S .	,
Congo TRANSIT MARITIME CONGOLAIS (TMC) Transportation, storage, mail services 183,7 Côte d'Ivoire Callivoire Food and beverage products 30,3 Côte d'Ivoire GROUP 4 SECURICOR Public order and security services 43,8 Côte d'Ivoire GROUPE SCHEKINA Transportation, storage, mail services 34,6 Côte d'Ivoire Ivoire Cartes Systemes Editorial, design, graphic services 31,4 Côte d'Ivoire OK PLAST Material handling machinery 31,5 Côte d'Ivoire SARL OPTIMUS CI Food and beverage products 34,6 Côte d'Ivoire SARL OPTIMUS CI Industrial cleaning services 2,6 Côte d'Ivoire SARL OPTIMUS CI Industrial cleaning services 2,6 Côte d'Ivoire SARL OPTIMUS CI Industrial cleaning services 2,6 Côte d'Ivoire SARL OPTIMUS CI Personal and domestic services 2,4 Côte d'Ivoire SARL OPTIMUS CI Personal and domestic services 24,7 Côte d'Ivoire SARL OPTIMUS CI Personal and domestic services 24,7 Côte d'Ivoire SCI TIMA Transportation, storage, mail services 34,6 Côte d'Ivoire SCI TIMA Transportation, storage, mail services 34,6 Côte d'Ivoire SOCIETE IVOIRIENNE DE MANUTENTION E Transportation, storage, mail services 43,6 Côte d'Ivoire Unspecified Vendor Food and beverage products 1,037,7 Cuba CES Co.Ltd. Financial and insurance services 16,0 Cuba CES Co.Ltd. Financial and insurance services 18,0 Cuba GRUPO BM INC Farming, fishing equipment 554,2 Cuba GRUPO BM INC Financial and insurance services 1,3 Cuba GRUPO BM INC Financial and insurance services 1,3 Cuba GRUPO BM INC Financial and insurance services 1,3 Cuba GRUPO BM INC Financial and insurance services 1,3 Cuba GRUPO BM INC Financial and insurance services 1,3 Cuba GRUPO BM INC Financial and insurance services 1,3 Cuba GRUPO BM INC Financial and insurance services 1,3 Cuba GRUPO BM INC Financial and insurance services 1,3 Cuba GRUPO BM INC Financial and insurance services 1,3 Cuba GRUPO BM INC Financial and insurance services 1,3 Cuba GRUPO BM INC Financial and insurance services 1,3 Cuba GRUPO BM INC Financial and insurance services 1,3 Cuba GRUPO BM INC Financial and insurance services 1,3 Cuba	TRANSIT MARITIME CONGOLAIS (TMC) Callivoire Food and beverage products 30,333.79 GROUP 4 SECURICOR Public order and security services 43,696.74 GROUPE SCHEKINA Transportation, storage, mail services 34,292.74 lvoire Cartes Systemes Cidiorial, design, graphic services 31,449.25 OK PLAST Material handling machinery 31,497.84 SARL OPTIMUS CI SARL OPTIMUS CI SARL OPTIMUS CI Mining and well diffling equipment 47,403.38 SARL OPTIMUS CI Mining and direll diffling equipment 47,403.38 SARL OPTIMUS CI Mining and well diffling equipment 47,403.38 SARL OPTIMUS CI Personal and domestic services 24,110.00 SCI TIMA Transportation, storage, mail services 43,696.74 SOCIETE CIVILE IMMOBILIERE LA GRACE Public sector lated services 43,696.74 SOCIETE IVOIRIENNE DE MANUTENTION E Transportation, storage, mail services 43,696.74 SOCIETE GORD MINC Food and beverage products 1,037,188.27 CES Co.Ltd. Financial and insurance services 894.47 CES CO.Ltd. Financial and insurance services 894.47 CES CO.Ltd. Financial and insurance services 18,762.46 GRUPO BM INC Farming, fishing equipment 212,829.22 GRUPO BM INC Financial and insurance services 1,338.05 GRUPO BM INC Financial and insurance services 1,338.05 GRUPO BM INC Financial and insurance services 1,739.01 CAMP OPERATING GROUP LTD Management and admin services 1,739.01 CAMP OPERATING GROUP LTD Management and admin services 1,340.00 SVOS SPOL S.R.O Motor vehicles and parts 1,198.972.40 Republic of Korea Service Bureau Fuel Station Fuels and lubricants etc. 53,400.00 of the Congo Africom Transportation, storage, mail services 43,000.00 of the Congo Africom Transportation, storage, mail services 73,260.00 of the Congo ARTEL CONGO RDC SA Engineering and research services 10,798.01 Transportation, storage, mail services 10,798.00 Transportation, storage, mail services 10,798.00 Transportation, storage, mail services 10,798.00 Transportation, storage, mail services 10,798.00 Transportation, storage, mail services 10,798.00 Transportation, storage, mail services 10,798.00 Transportation, storag	Congo	ETS LA PAIX	Transportation, storage, mail services	30,733.38
Côte d'Ivoire Callivoire GROUP 4 SECURICOR Public order and security services 43,0 Côte d'Ivoire GROUP 4 SECURICOR Public order and security services 43,0 Côte d'Ivoire GROUPE SCHEKINA Transportation, storage, mail services 34,0 Côte d'Ivoire Ivoire Cartes Systemes Editorial, design, graphic services 31,4 Côte d'Ivoire OK PLAST Material handling machinery 31,5 Côte d'Ivoire SARL OPTIMUS CI Food and beverage products 34,4 Côte d'Ivoire SARL OPTIMUS CI Industrial cleaning services 2,6 Côte d'Ivoire SARL OPTIMUS CI Industrial cleaning services 2,6 Côte d'Ivoire SARL OPTIMUS CI Mining and well drilling equipment 47,4 Côte d'Ivoire SARL OPTIMUS CI Mining and well drilling equipment 47,4 Côte d'Ivoire SARL OPTIMUS CI Personal and domestic services 24,7 Côte d'Ivoire SCI TIMA Transportation, storage, mail services 54,6 Côte d'Ivoire SCI TIMA Transportation, storage, mail services 54,6 Côte d'Ivoire SOCIETE CIVILE IMMOBILIERE LA GRACE Public sector related services 43,6 Côte d'Ivoire SOCIETE IVOIRIENNE DE MANUTENTION E Transportation, storage, mail services 51,6 Côte d'Ivoire Unspecified Vendor Food and beverage products 11,037,7 Cuba CES Co.Ltd. Farming, fishing equipment 554,6 Cuba CES Co.Ltd. Farming, fishing equipment 554,6 Cuba GRUPO BM INC Farming, fishing equipment 212,6 Cuba GRUPO BM INC Farming, fishing equipment 212,6 Cuba GRUPO BM INC Farming, fishing equipment 212,6 Cuba GRUPO BM INC Financial and insurance services 13,7 Cuba GRUPO BM INC Financial and insurance services 14,7 Cuba GRUPO BM INC Financial and insurance services 17,7 Cuba GRUPO BM INC Financial and insurance services 17,7 Cuba GRUPO BM INC Financial and insurance services 17,7 Cuba GRUPO BM INC Financial and insurance services 17,7 Cuba GRUPO BM INC Financial and insurance services 17,7 Cuba GRUPO BM INC Financial and insurance services 17,7 Cuba GRUPO BM INC Financial and insurance services 17,7 Cuba GRUPO BM INC Financial and insurance services 17,7 Cuba GRUPO BM INC Financial and insurance services 17,7 Cuba GRUPO BM INC Financial and insur	Callivoire Food and beverage products 30,383.79 GROUP 4 SECURICOR Public order and security services 43,696.74 GROUPE SCHEKINA Transportation, storage, mail services 31,492.74 Ivoire Cartes Systemes Editorial, design, graphic services 31,449.25 OK PLAST Material handling machinery 31,973.84 SARL OPTIMUS CI Food and beverage products 34,479.90 SARL OPTIMUS CI Houstrial cleaning services 2,851.72 SARL OPTIMUS CI Houstrial cleaning services 2,851.72 SARL OPTIMUS CI Houstrial cleaning services 2,4,110.00 SCI TIMA FORDIMUS CI Personal and domestic services 24,110.00 SCI TIMA Transportation, storage, mail services 43,696.74 SOCIETE CIVILE IMMOBILIERE LA GRACE Public sector related services 43,696.74 SOCIETE VOIRIENNE DE MANUTENTION E Transportation, storage, mail services 51,611.22 Unspecified Vendor Food and beverage products 1,037,188.27 CES Co.Ltd. Farming, fishing equipment 554,287.30 CES Co.Ltd. Farming, fishing equipment 54,287.30 CES Co.Ltd. Financial and insurance services 894.47 CES Co.Ltd. Industrial cleaning services 18,646.40 GRUPO BM INC Financial and insurance services 18,799.01 CAMP OPERATING GROUP LTD Management and admin services 17,799.01 CAMP OPERATING GROUP LTD Management and admin services 17,380.00 SVOS SPOL S.R.O Motor vehicles and parts 1,198,972.40 Republic of Korea Service Bureau Fuel Station Fuels and lubricants etc. 58,367.14 of the Congo Africom Fuels and lubricants etc. 53,400.00 of the Congo Africom Transportation, storage, mail services 42,300.00 of the Congo Africom Fuels and lubricants etc. 53,400.00 of the Congo Africom Transportation, storage, mail services 30,798.00 of the Congo ASSEMBLEE EPISCOPALE PROVINCIALE DE Management and admin services 30,798.00 of the Congo ASSEMBLEE EPISCOPALE PROVINCIALE DE Management and admin services 50,676.80 of the Congo CHRISTINE NYEMBO WHAMBUWA Transportation, storage, mail services 50,676.80 of the Congo CHRISTINE NYEMBO WHAMBUWA Transportation, storage, mail services 50,676.80	Congo	TRANSIMEX	Transportation, storage, mail services	162,308.15
Côte d'Ivoire GROUP 4 SECURICOR Public order and security services 34,6 Côte d'Ivoire GROUPE SCHEKINA Transportation, storage, mail services 34,7 Côte d'Ivoire Ok PLAST Material handling machinery 31,5 Côte d'Ivoire OK PLAST Material handling machinery 31,5 Côte d'Ivoire SARL OPTIMUS CI Food and beverage products 34,7 Côte d'Ivoire SARL OPTIMUS CI Industrial cleaning services 2,6 Côte d'Ivoire SARL OPTIMUS CI Industrial cleaning services 2,6 Côte d'Ivoire SARL OPTIMUS CI Mining and well drilling equipment 47,7 Côte d'Ivoire SARL OPTIMUS CI Personal and domestic services 24,7 Côte d'Ivoire SARL OPTIMUS CI Personal and domestic services 24,7 Côte d'Ivoire SARL OPTIMUS CI Personal and domestic services 34,8 Côte d'Ivoire SOCIETE CIVILE IMMOBILIERE LA GRACE Public sector related services 43,8 Côte d'Ivoire SOCIETE CIVILE IMMOBILIERE LA GRACE Public sector related services 43,8 Côte d'Ivoire SOCIETE CIVILE IMMOBILIERE LA GRACE Public sector related services 43,8 Côte d'Ivoire SOCIETE CIVILE IMMOBILIERE LA GRACE Public sector related services 51,8 Côte d'Ivoire SOCIETE CIVILE IMMOBILIERE LA GRACE Public sector related services 51,8 Côte d'Ivoire SOCIETE CIVILE IMMOBILIERE LA GRACE Public sector related services 51,8 Côte d'Ivoire SOCIETE CIVILE IMMOBILIERE LA GRACE Public sector related services 51,8 Côte d'Ivoire SOCIETE SOCI	GROUP 4 SECURICOR GROUPE SCHEKINA Transportation, storage, mail services 34,292.74 Ivoire Cartes Systemes Editorial, design, graphic services 31,449.25 OK PLAST Material handling machinery 31,973.84 SARL OPTIMUS CI Food and beverage products 34,479.90 SARL OPTIMUS CI Industrial cleaning services 32,851.72 SARL OPTIMUS CI Mining and well drilling equipment 47,403.38 SARL OPTIMUS CI Personal and domestic services 24,110.00 SCI TIMA SCI TIMA Transportation, storage, mail services 34,420.96 SOCIETE CIVILE IMMOBILIERE LA GRACE Public sector related services 43,696.74 SOCIETE IVOIRIENNE DE MANUTENTION E Transportation, storage, mail services 51,611.22 Unspecified Vendor Food and beverage products 1,037,188.27 CES Co.Ltd. Framing, fishing equipment 554,287.30 CES Co.Ltd. Framing, fishing equipment 554,287.30 CES Co.Ltd. Framing, fishing equipment 554,287.30 CES Co.Ltd. Framing, fishing equipment 554,287.30 CES CO.Ltd. Framing, fishing equipment 554,287.30 CES CO.Ltd. Framing, fishing equipment 554,287.30 CES CO.Ltd. Framing, fishing equipment 564,287.30 CES CO.Ltd. Framing, fishing equipment 576,296.20 GRUPO BM INC Framing, fishing equipment 121,289.22 GRUPO BM INC Framing, fishing equipment 121,289.22 GRUPO BM INC Framing, fishing equipment 121,289.22 GRUPO BM INC Framing, fishing equipment 121,289.22 GRUPO BM INC Framing, fishing equipment 122,289.22 GRUPO BM INC Framing, fishing equipment 124,289.22 GRUPO BM INC Framing, fishing equipment 126,289.22 GRUPO BM INC Framing, fishing equipment 127,789.01 Management and admin services 13,380.05 Framing, fishing equipment 128,299.22 GRUPO BM INC Framing, fishing equipment 129,299.22 GRUPO BM INC Framing, fishing equipment 120,299.22 GRUPO BM INC Framing, fishing equipment 121,289.22 GRUPO BM INC Framing, fishing equipment 122,299.22 GRUPO BM INC Framing, fishing equipment 123,299.22 GRUPO BM INC Framing, fishing equipment 124,209.22 GRUPO BM INC Framing, fishing equipment 125,299.22 GRUPO BM INC Framing, fishing equipment 126,209.22 GRUPO BM INC Framing, fishing Framing,	Congo	TRANSIT MARITIME CONGOLAIS (TMC)	Transportation, storage, mail services	183,792.51
Côte d'Ivoire GROUPE SCHEKINA Transportation, storage, mail services 34,4 Côte d'Ivoire Noire Cartes Systemes Editorial, design, graphic services 31,4 Côte d'Ivoire OK PLAST Material handling machinery 31,5 Côte d'Ivoire SARL OPTIMUS CI Food and beverage products 34,4 Côte d'Ivoire SARL OPTIMUS CI Industrial cleaning services 2,5 Côte d'Ivoire SARL OPTIMUS CI Industrial cleaning services 2,5 Côte d'Ivoire SARL OPTIMUS CI Personal and domestic services 24,4 Côte d'Ivoire SARL OPTIMUS CI Personal and domestic services 24,4 Côte d'Ivoire SCI TIMA Transportation, storage, mail services 34,6 Côte d'Ivoire SCI TIMA Transportation, storage, mail services 34,6 Côte d'Ivoire SOCIETE CIVILE IMMOBILIERE LA GRACE Public sector related services 43,6 Côte d'Ivoire SOCIETE IVOIRIENNE DE MANUTENTION E Transportation, storage, mail services 43,6 Côte d'Ivoire Unspecified Vendor Food and beverage products 10,037,7 Cuba CES Co.Ltd. Financial and insurance services 8 Cuba CES Co.Ltd. Financial and insurance services 18,7 Cuba GRUPO BM INC Farming, fishing equipment 212,6 Cuba GRUPO BM INC Farming, fishing equipment 212,6 Cuba GRUPO BM INC Farming, fishing equipment 212,6 Cuba GRUPO BM INC Farming, fishing equipment 212,6 Cuba GRUPO BM INC Farming, fishing equipment 212,6 Cuba GRUPO BM INC Farming, fishing equipment 212,6 Cuba GRUPO BM INC Farming, fishing equipment 212,6 Cuba GRUPO BM INC Farming, fishing equipment 212,6 Cuba GRUPO BM INC Financial and insurance services 1,7 Cuba GRUPO BM INC Financial and insurance services 1,7 Cuba GRUPO BM INC Financial and insurance services 1,7 Cuba GRUPO BM INC Financial and insurance, services 1,7 Cuba GRUPO BM INC Financial and insurance, services 1,7 Cuba GRUPO BM INC Financial and insurance, services 1,7 Cuba GRUPO BM INC Financial and insurance, services 1,7 Cuba GRUPO BM INC Financial and insurance, services 1,7 Cuba GRUPO BM INC Financial and insurance, services 1,7 Cuba GRUPO BM INC Financial and insurance, services 1,7 Cuba GRUPO BM INC Financial and insurance, services 1,7 Cuba GRU	GROUPE SCHEKINA Transportation, storage, mail services 34,292.74 Noire Cartes Systemes Editorial, design, graphic services 31,449.25 OK PLAST Material handling machinery 31,973.84 SARL OPTIMUS CI Food and beverage products 34,479.90 SARL OPTIMUS CI Industrial cleaning services 2,851.72 SARL OPTIMUS CI Industrial cleaning services 2,851.72 SARL OPTIMUS CI Mining and well drilling equipment 47,403.38 SARL OPTIMUS CI Personal and domestic services 24,110.00 SCI TIMA Transportation, storage, mail services 43,696.74 SOCIETE IOVIRLE IMMOBILIERE LA GRACE Public sector related services 43,696.74 SOCIETE IOVIRLENNE DE MANUTENTION E Transportation, storage, mail services 51,611.22 Unspecified Vendor Food and beverage products 1,037,188.27 CES Co.Ltd. Farming, fishing equipment 554,287.30 CES Co.Ltd. Farming, fishing equipment 554,287.30 CES Co.Ltd. Industrial cleaning services 18,762.46 GRUPO BM INC Farming, fishing equipment 212,829.22 GRUPO BM INC Farming, fishing equipment 212,829.22 GRUPO BM INC Financial and insurance services 13,338.05 GRUPO BM INC Financial and insurance services 17,789.01 CAMP OPERATING GROUP LTD Management and admin services 17,789.01 CAMP OPERATING GROUP LTD Management and admin services 17,326.0.00 SVOS SPOL S.R.O Motor vehicles and parts 1,198,972.40 Republic of Korea Service Bureau Fuel Station Fuels and lubricants etc. 58,367.14 of the Congo Africom Transportation, storage, mail services 42,300.00 of the Congo Africom Transportation, storage, mail services 30,798.00 of the Congo Africom Fuels and lubricants etc. 53,400.00 of the Congo ASSCOLATION ASTN Transportation, storage, mail services 75,490.89 of the Congo BOLLORE AFRICA LOGISTICS Transportation, storage, mail services 56,028.00 of the Congo CHRISTINE NYEMBO WHAMBUWA Transportation, storage, mail services 56,028.00 of the Congo CHRISTINE NYEMBO WHAMBUWA Transportation, storage, mail services 59,676.89	Côte d'Ivoire	Callivoire	Food and beverage products	30,383.79
Côte d'Ivoire Ivoire Cartes Systemes Editorial, design, graphic services 31,4 Côte d'Ivoire OK PLAST Material handling machinery 31,5 Côte d'Ivoire SARL OPTIMUS CI Food and beverage products 34,4 Côte d'Ivoire SARL OPTIMUS CI Industrial cleaning services 2,8 Côte d'Ivoire SARL OPTIMUS CI Mining and well drilling equipment 47,4 Côte d'Ivoire SARL OPTIMUS CI Personal and domestic services 24,4 Côte d'Ivoire SARL OPTIMUS CI Personal and domestic services 24,4 Côte d'Ivoire SCI TIMA Transportation, storage, mail services 43,8 Côte d'Ivoire SOCIETE CIVILE IMMOBILIERE LA GRACE Public sector related services 43,8 Côte d'Ivoire SOCIETE IVOIRIENNE DE MANUTENTION E Transportation, storage, mail services 51,6 Côte d'Ivoire Unspecified Vendor Food and beverage products 1,037,7 Cuba CES Co.Ltd. Farming, fishing equipment 554,2 Cuba CES Co.Ltd. Financial and insurance services 18,7 Cuba GRUPO BM INC Financial and insurance services 18,7 Cuba GRUPO BM INC Farming, fishing equipment 212,8 Cuba GRUPO BM INC Financial and insurance services 1,5 Cuba GRUPO BM INC Financial and insurance services 1,5 Cuba GRUPO BM INC Financial and insurance services 1,5 Cuba GRUPO BM INC Financial and insurance services 1,5 Cuba GRUPO BM INC Financial and insurance services 1,5 Cuba GRUPO BM INC Industrial cleaning services 1,7 Cyprus CAMP OPERATING GROUP LTD Management and admin services 7,3 Czechia SVOS SPOL S.R.O Motor vehicles and parts 1,198,5 Democratic Republic of Korea Service Bureau Fuel Station Fuels and lubricants etc. 58,6 Democratic Republic of the Congo Africom Fuels and lubricants etc. 53,6 Democratic Republic of the Congo Africom Transportation, storage, mail services 84,6	Noire Cartes Systemes			,	
Côte d'Ivoire OK PLAST Material handling machinery 31,5 Côte d'Ivoire SARL OPTIMUS CI Food and beverage products 34,4 Côte d'Ivoire SARL OPTIMUS CI Industrial cleaning services 2,6 Côte d'Ivoire SARL OPTIMUS CI Mining and well drilling equipment 47,4 Côte d'Ivoire SARL OPTIMUS CI Personal and domestic services 24,7 Côte d'Ivoire SARL OPTIMUS CI Personal and domestic services 24,7 Côte d'Ivoire SCI TIMA Transportation, storage, mail services 54,6 Côte d'Ivoire SCI TIMA Transportation, storage, mail services 54,7 Côte d'Ivoire SOCIETE (VIOIRIENNE DE MANUTENTION E Transportation, storage, mail services 51,6 Côte d'Ivoire Unspecified Vendor Food and beverage products 1,037,7 Cuba CES Co.Ltd. Farming, fishing equipment 554,2 Cuba CES Co.Ltd. Financial and insurance services 18,5 Cuba GRUPO BM INC Farming, fishing equipment 212,6 Cuba GRUPO BM INC Farming, fishing eq	OK PLAST SARL OPTIMUS CI SARL OPTIMUS CI Industrial cleaning services SARL OPTIMUS CI SARL OPTIMUS CI SARL OPTIMUS CI SARL OPTIMUS CI SARL OPTIMUS CI SARL OPTIMUS CI Mining and well drilling equipment M7,403.38 SARL OPTIMUS CI Personal and domestic services Mining and well drilling equipment M7,403.38 SARL OPTIMUS CI Personal and domestic services M8,400.96 SOCIETE CIVILE IMMOBILIERE LA GRACE Public sector related services M8,409.67 SOCIETE CIVILE IMMOBILIERE LA GRACE Public sector related services M8,409.67 SOCIETE IVOIRIENNE DE MANUTENTION E Transportation, storage, mail services M9,417 CES CO.Ltd. Financial and insurance services M94,47 CES CO.Ltd. Financial and insurance services M84,47 .00 Motor vehicles and parts M1,98,972.40 CES CO.Ltd. Financial and insurance services M84,47 M1,98,972.40 CES CO.Ltd. Financial and insurance services M84,400.00 M1,98,972.40 CES CO.Ltd. Financial and insurance services M84,000.00 M1,98,972.40 CES CO.Ltd. M1,98,972.40 CES CO.Ltd. M1,98,972.40 CES CO.Ltd. M1,98,972.40 CES CO.Ltd. M1,98,972.40 CES CO.Ltd. M1,98,972.40 CES CO.Ltd. M1,98,972.40 CES CO.Ltd. M1,98,972.40 CES CO.Ltd. M1,98,972.40 CES CO.Ltd. M1,98,972.40 CES CO.Ltd. M1,98,972.40 CES CO.Ltd. M1,98,9				
Côte d'Ivoire SARL OPTIMUS CI Food and beverage products 34,4 Côte d'Ivoire SARL OPTIMUS CI Industrial cleaning services 2,8 Côte d'Ivoire SARL OPTIMUS CI Mining and well drilling equipment 47,4 Côte d'Ivoire SARL OPTIMUS CI Personal and domestic services 24,5 Côte d'Ivoire SARL OPTIMUS CI Personal and domestic services 24,5 Côte d'Ivoire SCI TIMA Transportation, storage, mail services 54,4 Côte d'Ivoire SOCIETE CIVILE IMMOBILIERE LA GRACE Public sector related services 43,6 Côte d'Ivoire SOCIETE IVOIRIENNE DE MANUTENTION E Transportation, storage, mail services 51,6 Côte d'Ivoire Unspecified Vendor Food and beverage products 11,037,7 Cuba CES Co.Ltd. Farming, fishing equipment 554,6 Cuba CES Co.Ltd. Farming, fishing equipment 554,6 Cuba CES Co.Ltd. Financial and insurance services 8,6 Cuba GRUPO BM INC Farming, fishing equipment 212,6 Cuba GRUPO BM INC Farming, fishing equipment 212,6 Cuba GRUPO BM INC Farming, fishing equipment 212,6 Cuba GRUPO BM INC Financial and insurance services 11,7 Cuba GRUPO BM INC Financial and insurance services 11,7 Cuba GRUPO BM INC Financial and insurance services 11,7 Cuba GRUPO BM INC Financial and insurance services 11,7 Cuba GRUPO BM INC Financial and insurance services 11,7 Cuba GRUPO BM INC Financial and insurance services 11,7 Cuba GRUPO BM INC Financial and insurance services 11,7 Cuba GRUPO BM INC Financial and insurance services 11,7 Cuba GRUPO BM INC Financial and insurance services 11,7 Cuba GRUPO BM INC Financial and insurance services 11,7 Cuba GRUPO BM INC Financial and insurance services 11,7 Cuba GRUPO BM INC Financial and insurance services 11,7 Cuba GRUPO BM INC Financial and insurance services 11,7 Cuba GRUPO BM INC Financial and insurance services 11,7 Cuba GRUPO BM INC Financial and insurance services 11,7 Cuba GRUPO BM INC Financial and insurance services 11,7 Cuba GRUPO BM INC Financial and insurance services 11,7 Cuba GRUPO BM INC Financial and insurance services 11,7 Cuba GRUPO BM INC Financial and insurance services 11,7 Cuba GRUPO BM INC Financial and	SARL OPTIMUS CI Industrial cleaning services 2,851,72 SARL OPTIMUS CI Mining and well drilling equipment 47,403.88 SARL OPTIMUS CI Mining and well drilling equipment 47,403.88 SARL OPTIMUS CI Personal and domestic services 24,110.00 SCI TIMA Transportation, storage, mail services 54,420.96 SOCIETE CIVILE IMMOBILIERE LA GRACE Public sector related services 43,696,74 SOCIETE IVOIRIENNE DE MANUTENTION E Transportation, storage, mail services 1,037,188.27 CES CO.Ltd. Farming, fishing equipment 554,287.30 CES CO.Ltd. Farming, fishing equipment 554,287.30 CES CO.Ltd. Farming, fishing equipment 554,287.30 CES CO.Ltd. Industrial cleaning services 18,762.46 GRUPO BM INC Farming, fishing equipment 212,2829.22 GRUPO BM INC Farming, fishing equipment 212,2829.22 GRUPO BM INC Farming, fishing equipment 212,829.22 GRUPO BM INC Financial and insurance services 13,338.05 GRUPO BM INC Financial and insurance services 17,789.01 CAMP OPERATING GROUP LTD Management and admin services 73,260.00 SVOS SPOL S.R.O Motor vehicles and parts 1,198,972.40 Republic of Korea Service Bureau Fuel Station Fuels and lubricants etc. 58,367.14 of the Congo Action Transportation, storage, mail services 84,000.00 of the Congo Africom Transportation, storage, mail services 30,798.00 of the Congo Africom Transportation, storage, mail services 30,798.00 of the Congo ASSEMBLEE EPISCOPALE PROVINCIALE DE Management and admin services 30,798.00 of the Congo ASSEMBLEE EPISCOPALE PROVINCIALE DE Management and admin services 59,676.49 of the Congo ASSEMBLEE EPISCOPALE PROVINCIALE DE Management and admin services 59,676.49 of the Congo ASSEMBLEE EPISCOPALE PROVINCIALE DE Management and admin services 59,676.49 of the Congo ASSOCIATION ASTN Transportation, storage, mail services 59,676.49 of the Congo CHRISTINE NYEMBO WHAMBUWA Transportation, storage, mail services 59,676.49		•		,
Côte d'Ivoire SARL OPTIMUS CI Mining and well drilling equipment 47,4 Côte d'Ivoire SARL OPTIMUS CI Personal and domestic services 24,4 Côte d'Ivoire SCI TIMA Transportation, storage, mail services 54,4 Côte d'Ivoire SCI TIMA Transportation, storage, mail services 54,6 Côte d'Ivoire SCI TIMA Transportation, storage, mail services 54,6 Côte d'Ivoire SOCIETE CIVILE IMMOBILIERE LA GRACE Public sector related services 43,6 Côte d'Ivoire SOCIETE IVOIRIENNE DE MANUTENTION E Transportation, storage, mail services 51,6 Côte d'Ivoire Unspecified Vendor Food and beverage products 1,037,7 Cuba CES Co.Ltd. Farming, fishing equipment 554,2 Cuba CES Co.Ltd. Farming, fishing equipment 554,2 Cuba CES Co.Ltd. Financial and insurance services 8,0 Cuba CES Co.Ltd. Farming, fishing equipment 212,8 Cuba GRUPO BM INC Farming, fishing equipment 212,8 Cuba GRUPO BM INC Farming, fishing equipment 212,8 Cuba GRUPO BM INC Farming, fishing equipment 212,8 Cuba GRUPO BM INC Financial and insurance services 17,7 Cuba GRUPO BM INC Financial and insurance services 17,7 Cuba GRUPO BM INC Financial and insurance services 17,8 Cuba GRUPO BM INC Financial and insurance services 17,8 Cuba GRUPO BM INC Financial and insurance services 17,8 Cuba GRUPO BM INC Financial and insurance services 17,8 Cuba GRUPO BM INC Financial and insurance services 17,8 Cuba GRUPO BM INC Financial and insurance services 17,8 Cuba GRUPO BM INC Financial and insurance services 17,8 Cuba GRUPO BM INC Financial and insurance services 17,8 Cuba GRUPO BM INC Financial and insurance services 17,9 Cuba GRUPO BM INC Financial and insurance services 17,9 Cuba GRUPO BM INC Financial and insurance services 17,9 Cuba GRUPO BM INC Financial and insurance services 17,9 Cuba GRUPO BM INC Financial and insurance services 17,9 Cuba GRUPO BM INC Financial and insurance services 17,9 Cuba GRUPO BM INC Financial and insurance services 18,0 Cuba GRUPO BM INC Financial and insurance services 18,0 Cuba GRUPO BM INC Financial and insurance services 18,0 Cuba GRUPO BM INC Financial and insuranc	SARL OPTIMUS CI SARL OPTIMUS CI Mining and well drilling equipment A7,403.38 SARL OPTIMUS CI Personal and domestic services 24,110.00 SCI TIMA Transportation, storage, mail services 54,420.96 SOCIETE CIVILE IMMOBILIERE LA GRACE Public sector related services 43,696.74 SOCIETE IVOIRIENNE DE MANUTENTION E Transportation, storage, mail services 11,037,188.27 CES Co.Ltd. Farming, fishing equipment 554,287.30 CES Co.Ltd. Farming, fishing equipment 554,287.30 CES Co.Ltd. Financial and insurance services 894.47 CES Co.Ltd. Financial and insurance services 18,762.46 GRUPO BM INC Farming, fishing equipment 212,2829.2 GRUPO BM INC Farming, fishing equipment 212,829.2 GRUPO BM INC Financial and insurance services 13,380.55 GRUPO BM INC Financial and insurance services 17,789.01 CAMP OPERATING GROUP LTD Management and admin services 17,789.01 CAMP OPERATING GROUP LTD Management and admin services 13,360.00 SYOS SPOL S.R.O Motor vehicles and parts 1,198.972.40 Republic of Korea Service Bureau Fuel Station Fuels and lubricants etc. 58,367.14 of the Congo Africom Transportation, storage, mail services 42,300.00 of the Congo Alrecom ASSEMBLEE EPISCOPALE PROVINCIALE DE Management and admin services 30,798.00 of the Congo ASSEMBLEE EPISCOPALE PROVINCIALE DE Management and admin services 30,798.00 of the Congo ASSOCIATION ASTN Transportation, storage, mail services 59,676.48 of the Congo CHRISTINE NYEMBO WHAMBUWA Transportation, storage, mail services 59,676.48				
Côte d'Ivoire SARL OPTIMUS CI Mining and well drilling equipment 47.4 Côte d'Ivoire SARL OPTIMUS CI Personal and domestic services 24.7 Côte d'Ivoire SCI TIMA Transportation, storage, mail services 54.4 Côte d'Ivoire SOCIETE CIVILE IMMOBILIERE LA GRACE Public sector related services 43.6 Côte d'Ivoire SOCIETE IVOIRIENNE DE MANUTENTION E Transportation, storage, mail services 51.6 Côte d'Ivoire Unspecified Vendor Food and beverage products 1,037,7 Cuba CES Co.Ltd. Farming, fishing equipment 554.2 Cuba CES Co.Ltd. Financial and insurance services 8 Cuba CES Co.Ltd. Industrial cleaning services 18,7 Cuba GRUPO BM INC Farming, fishing equipment 212.8 Cuba GRUPO BM	SARL OPTIMUS CI SARL OPTIMUS CI Personal and domestic services 24,110.00 SCI TIMA Transportation, storage, mail services 54,420.96 SOCIETE CIVILE IMMOBILIERE LA GRACE Public sector related services 55,611.22 Unspecified Vendor Food and beverage products 1,037,188.27 CES Co.Ltd. Farming, fishing equipment 554,287.30 CES Co.Ltd. Farming, fishing equipment 554,287.30 CES Co.Ltd. Farming, fishing equipment CES Co.Ltd. Farming, fishing equipment CES Co.Ltd. Farming, fishing equipment CES Co.Ltd. Farming, fishing equipment CES Co.Ltd. Industrial cleaning services 18,762.46 GRUPO BM INC Farming, fishing equipment 212,829.22 GRUPO BM INC Farming, fishing equipment CAMP OPERATING GROUP LTD Management and admin services 17,789.01 CAMP OPERATING GROUP LTD Management and admin services 73,260.00 SVOS SPOL S.R.O Motor vehicles and parts 1,198,972.40 Republic of Korea Service Bureau Fuel Station Fuels and lubricants etc. 58,367.14 of the Congo ACTION SOCIALE CHECHE Transportation, storage, mail services 42,300.00 of the Congo Africom Transportation, storage, mail services 30,798.00 of the Congo ASSEMBLEE EPISCOPALE PROVINCIALE DE Management and admin services 59,676.48 of the Congo CHRISTINE NYEMBO WHAMBUWA Transportation, storage, mail services 59,676.48 of the Congo CHRISTINE NYEMBO WHAMBUWA Transportation, storage, mail services			8 .	
Côte d'IvoireSARL OPTIMUS CIPersonal and domestic services24,Côte d'IvoireSCI TIMATransportation, storage, mail services54,6Côte d'IvoireSOCIETE CIVILE IMMOBILIERE LA GRACEPublic sector related services43,6Côte d'IvoireSOCIETE IVOIRIENNE DE MANUTENTION ETransportation, storage, mail services51,6Côte d'IvoireUnspecified VendorFood and beverage products1,037,7CubaCES Co.Ltd.Farming, fishing equipment554,2CubaCES Co.Ltd.Financial and insurance services8CubaCES Co.Ltd.Industrial cleaning services18,7CubaGRUPO BM INCFarming, fishing equipment212,8CubaGRUPO BM INCFinancial and insurance services1,3CubaGRUPO BM INCIndustrial cleaning services1,7CyprusGRUPO BM INCIndustrial cleaning services1,7CyprusCAMP OPERATING GROUP LTDManagement and admin services73,2CzechiaSVOS SPOL S.R.OMotor vehicles and parts1,198,5Democratic People's Republic of KoreaService Bureau Fuel StationFuels and lubricants etc.58,6Democratic Republic of the CongoACTION SOCIALE CHECHETransportation, storage, mail services53,6Democratic Republic of the CongoAfricomFuels and lubricants etc.53,6Democratic Republic of the CongoAfricomTransportation, storage, mail services84,0	SARL OPTIMUS CI SCI TIMA SCI TIMA Transportation, storage, mail services SOCIETE CIVILE IMMOBILIERE LA GRACE Vublic sector related services SOCIETE (VORIENNE DE MANUTENTION E Transportation, storage, mail services Transportation, storage, mail services SOCIETE (VORIENNE DE MANUTENTION E Transportation, storage, mail services Transportation, storage, mail services Transportation, storage, mail services SOCIETE (VORIENNE DE MANUTENTION E Transportation, storage, mail services			-	
Côte d'IvoireSCI TIMATransportation, storage, mail services54,4Côte d'IvoireSOCIETE CIVILE IMMOBILIERE LA GRACEPublic sector related services43,6Côte d'IvoireSOCIETE IVOIRIENNE DE MANUTENTION ETransportation, storage, mail services51,6Côte d'IvoireUnspecified VendorFood and beverage products1,037,7CubaCES Co.Ltd.Farming, fishing equipment554,2CubaCES Co.Ltd.Financial and insurance services8CubaCES Co.Ltd.Industrial cleaning services18,7CubaGRUPO BM INCFarming, fishing equipment212,8CubaGRUPO BM INCFinancial and insurance services1,7CubaGRUPO BM INCIndustrial cleaning services17,7CyprusCAMP OPERATING GROUP LTDManagement and admin services17,3CzechiaSVOS SPOL S.R.OMotor vehicles and parts1,198,5Democratic People's Republic of KoreaService Bureau Fuel StationFuels and lubricants etc.58,3Democratic Republic of the CongoACTION SOCIALE CHECHETransportation, storage, mail services50,4Democratic Republic of the CongoAfricomFuels and lubricants etc.53,4Democratic Republic of the CongoAfricomFuels and lubricants etc.53,4Democratic Republic of the CongoAfricomTransportation, storage, mail services84,6	SCI TIMA Transportation, storage, mail services 54,420.96				
Côte d'IvoireSOCIETE CIVILE IMMOBILIERE LA GRACEPublic sector related services43,6Côte d'IvoireSOCIETE IVOIRIENNE DE MANUTENTION ETransportation, storage, mail services51,6Côte d'IvoireUnspecified VendorFood and beverage products1,037,7CubaCES Co.Ltd.Farming, fishing equipment554,2CubaCES Co.Ltd.Financial and insurance services8CubaCES Co.Ltd.Industrial cleaning services18,7CubaGRUPO BM INCFarming, fishing equipment212,8CubaGRUPO BM INCFinancial and insurance services1,7CubaGRUPO BM INCIndustrial cleaning services17,7CyprusCAMP OPERATING GROUP LTDManagement and admin services17,3CzechiaSVOS SPOL S.R.OMotor vehicles and parts1,198,5Democratic People's Republic of KoreaService Bureau Fuel StationFuels and lubricants etc.58,3Democratic Republic of the CongoACTION SOCIALE CHECHETransportation, storage, mail services56,0Democratic Republic of the CongoAfricomFuels and lubricants etc.53,4Democratic Republic of the CongoAfricomFuels and lubricants etc.53,4Democratic Republic of the CongoAfricomFuels and lubricants etc.53,4	SOCIETE CIVILE IMMOBILIERE LA GRACE SOCIETE IVOIRIENNE DE MANUTENTION E Unspecified Vendor CES Co.Ltd. Farming, fishing equipment State Cos Co.Ltd. Farming, fishing equipment Farming, fishing equipment Farming, fishing equipment Farming, fishing equipment Farming, fishing equipment Farming, fishing equipment Farming, fishing equipment Farming, fishing equipment Farming, fishing equipment Farming, fishing equipment Farming, fishing equipment Farming, fishing equipment Farming, fishing equipment Farming, fishing Farming, fishing Farming, fishing Farming, fishing Farming, fishing Farming, fishing Farming, fishing Farming, fishing Farming				
Côte d'IvoireSOCIETE IVOIRIENNE DE MANUTENTION ETransportation, storage, mail services51,6Côte d'IvoireUnspecified VendorFood and beverage products1,037,7CubaCES Co.Ltd.Farming, fishing equipment554,2CubaCES Co.Ltd.Financial and insurance services8CubaCES Co.Ltd.Industrial cleaning services18,7CubaGRUPO BM INCFarming, fishing equipment212,8CubaGRUPO BM INCFinancial and insurance services1,7CubaGRUPO BM INCIndustrial cleaning services17,7CyprusCAMP OPERATING GROUP LTDManagement and admin services73,2CzechiaSVOS SPOL S.R.OMotor vehicles and parts1,198,5Democratic People's Republic of KoreaService Bureau Fuel StationFuels and lubricants etc.58,6Democratic Republic of the CongoACTION SOCIALE CHECHETransportation, storage, mail services56,6Democratic Republic of the CongoAfricomFuels and lubricants etc.53,4Democratic Republic of the CongoAfricomFuels and lubricants etc.53,4	SOCIETE IVOIRIENNE DE MANUTENTION E Unspecified Vendor Food and beverage products 1,037,188.27 CES Co.Ltd. Farming, fishing equipment 554,287.30 CES Co.Ltd. Financial and insurance services 894.47 CES Co.Ltd. Industrial cleaning services 18,762.46 GRUPO BM INC Farming, fishing equipment 212,829.22 GRUPO BM INC Farming, fishing equipment 212,829.22 GRUPO BM INC Financial and insurance services 1,338.05 GRUPO BM INC Industrial cleaning services 17,789.01 CAMP OPERATING GROUP LTD Management and admin services 73,260.00 SVOS SPOL S.R.O Motor vehicles and parts 1,198,972.40 Republic of Korea Service Bureau Fuel Station Fuels and lubricants etc. 58,367.14 of the Congo ACTION SOCIALE CHECHE Transportation, storage, mail services 56,028.00 of the Congo Africom Fuels and lubricants etc. 53,400.00 of the Congo Africom Transportation, storage, mail services 42,300.00 of the Congo ARTEL CONGO RDC SA Engineering and research services 42,300.00 of the Congo ASSEMBLEE EPISCOPALE PROVINCIALE DE Management and admin services 59,676.48 of the Congo BOLLORE AFRICA LOGISTICS Transportation, storage, mail services 59,676.48 of the Congo CHRISTINE NYEMBO WHAMBUWA Transportation, storage, mail services 216,000.00				
Côte d'IvoireUnspecified VendorFood and beverage products1,037,7CubaCES Co.Ltd.Farming, fishing equipment554,2CubaCES Co.Ltd.Financial and insurance services8CubaCES Co.Ltd.Industrial cleaning services18,7CubaGRUPO BM INCFarming, fishing equipment212,8CubaGRUPO BM INCFinancial and insurance services1,7CubaGRUPO BM INCIndustrial cleaning services17,7CyprusCAMP OPERATING GROUP LTDManagement and admin services73,2CzechiaSVOS SPOL S.R.OMotor vehicles and parts1,198,5Democratic People's Republic of KoreaService Bureau Fuel StationFuels and lubricants etc.58,6Democratic Republic of the CongoACTION SOCIALE CHECHETransportation, storage, mail services53,4Democratic Republic of the CongoAfricomFuels and lubricants etc.53,4Democratic Republic of the CongoAfricomFuels and lubricants etc.53,4	Unspecified Vendor CES Co.Ltd. Farming, fishing equipment 554,287.30 CES Co.Ltd. Financial and insurance services 894.47 CES Co.Ltd. Financial and insurance services 894.47 CES Co.Ltd. Industrial cleaning services 18,762.46 GRUPO BM INC Farming, fishing equipment 212,829.22 GRUPO BM INC Financial and insurance services 13,338.05 GRUPO BM INC Industrial cleaning services 17,789.01 CAMP OPERATING GROUP LTD Management and admin services 73,260.00 SVOS SPOL S.R.O Motor vehicles and parts 1,198,972.40 of the Congo ACTION SOCIALE CHECHE Transportation, storage, mail services 56,028.00 of the Congo Africom Fuels and lubricants etc. 53,400.00 of the Congo Africom Transportation, storage, mail services 42,300.00 of the Congo ARTEL CONGO RDC SA Engineering and research services 42,300.00 of the Congo ASSEMBLEE EPISCOPALE PROVINCIALE DE Management and admin services 59,676.48 of the Congo BOLLORE AFRICA LOGISTICS Transportation, storage, mail services 59,676.48 of the Congo CHRISTINE NYEMBO WHAMBUWA Transportation, storage, mail services 216,000.00				
CubaCES Co.Ltd.Farming, fishing equipment554,2CubaCES Co.Ltd.Financial and insurance services8CubaCES Co.Ltd.Industrial cleaning services18,7CubaGRUPO BM INCFarming, fishing equipment212,8CubaGRUPO BM INCFinancial and insurance services1,3CubaGRUPO BM INCIndustrial cleaning services1,7,7CyprusCAMP OPERATING GROUP LTDManagement and admin services73,2CzechiaSVOS SPOL S.R.OMotor vehicles and parts1,198,5Democratic People's Republic of KoreaService Bureau Fuel StationFuels and lubricants etc.58,6Democratic Republic of the CongoACTION SOCIALE CHECHETransportation, storage, mail services56,0Democratic Republic of the CongoAfricomFuels and lubricants etc.53,4Democratic Republic of the CongoAfricomFuels and lubricants etc.53,4	CES Co.Ltd. Farming, fishing equipment 554,287.30 CES Co.Ltd. Financial and insurance services 894.47 CES Co.Ltd. Industrial cleaning services 18,762.46 GRUPO BM INC Farming, fishing equipment 212,829.22 GRUPO BM INC Financial and insurance services 1,338.05 GRUPO BM INC Industrial cleaning services 1,338.05 GRUPO BM INC Industrial cleaning services 1,338.05 GRUPO BM INC Industrial cleaning services 17,789.01 CAMP OPERATING GROUP LTD Management and admin services 73,260.00 SVOS SPOL S.R.O Motor vehicles and parts 1,198,972.40 of the Congo ACTION SOCIALE CHECHE Transportation, storage, mail services 56,028.00 of the Congo Africom Fuels and lubricants etc. 53,400.00 of the Congo Africom Transportation, storage, mail services 84,000.00 of the Congo AIRTEL CONGO RDC SA Engineering and research services 42,300.00 of the Congo ASSEMBLEE EPISCOPALE PROVINCIALE DE Management and admin services 75,490.89 of the Congo BOLLORE AFRICA LOGISTICS Transportation, storage, mail services 59,676.48 of the Congo CHRISTINE NYEMBO WHAMBUWA Transportation, storage, mail services 216,000.00			• • •	
CubaCES Co.Ltd.Industrial cleaning services18,7CubaGRUPO BM INCFarming, fishing equipment212,8CubaGRUPO BM INCFinancial and insurance services1,3CubaGRUPO BM INCIndustrial cleaning services17,7CyprusCAMP OPERATING GROUP LTDManagement and admin services73,2CzechiaSVOS SPOL S.R.OMotor vehicles and parts1,198,5Democratic People's Republic of KoreaService Bureau Fuel StationFuels and lubricants etc.58,3Democratic Republic of the CongoACTION SOCIALE CHECHETransportation, storage, mail services56,6Democratic Republic of the CongoAfricomFuels and lubricants etc.53,4Democratic Republic of the CongoAfricomFuels and lubricants etc.53,4Democratic Republic of the CongoAfricomFuels and lubricants etc.53,4	CES Co.Ltd. Industrial cleaning services 18,762.46 GRUPO BM INC Farming, fishing equipment 212,829.22 GRUPO BM INC Financial and insurance services 1,338.05 GRUPO BM INC Industrial cleaning services 17,789.01 CAMP OPERATING GROUP LTD Management and admin services 73,260.00 SVOS SPOL S.R.O Motor vehicles and parts 1,198,972.40 Republic of Korea Service Bureau Fuel Station Fuels and lubricants etc. 58,367.14 of the Congo ACTION SOCIALE CHECHE Transportation, storage, mail services 56,028.00 of the Congo Africom Fuels and lubricants etc. 53,400.00 of the Congo Africom Fransportation, storage, mail services 84,000.00 of the Congo AIRTEL CONGO RDC SA Engineering and research services 42,300.00 of the Congo ASSEMBLEE EPISCOPALE PROVINCIALE DE Management and admin services 75,490.89 of the Congo BOLLORE AFRICA LOGISTICS Transportation, storage, mail services 59,676.48 of the Congo CHRISTINE NYEMBO WHAMBUWA Transportation, storage, mail services 216,000.00		·	- ·	554,287.30
CubaGRUPO BM INCFarming, fishing equipment212,6CubaGRUPO BM INCFinancial and insurance services1,3CubaGRUPO BM INCIndustrial cleaning services17,7CyprusCAMP OPERATING GROUP LTDManagement and admin services73,2CzechiaSVOS SPOL S.R.OMotor vehicles and parts1,198,5Democratic People's Republic of KoreaService Bureau Fuel StationFuels and lubricants etc.58,3Democratic Republic of the CongoACTION SOCIALE CHECHETransportation, storage, mail services56,6Democratic Republic of the CongoAfricomFuels and lubricants etc.53,4Democratic Republic of the CongoAfricomFuels and lubricants etc.53,4Democratic Republic of the CongoAfricomTransportation, storage, mail services84,0	GRUPO BM INC GRUPO BM INC GRUPO BM INC GRUPO BM INC GRUPO BM INC Industrial cleaning services 1,338.05 GRUPO BM INC CAMP OPERATING GROUP LTD INDUSTRIAL SERVICES GRUPO BM INC CAMP OPERATING GROUP LTD INDUSTRIAL SERVICES TO SHOOL SERVICES TO SHOUL SERVICES TO SHOOL SERVICES TO SHOUL SERVICES TO SHOOL	Cuba	CES Co.Ltd.	Financial and insurance services	894.47
CubaGRUPO BM INCFinancial and insurance services1,3CubaGRUPO BM INCIndustrial cleaning services17,7CyprusCAMP OPERATING GROUP LTDManagement and admin services73,2CzechiaSVOS SPOL S.R.OMotor vehicles and parts1,198,5Democratic People's Republic of KoreaService Bureau Fuel StationFuels and lubricants etc.58,3Democratic Republic of the CongoACTION SOCIALE CHECHETransportation, storage, mail services55,6Democratic Republic of the CongoAfricomFuels and lubricants etc.53,4Democratic Republic of the CongoAfricomTransportation, storage, mail services84,6	GRUPO BM INC GRUPO BM INC GRUPO BM INC CAMP OPERATING GROUP LTD Management and admin services 17,789.01 CAMP OPERATING GROUP LTD Management and admin services 73,260.00 SVOS SPOL S.R.O Motor vehicles and parts 1,198,972.40 Republic of Korea Service Bureau Fuel Station Fuels and lubricants etc. 58,367.14 of the Congo ACTION SOCIALE CHECHE Transportation, storage, mail services 56,028.00 of the Congo Africom Fuels and lubricants etc. 53,400.00 of the Congo Africom Transportation, storage, mail services 84,000.00 of the Congo AIRTEL CONGO RDC SA Engineering and research services 42,300.00 of the Congo ASSEMBLEE EPISCOPALE PROVINCIALE DE Management and admin services 75,490.89 of the Congo BOLLORE AFRICA LOGISTICS Transportation, storage, mail services 59,676.48 of the Congo CHRISTINE NYEMBO WHAMBUWA Transportation, storage, mail services 216,000.00	Cuba	CES Co.Ltd.	Industrial cleaning services	18,762.46
Cuba GRUPO BM INC Industrial cleaning services 17,7 Cyprus CAMP OPERATING GROUP LTD Management and admin services 73,2 Czechia SVOS SPOL S.R.O Motor vehicles and parts 1,198,5 Democratic People's Republic of Korea Service Bureau Fuel Station Fuels and lubricants etc. 58,0 Democratic Republic of the Congo ACTION SOCIALE CHECHE Transportation, storage, mail services 56,0 Democratic Republic of the Congo Africom Fuels and lubricants etc. 53,4 Democratic Republic of the Congo Africom Transportation, storage, mail services 84,0	GRUPO BM INC CAMP OPERATING GROUP LTD Management and admin services 73,260.00 8VOS SPOL S.R.O Motor vehicles and parts 1,198,972.40 ff the Congo ACTION SOCIALE CHECHE Transportation, storage, mail services 66,028.00 ff the Congo Africom Fuels and lubricants etc. 53,400.00 ff the Congo Africom Transportation, storage, mail services 84,000.00 ff the Congo AIRTEL CONGO RDC SA Engineering and research services 42,300.00 ff the Congo ASSEMBLEE EPISCOPALE PROVINCIALE DE Management and admin services 30,798.00 ff the Congo ASSOCIATION ASTN Transportation, storage, mail services 59,676.48 ff the Congo CHRISTINE NYEMBO WHAMBUWA Transportation, storage, mail services 216,000.00	Cuba	GRUPO BM INC	Farming, fishing equipment	212,829.22
CyprusCAMP OPERATING GROUP LTDManagement and admin services73,2CzechiaSVOS SPOL S.R.OMotor vehicles and parts1,198,5Democratic People's Republic of KoreaService Bureau Fuel StationFuels and lubricants etc.58,3Democratic Republic of the CongoACTION SOCIALE CHECHETransportation, storage, mail services56,0Democratic Republic of the CongoAfricomFuels and lubricants etc.53,4Democratic Republic of the CongoAfricomTransportation, storage, mail services84,0	CAMP OPERATING GROUP LTD Management and admin services 73,260.00 SVOS SPOL S.R.O Motor vehicles and parts 1,198,972.40 Republic of Korea Service Bureau Fuel Station Fuels and lubricants etc. 58,367.14 of the Congo ACTION SOCIALE CHECHE Transportation, storage, mail services 56,028.00 of the Congo Africom Fuels and lubricants etc. 53,400.00 of the Congo Africom Transportation, storage, mail services 84,000.00 of the Congo AIRTEL CONGO RDC SA Engineering and research services 42,300.00 of the Congo ASSEMBLEE EPISCOPALE PROVINCIALE DE Management and admin services 30,798.00 of the Congo ASSOCIATION ASTN Transportation, storage, mail services 75,490.89 of the Congo BOLLORE AFRICA LOGISTICS Transportation, storage, mail services 59,676.48 of the Congo CHRISTINE NYEMBO WHAMBUWA Transportation, storage, mail services 216,000.00				
Czechia SVOS SPOL S.R.O Motor vehicles and parts 1,198,5 Democratic People's Republic of Korea Service Bureau Fuel Station Fuels and lubricants etc. 58,5 Democratic Republic of the Congo ACTION SOCIALE CHECHE Transportation, storage, mail services 56,6 Democratic Republic of the Congo Africom Fuels and lubricants etc. 53,6 Democratic Republic of the Congo Africom Transportation, storage, mail services 84,6	SVOS SPOL S.R.O Motor vehicles and parts 1,198,972.40 Republic of Korea Service Bureau Fuel Station Fuels and lubricants etc. 58,367.14 of the Congo ACTION SOCIALE CHECHE Transportation, storage, mail services 56,028.00 of the Congo Africom Fuels and lubricants etc. 53,400.00 of the Congo Africom Transportation, storage, mail services 84,000.00 of the Congo AIRTEL CONGO RDC SA Engineering and research services 42,300.00 of the Congo ASSEMBLEE EPISCOPALE PROVINCIALE DE Management and admin services 30,798.00 of the Congo ASSOCIATION ASTN Transportation, storage, mail services 75,490.89 of the Congo BOLLORE AFRICA LOGISTICS Transportation, storage, mail services 59,676.48 of the Congo CHRISTINE NYEMBO WHAMBUWA Transportation, storage, mail services 216,000.00			-	
Democratic People's Republic of Korea Service Bureau Fuel Station Fuels and lubricants etc. 58,3 Democratic Republic of the Congo ACTION SOCIALE CHECHE Transportation, storage, mail services 56,6 Democratic Republic of the Congo Africom Fuels and lubricants etc. 53,4 Democratic Republic of the Congo Africom Transportation, storage, mail services 84,6	Republic of Korea Service Bureau Fuel Station Fuels and lubricants etc. 58,367.14 of the Congo ACTION SOCIALE CHECHE Transportation, storage, mail services 56,028.00 of the Congo Africom Fuels and lubricants etc. 53,400.00 of the Congo Africom Transportation, storage, mail services 84,000.00 of the Congo AIRTEL CONGO RDC SA Engineering and research services 42,300.00 of the Congo ASSEMBLEE EPISCOPALE PROVINCIALE DE Management and admin services 30,798.00 of the Congo ASSCOIATION ASTN Transportation, storage, mail services 75,490.89 of the Congo BOLLORE AFRICA LOGISTICS Transportation, storage, mail services 59,676.48 of the Congo CHRISTINE NYEMBO WHAMBUWA Transportation, storage, mail services 216,000.00			-	
Democratic Republic of the Congo Democratic Republic of the Congo ACTION SOCIALE CHECHE Transportation, storage, mail services 56,0 Democratic Republic of the Congo Africom Fuels and lubricants etc. 53,4 Transportation, storage, mail services 84,0	of the Congo ACTION SOCIALE CHECHE Transportation, storage, mail services 56,028.00 ff the Congo Africom Fuels and lubricants etc. 53,400.00 ff the Congo Africom Transportation, storage, mail services 84,000.00 ff the Congo AIRTEL CONGO RDC SA Engineering and research services 42,300.00 ff the Congo ASSEMBLEE EPISCOPALE PROVINCIALE DE Management and admin services 30,798.00 ff the Congo ASSOCIATION ASTN Transportation, storage, mail services 75,490.89 ff the Congo BOLLORE AFRICA LOGISTICS Transportation, storage, mail services 59,676.48 ff the Congo CHRISTINE NYEMBO WHAMBUWA Transportation, storage, mail services 216,000.00			·	
Democratic Republic of the Congo Africom Fuels and lubricants etc. 53,4 Democratic Republic of the Congo Africom Transportation, storage, mail services 84,6	of the Congo Africom Fuels and lubricants etc. 53,400.00 of the Congo Africom Transportation, storage, mail services 84,000.00 of the Congo AlrEL CONGO RDC SA Engineering and research services 42,300.00 of the Congo ASSEMBLEE EPISCOPALE PROVINCIALE DE Management and admin services 30,798.00 of the Congo ASSOCIATION ASTN Transportation, storage, mail services 75,490.89 of the Congo BOLLORE AFRICA LOGISTICS Transportation, storage, mail services 59,676.48 of the Congo CHRISTINE NYEMBO WHAMBUWA Transportation, storage, mail services 216,000.00	·			
Democratic Republic of the Congo Africom Transportation, storage, mail services 84,0	of the Congo Africom Transportation, storage, mail services 84,000.00 of the Congo AIRTEL CONGO RDC SA Engineering and research services 42,300.00 of the Congo ASSEMBLEE EPISCOPALE PROVINCIALE DE Management and admin services 30,798.00 of the Congo ASSOCIATION ASTN Transportation, storage, mail services 75,490.89 of the Congo BOLLORE AFRICA LOGISTICS Transportation, storage, mail services 59,676.48 of the Congo CHRISTINE NYEMBO WHAMBUWA Transportation, storage, mail services 216,000.00				
	of the Congo AIRTEL CONGO RDC SA Engineering and research services 42,300.00 of the Congo ASSEMBLEE EPISCOPALE PROVINCIALE DE Management and admin services 30,798.00 of the Congo ASSOCIATION ASTN Transportation, storage, mail services 75,490.89 of the Congo BOLLORE AFRICA LOGISTICS Transportation, storage, mail services 59,676.48 of the Congo CHRISTINE NYEMBO WHAMBUWA Transportation, storage, mail services 216,000.00				
Domosidus ropusio di ino dongo Airrich dongo	of the Congo ASSEMBLEE EPISCOPALE PROVINCIALE DE Management and admin services 30,798.00 of the Congo ASSOCIATION ASTN Transportation, storage, mail services 75,490.89 of the Congo BOLLORE AFRICA LOGISTICS Transportation, storage, mail services 59,676.48 of the Congo CHRISTINE NYEMBO WHAMBUWA Transportation, storage, mail services 216,000.00				
	of the Congo ASSOCIATION ASTN Transportation, storage, mail services 75,490.89 of the Congo BOLLORE AFRICA LOGISTICS Transportation, storage, mail services 59,676.48 of the Congo CHRISTINE NYEMBO WHAMBUWA Transportation, storage, mail services 216,000.00				
	of the Congo BOLLORE AFRICA LOGISTICS Transportation, storage, mail services 59,676.48 of the Congo CHRISTINE NYEMBO WHAMBUWA Transportation, storage, mail services 216,000.00			<u> </u>	
	of the Congo CHRISTINE NYEMBO WHAMBUWA Transportation, storage, mail services 216,000.00				
· · · · · · · · · · · · · · · · · · ·	· · · · · · · · · · · · · · · · · · ·				
Democratic Republic of the Congo DIEU PARTAGE Transportation, storage, mail services 54,	of the Congo DIEU PARTAGE Transportation, storage, mail services 54,313.23	Democratic Republic of the Congo	DIEU PARTAGE	Transportation, storage, mail services	54,313.23
D C D III (II O ENGENIDO	of the Congo ENGEN/RDC Fuels and lubricants etc. 1,360,000.00	Democratic Republic of the Congo	ENGEN/RDC	Fuels and lubricants etc.	1,360,000.00



Location of supplier WFP continued	Supplier name	Category description	PO value (USD)
Democratic Republic of the Congo	ETABLISSEMENT DHEDDA MANDRO	Transportation, storage, mail services	36,986.20
Democratic Republic of the Congo	ETS ALBERT MWENDA M'SIRI	Transportation, storage, mail services	118,682.73
Democratic Republic of the Congo	ETS BWANA ASIFIWE	Transportation, storage, mail services	36,082.67
Democratic Republic of the Congo	ETS MULENDA KIYANA	Transportation, storage, mail services	85,341.10
Democratic Republic of the Congo	ETS Musanganya Lubongera	Transportation, storage, mail services	30,000.00
Democratic Republic of the Congo	ETS NICOLAS CLAEYS ALI	Transportation, storage, mail services	147,696.57
Democratic Republic of the Congo	FIRST AND FUTURE ENTERPRISE	Industrial cleaning services	37,979.70
Democratic Republic of the Congo	FOOD AND AGRICULTURE ORGANIZATION "	Healthcare services	675,726.00
Democratic Republic of the Congo	LESA MUSUMA BERNADETTE NGOIE KYOLA	Transportation, storage, mail services	82,007.70
Democratic Republic of the Congo	LIGUE DES ORGANISATIONS DES FEMMES	Management and admin services	52,124.00
Democratic Republic of the Congo	LOGITEC CONGO	Transportation, storage, mail services	48,612.56
Democratic Republic of the Congo	MONUSCO	Fuels and lubricants etc.	2,570,344.86
Democratic Republic of the Congo	MONUSCO	Transportation, storage, mail services	288,000.00
Democratic Republic of the Congo	Office Congolais de Controle	Transportation, storage, mail services	43,225.50
Democratic Republic of the Congo	OFFICE DES ROUTES	Building and maintenance services	230,800.21
Democratic Republic of the Congo	OLIVIER ESSELEN	Transportation, storage, mail services	67,110.00
Democratic Republic of the Congo	RVA/REGIE DES VOIES AERIENNES	Public sector related services	4,860.00
Democratic Republic of the Congo	RVA/REGIE DES VOIES AERIENNES	Transportation, storage, mail services	111,050.00
Democratic Republic of the Congo	SAFRICAS CONGO S A	Building and maintenance services	711,005.32
Democratic Republic of the Congo	SECRETARIAT SOCIAL D ORGANISATION D	Transportation, storage, mail services	310,553.29
Democratic Republic of the Congo	SERVE AIR SARL	Transportation, storage, mail services	561,288.36
Democratic Republic of the Congo	SOCIETE MINIERE DE BAKWANGA	Management and admin services	462,000.00
Democratic Republic of the Congo	SONAS-SOCIETE NATIONAL D'ASSURANCES	Financial and insurance services	31,208.00
Democratic Republic of the Congo	SONAS-SOCIETE NATIONAL D'ASSURANCES	Transportation, storage, mail services	40,939.00
Democratic Republic of the Congo	SOTRACO	Transportation, storage, mail services	31,000.00
Democratic Republic of the Congo	STE GROUPE TECHNIQUE BAHOTO AND LIB	Building and maintenance services	140,000.00
Democratic Republic of the Congo	TOTAL RDC	Fuels and lubricants etc.	896,500.00
Democratic Republic of the Congo	TOTAL RDC	Transportation, storage, mail services	18,500.00
Democratic Republic of the Congo	TRUST MERCHANT BANK SA	Politics and civic affairs services	112,500.00
Democratic Republic of the Congo	UNDP/KINSHASA	Politics and civic affairs services	518,350.30
Democratic Republic of the Congo	UNDP/KINSHASA	Transportation, storage, mail services	2,436.07
Democratic Republic of the Congo	Unspecified Vendor	Food and beverage products	12,143,574.00
Democratic Republic of the Congo	VODACOM CONGO RDC SA	Engineering and research services	174,861.36
Denmark	ADVIZING IT	IT and communications equipment	119,108.00
Denmark	ADVIZING IT	Printing, photo and AV equipment	11,135.00
Denmark	AFRICA AUTOMOTIVE A/S	Motor vehicles and parts	737,289.00
Denmark	BERGE MARITIMA S.L.	Transportation, storage, mail services	36,438.32
Denmark	Copenhagen Global A/s	Motor vehicles and parts	295,918.82
Denmark	DANIMEX COMMUNICATION A/S	Engineering and research services	34,600.00
Denmark	DANIMEX COMMUNICATION A/S	Industrial cleaning services	3,850.00
Denmark	DANIMEX COMMUNICATION A/S	IT and communications equipment	2,247,692.59
Denmark	DANIMEX COMMUNICATION A/S	Office equipment	15,018.30
Denmark Denmark	DANIMEX COMMUNICATION A/S DANIMEX COMMUNICATION A/S	Security and safety equipment	259,421.08
Denmark Denmark	Danish Refugee Council	Transportation, storage, mail services	2,900.00 257,386.47
Denmark	DanOffice IT	Management and admin services Electrical systems components	30,946.17
Denmark	DanOffice IT	Engineering and research services	16,746.60
Denmark	DanOffice IT	Financial and insurance services	575.00
Denmark	DanOffice IT	Industrial cleaning services	4,854.10
Denmark	DanOffice IT	IT and communications equipment	2,583,155.86
Denmark	DanOffice IT	Management and admin services	130,975.00
Denmark	DanOffice IT	Office equipment	371,107.53
Denmark	DanOffice IT	Printing, photo and AV equipment	4,380.00
Denmark	DanOffice IT	Published products	4,025.00
Denmark	DanOffice IT	Transportation, storage, mail services	5,320.84
Denmark	GEODIS WILSON USA Inc.	Transportation, storage, mail services	395,201.88
Denmark	GULF AGENCY DENIZCILIK A.S.	Transportation, storage, mail services Transportation, storage, mail services	38,868.63
Denmark	NIPPON EXPRESS CO. LTD.	Transportation, storage, mail services Transportation, storage, mail services	173,005.43
Denmark	PAOLO SCERNI S.P.A.	Transportation, storage, mail services Transportation, storage, mail services	566,055.93
Denmark	PETER JUSTESEN COMPANY A/S	Office equipment	100,361.68
Denmark Denmark	Rhenus Intermodal Systems LLC	Transportation, storage, mail services	46,991.87
Denmark	RHENUS LOGISTIC BV	Transportation, storage, mail services Transportation, storage, mail services	32,258.93
Denmark	SCAN GLOBAL LOGISTICS	Transportation, storage, mail services	1,392,207.05
Denmark	UNICEF	Medical equipment	44,738.68
Denmark	Unspecified Vendor	Food and beverage products	273,333.66
Denmark	Voluntas Advisory ApS	Management and admin services	99,500.00
Djibouti	ABDO KAMIL	Transportation, storage, mail services	70,909.48
Djibouti	Agence Generale Des Services	Public order and security services	303,872.00
Djibouti	Agence Generale Des Services	Transportation, storage, mail services	211,151.00
Djibouti Djibouti	CMA CGM DJIBOUTI	Transportation, storage, mail services Transportation, storage, mail services	359,934.73
Djibouti			
•	COMPAGNIE MARITIME ET DE MANUTENTIO	Transportation, storage, mail services	521,328.37
Djibouti Djibouti	DJIBOUTI DRY PORT FZCO Djibouti Telecom	Transportation, storage, mail services	388,273.20 92,810.00
Djibouti	•	Engineering and research services	
•	DOUDA SECURITY AND SERVICE	Public order and security services	18,330.00
Djibouti Djibouti	DOUDA SECURITY AND SERVICE	Transportation, storage, mail services	42,258.00
Djibouti	Electricite de Djibouti	Public sector related services	18,330.00
Djibouti Djibouti	Electricite de Djibouti	Transportation, storage, mail services	32,206.00
Djibouti	IBRAHIM ABOUBAKER	Transportation, storage, mail services	98,629.95
Djibouti	J.J. KOTHARI & CO LTD Djibouti	Transportation, storage, mail services	99,856.56
Djibouti	MAERSK DJIBOUTI SARL	Transportation, storage, mail services	930,498.70
Djibouti	Maritime Transport International	Transportation, storage, mail services	3,263,134.59
Djibouti	MOHAMED ADEN WAISS	Transportation, storage, mail services	37,482.60
Djibouti	MSC DJIBOUTI SARL	Transportation, storage, mail services	1,015,641.80
Djibouti	O- MART DISTRIBUTION	Transportation, storage, mail services	178,801.24



Location of supplier WFP continued	Supplier name	Category description	PO value (USD)
Djibouti	OFFICE DE LA VOIRIE	Transportation, storage, mail services	112,367.50
Djibouti	PROJET ENQUETES STATISTIQUES PAMFAM	Transportation, storage, mail services	33,894.00
Djibouti	RUBIS ENERGIE DJIBOUTI	Fuels and lubricants etc.	32,288.13
Djibouti	RUBIS ENERGIE DJIBOUTI	Transportation, storage, mail services	2,542.37
Djibouti	SABA INTERNATIONAL SHIPPING CO	Transportation, storage, mail services	134,175.82
Djibouti	Societe Djiboutienne de Gestion du	Transportation, storage, mail services	284,151.34
Djibouti	SOCIETE MARITIME L.SAVON AND RIES	Transportation, storage, mail services	45,697.97
Djibouti	SWIFT STEVEDORING EURL	Transportation, storage, mail services	109,725.38
Djibouti	UNDP	Politics and civic affairs services	51,584.00
Dominican Republic	Biocloro Srl	Services industry equipment	101,346.00
Ecuador	ALVARADO SANCHEZ JUAN PABLO	Food and beverage products	59,695.28
Ecuador	ASSOCIATED RESEARCH CONSULTORA CIA.	Management and admin services	48,127.52
Ecuador	BUSTAMANTE DE LA TORRE WILSON FERNA	Environmental services	111,476.44
Ecuador	BUSTAMANTE DE LA TORRE WILSON FERNA	Structures, construction components	33,409.19
Ecuador	CASABACA S.A	Motor vehicles and parts	145,960.00
Ecuador	COMUNIKGRAF S.A.	Published products	59,570.00
Ecuador	CONSORCIO DE CAPACITACION PARA EL M	Management and admin services	55,496.00
Ecuador	CONSTRUCTORA VIPACAS CIA LTDA	Environmental services	96,008.64
Ecuador	CONSTRUCTORA VIPACAS CIA LTDA	Farming, fishing equipment	4,095.60
Ecuador	CONSTRUCTORA VIPACAS CIA LTDA	Food and beverage products	50,245.36
Ecuador	ECOLGY FARM CIA LTDA	Farming, fishing equipment	53,378.42
Ecuador	ECOLGY FARM CIA LTDA	Food and beverage products	57,375.20
Ecuador	ECOLGY FARM CIA LTDA	Structures, construction components	73,633.22
Ecuador	EL SATICO CIA LTDA	Farming, fishing equipment	105,350.00
Ecuador	ESPINOZA ESPINOZA RENE LUCIANO	Food and beverage products	74,621.43
Ecuador	ESPINOZA ESPINOZA RENE LUCIANO	Structures, construction components	44,014.97
Ecuador	FUNDACION OBSERVATORIO SOCIAL DEL E	Management and admin services	30,000.00
Ecuador	GALVEZ LOPEZ EDISON BOLIVAR	Services industry equipment	41,424.60
Ecuador	GEOCONTROL SERVICIOS Y SUMINISTROS	Office equipment	46,283.52
Ecuador	PROGRAMA DE NACIONES UNIDAS PARA EL		68,922.56
		Management and admin services Politics and civic affairs services	
Ecuador	PROGRAMA DE NACIONES UNIDAS PARA EL		96,300.00
Ecuador	PROGRAMA DE NACIONES UNIDAS PARA EL	Public order and security services	24,592.55
Ecuador	PROGRAMA DE NACIONES UNIDAS PARA EL	Public sector related services	93,909.70
Ecuador	SARMIENTO PESANTEZ RICHARD ALFONSO	Land, building and structures	10,000.00
Ecuador	SARMIENTO PESANTEZ RICHARD ALFONSO	Structures, construction components	45,000.00
Ecuador	SOLINAG CIA LTDA	Food and beverage products	29,939.06
Ecuador	SOLINAG CIA LTDA	Live plant and animal material	48,346.94
Ecuador	VASQUEZ BUESTAN WILSON GEOVANNY	Live plant and animal material	69,411.20
Egypt	Adel Mohamed Salah ElDin	Management and admin services	44,176.57
Egypt	ALI MAHMOUD MAHMOUD SHALABI	Management and admin services	355,000.00
Egypt	COMTEC FOR IMPORT AND EXPORT	Security and safety equipment	34,617.73
Egypt	CREMEDIA	Material handling machinery	35,341.22
Egypt	Egyptian International Pharmaceutic	Pharmaceuticals, contraceptives, vaccines	57,547.00
Egypt	Egyptian micro solutions	IT and communications equipment	51,258.69
Egypt	Falcon Group , International Securi	Security and safety equipment	45,212.10
Egypt	Fawry for Banking and Payment Tech	Politics and civic affairs services	109,200.44
Egypt	GULF AGENCY CO (EGYPT) LTD	Transportation, storage, mail services	58,344.57
Egypt	HOLIDAY INN CAIRO MAADI	Education and training services	201,643.72
Egypt	KANOO TRAVEL LTD	Transportation, storage, mail services	39,401.11
Egypt	LASHEEN PLAST	Material handling machinery	32,040.10
Egypt	MOHAMED AHMED MOUSTAFA ABDEL WAHAB	Building and maintenance services	228,476.91
Egypt	MOHAMED AHMED MOUSTAFA ABDEL WAHAB	Musical instruments and arts and crafts	455,433.16
Egypt	Nawal Mohamed Lotfy Afifi	Building and maintenance services	41,860.30
Egypt	Paper and Pen for Trading	Paper materials and products	47,860.36
Egypt	Quality standards	Education and training services	6,538.50
Egypt	Quality standards	Engineering and research services	34,872.02
Egypt	Quality standards	IT and communications equipment	53,397.79
Egypt	SOLID DESIGN AND BUILD CO.	Building and maintenance services	716,195.12
Egypt	Systems & Projects Eng Co.	IT and communications equipment	33,802.32
Egypt	THE ARAB INTERNATIONAL CENTRE FOR	Management and admin services	122,426.01
Egypt	UNIPRO	Industrial cleaning services	32,039.36
Egypt	Unspecified Vendor	Food and beverage products	21,157,868.54
El Salvador	AGROSALVA, S.A. DE C.V.	Management and admin services	90,882.00
El Salvador	AGROSERVICIO EL SURCO, S.A. DE C.V.	Farming, fishing equipment	3,463.80
El Salvador	AGROSERVICIO EL SURCO, S.A. DE C.V.	Food and beverage products	27,837.26
El Salvador	LABORATORIOS SUIZOS S A DE C V	Medical equipment	48,547.85
El Salvador	SUMER S A DE C V	Material handling machinery	38,485.75
El Salvador	VILLAVAR S A DE C V	Farming, fishing equipment	5,108.10
El Salvador	VILLAVAR S A DE C V	Food and beverage products	28,345.00
Ethiopia	Abadir Cof Trading Plc	Transportation, storage, mail services	180,795.98
Ethiopia	Abbarci Transport Co. LTD	Transportation, storage, mail services	686,176.08
Ethiopia	Abdullahi Abdulkadir Farah	Management and admin services	91,560.00
Ethiopia	ABEM INDUSTRY PLC	Material handling machinery	2,529,553.87
Ethiopia	ABEM INDUSTRY PLC	Motor vehicles and parts	281.95
Ethiopia	ABEM INDUSTRY PLC	Services industry equipment	525,283.61
Ethiopia	ABH Services Private Limited Compan	Education and training services	167,706.96
Ethiopia	ABH Services Private Limited Compan	Management and admin services	79,860.00
Ethiopia	Abyssinian Flight Services plc	Financial and insurance services	33,225.71
Ethiopia	Abyssinian Flight Services plc	Transportation, storage, mail services	1,329,753.40
Ethiopia	Addis Ababa Hilton International	Education and training services	113,231.93
Ethiopia	Afro Star International Commercial	Engineering and research services	171,843.00
Ethiopia	Agence Generale Des Services	Public order and security services	12,141.00
Ethiopia	Agence Generale Des Services Agence Generale Des Services	Transportation, storage, mail services	114,205.00
Ethiopia Ethiopia	AHMED IDRIS YASSIN	Transportation, storage, mail services Transportation, storage, mail services	30,202.69
Ευπορία	A INCO INCO INCOIN	Transportation, Storage, mail services	30,202.09



Location of supplier WFP continued	Supplier name	Category description	PO value (USD)
Ethiopia	Al-Mahdi Transport & Construction P	Transportation, storage, mail services	1,306,231.89
Ethiopia	ALNASRI LOCAL INLAND LEVEL 3B FREIG	Transportation, storage, mail services	518,310.99
Ethiopia	ANDUALEM HAILU CONSTRUCTION	Environmental services	372,876.21
Ethiopia	ANSAR GENERAL CONSTRUCTION COMPANY	Engineering and research services	57,841.41
Ethiopia	Asmamaw Layke Local Inland Freight	Transportation, storage, mail services	68,975.92
Ethiopia	Awash Insurance Company SC	Financial and insurance services	90,699.46
Ethiopia	Awel Ansha Agricultural Development	Transportation, storage, mail services	108,965.06
Ethiopia	BEKELCHA TRANSPORT SHARE COMPANY	Transportation, storage, mail services	322,246.46
Ethiopia	BEKELE WOLDE LOCAL INLAND LEVEL 4 F	Transportation, storage, mail services	184,901.77
Ethiopia	Bethelehem Cleaning Service	Industrial cleaning services	64,493.34
Ethiopia	BIREHANU WUHIB KIDANE	Transportation, storage, mail services	44,734.39
Ethiopia	BIRHAN CROSS BORDER LEVEL 2 A FREIG	Transportation, storage, mail services	390,283.59
Ethiopia	Chekol Belete Building Contractor	Land, building and structures	32,822.17
Ethiopia	Chilallo Enterprise PLC	Transportation, storage, mail services	711,695.67
Ethiopia	CIMRAN GENERAL CONSTRUCTION	Building and maintenance services	186,000.00
Ethiopia	DARUL IMAN LOCAL INLAND LEVEL 3B F	Transportation, storage, mail services	225,336.75
Ethiopia	DAYAH DOMESTIC FREIGHT TRANSPORT OW	Transportation, storage, mail services	303,672.58
Ethiopia	Detia Degesch GmbH	Services industry equipment	112,925.40
Ethiopia	DOUDA SECURITY AND SERVICE	Transportation, storage, mail services	21,132.00
Ethiopia	EAST AFRICA RENAISSANCE LEVEL 1 A C	Transportation, storage, mail services	1,941,278.78
Ethiopia	Economic Commission for Africa	Politics and civic affairs services	248,781.00
Ethiopia	ELENI KEBEDE MULATU	Management and admin services	36,000.00
Ethiopia	EMERGENCY RELIEF TRANSPORT ENTERPRI	Transportation, storage, mail services	77,267.03
Ethiopia	ETBC-GRAIN &COFFEE TRADING BUSINESS ETHIO TELECOM HEAD OFFICE	Transportation, storage, mail services	74,470.83
Ethiopia Ethiopia		Engineering and research services Management and admin services	322,054.78
Ethiopia Ethiopia	ETHIOPIAN AGRICULTRUAL TRANSFORMATI ETHIOPIAN AIRPORTS ENTERPRISE	Management and admin services	100,000.00 1,900,000.00
Ethiopia	ETHIOPIAN SOMALI REGIONAL STATE	Transportation, storage, mail services Engineering and research services	1,900,000.00
Ethiopia	Fafan Transport & Construction Co.	Transportation, storage, mail services	1,265,409.80
Ethiopia	FETAN CROSS BORDER LEVEL 1 A FREIGH	Transportation, storage, mail services	61,984.09
Ethiopia	FG Wilson (Engineering) FZE	Power generation machinery	40,385.00
Ethiopia	FIKADU YILMA AZULE FREIGHT TRANSPOR	Transportation, storage, mail services	866,968.20
Ethiopia	FOUNTAIN INTERNATIONAL TRADING PLC	Transportation, storage, mail services	34,002.48
Ethiopia	GET-AS INTERNATIONAL P.L.C.	Transportation, storage, mail services	750,668.25
Ethiopia	GLOBAL CROSS BORDER FREIGHT TRANSPO	Transportation, storage, mail services	782,680.26
Ethiopia	Green International Logistics servi	Industrial cleaning services	30,500.00
Ethiopia	Green International Logistics servi	Management and admin services	55,000.00
Ethiopia	GUUL ALLAH GUARDS,CLEANERS ,PORTERS	Transportation, storage, mail services	91,263.14
Ethiopia	HAILE TESFAKIROS CROSS BORDER LEVEL	Transportation, storage, mail services	166,513.04
Ethiopia	HAMDAN GENERAL CONSTRUCTION COMPANY	Building and maintenance services	236,822.52
Ethiopia	Horizon Addis Tyre Share Company	Motor vehicles and parts	53,220.30
Ethiopia	Hossana Freight Transport	Transportation, storage, mail services	2,389,689.76
Ethiopia	Idil Transport and Trading Plc	Transportation, storage, mail services	293,882.51
Ethiopia	INPROCON AFRICA ENGINEERING SERVICE	Management and admin services	43,939.18
Ethiopia	JAMBO Construction PLC	Transportation, storage, mail services	1,261,409.82
Ethiopia	JaRco Consulting PLC	Management and admin services	225,683.00
Ethiopia	Korahey Star Guardians and Cleaners	Industrial cleaning services	22,315.74
Ethiopia	Korahey Star Guardians and Cleaners	Management and admin services	8,324.85
Ethiopia	Korahey Star Guardians and Cleaners	Public order and security services	37,109.64
Ethiopia	Korahey Star Guardians and Cleaners	Public sector related services	3,403.47
Ethiopia	Korahey Star Guardians and Cleaners	Transportation, storage, mail services	87,934.80
Ethiopia	LIBYA OIL ETHIOPIA LIMITED	Fuels and lubricants etc.	163,289.88
Ethiopia	LIMALIMO LOCAL INLAND LEVEL 3B FR	Transportation, storage, mail services	163,545.00
Ethiopia	LION SECURITY SERVICE PLC	Industrial cleaning services	37,807.27
Ethiopia	LION SECURITY SERVICE PLC	Management and admin services	7,948.86
Ethiopia	LION SECURITY SERVICE PLC	Public order and security services	65,186.40
Ethiopia	LION SECURITY SERVICE PLC	Public sector related services	8,286.80
Ethiopia	LION SECURITY SERVICE PLC	Transportation, storage, mail services	2,480.55
Ethiopia	LONADD CONSULTANCY PLC	Management and admin services	223,196.18
Ethiopia	MAGECON Construction PLC	Building and maintenance services	30,443.02
Ethiopia	MAGECON Construction PLC	Land, building and structures	108,210.54
Ethiopia	MAGECON Construction PLC	Power generation machinery	43,947.92
Ethiopia	MAR.F Building Contractor	Building and maintenance services	41,230.68
Ethiopia	MAR.F Building Contractor	Environmental services	32,551.73
Ethiopia	MAR.F Building Contractor	Management and admin services	49,240.52
Ethiopia	Maritime Transport International	Transportation, storage, mail services	95,361.97
Ethiopia Ethiopia	MEDIN CROSS BORDER LEVEL 1 A FREIGH Melaku Atsebba Building Contractor	Transportation, storage, mail services	79,869.35 40,540.88
Ethiopia Ethiopia	Melaku Atsebha Building Contractor	Engineering and research services	40,540.88
Ethiopia	MIDNIMO Labour Association MIDNIMO Labour Association	Industrial cleaning services Management and admin services	13,858.52
Ethiopia	MIDNIMO Labour Association	Management and admin services Public order and security services	98,156.29
Ethiopia	MIDNIMO Labour Association	Public order and security services Public sector related services	9,225.62
Ethiopia	MIDNIMO Labour Association	Transportation, storage, mail services	37,546.98
Ethiopia	MIDNIMO LOCAL INLAND FREIGHT TRANSP	Transportation, storage, mail services	160,871.64
Ethiopia	MINISTRY OF AGRICULTURE & RURAL DEV	Transportation, storage, mail services	50,000.00
Ethiopia	MINISTRY OF AGRICULTURE & RORAL DEV	Engineering and research services	280,000.00
Ethiopia	MMJ TRANSPORT	Transportation, storage, mail services	114,808.08
Ethiopia	MOHAMMED ABDULLAHI OGSADLY BUSINESS	Transportation, storage, mail services	47,530.29
Ethiopia	Motor& Engineering Co.of Ethiopia I	Transportation, storage, mail services Transportation, storage, mail services	338,255.65
Ethiopia	MOYA WATER SCHEME AND GENERAL BUILD	Environmental services	187,663.53
Ethiopia	MUBAREK LOCAL IN LAND L3 B FREIGHT	Transportation, storage, mail services	197,903.23
Ethiopia	MYSERU GENERAL TRADING P.L.C	Transportation, storage, mail services	1,125,203.45
Ethiopia	Nahiet Business PLC	Building and maintenance services	366,213.54
Ethiopia	Nahiet Business PLC	Environmental services	83,972.26
•			,

Location of supplier WFP continued	Supplier name	Category description	PO value (USD)
Ethiopia	Nahiet Business PLC	Structures, construction components	64,407.95
Ethiopia	NATIONAL DISASTER RISK MANAGEMENT	Travel, food and lodging	30,000.00
Ethiopia	National Motors Corporation PLC	Engineering and research services	69,467.79
Ethiopia	NATIONAL OIL ETHIOPIA	Fuels and lubricants etc.	26,650,593.07
Ethiopia	Nebiyu & Daniel Yohannes	Management and admin services	60,329.44
Ethiopia	Negadras General Trading Company pl	Transportation, storage, mail services	48,928.24
Ethiopia	NEURONET PLC	Transportation, storage, mail services	83,822.57
Ethiopia	NEW GENERATION LOGISTICS AND HUMAN	Transportation, storage, mail services	148,637.41
Ethiopia	NIGUSSIE MOGES AGIZE/TALENT PRINTIN	Editorial, design, graphic services	94,758.75
Ethiopia	NIGUSSIE MOGES AGIZE/TALENT PRINTIN	Office equipment	31,832.98
Ethiopia	NUNU CONSTRUCTION PLC	Environmental services	372,643.72
Ethiopia	Nur Sultan Mohammed	Transportation, storage, mail services	35,200.66
Ethiopia	Nuredin Aliye Freight Transport	Transportation, storage, mail services	683,473.46
Ethiopia	Nyala Motors S.C.	Transportation, storage, mail services	106,600.87
Ethiopia	OFFICE DE LA VOIRIE	Transportation, storage, mail services	8,681.00
Ethiopia	OMEDLA WOOD AND METAL WORKS ENTERPR	Management and admin services	141,230.22
Ethiopia	OXFORD Amalgated P.L.C.	Material handling machinery	33,932.81
Ethiopia	PAUL CRAEMER GMBH	Services industry equipment	188,697.86
Ethiopia	PAUL CRAEMER GMBH	Transportation, storage, mail services	364,937.64
Ethiopia	PROGE-SOFTWARE S.R.L.	Engineering and research services	8,994.60
Ethiopia	PROGE-SOFTWARE S.R.L.	IT and communications equipment	66,128.04
Ethiopia	RAFI TRADING	Material handling machinery	79,493.09
Ethiopia	Region 5 Transport and Constructio	Transportation, storage, mail services	699,066.02
Ethiopia	RELIEF SOCIETY OF TIGRAY	Politics and civic affairs services	132,244.00
Ethiopia	River Side Hotel PLC	Management and admin services	576,865.37
Ethiopia	RUBIS ENERGIE DJIBOUTI	Fuels and lubricants etc.	16,745.76
Ethiopia	SAFETRA PRIVATE LIMITED COMPANY	Industrial cleaning services	87,000.00
Ethiopia	SAFETRA PRIVATE LIMITED COMPANY	Management and admin services	30,000.00
Ethiopia	SAHID TRANSPORT	Transportation, storage, mail services	137,765.36
Ethiopia	Science Semu/Wanos Building Materia	Services industry equipment	285,873.96
Ethiopia	Science Semu/Wanos Building Materia	Transportation, storage, mail services	66,359.45
Ethiopia	SEAAT PLC	Transportation, storage, mail services	246,261.58
Ethiopia	Sebhatu & Sons Property Adm. & Secu	Public order and security services	316,480.17
Ethiopia	SECURICOR ETHIOPIA P.L.C.	Industrial cleaning services	19,089.63
Ethiopia	SECURICOR ETHIOPIA P.L.C.	Management and admin services	8,487.25
Ethiopia	SECURICOR ETHIOPIA P.L.C.	Public order and security services	81,825.45
Ethiopia	SECURICOR ETHIOPIA P.L.C.	Public sector related services	4,767.13
Ethiopia	SECURICOR ETHIOPIA P.L.C.	Transportation, storage, mail services	182,610.84
Ethiopia	SEMHAL TRADING P.L.C.	Management and admin services	46,956.52
Ethiopia	SEMHAL TRADING P.L.C.	Transportation, storage, mail services	15,652.17
Ethiopia	Semien Cross Border Level 1A Freigh	Transportation, storage, mail services	170,331.57
Ethiopia	SHEARGOLD LTD.	Laboratory and testing equipment	9,750.00
Ethiopia	SHEARGOLD LTD.	Printing, photo and AV equipment	13,900.00
Ethiopia	SHEARGOLD LTD.	Services industry equipment	12,600.00
Ethiopia	SHEWAYE W MARIAM LOCAL INLAND DRY F	Transportation, storage, mail services	85,235.90
Ethiopia	SHIMZAL PRIVATE LIMITED COMPANY	Transportation, storage, mail services	46,010.31
Ethiopia	SNNPR Bureau of Finance and Economi	Education and training services	59,185.00
Ethiopia	Somali Region Guards Limited Associ	Building and maintenance services	12,620.35
Ethiopia	Somali Region Guards Limited Associ	Industrial cleaning services	24,874.17
Ethiopia	Somali Region Guards Limited Associ	Management and admin services	13,752.52
Ethiopia	Somali Region Guards Limited Associ	Public order and security services	81,292.16
Ethiopia	Somali Region Guards Limited Associ	Public sector related services	2,565.29
Ethiopia	Somali Region Guards Limited Associ	Transportation, storage, mail services	108,575.18
Ethiopia	SOUTH WEST DEVELOPMENT PLC	Transportation, storage, mail services	170,000.00
Ethiopia	STAR LOCAL INLAND LEVEL 3 B FREIGHT	Transportation, storage, mail services	117,280.86
Ethiopia	TADESSE TESFAYE BUILDING CONTRACTOR	Building and maintenance services	168,317.49
Ethiopia	TADESSE TESFAYE BUILDING CONTRACTOR	Engineering and research services	35,180.38
Ethiopia	TANA PLASTIC FACTORY PLC	Domestic appliances and electronics	32,552.57
Ethiopia	TAYE BERHANU BELAYE	Transportation, storage, mail services	45,639.63
Ethiopia	Tenagnework Transport	Transportation, storage, mail services	731,777.43
Ethiopia	TENAYE YMAM	Motor vehicles and parts	37,344.35
Ethiopia	THE EMERALD ADDIS HOTEL PLC	Education and training services	45,000.00
Ethiopia	TRANS ETHIOPIA PRIVATE LIMITED COMP	Transportation, storage, mail services	89,802.21
Ethiopia	TROPICAL CONSULTS	Engineering and research services	91,903.85
Ethiopia	UMER HASSEN DRY FREIGHT PRIVATE TRA	Transportation, storage, mail services	1,969,093.35
Ethiopia	United Nations Development Programm	Education and training services	35,000.00
Ethiopia	United Nations Development Programm	Politics and civic affairs services	225,195.71
Ethiopia	Unspecified Vendor	Food and beverage products	26,640,545.84
Ethiopia	YIBRAH G TINSAE W AREGAY BUILDING	Management and admin services	41,543.45
Ethiopia	ZEMEN CROSS BORDER F T O ASSOCIATIO	Transportation, storage, mail services	60,145.92
Ethiopia	ZEMEN FLYING SERVICE PLC	Transportation, storage, mail services Transportation, storage, mail services	297,880.00
Europe not elsewhere specified	Unspecified Vendor	Food and beverage products	515,034.00
Fiji	COMMUNICATION TECHNOLOGIES LIMITED	IT and communications equipment	97,320.22
Finland	Naps Solar Systems Oy	IT and communications equipment	54,345.01
Finland	Verseidag Ballistic Protection Oy	Security and safety equipment	731,754.57
France	Action Contre La Faim France	Management and admin services	
		<u> </u>	58,152.00 5.768.340.00
France	AIR TOTAL INTERNATIONAL	Fuels and lubricants etc.	5,768,340.00
France	ARS Media SARL	IT and communications equipment	197,250.00
France	AVIATION SANS FRONTIERS RAPWIL AGENCIES LTD FOR SHIPPING	Transportation, storage, mail services	976,012.69 150.882.88
France	BARWIL AGENCIES LTD. FOR SHIPPING	Transportation, storage, mail services	159,882.88
France	BOLLORE AFRICA LOGISTICS	Transportation, storage, mail services	357,710.00
France	BOLLORE LOGISTICS	Transportation, storage, mail services	199,787.32
France	CMA-CGM (CIE MARITIME D'AFFRETEMENT	Industrial cleaning services	52,262.05
France	COUR DES COMPTES	Financial and insurance services	190,000.00



Location of supplier WFP continued	Supplier name	Category description	PO value (USD)
France	Ernst & Young et Associes	Management and admin services	39,200.00
France	EUROP ASSISTANCE IHS SERVICES S A S	Medical equipment	1,366,682.29
France	FAMOCO SAS	Electrical systems components	480.00
France	FAMOCO SAS	Financial and insurance services	3,502.00
France	FAMOCO SAS	IT and communications equipment	1,521,362.40
France	FAMOCO SAS	Management and admin services	450,052.00
France	FAMOCO SAS	Office equipment	22,882.52
France	FAMOCO SAS	Politics and civic affairs services	91,400.00
France	FAMOCO SAS	Power generation machinery	5,038.63
France	FAMOCO SAS	Transportation, storage, mail services	964.70
France	Federation Handicap International	Transportation, storage, mail services	180,530.00
France	G. FERON E DE CLEBSATTEL S.A.	Building and maintenance services	94,894.60
France	G. FERON E DE CLEBSATTEL S.A.	Land, building and structures	369,125.59
France	GAC PAKISTAN (PRIVATE) LTD	Transportation, storage, mail services	394,653.26
France	GEODIS WILSON USA Inc.	Transportation, storage, mail services	1,359,483.09
France	GULF AGENCY DENIZCILIK A.S.	Transportation, storage, mail services	326,030.96
France	Institut Bioforce Developpement	Education and training services	39,084.10
France	INSTITUT DE RECHERCHES ET D APPLICA	Management and admin services	515,012.00
France	KING AND SONS A Division of Sturro	Transportation, storage, mail services	421,911.55
France	Losberger Rapid Deployment Systems	Industrial cleaning services	880,284.75
France	MATIERE SAS	Building and maintenance services	919,925.28
France	NIPPON EXPRESS CO. LTD.	Transportation, storage, mail services	284,033.00
France	NOVACOM SERVICES	Motor vehicles and parts	52,000.00
France	NOVACOM SERVICES	Security and safety equipment	584,470.00
France	PAOLO SCERNI S.P.A.	Transportation, storage, mail services	154,126.42
France	PRONAL SAS	Motor vehicles and parts	197,430.00
France	RENAULT TRUCKS S.A.S.	Motor vehicles and parts	399,971.13
France	Rhenus Intermodal Systems LLC	Transportation, storage, mail services	53,438.84
France	RHENUS LOGISTICS NV	Transportation, storage, mail services	121,550.54
France	SCAN GLOBAL LOGISTICS	Transportation, storage, mail services	46,587.54
France	SIREA ENERGIE	Distribution equipment	17,381.00
France	SIREA ENERGIE	Industrial cleaning services	18,491.00
France	SIREA ENERGIE	Paper materials and products	14,650.00
France	SIREA ENERGIE	Power generation machinery	56,200.00
France	The Translation People SARL	Editorial, design, graphic services	149,419.48
France	Unspecified Vendor	Food and beverage products	78,249,633.75
Gambia	CFAO Gambia Limited	Motor vehicles and parts	32,810.27
Gambia	UNDP - Banjul	Politics and civic affairs services	45,004.00
Gambia	Unspecified Vendor	Food and beverage products	91,614.29
Georgia	KJAER & KJAER	Motor vehicles and parts	112,410.34
Georgia	Picktek Ltd.	Engineering and research services	69,720.00
Germany	ALPHA ARMOURING PANZERUNG GMBH	Motor vehicles and parts	76,034.50
Germany	AT KEARNEY	Management and admin services	153,508.77
Germany	AUG BOLTEN WM MILLER S NACHFOLGER	Industrial cleaning services	957.48
Germany	AUG BOLTEN WM MILLER S NACHFOLGER	Transportation, storage, mail services	651,474.20
Germany	BBC CHARTERING CARRIERS GMBH & CO K	Transportation, storage, mail services	215,000.00
Germany	BioAnalyt GmbH	Farming, fishing equipment	114,249.80
Germany	BioAnalyt GmbH	Material handling machinery	31,570.49
Germany	COMPLANT INTERNATIONAL TRANSPORTATI	Transportation, storage, mail services	30,960.00
Germany	EUROPEAN PATENT OFFICE	Industrial cleaning services	57,895.55
Germany	Farmingtons Automotive GmbH	Industrial cleaning services	58,860.00
Germany	Farmingtons Automotive GmbH	Motor vehicles and parts	3,308,408.38
Germany	Gerhard Mueller Rischart	Public sector related services	239,661.87
Germany	GLOBAL HELICOPTER SERVICE GmbH	Financial and insurance services	9,778.68
Germany	GLOBAL HELICOPTER SERVICE GmbH	Transportation, storage, mail services	2,197,898.51
Germany	GLOBAL PUBLIC POLICY INSTITUTE (GPP	Management and admin services	441,425.00
Germany	HC CHARTERING GMBH	Transportation, storage, mail services	555,923.23
Germany	ICON INSTITUTE PUBLIC SECTOR GMBH	Management and admin services	2,604.00
Germany	ICON INSTITUTE PUBLIC SECTOR GMBH	Public sector related services	11,760.00
Germany	ICON INSTITUTE PUBLIC SECTOR GMBH	Transportation, storage, mail services	75,164.00
Germany	INFORMATION MULTIMEDIA COMMUNICATIO	Education and training services	64,029.19
Germany	MLB Manfred Lauterjung Befrachtung	Transportation, storage, mail services	337,500.00
Germany	PAUL CRAEMER GMBH	Material handling machinery	1,663,803.32
Germany	PAUL CRAEMER GMBH	Transportation, storage, mail services	150,226.76
Germany	Pool Carriers Schiffahrtsgesellscha	Financial and insurance services	118,399.13
Germany	Pool Carriers Schiffahrtsgesellscha	Transportation, storage, mail services	1,507,823.78
Germany	SECA GMBH & CO. KG.	Medical equipment	53,340.73
Germany	STERNVITAMIN GMBH AND CO KG	Personal and domestic services	682,277.00
Germany	STOOF INTERNATIONAL VERTRIEBSGESELL	Motor vehicles and parts	386,263.59
Germany	Unspecified Vendor	Food and beverage products	289,698.00
Ghana	Aidez Small Project International	Management and admin services	194,994.95
Ghana	DEPARTMENT OF COMMUNITY NUTRITION,	Management and admin services	67,540.18
Ghana	FAMOCO SAS	IT and communications equipment	54,625.00
Ghana	GN BANK LTD	Education and training services	31,317.19
Ghana	GN BANK LTD	Financial and insurance services	975,051.79
Ghana	GOLDEN TULIP KUMASI CITY	Industrial cleaning services	37,859.67
Ghana	HARLEQUIN INTERNATIONAL GHANA LIMIT	Material handling machinery	98,394.08
Ghana	JOHN A KUFOUR FOUNDATION	Management and admin services	130,294.50
Ghana	MINISTRY OF HEALTH	Industrial cleaning services	30,365.08
Ghana	MINISTRY OF HEALTH	Travel, food and lodging	14,147.76
Ghana	PREMIUM FOODS LIMITED	Politics and civic affairs services	73,365.00
Ghana	SCANCOM LTD	Financial and insurance services	152,097.91
Ghana	TROPICANA AIRLINES LIMITED	Transportation, storage, mail services	66,106.51
Ghana	UNICEF	Politics and civic affairs services	36,106.00



Location of supplier WFP continued	Supplier name	Category description	PO value (USD)
Ghana	UNITED NATIONS DEVELOPMENT PROGRAMM	Management and admin services	105,840.00
Ghana	Unspecified Vendor	Food and beverage products	548,246.36
Ghana	WILMAC KEE VENTURES	Laboratory and testing equipment	29,546.95
Ghana	WILMAC KEE VENTURES	Material handling machinery	95,041.13
Ghana	WILMAC KEE VENTURES	Printing, photo and AV equipment	3,782.01
Ghana	WILMAC KEE VENTURES	Sports and recreational equipment	68,686.87
Gibraltar	TOYOTA GIBRALTAR STOCKHOLDINGS LTD.	Motor vehicles and parts	99,933.37
Greece	EVALEND SHIPPING COMPANY S A	Transportation, storage, mail services	1,001,759.57
Greece	ISOBEL S A	Industrial cleaning services	20,193.50
Greece	ISOBEL S A	Transportation, storage, mail services	453,432.83
Guatemala	ARM AVIACION S. A	Transportation, storage, mail services	111,268.26
Guatemala	ASOCIACION DE INVESTIGACION Y ESTUD	Management and admin services	65,856.00
Guatemala	BANCO DE DESARROLLO RURAL S A	Politics and civic affairs services	128,848.22
Guatemala	EDYMA	Management and admin services	128,953.00
Guatemala	EDYMA	Public sector related services	20,218.00
Guatemala	SOLCON Solvaiones Impresses	Management and admin services	88,228.82
Guatemala	Soluciones Impresas	Management and admin services	39,044.29
Guatemala	TRANSPORTES GABY'S	Transportation, storage, mail services	33,744.32
Guatemala	Unspecified Vendor	Food and beverage products	196,728.55
Guinea Guinea	AMA GUINEE AMA GUINEE	Land, building and structures	49,500.00
Guinea	CATALYST BUSINESS SOLUTIONS	Transportation, storage, mail services	58,331.86 34,477.12
Guinea	DAKMAK NAZIH ABASS	Education and training services	286,802.36
Guinea	E.T.I SA	Management and admin services Engineering and research services	54,902.00
Guinea	Entreprise d'Etudes Realisation des	Building and maintenance services	220,820.85
Guinea	Entreprise d Etudes Realisation des Entreprise Labile Construction BTP	Building and maintenance services	50,413.67
Guinea	LAGUIPRES Sarl	Public order and security services	335,570.14
Guinea	LAGUIPRES Sarl	Security and safety equipment	30,995.18
Guinea	ManiCO-TP (Manimou Construction et	Building and maintenance services	81,556.47
Guinea	MATFORCE GUINEE SA	Building and maintenance services	65,098.04
Guinea	MTN GUINEE	Engineering and research services	34,509.81
Guinea	ORANGE GUINEE S. A	Engineering and research services	60,078.43
Guinea	SECTION ALIMENTATION NUTRITION (SAN	Management and admin services	33,756.51
Guinea	TOTAL GUINEE S.A.	Fuels and lubricants etc.	156,861.60
Guinea	UNDP PAPUA NEW GUINEA	Politics and civic affairs services	30,628.59
Guinea	United Nations Development Programm	Politics and civic affairs services	104,321.25
Guinea	United Nations Development Programm	Transportation, storage, mail services	11,591.25
Guinea	Unspecified Vendor	Food and beverage products	1,038,308.51
Guinea Bissau	ABDUL KARIM BALDE	Services industry equipment	48,427.93
Guinea Bissau	ABULAI DJALO	Domestic appliances and electronics	32,214.28
Guinea Bissau	CONSULGRAFICA Lda - Editorial	Management and admin services	52,694.03
Guinea Bissau	Italma Ariane Costa Pereira	Management and admin services	32,822.76
Guinea Bissau	UNITED NATIONS DEVELOPMENT PROGRAM	Politics and civic affairs services	45,500.00
Haiti	ANTOINE HOGARTH S.A.	Transportation, storage, mail services	387,328.50
Haiti	Atlantis Global Vision	Management and admin services	89,952.25
Haiti	BUSINESS INFORMATIONS TECHNOLOGY SO	IT and communications equipment	54,200.00
Haiti	CENTRE DE FORMATION ET D	Material handling machinery	422.89
Haiti	CENTRE DE FORMATION ET D	Motor vehicles and parts	39,928.29
Haiti	CENTRE DE FORMATION ET D	Transportation, storage, mail services	365,536.57
Haiti	CHATELAIN CARGO SERVICES S.A.	Material handling machinery	32,550.00
Haiti	CHATELAIN CARGO SERVICES S.A.	Transportation, storage, mail services	154,635.00
Haiti	DA&CO FIRME D'INGENIERIE	Building and maintenance services	292,538.16
Haiti	ETS J.B. VITAL	Transportation, storage, mail services	1,194,111.60
Haiti	FAO - FOOD AND AGRICULTURE ORGANISA	Management and admin services	97,004.00
Haiti	Haiti International Forwarding S A	Transportation, storage, mail services	307,578.22
Haiti	HINOTO	Transportation, storage, mail services	50,000.00
Haiti	Joseph Alquer CADET	Land, building and structures	5,000.00
Haiti	Joseph Alquer CADET	Transportation, storage, mail services	25,000.00
Haiti	KARIBE HOTEL S A	Management and admin services	410,000.00
Haiti	LEBRUN S.A.	Motor vehicles and parts	37,020.00
Haiti	MAD LOGISTICS SA	Transportation, storage, mail services	135,701.42
Haiti Haiti	MARINE EXPRESS	Transportation, storage, mail services Transportation, storage, mail services	100,000.00 30,137.03
Haiti	MONFORT PEST CONTROLE (JEAN MONFORT	Engineering and research services	55,905.00
Haiti	Nationale Telecom (NATCOM) PAP SECURITE SERVICES	Public order and security services	369,125.00
Haiti	PAP SECURITE SERVICES	•	70,780.00
Haiti	PARC INDUSTRIEL SHODECOSA	Transportation, storage, mail services Transportation, storage, mail services	30,000.00
Haiti	PNUD PNUD	Politics and civic affairs services	330,916.48
Haiti	SOCIETE HAITIENNE IMMOBILIERE SA (S	Management and admin services	240,000.00
Haiti	SOCIO- DIG	Management and admin services	65,000.00
Haiti	SOGEDIPA S.A.	Transportation, storage, mail services	75,000.00
Haiti	SOGEPLAST S A	Material handling machinery	49,696.56
Haiti	TOTAL HAITI S.A.	Fuels and lubricants etc.	230,235.70
Haiti	TOTAL HAITI S.A.	Public sector related services	166,614.04
Haiti	TRANSPORT AND CONSTRUCTION SA	Transportation, storage, mail services	618,817.42
Haiti	UNIGESTION HOLDING SA.	Engineering and research services	37,073.07
Haiti	UNIGESTION HOLDING SA.	Politics and civic affairs services	315,248.05
Haiti	Unspecified Vendor	Food and beverage products	7,272,528.67
Honduras	AGENCIA ADUANERA Y MARITIMA ROGERCA	Transportation, storage, mail services	49,139.65
Honduras	CORPORACION FLORES, S.A.	Motor vehicles and parts	138,000.00
Honduras	DESARROLLOS HOTELEROS DE HONDURAS S	Education and training services	34,178.56
Honduras	Programa de las Naciones Unidas par	Politics and civic affairs services	33,295.57
Honduras	Unspecified Vendor	Food and beverage products	7,853,283.78
Iceland	Icelandic Crisis Response Unit	Management and admin services	64,070.00
	·	-	



Management and admin nonces 60,044	Location of supplier WFP continued	Supplier name	Category description	PO value (USD)
India		ALL INDIA INSTITUTE OF MEDICAL SCIE	Management and admin services	69,644.26
India	India	Anoop Singh and Son HUF	Management and admin services	145,784.72
India	India	ARUN INSTITUTE OF RURAL AFFAIRS AIR	Food and beverage products	89,814.57
Incide GOAY BEDIOLA COLLEGE (VOZINEDE) Food and beverage products Position Harmann Robelburg Harmann Ro	India	ASHIRBAD INFRASTRUCTURE SERVICES AN	Industrial cleaning services	35,108.16
Medical				32,350.00
Medical Heaturas Roadeway Medical heaturing methods 409,000			•	68,606.19
India				39,586.44
India		•	, , , , , , , , , , , , , , , , , , ,	54,540.37
India		•	~ ·	
Description Description PolyMorAna Descr		ŭ		
India			~ ·	
Price Price Price Part		•		
			~ ·	254,749.42
India				115,826.03
india SERVOYICH INDIA LIMITED Famming, fating equipment SOCIAL GREANISTATOR POR VOLUNTARY A Food and bewrape products 30.223 India TECHNOT TARP A POLINARISE PYT LTD Sports and resemblantine equipment 324.227 India USHER AGROL ITD USHER AGROL ITD WHAPPA POLINARISE PYT LTD Sports and resemblantine equipment 324.227 India USHER AGROL ITD WHAPPA NAMADITIS SEJANTERA ABBAD Management and admin services 4.226 Indianness PT Warran Keilal Indonesia PT Warran Keila Indonesia PT Warran Keilal				264,070.00
India SOLIC TIRSE SPRIOLE PRIVATE PROLUMENT PYT LTD SOLIC TIRSE SPRIOLE PRIVATE LITTER India TECHNO TARP & POLYMERS PYT LTD SOLIC TIRSE SPRIOLE PRIVATE LITTER INDIA Unspecified Vendor Frod and beverage products C7.72.27 for dar beverage prod				32,200.00
India	India	SOCIAL ORGANISATION FOR VOLUNTARY A		70,228.23
India USHER ACROL TD Food and beverage products 2,711-101 India USHER ACROL TD Food and beverage products 2,711-101 India USHER ACROL TD Food and beverage products 2,711-101 India USHER ACROL TD Food and beverage products 2,711-101 India PT. HARZAPAM MANDRI SEJAHTERA ABADI ACROL SECURITY and SEGIO equipment 4,327-77 Indionesia PT. Wiman Keal Indonesia PT. PT. Acro. PT. PT. Acro. PT. PT. Acro. PT. PT. Acro. PT. PT. Acro. PT. PT. Acro. PT. PT. Acro. PT. PT. PT. PT. PT. PT. PT. PT. PT. PT	India	SOTC Travel Services Private Limite	Industrial cleaning services	36,433.06
India	India	TECHNO TARP & POLYMERS PVT LTD	Sports and recreational equipment	344,527.54
India	India	Unspecified Vendor	Food and beverage products	62,752,672.45
PT J HARAPAN MANDRY SEJAHTERA ABADI Security and safety equipment 43,257 Indonesia PT J Wisma Kelai Indonesia P1 J Wisma Kelai Indonesia P1 J Wisma Kelai Indonesia P1 J Wisma Kelai Indonesia P1 J Wisma Kelai Indonesia P1 J Wisma Kelai Indonesia P1 J Wisma Kelai Indonesia P1 J Wisma Kelai Indonesia P1 J Wisma Kelai Indonesia P1 J Wisma Kelai Indonesia Southeast Kalai Minister of Educati Management and admin services 54,876 Indonesia Unspecified Vendor Food and beverage products 44,45,000 Indonesia Wisma Minister P1 J Wisma Kelai Indonesia P1	India	USHER AGRO LTD	Food and beverage products	23,719.68
Indonesia	India	USHER AGRO LTD	Management and admin services	8,625.34
Indonesia		PT. HARAPAN MANDIRI SEJAHTERA ABADI	Security and safety equipment	43,257.99
Indonesian Southeast Asian Minister of Educati			~	192,247.26
Indonesia Unspecified Vendor			•	30,983.27
Tran (Islamin Republic of UNDP				54,678.73
Imm Islamic Republic of UNDP		Unspecified Vendor	Food and beverage products	49,435,039.13
Iman Samimir Republic of UNDP			-	1,301.00
Iran (Islamic Republic of) Inspecified Vendor Iraq ADVICTS LTD IT and communications equipment 8.5 930 Iraq ACAN SEL NAKLIYAT PETROL SANAYI VE Transportation, storage, mail services 2.837.290 Iraq AL HAYAT COMPANY FOR INTERNET AND C IT and communications equipment 9.1 1458 Iraq AL NASEEM GENERAL TRANSPORT CO LTD IT anseportation, storage, mail services 228.388 Iraq AL SHAROJA CO, FOR TECHNOLOGY PROLE Iraq AL SHAROJA CO, FOR TECHNOLOGY PROLE Iraq AL SHAROJA CO, FOR TECHNOLOGY PROLE Iraq AL SHAROJA CO, FOR TECHNOLOGY PROLE Iraq ALTONSA COMPANY Transportation, storage, mail services 250.000 Iraq ALTONSA COMPANY Transportation, storage, mail services 250.000 Iraq ALTONSA COMPANY Transportation, storage, mail services 250.000 Iraq ALTONSA COMPANY Transportation, storage, mail services 250.000 Iraq ALTON ALTON ALTON CONTRACTING Transportation, storage, mail services 250.000 Iraq ALTON ALTON ALTON CONTRACTING Transportation, storage, mail services 250.000 Iraq ALTON ALTON ALTON ALTON CONTRACTING Transportation, storage, mail services 250.000 Iraq ALTON			-	65,875.00
Iraq				39,049.00
India		,	y ,	1,888,193.75
Iraq AL HAYAT COMPANY FOR INTERNET AND C Iraq AL SHARCIA CO. FOR TECHNOLOGY PROJE Iraq AL SHARCIA CO. FOR TECHNOLOGY PROJE Iraq AL SHARCIA CO. FOR TECHNOLOGY PROJE Iraq AL SHARCIA CO. FOR TECHNOLOGY PROJE Iraq AL SHARCIA CO. FOR TECHNOLOGY PROJE Iraq AL SHARCIA CO. FOR TECHNOLOGY PROJE Iraq AL SHARCIA CO. FOR TECHNOLOGY PROJE Iraq AL SHARCIA CO. FOR TECHNOLOGY PROJE Iraq AL SHARCIA CO. FOR TECHNOLOGY PROJE Iraq AL SHARCIA CO. FOR TECHNOLOGY PROJE Iraq AL SHARCIA CO. FOR TECHNOLOGY TECHNOLOGY PROJE Iraq AL SHARCIA COMPANY Transportation, storage, mail services 250,000 Iraq BETEL IRAG BASRA INTERNATIONAL HOTEL Management and admin services 37.596 Iraq BETEL IRAG CHARAY Management and admin services 37.590 Iraq DEAL COMPANY Management and admin services 37.500 Iraq DEAL COMPANY Management and admin services 37.500 Iraq Gezain Transport Overseas S A L Transportation, storage, mail services 37.500 Iraq HIGH TECH COMPANY Management and admin services 37.500 Iraq HIGH TECH COMPANY TID 37.500 Iraq HIGH TECH COMPANY LID 37.500 Iraq HIGH TECH COMPANY Management and admin services 37.500 Iraq KARMA CORNER COMPANY LID 37.500 Iraq KARMA CORNER COMPANY LID 37.500 Iraq KARMA CORNER COMPANY Material handling machinery 37.500 Iraq KARMA CORNER COMPANY 37.500 Iraq KARMA CORNER COMPANY 37.500 Iraq MALHY KNOOY & Co Iraq MALHY KNOOY & Co Iraq MALHY KNOOY & Co Iraq MALHY KNOOY & Co Iraq MALHY KNOOY & Co Iraq MALHY KNOOY & Co Iraq MALHY KNOOY & Co Iraq MALHY KNOOY & Co Iraq MALHY KNOOY & Co Iraq MALHY KNOOY & Co Iraq MALHY KNOOY & Co Iraq MALHY KNOOY & Co Iraq MALHY				85,900.00
Iring				
Iraq	·			91,455.00
Iraq ALSHAROIA CO, FOR TECHNOLOGY PROJE Office equipment 434,000 liaq ALSHAROIA CO, FOR TECHNOLOGY PROJE Office equipment 41,000 liaq ALTUNSA COMPANY Transportation, storage, mail services 524,000 liaq ALTUNSA COMPANY Transportation, storage, mail services 426,600 liaq AZRA COMPANY Transportation, storage, mail services 426,600 liaq BASRA INTERNATIONAL HOTEL Management and admin services 87,959 liaq BETEL Engineering and research services 65,750 liaq OEAL COMPANY Management and admin services 65,750 liaq OEAL COMPANY Management and admin services 75,250 liaq OEAL COMPANY Management and admin services 75,000 liaq HIGH TECH COMPANY LTD Transportation, storage, mail services 75,000 liaq HIGH TECH COMPANY LTD Transportation, storage, mail services 10,800 liaq HIGH TECH COMPANY LTD Transportation, storage, mail services 10,800 liaq HIGH TECH COMPANY LTD Transportation, storage, mail services 10,4355 liaq Basin Management and admin services 10,4355 liaq Basin Management and admin services 10,4355 liaq Basin Management and admin services 10,4355 liaq Basin Management and admin services 10,4355 liaq Basin Management and admin services 10,4355 liaq Basin Management and admin services 10,4355 liaq Basin Management and admin services 10,4355 liaq Basin Management and admin services 10,4355 liaq Basin Management and admin services 10,4355 liaq Basin Management and admin services 10,4355 liaq Management and admin services 10,4355 liaq Management and admin services 10,4350 liaq Karaka Corneva Management and admin services 10,4350 liaq Management and admin services 10,4350 liaq Management and admin services 10,4350 liaq Management and admin services 10,4350 liaq Management and admin services 10,4350 liaq Management and admin services 10,4350 liaq Management and admin services 10,4350 liaq Management and admin services 10,4350 liaq Management and admin services 10,4350 liaq Management and admin services 10,4350 liaq Management and admin services 10,4350 liaq Management and admin services 10,4350 liaq Management and admin servi				
Iraq ALTUNSA COMPANY ALTUNSA COMPANY Transportation, storage, mail services \$20,000 Iraq ALTUNSA COMPANY Transportation, storage, mail services \$20,000 Iraq BASRA INTERNATIONAL HOTEL Management and min services BASRA INTERNATIONAL HOTEL Management and parts GENERAL GENE	·		, , , , , , , , , , , , , , , , , , ,	
Iraq AZRA COMPANY Transportation, storage, mail services 250,000 (and AZRA COMPANY) Transportation, storage, mail services 426,674 (and BASRA INTERNATIONAL HOTEL Management and admin services 87,959 (and BETEL Engineering and escent heaviers 65,760 (and DEAL COMPANY) Management and admin services 152,800 (and DEAL COMPANY) Management and admin services 750,000 (and DEAL COMPANY) Management and admin services 750,000 (and HIGH TECH COMPANY LTD Engineering and research services 10,660 (and HIGH TECH COMPANY LTD Engineering and research services 10,660 (and HIGH TECH COMPANY LTD Engineering and research services 10,660 (and HIGH TECH COMPANY LTD Engineering and research services 10,660 (and HIGH TECH COMPANY LTD Engineering and research services 10,660 (and HIGH TECH COMPANY LTD Engineering and research services 10,630 (and HIGH TECH COMPANY LTD Engineering and security services 37,351 (and HIGH TECH COMPANY LTD HIGH ADMINISTRAT COMPANY (and HIGH TECH COMPANY LTD HIGH ADMINISTRAT COMPANY (and HIGH TECH COMPANY LTD HIGH ADMINISTRAT COMPANY (and HIGH TECH COMPANY Material handling machinery 34,400 (and HIGH TECH COMPANY MATERIAL ADMINISTRAT COMPANY (and HIGH TECH COMPANY MATERIAL ADMINISTRAT COMPANY MATERIAL ADMINISTRAT COMPANY MATERIAL ADMINISTRAT COMPANY MATERIAL ADMINISTRAT COMPANY MATERIAL ADMINISTRAT COMPANY MATERIAL ADMINISTRAT COMPANY MATERIAL ADMINISTRAT COMPANY MATERIAL ADMINISTRAT COMPANY MATERIAL ADMINISTRAT COMPANY MATERIAL ADMINISTRAT COMPANY MATERIAL ADMINISTRAT COMPANY MATERIAL ADMINISTRAT COMPANY MATERIAL ADMINISTRAT COMPANY MATERIAL ADMINISTRAT COMPANY MATERIAL ADMINISTRAT ADMINISTRAT COMPANY MATERIAL ADMINISTRAT ADMINISTRAT COMPANY MATERIAL ADMINISTRAT ADMINISTRAT MATERIAL ADMINISTRAT MATERIAL ADMINISTRAT MATERIAL ADMINISTRAT MATERIAL ADMINISTRAT MATERIAL ADMINISTRAT MATERIAL ADMINISTRAT MATERIAL ADMINISTRAT MATERIAL ADMINISTRAT MATERIAL ADMINISTRAT MATERIAL ADMINISTRAT MATERIAL ADMINISTRAT MATERIAL ADMINISTRAT MATERIAL ADMINISTRAT MATERIAL ADMINISTRAT MATERIAL ADMINISTRAT MATERIAL ADMINISTRAT MATE				
Iraq				
Iraq BETEL Chan Motors Auto Trading CO Ltd BETEL Chan Motors Auto Trading CO Ltd Motor vehicles and parts 152,600 Iraq DEAL COMPANY Management and admin services 152,600 Iraq DEAL COMPANY Management and admin services 52,500 Iraq Gezain Transport Overseas S A L Transportation, storage, mail services 750,000 Iraq HIGH TECH COMPANY LTD Engineering and research services 10,680 Iraq HIGH TECH COMPANY LTD Engineering and research services 10,680 Iraq HIGH TECH COMPANY LTD T I and communations equipment 41,820 Iraq HIGH TECH COMPANY LTD Finance and HIGH TECH COMPANY LTD I and communations equipment 41,820 Iraq HIGH TECH COMPANY LTD I and command security services 10,680 Iraq HIGH TECH COMPANY LTD I and command security services 10,835 Iraq International Company Iraq HIGH TECH COMPANY LTD I and command security services 13,735 Iraq Islamic Relief Workwide-Iraq Management and admin services 13,830 Iraq KARIMA CORNER COMPANY Material handling machinery 340,000 Iraq KARIMA CORNER COMPANY Material handling machinery 344,000 Iraq KARIMA CORNER COMPANY Material handling machinery 344,000 Iraq KARIMA CORNER COMPANY Management and admin services 358,320 Iraq MALIAND COMPANY England Management and admin services 36,845 Iraq LALEZAR COMPOUND Management and admin services 36,545 Iraq MAZILAND COMPANY FOR RECONSTRUCTION Management and admin services 88,000 Iraq MAZILAND COMPANY FOR RECONSTRUCTION Management and admin services 88,000 Iraq MAZILAND COMPANY FOR RECONSTRUCTION Management and admin services 88,000 Iraq QALA GROUP Transportation, storage, mail services 10,000 Iraq RAIM MARKET Material handling machinery 60,000 Iraq RAIM MARKET Material handling machinery 60,000 Iraq SAS AUTOMOTIVE SERVICES Transportation, storage, mail services 10,000 Iraq SHAD COMPANY Transportation, storage, mail services 11,65,523 Iraq TIANICH HOTEL AND SPA Management and admin services 13,65,652 Iraq TIANICH HOTEL AND SPA Management and admin services 141,672 Iraq TIANICH HOTEL AND SPA Management and admin services 141,670 Iraq TRACK2+ ZEE Public o				
Iraq Cina Motors Auto Trading CO Ltd Motor vehicles and parts 152,200 Iraq Cina Motors Auto Trading CO Ltd Motor vehicles and parts 152,200 Iraq DEAL COMPANY Management and admin services 52,500 Iraq HIGH TECH COMPANY LTD Engineering and research services 10,800 Iraq HIGH TECH COMPANY LTD Engineering and research services 10,800 Iraq HIGH TECH COMPANY LTD Engineering and research services 10,800 Iraq HIGH TECH COMPANY LTD For and communications equipment 41,820 Iraq HIGH TECH COMPANY LTD IT and communications equipment 41,820 Iraq HIGH TECH COMPANY LTD IT and communications equipment 41,820 Iraq INTERNATIONAL ORGANIZATION FOR MIGR Public order and security services 37,351 Iraq Islamic Relief Wortwide-Iraq Islamic Relief Wortwide-Ir				
Iraq DEAL COMPANY A Management and admin services 5.25,00 Iraq DEAL COMPANY A Management and admin services 5.52,00 Iraq Gezziit Transport Overseas S.A.L. Transportation, storage, mail services 750,000 Iraq HIGH TECH COMPANY LTD Engineering and research services 10,600 Iraq HIGH TECH COMPANY LTD Engineering and research services 10,600 Iraq HIGH TECH COMPANY LTD IT and communications equipment 41,820 Iraq HIGH TECH COMPANY LTD IT and communications equipment 41,820 Iraq HIGH TECH COMPANY LTD IT and communications equipment 41,820 Iraq HIGH TECH COMPANY LTD IT and communications equipment 41,820 Iraq HIGH TECH COMPANY LTD IT and communications equipment 41,820 Iraq HIGH TECH COMPANY LTD IT and communications equipment 41,820 Iraq Islamic Relief Workwide-Iraq Management and admin services 37,351 Iraq Islamic Relief Workwide-Iraq Management and admin services 33,000 Iraq KARIMA CORNER COMPANY Material handling machinery 344,000 Iraq KARIMA CORNER COMPANY Material handling machinery 344,000 Iraq KARIMA CORNER COMPANY Material handling machinery 35,800 Iraq KUrdistan Regional Statistical Offi Management and admin services 36,845 Iraq LALEZAR COMPOUND Management and admin services 38,000 Iraq MAZILANID COMPANY FOR RECONSTRUCTION Management and admin services 88,000 Iraq MAZILANID COMPANY FOR RECONSTRUCTION Management and admin services 88,000 Iraq MAZILANID COMPANY FOR RECONSTRUCTION Management and admin services 50,000 Iraq RAIM MARKET Material handling machinery 60,000 Iraq RAIM MARKET Material handling machinery 60,000 Iraq RAIM MARKET Material handling machinery 60,000 Iraq RAIM MARKET Material handling machinery 70,000 Iraq RAIM MARKET Material handling machinery 70,000 Iraq SAS AUTOMOTIVE SERVICES Transportation, storage, mail services 10,000 Iraq SAS AUTOMOTIVE SERVICES Transportation, storage, mail services 10,600 Iraq TRACK24 FZE Public order and security services 37,000 Iraq TRACK24 FZE Public order and security services 37,000 Iraq TRACK24 FZE Public order and security services 41,1207 Iraq Management and			•	
Iraq Gezari Transport Overseas S A L Transportation, storage, mail services 750,000 Iraq Gezari Transport Overseas S A L Transportation, storage, mail services 750,000 Iraq HIGH TECH COMPANY LTD Engineering and research services 10,660 Iraq HIGH TECH COMPANY LTD IT and communications equipment 41,820 Iraq HIGH TECH COMPANY LTD IT and communications equipment 41,820 Iraq HIGH TECH COMPANY LTD IT and communications equipment 41,820 Iraq International International International Internations of the Internation of Internation Internation, storage, mail services 164,355 Iraq International	·		<u> </u>	152,600.00
Iraq HIGH TECH COMPANY LTD Engineering and research services 10,800 liraq HIGH TECH COMPANY LTD Engineering and research services 10,800 liraq HIGH TECH COMPANY LTD TO Engineering and research services 10,800 liraq HIGH TECH COMPANY LTD TO THAT communications equipment 41,820 liraq HIDMAY ULUSLARARASI LOJISTIK GIDA NA Transportation, storage, mail services 164,355 liraq INTERNATIONAL ORGANIZATION FOR MIGR Public order and security services 37,355 liraq Islamic Relief Wortwide-Iraq Management and admin services 42,507 liraq JWANISHAAR COMPANY Land, building and structures 33,000 liraq KARMA CORNER COMPANY Material handling machinery 344,000 liraq KARMA CORNER COMPANY Material handling machinery 344,000 liraq KOREK TELECOM Engineering and research services 35,545 liraq Kurdistan Regional Statistical Offi Management and admin services 36,545 liraq LALEZAR COMPOUND Management and admin services 36,000 liraq MALH.Y. Khory & Co Land, building and structures 38,200 liraq MAZILAND COMPANY FOR RECONSTRUCTION Management and admin services 88,000 liraq Macy Hand For Humanitaarian AID (M Management and admin services 88,000 liraq Macy Hand For Humanitaarian AID (M Management and admin services 50,000 liraq AID AID AID AID AID AID AID AID AID AID	•	•	• • • • • • • • • • • • • • • • • • • •	52,500.00
Iraq HIGH TECH COMPANY LTD Engineering and research services 10.680 Iraq HIGH TECH COMPANY LTD IT and communications equipment 41.820 Iraq HUMAY ULUSLARARASI LOJISTIK GIDA NA Transportation, storage, mail services 37.351 Iraq INTERNATIONAL ORGANIZATION FOR MIGR Public order and security services 37.351 Iraq Islaminc Relief Wortwide-Iraq Management and admin services 42.507 Iraq JWANISHAAR COMPANY Land, building and structures 33.000 Iraq KARMA CORNER COMPANY Meteri handling machinery 344,000 Iraq KARMA CORNER COMPANY Meteri handling machinery 344,000 Iraq Kurdistan Regional Statistical Offi Management and admin services 358,350 Iraq Kurdistan Regional Statistical Offi Management and admin services 36,545 Iraq LALEZAR COMPOUND Management and admin services 36,250 Iraq MAZILAND COMPANY FOR RECONSTRUCTION Management and admin services 36,200 Iraq MAZILAND COMPANY FOR RECONSTRUCTION Management and admin services 58,200 Iraq OALA GROUP Fules and Ubricants etc. 50,000 Iraq OALA GROUP Fules and Ubricants etc. 50,000 Iraq OALA GROUP Fules and Individent etc. 50,000 Iraq RAIN MARKET Materia Materia Mandling machinery 60,000 Iraq RAIN MARKET Materia Materia Mandling machinery 60,000 Iraq SAB AUTOMOTIVE SERVICES Transportation, storage, mail services 162,000 Iraq SAB OCOMPANY Transportation, storage, mail services 162,000 Iraq SAB OCOMPANY Transportation, storage, mail services 162,000 Iraq SHAD COMPANY Transportation, storage, mail services 162,000 Iraq TRACKAZ FEZ Public order and security services 17,165,201 Iraq Transportation, storage, mail services 17,165,201 Iraq Transportation, storage, mail services 17,165,201 Iraq Transportation, storage, mail services 17,165,201 Iraq Transportation, storage, mail services 17,165,201 Iraq Transportation, storage, mail services 1	·			750,000.00
Iraq HIGH TECH COMPANY LTD IT and communications equipment 41.820 Iraq HUMAY ULUSLARARASI LOJISTIK GIDA NA Transportation, storage, mail services 614.355 Iraq International Company Iraq Islamic Relief Wortwide-Iraq Islamic Relief Re	•	·		10,660.00
Iraq INTERNATIONAL ORGANIZATION FOR MIGR Public order and security services 37,351 Iraq International Computer Media Conter Office equipment and admin services 121,048 Ireland Computer Media Center Office equipment and admin services 2,050,486 Ireland Computer Media Center Office equipment and admin servi	·			41,820.00
Iraq Islamic Relief Worlwide-Iraq Islamic Relief Worlwide-Iraq Management and admin services 37,351 Iraq Islamic Relief Worlwide-Iraq Management and admin services 32,000 Iraq MANISHAAR COMPANY Land, building and structures 33,000 Iraq KARMA CORNER COMPANY Endeath and Inding machinery 344,000 Iraq KARMA CORNER COMPANY Endeath and Inding machinery 344,000 Iraq KOREK TELECOM Engineering and research services 358,350 Iraq Kurdistan Regional Statistical Offi Management and admin services 36,545 Iraq LALEZAR COMPOUND Management and admin services 36,000 Iraq MA.H.Y. Khoory & Co Land, building and structures 38,250 Iraq MAZILAND COMPANY FOR RECONSTRUCTION Management and admin services 88,000 Iraq MAZILAND COMPANY FOR RECONSTRUCTION Management and admin services 86,200 Iraq MAZILAND COMPANY FOR RECONSTRUCTION Management and admin services 86,200 Iraq ALIAND COMPANY FOR RECONSTRUCTION Management and admin services 86,200 Iraq ALIAND COMPANY FOR RECONSTRUCTION Management and admin services 86,200 Iraq ALIAND COMPANY FOR RECONSTRUCTION Management and admin services 86,200 Iraq ALIAND COMPANY FOR RECONSTRUCTION Management and admin services 86,200 Iraq ALIAND COMPANY FOR RECONSTRUCTION Management and admin services 86,200 Iraq ALIAND COMPANY FOR RECONSTRUCTION Management and admin services 86,200 Iraq ALIAND COMPANY Transportation, storage, mail services 10,000 Iraq ALIAND AND AND AND AND AND AND AND AND AND	•			164,355.26
Iraq KARMA CORNER COMPANY Material handling machinery 344,000 (raq KARMA CORNER COMPANY Material handling machinery 344,000 (raq KOREK TELECOM Engineering and research services 358,350 (raq Kurdistan Regional Statistical Offi Management and admin services 36,545 (raq LALEZAR COMPOUND Management and admin services 36,000 (raq MA.H.Y. Khoory & CO Land, building and structures 38,250 (raq MAZILAND COMPANY FOR RECONSTRUCTION Management and admin services 58,200 (raq MAZILAND COMPANY FOR RECONSTRUCTION Management and admin services 58,200 (raq MAZILAND COMPANY FOR RECONSTRUCTION Management and admin services 58,200 (raq Marian) (rad Mercy Hand For Humanitaarian AID (M Management and admin services 58,200 (raq QALA GROUP Fuels and lubricants etc. 50,000 (raq Ralm MARKET Material handling machinery 60,000 (raq SAS AUTOMOTIVE SERVICES Transportation, storage, mail services 162,000 (raq SAS AUTOMOTIVE SERVICES Transportation, storage, mail services 70,000 (raq SHAD COMPANY Land, building and structures 43,425 (raq SHAD COMPANY Land, building and structures 7,200 (raq SHAD COMPANY Transportation, storage, mail services 15,16,523 (raq Talb Abdullah Transportation, storage, mail services 15,16,523 (raq Talb Abdullah Transportation, storage, mail services 15,16,523 (raq Transportation, storage, mail services 10,1650 (raq Unspecified Vendor Food and beverage products 6,467,803 (raq Unspecified Vendor Food and beverage products 6,467,803 (raq Unspecified Vendor Food and beverage products 6,467,803 (raq Unspecified Vendor Food and beverage products 6,467,803 (raq Unspecified Vendor Food and beverage products 6,467,803 (raq Unspecified Vendor Food and beverage products 9,403,404 (reland INTUTTION PUBLISHING LTD Transportation, storage, mail services 11,044 (reland INTUTTION PUBLISHING LTD Transportation, storage, mail services 11,044 (reland INTUTTION PUBLISHING LTD Transpor	Iraq	INTERNATIONAL ORGANIZATION FOR MIGR	Public order and security services	37,351.00
Iraq KARMA CORNER COMPANY Material handling machinery 344,000 ray KARMA CORNER COMPANY Material handling machinery 344,000 ray KOREK TELECOM Engineering and research services 388,350 ray KURdistan Regional Statistical Offi Management and admin services 36,545 ray LALEZAR COMPOUND Management and admin services 36,000 ray MA.H.Y. Khoory & Co Land, building and structures 38,250 ray MAZILAND COMPANY FOR RECONSTRUCTION Management and admin services 58,200 ray MAZILAND COMPANY FOR RECONSTRUCTION Management and admin services 58,200 ray MAZILAND COMPANY FOR RECONSTRUCTION Management and admin services 58,200 ray MAZILAND COMPANY FOR RECONSTRUCTION Management and admin services 56,200 ray MAZILAND COMPANY FOR RECONSTRUCTION Management and admin services 56,200 ray MAZILAND COMPANY FOR RECONSTRUCTION Management and admin services 56,200 ray MAZILAND COMPANY FUELS and lubricants etc. 50,000 ray Ray MAZILAND COMPANY FUELS and subricants etc. 50,000 ray Ray MARKET Material handling machinery 60,000 ray Ray RAIN MARKET Material handling machinery 60,000 ray RAIN MARKET Material handling machinery 60,000 ray SAS AUTOMOTIVE SERVICES Transportation, storage, mail services 162,000 ray SAS AUTOMOTIVE SERVICES Transportation, storage, mail services 70,000 ray SHAD COMPANY Diffice equipment 7,200 ray SHAD COMPANY Diffice equipment 7,200 ray SHAD COMPANY Transportation, storage, mail services 15,16,523 ray SHAD COMPANY Transportation, storage, mail services 15,16,523 ray Transportation, storage, mail services 15,16,623 ray Transportation, storage, mail services 11,164 reland INTUTION PUBLISHING LTD Fransportation,	Iraq	Islamic Relief Worlwide-Iraq	Management and admin services	42,507.00
Iraq KOREK TELECOM Engineering and research services 38,850 Iraq Kurdistan Regional Statistical Offi Management and admin services 36,545 Iraq LALEZAR COMPOUND Management and admin services 36,000 Iraq M.A.H.Y. Khoory & Co Land, building and structures 38,250 Iraq M.ZILAND COMPANY FOR RECONSTRUCTION Management and admin services 88,000 Iraq Mercy Hand For Humanitaarian AID (M. Management and admin services 58,200 Iraq Q.ALA GROUP Fuels and lubricants etc. 50,000 Iraq Q.ALA GROUP Fuels and lubricants etc. 50,000 Iraq Q.ALA GROUP Fuels and lubricants etc. 50,000 Iraq RAIN MARKET Material handling machinery 60,000 Iraq RAIN MARKET Office equipment 99,000 Iraq RAIN MARKET Office equipment 99,000 Iraq RAIN MARKET Office equipment 99,000 Iraq S.M.B. GROUP Transportation, storage, mail services 162,000 Iraq SAS AUTOMOTIVE SERVICES Transportation, storage, mail services 70,000 Iraq SHAD COMPANY Land, building and structures 34,325 Iraq SHAD COMPANY Transportation, storage, mail services 70,000 Iraq SHAD COMPANY Transportation, storage, mail services 15,16,523 Iraq SHAD COMPANY Transportation, storage, mail services 15,16,523 Iraq Transportation, storage, mail services 15,16,523 Iraq Transportation, storage, mail services 15,16,523 Iraq Transportation, storage, mail services 15,16,523 Iraq Transportation, storage, mail services 15,16,523 Iraq Transportation, storage, mail services 15,16,523 Iraq Transportation, storage, mail services 15,16,523 Iraq Transportation, storage, mail services 15,16,523 Iraq Transportation, storage, mail services 15,16,523 Iraq Transportation, storage, mail services 15,16,523 Iraq Transportation, storage, mail services 11,084 Iraq Unspecified Vendor Food and beverage products 6,467,839 Iraq Iraq Transportation, storage, mail services 11,084 Iraq Unspecified Vendor Food and Deverage products 6,467,839 Iraq Iraq MITUTION PUBLISHING LTD Management and admin services 11,084 Iraq Iraq MITUTION PUBLISHING LTD Transportation, storage, mail services 2,567,486 Iraq MITUTION PUBLISHING LTD Transportatio		JWANISHAAR COMPANY	Land, building and structures	33,000.00
Iraq	Iraq	KARMA CORNER COMPANY	Material handling machinery	344,000.00
Iraq IALEZAR COMPOUND Management and admin services 36,000 Iraq M.A.H.Y. Khoory & Co Land, building and structures 38,250 Iraq MAZILAND COMPANY FOR RECONSTRUCTION Management and admin services 88,000 Iraq Mercy Hand For Humanitaarian AID (M Management and admin services 58,200 Iraq OALA GROUP Fuels and lubricants etc. 50,000 Iraq OALA GROUP Transportation, storage, mail services 10,000 Iraq RAIN MARKET Material handling machinery 60,000 Iraq RAIN MARKET Material handling machinery 60,000 Iraq RAIN MARKET Material handling machinery 60,000 Iraq RAIN MARKET TO Grice equipment 99,000 Iraq SAS AUTOMOTIVE SERVICES Transportation, storage, mail services 162,000 Iraq SAS AUTOMOTIVE SERVICES Transportation, storage, mail services 70,000 Iraq SHAD COMPANY Land, building and structures 34,325 Iraq SHAD COMPANY Transportation, storage, mail services 70,000 Iraq SHAD COMPANY Transportation, storage, mail services 70,000 Iraq SHAD COMPANY Transportation, storage, mail services 70,000 Iraq SHAD COMPANY Transportation, storage, mail services 70,000 Iraq SHAD COMPANY Transportation, storage, mail services 70,000 Iraq SHAD COMPANY Transportation, storage, mail services 70,000 Iraq Transportation, storage, mail services 70,000 Iraq SHAD COMPANY Transportation, storage, mail services 70,000 Iraq Transportation, storage, mail services 70,000 Iraq Transportation, storage, mail services 70,000 Iraq Transportation, storage, mail services 70,000 Iraq Transportation, storage, mail services 70,000 Iraq Transportation, storage, mail services 70,000 Iraq Transportation, storage, mail services 71,000 Iraq Iraq Transportation, storage, mail services 71,000 Iraq Iraq Transportation, storage, mail services 72,000 Iraq Iraq Transportation, storage, mail services 72,000 Iraq Iraq Management and admin services 72,000 Iraq Iraq Management and adm	Iraq	KOREK TELECOM	Engineering and research services	358,350.00
Iraq M.A.H.Y. Khoory & Co Land, building and structures 38,250 Iraq M.ZILAND COMPANY FOR RECONSTRUCTION Management and admin services 88,000 Iraq Mercy Hand For Humanitaarian AID (M. Management and admin services 58,200 Iraq Q.A.L.A. GROUP Transportation, storage, mail services 10,000 Iraq Q.A.L.A. GROUP Transportation, storage, mail services 10,000 Iraq RAIN MARKET Material Inadhiing machinery 60,000 Iraq RAIN MARKET Material Inadhiing machinery 60,000 Iraq RAIN MARKET Office equipment 99,000 Iraq S.M.B. GROUP Transportation, storage, mail services 102,000 Iraq S.M.B. GROUP Transportation, storage, mail services 70,000 Iraq S.A.S. AUTOMOTIVE SERVICES Transportation, storage, mail services 70,000 Iraq S.A.S. AUTOMOTIVE SERVICES Transportation, storage, mail services 70,000 Iraq S.H.A.D. COMPANY Land, building and structures 34,325 Iraq S.H.A.D. COMPANY Office equipment 7,200 Iraq S.H.A.D. COMPANY Transportation, storage, mail services 1,516,520 Iraq Taib Abdullah Transportation, storage, mail services 101,650 Iraq TITANIC HOTEL AND SPA Management and admin services 101,650 Iraq TRACK24 FZE Public order and security services 53,700 Iraq Unspecified Vendor Food and beverage products 6,467,839 Iraq ZAIN CO-IRAQ Engineering and research services 111,084 Ireland INTUITION PUBLISHING LTD Education and training services 211,084 Ireland INTUITION PUBLISHING LTD Transportation, storage, mail services 111,084 Ireland MINITORION PUBLISHING LTD Transportation, storage, mail services 211,084 Ireland MINITORION PUBLISHING LTD Transportation, storage, mail services 31,304 Ireland MINITORION PUBLISHING LTD Transportation, storage, mail services 31,304 Ireland MINITORION PUBLISHING LTD Transportation, storage, mail services 31,304 Ireland MINITORION PUBLISHING LTD Transportation, storage, mail services 31,304 Ireland MINITORION PUBLISHING LTD Transportation, storage, mail services 41,250 Ireland MINITORION PUBLISHING LTD Transportation, storage, mail services 39,814 Ireland MINITORION PUBLISHING LTD Transportation, storage, mai	Iraq	Kurdistan Regional Statistical Offi	Management and admin services	36,545.00
Iraq MAZILAND COMPANY FOR RECONSTRUCTION Management and admin services 88,000 Iraq Mercy Hand For Humanitaarian AID (M Management and admin services 58,200 QALA GROUP Fuels and lubricants etc. 50,000 Iraq QALA GROUP Transportation, storage, mail services 10,000 Iraq RAIN MARKET Material handling machinery 60,000 Iraq RAIN MARKET Office equipment 99,000 Iraq S.M.B GROUP Transportation, storage, mail services 162,000 Iraq S.M.B GROUP Transportation, storage, mail services 162,000 Iraq S.M.B GROUP Transportation, storage, mail services 162,000 Iraq SAS AUTOMOTIVE SERVICES Transportation, storage, mail services 70,000 Iraq SAS AUTOMOTIVE SERVICES Transportation, storage, mail services 70,000 Iraq SHAD COMPANY Land, building and structures 34,325 Iraq SHAD COMPANY Office equipment 7,200 Iraq SHAD COMPANY Transportation, storage, mail services 1,516,523 Iraq SHAD COMPANY Transportation, storage, mail services 1,516,523 Iraq TITANIC HOTEL AND SPA Management and admin services 37,660 Iraq TITANIC HOTEL AND SPA Management and admin services 37,660 Iraq TRACK24 FZE Public order and security services 53,700 Iraq Unspecified Vendor Food and beverage products 6,467,839 Iraq ZAIN CO-IRAQ Engineering and research services 111,207 Ireland INTUITION PUBLISHING LTD Education and training services 211,084 Ireland INTUITION PUBLISHING LTD Management and admin services 31,304 Ireland MAINPORT CEDAR LTD Transportation, storage, mail services 2,607,486 Ireland MICROSOFT IRELAND DEPRATIONS LTD Transportation, storage, mail services 39,814 Ireland Unspecified Vendor Food and beverage products 399,814 Ireland Computer Media Center Transportation, sequipment and admin services 420,200 Ireland Unspecified Vendor Food and beverage products 399,814 Ireland Computer Media Center Transportation sequipment 48,970	Iraq	LALEZAR COMPOUND	Management and admin services	36,000.00
Iraq Mercy Hand For Humanitaarian AID (M Management and admin services 58,200 Iraq QALA GROUP Fuels and lubricants etc. 50,000 Iraq QALA GROUP Transportation, storage, mail services 10,000 Iraq RAIN MARKET Material handling machinery 60,000 Iraq RAIN MARKET Office equipment 99,000 Iraq S.M.B GROUP Transportation, storage, mail services 162,000 Iraq S.M.B GROUP Transportation, storage, mail services 162,000 Iraq SAS AUTOMOTIVE SERVICES Transportation, storage, mail services 70,000 Iraq SHAD COMPANY Land, building and structures 34,325 Iraq SHAD COMPANY Office equipment 7,200 Iraq SHAD COMPANY Transportation, storage, mail services 1,516,523 Iraq Taib Abdullah Transportation, storage, mail services 10,1650 Iraq TITANIC HOTEL AND SPA Management and admin services 37,660 Iraq TRACK24 FZE Public order and security services 53,700 Iraq ZAIN CO-IRAQ Engineering and research services 141,207 Ireland INTUITION PUBLISHING LTD Education and training services 171,874 Ireland INTUITION PUBLISHING LTD Education and training services 31,304 Ireland MAINPORT CEDAR LTD Transportation, storage, mail services 211,084 Ireland MIRCROSOFT IRELAND LIMITED Editorial, design, graphic services 31,304 Ireland MIRCROSOFT IRELAND DEPRATIONS LTD Transportation, storage, mail services 31,304 Ireland MIRCROSOFT IRELAND DEPRATIONS LTD Transportation, storage, mail services 31,304 Ireland MIRCROSOFT IRELAND DEPRATIONS LTD Transportation, storage, mail services 31,304 Ireland Wilk (Ireland) Limited Management and admin services 42,500 Ireland Unspecified Vendor Food and beverage products 399,814 Ireland Walnopert (Education and admin services 430,200 Ireland Unspecified Vendor Food and beverage products 399,814 Ireland Walnopert Media Center II and communications equipment 48,970 Israel Computer Media Center Office equipment and admin services 42,500 Ireland Computer Media Center Office equipment 48,970 Ireland Computer Media Center Office equipment 50 Ireland Computer Media Center Offi	Iraq	M.A.H.Y. Khoory & Co	Land, building and structures	38,250.00
Iraq QALA GROUP Fuels and lubricants etc. 50,000 Iraq QALA GROUP Transportation, storage, mail services 10,000 Iraq RAIN MARKET Material handling machinery 60,000 Iraq RAIN MARKET Office equipment 99,000 Iraq S.M.B GROUP Transportation, storage, mail services 162,000 Iraq S.M.B GROUP Transportation, storage, mail services 70,000 Iraq S.AS AUTOMOTIVE SERVICES Transportation, storage, mail services 70,000 Iraq SHAD COMPANY Land, building and structures 34,3255 Iraq SHAD COMPANY Office equipment 7,200 Iraq SHAD COMPANY Transportation, storage, mail services 1,516,523 Iraq SHAD COMPANY Transportation, storage, mail services 1,516,523 Iraq Taib Abdullah Transportation, storage, mail services 101,650 Iraq TITANIC HOTEL AND SPA Management and admin services 37,660 Iraq TRACK24 FZE Public order and security services 53,700 Iraq TRACK24 FZE Public order and security services 141,207 Ireland INTUITION PUBLISHING LTD Education and training services 211,084 Ireland INTUITION PUBLISHING LTD Education and training services 141,207 Ireland INTUITION PUBLISHING LTD Management and admin services 14,787 Ireland MAINPORT CEDAR LTD Transportation, storage, mail services 2,267,486 Ireland MICROSOFT IRELAND OPERATIONS LTD Transportation, storage, mail services 2,267,486 Ireland Unspecified Vendor Food and beverage products 3,99,814 Ireland Unspecified Vendor Food and beverage products 3,99,814 Ireland Unspecified Vendor Food and beverage products 3,99,814 Ireland Unspecified Vendor Food and beverage products 3,99,814 Ireland Unspecified Vendor Food and beverage products 3,99,814 Ireland Unspecified Vendor Food and beverage products 3,99,814 Ireland Unspecified Vendor Food and beverage products 3,99,814 Ireland Walin Vultition Management and admin services 42,500 Ireland Computer Media Center Transportation, storage, emil services 42,500 Ireland Computer Media Center Transportation, storage, emil services 42,500	Iraq	MAZILAND COMPANY FOR RECONSTRUCTION	Management and admin services	88,000.00
Iraq QALA GROUP Transportation, storage, mail services 10,000 Iraq RAIN MARKET Material handling machinery 60,000 Iraq RAIN MARKET Office equipment 99,000 Iraq S.M.B GROUP Transportation, storage, mail services 162,000 Iraq S.M.B GROUP Transportation, storage, mail services 162,000 Iraq S.AS AUTOMOTIVE SERVICES Transportation, storage, mail services 70,000 Iraq S.H.AD COMPANY Land, building and structures 34,325 Iraq S.H.AD COMPANY Office equipment 7,200 Iraq S.H.AD COMPANY Transportation, storage, mail services 15,16,523 Iraq S.H.AD COMPANY Transportation, storage, mail services 15,16,523 Iraq Taib Abdullah Transportation, storage, mail services 101,650 Iraq TITANIC HOTEL AND SPA Management and admin services 37,660 Iraq Unspecified Vendor Food and beverage products 6,467,839 Iraq Unspecified Vendor Food and beverage products 6,467,839 Iraq ZAIN CO-IRAQ Engineering and research services 141,207 Ireland INTUITION PUBLISHING LTD Education and training services 211,084 Ireland INTUITION PUBLISHING LTD Management and admin services 31,304 Ireland MINDURTO CEDAR LTD Transportation, storage, mail services 725,468 Ireland MICROSOFT IRELAND OPERATIONS LTD Transportation, storage, mail services 39,814 Ireland Unspecified Vendor Food and beverage products 399,814 Ireland Unspecified Vendor Food and beverage products 399,814 Ireland Unspecified Vendor Food and beverage products 399,814 Ireland MICROSOFT IRELAND OPERATIONS LTD Transportation, storage, mail services 430,200 Ireland Unspecified Vendor Food and beverage products 399,814 Ireland Unspecified Vendor Food and beverage products 399,814 Ireland Walid Nutrition Management and admin services 42,500 Management and admin services 42,500 Management and admin services 42,500 Management and admin services 42,500 Management and admin services 42,500 Management and admin services 42,500 Management and admin services 42,500 Management And Admin services 42,500 Management And Admin services 42,500 Management And Admin services 42,500 Management And Admin services 42,500 Mana	·	· · · · · · · · · · · · · · · · · · ·		58,200.00
Iraq RAIN MARKET Material handling machinery 60,000 Iraq RAIN MARKET Office equipment 99,000 RAIN MARKET Office equipment 99,000 S.M.B GROUP Transportation, storage, mail services 162,000 Iraq SAS AUTOMOTIVE SERVICES Transportation, storage, mail services 70,000 Iraq SHAD COMPANY Land, building and structures 34,325 Iraq SHAD COMPANY Office equipment 7,200 Iraq SHAD COMPANY Transportation, storage, mail services 1,516,523 Iraq SHAD COMPANY Transportation, storage, mail services 1,516,523 Iraq Taib Abdullah Transportation, storage, mail services 1,516,523 Iraq TitANIC HOTEL AND SPA Management and admin services 37,660 Iraq TITANIC HOTEL AND SPA Management and admin services 53,700 Iraq TRACK24 FZE Public order and security services 53,700 Iraq Unspecified Vendor Food and beverage products 6,467,839 Iraq ZAIN CO-IRAQ Engineering and research services 141,207 Ireland INTUITION PUBLISHING LTD Education and training services 211,084 Ireland INTUITION PUBLISHING LTD Management and admin services 471,874 Ireland INTUITION PUBLISHING LTD Transportation, storage, mail services 81,304 Ireland MINPORT CEDAR LTD Transportation, storage, mail services 2,667,486 Ireland MICROSOFT IRELAND OPERATIONS LTD Transportation, storage, mail services 2,607,486 Ireland Unspecified Vendor Food and beverage products 399,814 Ireland Unspecified Vendor Food and beverage products 399,814 Ireland Unspecified Vendor Food and beverage products 399,814 Ireland Unspecified Vendor Food and beverage products 399,814 Ireland Unspecified Vendor Food and beverage products 399,814 Ireland Computer Media Center IT and communications equipment 48,970 Israel				50,000.00
Iraq RAIN MARKET Office equipment 99,000 Iraq S.M.B GROUP Transportation, storage, mail services 162,000 Iraq SAS AUTOMOTIVE SERVICES Transportation, storage, mail services 70,000 Iraq SHAD COMPANY Land, building and structures 34,325 Iraq SHAD COMPANY Office equipment 7,200 Iraq SHAD COMPANY Transportation, storage, mail services 1,516,523 Iraq Taib Abdullah Transportation, storage, mail services 101,650 Iraq Taib Abdullah Transportation, storage, mail services 101,650 Iraq TRACK24 FZE Public order and security services 37,600 Iraq TRACK24 FZE Public order and security services 53,700 Iraq Unspecified Vendor Food and beverage products 6,467,839 Iraq ZAIN CO-IRAQ Engineering and research services 141,207 Ireland INTUITION PUBLISHING LTD Education and training services 211,084 Ireland INTUITION PUBLISHING LTD Management and admin services 471,874 Ireland INTUITION PUBLISHING LTD Transportation, storage, mail services 81,304 Ireland MAINPORT CEDAR LTD Transportation, storage, mail services 2,607,486 Ireland MICROSOFT IRELAND OPERATIONS LTD Transportation, storage, mail services 430,200 Ireland Unspecified Vendor Food and beverage products 399,814 Ireland Unspecified Vendor Food and beverage products 399,814 Ireland Unspecified Vendor Food and beverage products 399,814 Ireland Unspecified Vendor Food and beverage products 399,814 Ireland Valid Nutrition Management and admin services 42,500 Israel Computer Media Center IT and communications equipment 48,970 Israel Computer Media Center Office equipment	·			10,000.00
Iraq S.M.B GROUP Transportation, storage, mail services 162,000 Iraq SAS AUTOMOTIVE SERVICES Transportation, storage, mail services 70,000 Iraq SHAD COMPANY Land, building and structures 34,325 Iraq SHAD COMPANY Office equipment 7,200 Iraq SHAD COMPANY Transportation, storage, mail services 1,516,523 Iraq Taib Abdullah Transportation, storage, mail services 1,516,523 Iraq Taib Abdullah Transportation, storage, mail services 101,650 Iraq TiTANIC HOTEL AND SPA Management and admin services 37,660 Iraq TRACK24 FZE Public order and security services 53,700 Iraq Unspecified Vendor Food and beverage products 6,467,839 Iraq ZAIN CO-IRAQ Engineering and research services 141,207 Ireland INTUITION PUBLISHING LTD Education and training services 211,084 Ireland INTUITION PUBLISHING LTD Management and admin services 471,874 Ireland INTUITION PUBLISHING LTD Editorial, design, graphic services 81,304 Ireland MINFORT CEDAR LTD Transportation, storage, mail services 2,607,486 Ireland MICROSOFT IRELAND OPERATIONS LTD Transportation, storage, mail services 2,607,486 Ireland Unspecified Vendor Food and beverage products 399,814 Ireland Unspecified Vendor Food and beverage products 399,814 Ireland Unspecified Vendor Food and beverage products 48,970 Ireland Valid Nutrition Management and admin services 42,500 Israel Computer Media Center Transportation, sequipment 48,970 Israel			, , , , , , , , , , , , , , , , , , ,	60,000.00
Iraq SAS AUTOMOTIVE SERVICES Transportation, storage, mail services 70,000 Iraq SHAD COMPANY Land, building and structures 34,325 Iraq SHAD COMPANY Office equipment 7,200 Iraq SHAD COMPANY Transportation, storage, mail services 1,516,523 Iraq Taib Abdullah Transportation, storage, mail services 101,650 Iraq TITANIC HOTEL AND SPA Management and admin services 37,660 Iraq TRACK24 FZE Public order and security services 53,700 Iraq Unspecified Vendor Food and beverage products 6,467,839 Iraq ZAIN CO-IRAQ Engineering and research services 141,207 Ireland INTUITION PUBLISHING LTD Education and training services 211,084 Ireland INTUITION PUBLISHING LTD Management and admin services 471,874 Ireland LINKEDIN IRELAND LIMITED Editorial, design, graphic services 81,304 Ireland MAINPORT CEDAR LTD Transportation, storage, mail services 725,468 Ireland MICROSOFT IRELAND OPERATIONS LTD Transportation, storage, mail services 430,200 Ireland Unspecified Vendor Food and beverage products 399,814 Ireland Unspecified Vendor Food and beverage products 430,200 Ireland Unspecified Vendor Food and beverage products 399,814 Ireland Unspecified Vendor Food and beverage products 399,814 Ireland Unspecified Vendor Food and beverage products 42,500 Israel Computer Media Center IT and communications equipment 48,970 Israel				99,000.00
IraqSHAD COMPANYLand, building and structures34,325IraqSHAD COMPANYOffice equipment7,200IraqSHAD COMPANYTransportation, storage, mail services1,516,523IraqTaib AbdullahTransportation, storage, mail services101,650IraqTITANIC HOTEL AND SPAManagement and admin services37,660IraqTRACK24 FZEPublic order and security services53,700IraqUnspecified VendorFood and beverage products6,467,839IraqZAIN CO-IRAQEngineering and research services141,207IrelandINTUITION PUBLISHING LTDEducation and training services211,084IrelandINTUITION PUBLISHING LTDManagement and admin services471,874IrelandLINKEDIN IRELAND LIMITEDEditorial, design, graphic services81,304IrelandMAINPORT CEDAR LTDTransportation, storage, mail services725,468IrelandMICROSOFT IRELAND OPERATIONS LTDTransportation, storage, mail services2,607,486IrelandMIT (Ireland)LimitedManagement and admin services430,200IrelandUnspecified VendorFood and beverage products399,814IrelandValid NutritionManagement and admin services42,500IsraelComputer Media CenterIT and communications equipment48,970IsraelComputer Media CenterOffice equipment636	•		, , , ,	162,000.00
Iraq SHAD COMPANY Office equipment 7,200 Iraq SHAD COMPANY Transportation, storage, mail services 1,516,523 Iraq Taib Abdullah Transportation, storage, mail services 101,650 Iraq TITANIC HOTEL AND SPA Management and admin services 37,660 Iraq TRACK24 FZE Public order and security services 53,700 Iraq Unspecified Vendor Food and beverage products 6,467,839 Iraq ZAIN CO-IRAQ Engineering and research services 141,207 Ireland INTUITION PUBLISHING LTD Education and training services 211,084 Ireland INTUITION PUBLISHING LTD Management and admin services 471,874 Ireland LINKEDIN IRELAND LIMITED Editorial, design, graphic services 81,304 Ireland MAINPORT CEDAR LTD Transportation, storage, mail services 2,607,486 Ireland MICROSOFT IRELAND OPERATIONS LTD Transportation, storage, mail services 2,607,486 Ireland Unspecified Vendor Food and beverage products 399,814 Ireland Unspecified Vendor Food and beverage products 48,970 Israel Computer Media Center IT and communications equipment 48,970 Israel Computer Media Center				70,000.00
Iraq SHAD COMPANY Transportation, storage, mail services 1,516,523 Iraq Taib Abdullah Transportation, storage, mail services 101,650 Iraq TITANIC HOTEL AND SPA Management and admin services 37,660 Iraq TRACK24 FZE Public order and security services 53,700 Iraq Unspecified Vendor Food and beverage products 6,467,839 Iraq ZAIN CO-IRAQ Engineering and research services 141,207 Ireland INTUITION PUBLISHING LTD Education and training services 211,084 Ireland INTUITION PUBLISHING LTD Management and admin services 471,874 Ireland LINKEDIN IRELAND LIMITED Editorial, design, graphic services 81,304 Ireland MAINPORT CEDAR LTD Transportation, storage, mail services 2,607,486 Ireland MICROSOFT IRELAND OPERATIONS LTD Transportation, storage, mail services 2,607,486 Ireland Unspecified Vendor Food and beverage products 399,814 Ireland Valid Nutrition Management and admin services 42,500 Israel Computer Media Center IT and communications equipment 48,970 Israel Computer Media Center Office equipment 636	•			34,325.00
IraqTaib AbdullahTransportation, storage, mail services101,650IraqTITANIC HOTEL AND SPAManagement and admin services37,660IraqTRACK24 FZEPublic order and security services53,700IraqUnspecified VendorFood and beverage products6,467,839IraqZAIN CO-IRAQEngineering and research services141,207IrelandINTUITION PUBLISHING LTDEducation and training services221,084IrelandINTUITION PUBLISHING LTDManagement and admin services471,874IrelandLINKEDIN IRELAND LIMITEDEditorial, design, graphic services81,304IrelandMAINPORT CEDAR LTDTransportation, storage, mail services725,468IrelandMICROSOFT IRELAND OPERATIONS LTDTransportation, storage, mail services2,607,486IrelandMIT (Ireland)LimitedManagement and admin services430,200IrelandUnspecified VendorFood and beverage products399,814IrelandValid NutritionManagement and admin services42,500IsraelComputer Media CenterIT and communications equipment48,970IsraelComputer Media CenterOffice equipment636	·			7,200.00
Iraq TITANIC HOTEL AND SPA Management and admin services 37,660 Iraq TRACK24 FZE Public order and security services 53,700 Iraq Unspecified Vendor Food and beverage products 6,467,839 Iraq ZAIN CO-IRAQ Engineering and research services 141,207 Ireland INTUITION PUBLISHING LTD Education and training services 211,084 Ireland INTUITION PUBLISHING LTD Management and admin services 471,874 Ireland LINKEDIN IRELAND LIMITED Editorial, design, graphic services 81,304 Ireland MAINPORT CEDAR LTD Transportation, storage, mail services 725,468 Ireland MICROSOFT IRELAND OPERATIONS LTD Transportation, storage, mail services 2,607,486 Ireland NIIT (Ireland)Limited Management and admin services 430,200 Ireland Unspecified Vendor Food and beverage products 399,814 Ireland Walid Nutrition Management and admin services 42,500 Israel Computer Media Center IT and communications equipment 48,970 Israel Computer Media Center Office equipment 636				
Iraq TRACK24 FZE Public order and security services 53,700 Iraq Unspecified Vendor Food and beverage products 6,467,839 Iraq ZAIN CO-IRAQ Engineering and research services 141,207 Ireland INTUITION PUBLISHING LTD Education and training services 211,084 Ireland INTUITION PUBLISHING LTD Management and admin services 471,874 Ireland LINKEDIN IRELAND LIMITED Editorial, design, graphic services 81,304 Ireland MAINPORT CEDAR LTD Transportation, storage, mail services 725,468 Ireland MICROSOFT IRELAND OPERATIONS LTD Transportation, storage, mail services 2,607,486 Ireland NIIT (Ireland)Limited Management and admin services 430,200 Ireland Unspecified Vendor Food and beverage products 399,814 Ireland Valid Nutrition Management and admin services 42,500 Israel Computer Media Center IT and communications equipment 48,970 Israel Computer Media Center Office equipment 636	·			101,650.00
Iraq Unspecified Vendor Food and beverage products 6,467,839 Iraq ZAIN CO-IRAQ Engineering and research services 141,207 Ireland INTUITION PUBLISHING LTD Education and training services 211,084 Ireland INTUITION PUBLISHING LTD Management and admin services 471,874 Ireland LINKEDIN IRELAND LIMITED Editorial, design, graphic services 81,304 Ireland MAINPORT CEDAR LTD Transportation, storage, mail services 725,468 Ireland MICROSOFT IRELAND OPERATIONS LTD Transportation, storage, mail services 2,607,486 Ireland NIIT (Ireland)Limited Management and admin services 430,200 Ireland Unspecified Vendor Food and beverage products 399,814 Ireland Valid Nutrition Management and admin services 42,500 Israel Computer Media Center IT and communications equipment 48,970 Israel Computer Media Center Office equipment 636			-	37,660.00 53,700.00
Iraq ZAIN CO-IRAQ Engineering and research services 141,207 Ireland INTUITION PUBLISHING LTD Education and training services 211,084 Ireland INTUITION PUBLISHING LTD Management and admin services 471,874 Ireland LINKEDIN IRELAND LIMITED Editorial, design, graphic services 81,304 Ireland MAINPORT CEDAR LTD Transportation, storage, mail services 725,468 Ireland MICROSOFT IRELAND OPERATIONS LTD Transportation, storage, mail services 2,607,486 Ireland NIIT (Ireland)Limited Management and admin services 430,200 Ireland Unspecified Vendor Food and beverage products 399,841 Ireland Valid Nutrition Management and admin services 42,500 Israel Computer Media Center IT and communications equipment 48,970 Israel Computer Media Center Office equipment 636	•		•	
Ireland INTUITION PUBLISHING LTD Education and training services 211,084 Ireland INTUITION PUBLISHING LTD Management and admin services 471,874 Ireland LINKEDIN IRELAND LIMITED Editorial, design, graphic services 81,304 Ireland MAINPORT CEDAR LTD Transportation, storage, mail services 725,468 Ireland MICROSOFT IRELAND OPERATIONS LTD Transportation, storage, mail services 2,607,486 Ireland NIIT (Ireland)Limited Management and admin services 430,200 Ireland Unspecified Vendor Food and beverage products 399,814 Ireland Valid Nutrition Management and admin services 42,500 Israel Computer Media Center IT and communications equipment 48,970 Israel Computer Media Center Office equipment 636		•	y ,	
Ireland INTUITION PUBLISHING LTD Management and admin services 471,874 Ireland LINKEDIN IRELAND LIMITED Editorial, design, graphic services 81,304 Ireland MAINPORT CEDAR LTD Transportation, storage, mail services 725,468 Ireland MICROSOFT IRELAND OPERATIONS LTD Transportation, storage, mail services 2,607,486 Ireland NIIT (Ireland)Limited Management and admin services 430,200 Ireland Unspecified Vendor Food and beverage products 399,814 Ireland Valid Nutrition Management and admin services 42,500 Israel Computer Media Center IT and communications equipment 48,970 Israel Computer Media Center Office equipment 636	•			
Ireland LINKEDIN IRELAND LIMITED Editorial, design, graphic services 81,304 Ireland MAINPORT CEDAR LTD Transportation, storage, mail services 725,468 Ireland MICROSOFT IRELAND OPERATIONS LTD Transportation, storage, mail services 2,607,486 Ireland NIIT (Ireland)Limited Management and admin services 430,200 Ireland Unspecified Vendor Food and beverage products 399,814 Ireland Valid Nutrition Management and admin services 42,500 Israel Computer Media Center IT and communications equipment 48,970 Israel Computer Media Center Office equipment 636			-	
Ireland MAINPORT CEDAR LTD Transportation, storage, mail services 725,468 Ireland MICROSOFT IRELAND OPERATIONS LTD Transportation, storage, mail services 2,607,486 Ireland NIIT (Ireland)Limited Management and admin services 430,200 Ireland Unspecified Vendor Food and beverage products 399,814 Ireland Valid Nutrition Management and admin services 42,500 Israel Computer Media Center IT and communications equipment 48,970 Israel Computer Media Center Office equipment 636			-	
Ireland MICROSOFT IRELAND OPERATIONS LTD Transportation, storage, mail services 2,607,486 Ireland NIIT (Ireland)Limited Management and admin services 430,200 Ireland Unspecified Vendor Food and beverage products 399,814 Ireland Valid Nutrition Management and admin services 42,500 Israel Computer Media Center IT and communications equipment 48,970 Israel Computer Media Center Office equipment 636				
IrelandNIIT (Ireland)LimitedManagement and admin services430,200IrelandUnspecified VendorFood and beverage products399,814IrelandValid NutritionManagement and admin services42,500IsraelComputer Media CenterIT and communications equipment48,970IsraelComputer Media CenterOffice equipment636				
Ireland Unspecified Vendor Food and beverage products 399,814 Ireland Valid Nutrition Management and admin services 42,500 Israel Computer Media Center IT and communications equipment 48,970 Israel Computer Media Center Office equipment 636				430,200.00
Ireland Valid Nutrition Management and admin services 42,500 Israel Computer Media Center IT and communications equipment 48,970 Israel Computer Media Center Office equipment 636		, ,	-	399,814.75
Israel Computer Media Center IT and communications equipment 48,970 Israel Computer Media Center Office equipment 636		,	- ·	42,500.00
Israel Computer Media Center Office equipment 636			-	48,970.70
		•		636.41
ISTAEL GOLDEN WHEAT MILLS PLC Transportation storage mail services 107 500	Israel	GOLDEN WHEAT MILLS PLC	Transportation, storage, mail services	107,500.00



Location of supplier WFP continued	Supplier name	Category description	PO value (USD)
Israel	Japan Technology Enterprises	IT and communications equipment	33,193.90
Israel	JULIE PUDLOWSKI CONSULTING	Published products	31,900.00
Israel	OVERSEAS COMMERCE LTD.	Transportation, storage, mail services	71,925.85
Italy	ACEA ACQUA ATO 2 S.P.A	Food and beverage products	139,664.80
Italy	AF COSTRUZIONI SRL	Public sector related services	565,021.70
Italy	ALPERIA ENERGY SRL	Public sector related services	263,288.70
Italy	ALTEVIE TECHNOLOGIES	Management and admin services	471,861.68
Italy	ANDREA MAGNINI	Management and admin services	30,360.94
Italy	Archest Srl	Building and maintenance services	125,470.51
Italy	AYNO VIDEOCONFERENZE SRL	Engineering and research services	35,968.46
Italy	AYNO VIDEOCONFERENZE SRL	Transportation, storage, mail services	30,540.78
Italy	Barcelo Gestion Hoteles Roma SRL	Education and training services	122,630.99
Italy	Barcelo Gestion Hoteles Roma SRL BARCINO GESTIONI SRL	Travel, food and lodging	45,805.74
Italy	BODINO ENGINEERING SRL	Education and training services	118,934.77
Italy	BOLLORE AFRICA LOGISTICS	Building and maintenance services	1,651,417.51
Italy Italy	BORRIS P A	Transportation, storage, mail services Electrical systems components	141,462.63 122,927.52
Italy	BOYDEN GLOBAL EXECUTIVE SEARCH	Editorial, design, graphic services	170,160.00
Italy	BUREAU VERITAS ITALIA	Engineering and research services	32,091.99
Italy	CAPGEMINI ITALIA S.P.A.	Management and admin services	2,912,930.11
Italy	Cegeka Spa	IT and communications equipment	43,959.64
Italy	CEGOS ITALIA SPA	Engineering and research services	43,680.00
Italy	Citta di Roma Metronotte	Industrial cleaning services	354,629.41
Italy	Citta di Roma Metronotte	Public order and security services	184,953.57
Italy	COLT TECHNOLOGY SERVICES S.P.A.	Engineering and research services	67,346.94
Italy	CONSIGLIO NAZIONALE DELLE RICERCHE	Industrial cleaning services	58,000.00
Italy	Consulthink	Management and admin services	369,600.00
Italy	CONTRACT MANAGEMENT PIERANTONI SRL	Building and maintenance services	255,827.02
Italy	CWL Travel Agency	Education and training services	80,464.85
Italy	DELOITTE ERS - ENTRPRISE RISK SERVI	Management and admin services	62,250.00
Italy	DHL EXPRESS (ITALY) S.r.I.	Transportation, storage, mail services	130,151.84
Italy	DOCFLOW ITALIA S.P.A.	Engineering and research services	56,273.00
Italy	EDILSIDER SPA	Building and maintenance services	339,737.35
Italy	EDILSIDER SPA	Domestic appliances and electronics	19,969.42
Italy	EDILSIDER SPA	Industrial cleaning services	184,306.53
Italy	EDILSIDER SPA	Land, building and structures	1,142,825.77
Italy	EDILSIDER SPA	Sports and recreational equipment	84,189.27
Italy	EFM SRL	Office equipment	47,771.90
Italy	ELETTRONICA EFFEEMME Srl Unipersona	Building and maintenance services	65,208.11
Italy	ERREBIAN SPA	Paper materials and products	37,960.96
Italy	FERRINO & CO. S.P.A.	Security and safety equipment	43,700.00
Italy	FERRINO & CO. S.P.A.	Sports and recreational equipment	34,814.09
Italy	Food and Agriculture Organization o	Editorial, design, graphic services	273,712.29
Italy	Food and Agriculture Organization o	Healthcare services	1,390,513.83
Italy	Food and Agriculture Organization o	Industrial cleaning services	174,072.00
Italy	Food and Agriculture Organization o	Politics and civic affairs services	235,494.75
Italy	Food and Agriculture Organization o	Travel, food and lodging	78,705.00
Italy	FRANCESCAREAL SRL	Management and admin services	138,160.59
Italy	FRESIA S.R.L	Management and admin services	45,317.15
Italy	Futurestep Italia Srl	Management and admin services	40,000.00 854,824.55
Italy	GALA S.P.A GECO S.R.L	Public sector related services	
Italy	GECO S.R.L GEMMO S.P.A	Office equipment	104,250.00
Italy	GEODIS WILSON USA Inc.	Building and maintenance services	720,755.26 124,168.72
Italy Italy	GESCA S.R.L.	Transportation, storage, mail services Engineering and research services	134,902.47
Italy	GESCA S.R.L.	Transportation, storage, mail services	99,912.93
Italy	Gianesi Bus Srl	Transportation, storage, mail services	65,573.77
Italy	INTEGRA AES Srl	Building and maintenance services	34,437.08
Italy	K-Tech SRL	Management and admin services	381,747.21
Italy	KING AND SONS A Division of Sturro	Transportation, storage, mail services	80,434.46
Italy	KNOLL INTERNATIONAL SPA	Furniture	169,577.27
Italy	KNOLL INTERNATIONAL SPA	Office equipment	40,608.57
Italy	KNOLL INTERNATIONAL SPA	Published products	119,581.94
Italy	KPMG ADVISORY S.P.A	Management and admin services	591,034.44
Italy	LA LOCANDA TI LI SPILUSI SRL	Education and training services	40,425.00
Italy	MARCO ASCANI	Management and admin services	30,949.71
Italy	MICROSOFT	Engineering and research services	69,898.53
Italy	ORACLE Italia S.r.I	Engineering and research services	148,684.63
Italy	ORACLE Italia S.r.I	Management and admin services	68,042.45
Italy	PAOLO SCERNI S.P.A.	Transportation, storage, mail services	143,881.75
Italy	PASQUALUCCI IMPRESSA DI COSTRUZIONI	Building and maintenance services	189,222.03
Italy	PricewaterhouseCoopers Advisory S.r	Management and admin services	450,720.00
Italy	Ricoh Italia srl	Industrial cleaning services	281,995.66
Italy	Sagad S r I	Industrial cleaning services	1,122,538.43
Italy	SAP ITALIA S.P.A.	Engineering and research services	242,112.49
Italy	SAP ITALIA S.P.A.	Management and admin services	239,802.82
Italy	SAP ITALIA S.P.A.	Transportation, storage, mail services	1,498,527.17
Italy	SARACINI BUS SRL	Transportation, storage, mail services	98,360.66
Italy	SHERATON GOLF HOTEL AND RESORT, ELE	Travel, food and lodging	70,345.14
Italy	SIXELEVEN SRL	Management and admin services	43,500.00
Italy	Softlab SPA	Management and admin services	47,863.39
-			
Italy	SOFTWAY SRL	Engineering and research services	62,272.29
-	SOFTWAY SRL SOFTWAY SRL SUISSEGAS ITALIA S P A	Engineering and research services IT and communications equipment Public sector related services	62,272.29 31,577.93 38,173.91



May	Location of supplier WFP continued	Supplier name	Category description	PO value (USD)
Insert Personnering 61 Building and maintenance environer \$70,058.60 Building and maintenance environer \$70,058.60 Building and maintenance environer \$70,058.60 Building and maintenance environer \$70,058.67 Building and maintenance environer \$70,058.67 Building and maintenance and main		SVILUPPO COMPARTO 8 S.R.L.	Management and admin services	6,099,995.14
Isah	Italy	TECHEDGE S.P.A	Management and admin services	,
Insert Unspecified Venor	•	•		
Isaby	•		<u> </u>	
State	•	·	- ·	
Salp	•		<u> </u>	
Isaly WRM TRIAL SPA Coffice requirement 10,077.26	-			
Isaly	•	VODAFONE OMNITEL - TORINO		
Isaly	Italy	VRM ITALIA SPA	Office equipment	80,747.46
Japan	-	·		
Japan Nasan Tariding Co. Ltd Motor venicides and parts 5,586.85	•		<u> </u>	
Japan SCAN GLOBAL LOGISTICS Transportation, stockage, mail services 58,15149,				
Japan		· · · · · · · · · · · · · · · · · · ·	•	
Japan				
Joedam			•	
Jordan		·	- ·	
Jordan		• • • • • • • • • • • • • • • • • • • •	<u> </u>	
Jordam	Jordan	AL NAHEEL CONTRACTING EST	Travel, food and lodging	73,163.84
Dordam	Jordan	AlMunshed For Trading Ltd Company	Industrial cleaning services	98,099.38
Dordam			•	
Jordan				
Jordan				
Jordan			<u> </u>	
Jordan			-	
Jordan General Computers & Electronics Co.			•	
Jordan	Jordan	General Computers & Electronics Co.	-	
	Jordan	General Computers & Electronics Co.	Office equipment	11,100.00
Jordan			, , , , , , , , , , , , , , , , , , , ,	
Jordan			-	
JORDAN AHLI BANK			· · · · · · · · · · · · · · · · · · ·	
Jordan Jordan International Air Cargo			•	
Jordan				
JORDAN MOBILE TELEPHONE SERVICE				
JORDAN PIONEER FOR METAL INDUSTRY			<u> </u>	
JORDAN PIONEER FOR METAL INDUSTRY Public order and security services 34,371.45	Jordan	JORDAN PETROLEUM REFINERY CO. LTD.	Fuels and lubricants etc.	103,467.34
Jordan JORDAN PIONEER FOR METAL INDUSTRY Structures, construction components 6,165.25 Jordan JORDAN TRACTOR & EQUIPMENT CO. Transportation services 30,392.66 Jordan Jordanian Electric Power Public sector related services 147,457.68 Jordan KAREM LOGISTICS Industrial cleaning services 49,153.99 Jordan KUENNE-NAGEL JORDAN LTD Transportation, storage, mail services 42,856.80 Industrial cleaning services 42,856.80 Industrial cleaning services 42,856.80 Industrial cleaning services 42,856.80 Industrial cleaning services 42,856.80 Industrial cleaning services 42,856.80 Industrial cleaning services 43,931.31 Jordan MINDSET Management and admin services 43,980.70 Jordan SAYBOLT MIDDLE EAST SHIPPING SURVEY Engineering and research services 415,880.70 Jordan SAYBOLT MIDDLE EAST SHIPPING SURVEY Engineering and research services 415,880.70 Jordan Shark for security and armed Protec Public corder and security services 415,880.70 Jordan Shark for security and armed Protec Public corder and security services 415,880.70 Jordan STARS ORBIT CONSULTANTS AND MANAGEM Management and admin services 424,780.00 Jordan UNA ASSISTANCE MISSION FOR IRRQ Public corder and security services 426,42.32 Jordan UNA SSISTANCE MISSION FOR IRRQ Public corder and security services 747,751.00 Jordan UNDP Representative in Iraq Industrial cleaning services 6,000.00 Jordan UNDP Representative in Iraq Industrial cleaning services 6,000.00 Jordan UNDP Representative in Iraq Public sector related services 23,300.00 Jordan UNDP Representative in Iraq Public sector related services 23,300.00 Jordan UNITED NATIONS OFFICE FOR PROJECT Public corder and security services 23,000.00 Jordan UNITED NATIONS OFFICE FOR PROJECT Public corder and security services 30,000.00 Jordan UNITED NATIONS OFFICE FOR PROJECT Public corder and security services 30,000.00 Jordan UNITED NATIONS OFFI	Jordan	JORDAN PIONEER FOR METAL INDUSTRY	Land, building and structures	105,532.49
Jordan			•	
Jordania Jordanian Electric Power Public sector related services 147,457,68 Jordania KAREEM LOGISTICS Industrial cleaning services 49,153 Jordan KUEHNE+NAGEL JORDAN LTD Transportation, storage, mail services 283,031,31 Jordan LAND MARK AMMAN HOTEL & CONFERENCE C Industrial cleaning services 263,031,31 Jordan MINDSET Management and admin services 135,860,79 Jordan SAYBOLT MIDDLE EAST SHIPPING SURVEY Engineering and research services 135,860,79 Jordan SAYBOLT MIDDLE EAST SHIPPING SURVEY Engineering and research services 240,000,00 Jordan SAYBOLT MIDDLE EAST SHIPPING SURVEY Engineering and research services 240,000,00 Jordan Shark for security and armed Protec Public order and security services 241,798,00 Jordan Shark for security and armed Protec Public order and security services 241,798,00 Jordan STARS ORBIT CONSULTANTS AND MANAGEM Management and admin services 247,780,00 Jordan TAZWEED COMMERCIAL SOLUTIONS CO Industrial manufacturing services 126,642,32 Jordan UN ASSISTANCE MISSION FOR IRAQ Public order and security services 747,761,00 Jordan UN ASSISTANCE MISSION FOR IRAQ Public order and security services 6,000,00 Jordan UNDP Representative in Iraq Industrial cleaning services 6,000,00 Jordan UNDP Representative in Iraq Industrial cleaning services 6,000,00 Jordan UNDP Representative in Iraq Public sector related services 7,375,00 Jordan UNDP Representative in Iraq Public sector related services 7,375,00 Jordan UNIFED NATIONS OFFICE FOR PROJECT Industrial cleaning services 100,682,00 Jordan UNIFED NATIONS OFFICE FOR PROJECT Public order and security services 253,000,00 Jordan UNIFED NATIONS OFFICE FOR PROJECT Public order and security services 37,886,779,04 Jordan UNIFED NATIONS OFFICE FOR PROJECT Public order and security services 37,886,779,04 Jordan UNIFED NATIONS OFFICE FOR PROJECT				
Jordan KUHNE-HAGEL JORDAN LTD Transportation, storage, mail services 42,856,0 Jordan KUEHNE-HAGEL JORDAN LTD Transportation, storage, mail services 283,031,31 Jordan LAND MARK AMMAN HOTEL &CONFERENCE C Industrial cleaning services 283,031,31 Jordan MINDSET Management and admin services 114,0466,10 Jordan SAYBOLT MIDDLE EAST SHIPPING SURVEY Engineering research services 115,860,79 Jordan Seventh Day Adventist Welfare Socie Management and admin services 240,000,00 Jordan Seventh Day Adventist Welfare Socie Management and admin services 241,5394,01 Jordan STARS ORBIT CONSULTANTS AND MANAGEM Public order and security services 415,394,01 Jordan STARS ORBIT CONSULTANTS AND MANAGEM Management and admin services 244,798,00 Jordan TAZWEED COMMERCIAL SOLUTIONS CO Industrial amunfacturing services 128,642,22 Jordan JORDAN SISTANCE MISSION FOR IRAQ Industrial cleaning services 350,000,00 Jordan UNDP Representative in Iraq Building and maintenance services 6,000,00 Jordan UNDP Representative in Iraq Building and maintenance services 6,000,00 Jordan UNDP Representative in Iraq Building and structures 8,667,00 Jordan UNDP Representative in Iraq Land, building and structures 8,667,00 Jordan UNDP Representative in Iraq Land, building and structures 8,667,00 Jordan UNDP Representative in Iraq Power generation machinery 23,330,00 Jordan UNDP Representative in Iraq Public sector related services 7375,00 Jordan UNDP Representative in Iraq Public sector related services 253,200,00 Jordan UNIDE DATIONS OFFICE FOR PROJECT Public order and security services 230,711,26 Jordan UNITED NATIONS OFFICE FOR PROJECT Public order and security services 230,711,26 Jordan UNITED NATIONS OFFICE FOR PROJECT Public order and security services 100,2700, Jordan United Nations Development Program Politics and civic affairs services 100,2700, Jordan United Nations Development Program Politics and civic affairs services 230,711,26 Jordan United Nations Development Program Politics and civic affairs services 230,711,26 Jordan United Nations Development Pro				
Jordan LADM ANRK AMMAH HOTEL &CONFERENCE C Industrial cleaning services 263,031.31 Jordan LADM ANRK AMMAH HOTEL &CONFERENCE C Industrial cleaning services 263,031.31 Jordan MINDSET Management and admin services 140,466.10 Jordan SAYBOLT MIDDLE EAST SHIPPING SURVEY Engineering and research services 135,860.79 Jordan Seventh Day Adventist Welfare Socie Management and admin services 240,000.00 Jordan Shark for security and armed Protec Public order and security services 2415,394.01 Jordan STARS ORBIT CONSULTANTS AND MANAGEM Management and admin services 294,798.00 Jordan TAZWEED COMMERCIAL SOLUTIONS CO Industrial manufacturing services 350,000.00 Jordan UN ASSISTANCE MISSION FOR IRAQ Industrial cleaning services 350,000.00 Jordan UN ASSISTANCE MISSION FOR IRAQ Public order and security services 374,761.00 Jordan UNDP Representative in Iraq Building and maintenance services 6,000.00 Jordan UNDP Representative in Iraq Industrial cleaning services 747,761.00 Jordan UNDP Representative in Iraq Industrial cleaning services 8,667.00 Jordan UNDP Representative in Iraq Public sector related services 7,735.00 Jordan UNDP Representative in Iraq Power generation machinery 23,330.00 Jordan UNDP Representative in Iraq Power generation machinery 23,330.00 Jordan UNITED NATIONS OFFICE FOR PROJECT Industrial cleaning services 23,735.00 Jordan UNITED NATIONS OFFICE FOR PROJECT Industrial cleaning services 23,735.00 Jordan UNITED NATIONS OFFICE FOR PROJECT Public order and security services 35,000.00 Jordan UNITED NATIONS OFFICE FOR PROJECT Public order and security services 35,000.00 Jordan UNITED NATIONS OFFICE FOR PROJECT Public order and security services 35,000.00 Jordan UNITED NATIONS OFFICE FOR PROJECT Public order and security services 35,000.00 Jordan UNITED NATIONS OFFICE FOR PROJECT Public order and security services 35,000.00 Jordan UNITED NATIONS OFFICE FOR PROJECT Public order and security services 35,000.00 Jordan UNITED NATIONS OFFICE FOR PROJECT Public order and security services 35,000.00 Jordan UNITED NATIONS OFF				,
Jordan LAND MARK AMMAN HOTEL & CONFERENCE C Industrial cleaning services 133,031.31 Jordan MINOSET Management and admin services 136,860.79 Jordan SAYBOLT MIDDLE EAST SHIPPING SURVEY Engineering and research services 135,860.79 Jordan Seventh Day Adventist Welfare Socie Management and admin services 240,000.00 Jordan Shark for security and armed Protec Public order and security services 415,394.01 Jordan STARS ORBIT CONSULTANTS AND MANAGEM Management and admin services 294,798.00 Jordan STARS ORBIT CONSULTANTS AND MANAGEM Management and admin services 294,798.00 Jordan UNA SISITANCE MISSION FOR IRAQ Industrial cleaning services 350,000.00 Jordan UNA SISITANCE MISSION FOR IRAQ Industrial cleaning services 747,761.00 Jordan UNDP Representative in Iraq Building and maintenance services 6,000.00 Jordan UNDP Representative in Iraq Building and maintenance services 42,640.00 Jordan UNDP Representative in Iraq Land, building and structures 8,667.00 Jordan UNDP Representative in Iraq Power generation machinery 23,330.00 Jordan UNDP Representative in Iraq Public services 74,785.00 Jordan UNDP Representative in Iraq Public services 74,785.00 Jordan UNIDP NATIONS OFFICE FOR PROJECT Judicio and civic affairs services 23,200.00 Jordan UNIDP NATIONS OFFICE FOR PROJECT Judicio and civic affairs services 35,200.00 Jordan UNIDP NATIONS OFFICE FOR PROJECT Judicio and civic affairs services 36,867.70 Jordan UNIDP NATIONS OFFICE FOR PROJECT Judicio and civic affairs services 36,867.00 Jord				
Jordan MINDSET Management and admin services 140,466.10 Jordan SAYBOLT MIDDLE EAST SHIPPING SURVEY Enginering and research services 135,860.79 Jordan Seventh Day Adventist Welfare Socie Management and admin services 240,000.00 Jordan Shark for security and armed Protec Public order and security services 2415,394.01 Jordan STARS ORBIT CONSULTANTS AND MANAGEM Management and admin services 294,798.00 Jordan TAZWEED COMMERCIAL SOLUTIONS CO Industrial manufacturing services 350,000.00 Jordan UN ASSISTANCE MISSION FOR IRAQ Industrial cleaning services 350,000.00 Jordan UN ASSISTANCE MISSION FOR IRAQ Public order and security services 747,761.00 Jordan UNDP Representative in Iraq Building and maintenance services 6,000.00 Jordan UNDP Representative in Iraq Building and maintenance services 42,640.00 Jordan UNDP Representative in Iraq Industrial cleaning services 42,640.00 Jordan UNDP Representative in Iraq Land, building and maintenance services 8,067.00 Jordan UNDP Representative in Iraq Land, building and structures 8,067.00 Jordan UNDP Representative in Iraq Power generation machinery 23,330.00 Jordan UNDP Representative in Iraq Power generation machinery 23,330.00 Jordan UNDP Representative in Iraq Power generation machinery 23,300.00 Jordan UNITED NATIONS OFFICE FOR PROJECT Industrial cleaning services 253,200.00 Jordan UNITED NATIONS OFFICE FOR PROJECT Industrial cleaning services 253,200.00 Jordan UNITED NATIONS OFFICE FOR PROJECT Public order and security services 35,000.00 Jordan United Nations Office FOR THE COORD Politics and civic affairs services 35,000.00 Jordan United Nations Office FOR THE COORD Politics and civic affairs services 35,230.00 Jordan United Nations Office FOR THE COORD Politics and civic affairs services 35,230.00 Jordan United Nations Office FOR THE COORD Politics and services 35,230.00 Jordan United Nations Office FOR THE COORD Politics and services 35,230.00 Jordan United Nations Office FOR THE COORD Politics and services 35,230.00 Jordan United Nations Office FOR THE COORD Politics an				
Jordan Seventh Day Adventist Welfare Socie Management and admin services 415,394,01 Jordan Shark for security and armed Protec Public order and security services 415,394,01 Jordan STARS ORBIT CONSULTANTS AND MANAGEM Management and admin services 294,798,00 Jordan TAZWEED COMMERCIAL SOLUTIONS CO Industrial manifecturing services 126,642,32 Jordan UN ASSISTANCE MISSION FOR IRAQ Industrial cleaning services 350,000,00 Jordan UN ASSISTANCE MISSION FOR IRAQ Public order and security services 147,761,00 Jordan UNDP Representative in Iraq Building and maintenance services 42,640,00 Jordan UNDP Representative in Iraq Building and maintenance services 42,640,00 Jordan UNDP Representative in Iraq Industrial cleaning services 42,640,00 Jordan UNDP Representative in Iraq Power generation machinery 23,330,00 Jordan UNDP Representative in Iraq Power generation machinery 23,330,00 Jordan UNDP Representative in Iraq Power generation machinery 23,330,00 Jordan UNDP Representative in Iraq Power generation machinery 23,330,00 Jordan UNDP Representative in Iraq Public sector related services 7,375,00 Jordan UNDP Representative in Iraq Public sector related services 253,200,00 Jordan UNITED NATIONS OFFICE FOR PROJECT Industrial cleaning services 10,682,00 Jordan UNITED NATIONS OFFICE FOR PROJECT Public order and security services 35,000,00 Jordan UNITED NATIONS OFFICE FOR PROJECT Public order and security services 35,000,00 Jordan UNITED NATIONS OFFICE FOR THE COORD Politics and civic affairs services 35,000,00 Jordan Unspecified Vendor Food and beverage products 11,647,383,45 Kenya ABIELMI TRANSPORTERSM Transportation, storage, mail services 35,239,49 Kenya AGCAIA CONSULTANTS LTD Management and admin services 100,270,00 Kenya AIRWORKS (K) LIMITED Transportation, storage, mail services 35,41,500,00 Kenya AIRWORKS (K) LIMITED Transportation, storage, mail services 78,683,70 Kenya ALILED WHARFAGE LIMITED Transportation, storage, mail services 94,150,00 Kenya ALILED WHARFAGE LIMITED Transportation, storage, mail services 94,150,00 Ken			<u> </u>	
Jordan Shark for security and armed Protec Public order and security services 145,394,01 Jordan STARS ORBIT CONSULTANTS AND MANAGEM Management and admin services 294,788,00 Jordan TAZWEED COMMERCIAL SOLUTIONS CO Industrial manufacturing services 126,642,32 Jordan UN ASSISTANCE MISSION FOR IRAQ Industrial cleaning services 350,000,00 Jordan UN ASSISTANCE MISSION FOR IRAQ Public order and security services 747,761,00 Jordan UNDP Representative in Iraq Building and maintenance services 6,000,00 Jordan UNDP Representative in Iraq Industrial cleaning services 8,067,00 Jordan UNDP Representative in Iraq Land, building and structures 8,067,00 Jordan UNDP Representative in Iraq Land, building and structures 8,067,00 Jordan UNDP Representative in Iraq Power generation machinery 23,330,00 Jordan UNDP Representative in Iraq Power generation machinery 23,330,00 Jordan UNDP Representative in Iraq Power generation machinery 23,330,00 Jordan UNDP Representative in Iraq Power generation machinery 23,330,00 Jordan UNITED NATIONS OFFICE FOR PROJECT Industrial cleaning services 253,200,00 Jordan United Nations Development Programm Politics and civic affairs services 253,200,00 Jordan UNITED NATIONS OFFICE FOR PROJECT Public order and security services 230,711,26 Jordan UNITED NATIONS OFFICE FOR PROJECT Public order and security services 35,000,00 Jordan UNITED NATIONS OFFICE FOR THE COORD Politics and civic affairs services 35,000,00 Jordan UNITED NATIONS OFFICE FOR THE COORD Politics and civic affairs services 35,000,00 Jordan UNITED NATIONS OFFICE FOR THE COORD Politics and civic affairs services 35,000,00 Jordan UNITED NATIONS OFFICE FOR THE COORD Politics and civic affairs services 35,000,00 Jordan UNITED NATIONS OFFICE FOR THE COORD Politics and civic affairs services 35,000,00 Jordan UNITED NATIONS OFFICE FOR THE COORD Politics and civic affairs services 35,000,00 Jordan UNITED NATIONS OFFICE FOR THE COORD Politics and civic affairs services 35,000,00 Jordan UNITED NATIONS OFFICE FOR THE COORD Politics and civic affairs ser	Jordan	SAYBOLT MIDDLE EAST SHIPPING SURVEY	Engineering and research services	135,860.79
Jordan STARS ORBIT CONSULTANTS AND MANAGEM Management and admin services 294,798,00 Jordan TAZWEED COMMERCIAL SOLUTIONS CO Industrial manufacturing services 350,000.00 Jordan UN ASSISTANCE MISSION FOR IRAQ Public order and security services 747,761,00 Jordan UN ASSISTANCE MISSION FOR IRAQ Public order and security services 747,761,00 Jordan UNDP Representative in Iraq Building and maintenance services 6,000,00 Jordan UNDP Representative in Iraq Industrial cleaning services 42,640,00 Jordan UNDP Representative in Iraq Power generation machinery 23,330,00 Jordan UNDP Representative in Iraq Power generation machinery 23,330,00 Jordan UNDP Representative in Iraq Power generation machinery 23,330,00 Jordan UNDP Representative in Iraq Public sector related services 7,375,00 Jordan UNDP Representative in Iraq Public sector related services 7,375,00 Jordan UNITED NATIONS OFFICE FOR PROJECT Industrial cleaning services 100,682,00 Jordan UNITED NATIONS OFFICE FOR PROJECT Industrial cleaning services 230,711,26 Jordan UNITED NATIONS OFFICE FOR PROJECT Public order and security services 230,711,26 Jordan UNITED NATIONS OFFICE FOR THE COORD Politics and civic affairs services 35,000,00 Jordan UNITED NATIONS OFFICE FOR THE COORD Politics and civic affairs services 35,000,00 Jordan UNITED NATIONS OFFICE FOR THE COORD Politics and civic affairs services 35,000,00 Jordan UNITED NATIONS OFFICE FOR THE COORD Politics and civic affairs services 35,000,00 Jordan UNITED NATIONS OFFICE FOR THE COORD Politics and civic affairs services 35,000,00 Jordan UNITED NATIONS OFFICE FOR THE COORD Politics and civic affairs services 35,000,00 Jordan UNITED NATIONS OFFICE FOR THE COORD Politics and civic affairs services 35,000,00 Jordan UNITED NATIONS OFFICE FOR THE COORD Politics and civic affairs services 35,000,00 Jordan UNITED NATIONS OFFICE FOR THE COORD Politics and civic affairs services 35,000,00 Jordan UNITED NATIONS OFFICE FOR THE COORD Politics and civic affairs services 35,000,00 Jordan UNITED NATIONS OFFICE FOR THE COORD Politics a	Jordan	Seventh Day Adventist Welfare Socie	Management and admin services	240,000.00
Jordan TAZWEED COMMERCIAL SOLUTIONS CO Industrial manufacturing services 326,000.0 Jordan UN ASSISTANCE MISSION FOR IRAQ Industrial cleaning services 350,000.0 Jordan UN ASSISTANCE MISSION FOR IRAQ Public order and security services 747,761.00 Jordan UNDP Representative in Iraq Building and maintenance services 42,640.00 Jordan UNDP Representative in Iraq Building and maintenance services 42,640.00 Jordan UNDP Representative in Iraq Land, building and structures 8,067.00 Jordan UNDP Representative in Iraq Power generation machinery 23,330.00 Jordan UNDP Representative in Iraq Power generation machinery 23,330.00 Jordan UNDP Representative in Iraq Power generation machinery 32,350.00 Jordan UNDP Representative in Iraq Public sector related services 7,375.00 Jordan UNIDR ANTIONS OFFICE FOR PROJECT Industrial cleaning services 100,682.00 Jordan UNITED NATIONS OFFICE FOR PROJECT Industrial cleaning services 100,682.00 Jordan UNITED NATIONS OFFICE FOR PROJECT Public order and security services 320,711.26 Jordan UNITED NATIONS OFFICE FOR PROJECT Public order and security services 33,500.00 Jordan UNITED NATIONS OFFICE FOR THE COORD Politics and civic affairs services 35,000.00 Jordan UNISED MATIONS OFFICE FOR THE COORD Politics and civic affairs services 35,000.00 Jordan UNISED MATIONS OFFICE FOR THE COORD Politics and civic affairs services 35,000.00 Jordan UNISED MATIONS OFFICE FOR THE COORD Politics and civic affairs services 35,000.00 Jordan UNISED MATIONS OFFICE FOR THE COORD Politics and civic affairs services 35,000.00 Jordan UNISED MATIONS OFFICE FOR THE COORD Politics and civic affairs services 35,000.00 Jordan UNISED MATIONS OFFICE FOR THE COORD Politics and civic affairs services 35,000.00 Jordan UNISED MATIONS OFFICE FOR THE COORD Politics and civic affairs services 35,000.00 Jordan UNISED MATIONS OFFICE FOR THE COORD Politics and civic affairs services 35,000.00 Jordan UNISED MATIONS OFFICE FOR THE COORD Politics and civic affairs services 35,000.00 Jordan UNISED MATIONS OFFICE FOR THE COORD Politics and		•	•	
Jordan UN ASSISTANCE MISSION FOR IRAQ Public order and security services 774,761.00 Jordan UN ASSISTANCE MISSION FOR IRAQ Public order and security services 774,761.00 Jordan UNDP Representative in Iraq Building and maintenance services 6,000.00 Jordan UNDP Representative in Iraq Industrial cleaning services 42,640.00 Jordan UNDP Representative in Iraq Industrial cleaning services 8,067.00 Jordan UNDP Representative in Iraq Power generation machinery 23,330.00 Jordan UNDP Representative in Iraq Power generation machinery 23,330.00 Jordan UNDP Representative in Iraq Power generation machinery 253,200.00 Jordan UNIDP Representative in Iraq Public sector related services 7,375.00 Jordan UNITED NATIONS OFFICE FOR PROJECT Industrial cleaning services 100,682.00 Jordan UNITED NATIONS OFFICE FOR PROJECT Industrial cleaning services 100,682.00 Jordan UNITED NATIONS OFFICE FOR PROJECT Public order and security services 200,711.26 Jordan UNITED NATIONS OFFICE FOR PROJECT Public order and security services 30,5000.00 Jordan UNITED NATIONS OFFICE FOR PROJECT Public order and security services 30,5000.00 Jordan UNITED NATIONS OFFICE FOR PROJECT Public order and security services 30,5000.00 Jordan UNITED NATIONS OFFICE FOR PROJECT Public order and security services 30,5000.00 Jordan UNITED NATIONS OFFICE FOR PROJECT Public order and security services 30,5000.00 Jordan UNITED NATIONS OFFICE FOR PROJECT Public order and security services 30,5000.00 Jordan UNITED NATIONS OFFICE FOR PROJECT Public order and services 30,5000.00 Jordan UNITED NATIONS OFFICE FOR PROJECT Public order and services 30,5000.00 Jordan UNITED NATIONS OFFICE FOR PROJECT Public order and services 30,5000.00 Jordan UNITED NATIONS OFFICE FOR PROJECT Public order and services 30,5000.00 Jordan UNITED NATIONS OFFICE FOR PROJECT Public order and services 30,5000.00 Jordan UNITED NATIONS OFFICE FOR PROJECT Public order and services 30,9000.00 Jordan UNITED NATIONS OFFICE FOR PROJECT Public Project Public Advances 40,900.00 Jordan UNITED NATIONS OFFICE FOR PROJEC			•	
Jordan UN ASSISTANCE MISSION FOR IRAQ Public order and security services 747,761.00 Jordan UNDP Representative in Iraq Building and maintenance services 6,000.00 Jordan UNDP Representative in Iraq Industrial cleaning services 42,640.00 Jordan UNDP Representative in Iraq Land, building and structures 8,067.00 Jordan UNDP Representative in Iraq Power generation machinery 23,330.00 Jordan UNDP Representative in Iraq Power generation machinery 23,330.00 Jordan UNDP Representative in Iraq Public sector related services 7,375.00 Jordan UNDP Representative in Iraq Public sector related services 7,375.00 Jordan UNITED NATIONS OFFICE FOR PROJECT Industrial cleaning services 100,682.00 Jordan UNITED NATIONS OFFICE FOR PROJECT Industrial cleaning services 230,711.26 Jordan UNITED NATIONS OFFICE FOR PROJECT Public order and security services 33,000.00 Jordan UNITED NATIONS OFFICE FOR THE COORD Politics and civic affairs services 35,000.00 Jordan Unspecified Vendor Food and beverage products 37,686.779.64 Kazakhstan Unspecified Vendor Food and beverage products 37,686.779.64 Kazakhstan Unspecified Vendor Food and beverage products 11,647,383.45 Kenya ABI ELMI TRANSPORTERSM Tarasportation, storage, mail services 32,93.94 Kenya AJCACIA CONSULTANTS LTD Management and admin services 32,93.94 Kenya AIRWORKS (K) LIMITED Financial and insurance services 12,300.00 Kenya AIRWORKS (K) LIMITED Financial and insurance services 12,300.00 Kenya AIRWORKS (K) LIMITED Financial and insurance services 354,1500.00 Kenya ALLIED TRANSPORT AGENT Tarasportation, storage, mail services 355,870.00 Kenya ASAL GENERAL TRADING COMPANY LTD Transportation, storage, mail services 10,922,323.06 Kenya ASAL GENERAL TRADING COMPANY LTD Transportation, storage, mail services 575,528.95 Kenya BAUCH TRANSPORTERS LTD Transportation, storage, mail services 575,528.95 Kenya BAUCH TRADING COMPANY LTD Transportation, storage, mail services 575,528.95 Kenya BAUCH TRADING COMPANY LTD Transportation, storage, mail services 575,528.95 Kenya BAUCH TRADING COMPANY LTD Tra			Ţ.	
Jordan UNDP Representative in Iraq Industrial cleaning services 42,060.00 Jordan UNDP Representative in Iraq Industrial cleaning services 42,640.00 Jordan UNDP Representative in Iraq Land, building and structures 8,067.00 Jordan UNDP Representative in Iraq Power generation machinery 23,330.00 Jordan UNDP Representative in Iraq Power generation machinery 23,330.00 Jordan UNDP Representative in Iraq Public sector related services 7,375.00 Jordan UNIDP Representative in Iraq Public sector related services 253,200.00 Jordan UNITED NATIONS OFFICE FOR PROJECT Industrial cleaning services 100,682.00 Jordan UNITED NATIONS OFFICE FOR PROJECT Public order and security services 230,711.26 Jordan UNITED NATIONS OFFICE FOR PROJECT Public order and security services 230,711.26 Jordan UNITED NATIONS OFFICE FOR PROJECT Public order and security services 35,000.00 Jordan UNITED NATIONS OFFICE FOR TROJECT Pod Politics and civic affairs services 35,000.00 Jordan Unspecified Vendor Food and beverage products 37,686,779.84 Keazakhstan Unspecified Vendor Food and beverage products 37,686,779.84 Kenya ABI ELMI TRANSPORTERSM Transportation, storage, mail services 35,239.49 Kenya AGrica Economic Research Consortium Management and admin services 39,816.00 Kenya AIRWORKS (K) LIMITED Financial and insurance services 12,300.00 Kenya AIRWORKS (K) LIMITED Transportation, storage, mail services 35,870.00 Kenya ALLED TRANSPORT AGENT Transportation, storage, mail services 36,870.00 Kenya ALLED TRANSPORT AGENT Transportation, storage, mail services 36,870.00 Kenya ALLED TRANSPORTER LIMITED Transportation, storage, mail services 36,870.00 Kenya ALLED WHARFAGE LIMITED Transportation, storage, mail services 36,870.00 Kenya ABIC UNHARFAGE LIMITED Transportation, storage, mail services 36,870.00 Kenya ABIC BENERAL TRADING COMPANY LTD Transportation, storage, mail services 49,478.00 Kenya BAUCH TRANSPORTER LIMITED Transportation, storage, mail services 56,57,528.95 Kenya BAUCH TRADING COMPANY LTD Transportation, storage, mail services 56,57,528.95 Ken			· ·	,
Jordan UNDP Representative in Iraq Industrial cleaning services 42,640.00 Jordan UNDP Representative in Iraq Land, building and structures 8.067.00 Jordan UNDP Representative in Iraq Power generation machinery 23,330.00 Jordan UNDP Representative in Iraq Power generation machinery 23,330.00 Jordan UNDP Representative in Iraq Public sector related services 7,375.00 Jordan United Nations Development Programm Publics and civic affairs services 253,200.00 Jordan UNITED NATIONS OFFICE FOR PROJECT Industrial cleaning services 100,682.00 Jordan UNITED NATIONS OFFICE FOR PROJECT Public order and security services 230,711.26 Jordan UNITED NATIONS OFFICE FOR PROJECT Public order and security services 230,711.26 Jordan UNITED NATIONS OFFICE FOR PROJECT Public order and security services 230,711.26 Jordan United Vendor Pood and beverage products 37,686,779.64 Kazakhstan Unspecified Vendor Food and beverage products 37,686,779.64 Kazakhstan Unspecified Vendor Food and beverage products 11,647,383.45 Kenya ABI ELMI TRANSPORTERSM Transportation, storage, mail services 100,270.00 Kenya ACACIA CONSULTANTS LTD Management and admin services 100,270.00 Kenya AIRWORKS (K) LIMITED Financial and insurance services 12,300.00 Kenya AIRWORKS (K) LIMITED Transportation, storage, mail services 541,500.00 Kenya ALILED TRANSPORTERSMED Transportation, storage, mail services 541,500.00 Kenya ALILED TRANSPORTE LIMITED Transportation, storage, mail services 78,683.70 Kenya ALILED WHARFAGE LIMITED Transportation, storage, mail services 78,683.70 Kenya ALILED WHARFAGE LIMITED Transportation, storage, mail services 78,683.70 Kenya ASAL GENERAL TRADING COMPANY LTD Transportation, storage, mail services 78,683.70 Kenya ASAL GENERAL TRADING COMPANY LTD Transportation, storage, mail services 575,528.90 Kenya ASAL GENERAL TRADING COMPANY LTD Transportation, storage, mail services 575,528.90 Kenya BAUH FREIGHTERS Transportation, storage, mail services 311,882.21 Kenya BAUH FREIGHTERS Transportation, storage, mail services 722,600.00 Kenya BAUH ERICHTERS			•	
Jordan UNDP Representative in Iraq Power generation machinery 23,330.00 Jordan UNDP Representative in Iraq Power generation machinery 23,330.00 Jordan UNDP Representative in Iraq Power generation machinery 23,330.00 Jordan UNITED Representative in Iraq Public sector related services 7,375.00 Jordan United Nations Development Programm Politics and civic affairs services 253,200.00 Jordan UNITED NATIONS OFFICE FOR PROJECT Industrial cleaning services 100,682.00 Jordan UNITED NATIONS OFFICE FOR PROJECT Public order and security services 230,711.26 Jordan UNITED NATIONS OFFICE FOR THE COORD Politics and civic affairs services 35,000.00 Jordan Unspecified Vendor Food and beverage products 37,686,779.64 Kazakhstan Unspecified Vendor Food and beverage products 37,686,779.64 Kenya ABI ELMI TRANSPORTERSM Transportation, storage, mail services 35,239.49 Kenya ACACIA CONSULTANTS LTD Management and admin services 100,270.00 Kenya Africa Economic Research Consortium Management and admin services 123,300.00 Kenya AIRWORKS (K) LIMITED Financial and insurance services 12,300.00 Kenya AIRWORKS (K) LIMITED Financial and insurance services 12,300.00 Kenya ALHAMDU ENTERPRISES LIMITED Services industry equipment 44,231.34 Kenya ALLIED TRANSPORT AGENT Transportation, storage, mail services 355,870.00 Kenya ALLIED WHARFAGE LIMITED Transportation, storage, mail services 355,870.00 Kenya ALLIED WHARFAGE LIMITED Transportation, storage, mail services 194,780.90 Kenya ASAL GENERAL TRADING COMPANY LTD Transportation, storage, mail services 294,787.90 Kenya ASAL GENERAL TRADING COMPANY LTD Transportation, storage, mail services 557,528.95 Kenya BABUH FREIGHTERS Transportation, storage, mail services 311,882.21 Kenya BAHCHU TRADING COMPANY LTD Transportation, storage, mail services 311,882.21 Kenya BAHCHU TRADING COMPANY LTD Transportation, storage, mail services 311,882.21 Kenya BAHCHU TRADING COMPANY LTD Transportation, storage, mail services 311,882.21 Kenya BAHCHU TRADING COMPANY LTD Transportation, storage, mail services 311,882.21 Ken			•	
Jordan UNDP Representative in Iraq Public sector related services 7,375.00 Jordan United Nations Development Programm Politics and civic affairs services 253,200.00 Jordan UNITED NATIONS OFFICE FOR PROJECT Industrial cleaning services 100,682.00 Jordan UNITED NATIONS OFFICE FOR PROJECT Public order and security services 230,711.26 Jordan UNITED NATIONS OFFICE FOR THE COORD Politics and civic affairs services 35,000.00 Jordan Unspecified Vendor Food and beverage products 37,686,779.64 Kazakhstan Unspecified Vendor Food and beverage products 11,647,383.45 Kenya ABI ELMI TRANSPORTERSM Transportation, storage, mail services 35,239.49 Kenya ACACIA CONSULTANTS LTD Management and admin services 39,816.00 Kenya Africa Economic Research Consortium Management and admin services 39,816.00 Kenya AIRWORKS (K) LIMITED Financial and insurance services 12,300.00 Kenya AIRWORKS (K) LIMITED Transportation, storage, mail services 541,500.00 Kenya ALHAMDU ENTERPRISES LIMITED Transportation, storage, mail services 355,870.00 Kenya ALLIED TRANSPORT AGENT Transportation, storage, mail services 78,683.70 Kenya ALLIED WHARR-AGE LIMITED Transportation, storage, mail services 355,870.00 Kenya AMIN TRANSPORTER LIMITED Transportation, storage, mail services 224,787.92 Kenya ASAL GENERAL TRADING COMPANY LTD Transportation, storage, mail services 224,787.92 Kenya BABUH FREIGHTERS TD Transportation, storage, mail services 311,882.21 Kenya BABUH FREIGHTERS TD Transportation, storage, mail services 311,882.21 Kenya BABUH FREIGHTERS TD Transportation, storage, mail services 311,882.21 Kenya BABUH FREIGHTERS TD Transportation, storage, mail services 311,882.21 Kenya BABUH FREIGHTERS TD Transportation, storage, mail services 311,882.21 Kenya BABUH FREIGHTERS TD Transportation, storage, mail services 311,882.21 Kenya BABUH FREIGHTERS Transportation, storage, mail services 311,882.21 Kenya BABUH FREIGHTERS FORMENT TO Transportation, storage, mail services 311,882.21 Kenya BABUH FREIGHTERS FORMENT TRANSPORTER TRANSPORTERS TD Transportation, storage,			ŭ	
JordanUnited Nations Development ProgrammPolitics and civic affairs services253,200.00JordanUNITED NATIONS OFFICE FOR PROJECTIndustrial cleaning services100,682.00JordanUNITED NATIONS OFFICE FOR PROJECTPublic order and security services230,711.26JordanUNITED NATIONS OFFICE FOR THE COORDPolitics and civic affairs services35,000.00JordanUnspecified VendorFood and beverage products37,686,779.64KazakhstanUnspecified VendorFood and beverage products11,647,383.45KenyaABI ELMI TRANSPORTERSMTransportation, storage, mail services35,239.49KenyaACACIA CONSULTANTS LTDManagement and admin services100,270.00KenyaAfrica Economic Research ConsortiumManagement and admin services39,816.00KenyaAIRWORKS (K) LIMITEDFinancial and insurance services12,300.00KenyaAIRWORKS (K) LIMITEDTransportation, storage, mail services541,500.00KenyaALHAMDU ENTERPRISES LIMITEDServices industry equipment44,231.34KenyaALLIED TRANSPORT AGENTTransportation, storage, mail services355,870.00KenyaALLIED WHARFAGE LIMITEDTransportation, storage, mail services78,683.70KenyaAMIIN TRANSPORTER LIMITEDTransportation, storage, mail services10,922,323.06KenyaASAL GENERAL TRADING COMPANY LTDTransportation, storage, mail services557,528.95KenyaBABUH FREIGHTERSTransportation, storage, mail services557,528.95 <t< td=""><td></td><td>·</td><td>Power generation machinery</td><td></td></t<>		·	Power generation machinery	
Jordan UNITED NATIONS OFFICE FOR PROJECT Industrial cleaning services 100,682.00 Jordan UNITED NATIONS OFFICE FOR PROJECT Public order and security services 230,711.26 Jordan UNITED NATIONS OFFICE FOR THE COORD Politics and civic affairs services 35,000.00 Jordan Unspecified Vendor Food and beverage products 37,686,779.64 Kazakhstan Unspecified Vendor Food and beverage products 11,647,383.45 Kenya ABI ELMI TRANSPORTERSM Transportation, storage, mail services 10,270.00 Kenya ACACIA CONSULTANTS LTD Management and admin services 10,270.00 Kenya AIRWORKS (K) LIMITED Management and admin services 39,816.00 Kenya AIRWORKS (K) LIMITED Financial and insurance services 12,300.00 Kenya AIRWORKS (K) LIMITED Transportation, storage, mail services 541,500.00 Kenya ALLIED TRANSPORT AGENT Transportation, storage, mail services 355,870.00 Kenya ALLIED WHARFAGE LIMITED Transportation, storage, mail services 78,683.70 Kenya ALLIED WHARFAGE LIMITED Transportation, storage, mail services 78,683.70 Kenya ALLIED WHARFAGE LIMITED Transportation, storage, mail services 294,787.92 Kenya ALS LIMITED Transportation, storage, mail services 10,922,323.06 Kenya AMIIN TRANSPORTER LIMITED Transportation, storage, mail services 294,787.92 Kenya AMIIN TRANSPORTER LIMITED Transportation, storage, mail services 294,787.92 Kenya AMALE TRADING COMPANY LTD Transportation, storage, mail services 557,528.95 Kenya BABUH FREIGHTERS Transportation, storage, mail services 511,882.21 Kenya BABUH FREIGHTERS Transportation, storage, mail services 728,160.00 Kenya BAHCHU TRADING COMPANY LTD Transportation, storage, mail services 728,160.00 Kenya BAHCHU TRADING COMPANY LTD Transportation, storage, mail services 728,160.00 Kenya BORALGY CONSTRUCTION COMPANY LIMITE Transportation, storage, mail services 728,160.00 Kenya BORALGY CONSTRUCTION COMPANY LIMITE Transportation, storage, mail services 62,946,95 Kenya BORALGY CONSTRUCTION COMPANY LIMITE Transportation, storage, mail services 64,946,950		•		
Jordan UNITED NATIONS OFFICE FOR PROJECT Public order and security services 230,711.26 Jordan UNITED NATIONS OFFICE FOR THE COORD Politics and civic affairs services 35,000.00 Jordan Unspecified Vendor Food and beverage products 37,686,779.64 Kazakhstan Unspecified Vendor Food and beverage products 11,647,383.45 Kenya ABI ELMI TRANSPORTERSM Transportation, storage, mail services 35,239.49 Kenya ACACIA CONSULTANTS LTD Management and admin services 100,270.00 Kenya Africa Economic Research Consortium Management and admin services 39,816.00 Kenya AIRWORKS (K) LIMITED Financial and insurance services 12,300.00 Kenya AIRWORKS (K) LIMITED Transportation, storage, mail services 541,500.00 Kenya ALHAMDU ENTERPRISES LIMITED Services industry equipment 44,231.34 Kenya ALHAMDU ENTERPRISES LIMITED Transportation, storage, mail services 355,870.00 Kenya ALLIED TRANSPORT AGENT Transportation, storage, mail services 78,683.70 Kenya ALLIED WHARFAGE LIMITED Transportation, storage, mail services 10,922,323.06 Kenya ALS LIMITED Transportation, storage, mail services 294,787.92 Kenya ASAL GENERAL TRADING COMPANY LTD Transportation, storage, mail services 491,280.00 Kenya AWALE TRANSPORTERS LTD Transportation, storage, mail services 557,528.95 Kenya BABUH FREIGHTERS Transportation, storage, mail services 311,882.21 Kenya BABUH FREIGHTERS Transportation, storage, mail services 575,528.95 Kenya BAHCHU TRADING COMPANY LTD Transportation, storage, mail services 728,160.00 Kenya BORALGY CONSTRUCTION COMPANY LIMITE Transportation, storage, mail services 62,94.69.5 Kenya BORALGY CONSTRUCTION COMPANY LIMITE Transportation, storage, mail services 728,160.00 Kenya BORALGY CONSTRUCTION COMPANY LIMITE Transportation, storage, mail services 62,94.69.5 Kenya BORTO SOLAR LTD SOLAR LTD Services industry equipment 7272,05.70		· · · · · · · · · · · · · · · · · · ·		
Jordan UNITED NATIONS OFFICE FOR THE COORD Politics and civic affairs services 35,000.00 Jordan Unspecified Vendor Food and beverage products 37,886,779.64 Kazakhstan Unspecified Vendor Food and beverage products 11,647,383.45 Kazakhstan Unspecified Vendor Food and beverage products 11,647,383.45 Kenya ABI ELMI TRANSPORTERSM Transportation, storage, mail services 35,239.49 Kenya ACACIA CONSULTANTS LTD Management and admin services 100,270.00 Kenya Africa Economic Research Consortium Management and admin services 39,816.00 Kenya AIRWORKS (K) LIMITED Financial and insurance services 12,300.00 Kenya AIRWORKS (K) LIMITED Transportation, storage, mail services 541,500.00 Kenya ALHAMDU ENTERPRISES LIMITED Services industry equipment 44,231.34 Kenya ALHAMDU ENTERPRISES LIMITED Services industry equipment 44,231.34 Kenya ALLIED WHARFAGE LIMITED Transportation, storage, mail services 355,870.00 Kenya ALLIED WHARFAGE LIMITED Transportation, storage, mail services 78,683.70 Kenya ALS LIMITED Transportation, storage, mail services 10,922,323.06 Kenya AMIN TRANSPORTER LIMITED Transportation, storage, mail services 294,787.92 Kenya ASAL GENERAL TRADING COMPANY LTD Transportation, storage, mail services 491,280.00 Kenya AWALE TRANSPORTERS LTD Transportation, storage, mail services 557,528.95 Kenya BABUH FREIGHTERS Transportation, storage, mail services 311,882.21 Kenya BABUH FREIGHTERS Transportation, storage, mail services 728,160.00 Kenya BAHCHU TRADING COMPANY LTD Transportation, storage, mail services 494,1280.00 Kenya BACHUT TRADING COMPANY LTD Transportation, storage, mail services 494,1280.00 Kenya BACHUT TRADING COMPANY LTD Transportation, storage, mail services 494,1280.00 Kenya BACHUT TRADING COMPANY LTD Transportation, storage, mail services 494,1280.00 Kenya BACHUT TRADING COMPANY LTD Transportation, storage, mail services 494,1280.00 Kenya BACHUT TRADING COMPANY LTD Transportation, storage, mail services 494,1280.00 Kenya BORALGY CONSTRUCTION COMPANY LIMITE Transportation, storage, mail services 49,96.950.00 Keny			<u> </u>	
JordanUnspecified VendorFood and beverage products37,686,779.64KazakhstanUnspecified VendorFood and beverage products11,647,383.45KenyaABI ELMI TRANSPORTERSMTransportation, storage, mail services35,239.49KenyaACACIA CONSULTANTS LTDManagement and admin services100,270.00KenyaAfrica Economic Research ConsortiumManagement and admin services39,816.00KenyaAIRWORKS (K) LIMITEDFinancial and insurance services12,300.00KenyaAIRWORKS (K) LIMITEDTransportation, storage, mail services541,500.00KenyaALHAMDU ENTERPRISES LIMITEDServices industry equipment44,231.34KenyaALLIED TRANSPORT AGENTTransportation, storage, mail services355,870.00KenyaALLIED WHARFAGE LIMITEDTransportation, storage, mail services78,683.70KenyaALS LIMITEDTransportation, storage, mail services10,922,323.06KenyaAMIN TRANSPORTER LIMITEDTransportation, storage, mail services294,787.92KenyaASAL GENERAL TRADING COMPANY LTDTransportation, storage, mail services491,280.00KenyaAWALE TRANSPORTERS LTDTransportation, storage, mail services557,528.95KenyaBABUH FREIGHTERSTransportation, storage, mail services311,882.21KenyaBAHCHU TRADING COMPANY LTDTransportation, storage, mail services311,882.21KenyaBAHCHU TRADING COMPANY LTDTransportation, storage, mail services329,600.00KenyaBORALGY CONSTRU			•	
KazakhstanUnspecified VendorFood and beverage products11,647,383.45KenyaABI ELMI TRANSPORTERSMTransportation, storage, mail services35,239.49KenyaACACIA CONSULTANTS LTDManagement and admin services100,270.00KenyaAfrica Economic Research ConsortiumManagement and admin services39,816.00KenyaAlrwORKS (K) LIMITEDFinancial and insurance services12,300.00KenyaAIRWORKS (K) LIMITEDTransportation, storage, mail services541,500.00KenyaALHAMDU ENTERPRISES LIMITEDServices industry equipment44,231.34KenyaALLIED TRANSPORT AGENTTransportation, storage, mail services355,870.00KenyaALLIED WHARFAGE LIMITEDTransportation, storage, mail services78,683.70KenyaALS LIMITEDTransportation, storage, mail services10,922,323.06KenyaASAL GENERAL TRADING COMPANY LTDTransportation, storage, mail services294,787.92KenyaASAL GENERAL TRADING COMPANY LTDTransportation, storage, mail services491,280.00KenyaBABUH FREIGHTERSTransportation, storage, mail services557,528.95KenyaBAHCHU TRADING COMPANY LTDTransportation, storage, mail services311,882.21KenyaBAHCHU TRADING COMPANY LTDTransportation, storage, mail services311,882.21KenyaBORALGY CONSTRUCTION COMPANY LIMITETransportation, storage, mail services62,946.00KenyaBORALGY CONSTRUCTION COMPANY LIMITETransportation, storage, mail services409,500.00 </td <td></td> <td></td> <td></td> <td></td>				
KenyaABI ELMI TRANSPORTERSMTransportation, storage, mail services35,239.49KenyaACACIA CONSULTANTS LTDManagement and admin services100,270.00KenyaAfrica Economic Research ConsortiumManagement and admin services39,816.00KenyaAIRWORKS (K) LIMITEDFinancial and insurance services12,300.00KenyaAIRWORKS (K) LIMITEDTransportation, storage, mail services541,500.00KenyaALHAMDU ENTERPRISES LIMITEDServices industry equipment44,231.34KenyaALLIED TRANSPORT AGENTTransportation, storage, mail services355,870.00KenyaALLIED WHARFAGE LIMITEDTransportation, storage, mail services78,683.70KenyaALS LIMITEDTransportation, storage, mail services10,922,323.06KenyaAMIIN TRANSPORTER LIMITEDTransportation, storage, mail services294,787.92KenyaASAL GENERAL TRADING COMPANY LTDTransportation, storage, mail services491,280.00KenyaAWALE TRANSPORTERS LTDTransportation, storage, mail services557,528.95KenyaBABUH FREIGHTERSTransportation, storage, mail services311,882.21KenyaBAHCHU TRADING COMPANY LTDTransportation, storage, mail services728,160.00KenyaBILKHEIR INVESTMENT LTDTransportation, storage, mail services62,946.95KenyaBORALGY CONSTRUCTION COMPANY LIMITETransportation, storage, mail services499,500.00KenyaBORTO SOLAR LTDServices industry equipment272,205.70		·	¥ .	
KenyaACACIA CONSULTANTS LTDManagement and admin services100,270.00KenyaAfrica Economic Research ConsortiumManagement and admin services39,816.00KenyaAIRWORKS (K) LIMITEDFinancial and insurance services12,300.00KenyaAIRWORKS (K) LIMITEDTransportation, storage, mail services541,500.00KenyaALHAMDU ENTERPRISES LIMITEDServices industry equipment44,231.34KenyaALLIED TRANSPORT AGENTTransportation, storage, mail services355,870.00KenyaALLIED WHARFAGE LIMITEDTransportation, storage, mail services78,683.70KenyaALS LIMITEDTransportation, storage, mail services10,922,323.06KenyaAMIIN TRANSPORTER LIMITEDTransportation, storage, mail services294,787.92KenyaASAL GENERAL TRADING COMPANY LTDTransportation, storage, mail services491,280.00KenyaAWALE TRANSPORTERS LTDTransportation, storage, mail services557,528.95KenyaBABUH FREIGHTERSTransportation, storage, mail services311,882.21KenyaBAHCHU TRADING COMPANY LTDTransportation, storage, mail services311,882.21KenyaBILKHEIR INVESTMENT LTDTransportation, storage, mail services62,946.95KenyaBORALGY CONSTRUCTION COMPANY LIMITETransportation, storage, mail services62,946.95KenyaBORTO SOLAR LTDServices industry equipment272,205.70		•		
KenyaAIRWORKS (K) LIMITEDFinancial and insurance services12,300.00KenyaAIRWORKS (K) LIMITEDTransportation, storage, mail services541,500.00KenyaALHAMDU ENTERRISES LIMITEDServices industry equipment44,231.34KenyaALLIED TRANSPORT AGENTTransportation, storage, mail services355,870.00KenyaALS LIMITEDTransportation, storage, mail services78,683.70KenyaALS LIMITEDTransportation, storage, mail services10,922,323.06KenyaAMIIN TRANSPORTER LIMITEDTransportation, storage, mail services294,787.92KenyaASAL GENERAL TRADING COMPANY LTDTransportation, storage, mail services491,280.00KenyaAWALE TRANSPORTERS LTDTransportation, storage, mail services557,528.95KenyaBABUH FREIGHTERSTransportation, storage, mail services311,882.21KenyaBAHCHU TRADING COMPANY LTDTransportation, storage, mail services311,882.21KenyaBILKHEIR INVESTMENT LTDTransportation, storage, mail services728,160.00KenyaBILKHEIR INVESTMENT LTDTransportation, storage, mail services62,946.95KenyaBORALGY CONSTRUCTION COMPANY LIMITETransportation, storage, mail services409,500.00KenyaBORTO SOLAR LTDServices industry equipment272,205.70	•			
KenyaAIRWORKS (K) LIMITEDTransportation, storage, mail services541,500.00KenyaALHAMDU ENTERPRISES LIMITEDServices industry equipment44,231.34KenyaALLIED TRANSPORT AGENTTransportation, storage, mail services355,870.00KenyaALLIED WHARFAGE LIMITEDTransportation, storage, mail services78,683.70KenyaALS LIMITEDTransportation, storage, mail services10,922,323.06KenyaAMIIN TRANSPORTER LIMITEDTransportation, storage, mail services294,787.92KenyaASAL GENERAL TRADING COMPANY LTDTransportation, storage, mail services491,280.00KenyaAWALE TRANSPORTERS LTDTransportation, storage, mail services557,528.95KenyaBABUH FREIGHTERSTransportation, storage, mail services311,882.21KenyaBAHCHU TRADING COMPANY LTDTransportation, storage, mail services728,160.00KenyaBILKHEIR INVESTMENT LTDTransportation, storage, mail services62,946.95KenyaBORALGY CONSTRUCTION COMPANY LIMITETransportation, storage, mail services409,500.00KenyaBORALGY CONSTRUCTION COMPANY LIMITETransportation, storage, mail services409,500.00			-	
KenyaALHAMDU ENTERPRISES LIMITEDServices industry equipment44,231.34KenyaALLIED TRANSPORT AGENTTransportation, storage, mail services355,870.00KenyaALLIED WHARFAGE LIMITEDTransportation, storage, mail services78,683.70KenyaALS LIMITEDTransportation, storage, mail services10,922,323.06KenyaAMIIN TRANSPORTER LIMITEDTransportation, storage, mail services294,787.92KenyaASAL GENERAL TRADING COMPANY LTDTransportation, storage, mail services491,280.00KenyaAWALE TRANSPORTERS LTDTransportation, storage, mail services557,528.95KenyaBABUH FREIGHTERSTransportation, storage, mail services311,882.21KenyaBAHCHU TRADING COMPANY LTDTransportation, storage, mail services728,160.00KenyaBILKHEIR INVESTMENT LTDTransportation, storage, mail services62,946.95KenyaBORALGY CONSTRUCTION COMPANY LIMITETransportation, storage, mail services499,500.00KenyaBORTO SOLAR LTDServices industry equipment272,205.70	Kenya		Financial and insurance services	
KenyaALLIED TRANSPORT AGENTTransportation, storage, mail services355,870.00KenyaALLIED WHARFAGE LIMITEDTransportation, storage, mail services78,683.70KenyaALS LIMITEDTransportation, storage, mail services10,922,323.06KenyaAMIIN TRANSPORTER LIMITEDTransportation, storage, mail services294,787.92KenyaASAL GENERAL TRADING COMPANY LTDTransportation, storage, mail services491,280.00KenyaAWALE TRANSPORTERS LTDTransportation, storage, mail services557,528.95KenyaBABUH FREIGHTERSTransportation, storage, mail services311,882.21KenyaBAHCHU TRADING COMPANY LTDTransportation, storage, mail services728,160.00KenyaBILKHEIR INVESTMENT LTDTransportation, storage, mail services62,946.95KenyaBORALGY CONSTRUCTION COMPANY LIMITETransportation, storage, mail services409,500.00KenyaBOTTO SOLAR LTDServices industry equipment272,205.70	•	. ,		
KenyaALLIED WHARFAGE LIMITEDTransportation, storage, mail services78,683.70KenyaALS LIMITEDTransportation, storage, mail services10,922,323.06KenyaAMIIN TRANSPORTER LIMITEDTransportation, storage, mail services294,787.92KenyaASAL GENERAL TRADING COMPANY LTDTransportation, storage, mail services491,280.00KenyaAWALE TRANSPORTERS LTDTransportation, storage, mail services557,528.95KenyaBABUH FREIGHTERSTransportation, storage, mail services311,882.21KenyaBAHCHU TRADING COMPANY LTDTransportation, storage, mail services728,160.00KenyaBILKHEIR INVESTMENT LTDTransportation, storage, mail services62,946.95KenyaBORALGY CONSTRUCTION COMPANY LIMITETransportation, storage, mail services409,500.00KenyaBOTTO SOLAR LTDServices industry equipment272,205.70	-			
KenyaALS LIMITEDTransportation, storage, mail services10,922,323.06KenyaAMIIN TRANSPORTER LIMITEDTransportation, storage, mail services294,787.92KenyaASAL GENERAL TRADING COMPANY LTDTransportation, storage, mail services491,280.00KenyaAWALE TRANSPORTERS LTDTransportation, storage, mail services557,528.95KenyaBABUH FREIGHTERSTransportation, storage, mail services311,882.21KenyaBAHCHU TRADING COMPANY LTDTransportation, storage, mail services728,160.00KenyaBILKHEIR INVESTMENT LTDTransportation, storage, mail services62,946.95KenyaBORALGY CONSTRUCTION COMPANY LIMITETransportation, storage, mail services409,500.00KenyaBOTTO SOLAR LTDServices industry equipment272,205.70	•			
KenyaAMIIN TRANSPORTER LIMITEDTransportation, storage, mail services294,787.92KenyaASAL GENERAL TRADING COMPANY LTDTransportation, storage, mail services491,280.00KenyaAWALE TRANSPORTERS LTDTransportation, storage, mail services557,528.95KenyaBABUH FREIGHTERSTransportation, storage, mail services311,882.21KenyaBAHCHU TRADING COMPANY LTDTransportation, storage, mail services728,160.00KenyaBILKHEIR INVESTMENT LTDTransportation, storage, mail services62,946.95KenyaBORALGY CONSTRUCTION COMPANY LIMITETransportation, storage, mail services409,500.00KenyaBOTTO SOLAR LTDServices industry equipment272,205.70	•			
KenyaASAL GENERAL TRADING COMPANY LTDTransportation, storage, mail services491,280.00KenyaAWALE TRANSPORTERS LTDTransportation, storage, mail services557,528.95KenyaBABUH FREIGHTERSTransportation, storage, mail services311,882.21KenyaBAHCHU TRADING COMPANY LTDTransportation, storage, mail services728,160.00KenyaBILKHEIR INVESTMENT LTDTransportation, storage, mail services62,946.95KenyaBORALGY CONSTRUCTION COMPANY LIMITETransportation, storage, mail services409,500.00KenyaBOTTO SOLAR LTDServices industry equipment272,205.70	•			
KenyaAWALE TRANSPORTERS LTDTransportation, storage, mail services557,528.95KenyaBABUH FREIGHTERSTransportation, storage, mail services311,882.21KenyaBAHCHU TRADING COMPANY LTDTransportation, storage, mail services728,160.00KenyaBILKHEIR INVESTMENT LTDTransportation, storage, mail services62,946.95KenyaBORALGY CONSTRUCTION COMPANY LIMITETransportation, storage, mail services409,500.00KenyaBOTTO SOLAR LTDServices industry equipment272,205.70	-			
KenyaBABUH FREIGHTERSTransportation, storage, mail services311,882.21KenyaBAHCHU TRADING COMPANY LTDTransportation, storage, mail services728,160.00KenyaBILKHEIR INVESTMENT LTDTransportation, storage, mail services62,946.95KenyaBORALGY CONSTRUCTION COMPANY LIMITETransportation, storage, mail services409,500.00KenyaBOTTO SOLAR LTDServices industry equipment272,205.70	•			
KenyaBAHCHU TRADING COMPANY LTDTransportation, storage, mail services728,160.00KenyaBILKHEIR INVESTMENT LTDTransportation, storage, mail services62,946.95KenyaBORALGY CONSTRUCTION COMPANY LIMITETransportation, storage, mail services409,500.00KenyaBOTTO SOLAR LTDServices industry equipment272,205.70	-			
KenyaBILKHEIR INVESTMENT LTDTransportation, storage, mail services62,946.95KenyaBORALGY CONSTRUCTION COMPANY LIMITETransportation, storage, mail services409,500.00KenyaBOTTO SOLAR LTDServices industry equipment272,205.70	•			
Kenya BORALGY CONSTRUCTION COMPANY LIMITE Transportation, storage, mail services 409,500.00 Kenya BOTTO SOLAR LTD Services industry equipment 272,205.70	-			
	•			
Kenya BREMAR LIMITED Services industry equipment 244,373.23	•		*	
	Kenya	BREMAR LIMITED	Services industry equipment	244,373.23



Location of supplier WFP continued	Supplier name	Category description	PO value (USD)
Kenya	CAMP OPERATING GROUP LTD	Management and admin services	88,800.00
Kenya	CASH AND VOUCHERS KENYA	Politics and civic affairs services	372,143.99
Kenya	COAST TERMINAL EAST AFRICA LIMITED	Transportation, storage, mail services	363,200.00
Kenya	COMPULYNX LIMITED	Engineering and research services	82,911.10
Kenya	COMPULYNX LIMITED	IT and communications equipment	227,592.00
Kenya	COMPULYNX LIMITED	Office equipment	45,492.00
Kenya	CREDIBLE SERVICES LTD	Transportation, storage, mail services	700,587.58
Kenya	CYKA MANPOWER SERVICES LIMITED	Transportation, storage, mail services	41,950.76
Kenya	DAC AVIATION (EA) LIMITED	Financial and insurance services	8,867.39
Kenya	DAC AVIATION (EA) LIMITED	Transportation, storage, mail services	644,394.32
Kenya	DALMAR FUEL COMPANY	Fuels and lubricants etc.	127,200.00
Kenya	DALMAR TRANSPORTERS LTD	Transportation, storage, mail services	492,213.20
Kenya	DAMEY TRADING CO.LIMITED	Transportation, storage, mail services	414,900.00
Kenya	DAVIS & SHIRTLIFF LTD	Industrial cleaning services	32,297.42
Kenya	DE LA RUE CURRENCY AND SECURITY PRI	Politics and civic affairs services	65,791.81
Kenya	DESERT LOCUST CONTROL ORGANIZATION(Transportation, storage, mail services	88,262.40
Kenya	DOLPHIN STATIONERS LTD.	Paper materials and products	42,409.25
Kenya	EAST AFRICAN ROADWAYS LTD	Transportation, storage, mail services	546,320.00
Kenya	ELAD COMPANY LIMITED ENVIROFIT KENYA LTD	Transportation, storage, mail services	608,493.20
Kenya		Services industry equipment	111,120.00 200,335.33
Kenya Kenya	EQUITY LOGISTICS LTD ESRI STAR LTD	Transportation, storage, mail services	335,340.00
Kenya	ESSENCE INTERNATIONAL LIMITED	Transportation, storage, mail services Management and admin services	86,913.98
Kenya	EWALA CONSTRUCTORS & SUPPLIERS COMP	Transportation, storage, mail services	45,078.33
Kenya	FAVORI LIMITED LIABILITY COMPANY	Transportation, storage, mail services	165,716.00
Kenya	FIELD STAR INTERNATIONAL LIMITED	Transportation, storage, mail services Transportation, storage, mail services	303,300.00
Kenya	FINEJET LIMITED	Fuels and lubricants etc.	3,862,894.00
Kenya	FOOD AND AGRICULTURE ORGANIZATION	Healthcare services	112,500.00
Kenya	G4S SECURITY SERVICES KENYA LIMITED	Public order and security services	364,476.52
Kenya	GABNA Trading Co. Ltd	Public order and security services	35,520.48
Kenya	GADANO GENERAL TRADING CO. LTD	Transportation, storage, mail services	683,382.81
Kenya	GANDAY GENERAL TRADING AND TRANSPOR	Transportation, storage, mail services	200,900.00
Kenya	GEN. RTD M H MOHAMED	Management and admin services	32,079.40
Kenya	GIGIRI SHOPPING CENTRE LTD	Management and admin services	47,295.30
Kenya	GLOBAL FREIGHT AND LOGISTIC CO. LTD	Transportation, storage, mail services	268,200.00
Kenya	GLOBAL TRUCKS LTD	Transportation, storage, mail services	148,390.00
Kenya	GOGNI-RAJOPE CONSTRUCTION CO LT	Power generation machinery	84,950.00
Kenya	GRAIN BULK HANDLERS LTD	Transportation, storage, mail services	967,525.53
Kenya	Green Park Golf and Country Comple	Education and training services	35,257.92
Kenya	HAFSA TRADING CO. LTD	Transportation, storage, mail services	528,030.00
Kenya	HAMOS ENTERPRISES LIMITED	Transportation, storage, mail services	57,233.63
Kenya	HARAF TRADER LIMITED	Transportation, storage, mail services	47,126.10
Kenya	HARTRIDGE ENTERPRISES	Electrical systems components	33,727.82
Kenya	ILAYS TRADING AND TRANSPORT CO. LTD	Transportation, storage, mail services	292,500.00
Kenya	INCHCAPE SHIPPING SERVICES	Transportation, storage, mail services	48,360.52
Kenya	INFRAENERGY SERVICES LIMITED	Building and maintenance services	35,000.00
Kenya	INFRAENERGY SERVICES LIMITED	Environmental services	350,000.00
Kenya	INTEGRA SUPPLY CHAIN SOLUTIONS LIMI	Transportation, storage, mail services	98,183.60
Kenya	INTERCAPE FREIGHT CO. LTD	Transportation, storage, mail services	466,020.00
Kenya	INTERNATIONAL ORGANIZATION FOR MIGR	Politics and civic affairs services	83,861.44
Kenya	IPSOS LIMITED	Management and admin services	134,683.00
Kenya	IQBAL TRANSPORTERS LIMITED	Transportation, storage, mail services	165,600.00
Kenya	ISKASHI COMMERCIAL & TRADING CO. IT	Transportation, storage, mail services	172,620.00
Kenya	JORENE ENTERPRISES LTD	Transportation, storage, mail services	169,892.47
Kenya	KAHIA TRANSPORTERS LIMITED	Transportation, storage, mail services	348,491.95
Kenya	KARACHI HARDWARE AND CONSTRUCTION C	Building and maintenance services	96,788.77
Kenya	KASAS LIMITED	Financial and insurance services	6,402.00
Kenya	KASAS LIMITED	Transportation, storage, mail services	3,079,166.00
Kenya	KAZUNGU PETROLEUM ENTERPRISES	Transportation, storage, mail services	124,712.12
Kenya	KENGAS LINK LIMITED	Transportation, storage, mail services	51,300.00
Kenya	KENYA KAZI SERVICES LIMITED	Public order and security services	210,682.78
Kenya	KENYA REVENUE AUTHORITY KILINDINI WAREHOUSES K LTD.	Transportation, storage, mail services	64,000.00 145,431.09
Kenya		Transportation, storage, mail services	
Kenya	KIMETRICA INTERNATIONAL LIMITED	Management and admin services Fuels and lubricants etc.	83,578.00
Kenya Kenya	KOBIL PETROLIUM LTD KOBIL PETROLIUM LTD	Public sector related services	90,367.08 45,183.54
Kenya	KYEVALUKI SERVICES LIMITED	Transportation, storage, mail services	170,360.00
Kenya	KYOGA HAULIERS (K) LTD	Transportation, storage, mail services Transportation, storage, mail services	142,460.00
Kenya	LENCIN DISTRIBUTION COMPANY LTD	Transportation, storage, mail services	165,395.89
Kenya	LINO STATIONERS AFRICA LIMITED	Paper materials and products	32,570.26
Kenya	LIQUID TELECOMMUNICATIONS KENYA	Engineering and research services	90,300.00
Kenya	LUNGA LUNGA TRANSPORTERS LIMITED	Transportation, storage, mail services	348,280.00
Kenya	LUQMAN PETROLEUM CO LIMITED	Fuels and lubricants etc.	3,091,262.48
Kenya	LUQMAN PETROLEUM CO LIMITED	Public sector related services	148,960.00
Kenya	LUQMAN PETROLEUM CO LIMITED	Transportation, storage, mail services	60,800.00
Kenya	LUSIDLE PETROLEUM AND LOGISTICS LTD	Transportation, storage, mail services	338,342.13
Kenya	M.M MUSE LIMITED	Transportation, storage, mail services	466,961.99
Kenya	M.O. ABDI AND SONS LTD	Transportation, storage, mail services	421,200.00
Kenya	MACKPHILISA COMPUTER SYSTEMS LTD	Industrial cleaning services	69,300.00
Kenya	MARITIME AFFAIRS (SOMALIA)COMPANY L	Engineering and research services	47,064.00
Kenya	MARITIME AFFAIRS (SOMALIA)COMPANY L	Transportation, storage, mail services	12,936.00
Kenya	METRO LOGISTICS LIMITED	Transportation, storage, mail services	250,880.00
Kenya	MIKFA CONSTRUCTION COMPANY LTD	Services industry equipment	41,839.88
Kenya	MINOLTA LIMITED	Transportation, storage, mail services	243,029.91



Location of supplier WFP continued	Supplier name	Category description	PO value (USD)
Kenya	MODERN COAST BUILDERS & CONTRACTORS	Transportation, storage, mail services	947,647.67
Kenya	MODILLION LTD	Management and admin services	89,052.00
Kenya	MOHAMMED T.K AND F.M BHAIJI	Management and admin services	30,637.50
Kenya Kenya	MOTREX LIMITED MULTICHOICE (K) LTD	Transportation, storage, mail services Industrial cleaning services	257,600.00 149,825.06
Kenya	MULTICHOICE (K) LTD	Office equipment	67,501.63
Kenya	NATOOT BUILDING CONSTRUCTION CO LTD	Transportation, storage, mail services	45,078.33
Kenya	NATURE SYSTEMS KENYA LIMITED	Building and maintenance services	79,680.06
Kenya	NGAZI CONSTRUCTION LIMITED	Engineering and research services	31,474.59
Kenya	NICOMOS ENTERPRISES	Transportation, storage, mail services	33,567.93
Kenya	NURIA MAMO	Public order and security services	37,475.34
Kenya	OPTION NINETEEN AGENCIES	Office equipment	44,140.85
Kenya	P.N. MASHRU LTD	Transportation, storage, mail services	240,735.75
Kenya	PANAL FREIGHTER LIMITED PELICAN HAULAGE CONTRACTORS LIMITED	Transportation, storage, mail services	46,334.81
Kenya Kenya	PHYSICAL RISK SOLUTIONS	Transportation, storage, mail services Public order and security services	269,736.00 32,790.00
Kenya	PLANES FOR AFRICA LTD	Transportation, storage, mail services	662,572.00
Kenya	POLYSACK LIMITED	Transportation, storage, mail services	675,586.61
Kenya	RASHID AMIR TRANSPORTERS LTD	Transportation, storage, mail services	506,180.00
Kenya	REGIONAL ROAD TRANSPORT LTD	Transportation, storage, mail services	343,260.00
Kenya	RIFT VALLEY RAILWAYS K. LTD	Transportation, storage, mail services	705,840.00
Kenya	ROLE MODEL LOGISTICS LTD	Transportation, storage, mail services	788,776.39
Kenya	ROSEWOOD furniture MANUFACTURERS LI	Furniture	78,184.36
Kenya	ROY HAULIERS LTD	Transportation, storage, mail services	43,520.00
Kenya	ROYAL GENERAL TRADING AND TRANSPORT	Transportation, storage, mail services	582,073.20
Kenya	RURAL TECHNOLOGY ENTRPRISES	Services industry equipment	118,800.00
Kenya	S.S. DHILLON TRANSPORTERS SAFARI PARK HOTEL	Transportation, storage, mail services	124,880.00
Kenya Kenya	SAFARI PARK HOTEL SAFARICOM LIMITED	Education and training services Engineering and research services	56,226.53 177,093.59
Kenya	SAFARICOM LIMITED	Politics and civic affairs services	151,156.66
Kenya	SALOIKAN COMOPANY LIMITED	Industrial cleaning services	49,853.37
Kenya	SALOIKAN COMOPANY LIMITED	Transportation, storage, mail services	185,728.25
Kenya	SEAFORTH SHIPPING (KENYA) LTD.	Transportation, storage, mail services	47,213.63
Kenya	SEVEN FOUR EIGHT AIR SERVICES (K) L	Transportation, storage, mail services	6,731,181.54
Kenya	SGS (KENYA) LIMITED	Transportation, storage, mail services	46,126.00
Kenya	SIGINON GROUP LIMITED	Management and admin services	168,831.78
Kenya	SIGINON GROUP LIMITED	Transportation, storage, mail services	2,417,216.02
Kenya	SKA International Group LTD	Fuels and lubricants etc.	369,600.00
Kenya	SKA International Group LTD	Transportation, storage, mail services	103,300.00
Kenya	SOBOCON ASSOCIATES LIMITED	Building and maintenance services	54,212.00
Kenya Kenya	SOUTHERN SUN MAYFAIR NAIROBI SPA INFOSUV (EAST AFRICA) LIMITED	Education and training services Education and training services	31,921.84 37,643.59
Kenya	Spartan Relief Supplies Limited	Farming, fishing equipment	145,883.70
Kenya	SPEDAG INTERFREIGHT KENYA LIMITED	Transportation, storage, mail services	805,075.69
Kenya	STANDARD CHARTERED BANK OF KENYA LI	Industrial cleaning services	215,542.48
Kenya	STANDARD CHARTERED BANK OF KENYA LI	Management and admin services	37,722.89
Kenya	STANDARD CHARTERED BANK OF KENYA LI	Politics and civic affairs services	211,734.63
Kenya	STAR AVIATION INTERNATIONAL	Fuels and lubricants etc.	72,000.00
Kenya	STARCOM RESERCH AND COMPUTER CENTR	Office equipment	66,215.43
Kenya	TALHA TRANSPORT AND LOGISTICS LIMIT	Transportation, storage, mail services	619,650.00
Kenya	TANAD TRANSPORTERS LTD	Transportation, storage, mail services	384,387.41
Kenya	TASAM LOGISTICS LTD TAWAKAL TRADING COMPANY LIMITED	Transportation, storage, mail services	922,568.52 530,340.00
Kenya Kenya	TEXPLAST INDUSTRIES LTD	Transportation, storage, mail services Material handling machinery	244,320.62
Kenya	THE COMMISSIONER OF CUSTOM SERVICES	Transportation, storage, mail services	384,000.00
Kenya	THE WINDSOR GOLF AND COUNTRY CLUB	Education and training services	30,494.48
Kenya	TIBA FREIGHT FORWARDERS LTD	Transportation, storage, mail services	399,120.23
Kenya	TNS RMS EAST AFRICA LTD	Management and admin services	195,405.00
Kenya	TOTAL KENYA LTD	Fuels and lubricants etc.	114,595.95
Kenya	TOTAL KENYA LTD	Public sector related services	20,128.42
Kenya	TRADEWINDS AVIATION SERVICES LTD	Transportation, storage, mail services	80,000.00
Kenya	TRIBE HOTEL LTD.	Education and training services	40,000.00
Kenya	UDONGA GENERAL MERCHANTS	Material handling machinery	39,071.15
Kenya	UDONGA GENERAL MERCHANTS	Services industry equipment	78,003.56
Kenya	UDONGA GENERAL MERCHANTS	Transportation, storage, mail services	77,385.26
Kenya Kenya	UNDP REPRESENTATIVE IN SOMALIA UNDP REPRESENTATIVE IN SOMALIA	Management and admin services Politics and civic affairs services	131,309.35 1,002,931.94
Kenya	UNDP REPRESENTATIVE IN SOMALIA	Public order and security services	1,002,931.94
Kenya	UNDP REPRESINTATIVE IN SOMALIA	Politics and civic affairs services	70,000.00
Kenya	UNHCR SUB-OFFICE DADAAB	Public order and security services	140,591.13
Kenya	UNICEF SOMALIA DESK, NAIROBI	Politics and civic affairs services	100,000.00
Kenya	UNITED NATIONS OFFICE NAIROBI	Management and admin services	518,945.00
Kenya	UNITED NATIONS OFFICE NAIROBI	Politics and civic affairs services	449,060.73
Kenya	UNON-COMMERCIAL OPERATIONS UNIT	Politics and civic affairs services	100,000.00
Kenya	Unspecified Vendor	Food and beverage products	6,349,829.73
Kenya	UNTED NATIONS SUPPORT OFFICE IN SOM	Politics and civic affairs services	44,008.79
Kenya	UNTED NATIONS SUPPORT OFFICE IN SOM	Transportation, storage, mail services	76,558.00
Kenya	VICTORIA FURNITURES LIMITED	Furniture	176,684.01
Kenya	VICTORIA FURNITURES LIMITED	Industrial cleaning services	1,085.03
Kyrgyzetan	WAJIR VEGETABLE SUPPLIES LTD ARTO LLC	Transportation, storage, mail services Services industry equipment	52,639.29 158,066.94
Kyrgyzstan Kyrgyzstan	IGOR GUSAROV	Management and admin services	52,000.00
Kyrgyzstan	KLEN KG LLC	Services industry equipment	115,591.35
Kyrgyzstan	SOFTLINE INTERNATIONAL ,LLC	IT and communications equipment	46,384.03
,	,	4	,



Location of supplier WFP continued	Supplier name	Category description	PO value (USD)
Kyrgyzstan	TOOASHKAN LLC	Services industry equipment	42,949.50
Kyrgyzstan	Unspecified Vendor	Food and beverage products	15,936,394.89
Lao People's Democratic Republic	AAR VIENTIANE	Farming, fishing equipment	81,436.00
Lao People's Democratic Republic	Big Brother Mouse	Public sector related services	88,222.00
Lao People's Democratic Republic	BOUNNEUA EDUCATION AND SPORT	Land, building and structures	37,184.00
Lao People's Democratic Republic	DATACOM CO., LTD	IT and communications equipment	35,500.00
Lao People's Democratic Republic	Education and Sports Office of That	Land, building and structures	36,451.00
Lao People's Democratic Republic	Enterprise and Development Consulta	Management and admin services	125,445.00
Lao People's Democratic Republic	Lao Toyota Service Co. Itd	Motor vehicles and parts	31,900.00
Lao People's Democratic Republic	Luammit Transportation Service Co.	Transportation, storage, mail services	37,190.68
Lao People's Democratic Republic	NATIONAL AGRICULTURE AND FORESTRY R	Management and admin services	242,112.00
Lao People's Democratic Republic	NITTHIDA VONGSAY Plan International Laos	Transportation, storage, mail services	39,600.00
Lao People's Democratic Republic Lao People's Democratic Republic	POPULATION SERVICES INTERNATIONAL	Management and admin services Management and admin services	303,368.00 148,032.00
Lao People's Democratic Republic	Pradith Phothisane	Management and admin services	48,000.00
Lao People's Democratic Republic	Sisopha Shop	Farming, fishing equipment	78,845.33
Lao People's Democratic Republic	Sisopha Shop	Food and beverage products	8,586.19
Lao People's Democratic Republic	Thongchanh Keovandy Shop	Sports and recreational equipment	166,713.67
Lebanon	ADVANCED CAR RENTAL	Transportation, storage, mail services	111,000.00
Lebanon	All Transport Agency	Industrial cleaning services	28,000.00
Lebanon	All Transport Agency	Land, building and structures	14,000.00
Lebanon	American university Of Beirut	Education and training services	34,232.00
Lebanon	American university Of Beirut	Management and admin services	50,051.00
Lebanon	American university Of Beirut	Travel, food and lodging	3,960.00
Lebanon	Banque Libano-Française SAL	Politics and civic affairs services	2,956,286.10
Lebanon	ESCWA	Editorial, design, graphic services	4,000.00
Lebanon	ESCWA	Engineering and research services	400.00
Lebanon	ESCWA	Management and admin services	34,500.00
Lebanon	ESCWA	Motor vehicles and parts	500.00
Lebanon	ESCWA	Published products	2,600.00
Lebanon Lebanon	Group 4 security services Lebanon INCONET DATA MANAGEMENT SAL	Public order and security services	675,000.00 48,840.00
Lebanon	INFORMATION INTERNATIONAL SAL	Engineering and research services Management and admin services	147,409.00
Lebanon	Jean Nader Abdo	Management and admin services	60,000.00
Lebanon	LAND TRANSPORT INTERNATIONAL-LTI	Transportation, storage, mail services	4,128,618.33
Lebanon	Lebanese International Inspection C	Transportation, storage, mail services	158,608.96
Lebanon	M. AL KHAYAT YOUSSEF JEAN	Transportation, storage, mail services	77,325.00
Lebanon	Mediteranean Oil Shipping and Trans	Fuels and lubricants etc.	75,050.00
Lebanon	MIC1 S.A.L	Engineering and research services	180,000.00
Lebanon	PICTURA SAL	Building and maintenance services	36,282.56
Lebanon	Regus Liban SAL	Engineering and research services	18,834.00
Lebanon	Regus Liban SAL	Environmental services	178,335.36
Lebanon	Regus Liban SAL	Industrial cleaning services	29,280.00
Lebanon	Regus Liban SAL	Management and admin services	755,000.00
Lebanon	Sami Abdo Rizkallah	Management and admin services	104,020.00
Lebanon	UNITED NATIONS DEVELOPMENT	Politics and civic affairs services	104,170.74
Lebanon	Unspecified Vendor	Food and beverage products	1,962,815.79
Lebanon	VERDUN HOTELIERE 5000 S.A.L	Education and training services	198,000.00
Lesotho	ANWARY RITE VALUE DISTRIBUTORS AND ANWARY RITE VALUE DISTRIBUTORS AND	Farming, fishing equipment	47,092.74 140,631.73
Lesotho Lesotho	CONSTTEC PTY LTD	Office equipment Musical instruments and arts and crafts	56,493.48
Lesotho	DAVES CONSTRUCTION	Musical instruments and arts and crafts	91,496.00
Lesotho	Food Management Unit	Transportation, storage, mail services	301,942.32
Lesotho	Mokete One Construction	Musical instruments and arts and crafts	46,364.26
Lesotho	MPK CONSTRUCTION AND PLANT MAINTENA	Musical instruments and arts and crafts	89,870.07
Lesotho	Pride Milling Co (Pty) Ltd	Industrial manufacturing services	195,184.83
Lesotho	QUARTZ INVESTMENTS PTY LTD	Motor vehicles and parts	34,794.71
Lesotho	Senqu Construction Pty Ltd	Engineering and research services	39,975.93
Lesotho	Senqu Construction Pty Ltd	Musical instruments and arts and crafts	68,253.00
Lesotho	UNDP REPRESENTATIVE	Politics and civic affairs services	40,000.00
Liberia	AFROPA LIBERIA	Transportation, storage, mail services	44,195.80
Liberia	Associated builders and Contractors	Environmental services	73,957.66
Liberia	BROTHERS TRANSPORT SERVICES	Transportation, storage, mail services	61,740.46
Liberia	CACTUS ENTERPRISES	Transportation, storage, mail services	90,000.00
Liberia	DOCK STACKING SERVICES	Transportation, storage, mail services	49,200.00
Liberia	DUFACO TRUCKING INC	Transportation, storage, mail services	44,424.47
Liberia Liberia	EFFICIENT LOGISTIC SERVICES	Transportation, storage, mail services Public sector related services	55,151.08 100,000.00
Liberia	General Service Agency IGNATIUS N . CLAY	Public sector related services Public sector related services	122,500.00
Liberia	LIBERIA UNITED TRUCKING SERVICES IN	Transportation, storage, mail services	87,186.17
Liberia	MAWATA TRANSPORT	Transportation, storage, mail services Transportation, storage, mail services	137,933.29
Liberia	Mohammed A Kromah Transport Service	Transportation, storage, mail services Transportation, storage, mail services	61,135.40
Liberia	SAGK INTERNATIONAL INC	Building and maintenance services	59,661.50
Liberia	Seatrans Shipping & Stevedoring	Industrial cleaning services	40,437.48
Liberia	SECURITY EXPERT GUARD AGENCY OF LIB	Public order and security services	560,859.08
Liberia	SECURITY EXPERT GUARD AGENCY OF LIB	Security and safety equipment	77,138.00
Liberia	SUBAH-BELLEH ASSOCIATES	Management and admin services	115,500.00
Liberia	Total Liberia Inc	Industrial cleaning services	114,908.64
Liberia	Total Liberia Inc	Transportation, storage, mail services	100,800.00
Liberia	UNDP	Politics and civic affairs services	65,819.72
Liberia	UNDP	Public order and security services	60,409.64
Liberia	UNITED NATIONS MISSION IN LIBERIA	Fuels and lubricants etc.	7,777.43
Liberia	UNITED NATIONS MISSION IN LIBERIA	Industrial cleaning services	231,596.02
Liberia	UNITED NATIONS MISSION IN LIBERIA	Public sector related services	302,075.04



Location of supplier WFP continued	Supplier name	Category description	PO value (USD)
Liberia	UNITED NATIONS MISSION IN LIBERIA	Transportation, storage, mail services	31,376.35
Liberia	Unspecified Vendor	Food and beverage products	1,356,354.30
Liberia	VISHNU TRADING INC	Material handling machinery	76,300.00
Madagascar	AIRTEL MADAGASCAR	Politics and civic affairs services	65,945.96
Madagascar	AROUND THE WORLD-ATW	Management and admin services	36,321.50
Madagascar	Association PROESSECAL - PROFESSION	Industrial cleaning services	39,550.00
Madagascar Madagascar	Association PROESSECAL - PROFESSION MONSIEUR SAKIR HOUSSEN YANNICK MAMO	Management and admin services Transportation, storage, mail services	93,616.19 31,097.29
Madagascar	PIARALY JOULFIKAR	Transportation, storage, mail services Transportation, storage, mail services	38,004.00
Madagascar	RANDRIAMASY EMMANUEL	Transportation, storage, mail services	69,039.28
Madagascar	RAZAFINDRATAFIKA BENJAMIN FENOHERY	Transportation, storage, mail services	92,820.98
Madagascar	ROGERS INTERNATIONAL DISTRIBUTION	Transportation, storage, mail services	111,490.68
Madagascar	SOCIMEX	Motor vehicles and parts	59,791.71
Madagascar	TECHNOLOGIES & SERVICES	IT and communications equipment	47,411.38
Madagascar	TRANOMBAROTRA MAMISOA	Services industry equipment	38,675.82
Madagascar	Unspecified Vendor	Food and beverage products	4,719,746.60
Madagascar	VESTA SARL	Industrial cleaning services	22,073.57
Madagascar	VESTA SARL	Public order and security services	158,766.11
Malawi	A H Networks	Engineering and research services	56,124.16
Malawi Malawi	A S INVESTMENTS ADMARC LIMITED	Transportation, storage, mail services	369,794.69
Malawi	AIRTEL MALAWI	Transportation, storage, mail services Engineering and research services	38,578.07 76,870.83
Malawi	AIRTEL MALAWI	Politics and civic affairs services	478,825.95
Malawi	ANNIE'S LODGE	Education and training services	31,057.26
Malawi	Apex Rent A Car/Truck	Education and training services	33,911.35
Malawi	BEST SELLERS	Office equipment	35,918.75
Malawi	BEST SELLERS	Paper materials and products	4,801.08
Malawi	BEST SELLERS	Transportation, storage, mail services	20,658.04
Malawi	CENTRE FOR AGRICULTURAL RESEARCH	Management and admin services	69,925.00
Malawi	CHIKOWI INVESTMENTS	Transportation, storage, mail services	76,938.34
Malawi	CP PROPERTIES	Land, building and structures	60,750.00
Malawi	CP PROPERTIES	Transportation, storage, mail services	280,840.50
Malawi	DEMU GENERAL INVESTMENT AND CONSULT	Management and admin services	30,166.00
Malawi	DUROBLOC CONSTRUCTION AND JOINERY L	Transportation, storage, mail services	192,931.22
Malawi Malawi	EXPORT TRADING COMPANY Ltd Fermak Trading	Transportation, storage, mail services Transportation, storage, mail services	40,477.88 264,742.38
Malawi	GPY INVESTMENTS	Transportation, storage, mail services Transportation, storage, mail services	178,443.52
Malawi	GREENROOT FINANCE	Management and admin services	35,740.66
Malawi	HALL MARK CREATIONS LIMITED	Editorial, design, graphic services	44,250.74
Malawi	HALL MARK CREATIONS LIMITED	Management and admin services	100,554.79
Malawi	HOPE AND SUCCESS MERCHANTS	Transportation, storage, mail services	142,863.10
Malawi	IMAGE PRINTING WORKS	Editorial, design, graphic services	31,455.21
Malawi	IMPERIAL MANAGED LOGISTICS	Transportation, storage, mail services	1,114,000.00
Malawi	JASIYA LOGISTICS	Transportation, storage, mail services	85,176.66
Malawi	Ken Steel Engineering & General	Domestic appliances and electronics	27,739.25
Malawi	Ken Steel Engineering & General	Services industry equipment	30,513.18
Malawi	KING AND SONS A Division of Sturro	Transportation, storage, mail services	211,361.19
Malawi	LIBERTY COMMERCIAL TRANSPORTERS Mazioum Investments	Transportation, storage, mail services	39,539.12
Malawi Malawi	MBL HOLDINGS LIMITED	Management and admin services Land, building and structures	65,850.16 53,520.00
Malawi	Mike Appel and Gatto	Management and admin services	42,639.08
Malawi	MKATHA CONSTRUCTION COMPANY	Building and maintenance services	409,672.40
Malawi	MTENDE ENTERPRISES	Transportation, storage, mail services	190,484.13
Malawi	MULLI BROTHERS LIMITED	Transportation, storage, mail services	63,656.30
Malawi	National Food Reserve Agency	Transportation, storage, mail services	243,733.20
Malawi	Nationwide Transport	Transportation, storage, mail services	458,923.72
Malawi	Northern Region Transporters Associ	Transportation, storage, mail services	31,828.70
Malawi	OG PLASTIC INDUSTRIES (2008) LIMITE	Material handling machinery	178,860.57
Malawi	OMAR'S TRANSPORT	Transportation, storage, mail services	142,524.90
Malawi	PETRODA (MALAWI) LIMITED	Transportation, storage, mail services	95,780.51
Malawi	R PHIRI HAULAGE SERVICES	Transportation, storage, mail services	40,889.63
Malawi Malawi	R. GAFFAR TRANSPORT LIMITED Road Transport Operators Associatio	Transportation, storage, mail services Transportation, storage, mail services	72,229.54 357,909.62
Malawi	RUO CONSULTANTS LIMITED	Building and maintenance services	108,704.96
Malawi	SAMMY'S TRANSPORT	Transportation, storage, mail services	155,191.19
Malawi	SHIRE LIMITED	Transportation, storage, mail services	234,287.02
Malawi	SHIRECO BUILDING AND CIVIL ENGINEER	Building and maintenance services	320,144.07
Malawi	Shore Rubber Limited	Material handling machinery	375,263.74
Malawi	SIKU TRANSPORT LTD	Transportation, storage, mail services	214,940.47
Malawi	SKYBAND CORPORATION LTD	Engineering and research services	100,047.89
Malawi	STANDARD BANK	Politics and civic affairs services	466,032.04
Malawi	TENT PEG SOLUTIONS COMPANY LIMITED	Transportation, storage, mail services	44,222.05
Malawi	TOTAL MALAWI LIMITED	Fuels and lubricants etc.	79,655.48
Malawi	TOTAL MALAWI LIMITED	Transportation, storage, mail services	604,270.90
Malawi	UNDP	Politics and civic affairs services	90,313.00
Malawi	Unspecified Vendor	Food and beverage products	28,450,973.54
Malawi Malawi	URSA SECURITY INTERNATIONAL	Public order and security services	233,552.90
Malawi Malawi	URSA SECURITY INTERNATIONAL VENETIAN BLIND SPECIALISTS LTD	Security and safety equipment Material handling machinery	33,334.73 14,434.95
Malawi	VENETIAN BLIND SPECIALISTS LTD VENETIAN BLIND SPECIALISTS LTD	Transportation, storage, mail services	84,203.88
Malawi	W. CHATAMA GENERAL SUPPLIES	Transportation, storage, mail services Transportation, storage, mail services	280,202.53
Malawi	WAKTRANS	Transportation, storage, mail services	221,550.00
Malawi	WB TRUCKING	Transportation, storage, mail services	63,551.37
Malawi	Wheels & Exhaust Centre	Office equipment	14,922.33



Location of supplier WFP continued	Supplier name	Category description	PO value (USD)
Malawi	Wheels & Exhaust Centre	Transportation, storage, mail services	17,511.36
Malawi	Wilsons Transport	Transportation, storage, mail services	98,151.59
Malawi	XEROGRAPHICS LTD	IT and communications equipment	53,926.20
Malaysia	EDARAN TAN CHONG MOTOR (TENGAH) SDN	Motor vehicles and parts	50,144.57
Malaysia	GLOBE MERIDIAN AEROSPACE LTD	Transportation, storage, mail services	3,439,155.60
Malaysia	TRACTORS MATERIAL HANDLING SDN BHD	Motor vehicles and parts	44,924.14
Malaysia	Unspecified Vendor	Food and beverage products	74,912.09
Mali	Agris Sahel Services Sarl	Farming, fishing equipment	100,511.95
Mali	Agris Sahel Services Sarl	Food and beverage products	2,811.66
Mali	Agris Sahel Services Sarl	Mining and well drilling equipment	144,208.62
Mali	AMM - Agence Mali Management	Public order and security services	293,280.76
Mali	AMM - Agence Mali Management	Security and safety equipment	121,101.92
Mali	DAMCO TOGO SA	Transportation, storage, mail services	280,456.39
Mali	DIALLO BAYABA SY	Management and admin services	138,093.21
Mali	Energie du Mali SA - EDM	Public sector related services	61,708.30
Mali	ETABLISSEMENT MOUSTAPHA CISSE	Farming, fishing equipment	98,513.99
Mali	FAO-FOOD AND AGRICULTURE ORGANISATI	Healthcare services	33,041.00
Mali	GOLFA CHEICKNA	Management and admin services	40,027.01
Mali	HANAKO SARL	IT and communications equipment	52,362.41
Mali	INSTITUT NATIONAL DE LA STATISTIQU	Industrial cleaning services	59,300.36
Mali	N-XINDA-SARL	Motor vehicles and parts	99,716.93
Mali	ORANGE MALI SA	Engineering and research services	152,527.57
Mali	ORANGE MALI SA	Politics and civic affairs services	98,202.09
Mali	PYRAMIDION SCP	Engineering and research services	158,280.84
Mali	SAHEL AVIATION SERVICES	Transportation, storage, mail services	3,227,177.91
Mali	Sekou Diarra	Transportation, storage, mail services	94,739.28
Mali	SOCIETE MAIGA ABDOU ET FRERES	Transportation, storage, mail services	140,094.15
Mali	SYSTEM D'ALERTE PRECOCE	Public sector related services	100,348.32
Mali	Total Mali.S.A	Fuels and lubricants etc.	29,555.24
Mali	Total Mali.S.A	Public sector related services	1,468.23
Mali	UNICEF MALI	Politics and civic affairs services	42,567.61
Mali	UNITED NATIONS DEVELOPMENT PROGRAMM	Politics and civic affairs services	338,978.00
Mali	Unspecified Vendor	Food and beverage products	4,198,787.35
Malta	RED FUNNEL SHIPPING LTD	Industrial cleaning services	205,776.56
Malta	RED FUNNEL SHIPPING LTD	Transportation, storage, mail services	571,289.64
Malta	Training In Aid Limited	Education and training services	44,374.00
Mauritania	BOLLORE AFRICA LOGISTICS SENEGAL	Transportation, storage, mail services	52,094.70
Mauritania	DAMCO MAURITANIE SA	Transportation, storage, mail services	32,415.77
Mauritania Mauritania	ETS Ahmedou Ould Melainine	Transportation, storage, mail services	35,589.74 82,234.54
Mauritania	Ets Bah Ould Khattary Ets TIJANY & FRERES ETF	Office equipment Building and maintenance services	36,294.35
Mauritania	Ets TIJANY & FRERES ETF	Environmental services	17,130.93
Mauritania	Mauritano-Swiss Security	Public order and security services	133,544.00
Mauritania	MUTUELLE FEMININE DE SOLIDARITE D E	Industrial cleaning services	45,166.00
Mauritania	PNUD	Politics and civic affairs services	200,580.59
Mauritania	SCT SARL	Office equipment	70,034.50
Mauritania	UNICEF	Management and admin services	51,737.57
Mauritius	AIR-TEC MAURITIUS LTD.	Transportation, storage, mail services	3,561,799.24
Mauritius	Bytes Technology Group EMEA	IT and communications equipment	287,451.00
Mexico	BUHLER SA DE CV	Farming, fishing equipment	155,602.98
Mexico	Unspecified Vendor	Food and beverage products	39,759,264.50
Montenegro	Tenagnework Transport	Transportation, storage, mail services	58,470.71
Morocco	Unspecified Vendor	Food and beverage products	11,410,825.20
Mozambique	ABRANTES TRANSPORTES E OFICINAS, SO	Transportation, storage, mail services	560,201.77
Mozambique	Associacao Beira Agricultural Growt	Education and training services	87,710.00
Mozambique	BOLLORE TRANSPORT AND LOGISTICS	Transportation, storage, mail services	668,171.86
Mozambique	CALUMIAS LDA	Transportation, storage, mail services	47,652.34
Mozambique	Construa, Lda	Structures, construction components	84,321.26
Mozambique	CORREDOR DE DESENVOLVIMENTO DO NOR	Transportation, storage, mail services	666,270.00
Mozambique	East African Traders & Brokers LLC	Transportation, storage, mail services	1,984,902.80
Mozambique	GLOBAL PROCUREMENT SOLUTIONS LDA	Farming, fishing equipment	114,600.00
Mozambique	GLOBAL PROCUREMENT SOLUTIONS LDA	IT and communications equipment	102,579.00
Mozambique	GODIBA TRANSPORT	Transportation, storage, mail services	681,214.90
Mozambique	HALWICK INVESTMENTS T/A WHELSON TRA	Transportation, storage, mail services	144,540.00
Mozambique	IMAGEM ONE LDA	Editorial, design, graphic services	65,311.69
Mozambique	IMAGEM ONE LDA	Management and admin services	40,279.84
Mozambique	INSBURG AGENCIES (PVT) LIMITED T/A	Transportation, storage, mail services	326,400.50
Mozambique	INSITE LDA	Management and admin services	94,869.42
Mozambique	MAFUIA COMERCIAL LDA	Transportation, storage, mail services	77,362.86
Mozambique	MANICA FREIGHT SERVICES MOÇAMBIQUE	Transportation, storage, mail services	941,640.25
Mozambique	MIGUEL F S PEREIRA	Transportation, storage, mail services	40,927.69
Mozambique	Miruku Cooperativa de Responsabilid	Education and training services	68,406.49
Mozambique	MOVICARGO - MOVIMENTACAO DE CARGAS	Transportation, storage, mail services	35,366.43
Mozambique	MUHAMMAD ASHRAF - MAPUTO	Management and admin services	62,400.00
Mozambique Mozambique	NEWSPEED INTERNATIONAL LDA	Transportation, storage, mail services	134,640.00
Mozambique	NU AFRICA TRANSPORT LIMITED	Transportation, storage, mail services	47,651.58
Mozambique Mozambique	OLIPA ODES-ORGANIZACAO PARA O DESEN	Education and training services	30,103.68
Mozambique Mozambique	PELCRAVIA ENTERPRISES T/A STAR INTE	Transportation, storage, mail services	212,940.00
Mozambique Mozambique	PERMAR-PERITAGENS E CONFERENCIAS PERS SHOP	Transportation, storage, mail services Motor vehicles and parts	45,940.24 107.875.50
·		·	197,875.50 266,219.90
Mozambique Mozambique	PETRODA (MALAWI) LIMITED SOCIEDADE DE TERMINAIS DE MOCAMBIQU	Transportation, storage, mail services	77,318.50
Mozambique		Transportation, storage, mail services Apparel, luggage and personal care	33,362.50
Mozambique	Top Graphics, Lda Touch Publicidade S.A		134,410.46
wozamulque	TOUGHT UDIIGIUAUE S.A	Management and admin services	134,410.40



Location of supplier WFP continued	Supplier name	Category description	PO value (USD)
Mozambique	TRANSILVA, LDA	Transportation, storage, mail services	47,572.22
Mozambique	TRANSPORTADORA LEAO LIMITADA	Transportation, storage, mail services	47,582.55
Mozambique	TRANSPORTE NABILA LDA	Transportation, storage, mail services	1,518,953.40
Mozambique	TRANSPORTES CARLOS MESQUITA-LDA	Transportation, storage, mail services	1,737,548.89
Mozambique	TRANSPORTES CARLOS MIGUEL BIE	Transportation, storage, mail services	262,858.13
Mozambique	TRANSPORTES FERNANDO GONCALVES	Transportation, storage, mail services	32,353.76
Mozambique	TRANSPORTES VALY	Transportation, storage, mail services	46,885.94
Mozambique	UNICARGO LDA	Transportation, storage, mail services	275,399.90
Mozambique	UNITED NATIONS CHILDREN FUND UNICEF	Politics and civic affairs services	200,000.00
Mozambique	Unspecified Vendor	Food and beverage products	13,213,429.46
Myanmar	DAW THIN THIN	Management and admin services	600,000.00
Myanmar	LEO EXERA LIMITED	Public order and security services	120,252.00
Myanmar	LEO EXERA LIMITED	Security and safety equipment	3,672.00
Myanmar	MYANMAR INSTITUTE FOR INTEGRATED DE	Management and admin services	135,382.00
Myanmar	The Worldwide Moving Services CO	Politics and civic affairs services	32,815.38
Myanmar	U CHO OO	Management and admin services	7,725.32
Myanmar	U CHO OO	Transportation, storage, mail services	23,175.97
Myanmar	U Thein Han	Land, building and structures	5,700.00
Myanmar	U Thein Han	Transportation, storage, mail services	108,300.00
Myanmar	United Nations Development Programm	Politics and civic affairs services	47,044.00
Myanmar	Unspecified Vendor	Food and beverage products	9,761,785.38
Myanmar	ZE YAR MIN TRANSPORT	Politics and civic affairs services	75,143.06
Namibia	Unspecified Vendor	Food and beverage products	38,420.00
Nepal	ANJILA TRADE AND SUPPLIERS	Transportation, storage, mail services	91,494.49
Nepal	ASIAN TREKKING P LTD	Mining, oil and gas services	66,841.97
Nepal	Bhawani Roadways	Transportation, storage, mail services	252,325.33
Nepal	GARUD SECURITIES P. LTD GARUD SECURITIES P. LTD	Industrial cleaning services Public order and security services	38,140.42 99,031.69
Nepal	GARUD SECURITIES P. LTD	Transportation, storage, mail services	
Nepal Nepal	GET AHEAD TRADING PRIVATE LIMITED	Medical equipment	102,487.65 76,508.27
Nepal	HIMALAYAN TRANSPORT COMPANY (P.) L	Transportation, storage, mail services	64,274.64
Nepal	Institute for Integrated Developmen	Management and admin services	82,961.00
Nepal	KAPAS VIKASH SAMITI (COTTON DEVELO	Transportation, storage, mail services	35,539.35
Nepal	M A W EARTH MOVERS PVT LTD	Material handling machinery	47,319.01
Nepal	NARMA CONSULTANCY PVT. LTD.	Management and admin services	35,483.68
Nepal	NAWARANGA NIRMAN SEWA P LTD	Environmental services	56,315.61
Nepal	NEPAL ADARSHA NIRMAN COMPANY PVT.LT	Environmental services	920,401.78
Nepal	NUBRI MANASLU TREKS AND EXPEDITION	Mining, oil and gas services	26,074.68
Nepal	NUBRI MANASLU TREKS AND EXPEDITION	Transportation, storage, mail services	14,493.23
Nepal	PANDEYA DHUWANI SEWA	Transportation, storage, mail services	42,668.10
Nepal	PRACTICAL ACTION CONSULTING PVT LTD	Travel, food and lodging	67,210.44
Nepal	SHANGHAI GREENROAD INT L LOGISTICS	Transportation, storage, mail services	151,413.58
Nepal	Shivam Carriers	Transportation, storage, mail services	43,765.79
Nepal	Shree Airlines (P.) Ltd.	Transportation, storage, mail services	117,516.36
Nepal	SOBARNA NIRMAN SEWA	Environmental services	253,716.42
Nepal	SuchaDevi Order and Suppliers	Transportation, storage, mail services	83,032.85
Nepal	TRISHAKTI TRANSPORT	Mining, oil and gas services	20,829.78
Nepal	TRISHAKTI TRANSPORT	Transportation, storage, mail services	239,436.88
Nepal	UNITED NATIONS DEVELOPMENT PROGRAMM	Politics and civic affairs services	75,763.00
Nepal	Unspecified Vendor	Food and beverage products	1,164,549.36
Nepal	Yagya Dhakhwa	Management and admin services	41,930.21
Netherlands	BOLLORE LOGISTICS	Transportation, storage, mail services	50,068.71
Netherlands	Deloitte Consulting B V	Management and admin services	216,029.72
Netherlands	DENIM AIR ACMI B V	Financial and insurance services	8,693.55
Netherlands	DENIM AIR ACMI B V	Transportation, storage, mail services	153,764.08
Netherlands	HASKONINGDHV NEDERLAND B V	Management and admin services	58,883.88
Netherlands	Offshore Support Vessels 20 B V	Transportation, storage, mail services	602,974.87
Netherlands	PCCW GLOBAL B.V.	Engineering and research services	382,100.00
Netherlands	PK TRUCKS HOLLAND	Motor vehicles and parts	3,689,189.36
Netherlands	RABO INTERNATIONAL ADVISORY SERVICE	Management and admin services	32,731.41
Netherlands	RHENUS LOGISTICS NV	Transportation, storage, mail services	148,018.44
Netherlands	RICOH INTERNATIONAL B.V	IT and communications equipment	117,437.77
Netherlands	Societe Djiboutienne de Gestion du	Transportation, storage, mail services	79,699.50
Netherlands	Transityre B.V.	Motor vehicles and parts	160,294.43
Netherlands	Transityre B.V.	Transportation, storage, mail services	41,350.19
Netherlands	UNI BUSINESS CENTRE BV	Engineering and research services	72,043.50
Netherlands	UNI BUSINESS CENTRE BV	Transportation, storage, mail services	313,034.69
Netherlands	Universal Navigation Pte Ltd.	Transportation, storage, mail services	594,530.30
Netherlands	Universiteit Maastricht	Education and training services	87,622.08
Netherlands	Unspecified Vendor	Food and beverage products	10,037,045.85
Netherlands	VAN VLIET Trucks Holland B V	Material handling machinery	98,195.33
Netherlands	VAN VLIET Trucks Holland B V	Motor vehicles and parts	4,391,888.07
New Zealand	Stabicraft Marine Limited	Motor vehicles and parts	68,997.00
New Zealand	Sustainable Solutions (NZ) Ltd	Education and training services	9,000.00
New Zealand	Sustainable Solutions (NZ) Ltd	Engineering and research services	4,582.50
New Zealand	Sustainable Solutions (NZ) Ltd	IT and communications equipment	18,370.00
New Zealand	Sustainable Solutions (NZ) Ltd	Management and admin services	229,170.00
New Zealand	Sustainable Solutions (NZ) Ltd	Transportation, storage, mail services	3,440.00
New Zealand	Sustainable Solutions (NZ) Ltd TAKEFLITE SOLUTIONS LIMITED	Travel, food and lodging	2,500.00
New Zealand		Transportation, storage, mail services	107,537.77 51,049.27
Nicaragua Nicaragua	ERICK URIEL BUSTAMANTE ALFARO FUNDACION PARA EL DESARROLLO TECNOL	Transportation, storage, mail services Management and admin services	41,652.00
	ULTRANIC	Public order and security services	107,698.02
Nicaragua Nicaragua	ULTRANIC	Security and safety equipment	1,626.80
isioalayua	OLITANIO	occurry and safety equipment	1,020.60



Location of supplier WFP continued	Supplier name	Category description	PO value (USD)
Nicaragua	Unspecified Vendor	Food and beverage products	1,484,914.18
Niger	AGENCE TCHANDJI	Transportation, storage, mail services	75,485.55
Niger	AGRI-SYSTEME	Transportation, storage, mail services	43,547.42
Niger	ALLIANCES SERVICES INTER	Transportation, storage, mail services	83,389.62
Niger	ASK INFORMATIQUE	IT and communications equipment	47,141.50
Niger	BOLLORE AFRICA LOGISTICS NIGER	Motor vehicles and parts	38,619.18
Niger	Capital Finance	Politics and civic affairs services	76,512.31
Niger Niger	CELLULE NATIONALE DE COORDINATION D DAMCO BENIN	Education and training services	64,353.74 527,870.93
Niger	DAMCO TOGO SA	Transportation, storage, mail services Transportation, storage, mail services	1,092,948.40
Niger	DISPOSITIF NATIONAL DE PREVENTION E	Politics and civic affairs services	40,764.00
Niger	E.G.S. (ENTERPRISE GENERAL DE SERVI	Industrial cleaning services	67,945.06
Niger	ENT IBRAHIM ABDOUL KADER MAILAMI DR	Services industry equipment	59,712.45
Niger	ENT ILLA CHAIBOU	Building and maintenance services	39,101.80
Niger	ENTREprise EMA ET FILS	Food and beverage products	544,819.71
Niger	ENTREPRISE HAMADOU MADOUGOU	Land, building and structures	49,048.29
Niger	ETS ISSA GAMBO	Services industry equipment	329,352.51
Niger	Ets Karidjo	Domestic appliances and electronics	43,495.05
Niger	Ets Karidjo	Transportation, storage, mail services	7,051.67
Niger	Ets Zayanou Oumarou	Transportation, storage, mail services	83,389.62
Niger	GADNET SECURITE	Public order and security services	274,271.58
Niger	GADNET SECURITE	Security and safety equipment	73,551.67
Niger	IBRAHIM ABDOURAHAMANE IMPRIMERIE DE L'UNION	Transportation, storage, mail services	38,196.69
Niger		Editorial, design, graphic services	48,991.40
Niger Niger	IMPRIMERIE DE L'UNION IMPRIMERIE EXPRESS	Management and admin services Editorial, design, graphic services	87,193.53 39,610.07
Niger	IMPRIMERIE EXPRESS	Management and admin services	76,166.88
Niger	INSTITUT NATIONAL DE LA STATISTIQUE	Education and training services	89,844.11
Niger	INSTITUT NATIONAL DE LA STATISTIQUE	Public sector related services	50,314.92
Niger	ITECH CENTER	Management and admin services	41,211.20
Niger	LASDEL (Laboratoire d etudes et de	Public sector related services	41,018.20
Niger	LIBYA OIL NIGER SA	Fuels and lubricants etc.	1,037,637.97
Niger	LNTP/B SAEM	Engineering and research services	60,692.08
Niger	MAHAMADOU SALIFOU	Transportation, storage, mail services	122,992.67
Niger	NIGELEC	Public sector related services	127,166.96
Niger	ORANGE NIGER S.A.	Engineering and research services	163,876.67
Niger	SICR KOKARI	Politics and civic affairs services	76,436.37
Niger	SIMA	Management and admin services	34,458.12
Niger	SIMA	Public sector related services	64,535.53
Niger	SOCIETE CAT LOGISTICS BENIN SARL	Transportation, storage, mail services	862,857.78
Niger	SOCIETE NIGERIENNE DE SECURITE (SNS	Public order and security services	6,902.90
Niger Niger	SOCIETE NIGERIENNE DE SECURITE (SNS SONITEL	Security and safety equipment Engineering and research services	27,611.58 203,011.88
Niger	STE SHIVAM GENERAL TRADING	Distribution equipment	29,593.74
Niger	STE SHIVAM GENERAL TRADING	Office equipment	515.75
Niger	TOTAL NIGER	Transportation, storage, mail services	215,000.00
Niger	UNDP	Politics and civic affairs services	311,172.00
Niger	UNITED NATIONS HIGH COMMISSIONER FO	Politics and civic affairs services	32,613.06
Niger	Unspecified Vendor	Food and beverage products	13,201,487.41
Nigeria	A&B BAZUWA WORLDWIDE NIG LTD	Transportation, storage, mail services	34,334.80
Nigeria	Access Bank	Politics and civic affairs services	94,220.06
Nigeria	AGROLINE VENTURES LIMITED	Management and admin services	50,293.41
Nigeria	AIRTEL NETWORKS LIMITED	Engineering and research services	29,942.24
Nigeria	AIRTEL NETWORKS LIMITED	IT and communications equipment	16,930.41
Nigeria	Alhaji Mohammed Gombe & Sons Limite	Transportation, storage, mail services	113,620.30
Nigeria	AMBURSA NIGERIA LIMITED	Transportation, storage, mail services	38,369.30
Nigeria	BABAGANA BASHIR	Public sector related services Transportation, storage, mail services	94,711.92 127,897.68
Nigeria Nigeria	BABAGONI BOLORI BOLLORE AFRICA LOGISTICS	Transportation, storage, mail services Transportation, storage, mail services	44,277.12
Nigeria	CIOTECH INTEGRATED VENTURES	Motor vehicles and parts	15,071.59
Nigeria	CIOTECH INTEGRATED VENTURES	Transportation, storage, mail services	98,571.60
Nigeria	DAMCO LOGISTICS LIMITED	Transportation, storage, mail services	526,395.41
Nigeria	DIAMOND DYNAMIC OIL RESOURCES	IT and communications equipment	8,578.10
Nigeria	DIAMOND DYNAMIC OIL RESOURCES	Management and admin services	67,197.17
Nigeria	DIAMOND DYNAMIC OIL RESOURCES	Public sector related services	85,240.73
Nigeria	DORNIER AVIATION NIGERIA AIEP LTD	Transportation, storage, mail services	2,276,858.05
Nigeria	DUNOMA VENTURES LIMITED	Transportation, storage, mail services	147,742.24
Nigeria	IBRAHIM AHMED	Security and safety equipment	72,742.53
Nigeria	KUEHNE + NAGEL A/ S	Transportation, storage, mail services	194,045.64
Nigeria	MOHAMMED BUKAR CAR HIRE SERVICES	Industrial cleaning services	5,531.39
Nigeria	MOHAMMED BUKAR CAR HIRE SERVICES	Motor vehicles and parts	50,640.55
Nigeria	MOHAMMED BUKAR CAR HIRE SERVICES	Transportation, storage, mail services	144,459.89
Nigeria	MOHAMMED BUKAR CAR HIRE SERVICES	Travel, food and lodging	50,001.58 57,005.58
Nigeria	MOJO BERRY CRYSTAL LTD RAMADAN MOTORS LTD	Published products Transportation storage mail services	57,005.58 38 123 51
Nigeria Nigeria	RAMADAN MOTORS LTD SIGNAL ALLIANCE LIMITED	Transportation, storage, mail services Management and admin services	38,123.51 33,489.21
Nigeria	Supermaritime Nigeria Ltd	Transportation, storage, mail services	150,998.75
Nigeria	TYB ENTERPRISES NIG Ltd	Material handling machinery	40,191.85
Nigeria	Unspecified Vendor	Food and beverage products	35,304,447.22
Norway	A AQUA AS	Building and maintenance services	45,016.27
Norway	A AQUA AS	Services industry equipment	140,252.86
Norway	ECOCUBE AS	Land, building and structures	118,700.00
Norway	FAFO Institute for Applied Internat	Management and admin services	170,258.00
Norway	LUNNER PRODUKTER AS	IT and communications equipment	58,507.39



Location of supplier WFP continued	Supplier name	Category description	PO value (USD)
Norway	O.B. WIIK AS	Building and maintenance services	251,350.00
Norway	O.B. WIIK AS	Land, building and structures	10,432,280.80
Norway	O.B. WIIK AS	Management and admin services	4,000.00
Norway	O.B. WIIK AS	Sports and recreational equipment	59,860.00
Norway	O.B. WIIK AS	Transportation, storage, mail services	3,350.00
Norway	Tind Technologies AS	IT and communications equipment	33,859.65
Norway	W Giertsen Energy Solutions AS	Power generation machinery	45,913.84
Norway	W GIERTSEN HALL SYSTEM AS	Sports and recreational equipment	85,400.00
Norway	W GIERTSEN HALLSYSTEM AS SAUD BAHWAN AUTOMOTIVE LLC	Land, building and structures	122,108.00
Oman Oman	Unspecified Vendor	Motor vehicles and parts Food and beverage products	2,085,101.33 984,410.00
Pakistan	A. F. Ferguson & Co.	Management and admin services	76,225.70
Pakistan	Abbas Khan Transport Company	Transportation, storage, mail services	104,454.66
Pakistan	ASTRONTECH DISTRIBUTIONS	IT and communications equipment	54,576.00
Pakistan	Bilquees Bano	Management and admin services	70,609.67
Pakistan	BULLEH SHAH PACKAGING PVT LTD	Material handling machinery	89,848.88
Pakistan	CNINE INTERNATIONAL PVT LTD	Transportation, storage, mail services	114,515.60
Pakistan	FAUJI AKBAR PORTIA MARINE TERMINALS	Transportation, storage, mail services	119,285.60
Pakistan	Green Mills (PVT) LTD	Industrial manufacturing services	30,517.04
Pakistan	Gul & CO	Transportation, storage, mail services	31,821.28
Pakistan	HARIS ENTERPRISES (PVT)LTD	Public order and security services	129,208.26
Pakistan	HARIS RENT A CAR	Fuels and lubricants etc.	6,334.48
Pakistan	HARIS RENT A CAR	Transportation, storage, mail services	65,286.90
Pakistan	Haroon-ur-Rashid	Management and admin services	94,796.16
Pakistan	Humayun & Company	Transportation, storage, mail services	156,318.26
Pakistan	ISLAMABAD ELECTRICITY SUPPLY CO	Public sector related services	173,967.00
Pakistan	Jaffar Latif	Management and admin services	41,549.03
Pakistan	JAM GOODS CARRIAGE CONTRACTOR	Transportation, storage, mail services	127,304.60
Pakistan	Liaqat Ullah & Co	Security and safety equipment	44,779.14
Pakistan	M A LAND TRANSPORT COMPANY	Transportation, storage, mail services	34,719.01
Pakistan	M. ABBAS AND CO	Transportation, storage, mail services	569,635.59
Pakistan	MAB FIRE PROTECTION PVT LTD	Public order and security services	23,000.00
Pakistan	MAB FIRE PROTECTION PVT LTD	Transportation, storage, mail services	18,000.00
Pakistan	Mayani Poly Packages (PVT) LTD.	Material handling machinery	113,560.28
Pakistan	Megaplus Pakistan	IT and communications equipment	71,714.93
Pakistan	MODERN MOTORS PVT LTD	Motor vehicles and parts	46,718.34
Pakistan	MOHAMMAD IQBAL	Transportation, storage, mail services	366,102.74
Pakistan	Mr. Zahid Rasool	Management and admin services	96,869.58
Pakistan	MURAD & CO.	Transportation, storage, mail services	77,361.24
Pakistan	NASRULLAH KHAN & CO	Transportation, storage, mail services	1,121,710.33
Pakistan	Peshawar Electric Supply Company	Public sector related services	77,452.66
Pakistan	Peshawar Electric Supply Company	Transportation, storage, mail services	12,392.43
Pakistan	Poly Pack (pvt) Ltd	Material handling machinery	369,736.72
Pakistan	QURESHI FLOUR MILL	Industrial manufacturing services	68,218.34
Pakistan	RANA YASIR IFTIKHAR CONSTRUCTION CO	Transportation, storage, mail services	492,980.61
Pakistan	SECURITY AND MANAGEMENT SERVICES PV	Public order and security services	676,495.81
Pakistan	SECURITY AND MANAGEMENT SERVICES PV	Transportation, storage, mail services	136,848.53
Pakistan	Shabbir Ahmed	Transportation, storage, mail services	221,044.62
Pakistan Pakistan	Sharif International Shell Pakistan Limited - KARACHI	Power generation machinery	82,529.41
	Shell Pakistan Limited - KARACHI Shell Pakistan Limited - KARACHI	Fuels and lubricants etc.	27,813.81
Pakistan Pakistan		Public sector related services Transportation, storage, mail services	18,542.54
Pakistan	Shell Pakistan Limited - KARACHI SINDH GREEN LOGISTICS	Transportation, storage, mail services	28,431.90 39,429.33
Pakistan	SUPERNET LIMITED	Engineering and research services	50,206.41
Pakistan	THE AGA KHAN UNIVERSITY	Management and admin services	1,635,252.16
Pakistan	U C C PRIVATE LIMITED	Building and maintenance services	909,211.77
Pakistan	UNDP Pakistan	Politics and civic affairs services	206,111.26
Pakistan	UNITED BANK LIMITED	Politics and civic affairs services	495,902.76
Pakistan	UNITED HUMAN RESOURCE SERVICES (PVT	Industrial cleaning services	38,898.45
Pakistan	UNITED TRANSPORT SERVICES	Fuels and lubricants etc.	9,371.58
Pakistan	UNITED TRANSPORT SERVICES	Motor vehicles and parts	28,202.66
Pakistan	UNITED TRANSPORT SERVICES	Transportation, storage, mail services	39,425.06
Pakistan	Unspecified Vendor	Food and beverage products	34,640,262.10
Pakistan	WHOPPER PRIVATE LIMITED	Motor vehicles and parts	88,537.60
Pakistan	WHOPPER PRIVATE LIMITED	Transportation, storage, mail services	140,315.76
Panama	ARLAS SHIPPING COMPANY INTERNATIONA	Transportation, storage, mail services	603,933.44
Panama	CABLE & WIRELESS PANAMA S.A.	Engineering and research services	39,000.00
Panama	Deloitte Consultores SA	Financial and insurance services	33,000.00
Panama	DHL GLOBAL FORWARDING	Transportation, storage, mail services	132,385.87
Panama	Fundacion Ciudad Del Saber	Management and admin services	269,500.00
Panama	Fundacion Logistica Humanitaria	Security and safety equipment	33,700.00
Panama	KRYSTAL LOGISTICS PANAMA	Transportation, storage, mail services	68,162.08
Panama	PRIMER GRUPO DE SEGURIDAD TOTAL S A	Industrial cleaning services	12,400.00
Panama	PRIMER GRUPO DE SEGURIDAD TOTAL S A	Public order and security services	59,424.92
Panama	STALWART SHIPPING INC.	Transportation, storage, mail services	886,592.83
Panama	Suplidores Zona Libre SA	Material handling machinery	35,000.00
Papua New Guinea	AGILITY LIMITED	Transportation, storage, mail services	83,891.95
Paraguay	PROGRAMA DE LAS NACIONES UNIDAS PAR	Industrial cleaning services	57,161.10
Paraguay	Unspecified Vendor	Food and beverage products	116,952.00
Peru	UNITED NATIONS DEVELOPMENT PROGRAMM	Politics and civic affairs services	84,487.54
Peru	VELASCO ALBURQUEQUE NELLY LAURA	Management and admin services	84,458.18
Philippines	BOLLORE LOGISTICS PHILIPPINES INC	Transportation, storage, mail services	75,018.75
Philippines	BRAIN TRUST: KNOWLEDGE AND OPTIONS	Management and admin services	117,727.86
Philippines	DEVELOPMENT ACADEMY OF THE PHILIPPI	Management and admin services	139,054.12



Location of supplier WFP continued	Supplier name	Category description	PO value (USD)
Philippines	DOT AND PIXEL CORPORATION	Management and admin services	109,289.62
Philippines	GEM STATIONERY, INC	Domestic appliances and electronics	42,022.04
Philippines	GRAINPRO PHILIPPINESS, INC	Farming, fishing equipment	73,000.00
Philippines	GRAINPRO PHILIPPINESS, INC	Services industry equipment	95,000.00
Philippines	HOLY TRINITY COLLEGE OF GENERAL SAN	Management and admin services	59,891.53
Philippines	INNOVE COMMUNICATIONS, INC	Engineering and research services	31,700.00
Philippines	JUSTIC CORPORATION	Services industry equipment	64,159.77
Philippines	LEAVIL TRUCKING SERVICES	Transportation, storage, mail services	53,337.25
Philippines	LUMINA VENTURES	Management and admin services	70,676.52
Philippines	MEDICAL GALLERY TRADING CO	Sports and recreational equipment	161,595.18
Philippines	MODUDRIVE INDUSTRIAL CORPORATION	Material handling machinery	33,631.82
Philippines	MODUDRIVE INDUSTRIAL CORPORATION	Services industry equipment	127,995.87
Philippines	Pilipinas Shell Petroleum Corporati	Fuels and lubricants etc.	32,658.52
Philippines	Pilipinas Shell Petroleum Corporati	Public sector related services	2,302.85
Philippines	PRIME WORLDWIDE PAPER PACKAGING COR	Material handling machinery	37,052.79
Philippines	RIZAL COMMERCIAL BANKING CORPORATIO	Food and beverage products	830.74
Philippines	RIZAL COMMERCIAL BANKING CORPORATIO	Management and admin services	206,993.72
Philippines	RIZAL COMMERCIAL BANKING CORPORATIO	Public sector related services	33,469.68
Philippines	RIZAL COMMERCIAL BANKING CORPORATIO	Travel, food and lodging	7,047.79
Portugal	Unspecified Vendor	Food and beverage products	3,097,864.00
Republic of Moldova	VALAN INTERNATIONAL CARGO CHARTER	Financial and insurance services	24,000.00
Republic of Moldova	VALAN INTERNATIONAL CARGO CHARTER		3,559,900.00
Romania		Transportation, storage, mail services	
Russian Federation	Unspecified Vendor Kamaz Foreign Trade Company Incorpo	Food and beverage products Motor vehicles and parts	31,417,101.40 430,927.38
	9 , , ,	Motor vehicles and parts	
Russian Federation	OJSC NIZHNEVARTOVSKAVIA	Financial and insurance services	2,279.74
Russian Federation	OJSC NIZHNEVARTOVSKAVIA	Transportation, storage, mail services	94,248.26
Russian Federation	The Federal State Establishment Age	Transportation, storage, mail services	500,000.00
Russian Federation	Unspecified Vendor	Food and beverage products	59,901,787.55
Russian Federation	UTair Aviation PJSC	Transportation, storage, mail services	420,872.00
Rwanda	BECOT MULTISERVICES CO LTD	Material handling machinery	61,595.70
Rwanda	EQUITY BANK RWANDA LIMITED	Politics and civic affairs services	106,462.65
Rwanda	I AND M BANK RWANDA LTD	Politics and civic affairs services	50,000.00
Rwanda	KK SECURITY	Public order and security services	48,481.32
Rwanda	KK SECURITY	Transportation, storage, mail services	34,227.65
Rwanda	KOBIL PETROLEUM RWANDA LTD	Fuels and lubricants etc.	67,867.02
Rwanda	MASS HANDLERS LIMITED	Industrial cleaning services	76,626.42
Rwanda	MTNRWANDACELL S.A.R.L	Engineering and research services	46,570.99
Rwanda	MUKAKIMENYI EMMERANCE	Transportation, storage, mail services	141,711.95
Rwanda	NIYIBIZI Gaston	Transportation, storage, mail services	103,684.23
Rwanda	PRESTIGE SERVICES COMPANY LTD	Industrial cleaning services	47,144.41
Rwanda	SONARWA SA	Management and admin services	288,000.00
Rwanda	T.H.S General Scales Services Rwand	Laboratory and testing equipment	30,011.51
Rwanda	UNDP RWANDA	Politics and civic affairs services	93,987.00
Rwanda	Unspecified Vendor	Food and beverage products	10,972,080.53
Senegal	Atcom Arabian Technology and Commun	IT and communications equipment	29,273.00
Senegal	CONSORTIUM POUR LA RECHERCHE ECONOM	Management and admin services	34,183.26
Senegal	DELOITTE SENEGAL SA	Financial and insurance services	86,622.00
Senegal	HOTEL NOVOTEL	Education and training services	87,025.89
Senegal	PHOENIX SENEGAL	Public order and security services	35,268.20
Senegal	SENELEC	Public sector related services	53,345.67
Senegal	SONATEL	Engineering and research services	253,217.48
Senegal	TERROU-BI	Education and training services	46,458.69
Senegal	TOTALFINA ELF Senegal SA	Fuels and lubricants etc.	35,740.94
Senegal	Unspecified Vendor	Food and beverage products	276,046.05
Senegal	VIGASSISTANCE SA	Public order and security services	260,139.47
Sierra Leone	A A. Enterprises Limited	Furniture	59,094.83
Sierra Leone	Atlas Communication Pcs Ltd	Engineering and research services	32,307.72
Sierra Leone	BOKUM ENTERPRISE	Transportation, storage, mail services	114,274.04
Sierra Leone	Business Equip. & Services Ltd	Office equipment	31,739.50
Sierra Leone	CTG GLOBAL MANAGED SERVICES DMCC	Transportation, storage, mail services	694,457.47
Sierra Leone	FORTUNE ELECTRICAL	Electrical systems components	31,219.59
Sierra Leone	Freetown Terminal Limited	Transportation, storage, mail services	123,826.04
Sierra Leone	JIF CONSTRUCTION AND GENERAL SERVIC	Building and maintenance services	58,075.60
Sierra Leone	JIF CONSTRUCTION AND GENERAL SERVIC	Environmental services	40,532.00
Sierra Leone	MAERSK SIERRA LEONE LTD.	Transportation, storage, mail services	35,367.99
Sierra Leone	NP SL Ltd	Fuels and lubricants etc.	324,155.53
Sierra Leone	PENDRAX SECURITY (SL) LTD	Public order and security services	155,172.42
Sierra Leone	SAROVA CLEARING AND FORWARDING AGEN	Transportation, storage, mail services	40,054.68
Sierra Leone	Sierra Construction Systems Ltd	Management and admin services	67,000.00
Sierra Leone	UNITED NATIONS DEVELOPMENT PROGRAMM	Politics and civic affairs services	
			171,032.53
Sierra Leone	UNITED NATIONS DEVELOPMENT PROGRAMM	Public order and security services	82,112.86
Sierra Leone	Unspecified Vendor	Food and beverage products	283,149.05
Sierra Leone	VERSATILE AIR SERVICES LIMITED	Transportation, storage, mail services	56,000.00
Singapore	KING AND SONS A Division of Sturro	Transportation, storage, mail services	40,876.51
Singapore	MACS MARITIME CARRIER SHIPPING PTE,	Transportation, storage, mail services	217,538.27
Singapore	Offshore Support Vessels 12 PTE LTD	Transportation, storage, mail services	412,513.75
Singapore	One Hour Translation International	Management and admin services	51,500.00
Singapore	PROTEUS TECHNOLOGIES SINGAPORE PTE	Management and admin services	411,000.00
Singapore	SCAN GLOBAL LOGISTICS	Transportation, storage, mail services	167,697.17
Singapore	TIGERSPIKE PTE LTD	Management and admin services	64,000.00
Singapore	Universal Navigation Pte Ltd.	Transportation, storage, mail services	1,457,719.80
Slovakia	INNOVATRICS	IT and communications equipment	169,191.26
Somalia	ABDI AHMED YUSUF	Management and admin services	33,750.00
Somalia	ABDIWALI ALI TAAR	Management and admin services	129,228.00



Location of supplier WFP continued	Supplier name	Category description	PO value (USD)
Somalia	Ahmed Ismail Hussein	Management and admin services	108,300.00
Somalia	AL KHADAR CONSTRUCTION AND CONTRACT	Public order and security services	69,335.20
Somalia	AL NASAR TRADING	Transportation, storage, mail services	66,600.00
Somalia	Al Nur Transportation & Shipping C	Transportation, storage, mail services	81,160.00
Somalia	AL RASHAD SHIPPING AGENCY	Politics and civic affairs services	30,940.58
Somalia	AL RASHAD SHIPPING AGENCY	Transportation, storage, mail services	498,110.16
Somalia	ALBASHID CONSTRUCTION COMPANY	Environmental services	122,521.00
Somalia	ALNOOR ALMUSTAQEEM GENERAL TRADING	Transportation, storage, mail services	957,279.16
Somalia	ASAL TRADING & CONSTRUCTION CO.	Transportation, storage, mail services	36,000.00
Somalia	ATLANTEAN SOMALIA LIMITED	Management and admin services	84,600.00
Somalia	awad group of transportation	Transportation, storage, mail services	179,000.00
Somalia	BAHCHU TRADING COMPANY LTD	Transportation, storage, mail services	766,648.20
Somalia	BANADIR GATE SHIPPING PTE LTD	Transportation, storage, mail services	49,436.52
Somalia	BENADIR ELECTRIC COMPANY	Public sector related services	156,000.00
Somalia	CITY SECURITY GROUP	Public order and security services	42,390.00
Somalia	DALMAR FUEL COMPANY	Fuels and lubricants etc.	415,100.00
Somalia	DANISH REFUGEE COUNCIL	Travel, food and lodging	36,400.00
Somalia	FAA CO LTD	Transportation, storage, mail services	107,474.85
Somalia	FARAH ADAN ISMAIL	Transportation, storage, mail services	30,000.00
Somalia	FAVORI LIMITED LIABILITY COMPANY	Transportation, storage, mail services	497,148.00
Somalia	GALLAD SHIPPING, CLEARANCE AND	Transportation, storage, mail services	248,212.80
Somalia	IBCO GENERAL TRADING AND CLEARANCE	Transportation, storage, mail services	554,500.24
Somalia	INTEGRATED LOGISTICS SOLUTIONS INC.	Transportation, storage, mail services	180,000.00
Somalia	JAKLINE COMPANY LTD	Transportation, storage, mail services	30,307.65
Somalia	KAFI BROTHERS' CONTRACTING TRADING	Building and maintenance services	49,081.95
Somalia	KEYD ABDILLAHI HANDULE	Transportation, storage, mail services	475,042.87
Somalia	LUSIDLE PETROLEUM AND LOGISTICS LTD	Transportation, storage, mail services	278,595.07
Somalia	MINISTRY OF FINANCE - PUNTLAND	Transportation, storage, mail services	75,600.00
Somalia	NUR HASSAN IMAN	Management and admin services	238,000.00
Somalia	NUR HASSAN IMAN	Public order and security services	188,200.00
Somalia	NUR HASSAN IMAN	Security and safety equipment	361,070.00
Somalia	Nuurshil Construction, clearance an	Transportation, storage, mail services	598,027.17
Somalia	Olympic Aran General Trading LLC	Transportation, storage, mail services	168,350.32
Somalia	OMER ALI DUALEH and CO	Transportation, storage, mail services	242,926.83
Somalia	PHYSICAL RISK SOLUTIONS	Public order and security services	180,939.07
Somalia	SAAFI LOGISTICS COMPANY	Environmental services	98,768.00
Somalia	SAAFI SECURITY COMPANY	Public order and security services	91,741.00
Somalia	SAGAL GENERAL TRADING COMPANY	Transportation, storage, mail services	485,436.26
Somalia	SCORPIO TELECOMMUNICATIONS LTD	Transportation, storage, mail services	229,690.29
Somalia	SKY BOSASO SHIPPING AGENCY	Transportation, storage, mail services	232,188.85
Somalia	SOMALI OPTICAL NETWORKS	Transportation, storage, mail services	60,000.00
Somalia	SOMALI SECURITY SERVICE	Public order and security services	39,325.00
Somalia	SPU CENTRAL MANAGEMENT UNIT-PUNTLAN	Public order and security services	82,120.00
Somalia	STAR AVIATION INTERNATIONAL	Fuels and lubricants etc.	161,000.00
Somalia	STAR GROUP OF COMPANIES	Fuels and lubricants etc.	38,100.00
Somalia	TARGET GENERAL SERVICE LIMITED	Transportation, storage, mail services	94,493.85
Somalia	TERMIPEST LTD	Transportation, storage, mail services	61,400.80
Somalia	YASSIN SHIPPING AGENCY & CONTRACTIN	Transportation, storage, mail services	154,836.00
South Africa	4P LOGISTICAL SOLUTIONS PTY LTD	Transportation, storage, mail services	469,543.31
South Africa	Advanced Aviation Logistics South A	Financial and insurance services	14,982.94
South Africa	Advanced Aviation Logistics South A	Transportation, storage, mail services	447,684.32
South Africa	AFNET DURBAN PTY LTD	Transportation, storage, mail services	696,135.50
South Africa	ATLANTIS CORPORATE TRAVEL (PTY) LTD	Education and training services	35,087.72
South Africa	ATMOSPHERIC AND ENVIRONMENTAL RESEA	Management and admin services	173,157.82
South Africa	BOLLORE TRANSPORT AND LOGISTICS SOU	Transportation, storage, mail services	651,234.99
South Africa	BUHLER (Pty) Ltd	Farming, fishing equipment	130,495.00
South Africa	CENTRAL AFRICAN ROAD SERVICES PTY L	Transportation, storage, mail services	181,402.98
South Africa	CHEMETRIX PTY LTD	Transportation, storage, mail services	195,043.18
South Africa	CMC NETWORKS (PTY) LTD	Engineering and research services	44,677.19
South Africa	Economic Policy Research Institute	Editorial, design, graphic services	22,268.38
South Africa	Economic Policy Research Institute	Industrial cleaning services	48,469.05
South Africa	Economic Policy Research Institute	Management and admin services	229,658.30
South Africa	FGW GENERATORS PTY LTD	IT and communications equipment	35,547.00
South Africa	FGW GENERATORS PTY LTD	Power generation machinery	38,068.00
South Africa	FIELDSPACE PROPERTY MANAGERS	Management and admin services	198,245.61
South Africa	Hanlou Vervoer	Transportation, storage, mail services	73,195.10
South Africa	IMPERIAL MANAGED LOGISTICS	Transportation, storage, mail services	56,392.32
South Africa	Intertek Testing Services SA	Engineering and research services	136,700.00
South Africa	Intertek Testing Services SA	Services industry equipment	62,701.75
South Africa	JOEDA CONSULTING	Management and admin services	36,200.00
South Africa	KEMPSTON LOGISTICS	Transportation, storage, mail services	255,371.78
South Africa	MANICA SOUTH AFRICA (PTY) LTD	Transportation, storage, mail services	39,271.05
South Africa	MEN AND MANAGEMENT CONSULTING (PTY)	Management and admin services	47,200.00
South Africa	MORENA CORPORATE SERVICES (PTY) LTD	Industrial cleaning services	32,304.14
South Africa	MTN SERVICES PROVIDER (PTY) LIMITED	Engineering and research services	28,176.85
South Africa	MTN SERVICES PROVIDER (PTY) LIMITED	IT and communications equipment	54,385.97
South Africa	NATIONAL AIRWAYS CORPORATION (PTY)	Financial and insurance services	12,401.17
South Africa	NATIONAL AIRWAYS CORPORATION (PTY)	Transportation, storage, mail services	3,938,030.32
South Africa	NET 1 APPLIED TECHNOLOGIES SA PTY L	Public sector related services	289,587.50
South Africa	ONCOURSE LOGISTICS T/A LOGISTICS MA	Transportation, storage, mail services	546,439.83
South Africa	PAGE CLOSE PROPS 2 CC T A LOADMASTE	Transportation, storage, mail services	245,385.00
South Africa	SEE ME TRANSPORT	Transportation, storage, mail services	272,802.94
South Africa	SERETH LOGISTICS PTY LTD	Transportation, storage, mail services	41,769.24
South Africa	SERVEST SECURITY A DIVISION OF SERV	Public order and security services	164,817.05
			. 54,611.00



Location of supplier WFP continued	Supplier name	Category description	PO value (USD)
South Africa	SOLENTA AVIATION (PTY) LTD	Financial and insurance services	133,865.34
South Africa	SOLENTA AVIATION (PTY) LTD	Transportation, storage, mail services	1,602,744.00
South Africa	Sterling Export Corporation	Power generation machinery	63,542.00
South Africa South Africa	SUPERLINKS A DIVISON OF SUPER GROUP TELKOM SA	Transportation, storage, mail services Engineering and research services	702,337.81 43,951.21
South Africa	TRANS TECH LOGISTICS PTY LTD	Transportation, storage, mail services	1,359,938.16
South Africa	VODACOM PTY LTD	Engineering and research services	58,601.62
South Africa	VULKAN AIR PTY LTD	Transportation, storage, mail services	57,000.00
South Sudan	ABBARCI DARFUR UNITED TRANSPORTERS	Transportation, storage, mail services	705,534.06
South Sudan	ABEM INDUSTRY PLC	Material handling machinery Transportation, storage, mail services	381,001.40 336,542.15
South Sudan South Sudan	AFRICAN HOPE TRADING CO LTD AFRICAN PETROLEUM COMPANY LIMITED	Fuels and lubricants etc.	2,130,000.00
South Sudan	AGAB TRADING AND INVESTMENTCO. LTD	Motor vehicles and parts	60,000.00
South Sudan	AIR TOTAL INTERNATIONAL	Fuels and lubricants etc.	4,048,536.58
South Sudan	ALHAMADA LOGISTICS INTERNATIONAL CO	Transportation, storage, mail services	208,000.00
South Sudan	AMEN INVESTMENT GROUP LIMITED	Building and maintenance services	792,093.00
South Sudan	AMOO HOLDINGS INTERNATIONAL LTD	Transportation, storage, mail services	1,927,426.65
South Sudan South Sudan	ASAL GENERAL TRADING COMPANY LTD ASMARA F5 INDUSTRIAL LTD	Transportation, storage, mail services	143,074.30 67,550.00
South Sudan	ASMARA F5 INDUSTRIAL LTD	Food and beverage products Transportation, storage, mail services	10,500.00
South Sudan	AWALE ENTERPRISES LIMITED	Transportation, storage, mail services	513,513.72
South Sudan	AWALE TRANSPORTERS LTD	Transportation, storage, mail services	96,375.00
South Sudan	B AND S GROUP OF COMPANIES LIMITED	Fuels and lubricants etc.	38,769.78
South Sudan	B AND S GROUP OF COMPANIES LIMITED	Transportation, storage, mail services	1,862,577.88
South Sudan	BABUH FREIGHTERS	Transportation, storage, mail services	138,988.50
South Sudan	BAGUMA AND SONS (U) LTD BAHCHU TRADING CO. LTD	Transportation, storage, mail services	997,804.63
South Sudan South Sudan	BAHCHO TRADING CO. LTD Beza Consulting Engineers PLC	Transportation, storage, mail services Building and maintenance services	111,288.80 301,200.00
South Sudan	BHAVANAA ENTERPRISES LTD	Security and safety equipment	89,668.95
South Sudan	BOUCH TRANSPORTATION	Transportation, storage, mail services	34,875.00
South Sudan	CYERDIT COMPANY LTD	Transportation, storage, mail services	60,000.00
South Sudan	DAISY GENERAL TRADING CO. LTD	Transportation, storage, mail services	305,531.10
South Sudan	DALBIT INTERNATIONAL LTD.	Fuels and lubricants etc.	3,058,565.00
South Sudan	DE LA RUE CURRENCY AND SECURITY PRI	Editorial, design, graphic services	88,422.47
South Sudan South Sudan	DELTA GENERAL TRADING LTD DMS AFRICA LTD	Transportation, storage, mail services Land, building and structures	410,745.00 326,310.24
South Sudan	Eagle Enterprise Company Limited	Transportation, storage, mail services	292,800.00
South Sudan	EQUITY LOGISTICS LTD	Transportation, storage, mail services	90,176.10
South Sudan	Finejet Africa Holdings Limited	Fuels and lubricants etc.	6,188,958.13
South Sudan	FOOD AND AGRICULTURE ORGANIZATION O	Politics and civic affairs services	100,000.00
South Sudan	FORCIER CONSULTING LTD	Management and admin services	992,406.00
South Sudan	FORKS AND FINGERS RESTAURANT AND CL	Industrial cleaning services	257,761.50
South Sudan South Sudan	FORKS AND FINGERS RESTAURANT AND CL GALAXY STAR INTERNATIONAL LIMITED	Transportation, storage, mail services Politics and civic affairs services	12,000.00 662,183.51
South Sudan	GANDAY GENERAL TRADING AND TRANSPOR	Transportation, storage, mail services	64,581.10
South Sudan	GIETH TRANSPORT CO LTD	Transportation, storage, mail services	229,259.10
South Sudan	GREAT UPPER NILE COMPANY	Transportation, storage, mail services	134,976.59
South Sudan	HAFSA TRADING CO. LTD	Transportation, storage, mail services	33,229.60
South Sudan	HIGSADE TRANSPORTERS COMPANY LIMIT	Transportation, storage, mail services	78,642.29
South Sudan	HILTON CONSTRUCTION COMPANY LIMITED	Building and maintenance services	86,916.10
South Sudan South Sudan	Inter-Port Holding Ltd INTERNATIONAL COMMITEE OF THE RED C	Transportation, storage, mail services Transportation, storage, mail services	35,683.58 185,328.00
South Sudan	International Organisation for Migr	Politics and civic affairs services	521,759.95
South Sudan	International Organisation for Migr	Transportation, storage, mail services	258,802.11
South Sudan	K.K TRANSPORTERS LIMITED	Transportation, storage, mail services	1,146,224.61
South Sudan	Kahia Transporters Ltd	Transportation, storage, mail services	4,311,003.80
South Sudan	KARKAR TRANSPORT CO. LTD.	Transportation, storage, mail services	34,350.00
South Sudan	KENSOS GENERAL TRADING AND TRANSPOR	Transportation, storage, mail services	140,971.15
South Sudan South Sudan	KOMASI COMPANY LIMITED LINO STATIONERS AFRICA LIMITED	Structures, construction components Paper materials and products	30,350.00 56,317.22
South Sudan	Loid Investments Ltd	Transportation, storage, mail services	1,272,202.35
South Sudan	LUQMAN PETROLEUM CO LIMITED	Fuels and lubricants etc.	1,806,960.00
South Sudan	LUSIDLE PETROLEUM & LOGISTICS LTD	Transportation, storage, mail services	209,417.98
South Sudan	MAILEEK TRANSPORTERS LIMITED	Transportation, storage, mail services	55,592.88
South Sudan	MALIYA MUNGU EXTRA	Transportation, storage, mail services	680,685.06
South Sudan	MARIDI INVESTMENT LIMITED	Transportation, storage, mail services	73,680.72
South Sudan South Sudan	MARTIN WANI MICHAEL Mason Consult Ltd	Management and admin services IT and communications equipment	84,000.00 84,870.00
South Sudan	MER TRADING AND SERVICES CO LTD	Transportation, storage, mail services	178,313.10
South Sudan	MESCO LTD	Building and maintenance services	112,368.50
South Sudan	MESCO LTD	Land, building and structures	36,520.95
South Sudan	MOHAMED AHMED WIDATALLA ELNEEL	Transportation, storage, mail services	30,368.15
South Sudan	NATIONAL OIL ETHIOPIA	Fuels and lubricants etc.	6,500,000.00
South Sudan	NEW SIGNATURE CO. LTD	Transportation, storage, mail services	175,560.00
South Sudan	NILE BARGES FOR RIVER TRANSPORT CO	Transportation, storage, mail services	365,746.66 54,836.10
South Sudan South Sudan	OLAD MAN LOGISTICS LIMITED OMASKI SAI INFRA CO LTD	Transportation, storage, mail services Land, building and structures	54,836.10 331,230.00
South Sudan	PAN AFRICAN BUSSINESS ENTERPRISES L	Transportation, storage, mail services	294,000.00
South Sudan	PAUL CRAEMER GMBH	Material handling machinery	140,658.17
South Sudan	POLYSACK LIMITED	Material handling machinery	464,909.20
South Sudan	REAL SOLUTION INDUSTRY LIMITED	Motor vehicles and parts	60,000.00
South Sudan	REDCO COMPANY LIMITED	Building and maintenance services	643,183.34
South Sudan	REDCO COMPANY LIMITED	Land, building and structures	104,718.40
South Sudan	REGIONAL ROAD TRANSPORT LTD	Transportation, storage, mail services	189,450.38



Location of supplier WFP continued	Supplier name	Category description	PO value (USD)
South Sudan	RELIEFLINE AFRICA LTD	Land, building and structures	90,995.77
South Sudan	RELIEFLINE AFRICA LTD	Material handling machinery	7,723.15
South Sudan	RENAULT TRUCKS S.A.S.	Motor vehicles and parts	73,924.32
South Sudan	ROLE MODEL LOGISTICS LTD	Transportation, storage, mail services	4,869,093.95
South Sudan South Sudan	Ropani International Royal Enterprises Limited	Transportation, storage, mail services	1,452,511.53
South Sudan	Samad Trading Company Limited	Transportation, storage, mail services Transportation, storage, mail services	30,007.20 530,104.40
South Sudan	Science Semu/Wanos Building Materia	Printing, photo and AV equipment	23,556.22
South Sudan	Science Semu/Wanos Building Materia	Services industry equipment	290,498.02
South Sudan	SHEARGOLD LTD.	Building and maintenance services	63,693.30
South Sudan	SHEARGOLD LTD.	IT and communications equipment	57,996.16
South Sudan	SIMON FOR MULTIACTIVITIES CO. LTD	Transportation, storage, mail services	256,613.72
South Sudan	SOLUTION QUICK SERVICE CO. LTD	Transportation, storage, mail services	408,672.00
South Sudan	TARAN TRANSPORT CO LTD	Transportation, storage, mail services	2,305,017.79
South Sudan	TASAM LOGISTICS LTD	Transportation, storage, mail services	43,430.00
South Sudan South Sudan	TASLIM TRANSPORT LTD TEXPLAST INDUSTRIES LTD	Transportation, storage, mail services Material handling machinery	1,803,026.15 444,500.00
South Sudan	TIBA FREIGHT FORWARDERS LTD	Transportation, storage, mail services	76,043.35
South Sudan	TLHA KY INTERNATIONAL FOR TRADE & I	Transportation, storage, mail services	94,282.30
South Sudan	TONJA FOR TRADING AND INVESTMENT LT	Transportation, storage, mail services	237,386.10
South Sudan	TRISTAR TRANSPORT L L C	Fuels and lubricants etc.	6,349,835.03
South Sudan	Trojan Enterprises (South Sudan) Lt	Fuels and lubricants etc.	56,400.00
South Sudan	Trojan Enterprises (South Sudan) Lt	Transportation, storage, mail services	424,667.67
South Sudan	TWINWAY LOGISTICS COMPANY LTD	Transportation, storage, mail services	289,418.48
South Sudan	UBA investment co. Ltd.	Transportation, storage, mail services	312,224.54
South Sudan	UDONGA GENERAL MERCHANTS	Material handling machinery	128,974.48
South Sudan	UDONGA GENERAL MERCHANTS	Motor vehicles and parts	259.73
South Sudan	UNDP REP IN South Sudan - Juba	Politics and civic affairs services	472,935.18
South Sudan	UNITED NATIONS MISSION IN SOUTH	Fuels and lubricants etc. Public sector related services	301,727.48
South Sudan South Sudan	UNITED NATIONS MISSION IN SOUTH VAN VLIET Trucks Holland B V		15,140.43
South Sudan	W S TRANSPORT	Motor vehicles and parts Transportation, storage, mail services	177,524.07 224,153.00
South Sudan	WANDA FOR TRADING AND CONSTRUCTION	Transportation, storage, mail services	463,514.85
South Sudan	Warrior Security International Limi	Public order and security services	1,402,760.70
South Sudan	Warrior Security International Limi	Security and safety equipment	2,197,922.60
South Sudan	Win Hi Tech Trade and Engineering C	Building and maintenance services	36,439.20
South Sudan	Win Hi Tech Trade and Engineering C	Land, building and structures	114,670.00
South Sudan	WOL ENGINEERING WORKERS CO. LIMITED	Transportation, storage, mail services	35,400.00
South Sudan	YAR ALEC FOR TRANSPORT Co	Politics and civic affairs services	43,940.00
South Sudan	YAR ALEC FOR TRANSPORT Co	Transportation, storage, mail services	1,822,699.16
South Sudan	ZAM ZAM ENTERPRISES LTD	Transportation, storage, mail services	313,013.64
South Sudan	ZENITH GENERAL ENGINEERING CO LTD	Building and maintenance services	301,120.00
Spain	BERGE MARITIMA S.L.	Building and maintenance services	45,043.38
Spain	BERGE MARITIMA S.L.	Transportation, storage, mail services	109,331.94
Spain	Damco Spain S.L	Transportation, storage, mail services	379,956.11
Spain Spain	DUNNAGE CANARIAS SL FUNDACION DARA INTERNACIONAL	Material handling machinery Management and admin services	88,729.10 524,793.00
Spain	PALETS ARINAGA S L	Material handling machinery	76,906.35
Spain	SILOS CANARIOS S.A.U	Transportation, storage, mail services	54,267.80
Sri Lanka	AB SECURITAS (PVT) LTD	Public order and security services	30,843.00
Sri Lanka	Agribusiness Centre	Food and beverage products	64,500.00
Sri Lanka	ELECTROREF ENGINEERS (PVT) LTD	Services industry equipment	38,382.80
Sri Lanka	SAERA ADAMALY WIJEYAWARDENA	Management and admin services	119,784.00
Sri Lanka	SOUTH ASIA INSTITUTE FOR RESEARCH A	Management and admin services	95,800.00
Sudan	Abbarci Darfur United Road Transp	Transportation, storage, mail services	564,211.50
Sudan	ABU AGLA AHMED ELBASHEER	Fuels and lubricants etc.	90,893.57
Sudan	ABU AGLA AHMED ELBASHEER	Transportation, storage, mail services	64,923.99
Sudan	Abu El Hassan El Arabi Transportati	Transportation, storage, mail services	35,490.68
Sudan	ABU HANIFA FOR TRANSPORT & TRADE CO	Transportation, storage, mail services	54,080.31
Sudan	ABU HAWA FOR TRANSPORT	Transportation, storage, mail services	68,940.29
Sudan Sudan	ABU REEM TRANSPORTATION ACCESS ADVERTISING COMPLEX	Transportation, storage, mail services Apparel, luggage and personal care	1,428,364.15 43,146.91
Sudan	ACCESS ADVERTISING COMPLEX ACCESS ADVERTISING COMPLEX	Management and admin services	698.11
Sudan	ADLIN INVESTMENT CO.LTD	Transportation, storage, mail services	294,362.25
Sudan	Agricultural Bank of Sudan	Transportation, storage, mail services	36,000.00
Sudan	AGRO NECTAR GROUP	Industrial cleaning services	132,738.46
Sudan	Ahmed Mohammed Abdalla	Fuels and lubricants etc.	176,355.34
Sudan	AL-BANIA INTERNATIONAL FOR TRADING	Industrial cleaning services	47,347.20
Sudan	Al Hadaf Service Company LTD	Public order and security services	1,597,079.48
Sudan	AL NIBRASFOR TRANSPORT&TRADING	Transportation, storage, mail services	464,601.70
Sudan	ALHAMADA LOGISTICS INTERNATIONAL CO	Transportation, storage, mail services	625,818.39
Sudan	AMONIA PETROLEUM	Fuels and lubricants etc.	45,376.98
Sudan	AMONIA PETROLEUM	Transportation, storage, mail services	188,206.51
Sudan	ARHEEL TRADING AND INVESTMENT CO. L	Management and admin services	92,793.98
Sudan	ARHEEL TRADING AND INVESTMENT CO. L	Motor vehicles and parts	62,364.26
Sudan	ARWA SHIPPING AGENCIES	Industrial cleaning services	83,465.55
Sudan	BENEN FOR MULTI ACTIVATES CO. LTD	Transportation, storage, mail services	62,790.12 86 955 50
Sudan Sudan	BIG BOSS TRANSPORT BLUE NILE MASHREG BANK	Transportation, storage, mail services Politics and civic affairs services	86,955.50 56,956.02
Sudan	BUTHARY TRADE, TRANSPORT & CONSTRUC	Transportation, storage, mail services	483,081.86
Sudan	CENTRAL ADVANCE DIGITECH CO, LTD	Distribution equipment	32,671.42
Sudan	CONQUERS COMPUTER AND ENGINEERING C	Engineering and research services	152,540.00
Sudan	CTG GLOBAL MANAGEMENT SERVICES CO L	Transportation, storage, mail services	613,750.57
Sudan	DAL MOTOR COMPANY LIMITED	Motor vehicles and parts	867,203.78



Location of supplier WFP continued	Supplier name	Category description	PO value (USD)
Sudan	DALBIT INTERNATIONAL LTD.	Fuels and lubricants etc.	9,322,475.51
Sudan	DALBIT INTERNATIONAL LTD.	Public sector related services	291,770.00
Sudan	DARFUR GENERAL TRANSPORT CO.	Management and admin services	39,600.00
Sudan	DARKA FOR TRADING AND SERVICES COMP	Transportation, storage, mail services	66,405.00
Sudan	DELTA LOGISTICS AFRICA CO. LTD.	Transportation, storage, mail services	268,686.80
Sudan	EISSA MUSA ABU SHEBA MUSA	Management and admin services	120,000.00
Sudan	EL MITHAQ PETROLEUM CO LTD	Fuels and lubricants etc.	151,087.06
Sudan	EL MITHAQ PETROLEUM CO LTD	Transportation, storage, mail services	34,502.02
Sudan	ELNOURUS REAL ESTATE INVESTMENT	Building and maintenance services	369,286.10
Sudan	Elrasheed Plastics Sacks Factory FORCIER CONSULTING LIMITED	Material handling machinery	409,775.79
Sudan Sudan	GENEINA PORTERS	Travel, food and lodging Transportation, storage, mail services	227,550.00 69,810.75
Sudan	GOALMECH SUPPLY AND SERVICES CO LTD	Building and maintenance services	35,921.99
Sudan	GOLDEN ARROW COMPANY LIMITED	Motor vehicles and parts	355,000.00
Sudan	HAIMANA TRANSPORTATION	Transportation, storage, mail services	155,958.73
Sudan	KALZAC CONSOLIDATED SERVICES	Motor vehicles and parts	146,450.89
Sudan	KALZAC CONSOLIDATED SERVICES	Office equipment	39,794.02
Sudan	KALZAC CONSOLIDATED SERVICES	Security and safety equipment	2,888.97
Sudan	KAMAL MAHJOUB FOR TRANSPORT CO. LTD	Transportation, storage, mail services	54,638.00
Sudan	KAMO TRANSPORT	Transportation, storage, mail services	149,220.75
Sudan	KARKAR TRANSPORT CO. LTD.	Transportation, storage, mail services	68,365.00
Sudan	Kemair Development Co.	Material handling machinery	463,041.42
Sudan	Loading & Offload. Cooperative Soc	Transportation, storage, mail services	39,011.68
Sudan	M.H.M CLEARING & FORWARDING	Transportation, storage, mail services	142,443.79
Sudan	Magzoub Al Banna Sons Trading	Motor vehicles and parts	56,779.38
Sudan	MAKS Aviation Services Co. Ltd	Transportation, storage, mail services	153,345.36
Sudan	MATHING AJING JIPU	Management and admin services	72,000.00
Sudan	MATTHEW PETROLEUM CO LTD	Fuels and lubricants etc.	1,938,984.47
Sudan	MATTHEW PETROLEUM CO LTD	Public sector related services	10,855.57
Sudan	MOHAMED AHMED WIDATALLA ELNEEL	Transportation, storage, mail services	145,857.51
Sudan	Mohamed Alamin Kabashi Eissa	Management and admin services	90,000.00
Sudan	Mohammed El Zaki Ibrahim Ahmed	Education and training services	44,834.00
Sudan	MURSAL SULEIMAN	Management and admin services	155,262.24
Sudan	Mustafa Mussa Works	Land, building and structures	39,711.90
Sudan	Nile Bakri Aviation Co. Ltd	Fuels and lubricants etc.	811,284.68
Sudan	Office Care Stationery & Office Sup	Office equipment	72,060.20
Sudan	OIL ENERGY CO. LTD.	Fuels and lubricants etc.	1,612,082.78
Sudan	OMER ABDEL HAMEED MOHAMMED	Management and admin services	1,122,660.30
Sudan	OMER HASSAN OMER	Fuels and lubricants etc.	41,886.44
Sudan	OMER HASSAN OMER	Transportation, storage, mail services	170,061.89
Sudan	PACT CONSULTANCY	Industrial cleaning services	254,596.87
Sudan	PALMTREE LTD	Transportation, storage, mail services	52,000.00
Sudan	PAMELA TRANSPORT COMPANY LTD.	Transportation, storage, mail services	194,655.05
Sudan	PANCROP COMMERCIAL CO LTD	Transportation, storage, mail services	238,849.23
Sudan	PIL SHIPPING CO LTD	Industrial cleaning services	31,300.33
Sudan	RAIBA TRANS LTD. SAMAH FOR TRANSPORT	Transportation, storage, mail services	348,093.60
Sudan Sudan	Savanna Insurance Co Ltd	Transportation, storage, mail services	152,756.60
Sudan	SHUKRAN ROAD TRANSPORT CO.	Financial and insurance services Transportation, storage, mail services	48,191.90 188,633.73
Sudan	Sudanese Electricity Distribution	Electrical systems components	53,025.25
Sudan	SUDANESE FOOTWEAR MANUFACTURING	Transportation, storage, mail services	32,232.00
Sudan	SUDANESE MOBILE TELEPHONE CO.	Engineering and research services	96,625.00
Sudan	SUDANESE MOBILE TELEPHONE CO.	Transportation, storage, mail services	21,200.00
Sudan	SUDATEL SUDATEL	Engineering and research services	37,390.00
Sudan	TAJUJ FOR DEVELOPMENT & INVESTMENT	Transportation, storage, mail services	66,327.30
Sudan	Trojan Enterprises (South Sudan) Lt	Fuels and lubricants etc.	135,360.00
Sudan	UM DAFASO TRANSPORTATION	Transportation, storage, mail services	40,600.00
Sudan	UM DRABA TRADING & TRANSPORTAION	Transportation, storage, mail services	1,518,051.11
Sudan	UNAMID SUDAN	Fuels and lubricants etc.	84,375.00
Sudan	UNAMID SUDAN	Land, building and structures	18,718.80
Sudan	UNAMID SUDAN	Management and admin services	54,488.08
Sudan	UNAMID SUDAN	Transportation, storage, mail services	90,036.00
Sudan	UNDP - SUDAN	Management and admin services	214,362.79
Sudan	UNDP - SUDAN	Politics and civic affairs services	148,162.10
Sudan	UNDSS	Engineering and research services	130,332.00
Sudan	UNDSS	Security and safety equipment	125,475.85
Sudan	UNICEF KHARTOUM	Politics and civic affairs services	37,800.00
Sudan	United Nations High Commissioner fo	Politics and civic affairs services	305,584.92
Sudan	URANUS TRANSPORTATION	Transportation, storage, mail services	287,674.34
Sudan	W S TRANSPORT	Transportation, storage, mail services	180,460.00
Sudan	ZERO NINE TRADING	IT and communications equipment	33,121.34
Swaziland	RAM Realty	Management and admin services	52,113.21
Sweden	IGNITIA AB	Management and admin services	77,800.00
Sweden	LUND UNIVERSITY	Management and admin services	40,022.00
Sweden	MSB FLEET MANAGEMENT DRC	Land, building and structures	228,996.85
Sweden	STIFTELSEN FLOWMINDER	Management and admin services	176,796.00
Sweden	Swedish Civil Contingencies Agency	Management and admin services	81,694.61
Switzerland	BARWIL AGENCIES LTD. FOR SHIPPING	Transportation, storage, mail services	125,071.41
Switzerland	BERGE MARITIMA S.L.	Transportation, storage, mail services	336,557.74
Switzerland	BOLLORE LOGISTICS	Transportation, storage, mail services	477,466.57
Switzerland	EGON ZEHNDER INTERNATIONAL	Editorial, design, graphic services	81,296.25
Switzerland	GAC PAKISTAN (PRIVATE) LTD	Transportation, storage, mail services	958,668.98
Switzerland	GAC Shipping (I) Pvt Ltd.	Transportation, storage, mail services	77,508.47
Switzerland	GEODIS WILSON USA Inc.	Transportation, storage, mail services	3,200,859.00



Location of supplier WFP continued	Supplier name	Category description	PO value (USD)
Switzerland	GULF AGENCY CO (EGYPT) LTD	Transportation, storage, mail services	60,762.68
Switzerland	GULF AGENCY COMPANY - DUBAI	Transportation, storage, mail services	84,139.00
Switzerland	GULF AGENCY DENIZCILIK A.S.	Transportation, storage, mail services	368,132.18
Switzerland	INTERNATIONAL COMPUTING CENTRE	Engineering and research services	1,213,177.24
Switzerland Switzerland	INTERNATIONAL COMPUTING CENTRE Intertrade International Services S	Transportation, storage, mail services	4,523,963.26
Switzerland	Intertrade International Services S	Electrical systems components IT and communications equipment	72,264.23 40,670.39
Switzerland	Intertrade International Services S	Power generation machinery	286,117.06
Switzerland	KING AND SONS A Division of Sturro	Transportation, storage, mail services	66,653.69
Switzerland	LALIVE SA	Management and admin services	54,774.65
Switzerland	MANNET SARL	Management and admin services	30,000.00
Switzerland	MSC MEDITERRANEAN SHIPPING COMPANY	Material handling machinery	70,100.00
Switzerland	MSC MEDITERRANEAN SHIPPING COMPANY	Transportation, storage, mail services	186,180.00
Switzerland	NIPPON EXPRESS CO. LTD.	Transportation, storage, mail services	521,550.43
Switzerland	PAOLO SCERNI S.P.A.	Transportation, storage, mail services	630,459.54
Switzerland Switzerland	Rhenus Intermodal Systems LLC RHENUS LOGISTIC BV	Transportation, storage, mail services Transportation, storage, mail services	192,073.00 104,951.15
Switzerland	RHENUS LOGISTICS NV	Transportation, storage, mail services	237,995.45
Switzerland	RRG NISSAN LEMAN SA	Motor vehicles and parts	32,930.44
Switzerland	SCAN GLOBAL LOGISTICS	Transportation, storage, mail services	528,971.62
Switzerland	SGS Societe Generale De Surveillanc	Engineering and research services	531,873.02
Switzerland	STEPSTONE PHARMA GMBH	Management and admin services	101,692.27
Switzerland	Stroz Friedberg GmbH	Management and admin services	84,577.28
Switzerland	Swiss Red Cross	Industrial cleaning services	53,946.00
Switzerland	The Fleet Forum Association	Management and admin services	48,953.00
Switzerland	United Nations Office at Geneva	Politics and civic affairs services	120,397.00
Switzerland	VITRA INTERNATIONAL AG	Furniture	73,119.86
Syrian Arab Republic	AFAMIA ROTANA RESORT	Management and admin services	67,525.00
Syrian Arab Republic	AL-SAADY CO. FOR TRADING BUSINESS L	Transportation, storage, mail services	50,000.00
Syrian Arab Republic	ALWAHIB GROUP	Industrial manufacturing services	784,132.05
Syrian Arab Republic	ALWAHIB GROUP ANTARADUS FOR TOURISTIC DEVELOPMENT	Transportation, storage, mail services	1,368,713.21 98,194.22
Syrian Arab Republic Syrian Arab Republic	ARSLAN PETROL LTH. LHR TIC LTD STI	Management and admin services Transportation, storage, mail services	71,400.00
Syrian Arab Republic	BANA ROUKBI	Industrial manufacturing services	1,906,764.98
Syrian Arab Republic	BANA ROUKBI	Transportation, storage, mail services	1,136,492.93
Syrian Arab Republic	Four Seasons Hotel	Engineering and research services	14,200.26
Syrian Arab Republic	Four Seasons Hotel	Management and admin services	2,920,910.82
Syrian Arab Republic	Four Seasons Hotel	Travel, food and lodging	29,248.40
Syrian Arab Republic	Gezairi Transport Overseas S A L	Transportation, storage, mail services	866,381.07
Syrian Arab Republic	GLOBAL SURVEYS LLC	Engineering and research services	244,800.00
Syrian Arab Republic	GLOBAL SURVEYS LLC	Management and admin services	261,600.00
Syrian Arab Republic	GLOBAL SURVEYS LLC	Transportation, storage, mail services	154,800.00
Syrian Arab Republic	ISPERCO	Land, building and structures	48,000.00
Syrian Arab Republic	Khulud Sirri Halaby	Industrial manufacturing services	579,525.72
Syrian Arab Republic	Khulud Sirri Halaby	Transportation, storage, mail services	1,087,804.08
Syrian Arab Republic Syrian Arab Republic	LAND TRANSPORT INTERNATIONAL LAND TRANSPORT INTERNATIONAL-LTI	Transportation, storage, mail services Transportation, storage, mail services	727,264.68 194,473.13
Syrian Arab Republic	Maher Kheir Eddin Boulad and Partne	Transportation, storage, mail services	50,103.01
Syrian Arab Republic	MOHAMMAD KHALIL ALAMIN	Management and admin services	72,000.00
Syrian Arab Republic	NATIONAL TRANSPORT COMPANY LTD	Transportation, storage, mail services	59,937.00
Syrian Arab Republic	NAZHA LOGISTICS	Industrial manufacturing services	1,289,019.15
Syrian Arab Republic	NAZHA LOGISTICS	Transportation, storage, mail services	1,513,435.35
Syrian Arab Republic	Orient bridge Company	Transportation, storage, mail services	606,061.49
Syrian Arab Republic	PIONEER INT'L FORWARDING	Transportation, storage, mail services	89,068.98
Syrian Arab Republic	Ramitha Maritime Services	Transportation, storage, mail services	798,979.70
Syrian Arab Republic	SAFIR HOTEL HOMS	Management and admin services	257,194.97
Syrian Arab Republic	SAFIR HOTEL HOMS	Public sector related services	6,989.42
Syrian Arab Republic	SARA COMPANY	Transportation, storage, mail services	255,000.00
Syrian Arab Republic	Sharekat Toumeh Lelwakalat W Alaama	Transportation, storage, mail services	50,000.00
Syrian Arab Republic	SPECIALIZED SYRIAN TRANSPORTATION C	Transportation, storage, mail services	1,225,945.74
Syrian Arab Republic Syrian Arab Republic	Syrian Arab Red Crescent Organizati Syrian Computer Society	Motor vehicles and parts Transportation, storage, mail services	63,901.32 36,000.00
Syrian Arab Republic	SYRIATEL Mobile Telecom	Engineering and research services	61,000.00
Syrian Arab Republic	UNDP SYRIA	Management and admin services	965,034.00
Syrian Arab Republic	UNDP SYRIA	Politics and civic affairs services	174,512.00
Syrian Arab Republic	UNITED NATIONS FUND FOR POPULATION	Management and admin services	57,954.48
Syrian Arab Republic	WORLD HEALTH ORGANIZATION	Politics and civic affairs services	83,065.43
Tajikistan	BRANCH OF LLC M VECTOR	Management and admin services	40,083.35
Tajikistan	LLC KAVKAB A	Services industry equipment	66,945.13
Tajikistan	LLC KHOLIS	Transportation, storage, mail services	30,042.00
Tajikistan	LLC NURI CHASHM	Medical equipment	60,630.00
Tajikistan	UNITED NATIONS DEVELOPMENT PROGRAMM	Politics and civic affairs services	75,389.00
Thailand	Advanced Wireless Network Company L	Engineering and research services	45,636.05
Thailand	Advanced Wireless Network Company L	IT and communications equipment	5,704.51
Thailand	C.K. TRANSPORT & SERVICE CO., LTD.	Transportation, storage, mail services	122,486.73
Thailand	Dell Corporation (Thailand) Co.,Ltd	IT and communications equipment	177,989.07
Thailand	DUSIT MANAGEMENT CO LTD	Education and training services	32,058.57
Thailand	JW MARRIOTT BANGKOK	Travel, food and lodging	38,000.00
Thailand	QUALITY HOUSES LEASEHOLD PROPERTY F	Management and admin services	281,037.69
Thailand Thailand	QUALITY HOUSES LEASEHOLD PROPERTY F	Public sector related services Transportation, storage, mail services	47,374.85 171,631,68
Thailand	Sahatham Transport(1996)Co. Ltd. UN ESCAP	Transportation, storage, mail services Engineering and research services	171,631.68 12,390.30
Thailand	UN ESCAP	Management and admin services	56,179.00
Timor-Leste	CENTRU ESTUDOS PARA A PAZ E O	Management and admin services	91,000.00
		J =:::::: ==: :::==	,00



Location of supplier WFP continued	Supplier name	Category description	PO value (USD)
Timor-Leste	UNDP Timor Leste	Public sector related services	50,000.00
Togo	AHDT EXPLOITATION	Education and training services	31,466.07
Togo	DAMCO LOGISTICS LIMITED	Transportation, storage, mail services	120,638.02
Togo	DAMCO TOGO SA	Transportation, storage, mail services	192,097.46
Togo	MATRANS MALI	Transportation, storage, mail services	53,909.11
Tunisia	INTERNATIONAL TRADE SOLUTIONS	Transportation, storage, mail services	555,347.84
Tunisia	UNITED NATIONS POPULATION FUND	Politics and civic affairs services	50,000.00
Turkey	ALI SERVET	Transportation, storage, mail services	57,100.00
Turkey	ALL YARDIM	Building and maintenance services	2,000.00
Turkey	ALI YARDIM	Management and admin services	70,004.00
Turkey Turkey	ALI YARDIM ARSLAN PETROL LTH. LHR TIC LTD STI	Public sector related services Transportation, storage, mail services	4,470.00 388,840.00
Turkey	BAYKOCLAR PET INS TAAH NAK PAZ OTO	Motor vehicles and parts	293,867.85
Turkey	DEKOMOB OFIS MOBILYALARI SANAYI VE	Furniture	32,314.00
Turkey	FIDES GLOBAL TICARET LTD STI	Management and admin services	90,000.00
Turkey	FIDES GLOBAL TICARET LTD STI	Security and safety equipment	239,633.00
Turkey	HUMAY ULUSLARARASI LOJISTIK GIDA NA	Transportation, storage, mail services	2,977,260.21
Turkey	INTRA BILISIM SANAYI VE TICARET A.S	IT and communications equipment	352,554.25
Turkey	INTRA BILISIM SANAYI VE TICARET A.S	Office equipment	94,230.00
Turkey	KORU BINA YONETIMI SERVIS DANISMA	Industrial cleaning services	78,349.62
Turkey	MAHMUT CAN EGERCI KARGO	Industrial cleaning services	2,291.25
Turkey	MAHMUT CAN EGERCI KARGO	Transportation, storage, mail services	1,052,334.62
Turkey	MARTUR ULUSLARARASI NAKLIYAT	Building and maintenance services	4,000.00
Turkey	MARTUR ULUSLARARASI NAKLIYAT	Industrial cleaning services	2,000.00
Turkey	MARTUR ULUSLARARASI NAKLIYAT	Management and admin services	60,000.00
Turkey	MES GAYRIMENKUL INSAAT TURIZM	Management and admin services	102,000.00
Turkey	MEYDEY ULUSLAR ARASI NAKLIYAT GUMRU	Transportation, storage, mail services	30,000.00
Turkey	MUSTAFA SERVET	Transportation, storage, mail services	51,000.00
Turkey Turkey	OMV PETROL OFISI A S OZKAN OZEN	Fuels and lubricants etc. Management and admin services	30,716.84 39,600.00
Turkey	RHENUS LOGISTICS NV	Transportation, storage, mail services	92,549.73
Turkey	SAKA GAYRIMENKUL YATIRIM A.S	Management and admin services	240,000.00
Turkey	Saybolt Inspection and Laboratory S	Engineering and research services	425,184.70
Turkey	SECURITAS GUVENLIK HIZMETLERI A S	Public order and security services	351,840.24
Turkey	SECURITAS GUVENLIK HIZMETLERI A S	Security and safety equipment	94,838.48
Turkey	SERENAS ULUSLARARASI TURIZM KONGRE	Management and admin services	40,000.00
Turkey	SINERJI TUKETIM MADDELERI PAZARLAMA	Management and admin services	126,000.00
Turkey	SITEPLUS ENTEGRE TESIS PROFESYONEL	Industrial cleaning services	35,257.29
Turkey	SREO DANISMANLIK LIMITED SIRKETI	Engineering and research services	267,750.00
Turkey	THE TURKISH RED CRESCENT	Management and admin services	40,000.00
Turkey	TURKCELL	Engineering and research services	82,997.39
Turkey	Unspecified Vendor	Food and beverage products	468,824,593.52
Turkey	YB EMLAK DANISMANLIGI INSAAT VE TIC	Management and admin services	43,500.00
Uganda	AA ICT & LOGISTICS SOLUTIONS LIMIT	Building and maintenance services	55,543.83
Uganda	AA ICT & LOGISTICS SOLUTIONS LIMIT	Land, building and structures	29,542.77
Uganda Uganda	AA ICT & LOGISTICS SOLUTIONS LIMIT ABAMWE TRANSPORTERS LIMITED	Transportation, storage, mail services	4,782.91 364,600.00
Uganda	ACTION AGAINST HUNGER	Transportation, storage, mail services IT and communications equipment	88,013.00
Uganda	ACTION AGAINST HUNGER	Management and admin services	155,792.37
Uganda	AFRO FOR TRANSPORT & INVESTMENT LTD	Transportation, storage, mail services	435.370.00
Uganda	AHMOS INVESTMENT GROUP OF COMPANIES	Transportation, storage, mail services	30,100.00
Uganda	AID AFRICA U LTD	Transportation, storage, mail services	284,853.06
Uganda	AIR SERV LIMITED	Financial and insurance services	8,065.53
Uganda	AIR SERV LIMITED	Transportation, storage, mail services	1,237,769.93
Uganda	ALISON ADE COMPANY LTD	Transportation, storage, mail services	528,150.00
Uganda	Aponye Uganda Ltd.	Transportation, storage, mail services	549,413.30
Uganda	Bagman (U) Ltd.	Domestic appliances and electronics	163,250.00
Uganda	BAGUMA AND SONS (U) LTD	Transportation, storage, mail services	35,840.00
Uganda	BOLLORE AFRICA LOGISTICS UGANDA	Transportation, storage, mail services	139,940.00
Uganda	Bomak Traders Ltd.	Transportation, storage, mail services	338,537.70
Uganda	CITY TYRES	Motor vehicles and parts	45,897.70
Uganda	CIVII Aviation Authority - KAMPALA	Transportation, storage, mail services	191,400.00 312,029.15
Uganda Uganda	CREDIBLE SERVICES LTD CRESTANKS LIMITED	Transportation, storage, mail services Material handling machinery	312,029.15 400,537.90
Uganda	CRESTANKS LIMITED CROWN MERCHANTILE LIMITED	Distribution equipment	118,771.43
Uganda	DALMAR TRANSPORTERS LTD	Transportation, storage, mail services	456,000.00
Uganda	DRENS ENTERPRISES LIMITED	Engineering and research services	124,904.22
Uganda	DSV AIR AND SEA LIMITED	Transportation, storage, mail services	41,454.22
Uganda	ENTEBBE HANDLING SERVICES LIMITED	Transportation, storage, mail services	360,000.00
Uganda	EPSILON UGANDA LIMITED	Transportation, storage, mail services	192,680.47
Uganda	Export Trading Company Limited	Transportation, storage, mail services	242,550.00
Uganda	EXQUISITE SOLUTION LIMITED	Transportation, storage, mail services	67,950.17
Uganda	FALCON ESTATES LTD	Transportation, storage, mail services	274,400.00
Uganda	GLOBE TROTTERS LIMITED	Transportation, storage, mail services	661,602.22
Uganda	GOD FIRST TRANSPORTERS LIMITED	Transportation, storage, mail services	333,785.00
Uganda	GULFSTREAM INVESTMENT UGANDA LIMITE	Transportation, storage, mail services	184,500.00
Uganda	IMPERIAL BOTANICAL BEACH HOTEL	Transportation, storage, mail services	172,313.00
Uganda	INSIGHT MANAGEMENT UGANDA LIMITED	Transportation, storage, mail services	32,813.57
Uganda	INTERNATIONAL BABY FOOD ACTION NETW	Management and admin services	67,832.25
Uganda	K.K TRANSPORTERS LIMITED	Transportation, storage, mail services	194,340.00
Uganda	Kahia Transporters Ltd	Transportation, storage, mail services	903,902.00
Uganda	KESI INVESTMENTS LTD	Transportation, storage, mail services	218,337.64
Uganda Uganda	LUUKA PLASTICS LIMITED Makerere Univ. School ofPublic Heal	Farming, fishing equipment Farming, fishing equipment	62,961.87 97,038.80
Oganua	IVIANCICIE UTIIV. SUTIDUI DIFUDIIC FIERI	r arming, naming equipment	91,00.00U



Location of supplier WFP continued	Supplier name	Category description	PO value (USD)
Uganda	MALIYA MUNGU EXTRA	Transportation, storage, mail services	481,196.00
Uganda	MANSONS (U) LTD	Transportation, storage, mail services	358,317.58
Uganda	MARKH INVESTMENTS CO. LTD	Transportation, storage, mail services	32,007.71
Uganda	NIEM ESTABLISHMENTS LTD	Land, building and structures	32,548.98
Uganda	Nile Technicians	Transportation, storage, mail services	48,872.40
Uganda	Property Services Limited	Management and admin services	589,380.00
Uganda	RIZIGALA JUST COMPANY LIMITED	Transportation, storage, mail services	108,990.00
Uganda	Ropani International	Transportation, storage, mail services	157,920.00
Uganda	RUBYA INVESTORS LTD.	Transportation, storage, mail services	67,913.07
Uganda	SAAHIB ENTERPRISES LTD	Transportation, storage, mail services	99,985.00
Uganda	SABA GIFCO UGANDA LIMITED	Transportation, storage, mail services	63,434.83
Uganda	SACRO ENTERPRISES LIMITED	Farming, fishing equipment	132,669.36
Uganda	SACRO ENTERPRISES LIMITED	Material handling machinery	37,679.52
Uganda	SAMEER AFRICA (U) LTD	Transportation, storage, mail services	52,572.46
Uganda	SANLAM GENERAL INSURANCE U LTD	Financial and insurance services	53,302.94
Uganda	SDB INVESTMENTS LTD	Transportation, storage, mail services	64,330.00
Uganda	Security Group Alarms Ltd	Management and admin services	11,965.00
Uganda	Security Group Alarms Ltd	Public order and security services	97,721.45
Uganda	Security Group Alarms Ltd	Transportation, storage, mail services	45,849.73
Uganda	SMILEPLAST LTD	Farming, fishing equipment	175,472.70
Uganda	SMILEPLAST LTD	Management and admin services	129,960.60
Uganda	SMILEPLAST LTD	Material handling machinery	1,314,052.40
Uganda	SMILEPLAST LTD	Motor vehicles and parts	70,000.00
Uganda	SPEDAG INTERFREIGHT UGANDA LTD	Transportation, storage, mail services	65,241.00
Uganda	STEEL AND TUBE INDUSTRIES LTD	Farming, fishing equipment	67,250.00
Uganda	STEEL AND TUBE INDUSTRIES LTD	Material handling machinery	249,393.00
Uganda	STEPHEN & SONS LOGISTICS LTD.	Transportation, storage, mail services	203,760.00
Uganda	Tanzania International Container	Transportation, storage, mail services	56,313.00
Uganda	Techno Relief Services (U) Ltd	Musical instruments and arts and crafts	34,698.50
Uganda	TILTON INVESTMENTS (U) LTD	Transportation, storage, mail services	41,897.63
Uganda	TIMELY LOGISTICS COMPANY LTD	Transportation, storage, mail services	266,883.50
Uganda	Total Uganda Ltd.	Fuels and lubricants etc.	532,563.46
Uganda	Total Uganda Ltd.	Management and admin services	50,529.49
Uganda	Total Uganda Ltd.	Motor vehicles and parts	41,781.00
Uganda	Total Uganda Ltd.	Public sector related services	93,610.70
Uganda	Total Uganda Ltd.	Transportation, storage, mail services	40,040.55
Uganda	UGANDA PROPERTY HOLDINGS LTD	Transportation, storage, mail services	266,646.02
Uganda	UNDP REPRESENTATIVE IN UGANDA	Politics and civic affairs services	183,696.42
Uganda	UNIFREIGHT CARGO HANDLING LTD	Motor vehicles and parts	50,410.00
Uganda	UNION LOGISTICS UGANDA LTD	Transportation, storage, mail services	448,427.35
Uganda	UTRADE COMPANY LIMITED	Transportation, storage, mail services	78,000.00
Uganda	ZONE FOUR INTERNATIONAL	Transportation, storage, mail services	65,340.00
Ukraine	AUTOCAT LLC	Transportation, storage, mail services	196,401.81
Ukraine	Kiev International institute of So	Management and admin services	78,627.00
Ukraine	UKRAINIAN HELICOPTERS	Transportation, storage, mail services	6,414,563.20
Ukraine	UNDP	Management and admin services	152,453.86
United Arab Emirates	AL FUTTAIM MOTORS	Motor vehicles and parts	42,744.35
United Arab Emirates	AL FUTTAIM TRADING COMPANY LLC-IKEA	Furniture	54,169.46
United Arab Emirates	AL FUTTAIM TRADING COMPANY LLC-IKEA	Services industry equipment	75,353.95
United Arab Emirates	Allouch Distribution FZC	IT and communications equipment	152,161.00
United Arab Emirates	Alpha Data	IT and communications equipment	31,595.42
United Arab Emirates	Atcom Arabian Technology and Commun	Industrial cleaning services	1,732.00
United Arab Emirates	Atcom Arabian Technology and Commun	IT and communications equipment	236,335.00
United Arab Emirates	AURORA AVIATION S A	Fuels and lubricants etc.	1,222,500.00
United Arab Emirates	AUTO COMMERCIAL INTERNATIONAL GTD	Motor vehicles and parts	193,997.22
United Arab Emirates	AUTOREDO FZE	Motor vehicles and parts	877,055.00
United Arab Emirates	AVALON GENERAL TRADING LLC	IT and communications equipment	31,769.60
United Arab Emirates	AZAL SHIPPING AND CARGO LLC	Transportation, storage, mail services	82,495.83
United Arab Emirates United Arab Emirates	Blue Bell Shipping L.L.C	Transportation, storage, mail services	116,060.00
United Arab Emirates	CAD Gulf LLC.	IT and communications equipment	92,069.97
United Arab Emirates United Arab Emirates	CAD Gulf LLC.	Office equipment	57,364.55
United Arab Emirates United Arab Emirates	COMMERCIAL TYRE CENTRE LLC	Motor vehicles and parts	52,221.08
United Arab Emirates United Arab Emirates	CONTROL RISKS GROUP LIMITED	Education and training services	48,000.00
United Arab Emirates United Arab Emirates	CONTROL RISKS GROUP LIMITED	Management and admin services	770,395.00
United Arab Emirates United Arab Emirates	CTG GLOBAL MANAGED SERVICES DMCC	Management and admin services	1,558,390.26
United Arab Emirates United Arab Emirates	CYGNUS TELECOM LLC	Engineering and research services	70,000.00
United Arab Emirates United Arab Emirates	Danzas AEI Emirates LLC	Industrial cleaning services	2,857.18
United Arab Emirates United Arab Emirates	Danzas AEI Emirates LLC Danzas AEI Emirates LLC	Transportation, storage, mail services	865,496.69
United Arab Emirates	DHL World Wide Express - DUBAI	Transportation, storage, mail services	30,000.00
United Arab Emirates United Arab Emirates	DU Volid Wide Express - DOBAI	Engineering and research services	144,296.23
United Arab Emirates United Arab Emirates	DU	IT and communications equipment	1,633.54
	FG Wilson (Engineering) FZE		1,633.54
United Arab Emirates	, ,	Electrical systems components	
United Arab Emirates	FG Wilson (Engineering) FZE	Industrial cleaning services	12,400.00
United Arab Emirates	FG Wilson (Engineering) FZE	Power generation machinery	667,191.00
United Arab Emirates	FIRST INTERNATIONAL SECURITY	Public order and security services	148,660.00
United Arab Emirates	GEODIS FREIGHT FORWARDING LLC	Transportation, storage, mail services	291,030.35
United Arab Emirates	Grand City Computer Devices TR.LLC	IT and communications equipment	110,998.10
United Arab Emirates	GREEN TECHNOLOGY FOR TELECOM AND	IT and communications equipment	32,126.33
United Arab Emirates	Gulf Business Machines	IT and communications equipment	65,368.91
United Arab Emirates	HEAVYWEIGHT AIR EXPRESS FZCO	Transportation, storage, mail services	221,000.00
United Arab Emirates	IBS Flight Cases LLC	IT and communications equipment	39,406.75
United Arab Emirates	International Armored Group FZE	Motor vehicles and parts	632,392.00
United Arab Emirates	JUBAILI BROS. L.L.C.	Power generation machinery	68,814.04
United Arab Emirates	MAHINDRA EMIRATES VEHICLE ARMOURING	Motor vehicles and parts	538,190.00



ocation o	of supplier	Supplier name	Category description	PO value (USI
nited Arab		Maitha General Trading (LLC)	Electrical systems components	23,806
nited Arab		Maitha General Trading (LLC)	Farming, fishing equipment	155,140
nited Arab		Maitha General Trading (LLC)	IT and communications equipment	3,685
nited Arab		Maitha General Trading (LLC)	Mining and well drilling equipment	7,700
nited Arab		Maitha General Trading (LLC)	Office equipment	3,934
nited Arab		MIXJET FLIGHT SUPPORT FZE	Transportation, storage, mail services	170,000
nited Arab		NOOR TAKAFUL FAMILY PJSC	Financial and insurance services	42,880
nited Arab		NRS Relief FZE	Domestic appliances and electronics	212,249
nited Arab		NRS Relief FZE	Sports and recreational equipment	243,130
nited Arab		OiLibya Aviation Fuels Supply DMCC	Fuels and lubricants etc.	244,239
nited Arab		OKI GENERAL TRADING LLC	Fuels and lubricants etc.	41,937
nited Arab		OKI GENERAL TRADING LLC	IT and communications equipment	225,674
nited Arab		OKI GENERAL TRADING LLC	Material handling machinery	136,000
nited Arab		OKI GENERAL TRADING LLC	Motor vehicles and parts	299,590
nited Arab		OKI GENERAL TRADING LLC	Office equipment	82,250
nited Arab		Power Cleaning Services & Building	Industrial cleaning services	45,187
ited Arab		RVB International Ltd.	Sports and recreational equipment	191,000
ited Arab	Emirates	Safa ITC General Trading LLC	Engineering and research services	329,943
ited Arab	Emirates	Safa ITC General Trading LLC	IT and communications equipment	768,640
ited Arab	Emirates	Safa ITC General Trading LLC	Power generation machinery	31,500
ited Arab	Emirates	Safa ITC General Trading LLC	Transportation, storage, mail services	226,800
ited Arab	Emirates	SAMA AL NABAA TRADING	Land, building and structures	155,480
ited Arab		SAMA AL NABAA TRADING	Security and safety equipment	45,058
ited Arab		SHARWANI GENERAL TRADING CO. L.L.C	Domestic appliances and electronics	47,200
ited Arab		SHARWANI GENERAL TRADING CO. L.L.C	IT and communications equipment	476,800
	Emirates	SHARWANI GENERAL TRADING CO. L.L.C	Power generation machinery	39,200
	Emirates		Fuels and lubricants etc.	1,027,400
	Emirates	SKA International Group LTD SKA International Group LTD	Industrial cleaning services	480,000
		•	<u> </u>	
	Emirates	SKA International Group LTD	Transportation, storage, mail services	296,293
	Emirates	SNB MIDDLEEAST FZC	IT and communications equipment	30,43
	Emirates	SPAN TRADING LLC	Building and maintenance services	126,000
	Emirates	SPP PUMPS LIMITED	Land, building and structures	88,43
ted Arab	Emirates	SUPREME FUELS TRADING FZE	Fuels and lubricants etc.	558,40
ted Arab	Emirates	THE OBEROI HOTEL	Education and training services	65,42
ted Arab	Emirates	TRUEBELL MARKETING & TRADING L.L.C.	Motor vehicles and parts	84,46
ted Arab	Emirates	TRUEBELL MARKETING & TRADING L.L.C.	Office equipment	54,83
ted Arab	Emirates	TRUEBELL MARKETING & TRADING L.L.C.	Politics and civic affairs services	42,04
ted Arab	Emirates	TRUEBELL MARKETING & TRADING L.L.C.	Published products	3,35
ted Arab	Emirates	TRUEBELL MARKETING & TRADING L.L.C.	Services industry equipment	50,80
ted Arab	Emirates	ULTIMATE AIR FZ LLC	Transportation, storage, mail services	156,32
	Emirates	UNITED AL SAQER HEAVY EQUIPMENT LLC	Building and maintenance services	2,363,92
	Emirates	UNITED AVIATION SERVICES FZCO	Fuels and lubricants etc.	326,00
	dom of Great Britain and Northern I		Transportation, storage, mail services	718,28
_	dom of Great Britain and Northern I		Transportation, storage, mail services	37,23
	dom of Great Britain and Northern I		Engineering and research services	39,51
		ANDREW POTTER CONSULTING LIMITED	Management and admin services	157,70
-	dom of Great Britain and Northern I		•	
-	dom of Great Britain and Northern I	-	Management and admin services	278,44 37,73
-			Management and admin services	
		AVIATION COMMUNICATION UK LTD	Financial and insurance services	653,04
		AVIATION COMMUNICATION UK LTD	Transportation, storage, mail services	21,162,40
_		R BRIDGE INSURANCE BROKERS LIMITED	Public order and security services	30,35
	dom of Great Britain and Northern I		Industrial cleaning services	216,54
ed Kingd	dom of Great Britain and Northern I	R BROBULK LTD	Transportation, storage, mail services	768,58
ed Kingd	dom of Great Britain and Northern I	reButyl Products Ltd	Material handling machinery	140,08
ed Kingd	dom of Great Britain and Northern I	RCEB GLOBAL Ltd	Management and admin services	67,22
ed Kingd	dom of Great Britain and Northern I	CHAPMAN FREEBORN AIRCHARTERING	Financial and insurance services	61,95
ed Kingd	dom of Great Britain and Northern I	R CHAPMAN FREEBORN AIRCHARTERING	Transportation, storage, mail services	15,603,30
ed Kingd	dom of Great Britain and Northern I	CONPORT STRUCTURES LTD.	Building and maintenance services	118,30
	dom of Great Britain and Northern I		Land, building and structures	76,90
ed Kingd	dom of Great Britain and Northern I	R CRIMSON CONSULTING UK LTD	Management and admin services	709,90
-		CROSSKNOWLEDGE GROUP LIMITED	Engineering and research services	489,89
		DAHABSHIL TRANSFER SERVICES LTD	Industrial cleaning services	80,00
-	dom of Great Britain and Northern I		Engineering and research services	38,00
_	dom of Great Britain and Northern I		IT and communications equipment	50,00
	dom of Great Britain and Northern I		Education and training services	95,66
	dom of Great Britain and Northern I		Management and admin services	517,87
_			•	
_	dom of Great Britain and Northern I		Public sector related services	119,88
_	dom of Great Britain and Northern I		Management and admin services	171,75
_	dom of Great Britain and Northern I		IT and communications equipment	35,59
_	dom of Great Britain and Northern I		Management and admin services	87,16
	dom of Great Britain and Northern I		Travel, food and lodging	61,15
_	dom of Great Britain and Northern I		Management and admin services	54,04
ed Kingo	dom of Great Britain and Northern I	r Freshfields Bruckhaus Deringer LLP	Management and admin services	400,36
_	dom of Great Britain and Northern I		Printing, photo and AV equipment	48,24
	dom of Great Britain and Northern I		Services industry equipment	36,49
ed Kingd	dom of Great Britain and Northern I		Transportation, storage, mail services	157,29
_		GATEWAY TELECOMMUNICATIONS PLC	Engineering and research services	586,81
ted Kingd			Management and admin services	50,00
ted Kingd ted Kingd			Managomont and admin scivices	
ted Kingd ted Kingd ted Kingd	dom of Great Britain and Northern I		Security and sofety equipment	
ted Kingd ted Kingd ted Kingd ted Kingd	dom of Great Britain and Northern I dom of Great Britain and Northern I	r Hesco Bastion Ltd	Security and safety equipment	
ted Kingd ted Kingd ted Kingd ted Kingd ted Kingd	dom of Great Britain and Northern I dom of Great Britain and Northern I dom of Great Britain and Northern I	n Hesco Bastion Ltd n HOLMAN FENWICK WILLAN LLP	Management and admin services	100,00
ted Kingo ted Kingo ted Kingo ted Kingo ted Kingo ted Kingo	dom of Great Britain and Northern In dom of Great Britain and Northern In dom of Great Britain and Northern In dom of Great Britain and Northern In	n Hesco Bastion Ltd n HOLMAN FENWICK WILLAN LLP n Hughenden Ltd	Management and admin services Education and training services	218,11° 100,000 76,90
ted Kingd ted Kingd ted Kingd ted Kingd ted Kingd ted Kingd ted Kingd	dom of Great Britain and Northern In dom of Great Britain and Northern In	n Hesco Bastion Ltd n HOLMAN FENWICK WILLAN LLP n Hughenden Ltd	Management and admin services	100,000



Location of supplier WFP continued	Supplier name	Category description	PO value (USD)
United Kingdom of Great Britain and Northern	In IOD Parc trading name of Internatio	Management and admin services	236,818.00
United Kingdom of Great Britain and Northern	<u> </u>	Management and admin services	191,222.00
United Kingdom of Great Britain and Northern		Management and admin services	50,000.00
United Kingdom of Great Britain and Northern		Motor vehicles and parts	42,445.21
United Kingdom of Great Britain and Northern		Engineering and research services	460,000.00
United Kingdom of Great Britain and Northern		Education and training services	64,037.68
	In LONDON SCHOOL OF HYGIENE & TROPICAL	Management and admin services	108,230.00
United Kingdom of Great Britain and Northern		Management and admin services	225,197.96
United Kingdom of Great Britain and Northern		Transportation, storage, mail services	129,082.97
United Kingdom of Great Britain and Northern		Travel, food and lodging	50,911.26
United Kingdom of Great Britain and Northern		Management and admin services	747,714.84
United Kingdom of Great Britain and Northern		Domestic appliances and electronics	1,046,552.43
United Kingdom of Great Britain and Northern		Travel, food and lodging	218,213.10
United Kingdom of Great Britain and Northern		Industrial cleaning services	115,462.50
United Kingdom of Great Britain and Northern	, ,	Management and admin services	171,265.00
United Kingdom of Great Britain and Northern		Management and admin services	312,979.00
United Kingdom of Great Britain and Northern		IT and communications equipment	76,224.31
United Kingdom of Great Britain and Northern		Travel, food and lodging	45,022.00
United Kingdom of Great Britain and Northern		Management and admin services	215,715.00
-			
United Kingdom of Great Britain and Northern		Electrical systems components	32,162.49
United Kingdom of Great Britain and Northern		Engineering and research services	59,720.60
United Kingdom of Great Britain and Northern		Farming, fishing equipment	85,872.08
United Kingdom of Great Britain and Northern		Financial and insurance services	230.00
United Kingdom of Great Britain and Northern		Industrial cleaning services	27,200.00
United Kingdom of Great Britain and Northern		IT and communications equipment	1,381,837.61
United Kingdom of Great Britain and Northern		Laboratory and testing equipment	9,815.83
United Kingdom of Great Britain and Northern		Management and admin services	46,670.00
United Kingdom of Great Britain and Northern		Material handling machinery	304,392.65
United Kingdom of Great Britain and Northern		Mining and well drilling equipment	331.68
United Kingdom of Great Britain and Northern		Motor vehicles and parts	44,730.00
United Kingdom of Great Britain and Northern		Office equipment	160,323.40
United Kingdom of Great Britain and Northern		Paper materials and products	106,644.40
United Kingdom of Great Britain and Northern		Power generation machinery	144,175.26
United Kingdom of Great Britain and Northern		Printing, photo and AV equipment	11,165.67
United Kingdom of Great Britain and Northern		Published products	2,800.00
United Kingdom of Great Britain and Northern	In SHEARGOLD LTD.	Security and safety equipment	49,300.00
United Kingdom of Great Britain and Northern		Services industry equipment	110,604.59
United Kingdom of Great Britain and Northern	In SHEARGOLD LTD.	Transportation, storage, mail services	660,584.60
United Kingdom of Great Britain and Northern	In SPONGE UK LIMITED	Management and admin services	56,959.75
United Kingdom of Great Britain and Northern	In STOL AIR SOLUTIONS LIMITED	Transportation, storage, mail services	2,709,786.73
United Kingdom of Great Britain and Northern	In Talking Talent Ltd	Management and admin services	95,928.48
United Kingdom of Great Britain and Northern	In Terrapin Holdings LTD	Education and training services	31,250.00
United Kingdom of Great Britain and Northern	In The Berkeley Partnership LLP	Management and admin services	95,000.00
United Kingdom of Great Britain and Northern	In The Chartered Institute of Public F	Education and training services	182,760.00
United Kingdom of Great Britain and Northern	In The Hay Group Management Ltd	Management and admin services	33,168.47
United Kingdom of Great Britain and Northern	In THE UNIVERSITY OF READING	Management and admin services	32,698.00
United Kingdom of Great Britain and Northern	In Torchbox Ltd	Engineering and research services	87,237.50
United Kingdom of Great Britain and Northern	In UNHCR - LONDON	Public sector related services	38,712.41
United Kingdom of Great Britain and Northern	In WALKGROVE LIMITED	Education and training services	46,077.50
United Kingdom of Great Britain and Northern	In WALKGROVE LIMITED	Management and admin services	39,263.99
United Kingdom of Great Britain and Northern	In Watford Control Instruments Ltd	Electrical systems components	34,531.83
United Kingdom of Great Britain and Northern	In WESTMINSTER INTERNATIONAL LTD	Security and safety equipment	75,000.00
United Kingdom of Great Britain and Northern	IreWINGS24	Transportation, storage, mail services	519,000.00
United Republic of Tanzania	AHAM INVESTMENTS COMPANY LIMITED	Transportation, storage, mail services	31,000.00
United Republic of Tanzania	ALLIED TRANSPORT AGENT	Transportation, storage, mail services	443,839.20
United Republic of Tanzania	AZAN LOGISTICS TRANSPORT	Transportation, storage, mail services	72,682.20
United Republic of Tanzania	BAHADUR S. RASHID	Public sector related services	180,000.00
United Republic of Tanzania	BCA GRAIN AND FEED COMPANY LIMITED	Services industry equipment	65,856.84
United Republic of Tanzania	Budget Movers Company LIMITED	Transportation, storage, mail services	106,944.36
United Republic of Tanzania	JOASH JULIUS MILEMBI	Office equipment	48,043.90
United Republic of Tanzania	Kishengena Transport Company	Transportation, storage, mail services	32,000.00
United Republic of Tanzania	KUEHNE NAGEL	Industrial cleaning services	55,000.00
United Republic of Tanzania	LYAWERE COMPANY LIMITED	Laboratory and testing equipment	30,265.42
United Republic of Tanzania	MAKUNDI TRANSPORT & COMPANY	Transportation, storage, mail services	600,793.00
United Republic of Tanzania	MALAI FREIGHT FORWARDERS LIMITED	Industrial cleaning services	30,157.00
United Republic of Tanzania	MANENO CONSTRUCTION &TRANSPORT CO L	Transportation, storage, mail services	40,414.05
United Republic of Tanzania	MSHINGO AND COMPANY LIMITED	Environmental services	128,601.53
United Republic of Tanzania	MSHINGO AND COMPANY LIMITED	Land, building and structures	121,518.67
United Republic of Tanzania	NAPAKU ENTERPRISES LTD	Transportation, storage, mail services	74,385.74
United Republic of Tanzania	NORPLAN TANZANIA LIMITED	Building and maintenance services	1,095,000.00
United Republic of Tanzania	SIRAHA TRADERS COMPANY LTD	Environmental services	45,888.72
United Republic of Tanzania	STORM SAFARIS	Transportation, storage, mail services	133,193.55
United Republic of Tanzania	TEMA GENERAL TRADERS	Transportation, storage, mail services	2,766,794.48
United Republic of Tanzania	TOTAL TANZANIA LTD	Fuels and lubricants etc.	277,417.10
United Republic of Tanzania	UNDP TANZANIA	Politics and civic affairs services	46,255.07
·	WIA COMPANY LIMITED	Engineering and research services	
United Republic of Tanzania		<u> </u>	31,800.00
United Republic of Tanzania	YASAHH INVESTMENT AND CO. LTD	Transportation, storage, mail services	35,818.40
United States of America	Agribusiness Systems International	Management and admin services	195,152.00
United States of America	AIRBORNE SYSTEMS NORTH AMERICA OF N	Transportation, storage, mail services	2,555,386.00
United States of America	Associated ENERGY CROUD II C	Engineering and research services	40,000.00
United States of America	ASSOCIATED ENERGY GROUP LLC	Fuels and lubricants etc.	4,396,000.00
United States of America	AUTHENTIC LEADERSHIP INSTITUTE INC	Education and training services	117,000.00
United States of America	DEFENSE FINANCE AND ACCOUNTING SERV	Politics and civic affairs services	38,959.20
United States of America	DEFENSE LOGISTICS AGENCY AVIATION	Politics and civic affairs services	2,217,259.00



Location of supplier	Supplier name	Category description	PO value (USD)
WFP continued United States of America	Dell Marketing L P	Industrial cleaning services	522.00
United States of America	Dell Marketing L P	IT and communications equipment	251,150.91
United States of America	Development Information Services In	Management and admin services	40,437.50
United States of America	East African Traders & Brokers LLC	Transportation, storage, mail services	804,600.39
United States of America	EBS International LLC	Management and admin services	45,000.00
United States of America	Emerging Markets Communications Inc	Engineering and research services	4,772,819.00
United States of America United States of America	Emerging Markets Communications Inc Emerging Markets Communications Inc	IT and communications equipment Transportation, storage, mail services	34,314.26 800,000.00
United States of America	ENCOMPASS LLC	Education and training services	458,069.62
United States of America	ENCOMPASS LLC	Management and admin services	291,148.00
United States of America	ENVIRONMENTAL SYSTEMS RESEARCH INST	Management and admin services	196,979.00
United States of America	GEC RISK ADVISORY LLC	Management and admin services	85,464.00
United States of America	GEODIS WILSON USA Inc.	Transportation, storage, mail services	6,133,281.64
United States of America	Groundswell Global Research Inc	Management and admin services	35,565.00
United States of America	HEWITT ASSOCIATES LLC	Management and admin services	147,160.00
United States of America United States of America	Hudson Ethics Consulting,LLC iMMAP INC	Management and admin services Management and admin services	80,000.00 115,499.27
United States of America	Indecomm Holdings Inc	Management and admin services	211,414.00
United States of America	INDIAN OCEAN PROPERTIES LLC	Management and admin services	95,550.00
United States of America	INSTEDD INC	Management and admin services	31,975.00
United States of America	International Food Policy Research	Management and admin services	325,000.00
United States of America	INTERNATIONAL INITIATIVE FOR IMPACT	Management and admin services	250,000.00
United States of America	International SOS Government Servic	IT and communications equipment	94,712.28
United States of America	International SOS Government Servic	Medical equipment	388,124.86
United States of America United States of America	LIBERTY GLORY CORPORATION LIBERTY GLORY CORPORATION	Industrial cleaning services	551,256.93 14,356,947.60
United States of America	Madico Incorporated	Transportation, storage, mail services Structures, construction components	37,000.00
United States of America	McHenry Priestley Aviation LLC	Transportation, storage, mail services	355,888.10
United States of America	MERCURY PUBLIC AFFAIRS LLC	Management and admin services	80,000.00
United States of America	MOBILE ACCORD INC	Education and training services	50,260.00
United States of America	MOBILE ACCORD INC	Management and admin services	367,734.00
United States of America	New York University	Education and training services	240,000.00
United States of America	OLPC INC	IT and communications equipment	40,144.17
United States of America	ONA SYSTEMS INC	IT and communications equipment	41,540.00
United States of America	PLANSON INTERNATIONAL CO.	Industrial cleaning services	1,212.00
United States of America United States of America	PLANSON INTERNATIONAL CO. PLANSON INTERNATIONAL CO.	IT and communications equipment Management and admin services	645,120.65 146.54
United States of America	PLANSON INTERNATIONAL CO.	Office equipment	30,728.00
United States of America	PLANSON INTERNATIONAL CO.	Transportation, storage, mail services	2,405.31
United States of America	POPULATION MEDIA CENTER	Management and admin services	61,000.00
United States of America	Premise Data Corporation	Management and admin services	450,000.00
United States of America	PROJECT HEALTHY CHILDREN	Industrial cleaning services	6,623.00
United States of America	PROJECT HEALTHY CHILDREN	Industrial manufacturing services	15,000.00
United States of America	PROJECT HEALTHY CHILDREN	Management and admin services	4,000.00
United States of America United States of America	PROJECT HEALTHY CHILDREN RELIANCE BULK CARRIERS LLC	Services industry equipment	13,750.00 2,329,412.50
United States of America	SAMA SOURCE INC.	Transportation, storage, mail services Education and training services	82,000.00
United States of America	SCHUYLER LINE NAVIGATION	Transportation, storage, mail services	1,006,536.69
United States of America	SEALIFT HOLDINGS INC.	Transportation, storage, mail services	3,682,485.50
United States of America	Singularity Education Group	Management and admin services	90,000.00
United States of America	Synaptica, LLC	Management and admin services	99,082.00
United States of America	TANGO INTERNATIONAL, INC	Education and training services	156,231.00
United States of America	TANGO INTERNATIONAL, INC	Management and admin services	376,527.00
United States of America	The Johns Hopkins University School	Education and training services Management and admin services	100,057.00
United States of America United States of America	The Johns Hopkins University School The Konterra Group,LLC	Management and admin services	69,804.00 1,143,815.00
United States of America	The United Nations Children's Emerg	Engineering and research services	100,000.00
United States of America	THORNTON TOMASETTI INC	Industrial cleaning services	100,322.00
United States of America	TRUSTEES OF COLUMBIA UNIVERSITY IN	Management and admin services	124,443.00
United States of America	U.S. OCEAN LLC	Transportation, storage, mail services	5,080,554.49
United States of America	UN/OCHA OFFICE COORD.OF HUMANITARIA	IT and communications equipment	30,900.00
United States of America	UNDP	Politics and civic affairs services	87,480.00
United States of America	UNDP ACCOUNTS SECTION	Politics and civic affairs services	50,000.00
United States of America United States of America	UNDP ACCOUNTS SECTION United Nations Headquarters	Politics and civic affairs services Politics and civic affairs services	86,000.00 10,873,840.91
United States of America	United Nations Headquarters	Published products	39,128.38
United States of America	UNITED NATIONS OFFICE FOR PROJECT S	Politics and civic affairs services	76,500.00
United States of America	UNITED NATIONS POPULATION FUND	Politics and civic affairs services	103,428.00
United States of America	UNIVERSITY OF SOUTH FLORIDA	Management and admin services	70,846.00
United States of America	WORLD FUEL SERVICES	Fuels and lubricants etc.	65,300.00
United States of America	WORLD FUEL SERVICES	Material handling machinery	470,000.00
United States of America	WORLD FUEL SERVICES	Transportation, storage, mail services	2,826,100.00
Unspecified countries	Cool Breeze Car Rentals	Transportation, storage, mail services	112,200.00
Unspecified countries Yemen	Maoro Hire Cars Limited Abdulsamad and Partners Co for Gene	Transportation, storage, mail services Politics and civic affairs services	62,107.43 55,176.00
Yemen	Abdulsamad and Partners Co for Gene	Transportation, storage, mail services	886,974.25
Yemen	ABR AL AQTAR FOR TRANSPORTING, CLE	Politics and civic affairs services	76,681.69
Yemen	ABR AL AQTAR FOR TRANSPORTING , CLE	Transportation, storage, mail services	545,382.52
Yemen	ABU ALI AL ORABI FOR TRADING AND	Politics and civic affairs services	118,993.17
Yemen	ABU ALI AL ORABI FOR TRADING AND	Transportation, storage, mail services	489,377.89
Yemen	Advanced Al-Arabia for Construction	Building and maintenance services	84,920.00
Yemen	AHMED NASSER AHMED AL SUBBARY	Transportation, storage, mail services	82,500.00
Yemen	ALTURIANY COMPUTER ACCESSORIES	Electrical systems components	8,028.94
Yemen	AI-THBHANY COMPUTER ACCESSORIES	IT and communications equipment	34,225.85



Location of supplier WFP continued	Supplier name	Category description	PO value (USD)
Yemen	AI-THBHANY COMPUTER ACCESSORIES	Office equipment	358.00
Yemen	AI-THBHANY COMPUTER ACCESSORIES	Power generation machinery	130,788.00
Yemen	Al-Arish for Contracting & Oi, Secu	Motor vehicles and parts	165,273.00
Yemen	Al-Arish for Contracting & Oi, Secu	Public order and security services	195,671.30
Yemen Yemen	Al-Arish for Contracting & Oi, Secu	Security and safety equipment	94,999.00 30,800.00
Yemen	AI-Arish for Contracting & Oi, Secu AL-FAKHRY FOR GENERAL TRADING AND	Transportation, storage, mail services Services industry equipment	42,400.00
Yemen	Al-Gammal for Transportation	Transportation, storage, mail services	855,314.31
Yemen	Al Duraibi General Services	Politics and civic affairs services	97,780.61
Yemen	Al Duraibi General Services	Transportation, storage, mail services	683,661.57
Yemen	AL ATHWARI CONTRACTING CENTER	Building and maintenance services	548,748.94
Yemen	AL ATHWARI CONTRACTING CENTER	Furniture	13,355.00
Yemen	AL ATHWARI CONTRACTING CENTER	IT and communications equipment	84,075.00
Yemen	AL ATHWARI CONTRACTING CENTER	Material handling machinery	1,900.00
Yemen	AL ATHWARI CONTRACTING CENTER	Security and safety equipment	23,790.00
Yemen Yemen	AL DHAHI FACTORY AL Hadi Co for Transport and Logist	Material handling machinery Politics and civic affairs services	50,447.52 542,782.16
Yemen	AL Hadi Co for Transport and Logist AL Hadi Co for Transport and Logist	Transportation, storage, mail services	2,159,634.12
Yemen	Al Jazeera Insurance and Reinsuranc	Financial and insurance services	31,522.00
Yemen	Al Nada Center for General Services	Transportation, storage, mail services	2,183,706.93
Yemen	Al Saeed Trading Company	Politics and civic affairs services	253,295.37
Yemen	Al Sharjabi for Custom Clearance	Politics and civic affairs services	90,047.80
Yemen	Al Sharjabi for Custom Clearance	Transportation, storage, mail services	627,013.06
Yemen	ALI AHMED ALI SULIEMAN	Transportation, storage, mail services	108,000.00
Yemen	Ali Mohammed Mukred Al-Hammadi	Transportation, storage, mail services	87,000.00
Yemen	AUTOMOTIVE & MACHINERY TRADING CENT	Motor vehicles and parts	562,900.00
Yemen	AUTOMOTIVE & MACHINERY TRADING CENT	Transportation, storage, mail services	131,524.79
Yemen	AWLAD ABU HASSAN COMP. TRADE AND	Politics and civic affairs services	278,119.77
Yemen Yemen	AWLAD ABU HASSAN COMP. TRADE AND BEN RAJEH CORPORATION FOR TRANSPORT	Transportation, storage, mail services	750,420.08 72,828.48
Yemen	BEN RAJEH CORPORATION FOR TRANSPORT	Politics and civic affairs services Transportation, storage, mail services	756,496.55
Yemen	COMPUTER ENGINEERING WORLD, (CEW)	IT and communications equipment	89,240.91
Yemen	DHL YEMEN LTD	Transportation, storage, mail services	286,704.00
Yemen	DHOFAR FOR SERVICE LAND TRANSPORT	Politics and civic affairs services	228,488.45
Yemen	DHOFAR FOR SERVICE LAND TRANSPORT	Transportation, storage, mail services	594,252.18
Yemen	DHOFAR TOURISM AGENCY	Transportation, storage, mail services	2,274,475.00
Yemen	FREE TOWN FURNITURE	Furniture	45,550.00
Yemen	Gamal for Transportation Shipment a	Politics and civic affairs services	108,928.92
Yemen	Gamal for Transportation Shipment a	Transportation, storage, mail services	900,802.58
Yemen	Griffin Ltd	Distribution equipment	61,920.00
Yemen	Griffin Ltd	Domestic appliances and electronics	1,800.00
Yemen	Griffin Ltd	Electrical systems components	33,150.00
Yemen	Griffin Ltd Griffin Ltd	Environmental services	1,009,844.74
Yemen Yemen	Griffin Ltd	IT and communications equipment Power generation machinery	202,210.35 75,536.12
Yemen	Griffin Ltd	Security and safety equipment	65,700.00
Yemen	Hamdi & Fawzi Mohamed Thabit Al Sha	Management and admin services	54,000.00
Yemen	Hammeid Hussein Al-Kaboos	Transportation, storage, mail services	120,000.00
Yemen	HASSAN ABDULLAH KASSIM MOHAMMED	Management and admin services	33,000.00
Yemen	INTERNATIONAL SHIPPING CO. LTD	Transportation, storage, mail services	121,535.00
Yemen	MAEEN FOR OIL & GAS COMPANIES SERVI	Politics and civic affairs services	135,488.39
Yemen	MAEEN FOR OIL & GAS COMPANIES SERVI	Services industry equipment	59,400.00
Yemen	MAEEN FOR OIL & GAS COMPANIES SERVI	Transportation, storage, mail services	894,538.43
Yemen	MAM International Corporation	Electrical systems components	3,200.00
Yemen	MAM International Corporation	IT and communications equipment	35,737.00
Yemen	MOHAMMED ABDULLAH FAHEM	Transportation, storage, mail services	171,396.00
Yemen Yemen	Mohammed Ali Al Dharasi EST for Imp	Transportation, storage, mail services	30,000.00
Yemen	Mohammed Ali Al-Dharasi EST for Imp MTN YEMEN	Fuels and lubricants etc. Engineering and research services	53,106.28 193,539.02
Yemen	NASHWAN FOR TRADING AND OIL FIELD	Transportation, storage, mail services	51,390.99
Yemen	NATIONAL GRAIN SILOS LTD	Transportation, storage, mail services	1,231,943.17
Yemen	Net Experts	Electrical systems components	1,400.00
Yemen	Net Experts	IT and communications equipment	107,376.26
Yemen	Net Experts	Office equipment	7,410.00
Yemen	Net Experts	Public order and security services	1,630.00
Yemen	NETWORLD Systems	IT and communications equipment	212,975.00
Yemen	Prodigy Systems	IT and communications equipment	5,220.00
Yemen	Prodigy Systems	Management and admin services	39,600.00
Yemen	PUBLIC TELECOMMUNICATION CORP.	Engineering and research services	40,320.00
Yemen	Saba a Gas for Contr and Oil Servic	Security and safety equipment	37,574.40
Yemen	SGS YEMEN QUALITY SERVICES	Engineering and research services	72,357.39
Yemen Yemen	SHAMMAKH SYSTEMS & COMPUTER SHAMMAKH SYSTEMS & COMPUTER	Electrical systems components	420.00
Yemen	SHAMMAKH SYSTEMS & COMPUTER SHAMMAKH SYSTEMS & COMPUTER	IT and communications equipment Office equipment	31,340.00 13,700.00
Yemen	Sheba Hotel	Education and training services	93,157.00
Yemen	SOCIETE INTERNATIONAL DE GRAND ROUT	Transportation, storage, mail services	35,950.58
Yemen	STALLION SECURITY & SAFETY SERVICES	Public order and security services	78,300.00
Yemen	TEHAMA TRADING COMPANY	Electrical systems components	43,652.42
Yemen	TEHAMA TRADING COMPANY	Power generation machinery	148,840.00
Yemen	UNITED NATIONS CHILDREN'S FUND	Education and training services	858,028.06
Yemen	UNITED NATIONS CHILDREN'S FUND	Environmental services	31,474.05
Yemen	UNITED NATIONS CHILDREN'S FUND	Management and admin services	145,226.51
Yemen	UNITED NATIONS CHILDREN'S FUND	Politics and civic affairs services	393,875.00
Yemen	UNITED NATIONS DEVELOPMENT PROGRAMM	Environmental services	796,691.00



Location of supplier WFP continued	Supplier name	Category description	PO value (USD)
Yemen	UNITED NATIONS DEVELOPMENT PROGRAMM	Management and admin services	41,443.49
Yemen	UNITED NATIONS DEVELOPMENT PROGRAMM	Politics and civic affairs services	4,539,756.90
Yemen	UNITED NATIONS DEVELOPMENT PROGRAMM	Public order and security services	512,912.85
Yemen	Universal Rent a Car - Hertz	Transportation, storage, mail services	293,200.00
Yemen	WORLD LINK	Politics and civic affairs services	548,745.04
Yemen	WORLD LINK	Transportation, storage, mail services	777,662.31
Yemen	Yemen Armored	Transportation, storage, mail services	422,100.00
Yemen	Yemen COMPANY for industrial INVEST	Financial and insurance services	94,761.76
Yemen Yemen	Yemen COMPANY for industrial INVEST	Transportation, storage, mail services	189,523.50
Yemen	YEMEN MOBILE YEMEN PETROLEUM COMPANY-ADEN BRANCH	Engineering and research services Fuels and lubricants etc.	39,089.77 44,802.08
Yemen	YEMEN PETROLEUM COMPANY-ADEN BRANCH	Public sector related services	39,584.17
Yemen	YEMEN PETROLEUM COMPANY-ADEN BRANCH	Transportation, storage, mail services	130,824.83
Yemen	YEMEN POLLING CENTER	Management and admin services	99,960.00
Zambia	AFRICONNECT ZAMBIA LIMITED	Management and admin services	129,403.33
Zambia	Agro Fuel Investments Limited	Transportation, storage, mail services	84,325.50
Zambia	Badat Agencies	Transportation, storage, mail services	339,247.31
Zambia	BOLLORE AFRICA LOGISTICS ZAMBIA LIM	Transportation, storage, mail services	390,011.01
Zambia	BORN TO CARE TRADING AND TRANSPORT	Transportation, storage, mail services	44,159.03
Zambia	Freight and Passenger services ltd	Transportation, storage, mail services	1,565,152.92
Zambia	HILL AND DELAMAIN ZAMBIA LIMITED	Transportation, storage, mail services	39,120.62
Zambia	KAVULAMUNGU BARGAIN CENTRE	Transportation, storage, mail services	1,181,004.33
Zambia	LEOPACK MARKETING (PVT) LTD	Transportation, storage, mail services	265,842.68
Zambia	LIBERTY TRANSPORT	Transportation, storage, mail services	380,066.40
Zambia	LIFT AND SHIFT TRUCKING Z LTD	Transportation, storage, mail services	323,056.44
Zambia	MAYFAIR INSURANCE COMPANY ZAMBIA LI	Politics and civic affairs services	86,548.15
Zambia	MUTETE HARDWARE	Transportation, storage, mail services	39,790.78
Zambia	Nissichilo Suppliers	Transportation, storage, mail services	45,928.16
Zambia	TAJ FREIGHT AND LOGISTICS	Transportation, storage, mail services	420,705.44
Zambia Zambia	UNITED NATIONS DEVELOPMENT PROGRAMM YM TRUCKING LIMITED	Politics and civic affairs services	58,178.60
Zimbabwe	AUTOSPHERE PARTS ENTERPRISES (PVT)	Transportation, storage, mail services Transportation, storage, mail services	109,616.61 35,186.02
Zimbabwe	BAK LOGISTICS (PRIVATE) LIMITED	Transportation, storage, mail services	197,394.38
Zimbabwe	BILLY RAY ENTERPRISES (PRIVATE) LIM	Transportation, storage, mail services	49,877.40
Zimbabwe	CANEGROWERS TRANSPORTERS (PRIVATE)	Transportation, storage, mail services	60,000.00
Zimbabwe	COLBRO TRANSPORT PVT LTD	Transportation, storage, mail services	145,236.97
Zimbabwe	COOPERS LOGISTICS PVT LTD	Transportation, storage, mail services	42,895.11
Zimbabwe	CROSS COUNTRY TRANSPORT (PTY) LTD	Transportation, storage, mail services	701,182.67
Zimbabwe	DDNS SECURITY OPERATIONS PVT LTD TA	Politics and civic affairs services	146,248.42
Zimbabwe	DECENT TRANSPORT PVT LTD	Transportation, storage, mail services	41,600.00
Zimbabwe	Denjey Enterprises (PVT) LTD	Transportation, storage, mail services	154,956.82
Zimbabwe	East African Traders & Brokers LLC	Transportation, storage, mail services	150,097.50
Zimbabwe	ECONET WIRELESS (Pvt) Ltd	Politics and civic affairs services	198,000.20
Zimbabwe	GREGORY GIBSON PETERS	Management and admin services	96,000.00
Zimbabwe	HALWICK INVESTMENTS T/A WHELSON TRA	Transportation, storage, mail services	207,680.40
Zimbabwe	INSBURG AGENCIES (PVT) LIMITED T/A	Transportation, storage, mail services	122,400.00
Zimbabwe	J AND P SECURITY (PVT) LTD	Public order and security services	262,607.43
Zimbabwe	KING AND SONS A Division of Sturro	Transportation, storage, mail services	315,900.25 371,025.50
Zimbabwe Zimbabwe	LEOPACK MARKETING (PVT) LTD LIQUIDTELECOM ZIMBABWE	Transportation, storage, mail services Engineering and research services	35.150.00
Zimbabwe	MANICA ZIMBABWE	Transportation, storage, mail services	43,325.74
Zimbabwe	MINISTRY OF HEALTH AND CHILD WELFAR	Editorial, design, graphic services	5,610.00
Zimbabwe	MINISTRY OF HEALTH AND CHILD WELFAR	Education and training services	31,294.20
Zimbabwe	MOTORBILLY INVESTMENTS PVT LTD T/A	Transportation, storage, mail services	52,867.50
Zimbabwe	ONARA TRANSPORT LOGISTICS (PVT) LTD	Transportation, storage, mail services	34,997.51
Zimbabwe	PELCRAVIA ENTERPRISES T/A STAR INTE	Transportation, storage, mail services	310,742.20
Zimbabwe	PRAYMOST INVESTMENTS (PVT) LTD	Transportation, storage, mail services	37,014.80
Zimbabwe	RETVIC TRADING (PVT) LTD	Transportation, storage, mail services	31,951.71
Zimbabwe	RID BRAVO INVESTMENTS	Transportation, storage, mail services	182,245.25
Zimbabwe	SINTLESS SERVICES (PVT) LTD t/a PHI	Transportation, storage, mail services	43,088.86
Zimbabwe	SIRDC-FNC, SCIENTIFIC AND INDUSTRIA	Management and admin services	151,930.00
Zimbabwe	SOCOTEC INTERNATIONAL SERVICES -Zim	Transportation, storage, mail services	86,862.40
Zimbabwe	SYCOTT TRANSPORT (PVT) LTD	Transportation, storage, mail services	31,454.84
Zimbabwe	THE BIG SIX (Pvt) Ltd.	Transportation, storage, mail services	40,729.60
Zimbabwe	TOTAL ZIMBABWE	Fuels and lubricants etc.	85,000.00
Zimbabwe	TOTAL ZIMBABWE	Transportation, storage, mail services	42,513.94
Zimbabwe	UNDP ZIMBABWE	Management and admin services	46,000.00 85,416,67
Zimbabwe Zimbabwe	UNDP ZIMBABWE	Politics and civic affairs services	85,416.67
WHO	UNIQUIP PVT LTD T/A I.T.R TRANSPORT	Transportation, storage, mail services	62,086.50
Afghanistan	Name withheld for security reasons	Building and maintenance services	292,551.88
Afghanistan	Name withheld for security reasons	Engineering and research services	184,064.02
Afghanistan	Name withheld for security reasons	Financial and insurance services	13,881,913.00
Afghanistan	Name withheld for security reasons	Healthcare services	7,758,754.60
Afghanistan	Name withheld for security reasons	IT and communications equipment	87,286.58
Afghanistan	Name withheld for security reasons	Laboratory and testing equipment	203,009.06
Afghanistan	Name withheld for security reasons	Management and admin services	1,658,961.43
Afghanistan	Name withheld for security reasons	Medical equipment	457,537.50
Afghanistan	Name withheld for security reasons	Transportation, storage, mail services	79,059.00
Algeria	EURL CGPS	Building and maintenance services	45,235.21
Algeria	EURL MILIPOLE	Office equipment	56,402.77
Algeria	HOTEL MERCURE ALGER AEREPORT	Healthcare services	135,666.34
Algeria	INSTITUT PASTEUR DALGERIE	Healthcare services	30,490.00
Algeria	KHELLAF ASSIA RAHALI	Healthcare services	66,811.98



Location of supplier WHO continued	Supplier name	Category description	PO value (USD)
Algeria	SARL SODIMMED	Medical equipment	44,691.36
Algeria	SHERATON CLUB DES PINS	Healthcare services	99,135.26
Angola	INTER RENT ANGOLA, LDA	Politics and civic affairs services	179,197.18
Angola	LITO TIPO INDUSTRIA GRAFICA LIMITADA	Healthcare services	125,212.58
Angola	Name withheld for security reasons	Financial and insurance services	146,925.30
Angola	SONANGALP,LDA	Healthcare services	108,929.03
Angola	UNITEL, SA	Politics and civic affairs services	107,316.69
Arab countries	ELITE TECH, SERVICE AND SOLUTION	IT and communications equipment	194,783.00
Arab countries	HI MOUDCO CO.	Medical equipment	150,502.00
Arab countries	JAMAL SONS TELECOM COMPUTER SYSTEM LTD		111,711.20
Arab countries	Name withheld for security reasons	Engineering and research services	63,200.00
Arab countries	Name withheld for security reasons	Healthcare services	1,396,378.36
Arab countries	OFFICE WORLD INVESTMENT	Office equipment	44,120.00
Arab countries	SECTOR SECURITY GROUP TECHNOLOGY	Material handling machinery	41,810.00
Argentina	256IDEAS	Healthcare services	35,680.00
Argentina	CENTRO ROSARINO DE ESTUDIOS PERINATALES		133,681.00
Argentina	INSTITUTO DE EFECTIVIDAD CLINICA Y SANITARI	•	54,697.00
Argentina	Name withheld for security reasons	Healthcare services	65,000.00
Argentina	UNIVERSIDAD NACIONAL DE MISIONES	Healthcare services	49,220.00
Armenia	AUA FUND	Engineering and research services	34,425.46
Armenia	MISSION EAST ARMENIA	Healthcare services	33,801.95
Armenia	Name withheld for security reasons	Healthcare services	103,975.00
Armenia	NATIONAL CENTER OF DISEASE CONTROL AND F		37,220.00
Australia	ACCESSUTS PTY LTD	Healthcare services	30,019.00
Australia	ARUP PTY LTD	Healthcare services	33,500.00
Australia	BOND UNIVERSITY	Healthcare services Healthcare services	48,588.86
	CODAN LTD.		
Australia	LANTERN CORPORATION PTY LTD	IT and communications equipment	102,062.44
Australia		Healthcare services	69,610.00
Australia	MAPS HOTELS & RESORTS SYDNEY 1 PTY LTD	Travel, food and lodging	130,881.31
Australia	MELBOURNE HEALTH	Healthcare services	35,788.00
Australia	MURDOCH CHILDRENS RESEARCH INSTITUTE	Healthcare services	53,910.89
Australia	Name withheld for security reasons	Healthcare services	1,726,869.94
Australia	NOSSAL INSTITUTE LIMITED	Healthcare services	194,893.06
Australia	PALINTEST AUSTRALIA AND ASIA PACIFIC	Laboratory and testing equipment	31,957.35
Australia	QIAGEN PTY LTD	Laboratory and testing equipment	33,443.11
Australia	RCPA QUALITY ASSURANCE PROGRAMS PTY LIN		111,300.00
Australia	SPEEDCAST PACIFIC PTY LIMITED	Engineering and research services	81,054.00
Australia	THE BELLETTES BAY COMPANY PTY LTD	Healthcare services	31,536.00
Australia	THE GEORGE INSTITUTE FOR GLOBAL HEALTH	Healthcare services	70,084.12
Australia	THE LANGHAM SYDNEY	Travel, food and lodging	79,343.73
Australia	THE SYDNEY CHILDRENS HOSPITALS NETWORK		47,499.99
Australia	THE UNIVERSITY OF NEWCASTLE	Healthcare services	40,000.00
Australia	THE UNIVERSITY OF QUEENSLAND - NO.1 ACCOUNTY	UNT Healthcare services	30,454.92
Australia	UNIVERSITY OF SYDNEY	Healthcare services	86,325.85
Australia	VAXXAS PTY LTD	Healthcare services	1,367,831.00
Australia	VICTORIAN INFECTIOUS DISEASES REFERENCE	LAB Healthcare services	57,000.00
Australia	WATERAID AUSTRALIA LIMITED	Healthcare services	58,500.00
Austria	AMEX EXPORT-IMPORT GMBH	Laboratory and testing equipment	688,084.79
Austria	AMEX EXPORT-IMPORT GMBH	Medical equipment	1,175,185.26
Austria	AMEX EXPORT-IMPORT GMBH	Security and safety equipment	98,447.65
Austria	EUROPEAN CENTRE FOR SOCIAL WELFARE POL	ICY Healthcare services	159,600.00
Austria	INTERNATIONAL FORUM GASTEIN	Healthcare services	40,133.78
Austria	KONFERENZHOTEL SCHLAINING GES.M.B.H.	Travel, food and lodging	33,938.78
Austria	MJ HOTELBETRIEB GMBH, IMPERIAL RIDING SCH	IOOI Travel, food and lodging	129,876.68
Austria	Name withheld for security reasons	Healthcare services	132,836.84
Azerbaijan	Name withheld for security reasons	Healthcare services	31,950.00
Bahrain	UNDP	Building and maintenance services	322,948.23
Bahrain	UNDP	Engineering and research services	307,826.58
Bahrain	UNDP	Financial and insurance services	31,453.30
Bahrain	UNDP	Healthcare services	1,211,741.57
Bahrain	UNDP	Management and admin services	45,540.04
Bahrain	UNDP	Politics and civic affairs services	81,037.97
Bahrain	UNDP	Travel, food and lodging	30,000.00
Bangladesh	BRAC CDM SAVAR	Healthcare services	38,799.06
Bangladesh	BRAC UNIVERSITY	Healthcare services	128,533.00
Bangladesh	DEPARTMENT OF MICROBIOLOGY	Healthcare services	341,108.59
Bangladesh	DEVCONSULTANTS LIMITED	Healthcare services	54,516.44
Bangladesh	DIRECTOR, NATIONAL INSTITUTE OF NEUROSCIE		56,697.47
Bangladesh	DIRECTOR, IEDCR	Healthcare services	574,130.31
Bangladesh	ENGENDERHEALTH BANGLADESH	Healthcare services	49,524.56
Bangladesh	G4S SECURE SOLUTIONS BANGLADESH (P) LTD.		37,590.35
Bangladesh	GLOBAL BRAND PVT. LTD.	IT and communications equipment	114,009.43
-	GULSHAN SERVICE STATION		
Bangladesh Bangladesh	ICDDR,B (INTERNATIONAL CENTRE FOR DIARRHO	Healthcare services	36,000.00 738,042.29
Bangladesh Bangladesh	•		
Bangladesh Bangladesh	INSTITUTE OF EPIDEMIOLOGY, DISEASE CONTRO		746,574.11
Bangladesh	M/S. BEXIMCO PHARMACEUTICALS LTD.	Medical equipment	103,578.34
Bangladosh	Name withheld for security reasons	Engineering and research services	107,220.86
Bangladash	Name withheld for security reasons	Healthcare services	170,320.00
Bangladesh	NAVANA TOYOTA 3S CENTER	Engineering and research services	40,000.00
Bangladesh	NEPTUNE PROPERTIES	Engineering and research services	653,729.93
Bangladesh	PARTNERS IN HEALTH AND DEVELOPMENT (PHD		36,494.89
Bangladesh	PRACTICAL ACTION	Healthcare services	74,701.87
Bangladesh	RESEARCH EVALUATION ASSOCIATES FOR DEVI		43,694.00
Bangladesh	ROYAL TULIP SEA PEARL BEACH RESORT & SPA	LIL Healtncare services	42,564.59



Location of supplier WHO continued	Supplier name	Category description	PO value (USD)
Bangladesh	SIS INFLEXIONPOINT (BD) LTD.	IT and communications equipment	36,988.84
Belarus	BELSENS LTD.	Editorial, design, graphic services	30,255.18
Belarus	FOREIGN LIMITED LIABILITY COMPANY HOTEL BEIJIN		55,889.50
Belarus	REPUBLICAN RESEARCH AND PRACTICAL CENTER F		90,900.00
Belarus	REPUBLICAN SCIENTIFIC AND PRACTICAL CENTRE F		175,280.00
Belgium	BECTON DICKINSON INTERNATIONAL	Laboratory and testing equipment	41,588.74
Belgium	CENTRE WALLOON DE RECHERCHES AGRONOMIQU	, , ,	75,631.54
Belgium		Financial and insurance services	272,178.32
Belgium	EUROPEAN COMMISSION	Healthcare services	350,000.00
Belgium	FUJIREBIO EUROPE NV	Laboratory and testing equipment	30,462.91
Belgium	HEALTH RESEARCH FOR ACTION	Healthcare services	1,042,064.63
Belgium	HERA	Healthcare services	194,950.33
Belgium	INSTITUTE OF TROPICAL MEDICINE	Healthcare services	70,575.00
Belgium	INSTITUTE OF TROPICAL MEDICINE ANTWERP	Healthcare services	133,855.14
Belgium	INSTITUTE OF TROPICAL MEDICINE ANTWERP	Laboratory and testing equipment	219,960.40
Belgium	INSTITUUT VOOR TROPISCHE GENEESKUNDE	Healthcare services	31,020.00
Belgium	Name withheld for security reasons	Healthcare services	295,575.02
Belgium	SCIENTIFIC INSTITUTE OF PUBLIC HEALTH (IPH), BIO		46,200.00
Belgium	SITA COOPERATIVE SOCIETY	Engineering and research services	997,820.97
Benin	CENTRE DE RECHERCHE EN REPRODUCTION HUMA	<u> </u>	64,728.00
Benin	CENTRE DE RECHERCHE ENTOMOLOGIQUE DE COT		50,000.00
Benin		Healthcare services	60,260.63
Benin	Name withheld for security reasons	Healthcare services	127,907.82
Benin	PROGRAMME NATIONAL CONTRE LA TUBERCULOSE		127,743.00
Benin	SOCIETE DE GESTION BENIN MARINA HOTEL	Healthcare services	31,378.01
Benin	UNICEF	Medical equipment	913,570.05
Benin	UNICEF	Pharmaceuticals, contraceptives, vaccines	7,980,992.49
Benin	YESSOUFOU ABIBA	Engineering and research services	34,805.96
Bosnia and Herzegovina	AGENCIJA ZA SERTIFIKACIJU, AKREDITACIJU I UNAP	0 0	104,942.32
Bosnia and Herzegovina	PUBLIC HEALTH INSTITUTE OF REPUBLIC OF SRPSK		49,800.00
<u> </u>	UNIVERZITET U ISTOCNOM SARAJEVU	Healthcare services	
Bosnia and Herzegovina Brazil			112,482.32
		Travel, food and lodging	52,857.17
Brazil		Healthcare services	152,314.71
Brazil	FAEPA-FUNDAÇÃO DE APOIO AO ENSINO, PESQUISA		159,605.00
Brazil	FIOTEC â€" FUNDAÇÃO PARA O DESENVOLVIMENT	•	1,051,754.39
Brazil	FUNDEP - FUNDACAO DE DESENVOLVIMENTO DA PE		30,073.00
Brazil	Name withheld for security reasons	Financial and insurance services	140,000.00
Brazil	Name withheld for security reasons	Healthcare services	158,620.00
Bulgaria	COMAC MEDICAL LTD	Healthcare services	1,268,929.99
Burkina Faso	BBS FIRST SECURITY	Building and maintenance services	102,025.93
Burkina Faso	CENTRE DE RECHERCHE EN SANTE DE NOUNA	Healthcare services	295,851.02
Burkina Faso	CENTRE MURAZ/INSTITUT DE RECHERCHE EN SCIEN		50,000.00
Burkina Faso	CGS MEDICAL SARL	Office equipment	35,618.92
Burkina Faso	EGSN WEND-PANGA	Building and maintenance services	140,507.93
Burkina Faso	EMOF SERVICES SARL	Medical equipment	141,547.02
Burkina Faso	FAST PRINT	Healthcare services	79,502.52
Burkina Faso	GROUPE DE RECHERCHE ACTION EN SANTE (GRAS)		49,335.00
Burkina Faso	INITIATIVES CONSEIL INTERNATIONAL-SANTE	Healthcare services	45,984.03
Burkina Faso	INSTITUT DE RECHERCHE EN SCIENCES DE LA SAN		321,728.12
Burkina Faso	Name withheld for security reasons	Healthcare services	179,137.91
Burkina Faso	SONABEL	Healthcare services	124,059.97
Burkina Faso	TOTAL	Office equipment	103,199.17
Burkina Faso	UNIVERSITÉ CATHOLIQUE DE L'AFRIQUE DE L'OUES		82,414.00
Burkina Faso	WEST AFRICAN HEALTH ORGANISATION	Healthcare services	33,210.00
Cabo Verde	HOTEL VULCAO	Healthcare services	33,008.08
Cambodia	ARMSTRONG ENGINEERING CO., LTD	IT and communications equipment	33,215.83
Cambodia	BORITRA BUILDING	Engineering and research services	180,000.00
Cambodia	CAMBODIA TRUST	Healthcare services	61,776.00
Cambodia	EUROP CONTINENTS (CAMBODIA)	Laboratory and testing equipment	201,300.00
Cambodia	HANDICAP INTERNATIONAL - DAU	Healthcare services	45,990.00
Cambodia	Name withheld for security reasons	Healthcare services	120,500.00
Cambodia	NATIONAL CENTER FOR ENTOMOLOGY, PARASITOLO		330,206.40
Cambodia	NATIONAL INSTITUTE OF PUBLIC HEALTH	Healthcare services	104,700.00
Cambodia	PASTEUR INSTITUTE OF CAMBODIA	Healthcare services	74,994.00
Cambodia	PERSONS WITH DISABILITIES FOUNDATION (PWDF)	Healthcare services	108,931.00
Cambodia	PROFESSIONAL IT GROUP CO., LTD	Laboratory and testing equipment	62,675.00
Cambodia	UNDP REPRESENTATIVE	Engineering and research services	42,593.25
Cameroon	AFRONET INTERNATIONAL SARL	Healthcare services	56,159.91
Cameroon	BETA PRINT SARL	Healthcare services	42,966.14
Cameroon	BODY LIFE HOME CORPORATE	Office equipment	33,873.87
Cameroon	CENTRE DE BIOTECHNOLOGIE(CBT)	Healthcare services	49,984.00
Cameroon	CENTRE PASTEUR DU CAMEROUN	Healthcare services	49,075.00
Cameroon	COLORIX	Healthcare services	88,649.63
Cameroon	ETS AHMADOU BOUBA	Healthcare services	40,181.92
Cameroon	ETS KING GEORGES	Healthcare services	92,276.33
Cameroon	GROUPE INTER PRESS SARL	Healthcare services	32,367.96
Cameroon	INGOSEN CORPORATION LTD	IT and communications equipment	53,112.23
Cameroon	LOXEA	Healthcare services	210,210.74
Cameroon	MEDIBEST SARL	Medical equipment	49,245.10
Cameroon	Name withheld for security reasons	Healthcare services	423,463.99
Cameroon	ORANGE CAMEROUN SA	Healthcare services	157,365.61
Cameroon	RESEARCH FOUNDATION IN TROPICAL DISEASES AN		63,107.00
Cameroon	SAT PHARMA SARL	Medical equipment	48,410.15
Canada	CAPRA INTERNATIONAL INC	Healthcare services	197,283.80
			,



Location of supplier WHO continued	Supplier name	Category description	PO value (USD)
Canada	CENTRE FOR AUTHENTIC COMMUNICATION	Engineering and research services	100,000.00
Canada	DUNDEX NETWORK	Management and admin services	34,224.75
Canada	ELECTORAL SERVICES INTERNATIONAL INC.	Laboratory and testing equipment	794,500.00
Canada	HABITAT HEALTH IMPACT CONSULTING CORPORATI		31,928.00
Canada	HEALTH HOUNDS INC.	Healthcare services	36,030.54
Canada	MCMASTER UNIVERSITY	Healthcare services	40,796.18
Canada	Name withheld for security reasons	Healthcare services	1,423,724.59
Canada	PUBLIC HEALTH AGENCY OF CANADA (PHAC)	Healthcare services	67,344.71
Canada	SAVE THE CHILDREN CANADA	Healthcare services	2,483,307.00
Canada	SINAI HEALTH SYSTEM	Healthcare services	57,590.00
Canada	ST MICHAELS HOSPITAL	Healthcare services	100,000.00
Canada	TDV GLOBAL INC	Healthcare services	139,485.00
Canada	UNIVERSITE DE MONTREAL	Healthcare services	149,985.00
Canada	UNIVERSITY OF CALGARY	Healthcare services	50,000.00
Canada	WHAT WORLD STRATEGIES	Healthcare services	39,500.00
Canada	WORLD VISION INTERNATIONAL	Healthcare services	1,872,358.00
Central African Republic	C.TRA.BA	Transportation, storage, mail services	36,875.46
Central African Republic	ENCATRAM-MULTI-SERVICES	IT and communications equipment	33,828.92
Central African Republic	GECOM-RCA	Healthcare services	105,495.63
Central African Republic	INSTITUT PASTEUR DE BANGUI	Healthcare services	31,318.00
Central African Republic	MAXI-SERVICE	Engineering and research services	123,050.17
Central African Republic	MAXI-SERVICE	Healthcare services	50,300.95
Central African Republic	MINUSCA	Healthcare services	33,840.66
Central African Republic	PRESTO SERVICES	Healthcare services	58,751.82
Central African Republic	SUPER MARCHE RAYAN	Office equipment	45,794.69
Central African Republic	UNFPA	Medical equipment	48,066.26
Chad	AMI TCHAD	Building and maintenance services	158,993.86
Chad	ETS OUMA TCHAD BAZAR	Healthcare services	36,894.02
Chad	HOPITAL REGIONAL DE KOUMRA	Healthcare services	59,928.04
Chad	INTERNATIONAL RESCUE COMMITTEE	Healthcare services	427,500.00
Chad	Name withheld for security reasons	Healthcare services	72,205.02
Chad	SOCIETE NATIONALE DELECTRICITE	Engineering and research services	299,900.53
Chad	SOCIETE TCHADIENNE DAFFRETEMENT ET DE TRAN		38,062.31
China	BAISHAN HEALTHY HOME MEDICAL INSTRUMENT CO		44,451.79
China	BEIJING AIYIXINDA INTERNATIONAL ADVERTISING CO		36,425.37
China	BEIJING OTTO LIFE INTERNATIONAL TRADE CO., LTD		95,059.88
China		Laboratory and testing equipment	99,560.00
China	CHINA DANDONG XIANGHE TRADING CO., LTD.	Office equipment	90,228.20
China			
China	CHINA NATIONAL HEALTH DEVELOPMENT RESEARC CHINA YALU RIVER INDUSTRIAL (HK) LIMITED	Healthcare services	37,698.00 52,024.00
	, ,		
China China		Laboratory and testing equipment	73,450.00
		IT and communications equipment	118,155.00
China		Laboratory and testing equipment	126,650.00
China	DANDONG DATONG RIVER TRADING CO.,LTD	Medical equipment	71,900.00
China	DANDONG DUQQIAN TRADE CO. LTD	Medical equipment	129,000.00
China China	DANDONG HONGRA TRADE CO. LTD	Office equipment	145,040.00
		IT and communications equipment	95,821.00
China	DANDONG HONGDA TRADE CO. LTD	Laboratory and testing equipment	36,456.00
China	DANDONG HIGANG TRADE CO. LTD	Office equipment	142,100.00
China	DANDONG JIKANG TRADE CO., LTD	Medical equipment	109,200.00
China	DANDONG JIKANG TRADE CO., LTD	Office equipment	33,620.00
China	DANDONG JILI TRADING CO., LTD	Medical equipment	59,890.00
China	DANDONG LAND TRADE COMPANY LTD	Medical equipment	44,800.00
China	DANDONG LAND TRADE COMPANY LTD	Office equipment	49,022.00
China	DANDONG LONGXUN TRADE CO. LTD	Office equipment	129,144.00
China		Laboratory and testing equipment	39,050.00
China	DANDONG QIANCANG TRADING CO.,LTD	Medical equipment	160,774.00
China	DANDONG QIANCANG TRADING CO.,LTD	Office equipment	38,454.33
China		IT and communications equipment	116,995.60
China		Laboratory and testing equipment	30,401.46
China		Office equipment	33,759.59
China	DANDONG TIANCHENG TRADE CO., LTD	Medical equipment	78,300.00
China		Laboratory and testing equipment	38,514.30
China		Office equipment	35,571.85
China		Medical equipment	49,480.00
China	DANDONG XUCHENG INDUSTRIAL TRADING CO. LTD		35,030.00
China	DANDONG ZHANRONG TRADE CO. LTD	IT and communications equipment	77,650.00
China	DANDONG ZHANRONG TRADE CO. LTD	Laboratory and testing equipment	46,200.00
China	DIPLOMATIC SERVICE BUREAU	Engineering and research services	276,400.99
China	GMAX TECHNOLOGIES LIMITED	Office equipment	30,600.00
China		Laboratory and testing equipment	37,700.00
China	HAIER MEDICAL AND LABORATORY PRODUCTS CO.,		115,700.00
China	HMST	Healthcare services	38,370.00
China	HONG KONG RYONGHUN TRADING CO., LIMITED	IT and communications equipment	31,438.00
China	HONG KONG RYONGHUN TRADING CO., LIMITED	Office equipment	37,500.00
China	HONGKONG MIAOXIN INTERNATIONAL TRADING COF	Office equipment	30,550.00
China	INSTITUTE FOR VIRAL DISEASE CONTROL AND PREV	Healthcare services	169,750.68
China	KREAB GAVIN ANDERSON (HONG KONG) LTD	Healthcare services	149,600.00
China	KUNHSAN DUKE UNIVERSITY	Healthcare services	107,000.00
China	LOGTAG RECORDERS (HK) LTD	Material handling machinery	380,500.00
China	MR GLOBAL (HK) LIMITED	Medical equipment	1,146,685.00
China	NATIONAL CENTER FOR TB PREVENTION AND CONT	Healthcare services	35,313.00
China	NATIONAL INSTITUTE OF PARASITIC DISEASES, CHIM	Healthcare services	78,309.76
China	NATIONAL INSTITUTES FOR FOOD AND DRUG CONTI	Healthcare services	30,000.00



Location of supplier	Supplier name	Category description	PO value (USD)
WHO continued China	PACNET SERVICES ASIA DACIEIO (LIV) I IMITED	Engineering and research services	35,640.00
China China	PACNET SERVICES ASIA PACIFIC (HK) LIMITED PAN OCEAN INVESTMENTS GROUP LIMITED	Engineering and research services Medical equipment	35,640.00 49,910.00
China	PUBLIC HEALTH SOLUTIONS, LTD.	Healthcare services	122,281.00
China	QUADRO SERVICE LIMITED	Travel, food and lodging	49,729.61
China	SHENYANG CITY JINTIANDA IMPORT & EXPORT TRA		70.118.28
China	SHENYANG CITY JINTIANDA IMPORT & EXPORT TRA		34,734.51
China	SHENZHEN MINDRAY BIO-MEDICAL ELECTRONICS (916,875.00
China	SHENZHEN WUZHOU GUEST HOUSE	Travel, food and lodging	48,073.00
China	STEELCASE ASIA PACIFIC LIMITED	Office equipment	45,395.00
China	STRYKER PACIFIC LIMITED	Medical equipment	34,629.00
China	THE GOVERNMENT OF THE HONG KONG SPECIAL A	• •	50,000.00
China	YORKOOL INTERNATIONAL LIMITED	Sports and recreational equipment	289,210.00
Colombia	CIDEIM	Healthcare services	93,799.00
Colombia	FUNDACION UNIVERSIDAD DE ANTIOQUIA	Healthcare services	45,000.00
Colombia	Name withheld for security reasons	Healthcare services	74,840.00
Colombia	UNIVERSIDAD DE ANTIOQUIA	Healthcare services	270,058.65
Comoros	SCIETS-CHINE	Healthcare services	403,051.00
Congo	APPROVISIONNEMENT CONGO SERVICES ACS	Motor vehicles and parts	183,808.60
Congo	BUREAUTIQUE ET SERVICE	Editorial, design, graphic services	304,291.35
Congo	CGGC	Engineering and research services	154,816.03
Congo	CHINA BEIJING BRCC	Engineering and research services	4,746,137.00
Congo	CONGO DISTRIB	Travel, food and lodging	68,971.87
Congo	DELOITTE TOUCHE TOHMATSU	Healthcare services	216,828.34
Congo	DHL	Transportation, storage, mail services	423,020.04
Congo	EDAU SCP CONGO	Engineering and research services	257,322.27
Congo	ETS NGAKS CONCEPT-INGENIERIE	Engineering and research services	71,114.32
Congo	HOTEL CONCORDE	Travel, food and lodging	44,617.33
Congo	LA MAIN VERTE	Building and maintenance services	143,699.46
Congo	LA MBOKA PLUS	Engineering and research services	38,358.42
Congo	LUCIENNE - SERVICES	Engineering and research services	70,742.89
Congo	Name withheld for security reasons	Healthcare services	33,739.00
Congo	NICOLAS ELOTA SERVICE- PSG	Building and maintenance services	54,579.37
Congo	NSIA CONGO ASSURANCES	Financial and insurance services	30,623.69
Congo	PI SERVICES AFRIQUE CENTRALE (PISAC)	Engineering and research services	437,387.16
Congo	PI SERVICES AFRIQUE CENTRALE (PISAC)	Healthcare services	81,732.00
Congo	PI SERVICES AFRIQUE CENTRALE (PISAC)	IT and communications equipment	30,418.73
Congo	SECURITZ	Engineering and research services	36,487.90
Congo	SERVTEC	Building and maintenance services	32,775.32
Congo	SOCETRA	Engineering and research services	77,110.00
Congo	SOCIETE ELONDA BARE	Healthcare services	69,900.00
Congo	SOCIETE NATIONALE DE DISTRIBUTION DEAU (SND		83,894.25
Congo	SOCIETE ROMEO & ALPHA & FRERES (RAF)	Engineering and research services	160,441.37
Congo	SOMAC SA	Building and maintenance services	293,736.27
Congo	STE LGM	Healthcare services	65,653.70
Congo	STHIC	Engineering and research services	75,275.03
Congo	SUPER TRANSIT INTERNATIONAL	Transportation, storage, mail services	69,175.31
Congo	TECHNOLOGIE DE NETTOYAGE	Building and maintenance services	103,204.64
Congo	X OIL CONGO	Motor vehicles and parts	114,014.58
Congo	X OIL CONGO	Transportation, storage, mail services	225,900.08
Costa Rica	Name withheld for security reasons	Healthcare services	114,550.00
Côte d'Ivoire	ASSISTANCE EN GESTION CONSULTING	Healthcare services	56,135.69
Côte d'Ivoire	GIMED	Laboratory and testing equipment	80,411.33
Côte d'Ivoire	GIMED	Medical equipment	30,418.58
Côte d'Ivoire	INSTITUT PASTEUR DE COTE DIVOIRE	Healthcare services	49,693.00
Côte d'Ivoire	MTN	Engineering and research services	289,773.18
Côte d'Ivoire	Name withheld for security reasons	Healthcare services	295,127.00
Côte d'Ivoire	Name withheld for security reasons	Transportation, storage, mail services	188,119.47
Côte d'Ivoire	Name withheld for security reasons	Travel, food and lodging	40,000.00
Côte d'Ivoire	NEF-CI (NOUVELLE ENTREPRISE FROID CÔTE DIVO	Il Transportation, storage, mail services	37,339.05
Côte d'Ivoire	NUMERIS EDITIONS SARL	Editorial, design, graphic services	35,514.58
Côte d'Ivoire	SAH PULLMAN ABIDJAN	Healthcare services	32,620.23
Côte d'Ivoire	SCI KOGIMAH ADMINISTRATION JUDICIAIRE	Engineering and research services	51,126.84
Côte d'Ivoire	SOGETHO-PALM CLUB HOTEL	Healthcare services	32,413.46
Côte d'Ivoire	TOTAL	Healthcare services	48,412.78
Côte d'Ivoire	TOTAL	Public sector related services	177,004.77
Côte d'Ivoire	TOTAL	Transportation, storage, mail services	299,939.43
Croatia	JADRANSKI LUKSUZNI HOTELI D.D. (FOR HOTEL DU	B Travel, food and lodging	48,294.31
Croatia	Name withheld for security reasons	Healthcare services	170,250.00
Cuba	Name withheld for security reasons	Healthcare services	118,800.00
Cyprus	CAMP OPERATING GROUP LTD	Building and maintenance services	191,100.00
Cyprus	MEDOCHEMIE LTD.	Pharmaceuticals, contraceptives, vaccines	36,579.84
Cyprus	ML SMART EVENTS	Travel, food and lodging	45,102.47
Cyprus	Name withheld for security reasons	Healthcare services	39,599.99
Cyprus	REMEDICA LTD.	Pharmaceuticals, contraceptives, vaccines	64,278.17
Czechia	SVOS, SPOL. S R.O.	Motor vehicles and parts	732,774.92
Democratic People's Republic of Korea	GENERAL BUREAU FOR DIPLOMATIC MISSIONS	Engineering and research services	39,037.47
Democratic Republic of the Congo	AKOR PRESS	Editorial, design, graphic services	49,749.99
Democratic Republic of the Congo	BOLLORE AFRICA LOGISTICS CONGO, THE DEMOCI		179,942.08
Democratic Republic of the Congo	CAR EXPRESS SERVICES	Transportation, storage, mail services	37,800.00
Democratic Republic of the Congo	CLINIQUES UNIVERSITAIRES DE KINSHASA	Healthcare services	42,369.00
Democratic Republic of the Congo	ECOLE DE SANTE PUBLIQUE DE LUNIVERSITE DE K		170,247.00
Democratic Republic of the Congo	ETS OMBA BUSINESS CONSULT	Editorial, design, graphic services	34,960.00
Democratic Republic of the Congo	EXPERIENCE TELECOMMUNICATIONS SERVICES (E		91,000.00
Democratic Republic of the Congo	EXPERIENCE TELECOMMUNICATIONS SERVICES (E		54,900.00
	,		



Location of supplier WHO continued	Supplier name	Category description	PO value (USD)
Democratic Republic of the Congo	FONDATION CONGOLAISE POUR LA RECHERCHE ME	Healthcare services	44,988.00
Democratic Republic of the Congo	INRB V / C LNRTHA	Healthcare services	80,198.00
Democratic Republic of the Congo	KATANGA MOTORS/KINSHASA AUTOMOBILE	Motor vehicles and parts	77,771.90
Democratic Republic of the Congo	Name withheld for security reasons	Healthcare services	536,762.00
Democratic Republic of the Congo	Name withheld for security reasons	Politics and civic affairs services	273,331.00
Democratic Republic of the Congo	SANRU	Healthcare services	60,000.00
, ,	SERVE AIR		
Democratic Republic of the Congo		Transportation, storage, mail services	213,395.60
Democratic Republic of the Congo	STE FLEUVE CONGO HOTEL	Healthcare services	48,112.10
Democratic Republic of the Congo	TRACTAFRIC	Motor vehicles and parts	86,890.00
Democratic Republic of the Congo	UNIVERSITY OF KINSHASA	Healthcare services	374,550.00
Democratic Republic of the Congo	WAGENIA PHARMA	Laboratory and testing equipment	54,733.62
Democratic Republic of the Congo	ZEKA MVATI CAR STATION	Transportation, storage, mail services	41,760.00
Denmark	ADVIZING IT, DENMARK	IT and communications equipment	247,000.60
Denmark	ATEA A/S	IT and communications equipment	125,125.00
Denmark	BELLA CENTER	Engineering and research services	31,621.52
Denmark	BUK-AUTO A/S	Motor vehicles and parts	883,790.00
Denmark	DANIMEX COMMUNICATION LTD.	IT and communications equipment	577,457.19
Denmark	DANOFFICE	IT and communications equipment	3,608,240.20
Denmark	DANOFFICE IT	IT and communications equipment	33,028.00
Denmark	DELOITTE STATSAUTORISERET REVISIOSPARTNERS	•	60,000.00
Denmark	DET KONGELIGE TEATER	Travel, food and lodging	90,851.92
Denmark	DHL EXPRESS DENMARK A/S	Transportation, storage, mail services	38,380.81
Denmark	ESBENSON HEALTH CONSULTING APS	Healthcare services	33,850.00
Denmark	EURO HEALTH GROUP A/S	Healthcare services	75,000.00
Denmark	FAZER FOOD SERVICES A/S	Travel, food and lodging	78,362.33
Denmark	KJAER & KJAER A/S	Motor vehicles and parts	30,136.00
Denmark	KUEHNE NAGEL	Healthcare services	132,952.46
Denmark	KUEHNE NAGEL	Material handling machinery	
		o ,	1,099,077.71
Denmark	LEO PHARMA A/S (DK)	Pharmaceuticals, contraceptives, vaccines	44,268.15
Denmark	Name withheld for security reasons	Engineering and research services	37,200.00
Denmark	Name withheld for security reasons	Healthcare services	565,571.27
Denmark	Name withheld for security reasons	Management and admin services	70,295.00
Denmark	NOVO NORDISK A/S	Medical equipment	381,074.70
Denmark	NOVO NORDISK A/S	Pharmaceuticals, contraceptives, vaccines	2,107,151.38
Denmark	PHARMACOSMOS A/S	Laboratory and testing equipment	31,847.83
Denmark	PHOENIX COPENHAGEN HOTEL	Travel, food and lodging	38,917.72
Denmark	RADIOMETER MEDICAL APS	Laboratory and testing equipment	77,380.69
Denmark	RADIOMETER MEDICAL APS	Medical equipment	42,000.03
Denmark	SCAN GLOBAL LOGISTICS A/S	Transportation, storage, mail services	300,000.00
Denmark	TDC A/S - MOBILE PHONES	Engineering and research services	62,737.61
Denmark	TDC NETDESIGN	Engineering and research services	361,009.45
Denmark	UNDP COMMON SERVICES	Engineering and research services	70,000.00
Denmark	UNFPA DENMARK	Medical equipment	135,080.84
Denmark	VESTFROST A/S	Material handling machinery	105,061.49
Denmark	VESTFROST A/S	Musical instruments and arts and crafts	61,393.81
Denmark	XEROX A/S	Editorial, design, graphic services	455,847.08
Djibouti	A.H.S AL ZOUREKI SARL	Engineering and research services	105,649.72
Djibouti	AGENCE GENERALE DE SERVICES	Building and maintenance services	33,238.56
Djibouti	BILAN LOGISTICS FZCO	Healthcare services	1,000,000.00
Djibouti	DJIBOUTI FLEET AND GROUP SERVICES	Healthcare services	423,665.00
Djibouti	EGS	IT and communications equipment	72,816.38
Djibouti	MAGASIN DUBAI ELECTRONIC	IT and communications equipment	30,437.85
Djibouti	SARL MARILL AUTOMOTIVE	Motor vehicles and parts	96,446.19
·		Engineering and research services	
Egypt	AIG EGYPT INSURANCE COMPANY	0 0	51,540.00
Egypt	ALEXANDRIA FOR OFFICE EQUIPMENT	Engineering and research services	38,496.00
Egypt	ALKAN TELECOM	Engineering and research services	39,000.00
Egypt	AM FOR COMPUTERS AND CONSULTING	IT and communications equipment	37,830.25
Egypt	BMB SOLUTIONS	IT and communications equipment	53,325.91
Egypt	CAIROCODES SOFTWARE	Engineering and research services	37,556.31
Egypt	EGYPT AIR CARGO	Transportation, storage, mail services	31,531.53
Egypt	EGYPT OTSUKA PHARMACEUTICAL CO., S.A.E.	Pharmaceuticals, contraceptives, vaccines	161,584.00
Egypt	EGYPTIAN ASSOCIATION OF COMMUNITY MEDICINE		34,486.35
	EGYPTIAN ASSOCIATION OF COMMONITY MEDICINE EGYPTIAN COMPANY FOR MOBILE SERVICES		179,310.34
Egypt		Engineering and research services	
Egypt	EQUINOX EGYPT LLC.	IT and communications equipment	59,010.86
Egypt	GENERAL SECRETARIAT MINISTRY OF HEALTH	Healthcare services	34,636.00
Egypt	GLOBAL MANAGEMENT SERVICES	Healthcare services	113,491.70
Egypt	GLOBAL TECHNOLOGY	Laboratory and testing equipment	40,271.20
Egypt	HIKMA PHARMA S.A.E	Pharmaceuticals, contraceptives, vaccines	53,500.40
Egypt	INTERNATIONAL CENTER FOR MARKETING (ICM)	Laboratory and testing equipment	30,289.38
Egypt	INTERPHARM FOR IMPORT, EXPORT AND TRADE AG		31,929.56
Egypt	JW MARRIOTT HOTEL	Travel, food and lodging	45,488.25
Egypt	MAGIC LINE FOR GENERAL SUPPLIES	Building and maintenance services	42,900.57
Egypt	MINISTRY OF ELECTRICITY AND ENERGY	Engineering and research services	259,828.79
Egypt	MODERN MEDICAL TECHNOLOGY	Laboratory and testing equipment	34,225.31
Egypt	Name withheld for security reasons	Healthcare services	190,285.90
Egypt	NETWAVE INFORMATION SYSTEMS	Healthcare services	54,291.51
Egypt	NILE ON LINE	Engineering and research services	48,167.00
Egypt	POLIO REGIONAL REFERENCE LABORATORY IN CAIR		39,992.12
	RIVA PHARMA		86,796.52
Egypt		Pharmaceuticals, contraceptives, vaccines	
Egypt	SECURITAS EGYPT	Building and maintenance services	163,449.69
Egypt	WEDDING TOUCH	Public sector related services	41,652.59
El Salvador	Name withheld for security reasons	Healthcare services	61,190.00
Equatorial Guinea	EREFCOYMA SL	Healthcare services	54,865.50
Eritrea	Name withheld for security reasons	Healthcare services	128,000.00
	,		.,





Location of supplier WHO continued	Supplier name	Category description	PO value (USD)
Eritrea	WARSA ENTERPRISES PLC	Healthcare services	35,304.00
Estonia	Name withheld for security reasons	Healthcare services	72,600.00
Ethiopia	ABH SERVICES PLC	Healthcare services	103,472.17
Ethiopia	ADDIS ABABA UNIVERSITY	Healthcare services	277,052.00
Ethiopia	ANDI STATIONERY AND COPY SERVICE	Editorial, design, graphic services	65,987.52
Ethiopia	BEN AUTO SPARE PARTS	Motor vehicles and parts	55,371.42
Ethiopia	ELILLY INTERNATIONAL HOTEL	Transportation, storage, mail services	33,034.03
Ethiopia		Healthcare services	470,833.00
Ethiopia	ENUMA TRADING PLC	Healthcare services	86,409.70
Ethiopia	ETHIO TELECOM	Engineering and research services	316,401.17
Ethiopia	ETHIOPIAN HEALTH AND NUTRITION RESEARCH INS		62,622.00
Ethiopia	ETHIOPIAN PEDIATRIC SOCIETY	Healthcare services	57,623.88
Ethiopia	ETHIOPIAN PUBLIC HEALTH ASSOCIATION	Politics and civic affairs services	50,989.75
Ethiopia	ETHIOPIAN PUBLIC HEALTH INSTITUTE	Healthcare services	283,840.00
Ethiopia	FREIGHTERS INTERNATIONAL (PABOMI) PLC	Transportation, storage, mail services	31,931.11
Ethiopia	HARMONY HOTEL	Healthcare services	30,978.38
Ethiopia	HAWASSA UNIVERSITY	Healthcare services	701,868.00
·			
Ethiopia	HILTON ADDIS ABABA	Healthcare services	182,060.65
Ethiopia	JAJAW PRINTERS & DEVELOPERS PLC	Editorial, design, graphic services	44,382.25
Ethiopia	JIMMA UNIVERSITY	Healthcare services	175,000.00
Ethiopia	LEXUS ADDIS HOTEL PLC	Transportation, storage, mail services	97,059.93
Ethiopia	MEKELLE UNIVERSITY, COLLEGE OF HEALTH SCIENC		440,140.00
Ethiopia	MERQ CONSULTANCY PLC	Healthcare services	48,984.62
Ethiopia	Name withheld for security reasons	Healthcare services	558,758.00
Ethiopia	NATIONAL OIL ETHIOPIA PLC.	Healthcare services	106,337.26
Ethiopia	NYALA INSURANCE SC	Healthcare services	32,611.91
Ethiopia	PYRAMID HOTELS & RESORT	Healthcare services	30,377.44
Ethiopia	SHERATON ADDIS	Healthcare services	95,849.05
Ethiopia	SHERATON ADDIS	Transportation, storage, mail services	74,514.83
Ethiopia	THE EMERALD ADDIS HOTELS PLC	Travel, food and lodging	69,405.24
Ethiopia	TIVOLI TRADING PLC	Healthcare services	30,673.73
Ethiopia	UN ECONOMIC COMMISSION FOR AFRICA (UNECA)	Healthcare services	51,150.00
Ethiopia	UNITED NATIONS OFFICE FOR PROJECT SERVICES (Healthcare services	4,904,128.04
Ethiopia	WAGTECH ETHIOPIA PLC	Medical equipment	86,107.00
Fiji	ABLE COMPUTING	IT and communications equipment	55,820.69
Fiji	FIJI ELECTRICITY AUTHORITY	Healthcare services	33,490.57
Fiji	FIJI NATIONAL PROVIDENT FUND PROPERTY INVEST	Healthcare services	121,407.70
Fiji	FIJI NATIONAL UNIVERSITY - RESEARCH FUND ACCO	Healthcare services	76,102.94
Fiji	Name withheld for security reasons	Healthcare services	134,657.43
Fiji	NOVOTEL NADI	Engineering and research services	36,245.27
Fiji	PACIFIC DISABILITY FORUM	Healthcare services	53,482.59
Finland	KAARINA NIEMI LTD	Healthcare services	34,500.00
Finland	Name withheld for security reasons	Editorial, design, graphic services	33,000.00
Finland	Name withheld for security reasons	Healthcare services	95,400.00
France	AETS SAS - APPLICATION EURO TECHNOLOGIE SER'	Healthcare services	325,854.01
France	AFRICASOINS S.A.	Pharmaceuticals, contraceptives, vaccines	452,624.10
France	AGENCE DE MEDECINE PREVENTIVE	Healthcare services	493,680.04
France	AGENCE NATIONALE DE SECURITE DU MEDICAMENT	Healthcare services	50,000.00
France	ARISMORE	Engineering and research services	34,600.00
France	ASSOCIATION AFRAVIH	Healthcare services	59,210.53
France	BIO-RAD LABORATORIES	Laboratory and testing equipment	39,938.68
France	CEPHEID HBDC	Laboratory and testing equipment	66,274.20
France	CEPHEID SAS	Laboratory and testing equipment	490,698.60
France	CEPHEID SAS	Medical equipment	115,568.00
France	DIGITAL PARADOX	Healthcare services	46,335.96
France	EPICENTRE	Healthcare services	109,939.56
France	EPICONCEPT SARL	Transportation, storage, mail services	166,978.50
France	EVIAN ROYAL RESORT	Transportation, storage, mail services Travel, food and lodging	35,989.91
France	GAMBRO LUNDIA AB	Medical equipment	2,703,672.95
	GLOBAL SATELLITE FRANCE		
France		IT and communications equipment	72,742.26
France France	GPS PUBLISHING	Editorial, design, graphic services	49,525.01
	GROUP PANPHARMA	Pharmaceuticals, contraceptives, vaccines	44,704.57
France	HANDICAP INTERNATIONAL FEDERATION	Healthcare services	274,065.00
France	IMPRIMERIE COURAND ET ASSOCIES	Office equipment	34,857.46
France	INSTITUT DE RECHERCHE POUR LE DEVELOPPEMEI		256,230.49
France	INTEGRATED QUALITY LABORATORY SERVICES IQLS		100,033.00
France	INTERNATIONAL AGENCY FOR RESEARCH ON CANC		78,000.00
France	INTERNATIONAL UNION AGAINST TUBERCULOSIS AN		74,594.01
France	JURA EDITORIAL SERVICES SARL	Healthcare services	40,304.88
France	KYU ASSOCIES	Healthcare services	163,458.62
France	LENOTRE SA	Healthcare services	54,628.43
France	MEDECINS SANS FRONTIERES LOGISTIQUES	Transportation, storage, mail services	84,381.90
France	MEDIPREMA	Medical equipment	291,788.96
France	MERIAL SAS	Pharmaceuticals, contraceptives, vaccines	1,506,048.89
France	Name withheld for security reasons	Editorial, design, graphic services	44,852.64
France	Name withheld for security reasons	Financial and insurance services	50,000.00
France	Name withheld for security reasons	Healthcare services	1,330,268.40
France	Name withheld for security reasons	Transportation, storage, mail services	37,500.00
France	NOVACOM SERVICES	IT and communications equipment	33,150.00
France	NUTRISET	Pharmaceuticals, contraceptives, vaccines	229,834.79
France	PANACEE SARL	Editorial, design, graphic services	30,188.68
France	SANOFI PASTEUR INTERNATIONAL	Pharmaceuticals, contraceptives, vaccines	1,178,134.11
France	SANOFI WINTHROP INDUSTRIE	Pharmaceuticals, contraceptives, vaccines	248,080.92
France	SAS NIMIR HOLDING - JIVA HILL PARK HOTEL	Travel, food and lodging	45,506.01



Location of supplier WHO continued	Supplier name	Category description	PO value (USD)
France	TEAM TECHNICAL ASSISTANCE FOR MANAGEMENT	Healthcare services	49,900.00
France	ULUSLAR ARASI ORGANIZASYOUN SAGLIK MEDIKAL		4,714,355.00
France	ULUSLAR ARASI ORGANIZASYOUN SAGLIK MEDIKAL		100,000.00
France	UNESCO	Engineering and research services	48,439.13
France	UNIVERSITE JEAN MONNET	Healthcare services	32,677.85
France	ZHENDRE S.A.	Material handling machinery	40,521.98
Gabon	G4S GABON SECURE SOLUTIONS	Building and maintenance services	251,616.69
Gabon	TOYOTA GABON	Motor vehicles and parts	31,189.78
Gambia	ANITA & FEMI T/A JTOSH ENTERPRISE	Medical equipment	37,100.57
Gambia	DEM"S TRADING ENTERPRISE	Office equipment	42,124.79
Gambia	GREEN VISION INTERNATIONAL LTD	Office equipment	34,549.26
Gambia	MEDICAL RESEARCH COUNCIL(MRC)	Healthcare services	804,869.00
Georgia	CONSULTING GROUP CURATIO LTD	Healthcare services	156,926.00
Georgia	L. SAKVARELIDZE NATIONAL CENTER FOR DISEASE	Healthcare services	187,730.00
Georgia	Name withheld for security reasons	Healthcare services	197,588.00
Georgia	TRAVEL EVENTS LTD	Travel, food and lodging	170,832.84
Germany	ABBOTT GMBH AND CO. KG.	Laboratory and testing equipment	1,246,017.85
Germany	ALTONA DIAGNOSTICS GMBH	Laboratory and testing equipment	32,101.91
Germany	B. BRAUN MELSUNGEN AG	Pharmaceuticals, contraceptives, vaccines	77,777.78
Germany	BERNHARD NOCHT INSTITUTE FOR TROPICAL MEDIC		136,054.42
Germany	CSL BEHRING GMBH	Pharmaceuticals, contraceptives, vaccines	284,975.71
Germany	DRAEGERWERK AG & CO. KGAA	Medical equipment	727,499.45
Germany	FRESENIUS KABI DEUTSCHLAND GMBH	Medical equipment	179,220.74
Germany	HASSO-PLATTNER INSTITUT FUR SOFTWARESYSTE		169,376.82
Germany	HELM MEDICAL GMBH	Healthcare services	199,999.00
Germany	HELM MEDICAL GMBH	Medical equipment	2,550,940.00
Germany	HYSERVE GMBH & CO.KG.	Laboratory and testing equipment	32,928.42
Germany	IGEBA GERAETEBAU GMBH	Live plant and animal material	31,523.18
Germany	INSTITUTE FOR PHARMACEUTICAL AND APPLIED AN		38,000.00
Germany	IRMECO GMBH & CO. KG	Laboratory and testing equipment	130,000.00
Germany	LKK-KLIMATECHNIK	Healthcare services	43,297.20
Germany	MAYCOACH AND COMPANY	Healthcare services	349,375.20
Germany	MUELLER UND PARTNER GMBH	Material handling machinery	54,000.00
Germany	Name withheld for security reasons	Healthcare services	756,679.63
Germany Germany	PAUL-EHRLICH-INSTITUT QIAGEN GMBH	Healthcare services	43,400.00 86,511.39
•	ROBERT KOCH INSTITUT	Laboratory and testing equipment	33,519.55
Germany Germany	ROBERT KOCH INSTITUT	Engineering and research services Healthcare services	137,421.51
Germany	SECA GMBH & CO.KG.	Medical equipment	270,301.35
Germany	SEEK DEVELOPMENT, STRATEGIC AND ORGANIZATI		421,221.58
Germany	SIEMENS HEALTHCARE DIAGNOSTICS PRODUCTS G		135,560.29
Germany	SIGMA-ALDRICH CHEMIE GMBH	Laboratory and testing equipment	144,044.39
Germany	TECHNISCHE UNIVERSITAT BERLIN	Healthcare services	354,382.09
Germany	THERMO ELECTRON LED GMBH	Laboratory and testing equipment	30,142.56
Germany	UNITED NATIONS VOLUNTEERS	Healthcare services	98,135.00
Germany	UNIVERSITÄTSKLINIKUM TÜBINGEN	Healthcare services	147,405.80
Germany	UNIVERSITY HOSPITAL DUESSELDORF	Travel, food and lodging	45,060.00
Germany	WIEGAND INTERNATIONAL GMBH	Laboratory and testing equipment	32,075.41
Ghana	ACTS COMMERCIALS LTD	Healthcare services	166,161.62
Ghana	AFRICAN HEALTH ECONOMICS AND POLICY ASSOCIA	Healthcare services	43,404.40
Ghana	ARCOA GHANA LTD	Laboratory and testing equipment	37,695.42
Ghana	DAMCO LOGISTICS GHANA LIMITED	Healthcare services	30,985.21
Ghana	DCL LABORATORY PRODUCTS LTD.	Laboratory and testing equipment	50,400.13
Ghana	GCC RESORTS LTD (KEMPINSKI HOTEL GOLD COAST	Healthcare services	115,851.67
Ghana	INDEPTH NETWORK	Healthcare services	274,968.00
Ghana	KNUST	Healthcare services	49,790.00
Ghana	KOMFO ANOKYE TEACHING HOSPITAL, KUMASI	Healthcare services	43,855.30
Ghana	LABADI BEACH HOTEL	Healthcare services	39,524.12
Ghana	MEDICAL WARE SUPPLIES	Laboratory and testing equipment	45,648.41
Ghana	Name withheld for security reasons	Healthcare services	211,760.00
Ghana	NAVRONGO HEALTH RESEARCH CENTRE	Healthcare services	99,862.00
Ghana	NOGUCHI MEMORIAL INSTITUTE FOR MEDICAL RESE	Healthcare services	259,913.00
Ghana	PEECEE ENTERPRISE LTD	Laboratory and testing equipment	70,370.91
Ghana	RUMUEL DEVELOPMENT COMPANY LIMITED.	Healthcare services	108,000.00
Ghana	SOCIETY FOR AIDS IN AFRICA(SAA)	Healthcare services	50,000.00
Ghana	TELEFONIKA GHANA LIMITED	IT and communications equipment	37,767.30
Ghana	UNIVERSITY OF GHANA	Healthcare services	1,107,713.75
Ghana	VODACOM BUSINESS GHANA LIMITED	Healthcare services	31,324.93
Gibraltar	TOYOTA GIBRALTAR STOCKHOLDINGS LTD.	Motor vehicles and parts	2,328,884.77
Greece	DEMO S.A. PHARMACEUTICAL INDUSTRY	Pharmaceuticals, contraceptives, vaccines	51,551.76
Greece	MINDWORK BUSINESS SOLUTIONS LTD	Travel, food and lodging	58,584.48
Greece	Name withheld for security reasons	Healthcare services	60,000.00
Guinea	COMITE NATIONAL DETHIQUE POUR LA RECHERCHE		40,000.00
Guinea	DISTRIBUTION GENERALE ET SERVICES (DGS) SARL	• •	37,974.19
Guinea	E.A.K ENERGY	Engineering and research services	42,562.09
Guinea	ETRAPAD SERVICES S.A	Engineering and research services	95,268.03
Guinea	ETS YACOU CARBURANT	Public sector related services	31,628.89
Guinea	G4S SERVICE DE SECURITE GUINEE	Healthcare services	87,015.22
Guinea	IRAF SARL	Engineering and research services	132,603.66
Guinea	LA SOCIETE AFRICA GERMANY SARL	Engineering and research services	47,040.30
Guinea	M & M ASSOCIATES SARL	Public sector related services Office agripment	277,751.80
Guinea	MEDIATOR GUINEE MULTI SERVICE	Office equipment	107,497.50
Guinea	MOKA EXPRESS	Public sector related services Transportation, storage, mail services	1,571,424.50
Guinea	MOKA EXPRESS	Transportation, storage, mail services	41,800.31



Location of supplier WHO continued	Supplier name	Category description	PO value (USD)
Guinea	Name withheld for security reasons	Engineering and research services	91,700.00
Guinea	Name withheld for security reasons	Healthcare services	95,151.01
Guinea	Name withheld for security reasons	Public sector related services	117,900.00
Guinea	NATOU PRINT SERVICE	Public sector related services	89,242.03
Guinea	ORANGE GUINEE ORANGE GUINEE	Public sector related services Travel, food and lodging	49,911.30 30,818.76
Guinea Guinea	OURY BUSINESS SERVICE	Public sector related services	812,703.41
Guinea	PAPETERIE IBRAHIMA DIOP	Engineering and research services	44,004.40
Guinea	PRESTIGE TRANSPORT GUINEE	Public sector related services	1,396,553.51
Guinea	PRESTIGE TRANSPORT GUINEE	Travel, food and lodging	39,267.97
Guinea	SICOM SARL	Motor vehicles and parts	65,308.54
Guinea	SOCIETE AFRICAINE DE COURTAGE DASSURANCES		32,493.78
Guinea	SOCIETE DINVESTISSEMENT CANAGUI SA	Engineering and research services	80,000.00
Guinea Guinea	STATION CAMAYENNE VIVO ENERGY GUINÉE	Transportation, storage, mail services Office equipment	62,079.67 51,599.59
Guinea	VIVO ENERGY GUINÉE	Engineering and research services	197,336.44
Guinea	VIVO ENERGY GUINÉE	Public sector related services	52,349.44
Guinea	VIVO ENERGY GUINÉE	Transportation, storage, mail services	199,651.16
Guinea Bissau	EC CONSULTING SARL	Office equipment	41,682.80
Guinea Bissau	ELTON OIL COMPANY GUINE-BISSAU, SA	Healthcare services	33,605.34
Guinea Bissau	HOSSON LDA	IT and communications equipment	75,586.81
Guinea Bissau	INACEP-IMPRENSA NACIONAL	Healthcare services	30,409.71
Guinea Bissau Guinea Bissau	MENCOR LDA PETROMAR	Office equipment	33,244.69 34,774.47
Haiti	Name withheld for security reasons	Healthcare services Healthcare services	32,400.00
Haiti	OFFICE SOLUTIONS	IT and communications equipment	37,159.87
Hungary	CONGRESSLINE LTD.	Travel, food and lodging	145,390.71
Hungary	PULILAB STUDIO KFT	Healthcare services	120,312.00
India	AIRBORNE HOLIDAYS PVT. LTD.	Healthcare services	287,572.69
India	AIRBORNE HOLIDAYS PVT. LTD.	Travel, food and lodging	636,113.50
India	ALBERT DAVID LIMITED	Pharmaceuticals, contraceptives, vaccines	169,635.00
India	ALL INDIA INSTITUTE OF MEDICAL SCIENCES	Healthcare services	49,628.31
India	ANDURA MEDICAL COLLECT AND KING CEORGE HO	Travel, food and lodging	36,081.06
India India	ANDHRA MEDICAL COLLEGE AND KING GEORGE HO ARKRAY HEALTHCARE PVT. LTD.	Laboratory and testing equipment	74,890.80 99,560.00
India	ASIAN HOTELS (NORTH) LIMITED	Travel, food and lodging	70,342.96
India	B.J. MEDICAL COLLEGE	Healthcare services	105,439.66
India	BHARAT SERUMS AND VACCINES LTD.	Pharmaceuticals, contraceptives, vaccines	104,000.00
India	BHARTI AIRTEL SERVICES LIMITED	Engineering and research services	420,298.51
India	BLOW KINGS	Material handling machinery	45,166.29
India	BSES YAMUNA POWER LIMITED	Engineering and research services	240,963.86
India	CARAT MEDIA SERVICES INDIA PVT. LTD.	Healthcare services	34,200.24
India	CBRE SOUTH ASIA PVT. LTD.	Engineering and research services	187,528.24
India India	CENTER FOR PUBLIC HEALTH KINETICS	Healthcare services Healthcare services	1,817,042.00 83,008.33
India	CENTRAL RESEARCH INSTITUTE CHRISTIAN MEDICAL COLLEGE	Healthcare services	93,086.13
India	CJ INTERNATIONAL HOTELS LTD.	Travel, food and lodging	38,004.79
India	CMS IT SERVICES PRIVATE LIMITED	Engineering and research services	49,251.12
India	COMMUNITY EMPOWERMENT LAB	Healthcare services	1,903,217.00
India	CORPORATE HOUSEKEEPING SERVICES (INDIA) PVT	Building and maintenance services	49,161.02
India	CORPORATE HOUSEKEEPING SERVICES (INDIA) PVT		132,530.12
India	COSMIC ARTS PRIVATE LIMITED	Office equipment	69,931.37
India	CYBERABAD CONVENTION CENTRE PRIVATE LIMITE		57,995.23
India India	DEEPAK CARE LIMITED DELHI LAWN TENNIS ASSOCIATION	Medical equipment Engineering and research services	623,287.39 527,957.71
India	DELL INTERNATIONAL SERVICES INDIA PVT LTD	IT and communications equipment	108,969.65
India	DELOITTE TOUCHE TOHMATSU INDIA LLP	Healthcare services	47,467.93
India	DHL EXPRESS (INDIA) PRIVATE LIMITED	Transportation, storage, mail services	74,992.46
India	DIRECTOR, ENTEROVIRUS RESEARCH CENTRE	Healthcare services	181,810.90
India	DURE TECHNOLOGIES PVT LTD	Healthcare services	40,363.80
India	EXON LIFESCIENCES	Laboratory and testing equipment	183,882.65
India	FRANKLINCOVEY TRAINING AND CONSULTING LLP	Healthcare services	94,744.00
India	G4S SECURE SOLUTIONS (INDIA) PVT. LTD	Building and maintenance services	467,100.00
India	G4S SECURE SOLUTIONS (INDIA) PVT. LTD	Engineering and research services	345,608.92
India India	GALENTIC PHARMA (INDIA) PVT. LTD. GAWRI CONSTRUCTIONS	Pharmaceuticals, contraceptives, vaccines Engineering and research services	431,105.00 120,969.49
India	HINDUSTAN SYRINGES & MEDICAL DEVICES LTD	Medical equipment	349,030.00
India	HISP INDIA INFO SYSTEMS PRIVATE LIMITED	Healthcare services	38,225.00
India	HOSPITAL EQUIPMENT MANUFACTURING COMPANY		199,760.00
India	HOTEL IMPERIAL	Travel, food and lodging	34,710.62
India	IBRAINT LABS	Editorial, design, graphic services	40,062.79
India	INDECOMM GLOBAL SERVICES (INDIA) PVT LTD	Engineering and research services	120,250.00
India	INDIAN COUNCIL OF MEDICAL RESEARCH	Healthcare services	79,057.28
India	INSTITUTE OF DEVELOPMENT STUDIES KOLKATA	Healthcare services	46,908.13
India	INSTITUTE OF PUBLIC HEALTH	Healthcare services Healthcare services	43,400.00
India India	INSTITUTE OF SEROLOGY IPAS DEVELOPMENT FOUNDATION	Healthcare services Healthcare services	143,387.47 77,927.00
India	IPCA LABORATORIES LTD.	Pharmaceuticals, contraceptives, vaccines	304,385.25
India	IPE GLOBAL LIMITED	Healthcare services	8,035,159.96
India	JW MARRIOTT MUMBAI SAHAR	Travel, food and lodging	54,157.47
India	KEM HOSPITAL RESEARCH CENTRE	Healthcare services	148,734.00
India	KING GEORGES MEDICAL UNIVERSITY	Healthcare services	109,368.00
India	KING INSTITUTE OF PREVENTIVE MEDICINE & RESEA		95,174.06
India	KORES (INDIA) LIMITED	Laboratory and testing equipment	1,238,298.88



Location of supplier WHO continued	Supplier name	Category description	PO value (USD)
India	KW CONFERENCES PVT LTD	Travel, food and lodging	58,508.69
India	MACLEODS PHARMACEUTICAL LTD.	Pharmaceuticals, contraceptives, vaccines	524,576.60
India	MANISH CONSTRUCTION	Engineering and research services	48,140.41
India	MANOJ KUMAR	Building and maintenance services	45,000.00
India	MEDITECH TECHNOLOGIES INDIA PVT LTD	Material handling machinery	52,165.00
India	Name withheld for security reasons	Engineering and research services	72,943.55
India	•	Healthcare services	434,869.33
India	NATIONAL CENTRE FOR DISEASE CONTROL (FORME		159,343.31
India	NATIONAL HEALTH MISSION, GOVERNMENT OF HAR		72,326.62
India	NATIONAL INSTITUTE FOR RESEARCH IN TUBERCUL		228,786.75
India	NATIONAL INSTITUTE OF EPIDEMIOLOGY (ICMR)	Public sector related services	67,961.96
India	` '	Healthcare services	289,181.70
India		Healthcare services	112,455.06
India		Healthcare services	176,064.85
India		Healthcare services	
	` '		141,646.20
India	NIKHIL OFFSET	Office equipment	80,550.43
India		Healthcare services	88,874.29
India	OXFORD POLICY MANAGEMENT LTD	Healthcare services	52,715.97
India		Healthcare services	39,832.81
India	PANACEA BIOTEC LTD.	Healthcare services	71,599.05
India		Medical equipment	53,200.00
India	POSTGRADUATE INSTITUTE OF MEDICAL EDUCATIO		405,433.02
India	PREMIER MEDICAL CORPORATION	Laboratory and testing equipment	36,000.00
India	PRINCIPAL, J.N. MEDICAL COLLEGE, BELGAUM (JAW.	Healthcare services	302,410.00
India	PROACTIVE DATA SYSTEMS PVT. LTD.	Engineering and research services	41,494.98
India		Healthcare services	242,171.23
India		Laboratory and testing equipment	574,763.52
India	SANJAY GANDHI POST GRADUATE INSTITUTE OF ME	Healthcare services	243,880.38
India	SELECT HOLIDAY RESORTS PVT LTD	Travel, food and lodging	32,267.89
India	SEWA RURAL	Healthcare services	48,391.00
India	SHOBIKAA IMPEX PRIVATE LIMITED	Live plant and animal material	151,125.00
India	SIRMAXO CHEMICALS PVT. LTD.	Pharmaceuticals, contraceptives, vaccines	30,000.00
India	SJH-BIRTH DEFECTS	Healthcare services	35,087.21
India	SOCIETY FOR APPLIED STUDIES	Healthcare services	1,409,872.00
India	SOCIETY FOR HEALTH INFORMATION SYSTEMS PRO	Healthcare services	82,790.00
India	SRI RAMACHANDRA HOSPITAL	Healthcare services	39,599.34
India	ST. JOHNS RESEARCH INSTITUTE	Healthcare services	791,786.00
India	STRIDES SHASUN LIMITED	Laboratory and testing equipment	57,200.00
India		Healthcare services	34,533.00
India	TAJ PALACE HOTEL	Travel, food and lodging	65,995.19
India	TATA INTERACTIVE SYSTEMS	Management and admin services	52,110.00
India	THE ASHOK	Building and maintenance services	57,228.92
India	THE INCLEN TRUST INTERNATIONAL	Healthcare services	277,913.23
India	THE LALIT NEW DELHI	Travel, food and lodging	43,222.96
India	THE OBEROI	Travel, food and lodging	47,457.13
India		Healthcare services	155,160.00
India	TNT INDIA PRIVATE LIMITED	Transportation, storage, mail services	68,827.45
India	TOYOTA KIRLOSKAR MOTOR PRIVATE LIMITED	Motor vehicles and parts	37,218.22
India		IT and communications equipment	101,052.54
India	VECTOR CONTROL RESEARCH CENTRE	Healthcare services	141,635.00
India	VINS BIOPRODUCTS LTD	Pharmaceuticals, contraceptives, vaccines	96,720.00
India	VISION DIAGNOSTIC INDIA PVT LTD	Laboratory and testing equipment	93,739.62
India	XEROX INDIA LIMITED	Engineering and research services	161,906.79
		<u> </u>	38,985.78
India		Editorial, design, graphic services	,
Indonesia	BUREAU OF GENERAL AFFAIRS MINISTRY OF HEALT		36,939.81
Indonesia		Healthcare services	115,000.00
Indonesia	CENTER FOR INDONESIAN MEDICAL STUDENTS ACT		79,033.07
Indonesia	CV TRUB FAMILIA	Laboratory and testing equipment	36,609.40
Indonesia		Laboratory and testing equipment	55,905.99
Indonesia		Healthcare services	63,780.16
Indonesia	HAKLI (HIMPUNAN AHLI KESEHATAN LINGKUNGAN IN		93,327.83
Indonesia	KANTOR PENELITIAN BAGIAN IKA (ILMU KESEHATAN		60,615.90
Indonesia	LIZARD PROMOTIONAL STUFF/BAG	Office equipment	49,727.10
Indonesia	Name withheld for security reasons	Healthcare services	291,190.00
Indonesia		Healthcare services	49,659.90
Indonesia	PT KARYA AGUNG KISMA LESTARI	Healthcare services	114,746.02
Indonesia	PT NUTRILAB PRATAMA	Laboratory and testing equipment	35,683.01
Indonesia	PT ROYALINDO EXPODUTA	Healthcare services	55,813.65
Indonesia		Management and admin services	31,800.57
Indonesia	PUSAT PELATIHAN PERAWAT INTERNASIONAL (INTO		40,154.88
Indonesia		Healthcare services	601,668.00
Indonesia	UNIVERSITY OF INDONESIA	Healthcare services	61,297.98
Iran (Islamic Republic of)	Name withheld for security reasons	Healthcare services	32,000.00
Iran (Islamic Republic of)	PASTEUR INSTITUTE OF IRAN	Healthcare services	32,000.00
Iraq	CLEVER SCIENTIFIC LABORATORY	Laboratory and testing equipment	64,000.00
Iraq	MIMAR AL-BARIK	Office equipment	275,700.00
Iraq	Name withheld for security reasons	Engineering and research services	435,804.00
Iraq	Name withheld for security reasons	Healthcare services	7,212,681.00
Iraq	•	IT and communications equipment	89,700.00
Iraq	Name withheld for security reasons	Laboratory and testing equipment	171,210.00
Iraq	•	Medical equipment	903,331.35
Iraq	Name withheld for security reasons	Motor vehicles and parts	32,500.00
Iraq	Name withheld for security reasons	Office equipment	153,696.00
Iraq	Name withheld for security reasons	Pharmaceuticals, contraceptives, vaccines	769,571.00
		,	. 00,000



Location of supplier WHO continued	Supplier name	Category description	PO value (USD)
Ireland	INTUITION PUBLISHING LTD	Management and admin services	90,000.00
Ireland	MICROSOFT IRELAND OPERATONS LTD	Engineering and research services	1,147,809.13
Ireland	Name withheld for security reasons	Healthcare services	274,047.82
Ireland	TABLEAU INTERNATIONAL, UNLIMITED COMPANY	Healthcare services	98,500.00
Israel	DELEK MOTORS L.T.D.	Motor vehicles and parts	48,687.29
Israel	JACKYLINE LOGISTICS	Transportation, storage, mail services	38,991.42
Israel	Name withheld for security reasons	Healthcare services	100,000.00
Israel	S.A.HUSSEINI HOLDINGS CO. LTD.	Engineering and research services	105,000.00
Italy	ACCURAT S.R.L.	Public sector related services	46,674.18
Italy	DIASORIN SPA	Laboratory and testing equipment	39,418.99
Italy	EMERGENCY LIFESUPPORT FOR CIVILIAN WAR VIC		939,904.85
Italy Italy	FOOD AND AGRICULTURE ORGANIZATION ISTITUTO NAZIONALE PER LA COMMUNICAZIONE S	Healthcare services	253,815.00 60,879.37
Italy	ISTITUTO NAZIONALE PER LA COMINIONICAZIONE S ISTITUTO SUPERIORE DE SANITA	Healthcare services	73,413.64
Italy	Name withheld for security reasons	Healthcare services	469,882.29
Italy	NBCSYSTEM S.R.L.	Security and safety equipment	86,903.44
Italy	ROMA GESTIONI SRL	Healthcare services	35,501.69
Italy	SAN SERVOLO SERVIZI SRL	Travel, food and lodging	111,731.84
Italy	UNITED NATIONS SYSTEM STAFF COLLEGE (UNSS		96,572.20
Italy	WORLD FOOD PROGRAMME	Engineering and research services	250,030.54
Italy	WORLD FOOD PROGRAMME	Financial and insurance services	150,177.58
Italy	WORLD FOOD PROGRAMME	Healthcare services	268,882.06
Italy	WORLD FOOD PROGRAMME	Transportation, storage, mail services	820,984.50
Jamaica	Name withheld for security reasons	Healthcare services	104,500.00
Japan	CONVENTION LINKAGE, INC.	Travel, food and lodging	214,302.23
Japan	J. GERBER & CO., (JAPAN) LTD.	Motor vehicles and parts	402,184.77
Japan	JICWELS	Healthcare services	95,589.00
Japan	JTB COMMUNICATION DESIGN, INC.	Travel, food and lodging	83,936.23
Japan	K.ARANO & CO. ,LTD.	Motor vehicles and parts	593,782.31
Japan	KOBE UNIVERSITY	Healthcare services	36,399.03
Japan	Name withheld for security reasons	Healthcare services	63,000.00
Japan	SCHUCO INTERNATIONAL TOKYO LTD.	Laboratory and testing equipment	75,133.43
Japan	SCHUCO INTERNATIONAL TOKYO LTD.	Medical equipment	137,370.34
Japan	TOYOTA MOTOR CORPORATION	Motor vehicles and parts	5,808,070.32
Jordan	AL-FAIHA FOR LABORATORIES & SCIENTIFIC SUPP		41,000.00
Jordan	ALMOTAKAMLEH FOR SPECIALIZED ASSEMBLY & S		610,000.00
Jordan	ALMOTAKAMLEH FOR SPECIALIZED ASSEMBLY & S	·	2,803,500.00
Jordan	AMMAN PHARMACEUTICAL INDUSTRIES	Pharmaceuticals, contraceptives, vaccines	71,680.00
Jordan	EASTERN SERVICES	Financial and insurance services	46,783.31
Jordan	EASTERN SERVICES	Transportation, storage, mail services	50,076.85
Jordan	EXCLUSIVE FOR INFORMATION TECHNOLOGY	IT and communications equipment	68,312.15
Jordan	HIKMA PHARMACEUTICALS	Pharmaceuticals, contraceptives, vaccines	40,000.00
Jordan	JORDAN LIFALTH AND COOLETY	Healthcare services	141,949.01
Jordan	JORDAN HEALTH AID SOCIETY	Healthcare services	148,794.00
Jordan	KASOTC FOR SPECIAL OPERATIONS TRAINING CO.	. Travel, food and lodging Travel, food and lodging	30,412.50
Jordan Jordan	KEMPINSKI HOTEL LE MERIDIEN AMMAN HOTEL.		37,200.40 31,377.97
	MASOUD EST FOR MEDICAL & SCIENTIFIC SUPPLIE	Travel, food and lodging	55,790.96
Jordan Jordan	Name withheld for security reasons	Healthcare services	185,161.31
Jordan	PRIME MEDICAL &SCIENTIFIC SUPPLIES LLC	Laboratory and testing equipment	33,347.46
Jordan	SECURITY MASTERS COMPANY	Building and maintenance services	79,221.75
Jordan	SPARROW JORDAN	Healthcare services	46,377.12
Jordan	UNITED NATIONS ASSISTANCE MISSION FOR IRAQ		626,625.00
Jordan	UNITED NATIONS ASSISTANCE MISSION FOR IRAQ		90,160.90
Kazakhstan	NII KARDIOLOGII I VNUTRENNIH BOLEZNEI	Healthcare services	47,143.00
Kazakhstan	REGIONAL TRAINING CENTRE IN HEALTH RESEARC		100,000.00
Kazakhstan	TOO MERCURY SERVICE EVENT & TRAVEL MANAG		32,269.00
Kazakhstan	TOO MERCURY SERVICE EVENT & TRAVEL MANAG		46,645.00
Kazakhstan	TRANSSERVIS LLP	Healthcare services	42,576.99
Kenya	AFRICAN INSTITUTE FOR HEALTH AND DEVELOPM	El Healthcare services	56,820.00
Kenya	AFRICAN POPULATION AND HEALTH RESEARCH CI	El Healthcare services	114,917.00
Kenya	AMREF HEALTH AFRICA HQ	Healthcare services	81,253.00
Kenya	BESPOKE INTERNATIONAL LTD	Healthcare services	83,423.31
Kenya	ENASHIPAI RESORT & SPA	Travel, food and lodging	63,611.00
Kenya	EVOKE DESIGNS LTD	Healthcare services	44,782.61
Kenya	GEORGEBENSONS LTD	Healthcare services	37,898.37
Kenya	HARNSSEN GROUP LIMITED	Healthcare services	136,143.00
Kenya	INTERCONTINENTAL NAIROBI	Healthcare services	37,150.00
Kenya	INTERNATIONAL CENTRE OF INSECT PHYSIOLOGY		54,122.00
Kenya	KENYA MEDICAL RESEARCH INSTITUTE (KEMRI)	Healthcare services	140,658.04
Kenya	KENYA MEDICAL RESEARCH INSTITUTE/ WELLCOM		348,141.00
Kenya	KENYA PAEDIATRIC RESEARCH CONSORTIUM	Healthcare services	90,327.77
Kenya	MAJABE CONSTRUCTORS AND TRANSPORTERS LT		43,481.95
Kenya	MAXAMED LIMITED	Healthcare services	31,031.76
Kenya	MAXAMED LIMITED	Transportation, storage, mail services	40,570.13
Kenya	MEDIPHARM (EA) LTD	Medical equipment	152,584.74
Kenya	MEGH SINGH CUSHION MAKERS LTD	Medical equipment	86,380.93
Kenya	MILELE RESORT NAKURU	Healthcare services	43,934.91
Kenya	MISSION FOR ESSENTIAL DRUGS AND SUPPLIES	Medical equipment	31,372.04
Kenya Kenya	Name withheld for security reasons PROFESSIONAL CATERERS & HOTEL AGENTS LTD	Healthcare services Healthcare services	835,492.85 72,085.00
Kenya Kenya	SAFARI ICE LIMITED	Healthcare services Healthcare services	72,085.00 30,400.47
Kenya	SAFARI DE LIMITED SAFARI PARK HOTEL	Healthcare services	73,530.00
Kenya	SIGHT AND SOUND COMPUTERS LTD	IT and communications equipment	40,498.52
,~		a soaloudono oquipmont	10,700.02



Location of supplier WHO continued	Supplier name	Category description	PO value (USD)
Kenya	SKYWARD EXPRESS LIMITED	Healthcare services	33,000.00
Kenya	THE CHURCH COMMISSIONERS FOR KENYA	Engineering and research services	120,586.93
Kenya	UNDP SOMALIA	Building and maintenance services	194,605.00
Kenya	UNDP SOMALIA	Healthcare services	40,598.26
Kenya	UNITED NATIONS OFFICE AT NAIROBI	Travel, food and lodging	31,565.18
Kenya	UNITED NATIONS OFFICE FOR PROJECT SERVICES		1,860,022.32
Kenya	UNIVERSITY OF NAIROBI	Healthcare services	84,950.00
Kenya	UNON UXU	Healthcare services	47,654.75
Kenya	VICTORIA FURNITURES LTD	Office equipment	78,020.00
Kenya	VIMAK COMPANY LIMITED	Healthcare services	53,215.51
Kenya	WINDSOR GOLF & COUNTRY CLUB	Healthcare services	49,051.42
Kenya	WORLD FOOD PROGRAM SOMALIA - UNHAS	Healthcare services	292,994.56
Kuwait	UNITED NATIONS ASSISTANCE MISSION IN AFGHANI		917,104.75
	Name withheld for security reasons		
Kyrgyzstan	,	Healthcare services Healthcare services	48,000.00
Lao People's Democratic Republic	APIS CO., LTD.		37,056.00
Lao People's Democratic Republic	Name withheld for security reasons	Engineering and research services	48,000.00
Lao People's Democratic Republic	Name withheld for security reasons	Healthcare services	126,210.00
Latvia	Name withheld for security reasons	Healthcare services	96,000.00
Latvia	TUBERCULOSIS FOUNDATION OF LATVIA	Travel, food and lodging	36,989.99
Lebanon	AMERICAN UNIVERSITY OF BEIRUT	Healthcare services	904,790.70
Lebanon	BEYOND ASSOCIATION	Healthcare services	971,983.50
Lebanon	BOUSTANY UNITED MACHINERIES CO. SAL	IT and communications equipment	42,000.00
Lebanon	CONNECTING RESEARCH TO DEVELOPMENT (CRD)	Healthcare services	189,029.00
Lebanon	ETS. TRIANGLE JAUNE	IT and communications equipment	311,255.00
Lebanon	LABOSER (S.A.L.)	Healthcare services	36,000.00
Lebanon	MEDCONSUL MIDDLE EAST	Laboratory and testing equipment	111,000.00
Lebanon	Name withheld for security reasons	Healthcare services	34,620.00
Lebanon	NEW HEALTH CONCEPT	Healthcare services	40,000.00
Lebanon	TREELOGIC COMMODORE COPY CENTER	Healthcare services	39,250.00
Liberia	AUTO LINK (LIBERIA)	Motor vehicles and parts	58,224.00
Liberia	B-KAY PHARMACY INCORPORATED	Pharmaceuticals, contraceptives, vaccines	60,000.00
Liberia	GBK MOTORS INC	Healthcare services	34,265.00
Liberia	GLEEWILLS LIBERIA LIMITED	Healthcare services	48,114.00
Liberia	INTERBUS INCORPORATED	Healthcare services	78,025.00
Liberia	KINGDOM BUSINESS INCORPORATED	Healthcare services	60,135.85
Liberia	LIBERIA PETROLEUM DISTRIBUTION COMPANY	Healthcare services	307,761.40
Liberia	MAMBA POINT CAR RENTAL SERVICES	Healthcare services	120,930.00
Liberia	MTC GARAGE	Healthcare services	158,422.00
Liberia	MUTUAL BENEFITS ASSURANCE COMPANY	Healthcare services	107,123.00
Liberia	Name withheld for security reasons	Healthcare services	106,260.00
Liberia	NEIAMA ENGINEERING CONSTRUCTION CORPORAT		57,105.68
Liberia	PERFECT TRADING CORPORATION	Healthcare services	57,097.92
Liberia	PHOENIX COMMUNICATIONS CONSULTANTS	Healthcare services	35,345.00
Liberia	POWERNET	Healthcare services	125,000.00
Liberia	PROFESSIONAL MAINTENANCE CONTRACTORS, INC		173,300.50
Liberia	RLJ KENDEJA RESORT AND VILLAS	Healthcare services	42,405.00
Liberia	SAFEWAY CARGO HANDLING	Healthcare services	30,000.00
Liberia	SECURITY EXPERT GUARD AGENCY OF LIBERIA		
	SLD & ASSOCIATES ARCH & CONSTRUCTION COMPA	Healthcare services	384,202.65
Liberia			123,145.66
Liberia	TOTAL LIBERIA, INC	Healthcare services	133,005.00
Liberia	TOTAL LIBERIA, INC	Office equipment	47,775.00
Liberia	UL-PIRE AFRICA CENTER	Healthcare services	49,750.00
Liberia	UNICEF-LIBERIA	Office equipment	55,858.33
Lithuania	Name withheld for security reasons	Healthcare services	84,000.00
Luxembourg	B MEDICAL SYSTEMS S.À R.L.	Material handling machinery	1,337,355.39
Luxembourg	IMPRIMERIE CENTRALE	Office equipment	290,256.73
Luxembourg	LIH - LUXEMBOURG INSTITUTE OF HEALTH	Healthcare services	61,500.01
Luxembourg	Name withheld for security reasons	Healthcare services	65,000.00
Madagascar	INSTITUT PASTEUR DE MADAGASCAR	Healthcare services	111,585.74
Madagascar	Name withheld for security reasons	Healthcare services	46,200.00
Madagascar	SALAMA	Pharmaceuticals, contraceptives, vaccines	219,181.89
Madagascar	SET (SERVICE ELECTRONIQUE)	IT and communications equipment	38,038.92
Madagascar	SOCIETE HANDY	Medical equipment	38,149.88
Malawi	AUTHENTIC MEDICAL SUPPLIES	Medical equipment	41,440.00
Malawi	DIGNITAS INTERNATIONAL	Healthcare services	50,000.00
Malawi	FAR DISTRIBUTION COMPANY	Medical equipment	44,435.29
Malawi	LIGHTHOUSE PROJECT USD	Healthcare services	382,121.00
Malawi	MERCANTILE INTERNATIONAL	Healthcare services	49,766.38
Malawi	Name withheld for security reasons	Healthcare services	181,760.00
Malawi	SUNBIRD HOTEL	Politics and civic affairs services	33,350.25
Malawi	UNIVERSITY OF MALAWI - COLLEGE OF MEDICINE	Healthcare services	342,006.00
Malawi	UNIVERSITY OF MALAWI COLLEGE OF MEDICINE	Healthcare services	89,150.00
Malaysia	AGOS ASIA SDN BHD	Public sector related services	37,175.09
Malaysia	CBR NETWORK MALAYSIA	Healthcare services	34,983.00
Malaysia	CELCOM MOBILE SDN BHD	Politics and civic affairs services	54,230.00
Malaysia	CLINICAL RESEARCH MALAYSIA	Healthcare services	83,880.95
Malaysia	FISHER SCIENTIFIC (M) SDN BHD	Laboratory and testing equipment	31,300.00
Malaysia	FUJI XEROX ASIA PACIFIC PTE LTD	Public sector related services	44,857.18
Malaysia	GAGASAN SENTRAL SDN BHD	Building and maintenance services	138,160.10
Malaysia	Name withheld for security reasons	Healthcare services	157,815.54
Malaysia	RANDSTAD SOURCERIGHT SDN BHD	Engineering and research services	184,318.76
Malaysia	UNIVERSITI SAINS MALAYSIA	Healthcare services	61,575.00
Maldives	VILLA SHIPPING & TRADING CO. PVT. LTD	Healthcare services	72,278.86
Mali	Name withheld for security reasons	Healthcare services	431,737.84
			401,707.04



Location of supplier WHO continued	Supplier name	Category description	PO value (USD)
Malta	BLUE-INFINITY	Engineering and research services	231,934.00
Malta	BLUE-INFINITY	Healthcare services	222,692.00
Mauritania	GROUPE EMEL ACHAT ET VENTE MATERIELS SANIT		30,022.26
Mauritania	GROUPE EMEL ACHAT ET VENTE MATERIELS SANIT		39,721.72
Mauritania	ORIGINE PHARMA	Pharmaceuticals, contraceptives, vaccines	85,321.71
Mauritius	ARYSTA LIFESCIENCE (MAURITIUS) LTD	Live plant and animal material	33,651.90
Mexico	Name withheld for security reasons	Healthcare services	181,800.00
Mongolia	CARITAS CZECH REPUBLIC	Healthcare services	50,000.00
	KHURD AUTO LLC	Motor vehicles and parts	40,677.97
Mongolia		·	
Mongolia	LIFETRONIK LLC	Laboratory and testing equipment	35,175.40
Mongolia	MONBIOPHARM LLC	Laboratory and testing equipment	32,344.36
Montenegro	MIROSS DOO PODGORICA	Travel, food and lodging	110,057.92
Morocco	HOTEL GOLDEN TULIP FARAH RABAT	Travel, food and lodging	30,792.00
Morocco	LOCAMED SERVICE	Laboratory and testing equipment	32,801.53
Morocco	MINISTERE DE LA SANTE	Healthcare services	42,300.00
Morocco	Name withheld for security reasons	Healthcare services	177,593.00
Mozambique	ACE HEALTH CARE, LDA	Pharmaceuticals, contraceptives, vaccines	75,721.64
Mozambique	AQUAREL TRATAMENTO DE ÃGUA LDA	Medical equipment	35,953.96
Mozambique	BIHOMEQ, LDA	Laboratory and testing equipment	30,846.27
Mozambique	CENTRO DE INVESTIGAÇÃO OPERACIONAL DA BEIR		44,818.00
Mozambique	FENIX PROJECTOS E INVESTIMENTOS, LDA	Travel, food and lodging	40,800.00
Mozambique	HOTEL AVENIDA	Healthcare services	59,227.22
	ICRH CENTRO INTERNACIONAL PARA SAUDE REPR		306,319.18
Mozambique			
Mozambique	L. DUARTE SANTOS, LDA	Office equipment	33,283.67
Mozambique	LABOTECH, LDA	Medical equipment	46,434.76
Mozambique	Name withheld for security reasons	Engineering and research services	150,000.00
Mozambique	Name withheld for security reasons	Healthcare services	60,000.00
Mozambique	PIXEL COMUNICACAO E IMAGEM	Healthcare services	50,000.00
Mozambique	RADISSON BLU HOTEL, MAPUTO	Healthcare services	38,446.17
Mozambique	TSOPE SERVICOS, E.I	Medical equipment	35,347.08
Myanmar	ACCESS SPECTRUM COMPUTER SALES & TECHNIC	IT and communications equipment	60,026.07
Myanmar	DEPARTMENT OF MEDICAL RESEARCH	Healthcare services	125,677.66
Myanmar	FOCUS PRINTING SERVICE	Office equipment	47,717.65
Myanmar	K.T.A LEATHER BAGS MAKER	Office equipment	49,971.43
Myanmar	Name withheld for security reasons	Healthcare services	1,341,648.00
Myanmar	NOVOTEL YANGON MAX	Healthcare services	46,770.00
Namibia	GOLDENBERRIES INVESTMENT	Office equipment	41,687.84
Namibia	HAW RETAILERS CC T/A ARK TRADING	• •	39,238.67
		Medical equipment	
Namibia	Name withheld for security reasons	Editorial, design, graphic services	40,649.78
Namibia	NAMIBIAN BROADCASTING CORPORATION	Public sector related services	77,601.46
Namibia	OMAHEKE REGIONAL COUNCIL	Healthcare services	53,879.36
Namibia	OXYGEN COMMUNICATIONS	Healthcare services	189,915.58
Namibia	REMIND TRADING ENTERPRISE CC	Healthcare services	30,510.53
Namibia	SAFARI HOTELS (PTY) LTD	Travel, food and lodging	73,741.42
Namibia	SOLITAIRE PRESS (PTY) LTD	Editorial, design, graphic services	40,628.14
Nepal	GREENTREE DEVELOPERS PVT LTD	Healthcare services	42,370.32
Nepal	14 TECHNOLOGIES PRIVATE LIMITED	IT and communications equipment	36,030.44
Nepal	INF NEPAL GREEN PASTURES HOSPITAL	Healthcare services	45,031.78
Nepal	KASTHAMANDAP ASIA INTERNATIONAL	IT and communications equipment	46,814.23
Nepal	KATHMANDU UNIVERSITY	Healthcare services	199,923.68
Nepal	Name withheld for security reasons	Healthcare services	253,860.00
·	RAKESH ENTERPRISES	Medical equipment	58,577.60
Nepal		Healthcare services	41,046.06
Nepal	TB NEPAL TRAVELO & TOURS DUT LTD		
Nepal	TERRAIN NEPAL TRAVELS & TOURS PVT. LTD.	Transportation, storage, mail services	182,333.37
Nepal	YAGITEN PVT. LTD.	Healthcare services	31,207.72
Nepal	YAK AND YETI LIMITED	Healthcare services	34,925.96
Netherlands	AMSTELFARMA B.V.	Pharmaceuticals, contraceptives, vaccines	510,268.82
Netherlands	CWT GLOBAL B.VSOLUTIONS	Healthcare services	83,682.00
Netherlands	DATOS B.V.	Healthcare services	42,548.00
Netherlands	DUTCH HEALTH BV	Medical equipment	247,131.00
Netherlands	DUTCH HEALTH BV	Motor vehicles and parts	406,880.00
Netherlands	ERNST SILLEM HOEVE B.V.	Travel, food and lodging	52,000.00
Netherlands	I.D.A. FOUNDATION	Medical equipment	701,167.38
Netherlands	IDA FOUNDATION	Pharmaceuticals, contraceptives, vaccines	1,097,437.46
Netherlands	IMRES B.V.	Medical equipment	256,580.00
Netherlands	IMRES B.V.	Pharmaceuticals, contraceptives, vaccines	738,738.19
Netherlands	INCORE SOLUTIONS B.V	Healthcare services	46,637.74
Netherlands	INTRAVACC INSTITUTE FOR TRANSLATIONAL VACC		2,625,655.78
Netherlands	IRC INTERNATIONAL WATER AND SANITATION CEN		52,380.00
Netherlands	KIT ROYAL TROPICAL INSTITUTE	Healthcare services	171,243.49
Netherlands	KWR WATERCYCLE RESEARCH INSTITUTE	Healthcare services	151,916.57
Netherlands	LABYRINTH RISK CONSULTING	Healthcare services	35,000.00
Netherlands	MEDICAL EXPORT GROUP	Laboratory and testing equipment	76,043.57
Netherlands	MEDICAL EXPORT GROUP	Medical equipment	22,984,868.32
Netherlands	MEDICAL EXPORT GROUP	Pharmaceuticals, contraceptives, vaccines	977,708.43
Netherlands	Name withheld for security reasons	Healthcare services	309,891.26
Netherlands	RADBOUD UNIVERSITY NIJMEGEN MEDICAL CENTE		44,252.74
Netherlands	ROYAL TROPICAL INSTITUTE	Healthcare services	129,478.00
Netherlands	SERVICENOW NEDERLANDS B.V.	Healthcare services	287,580.00
Netherlands	SERVICENOW NEDERLANDS B.V.	IT and communications equipment	310,200.00
Netherlands	STICHTING NIVEL	Healthcare services	199,715.00
Netherlands	STICHTING SANQUIN BLOEDVOORZIENING	Healthcare services	40,000.00
Netherlands	TRIMBOS INSTITUTE	Healthcare services	78,373.02
Netherlands	UNIVERSITY OF GRONINGEN	Healthcare services	60,000.00



Location of supplier WHO continued	Supplier name	Category description	PO value (USD)
Netherlands	WEBEX COMMUNICATIONS BV	Engineering and research services	110,000.00
Netherlands	XL INTERNET SERVICES BV	Engineering and research services	76,213.61
		•	
New Zealand	Name withheld for security reasons	Healthcare services	401,740.02
New Zealand	PACIFIC PARAMEDICAL TRAINING CENTRE	Healthcare services	49,794.00
Niger	Name withheld for security reasons	Editorial, design, graphic services	31,924.41
Niger	Name withheld for security reasons	Engineering and research services	254,325.86
Niger	Name withheld for security reasons	Healthcare services	217,087.05
Nigeria	Name withheld for security reasons	Building and maintenance services	116,648.65
Nigeria	Name withheld for security reasons	Editorial, design, graphic services	433,057.95
Nigeria	Name withheld for security reasons	Engineering and research services	1,056,156.80
Nigeria	Name withheld for security reasons	Financial and insurance services	155,022.31
Nigeria	Name withheld for security reasons	Healthcare services	9,666,173.54
Nigeria	Name withheld for security reasons	IT and communications equipment	67,670.13
-	,		
Nigeria	Name withheld for security reasons	Laboratory and testing equipment	60,000.08
Nigeria	Name withheld for security reasons	Medical equipment	108,348.50
Nigeria	Name withheld for security reasons	Motor vehicles and parts	149,105.60
Nigeria	Name withheld for security reasons	Office equipment	3,724,870.54
Nigeria	Name withheld for security reasons	Pharmaceuticals, contraceptives, vaccines	1,655,840.24
Nigeria	Name withheld for security reasons	Public sector related services	208,188.96
Nigeria	Name withheld for security reasons	Transportation, storage, mail services	30,595.33
Nigeria	Name withheld for security reasons	Travel, food and lodging	80,680.23
Norway	ASTRIUM SERVICES ENTERPRISES AS	Politics and civic affairs services	441,198.00
•		Politics and civic affairs services	
Norway	MARLINK ENTERPRISE AS		2,677,024.04
Norway	MEDIQ NORGE AS	Medical equipment	233,402.87
Norway	Name withheld for security reasons	Healthcare services	108,000.02
Norway	NORDIC CONSULTING GROUP	Healthcare services	74,680.00
Norway	UNIVERSITY OF OSLO, PO BOX 1074 BLINDERN, 0316	Healthcare services	236,420.00
Oman	HORMUZ GRAND HOTEL	Politics and civic affairs services	50,796.08
Oman	SAUD BAHWAN AUTOMOTIVE LLC	Motor vehicles and parts	927,720.00
Pakistan	DEWAN MOTORS PRIVATE LIMITED	Motor vehicles and parts	38,864.52
Pakistan		·	215,978.24
	Name withheld for security reasons	Building and maintenance services	
Pakistan	Name withheld for security reasons	Engineering and research services	35,412.24
Pakistan	Name withheld for security reasons	Healthcare services	4,752,913.54
Pakistan	Name withheld for security reasons	IT and communications equipment	184,163.59
Pakistan	Name withheld for security reasons	Material handling machinery	36,059.67
Pakistan	Name withheld for security reasons	Medical equipment	709,339.07
Pakistan	Name withheld for security reasons	Pharmaceuticals, contraceptives, vaccines	61,774.67
Pakistan	Name withheld for security reasons	Structures, construction components	31,798.03
Pakistan	•	•	
	Name withheld for security reasons	Transportation, storage, mail services	366,440.86
Pakistan	Name withheld for security reasons	Travel, food and lodging	54,587.04
Panama	Name withheld for security reasons	Healthcare services	35,100.00
Papua New Guinea	ELA MOTORS T/AS TOYOTA TSUSHO (PNG) LTD	Motor vehicles and parts	63,521.60
Papua New Guinea	G4S SECURE SOLUTIONS (PNG) LIMITED	Healthcare services	58,776.32
Papua New Guinea	MEDDENT	Laboratory and testing equipment	34,414.60
Papua New Guinea	OIL SEARCH FOUNDATION LIMITED	Healthcare services	35,000.00
Papua New Guinea	PNG INSTITUTE OF MEDICAL RESEARCH FORGARTY		209,000.00
Papua New Guinea	TELIKOM PNG LIMITED	Healthcare services	116,868.46
·	UNIVERSIDAD PERUANA CAYETANO HEREDIA		
Peru		Healthcare services	220,000.00
Philippines	ALOG AND COMPANY, INC.	Live plant and animal material	31,482.86
Philippines	AO BIOMED AND INDUSTRIAL MARKETING	Laboratory and testing equipment	32,788.96
Philippines	ASIAN FOUNDATION FOR TROPICAL MEDICINE, INC.	Healthcare services	76,080.25
Philippines	ATENEO DE MANILA UNIVERSITY	Healthcare services	40,574.47
Philippines	ATENEO LANGUAGE LEARNING CENTRE	Healthcare services	93,210.00
Philippines	C PLUS N CONSTRUCTION AND ENGINEERING SERV		35,327.64
Philippines	CITY SERVICE CORPORATION	Building and maintenance services	359,008.45
Philippines	DHL EXPRESS (PHILIPPINES) CORP.	Transportation, storage, mail services	75,000.00
Philippines	FUJI XEROX PHILIPPINES, INC.	Healthcare services	62,804.87
Philippines	FUNDACION ACCION CONTRA EL HAMBRE	Healthcare services	35,000.00
Philippines	HEAVENLY URBAN CHEF INC.	Healthcare services	53,771.01
Philippines	INTEGRATED COMPUTER SYSTEMS, INC.	IT and communications equipment	78,469.14
Philippines	INTEGRATED RESOURCES DEVELOPMENT TRI-PEOF	Healthcare services	36,327.30
Philippines	JAMILA AND COMPANY SECURITY SERVICES INC.	Building and maintenance services	254,072.63
Philippines	LOWE INC.	Healthcare services	199,293.46
Philippines	MANILA ELECTRIC COMPANY	Engineering and research services	397,764.15
	MARSMAN DRYSDALE	Healthcare services	
Philippines			230,661.17
Philippines	MAYNILAD WATER SERVICES, INC.	Engineering and research services	68,038.60
Philippines	MEDICAL GALLERY TRADING COMPANY	Medical equipment	32,762.85
Philippines	MEDICAL TEST SYSTEMS INC.	Laboratory and testing equipment	92,388.71
Philippines	MEG@VPS SECURITY AGENCY, INC.	Healthcare services	34,588.04
Philippines	MONHEIM DISTRIBUTORS, INC.	Live plant and animal material	113,160.66
Philippines	Name withheld for security reasons	Healthcare services	558,050.00
Philippines	PHILIPPINE DIAMOND HOTEL & RESORT, INC.	Travel, food and lodging	30,176.12
Philippines	PHILIPPINE LONG DISTANCE TELEPHONE COMPANY		69,085.35
• •			
Philippines	QUANTIUM SOLUTIONS (PHILIPPINES) INC.	Transportation, storage, mail services	148,878.89
Philippines	RAINIERS CONTRACT RESEARCH SERVICES, INC.	Healthcare services	48,463.02
Philippines	RCPM MULTI BUSINESS CENTER	Office equipment	190,648.41
Philippines	RCS LOGISTICS PHILS INC	Transportation, storage, mail services	40,000.00
Philippines	SANMAR HOTEL CORPORATION	Travel, food and lodging	38,822.42
Philippines	SANTELMO STUDIO INC.	Management and admin services	88,477.06
Philippines	SHELLSOFT TECHNOLOGY CORPORATION	IT and communications equipment	151,087.26
Philippines	SMART COMMUNICATIONS, INC.	Engineering and research services	239,756.34
Philippines	SOFITEL PHILIPPINE PLAZA MANILA	Financial and insurance services	44,810.26
Philippines	SOFITEL PHILIPPINE PLAZA MANILA	Healthcare services	30,557.00
Philippines	TECHNICAL EXPERTS ON ENVIRONMENTAL MANAGE	Healthcare services	35,439.89



Location of supplier WHO continued	Supplier name	Category description	PO value (USD)
Philippines	TELECOMMUNICATIONS TECHNOLOGIES PHILIPPINE	Engineering and research services	46,056.90
Philippines	TNT EXPRESS WORLDWIDE (PHILS), INC. (SPRING)		70,000.00
Philippines	TRENDS & TECHNOLOGIES, INC.	Engineering and research services	47,850.00
Philippines	TRENDS & TECHNOLOGIES, INC.	IT and communications equipment	335,332.66
Philippines	TROPICANA APARTMENT HOTEL	Healthcare services	63,976.40
Philippines	U-BIX CORPORATION	Healthcare services	84,340.87
Philippines	UNIVERSITY OF THE PHILIPPINES MANILA - INSTITUT		66,462.34
Philippines	VERAFILES INCORPORATED	Healthcare services	30,200.48
Poland	ANNA MARESSO RESEARCH CONSULTANCY	Healthcare services	55,860.00
Poland	Name withheld for security reasons	Healthcare services	120,000.00
Portugal	ANTARES CONSULTING, CONSULTORES DE GESTÃO		128,150.00
Portugal	Name withheld for security reasons	Healthcare services	30,000.00
Portugal	SOCIEDADE HOTELERIA SETE RIOS A	Travel, food and lodging	31,404.68
Puerto Rico Puerto Rico	Name withheld for security reasons TRP SAN JUAN OWNER LLC D.B.A SHERATON OLD S	Healthcare services	30,000.00 69,394.00
Qatar	QATAR RED CRESCENT	Healthcare services	
Republic of Korea	DONGMUN CO., LTD	Medical equipment	1,067,646.00 192,500.00
Republic of Korea	JW LEE CENTER FOR GLOBAL MEDICINE, SEOUL NA		35,514.16
Republic of Korea	NATIONAL INSTITUTE OF FOOD AND DRUG SAFETY I	•	45,900.00
Republic of Korea	STANDARD DIAGNOSTICS, INC.	Laboratory and testing equipment	127,064.00
Republic of Moldova	Name withheld for security reasons	Healthcare services	98,999.97
Republic of Moldova	NATIONAL CENTER OF PUBLIC HEALTH	Healthcare services	31,060.00
Republic of Moldova	UNDP MOLDOVA	Engineering and research services	43,200.00
Romania	Name withheld for security reasons	Healthcare services	42,000.00
Romania	UNICEF	Healthcare services	12,480,000.00
Russian Federation	CLOSED JSC HOTEL COMPLEX ASTORIA	Travel, food and lodging	48,514.20
Russian Federation	FEDERAL STATE BUDGETARY SCIENTIFIC INSTITUTI		249,600.00
Russian Federation	FEDERAL STATE UNITARY ENTERPRISE ON MANUFA	•	50,400.00
Russian Federation	GABRICHEVSKY RESEARCH INSTITUTE OF EPIDEMIC	•	80,500.00
Russian Federation	INFORMATION AND PUBLISHING CENTER "STATISTIC	Healthcare services	685,293.08
Russian Federation	INSTITUTE OF POLIOMYELITIS AND VIRAL ENCEPHAI	Healthcare services	119,493.00
Russian Federation	INTERDIALECT+	Editorial, design, graphic services	33,119.51
Russian Federation	INTERNATIONAL ORGANIZATION FOR MIGRATION	Engineering and research services	147,765.00
Russian Federation	LLC CYBM VOZNESENSKIY HOTEL LEASING	Engineering and research services	55,717.60
Russian Federation	MG SERVIS PLUS	Healthcare services	33,470.93
Russian Federation	Name withheld for security reasons	Engineering and research services	50,000.00
Russian Federation	Name withheld for security reasons	Healthcare services	47,460.00
Russian Federation	000 STRANA-REINFO	Travel, food and lodging	32,243.81
Russian Federation	OOO UK OKHOTNY RYAD	Travel, food and lodging	67,766.22
Russian Federation	RI OF PULMONOLOGY UNDER THE FEDERAL DEPAR	Healthcare services	57,345.23
Russian Federation	ZAO MBIK	Travel, food and lodging	43,323.14
Rwanda	LEMIGO HOTEL	Travel, food and lodging	47,830.00
Rwanda	Name withheld for security reasons	Engineering and research services	109,032.00
Rwanda	Name withheld for security reasons	Healthcare services	97,200.00
Rwanda	PRINTEX LTD	Editorial, design, graphic services	49,485.95
Saudi Arabia	DEPARTMENT OF INFECTION PREVENTION AND CON		36,000.00
Saudi Arabia	Name withheld for security reasons	Healthcare services	93,982.94
Saudi Arabia	REHABILITATION RESOURCES	Engineering and research services	92,108.77
Saudi Arabia	RIYADH MARRIOTT HOTEL	Healthcare services	55,083.98
Senegal	CFAO MOTORS SENEGAL	Motor vehicles and parts	34,297.38
Senegal	INSTITUT PASTEUR DE DAKAR	Healthcare services	77,032.31
Senegal	INTERNATIONAL CLINICAL RESEARCH AGENCY SUA		54,793.73 212,306.00
Senegal	Name withheld for security reasons	Healthcare services	·
Senegal	RADISSON BLU HOTEL	Healthcare services	164,076.54
Senegal	SAVE THE CHILDREN INTERNATIONAL	Healthcare services Healthcare services	39,703.00 30,000.00
Serbia Serbia	INSTITUTE OF PUBLIC HEALTH OF SERBIA UNITED NATIONS DEVELOPMENT PROGRAMME (UNI		1,381,105.87
Serbia	UNITED NATIONS DEVELOPMENT PROGRAMME (UNITED NATIONS DEVELOPMENT PROGRAMME (UNITED NATIONS DEVELOPMENT PROGRAMME)		961,628.36
Serbia	UNITED NATIONS DEVELOPMENT PROGRAMME (UNITED NATIONS DEVELOPMENT PROGRAMME (UNITED NATIONS DEVELOPMENT PROGRAMME)		4,419,431.47
Serbia	UNITED NATIONS DEVELOPMENT PROGRAMME (UNI		105,867.80
Serbia	UNITED NATIONS DEVELOPMENT PROGRAMME (UNITED NATIONS DEVELOPMENT PROGRAMME (UNITED NATIONS DEVELOPMENT PROGRAMME)		38,657.24
Seychelles	EDEN BLEU HOTEL	Healthcare services	43,270.00
Seychelles	PMC AUTO	Motor vehicles and parts	34,820.10
Sierra Leone	34 MILITARY HOSPITAL	Politics and civic affairs services	171,105.00
Sierra Leone	ALIE ABESS TRANSPORT	Transportation, storage, mail services	83,850.00
Sierra Leone	CEEDEE INVESTMENT CO. LTD.	Engineering and research services	99,500.00
Sierra Leone	CICA MOTORS (SL) LTD	Healthcare services	52,989.77
Sierra Leone	CICA MOTORS (SL) LTD	Transportation, storage, mail services	61,920.00
Sierra Leone	COUNTRY LODGE COMPLEX	Editorial, design, graphic services	40,129.59
Sierra Leone	DUMA SOLUTIONS (SL) LTD	Transportation, storage, mail services	135,015.77
Sierra Leone	EXCELLENT GOVERNMENT PRINTING DEPARTMENT		62,997.53
Sierra Leone	H.I CONSTRUCTION & GENERAL SERVICES	Engineering and research services	81,422.88
Sierra Leone	INTERLINKS COMMERCIAL ENTERPRISE LTD	Laboratory and testing equipment	89,753.13
Sierra Leone	JOEL EDMUNDS LIMITED	IT and communications equipment	39,307.69
Sierra Leone	KNOWLEDGE NETWORK SOLUTIONS	IT and communications equipment	45,250.00
Sierra Leone	LAMBERT & PARTNERS	Engineering and research services	62,500.00
Sierra Leone	LEKKO INTERNATIONAL	Healthcare services	374,455.28
Sierra Leone	LEKKO INTERNATIONAL	Transportation, storage, mail services	59,144.14
Sierra Leone	MOLIBA CAR RENTAL SERVICES	Transportation, storage, mail services	294,882.34
Sierra Leone	NATIONAL PETROLEUM COMPANY S.L. LTD	Healthcare services	428,007.54
Sierra Leone	RADISSON BLU MAMMY YOKO HOTEL	Travel, food and lodging	50,000.00
Sierra Leone	SIERRATEL	Healthcare services	35,076.92
Sierra Leone	SOLON TRANSPORTATION COMPANY LIMITED	Transportation, storage, mail services	818,791.16
Singapore	AGILENT TECHNOLOGIES SINGAPORE (SALES) PTE	Laboratory and testing equipment	102,500.00



Location of supplier WHO continued	Supplier name	Category description	PO value (USD)
Singapore	FLEISCHHACKER LLP	Laboratory and testing equipment	77,375.54
Singapore	FLEISCHHACKER LLP	Medical equipment	1,806,076.76
Singapore	IMS HEALTH ASIA PTE LTD	Healthcare services	90,880.00
Singapore	LIFE TECHNOLOGIES HOLDINGS PTE LTD	Laboratory and testing equipment	580,775.80
Singapore	Name withheld for security reasons	Healthcare services	60,000.00
Singapore	REDINGTON DISTRIBUTION PTE LIMITED	IT and communications equipment	162,500.00
Singapore	RISKREN PTE LTD	Healthcare services	126,675.00
Singapore	STRIDES PHARMA GLOBAL PTE. LTD.	Pharmaceuticals, contraceptives, vaccines	115,200.00
Singapore	TOYOTA TSUSHO ASIA PACIFIC PTE LTD	Motor vehicles and parts	607,500.00
Singapore	WORLD BIOHAZTEC PTE LTD	Healthcare services	34,861.03
Slovakia	FORTE COMMUNICATIONS, S.R.O.	Travel, food and lodging	32,632.11
Slovenia	Name withheld for security reasons	Healthcare services	52,795.94
Solomon Islands	Name withheld for security reasons	Healthcare services	75,600.00
Solomon Islands	SATSOL LIMITED	Healthcare services	32,541.76
Solomon Islands	SOLOMON KITANO MENDANA HOTEL	Healthcare services	39,596.27
Somalia	Name withheld for security reasons	Building and maintenance services	334,150.00
Somalia	Name withheld for security reasons	Healthcare services	2,050,184.65
Somalia	Name withheld for security reasons	Transportation, storage, mail services	40,110.50
South Africa	BIRCHWOOD HOTEL & OR TAMBO CONFERENCE CE		30,654.55
South Africa	CENTRE FOR THE AIDS PROGRAMME OF RESEARCH		129,107.88
South Africa	CHM KEMPSTER FORD HATFIELD	Motor vehicles and parts	113,947.84
South Africa	CONTROL CHEMICALS (PTY) LTD	Laboratory and testing equipment	43,488.00
South Africa	CORPORATE RENAISSANCE GROUP (PTY) LTD	Healthcare services	43,200.00
South Africa	DATACENTRIX (PTY) LTD	Healthcare services	80,839.98
South Africa	EUROPA ORGANISATION AFRICA (PTY) LTD T/A ICAN		55,774.83
South Africa	FISHWICKS PRINTERS (PTY) LTD	Editorial, design, graphic services	54,268.00
South Africa	FISHWICKS PRINTERS (PTY) LTD	Healthcare services	32,861.84
South Africa	FISHWICKS PRINTERS (PTY) LTD	Office equipment	57,902.04
	, ,		
South Africa South Africa	FRERE MATERNITY HOSPITAL - UNIVERSITY OF FOR HOLIDAY INN SANDTON	Healthcare services Healthcare services	295,612.00 66,370.03
South Africa	IMPERIAL HEALTH SCIENCES	Healthcare services	196,741.00
South Africa	JHPIEGO SOUTH AFRICA NPC	Healthcare services	31,978.07
South Africa	MOTT MACDONALD DEVELOPMENT SOUTH AFRICA		62,470.00
South Africa	Name withheld for security reasons	Healthcare services	649,591.65
South Africa	Name withheld for security reasons	Management and admin services	35,463.17
South Africa	NATIONAL HEALTH LABORATORY SERVICE	Healthcare services	103,978.78
South Africa	NATIONAL INSTITUTE FOR COMUNICABLE DISEASES		355,974.49
South Africa	ONE LINK OFFICE SUPPLIES	Healthcare services	35,235.17
South Africa	SCHENKER SOUTH AFRICA (PTY) LTD	Editorial, design, graphic services	93,470.17
South Africa	SCHENKER SOUTH AFRICA (PTY) LTD	Healthcare services	30,897.71
South Africa	SOUTH AFRICAN MEDICAL RESEARCH COUNCIL	Healthcare services	180,000.00
South Africa	SOUTHERN SUN HOTEL INTERESTS (PTY) LTD T/A S		88,224.57
South Africa	THE CARTRIDGE MAN (PTY) LTD	Healthcare services	58,537.43
South Africa	THE PARK HOUSE OF EVENTS ON 7 HYDE PARK (PT	Travel, food and lodging	39,894.24
South Africa	THE PURPLE ELEMENT (PTY) LTD	Editorial, design, graphic services	136,940.46
South Africa	THE UNIVERSITY OF THE WITWATERSRAND	Healthcare services	554,498.12
South Africa	TRUST FOR THE HEALTH SYSTEMS PLANNING AND I	Healthcare services	77,997.00
South Africa	UNIVERSITY OF CAPE TOWN	Healthcare services	91,638.00
South Africa	UNIVERSITY OF KWAZULU-NATAL	Healthcare services	327,714.57
South Africa	UNIVERSITY OF LIMPOPO	Healthcare services	139,280.00
South Africa	UNIVERSITY OF STELLENBOSCH	Healthcare services	215,000.00
South Africa	UNIVERSITY OF THE WESTERN CAPE	Healthcare services	149,975.00
South Africa	VP HEALTH SYSTEMS	Healthcare services	33,755.27
South Sudan	BOMAK TRADERS COMPANY LTD	Healthcare services	67,488.00
South Sudan	DISHNET AFRICA LIMITED	Engineering and research services	161,256.00
South Sudan	DMS AFRICA	Engineering and research services	70,000.00
South Sudan	GANESH PRINTERS CO. LTD	Healthcare services	194,899.00
South Sudan	HORIZON CONSTRUCTION & ENGINEERING LIMITED	Healthcare services	547,885.34
South Sudan	JUBA ERRANDS AND LOGISTICS CO. LTD.	Healthcare services	160,000.00
South Sudan	JUBA REGENCY HOTEL	Healthcare services	46,520.00
South Sudan	JUBA STATIONERY AND PRINTING CO.LTD	Healthcare services	48,412.50
South Sudan	MBF CONSTRUCTION CO. LTD	Healthcare services	516,974.90
South Sudan	REAL TIME GENERAL TRADING	Office equipment	40,212.27
South Sudan	SAVANNA GENERAL TRADING COMPANY	Healthcare services	580,433.70
South Sudan	UBA INVESTMENT CO. LTD	Healthcare services	30,000.00
South Sudan	UNITED NATIONS MISSION IN SOUTH SUDAN (UNMIS		182,000.00
South Sudan	WAREHOUSING LOGISTICS COMPANY LIMITED	Healthcare services	81,600.00
South Sudan	WARRIOR SECURITY INTERNATIONAL LTD	Healthcare services	30,800.00
Spain	ESCUELA ANDALUZA DE SALUD PUBLICA,S.A	Healthcare services	30,000.00
Spain	EVERIS SPAIN SLU	Engineering and research services	216,682.50
Spain	FERNANDO CAMPOS LEZA	Editorial, design, graphic services	48,185.95
Spain	FOUNDATION INSTITUTE OF HEALTH SCIENCES OF C		31,625.00
Spain	FUNDACION ESPANOLA PARA LA COOPERACION INT		55,732.48
Spain	LOTA COMUNICACION INTEGRAL, S.L.	Travel, food and lodging	54,902.79
Spain	Name withheld for security reasons	Healthcare services	661,863.90
Spain	Name withheld for security reasons	Public sector related services	84,000.02
Spain	TURISVALL SL	Travel, food and lodging	121,701.64
Spain	UNIVERSAL PROJECTS AND TOOLS S.L.	Healthcare services	30,000.00
Spain	UNIVERSITAT POLITECNICA DE CATALUNYA	Healthcare services	51,569.51
Sri Lanka	A BAUR & CO. LTD	Office equipment	32,447.78
Sri Lanka	A T COORAY (PVT) LTD	Engineering and research services	46,339.71
Sri Lanka	ATHULA WIJAYARATHNE ASSOCIATES (PVT) LTD	Engineering and research services Engineering and research services	46,339.71 68,816.97
Sri Lanka	CHIEF SECRETARY OF CENTRAL PROVINCE	Healthcare services	75,000.00
Sri Lanka	LOGIVENTURES (PVT) LTD	Office equipment	108,118.10
On Lanka	LOSIVEINIONES (I VI) LID	отпос очирителя	100,110.10



Location of supplier WHO continued	Supplier name	Category description	PO value (USD)
Sri Lanka	MEDIA HUT ADVERTISING	Laboratory and testing equipment	48,423.19
Sri Lanka	MINISTRY OF HEALTH, NIHAL JAYATHILAKE	Healthcare services	66,450.00
Sri Lanka	Name withheld for security reasons	Engineering and research services	96,491.86
Sri Lanka	Name withheld for security reasons	Healthcare services	64,960.00
Sri Lanka	RHYTHMS ENTERTAINMENT	Office equipment	34,636.19
Sri Lanka	SLT PROPERTY MANAGEMENT PRIVATE LIMITED	Engineering and research services	70,283.18
Sri Lanka	SOFTLOGIC INFORMATION TECHNOLOGIES (PVT) LT	•	56,030.79
Sri Lanka	. ,	-	
	SUREN COOKE AGENCIES (PVT) LTD	Office equipment	43,954.56
Sudan	AL WAHA FOR SUPPLIES CO. LTD.	Live plant and animal material	97,760.00
Sudan	AL WAHA FOR SUPPLIES CO. LTD.	Pharmaceuticals, contraceptives, vaccines	95,050.00
Sudan	ALGABAS FOR DISIGNING & PRINTING	Healthcare services	33,125.58
Sudan	ALHADAF FOR SERVICES CO. LTD	Healthcare services	70,208.19
Sudan	ANHAR FOR PEACE, DEVELOPMENT AND HUMANITA		79,258.45
Sudan	BCS AFRICA	Healthcare services	206,610.00
Sudan	BLUE NILE NATIONAL INSTITUTE FOR COMMUNICABI		40,913.43
Sudan	CORINTHIA HOTEL KHARTOUM	Healthcare services	40,731.26
Sudan	EVEREST CENTRE FOR ELECTRONICS AND DIGITALS	Musical instruments and arts and crafts	49,379.46
Sudan	GOTAQ MEDICAL SUPPLY	Medical equipment	275,881.00
Sudan	GOTAQ MEDICAL SUPPLY	Pharmaceuticals, contraceptives, vaccines	31,640.71
Sudan	HASS PETROLEUM (S) LTD	Healthcare services	41,888.18
Sudan	HASSAN HUSSEIN FOR CONTRACTING	Engineering and research services	45,765.10
Sudan	HUMANITARIAN AID AND DEVELOPMENT ORGANIZAT	Healthcare services	433,041.10
Sudan	KANDEER FOR ENGINEERING AND TRADING CONTR.	Healthcare services	56,624.26
Sudan	LABORATORY FOR IMPORT AND EXPORT	Laboratory and testing equipment	180,420.17
Sudan	LABORATORY FOR IMPORT AND EXPORT	Medical equipment	157,638.40
Sudan	LOAQIH TRADING SERVICES ENTERPRISES	Healthcare services	39,989.76
Sudan	MIADA CENTER	Office equipment	67,573.40
Sudan	Name withheld for security reasons	Healthcare services	235,144.07
Sudan	Name withheld for security reasons	Medical equipment	40,490.23
Sudan	·	Engineering and research services	52,625.80
Sudan	RAMA SOFT COMPANY	IT and communications equipment	207,786.10
			·
Sudan	RANS INVESTMENT SERVICES	Live plant and animal material	224,126.00
Sudan		Medical equipment	46,993.44
Sudan	REDR UK	Healthcare services	197,508.00
Sudan	SHIBOUN FOR CONSTRUCTION AND CONTRACTING		40,508.22
Sudan	SUSTAINABLE VISION ENTERPRISES FOR CONTRACT	Engineering and research services	80,161.34
Swaziland	RAM PROJECTS (PYT LTD	Healthcare services	80,696.05
Sweden	MERCURI URVAL AB	Management and admin services	200,000.00
Sweden	MYNDIGHETEN FÖR SAMHÄLLSSKYDD OCH BEREDS	Healthcare services	68,458.41
Sweden	Name withheld for security reasons	Healthcare services	145,677.83
Switzerland	4AM SA	Travel, food and lodging	37,779.15
Switzerland	ABA PARTENAIRES SA	Engineering and research services	91,239.45
Switzerland	ACCELERIS CONSULTING	Healthcare services	36,176.77
Switzerland	ACCENTURE AG	Healthcare services	237,719.16
Switzerland	ADECCO RESSOURCES HUMAINES SA	Healthcare services	51,813.47
Switzerland	ADECCO RESSOURCES HUMAINES SA	Travel, food and lodging	65,789.47
Switzerland	ALLIANZ SUISSE ASSURANCES	Financial and insurance services	207,049.90
Switzerland	AMARIS MANAGEMENT SARL	Engineering and research services	877,041.08
Switzerland	ANGLO MEDIA SA	Healthcare services	43,085.66
Switzerland	ARTHUS TECHNOLOGIES	Engineering and research services	163,664.42
		0 0	
Switzerland	ASSOCIATION MAULINI SA – PIASIO SA	Engineering and research services	365,816.52
Switzerland	BALOISE ASSURANCES	Engineering and research services	64,631.69
Switzerland	BAXTER AG	Pharmaceuticals, contraceptives, vaccines	225,180.00
Switzerland	BERREL BERREL KRÄUTLER AG	Engineering and research services	12,207,660.14
Switzerland	BEST WESTERN HOTEL	Travel, food and lodging	131,064.84
Switzerland	BILFINGER HSG FACILITY MANAGEMENT SA	Engineering and research services	5,077,312.23
Switzerland	BILFINGER HSG FACILITY MANAGEMENT SA	Office equipment	662,396.85
Switzerland	BILFINGER HSG FACILITY MANAGEMENT SA	Travel, food and lodging	457,317.07
Switzerland	BUSINESS SUNRISE ENTERPRISE SOLUTIONS	Engineering and research services	566,994.80
Switzerland	BUSINESS SUNRISE ENTERPRISE SOLUTIONS	Healthcare services	475,048.77
Switzerland	BUSINESS SUNRISE ENTERPRISE SOLUTIONS	IT and communications equipment	219,013.58
Switzerland	CABLECOM GMBH	Engineering and research services	43,141.23
Switzerland	CAMBRIDGE TECHNOLOGY PARTNERS (SWITZERLA	Engineering and research services	51,422.76
Switzerland	CANIZARES	Engineering and research services	38,306.45
Switzerland	CELSA-CHARMETTES SA	Engineering and research services	146,693.71
Switzerland	COLT TECHNOLOGY SERVICES GMBH	Engineering and research services	44,161.86
Switzerland	COLT TELECOM SA	Engineering and research services	69,981.42
Switzerland	COMITE INTERNATIONAL DE LA CROIX-ROUGE	Medical equipment	302,579.24
Switzerland	COORPACADEMY SA	Healthcare services	39,700.00
Switzerland	CRIVELLI + TRABOLD	Engineering and research services	125,860.17
Switzerland	CROWNE PLAZA GENEVA	Healthcare services	45,886.29
Switzerland	CSL BEHRING AG	Pharmaceuticals, contraceptives, vaccines	59,248.88
Switzerland	DALBERG GLOBAL DEVELOPMENT ADVISORS	Healthcare services	77,416.17
Switzerland	DANOFFICE SA	Travel, food and lodging	65,970.07
Switzerland	DAREST-SUNSET S.A.	IT and communications equipment	128,542.99
Switzerland	DELL COMPUTER S.A.	IT and communications equipment	247,196.16
Switzerland	DELOITTE SA	Engineering and research services	674,723.06
Switzerland	DGDA SWITZERLAND SARL	Healthcare services	400,800.00
Switzerland	DHL EXPRESS (SUISSE) SA	Healthcare services	34,308.78
Switzerland	DHL EXPRESS (SUISSE) SA	Transportation, storage, mail services	458,819.05
Switzerland	DMA BPF ARCHITECTES	Engineering and research services	947,005.42
Switzerland	DRUGS FOR NEGLECTED DISEASES INITIATIVE (DND		255,737.70
Switzerland	DURE TECHNOLOGIES PVT SA	Healthcare services	84,800.00
Switzerland	E-XPERT SOLUTIONS S.A.	IT and communications equipment	115,022.95



Location of supplier WHO continued	Supplier name	Category description	PO value (USD)
Switzerland	EHLP SARL (HOTEL RAMADA ENCORE GENEVA)	Healthcare services	35,952.78
Switzerland	ELCA	Engineering and research services	116,556.79
Switzerland	ELDORA SA	Travel, food and lodging	49,535.60
Switzerland	EMAKINA.CH LABEL.CH SA.	IT and communications equipment	94,232.89
Switzerland	EMCH + BERGER SA	• •	
		Engineering and research services	937,493.08
Switzerland	FINANZVERWALTUNG DES KANTONS BERN	Healthcare services	50,000.00
Switzerland	FLEET FORUM	Public sector related services	32,000.00
Switzerland	FOUNDATION FOR INNOVATIVE NEW DIAGNOSTICS		248,489.50
Switzerland	FS SERVICES AND CONSULTING SARL	Management and admin services	43,279.84
Switzerland	GENEUX DANCET SA	Engineering and research services	83,673.47
Switzerland	GETTHEWORLDMOVING GMBH	Healthcare services	78,545.15
Switzerland	GLOBAL PUBLIC HEALTH SARL	Healthcare services	45,046.00
Switzerland	GOLF HOTEL RENE CAPT SA	Travel, food and lodging	34,722.22
Switzerland	GRAND HOTEL SUISSE MAJESTIC	Travel, food and lodging	30,612.24
Switzerland	HAYS SCHWEIZ AG	Engineering and research services	587,113.44
Switzerland	HELVETIC PAYROLL	Healthcare services	60,311.00
Switzerland	HELVETICA PARTNERS SARL	Engineering and research services	288,831.64
Switzerland	HEWLETT-PACKARD (SCHWEIZ) GMBH	IT and communications equipment	398,359.50
Switzerland	HOTEL ROYAL MANOTEL	• •	
		Building and maintenance services	54,240.63
Switzerland	HOTEL ROYAL MANOTEL	Travel, food and lodging	115,788.13
Switzerland	HOTELS INTERCONTINENTAL GENEVE SA	Healthcare services	123,008.86
Switzerland	ILEM SA	Engineering and research services	338,129.17
Switzerland	INSTITUT UNIVERSITAIRE DE MEDECINE SOCIALE ET	Management and admin services	50,000.00
Switzerland	INTERACTIVE THINGS GMBH	Healthcare services	166,625.39
Switzerland	INTERNATIONAL AIDS SOCIETY	Healthcare services	101,578.00
Switzerland	INTERNATIONAL AIDS SOCIETY	Travel, food and lodging	30,598.92
Switzerland	INTERNATIONAL LABOUR OFFICE	Financial and insurance services	344,915.00
Switzerland	INTERSOURCE SARL	Healthcare services	33,307.42
Switzerland	IPSOS SA	Healthcare services	70,292.04
Switzerland	JMS COMMUNICATIONS SARL	Healthcare services	40,000.00
Switzerland	KPMG SA	Healthcare services	53,299.49
Switzerland	LA POSTE	Transportation, storage, mail services	503,321.92
		• • •	
Switzerland	LIV COM SARL	Editorial, design, graphic services	30,822.47
Switzerland	LIV COM SARL	Healthcare services	65,451.71
Switzerland	MCKINSEY & COMPANY, INC. SWITZERLAND	Healthcare services	3,100,000.00
Switzerland	MEDICINES FOR MALARIA VENTURES, MMV	Healthcare services	136,000.00
Switzerland	MEO DESIGN ET COMMUNICATION SARL	Editorial, design, graphic services	50,526.58
Switzerland	MICROSOFT SWITZERLAND LTD. LIAB. CO.	Engineering and research services	348,020.16
Switzerland	MOVENPICK HOTEL & CASINO GENEVA	Travel, food and lodging	119,192.25
Switzerland	MVC MOBILE VIDEOCOMMUNICATION AG	Engineering and research services	249,400.00
Switzerland	Name withheld for security reasons	Financial and insurance services	104,539.99
Switzerland	Name withheld for security reasons	Healthcare services	5,116,482.32
Switzerland	Name withheld for security reasons	Management and admin services	85,320.77
Switzerland	Name withheld for security reasons	Travel, food and lodging	39,193.15
Switzerland	NOVARTIS PHARMA AG	Pharmaceuticals, contraceptives, vaccines	30,781.73
Switzerland	NOVARTIS PHARMA SERVICES AG	Pharmaceuticals, contraceptives, vaccines	33,600.00
Switzerland	NOVARTIS PHARMA SERVICES INC.	Pharmaceuticals, contraceptives, vaccines	187,261.06
Switzerland	NOVEL-T SÀRL	Healthcare services	95,040.00
Switzerland	ODGERS BERNDTSON AG	Healthcare services	
			126,130.00
Switzerland	OPEN SYSTEMS AG	Politics and civic affairs services	1,571,182.11
Switzerland	OPEN TEXT AG	IT and communications equipment	98,122.50
Switzerland	ORACLE SOFTWARE (SCHWEIZ) GMBH	Engineering and research services	1,017,170.45
Switzerland	ORACLE SOFTWARE (SCHWEIZ) GMBH	IT and communications equipment	1,939,586.02
Switzerland	PRICEWATERHOUSECOOPERS SA	Engineering and research services	68,000.00
Switzerland	PRICEWATERHOUSECOOPERS SA	Healthcare services	348,000.00
Switzerland	PROTECTAS SA	Building and maintenance services	2,718,468.01
Switzerland	RIEDER SYSTEMS SA	Engineering and research services	403,537.48
Switzerland	RU RENT UTILITAIRE SARL	Travel, food and lodging	128,482.97
Switzerland	SAGA CONCEPT SARL	Engineering and research services	172,613.48
Switzerland	SAGEHAGAN GMBH	Healthcare services	30,403.31
Switzerland	SAMARST SARL	Engineering and research services	381,139.90
Switzerland	SAUVIN SCHMIDT INTERNATIONAL SA	Healthcare services	242,013.89
Switzerland	SCHAEFER AG	IT and communications equipment	53,170.98
Switzerland	SCHENKER		
		Transportation, storage, mail services	145,083.23
Switzerland	SCHNEIDER ELECTRIC AG	Engineering and research services	46,130.55
Switzerland	SERVICES INDUSTRIELS DE GENEVE (SIG)	Engineering and research services	36,269.43
Switzerland	SIGMA 3 SERVICES SARL	Healthcare services	378,400.00
Switzerland	SOLOG SA	Engineering and research services	266,436.00
Switzerland	SOLOG SA	Healthcare services	930,000.00
Switzerland	SOS ASSISTANCE SA (INTERNATIONAL SOS)	Healthcare services	42,500.00
Switzerland	SOS ASSISTANCE SA (INTERNATIONAL SOS)	Medical equipment	174,993.67
Switzerland	STARLING HOTEL GENEVA STRADER SA	Healthcare services	89,970.51
Switzerland	STARLING HOTEL GENEVA STRADER SA	Travel, food and lodging	358,419.77
Switzerland	STORYTELLING MEDIA	Healthcare services	216,923.78
Switzerland		Healthcare services	339,423.00
Switzerland	SWISSCOM (SUISSE) SA	Engineering and research services	1,093,208.74
	, ,	9	
Switzerland	SWISSCOM (SUISSE) SA	IT and communications equipment	207,325.81
Switzerland	TELECOM SYSTEMS	IT and communications equipment	63,494.48
Switzerland	THE BERLITZ SCHOOLS OF LANGUAGES AG	Management and admin services	2,290,046.40
Switzerland	THINK BEYOND AG	Healthcare services	73,727.93
Switzerland	THOMSON REUTERS (MARKETS) SA	Politics and civic affairs services	51,587.30
Switzerland	TNT SWISS POST	Transportation, storage, mail services	137,515.28
Switzerland	TSM COMPAGNIE DASSURANCES	Healthcare services	30,612.24
Switzerland	UNITED NATIONS INTERNATIONAL COMPUTING CEN	Engineering and research services	1,825,000.00



Location of supplier WHO continued	Supplier name	Category description	PO value (USD)
Switzerland	UNITED NATIONS OFFICE FOR PROJECT SERVICES (Laboratory and testing equipment	151,946.63
Switzerland	UNIVERSITY OF ZURICH	Healthcare services	80,324.99
Switzerland	VESTERGAARD SA	Laboratory and testing equipment	60,000.00
Switzerland	WARDATFES CONSULTING SARL	Healthcare services	53,054.00
Switzerland	WIPRO LIMITED	Engineering and research services	3,120,721.00
Switzerland	WIPRO LIMITED	Healthcare services	50,500.00
Switzerland	WORLD COURIER SWITZERLAND S.A.	Transportation, storage, mail services	396,253.99
Switzerland	WORLDWIDE REHABILITATION GMBH	Healthcare services	61,000.00
Switzerland	XEROX SA	Editorial, design, graphic services	1,488,095.24
Syrian Arab Republic	Name withheld for security reasons	Building and maintenance services	147,342.17
Syrian Arab Republic	Name withheld for security reasons	Engineering and research services	1,083,823.16
Syrian Arab Republic	Name withheld for security reasons	Financial and insurance services	106,882.00
Syrian Arab Republic	Name withheld for security reasons	Healthcare services	1,274,321.40
Syrian Arab Republic	Name withheld for security reasons	IT and communications equipment	166,178.00
Syrian Arab Republic	Name withheld for security reasons	Laboratory and testing equipment	270,279.15
Syrian Arab Republic	Name withheld for security reasons	Medical equipment	295,427.62
Syrian Arab Republic	Name withheld for security reasons	Motor vehicles and parts	80,604.04
Syrian Arab Republic	Name withheld for security reasons	Office equipment	74,240.00
Syrian Arab Republic	Name withheld for security reasons	Pharmaceuticals, contraceptives, vaccines	1,234,072.84
Syrian Arab Republic	Name withheld for security reasons	Transportation, storage, mail services	358,369.34
Tajikistan	Name withheld for security reasons	Healthcare services	45,000.00
Tajikistan	STATE INSTITUTION OF GASTROENTEROLOGY	Healthcare services	70,605.00
Tajikistan	TULUI OFTOB, LLC	Healthcare services	64,841.36
Thailand	ASIA INJURY PREVENTION FOUNDATION	Healthcare services	71,561.71
Thailand	ASIAN DISASTER PREPAREDNESS CENTER FOUNDA		72,009.00
Thailand Thailand	ATOP TOURS AND TRADING COMPANY	Travel, food and lodging	81,372.00
Thailand	DEPARTMENT OF DISEASE CONTROL HEALTH INTERVENTION AND TECHNOLOGY ASSESS	Financial and insurance services	32,972.05
Thailand	INSTITUTE FOR POPULATION AND SOCIAL RESEARCE		43,392.00
Thailand	INSTITUTE FOR POPULATION AND SOCIAL RESEARCH	Healthcare services	50,000.00 42,500.00
Thailand	INTERNATIONAL HEALTH POLICY PROGRAM FOUND		100,000.00
Thailand	KHON KAEN UNIVERSITY	Healthcare services	50,712.42
Thailand	MAHIDOL UNIVERSITY	Healthcare services	44,500.00
Thailand	Name withheld for security reasons	Healthcare services	411,435.01
Thailand	PREMIERE URGENCE - AIDE MEDICALE INTERNATION		115,077.63
Timor-Leste	PESO UNIPESSOAL LDA	Office equipment	90,000.00
Timor-Leste	STAR'S PRINTING	Office equipment	34,898.50
Togo	AHDT ONOMO HOTEL LOME	Building and maintenance services	30,784.37
Togo	IPNET EXPERTS	Building and maintenance services	35,025.38
Togo	Name withheld for security reasons	Healthcare services	230,433.00
Togo	TOTAL TOGO SA	Building and maintenance services	34,853.70
Tunisia	LES LABORATOIRES MEDIS	Pharmaceuticals, contraceptives, vaccines	387,251.04
Tunisia	Name withheld for security reasons	Financial and insurance services	42,193.53
Tunisia	Name withheld for security reasons	Healthcare services	355,018.43
Tunisia	Name withheld for security reasons	Transportation, storage, mail services	100,601.40
Tunisia	Name withheld for security reasons	Travel, food and lodging	46,431.12
Tunisia	ORANGE TUNISIE	IT and communications equipment	35,801.23
Tunisia	PRIMIUM INTERNATIONAL LTD.	Medical equipment	3,328,072.15
Tunisia	STANDARD SHARING SOFTWARE	IT and communications equipment	30,713.86
Turkey	AKIN EVENT KONGRE ORGANIZASYON TURIZM DANI	Healthcare services	114,591.75
Turkey	F.T.S. TUR TURIZM HIZMETLERI EML. SAN. VE TIC.LTI	Healthcare services	34,152.54
Turkey	F.T.S. TUR TURIZM HIZMETLERI EML. SAN. VE TIC.LTI	Travel, food and lodging	34,976.78
Turkey	FARMASTAR ECZA MEDIKAL ITHALAT VE IHRACAT LT	Pharmaceuticals, contraceptives, vaccines	34,378.56
Turkey	GAZILAB MEDIKAL INS.ELEKT. SAN. TIC. LTD. STI	Laboratory and testing equipment	178,023.86
Turkey	GAZILAB MEDIKAL INS.ELEKT. SAN. TIC. LTD. STI	Medical equipment	82,690.00
Turkey	GEZAIRI TRANSPORT NAKLIYAT TIC.A.S	Transportation, storage, mail services	154,000.00
Turkey	KITALARARASI DOKTORLAR DERNEGI	Healthcare services	1,303,433.00
Turkey	KORU BINA YONETIMI SER DAN HIZ SAN VE TIC AS	Financial and insurance services	33,724.01
Turkey	Name withheld for security reasons	Healthcare services	82,800.00
Turkey	PERSPECTIVE TOUR	Healthcare services	41,179.51
Turkey	PERSPECTIVE TOUR	Travel, food and lodging	375,280.65
Turkey	SECURITAS GÜVENLİK HİZMETLERİ A.Ş.	Financial and insurance services	74,935.13
Turkmenistan	THE EXECUTIVE OFFICE OF THE PRESIDENT OF TUF		94,620.00
Uganda	INFECTIOUS DISEASES RESEARCH COLLABORATION		78,275.87
Uganda	MAKERERE UNIVERSITY	Healthcare services	44,408.00
Uganda	MAKERERE UNIVERSITY COLLEGE OF HEALTH SCIEI		100,719.78
Uganda	MAKERERE UNIVERSITY SCHOOL OF PUBLIC HEALTI		131,870.22
Uganda	MEDICAL RESEARCH COUNCIL (MRC), UGANDA RESI		180,054.48
Uganda	Name withheld for security reasons	Healthcare services	869,163.96
Uganda	NATIONAL MEDICAL STORES	Healthcare services	40,557.18
Uganda	NEW VISION PRINTING & PUBLISHING COMPANY LIM		76,627.31
Uganda	SEYANI INVESTMENT CO. LTD	Engineering and research services	285,419.16
Uganda	SPEKE RESORT & CONFERENCE CENTRE	Healthcare services	31,564.00
Uganda	UGANDA VIRUS RESEARCH INSTITUTE (UVRI)	Healthcare services	58,614.00
Uganda Ukraine	WAVE MEDIA GRAPHICS LTD ALLIANCE - UKRAINE CONSULTANCY LTD	Healthcare services Healthcare services	50,180.77 68,383.70
Ukraine Ukraine	CHARITABLE FOUNDATION WOMAN HEALTH AND FA DP UKRVAKTSYNA MOZ UKRAINY	Transportation, storage, mail services	89,004.60 55,267,32
Ukraine	IP GFK UKRAINE	Healthcare services	55,267.32 32,750.18
Ukraine	MIZHNARODNA BLAGODIYNA ORGANIZATSIYA ROMS		33,891.89
Ukraine	NGO ADVOCACY CENTER LIFE	Healthcare services	62,848.69
Ukraine	OOO INTERGRATSIONNYE SISTEMY	IT and communications equipment	88,887.31
Ukraine	PJSC KIY AVIA	Healthcare services	61,840.25
Ukraine	PJSC KIY AVIA	Travel, food and lodging	111,961.96
		.,	,001.00



Location of supplier WHO continued	Supplier name	Category description	PO value (USD)
Ukraine	PP MAGNATE DESIGN CENTRE	Office equipment	32,715.26
Ukraine	TOV ARENA KONFERENTSII TA SEMINARY	Travel, food and lodging	149,288.11
Ukraine	TOV ARENA KONFERENTSII TA SEMINAKT TOV UKRAINSKIY TSENTR OBSLUGOVUVANNYA KON		39,413.64
Ukraine	TSOV INTERLOGIC		52,236.00
Ukraine	UKRAINIAN RED CROSS SOCIETY	Engineering and research services Healthcare services	
			214,406.50
Ukraine	UNITED NATIONS OFFICE IN UKRAINE	Healthcare services	56,601.00
United Arab Emirates	ACTIS TECHNOLOGIES PVT LTD	Medical equipment	75,864.52
United Arab Emirates	AL SHIRAWI ENTERPRISES LLC	Motor vehicles and parts	33,623.74
United Arab Emirates	ALLOUCH DISTRIBUTION FZC	IT and communications equipment	68,683.00
United Arab Emirates	BUKKEHAVE LTD.	Motor vehicles and parts	316,700.00
United Arab Emirates	GULF PHARMACEUTICAL INDUSTRIES (JULPHAR)	Pharmaceuticals, contraceptives, vaccines	163,100.00
United Arab Emirates	HOSPIRA ENTERPRISES B V (BR)	Pharmaceuticals, contraceptives, vaccines	130,000.00
United Arab Emirates	KADECO FZE	Medical equipment	2,115,669.68
United Arab Emirates	LABORATORY AUTOMATION SERVICES MIDDLE EAS		87,446.75
United Arab Emirates	NRS RELIEF FZE	Sports and recreational equipment	85,500.00
United Arab Emirates	NUTRICIA MIDDLE EAST DMCC	Pharmaceuticals, contraceptives, vaccines	103,989.00
United Arab Emirates	ULTIMATE ARMOUR WORKS	Motor vehicles and parts	174,300.00
United Arab Emirates	VENTURE INTERNATIONAL FZC	Management and admin services	87,400.00
United Arab Emirates	WORLD FOOD PROGRAMME	IT and communications equipment	72,692.80
United Arab Emirates	WORLD FOOD PROGRAMME	Office equipment	245,816.14
United Kingdom of Great Britain and Northern	r: ADAPPT LTD	Healthcare services	92,507.16
United Kingdom of Great Britain and Northern	r: ANTHROLOGICA LTD	Healthcare services	118,873.00
United Kingdom of Great Britain and Northern	reARTIFEX CREATIVE WEBNET LTD - ACW	Engineering and research services	31,688.31
United Kingdom of Great Britain and Northern	r: ARTIFEX CREATIVE WEBNET LTD - ACW	Public sector related services	61,111.11
United Kingdom of Great Britain and Northern	r AXIVITY LTD	Medical equipment	32,805.16
United Kingdom of Great Britain and Northern	r BAOBAB COMMUNICATIONS	Healthcare services	51,500.00
United Kingdom of Great Britain and Northern	reBELFAST HEALTHY CITIES OFFICE	Healthcare services	172,727.57
United Kingdom of Great Britain and Northern	r BIOMEDICAL COMPUTING LIMITED	Healthcare services	35,263.00
United Kingdom of Great Britain and Northern	reBIRMINGHAM WOMENS NHS FOUNDATION TRUS	Healthcare services	46,854.08
United Kingdom of Great Britain and Northern	re CAMBRIDGE ECONOMIC POLICY ASSOCIATES LTD	Healthcare services	183,150.00
United Kingdom of Great Britain and Northern	r: CARA INTERNATIONAL CONSULTING LTD	Healthcare services	39,803.00
United Kingdom of Great Britain and Northern	r CHESTRAD INTERNATIONAL	Healthcare services	59,991.00
United Kingdom of Great Britain and Northern	rı CIPFA	Politics and civic affairs services	124,656.30
United Kingdom of Great Britain and Northern	r: COCHRANE COLLABORATION	Healthcare services	164,109.34
United Kingdom of Great Britain and Northern	r« CORNERSTONE ONDEMAND	Healthcare services	212,717.97
United Kingdom of Great Britain and Northern	R CREATE MARKETING LIMITED	Healthcare services	33,073.59
United Kingdom of Great Britain and Northern		Medical equipment	157,842.18
United Kingdom of Great Britain and Northern		Medical equipment	131,571.43
United Kingdom of Great Britain and Northern		Material handling machinery	604,055.58
United Kingdom of Great Britain and Northern		Medical equipment	613,422.91
United Kingdom of Great Britain and Northern		Pharmaceuticals, contraceptives, vaccines	3,935,557.85
United Kingdom of Great Britain and Northern		Healthcare services	31,642.05
United Kingdom of Great Britain and Northern		Public sector related services	81,080.00
Ţ.	r EQUAL INTERNATIONAL CONSULTING LTD	Healthcare services	370,000.00
United Kingdom of Great Britain and Northern		Healthcare services	112,000.00
United Kingdom of Great Britain and Northern		Healthcare services	36,577.78
United Kingdom of Great Britain and Northern		Healthcare services	637,818.40
-	r FOUR HUNDRED COMMUNICATIONS LTD	Healthcare services	34,180.00
United Kingdom of Great Britain and Northern		Healthcare services	56,840.00
0		Healthcare services	40.141.94
United Kingdom of Great Britain and Northern		Healthcare services	67,660.51
United Kingdom of Great Britain and Northern		Healthcare services	45,871.56
United Kingdom of Great Britain and Northern		Healthcare services	250,000.00
United Kingdom of Great Britain and Northern		Healthcare services	59,930.00
<u> </u>			
United Kingdom of Great Britain and Northern	INSECTCONTROL TECHNICAL CONSULTANCY	Healthcare services Healthcare services	81,467.99 150,186.00
•			
United Kingdom of Great Britain and Northern		Healthcare services	370,250.00
	INTERNATIONAL WATER ASSOCIATION (IWA)	Healthcare services	33,075.00
United Kingdom of Great Britain and Northern		Healthcare services	61,009.60
United Kingdom of Great Britain and Northern		Healthcare services Healthcare services	35,936.02 59.355.00
Ţ.	IT LAMP DEVELOPMENT ORGANISATION LIMITED		59,355.00
United Kingdom of Great Britain and Northern		Healthcare services	48,600.00
United Kingdom of Great Britain and Northern		Healthcare services	57,919.38
United Kingdom of Great Britain and Northern		Laboratory and testing equipment	131,979.00
United Kingdom of Great Britain and Northern		Medical equipment	36,000.00
· ·	IT LIVERPOOL SCHOOL OF TROPICAL MEDICINE	Healthcare services	996,477.00
Ţ.	IT LONDON SCHOOL OF HYGIENE AND TROPICAL MEDI		644,894.22
United Kingdom of Great Britain and Northern		Healthcare services	527,264.00
Ţ.		Medical equipment	446,652.11
United Kingdom of Great Britain and Northern		Laboratory and testing equipment	36,017.32
United Kingdom of Great Britain and Northern		Healthcare services	37,000.00
United Kingdom of Great Britain and Northern		Pharmaceuticals, contraceptives, vaccines	456,582.90
United Kingdom of Great Britain and Northern	•	Editorial, design, graphic services	34,814.24
United Kingdom of Great Britain and Northern	-	Engineering and research services	138,900.00
United Kingdom of Great Britain and Northern	•	Financial and insurance services	32,400.00
United Kingdom of Great Britain and Northern	•	Healthcare services	2,684,153.80
Ţ.	RATIONAL INSTITUTE FOR BIOLOGICAL STANDARDS		140,780.01
United Kingdom of Great Britain and Northern		Travel, food and lodging	41,321.56
United Kingdom of Great Britain and Northern		IT and communications equipment	45,900.00
United Kingdom of Great Britain and Northern		Healthcare services	218,369.29
United Kingdom of Great Britain and Northern		Healthcare services	192,540.00
United Kingdom of Great Britain and Northern	r«PALINTEST LTD.	Laboratory and testing equipment	171,657.77
United Kingdom of Great Britain and Northern		Transportation, storage, mail services	37,249.28
United Kingdom of Great Britain and Northern	r: PUBLIC HEALTH ENGLAND	Healthcare services	41,097.56



Location of supplier WHO continued	Supplier name	Category description	PO value (USD)
	rthern In QUAYLE DENTAL MFG. (EXPORT) LTD.	Medical equipment	33,024.90
	rthern In QUEEN MARY UNIVERSITY OF LONDON	Healthcare services	54,466.00
United Kingdom of Great Britain and No	rthern In R S DREW LTD	Healthcare services	72,250.00
United Kingdom of Great Britain and No	rthern In RAND EUROPE COMMUNITY INTEREST COMPANY	Healthcare services	374,800.00
United Kingdom of Great Britain and No	rthern In RED DOOR COMMUNICATIONS LTD.	Management and admin services	42,577.63
United Kingdom of Great Britain and No		Healthcare services	54,438.00
United Kingdom of Great Britain and No		Healthcare services	500,000.00
United Kingdom of Great Britain and No		Healthcare services	32,107.02
United Kingdom of Great Britain and No		Healthcare services	92,105.26
	rthern In SYNERGICT CONNECT LIMITED	Musical instruments and arts and crafts	300,552.50
<u> </u>	rthern In THE COCHRANE PREGNANCY & CHILDBIRTH GROU		102,496.02
<u> </u>	rthern In THE LONDON SCHOOL OF ECONOMICS AND POLIT rthern In THE PARTNERING INITIATIVE	Healthcare services	407,434.36 34,545.00
	rthern In THE UNIVERSITY OF CENTRAL LANCASHIRE	Healthcare services	72,290.01
· ·	rthern In THE UNIVERSITY OF GLASGOW	Healthcare services	91,413.00
Ţ.	rthern In THE UNIVERSITY OF NOTTINGHAM	Healthcare services	36,616.00
United Kingdom of Great Britain and No		Healthcare services	105,648.01
United Kingdom of Great Britain and No		Engineering and research services	30,806.72
9	rthern In UNIVERSITY OF EAST ANGLIA	Healthcare services	120,399.58
-	rthern In UNIVERSITY OF EDINBURGH	Healthcare services	134,186.25
United Kingdom of Great Britain and No		Healthcare services	1,531,070.00
United Kingdom of Great Britain and No	rthern In UNIVERSITY OF LIVERPOOL	Healthcare services	1,222,389.82
G .	rthern In VWR INTERNATIONAL LTD. UK	Laboratory and testing equipment	236,727.82
-	rthern In ZENSAR TECHNOLOGIES UK LTD	Engineering and research services	2,571,363.00
United Republic of Tanzania	BEST SERVICES LIMITED	Travel, food and lodging	30,354.95
United Republic of Tanzania	DRILLING AND DAM CONSTRUCTION AGENCY (DDG	CA Healthcare services	230,340.18
United Republic of Tanzania	EKAMA DEVELOPMENT FOUNDATION	Healthcare services	49,108.78
United Republic of Tanzania	IFAKARA HEALTH INSTITUTE	Healthcare services	879,008.00
United Republic of Tanzania	INSTITUTE OF DEVELOPMENT STUDIES	Healthcare services	74,500.00
United Republic of Tanzania	KIBONGOTO HOSPITAL	Healthcare services	43,802.00
United Republic of Tanzania	MUHIMBILI NATIONAL HOSPITAL	Financial and insurance services	56,000.00
United Republic of Tanzania	Name withheld for security reasons	Financial and insurance services	83,300.03
United Republic of Tanzania	Name withheld for security reasons	Healthcare services	105,600.47
United Republic of Tanzania	NATIONAL INSTITUTE FOR MEDICAL RESEARCH	Healthcare services	99,978.00
United Republic of Tanzania	SEIFI IMPEX LIMITED	Laboratory and testing equipment	132,162.96
United Republic of Tanzania	SIMPLY COMPUTERS LIMITED	IT and communications equipment	73,658.15
United Republic of Tanzania	TANZANIA MEDIA FOUNDATION (TMF)	Healthcare services	66,927.56
United Republic of Tanzania	TANZANIA POSTS CORPORATION	Transportation, storage, mail services	37,914.31
United Republic of Tanzania	TANZANIA PRINTERS LTD.	Office equipment	163,739.82
United States of America	ALERE NORTH AMERICA, INC	Laboratory and testing equipment	472,905.00
United States of America	AMERICAN SOCIETY OF TROPICAL MEDICINE AND		45,000.00
United States of America	AVENIR HEALTH, INC.	Financial and insurance services	60,300.00
United States of America United States of America	AVENIR HEALTH, INC. BIOMATCH DUKE ITPLAB	Healthcare services Healthcare services	205,572.08
United States of America	BIOSTAT GLOBAL CONSULTING LLC	Healthcare services	35,000.00 69,000.00
United States of America	BLUE RASTER LLC	Healthcare services	50,000.00
United States of America	BOSTON CHILDRENS HOSPITAL	Healthcare services	1,045,160.00
United States of America	BROWN CONSULTING GROUP INTERNATIONAL LLC		46,150.00
United States of America	BURNESS COMMUNICATIONS	Public sector related services	90,126.00
United States of America	CEB INC.	Engineering and research services	33,300.00
United States of America	CLINTON HEALTH ACCESS INITIATIVE	Healthcare services	1,324,139.00
United States of America	COLUMBIA UNIVERSITY	Healthcare services	66,546.00
United States of America	COMMUNITY SYSTEMS FOUNDATION.	Healthcare services	205,800.00
United States of America	DATAMINR, INC.	Healthcare services	105,000.00
United States of America	DECISION RESOURCES, INC.	Healthcare services	62,280.00
United States of America	DOUGLAS GOULD & CO	Healthcare services	56,930.00
United States of America	EMORY UNIVERSITY	Healthcare services	109,938.00
United States of America	EMORY UNIVERSITY (RESEARCH)	Healthcare services	216,649.00
United States of America	ESKILL CORPORATION	Engineering and research services	112,500.00
United States of America	ESKILL CORPORATION	IT and communications equipment	68,112.00
United States of America	ESRI	Engineering and research services	276,114.00
United States of America	FITZPATRICK GRAND CENTRAL HOTEL	Travel, food and lodging	35,648.00
United States of America	GLOBAL HEALTH LLC	Politics and civic affairs services	244,415.00
United States of America	GLOBAL HEALTH STRATEGIES LLC	Healthcare services	199,845.00
United States of America	HARVARD SCHOOL OF PUBLIC HEALTH	Healthcare services	113,965.00
United States of America	HEWITT ASSOCIATES LLC	Healthcare services	49,000.00
United States of America	HHR 42 ASSOCIATES LP	Engineering and research services	30,517.76
United States of America	HHR 42 ASSOCIATES LP	Travel, food and lodging	61,427.28
United States of America	HOFFMAN & HOFFMAN	Healthcare services	160,000.00
United States of America	HOME FRONT COMMUNICATIONS DBA SUBJECT M		133,600.00
United States of America	ICF CONSULTING GROUP INC.	Healthcare services	788,248.00
United States of America	ICF INCORPORATED, LLC	Healthcare services	105,221.00
United States of America United States of America	IMAI-IMCI ALLIANCE, INC. IMPACT LAB CONSULTING, INC.	Healthcare services	98,084.00
		Healthcare services	185,615.00
United States of America United States of America	INFORMATION MANAGEMENT AND MINE ACTION PI	Healthcare services Healthcare services	595,936.53
United States of America	INSOMNIAC DESIGN, INC. INSTITUTE FOR HEALTH METRICS AND EVALUATIO		126,682.50 64,727.00
United States of America	INTERNATIONAL CENTER FOR JOURNALISTS	Healthcare services	120,000.00
United States of America United States of America	INTERNATIONAL CENTER FOR JOURNALISTS INTERNEWS NETWORK	Healthcare services Healthcare services	74,706.13
United States of America	IOM NEW YORK (INTERNATIONAL ORGANIZATION F		36,831.03
United States of America	J. ORLOFF & ASSOCIATES, INC DBA PHARMSTAT	Healthcare services	36,100.00
United States of America	JOHN SNOW, INC.	Healthcare services	99,986.00
United States of America	JOHNS HOPKINS BLOOMBERG SCHOOL OF PUBLIC		615,020.00
United States of America	JOHNS HOPKINS UNIVERSITY	Healthcare services	1,174,484.00
			.,, -10-1.00



Location of supplier	Supplier name	Category description	PO value (USD)
WHO continued United States of America	JOHNS HOPKINS UNIVERSITY CENTRAL LOCKBOX	C Healthcare services	235,000.00
United States of America	LUMINEX CORPORATION	Laboratory and testing equipment	39,530.00
United States of America	MANAGEMENT SCIENCES FOR HEALTH (MSH)	Healthcare services	42,525.00
United States of America	MASSACHUSETTS GENERAL HOSPITAL (THE GEN		369,475.00
United States of America	MCKINSEY & COMPANY, INC. UNITED STATES	Healthcare services	135,000.00
United States of America	Name withheld for security reasons	Financial and insurance services	117,000.00
United States of America	Name withheld for security reasons	Healthcare services	3,197,649.01
United States of America	NARANG MEDICAL USA CORPORATION	Laboratory and testing equipment	90,827.00
United States of America	NATIONAL FOUNDATION FOR THE CENTERS FOR	DIS Healthcare services	48,082.00
United States of America	NEW YORK ACADEMY OF SCIENCES	Editorial, design, graphic services	33,700.00
United States of America	NEW YORK ACADEMY OF SCIENCES	Travel, food and lodging	50,000.00
United States of America	NSF INTERNATIONAL	Healthcare services	44,090.00
United States of America	ONE MOBILE PROJECTOR PER TRAINER	IT and communications equipment	35,700.00
United States of America United States of America	OPENCLINICA OREGON STATE UNIVERSITY	Healthcare services Healthcare services	76,750.00
United States of America	PETER C. ALDERMAN FOUNDATION	Healthcare services	254,367.00 397,355.00
United States of America	PHARMAJET	Healthcare services	2,738,650.00
United States of America	PLANSON INTERNATIONAL CORPORATION	IT and communications equipment	640,525.92
United States of America	PLAZA TOWER LLC C/O RUBEN COMPANIES	Engineering and research services	287,400.00
United States of America	POPULATION COUNCIL, INC. (POPULATION COUN		76,734.19
United States of America	PRESIDENT AND FELLOWS OF HARVARD COLLEG		282,120.00
United States of America	PROGRAPHICS INC.	Healthcare services	91,212.30
United States of America	PURPOSE CAMPAIGNS LLC	Healthcare services	174,500.00
United States of America	PURPOSE CAMPAIGNS LLC	Public sector related services	114,500.00
United States of America	PYRAMID COMMUNICATIONS, INC.	Engineering and research services	54,300.00
United States of America	QUINTILES TRANSNATIONAL CORPORATION	Healthcare services	3,892,980.57
United States of America	RESULTS FOR DEVELOPMENT INSTITUTE, INC.	Healthcare services	34,660.00
United States of America	RHONE RIVER CONSULTING	Healthcare services	39,600.00
United States of America	SAVE THE CHILDREN FEDERATION, INC.	Healthcare services	1,104,847.00
United States of America	SOLAR ELECTRIC LIGHT FUND	Healthcare services	101,060.00
United States of America United States of America	STAMEN DESIGN LLC	Engineering and research services	80,500.00
United States of America United States of America	STEPHEN MAGIC JOHNSON	Healthcare services	50,400.00
United States of America	SYRIAN AMERICAN MEDICAL SOCIETY FOUNDATION THE AQUAYA INSTITUTE	Healthcare services	160,258.00 78,657.00
United States of America	THE ARMORED GROUP, LLC	Motor vehicles and parts	1,152,669.20
United States of America	THE GEORGE WASHINGTON UNIVERSITY	Healthcare services	171,000.00
United States of America	THE TASK FORCE FOR GLOBAL HEALTH, INC	Healthcare services	225,000.00
United States of America	THE TRUSTEES OF COLUMBIA UNIVERSITY IN THE		654,570.00
United States of America	THE UNITED STATES PHARMACOPEIAL CONVENT		310,564.00
United States of America	TRANSLATORS WITHOUT BORDERS	Editorial, design, graphic services	44,000.00
United States of America	TRUSTEES OF TUFTS COLLEGE	Healthcare services	31,395.00
United States of America	UNDP UNITED NATIONS DEVELOPMENT PROGRAM	M C Healthcare services	115,218.00
United States of America	UNITED NATIONS ECONOMIC COMMISSION FOR A	FR Healthcare services	398,168.85
United States of America	UNITED NATIONS GENERAL TRUST FUND (UNITED		183,734.00
United States of America	UNIVERSITY OF MARYLAND, BALTIMORE	Healthcare services	833,029.00
United States of America	UNIVERSITY OF MICHIGAN	Healthcare services	69,870.00
United States of America	UNIVERSITY OF PENNSYLVANIA	Healthcare services	127,433.04
United States of America	UNIVERSITY OF SOUTHERN CALIFORNIA	Healthcare services	40,800.00
United States of America	UNIVERSITY OF WASHINGTON VAULTIVE, INC	Healthcare services	902,426.00 880,000.00
United States of America United States of America	WAYNE STATE UNIVERSITY	Engineering and research services Healthcare services	116,513.00
United States of America	YAMAX, INC	Medical equipment	32,000.00
United States of America	ZEROPOVERTY SOLUTIONS LLC	Healthcare services	59,200.00
United States of America	ZEVROSS SPATIAL ANALYSIS	Healthcare services	52,800.00
Uzbekistan	EKZO TRAVEL LLC	Travel, food and lodging	31,692.42
Uzbekistan	QUADRO SERVICE, LLC	Travel, food and lodging	63,666.07
Venezuela (Bolivarian Republic of)	Name withheld for security reasons	Healthcare services	126,000.00
Viet Nam	CONG TY TNHH MOI TRUONG VIET THAI SINH	Laboratory and testing equipment	159,820.63
Viet Nam	CONG TY TNHH TICH HOP HE THONG CMC	IT and communications equipment	113,879.33
Viet Nam	HANOI SCHOOL OF PUBLIC HEALTH	Healthcare services	115,000.00
Viet Nam	INSTITUTE OF PUBLIC HEALTH - HO CHI MINH CITY		44,869.50
Viet Nam	Name withheld for security reasons	Healthcare services	90,240.95
Viet Nam	NATIONAL INSTITUTE OF MALARIOLOGY, PARASIT		67,673.63
Viet Nam	THE LAB SAIGON	Healthcare services	31,900.00
Yemen	ALTKAML FOR CLEANING, MAINTENANCE AND RE	~	34,825.06
Yemen Yemen	CHARITABLE SOCIETY FOR SOCIAL WELFARE (CS FIELD MEDICAL FOUNDATION	Healthcare services Healthcare services	199,555.05 356,845.05
Yemen	HEALTH CARE AND RELIEF	Healthcare services Healthcare services	238,352.00
Yemen	IILIAS INTERNATIONAL TRADING & OIL SERVICES	Engineering and research services	31,500.00
Yemen	IILIAS INTERNATIONAL TRADING & OIL SERVICES	Healthcare services	78,000.00
Yemen	IILIAS INTERNATIONAL TRADING & OIL SERVICES	Transportation, storage, mail services	1,001,446.95
Yemen	INTERNATIONAL MEDICAL CORPS UK	Healthcare services	247,215.05
Yemen	INTERSOS	Healthcare services	338,499.85
Yemen	Name withheld for security reasons	Engineering and research services	168,000.00
Yemen	Name withheld for security reasons	Healthcare services	136,073.00
Yemen	Name withheld for security reasons	IT and communications equipment	589,862.00
Yemen	Name withheld for security reasons	Laboratory and testing equipment	429,019.17
Yemen	Name withheld for security reasons	Medical equipment	149,049.59
Yemen	Name withheld for security reasons	Motor vehicles and parts	115,837.00
Yemen	Name withheld for security reasons	Musical instruments and arts and crafts	171,553.31
Yemen	Name withheld for security reasons	Pharmaceuticals, contraceptives, vaccines	293,090.00
Yemen	QUALITY FOR ADVERTISING CORPORATION	Healthcare services	77,499.06
Yemen Yemen	TRADE HUB INT. FOR TRADING & SERVICES UNITED NATIONS CHILDRENS FUND	Healthcare services Engineering and research services	34,320.00 78,625.82
TOTAL	SINITED INATIONS STILLDINGING FUND	Engineering and research services	10,020.02



Location of supplier WHO continued	Supplier name	Category description	PO value (USD)
Yemen	YEMEN ARMORED FOR SECURITY & SAFETY SERV	/IC Building and maintenance services	257,700.00
Yemen	YEMEN ARMORED FOR SECURITY & SAFETY SERV	/IC Healthcare services	170,400.00
Zambia	CENTRE FOR INFECTIOUS DISEASE RESEARCH IN	I Z Financial and insurance services	33,094.00
Zambia	CILTAX LIMITED	Material handling machinery	36,212.47
Zambia	FRESH VIEW HOMES	Travel, food and lodging	46,096.99
Zambia	INTERCONTINENTAL HOTEL	Travel, food and lodging	70,534.40
Zambia	Name withheld for security reasons	Healthcare services	56,100.00
Zambia	UNIVERSITY OF ZAMBIA	Healthcare services	317,370.40
Zambia	UNIVERSITY TEACHING HOSPITAL OF ZAMBIA	Healthcare services	33,790.00
Zimbabwe	DEPARTMENT OF MEDICAL MICROBIOLOGY	Healthcare services	42,831.00
Zimbabwe	FAMILY AIDS CARING TRUST	Healthcare services	195,385.00
Zimbabwe	J&P SECURITY SERVICES	Healthcare services	685,694.24
Zimbabwe	MEIKLES HOTEL	Travel, food and lodging	42,250.00
Zimbabwe	Name withheld for security reasons	Healthcare services	171,122.00
Zimbabwe	Name withheld for security reasons	Management and admin services	36,000.00
Zimbabwe	PROCOMM PVT LTD	IT and communications equipment	258,141.57
WIPO	LUCATU		00.004.00
Australia	lan HEATH	Management and admin services	32,004.60
Australia	QUT Queensland University of Technology	Travel, food and lodging	117,850.81
Belgium	Advanco SA	Engineering and research services	69,106.68
Belgium	CIGNA INTERNATIONAL HEALTH SERVICES BVBA	Financial and insurance services	431,818.56
Belgium	Donnelley Financial Solutions	Editorial, design, graphic services	35,056.97
Belgium	IDEST COMMUNICATION SA	Editorial, design, graphic services	216,480.00
Belgium	SDL BELGIUM NV	Editorial, design, graphic services	950,851.09
Belgium	SDL BELGIUM NV	Engineering and research services	71,302.79
Belgium	STERIA-TRASYS CONSORTIUM	Engineering and research services	2,601,897.72
Belgium	STERIA-TRASYS CONSORTIUM	Management and admin services	55,021.34
Brazil	Dijon Business Center	Building and maintenance services	86,608.36
Brunei Darussalam	G4S SECURE DATA SOLUTIONS SDN BHD	Management and admin services	75,101.96
Cameroon	Organisation Africaine de la Propriété	Travel, food and lodging	110,722.45
Cameroon	STOCKAJ S.A.	Management and admin services	95,675.97
Canada	Sally KHALIL	Management and admin services	136,205.28
China	Jiangsu Sunyu Information Technology Co.	Editorial, design, graphic services	825,438.04
China	Kevin Ye WANG	Management and admin services	155,472.00
China	United Nations Development Programme	Travel, food and lodging	40,566.17
France	Christelle Jammes	Management and admin services	94,464.00
France	Jihad JOUBERT	Management and admin services	35,424.00
France	JOUVE	Engineering and research services	64,141.06
France	Loic TALBOT	Management and admin services	124,476.00
France	MEDICIS	Building and maintenance services	53,259.02
France	Monique DUGUAY	Management and admin services	49,200.00
France	Nathalie MONTILLOT	Management and admin services	38,966.40
France	RSM FRANCE	Management and admin services	51,645.24
France	VERSION INTERNATIONALE SA	Editorial, design, graphic services	147,600.00
France	VISIOM	Office equipment	56,082.10
Germany	Alkacon Software Gmbh	Engineering and research services	32,078.40
Germany	BRAINLOOP AG	Management and admin services	92,196.86
Germany	HFFA Research GmbH	Management and admin services	50,508.36
Germany	INFOCHEM GMBH	Management and admin services	87,280.80
Germany	Irene LORISIKA	Management and admin services	30,817.30
Germany	IT-CUBE SYSTEMS GmbH	Engineering and research services	210,732.18
Germany	SaM Solutions Gmbh	Engineering and research services	71,029.06
Germany	TRENDELKAMP TECHNOLOGIE GMBH	Building and maintenance services	50,388.67
Hungary	Arcanum Development Kft.	Engineering and research services	68,584.80
India	DPH SOFTWARE SERVICES	Management and admin services	97,644.84
India	OFFICE OF COMPTROLLER AND AUDITOR	Management and admin services	190,896.00
India	Partech Systems Pvt. Ltd.	Management and admin services	96,353.28
India	SAKSHAM	Politics and civic affairs services	47,781.49
India	Suntec Web Services Pvt. Ltd.	Management and admin services	49,593.60
Ireland	FTI TREASURY LTD	Management and admin services	56,924.40
Italy	InfoCert S.p.a.	Politics and civic affairs services	70,809.51
Italy	International Training Centre of ILO	Travel, food and lodging	99,627.23
Italy	KPMG ADVISORY SPA	Management and admin services	88,560.00
Japan	DAIDO Life Insurance Company	Management and admin services	119,629.39
Japan	Japan Translation Center, Ltd	Editorial, design, graphic services	879,126.07
Japan	Kinki Nippon Tourist Co., Ltd	Management and admin services	48,784.70
Japan	KK RWS GROUP	Editorial, design, graphic services	496,437.84
Japan	Yoshioka Megumi	Management and admin services	129,888.00
Kenya	DAPROIM AFRICA LIMITED	Management and admin services	205,420.23
Luxembourg	AMPLEXOR LUXEMBOURG SARL	Editorial, design, graphic services	276,740.16
Morocco	Golden Tulip Farah Hotel	Travel, food and lodging	35,352.86
Nepal	ACTION ON DISABILITY RIGHTS	Politics and civic affairs services	45,940.20
Netherlands	Green Room Creatives	Travel, food and lodging	38,509.66
Netherlands	John Anthony Vere Arundel	Management and admin services	37,392.00
Netherlands	Thijs Wagner	Management and admin services	56,501.28
Netherlands	UNIVERSITY OF GRONINGEN	Politics and civic affairs services	47,192.64
Philippines	Ramon Clarete	Management and admin services	32,472.00
Poland	Marcin Junczys-Dowmunt	Management and admin services	44,280.00
Poland	Polish Patent Office (PPO)	Politics and civic affairs services	31,005.60
Republic of Korea	Korea Institute of Patent Information	Editorial, design, graphic services	749,530.51
Republic of Korea	Korea Invention Promotion Association	Politics and civic affairs services	219,432.00
Republic of Korea	MPI CONSULTING INC.	Editorial, design, graphic services	240,548.64
Republic of Korea	NAM & NAM WORLD PATENT & LAW FIRM	Editorial, design, graphic services	403,366.20
Republic of Korea	School of Law National University	Travel, food and lodging	36,124.10
,		,	30,124.10



Location of supplier	Supplier name	Category description	PO value (USD)
WIPO continued			
South Africa	SWORD SOUTH AFRICA (PTY) LTD	Management and admin services	72,465.70
Spain	EVERIS SPAIN SLU	Engineering and research services	1,473,932.62
Spain	EVERIS SPAIN SLU	Management and admin services	21,106.80
Spain	GMV SOLUCIONES GLOBALES INTERNET S.A.U	Engineering and research services	591,005.16
Switzerland	Abdellah OUADRHIRI	Management and admin services	93,165.12
Switzerland	Abiy Solomon	Management and admin services	68,880.00
Switzerland	Adagio Geneve Mont-Blanc	Travel, food and lodging	52,839.31
Switzerland	Adecco Human Ressources AG	Management and admin services	1,752,560.09
Switzerland	Adrien VELARDI	Management and admin services	88,166.40
Switzerland	Ageda Communication Sarl	IT and communications equipment	86,935.47
Switzerland	Albert Stoll Giroflex AG	Furniture	91,659.60
Switzerland	Alexandra BHATTACHARYA Alexis JAMIAN	Management and admin services	38,966.40
Switzerland		Management and admin services	71,290.80
Switzerland Switzerland	ALFER CONSTRUCTION SA Andrew Cheshire KANE	Building and maintenance services	166,702.88 33,579.00
	Andrew COTTERELL	Editorial, design, graphic services	
Switzerland Switzerland	Antonella MAFFI	Management and admin services	233,798.40
		Management and admin services	43,689.60
Switzerland Switzerland	ARTECO SA	Building and maintenance services	138,153.60
	ATELIER GAMME ARCHITECTURE	Building and maintenance services	143,497.70
Switzerland	Atelier Vert SA BAERISWYL SA	Building and maintenance services	43,788.00
Switzerland		Building and maintenance services	32,095.13
Switzerland Switzerland	Banque Cantonale de Genève	Financial and insurance services	2,157,912.00
Switzerland	Baron & Chevalley Architectes SARL BCGE-FCIG c/o DCTI	Building and maintenance services	113,160.00 229,173.60
Switzerland		Building and maintenance services	
Switzerland	Bell International Switzerland SA Brolliet S.A.	Management and admin services	188,190.98 92,373.98
Switzerland		Building and maintenance services Engineering and research services	,
Switzerland Switzerland	BT SWITZERLAND LTD Burckhardt+Partner SA	0 0	143,917.87
		Building and maintenance services Management and admin services	913,043.76
Switzerland Switzerland	Bureau International du Travail	Engineering and research services	144,333.12 536,212.13
	CANON (SUISSE) SA	•	•
Switzerland Switzerland	CEB SHL TALENT MEASUREMENT SOLUTIONS	Management and admin services	44,870.40
	CEGOS SUISSE SA (GENEVE)	Management and admin services	85,116.00
Switzerland	Centre International de Calcul (ICC)	Engineering and research services	12,650,928.93
Switzerland	CeRFI SA	Engineering and research services	1,308,513.36
Switzerland	CGC Energie SA	Building and maintenance services	339,873.60
Switzerland	Chen Seong Joon	Management and admin services	236,160.00
Switzerland	Craig FLITNER	Management and admin services	39,556.80
Switzerland	Daisy Consortium	Management and admin services	49,200.00
Switzerland	Daisy Consortium	Politics and civic affairs services	49,003.20
Switzerland	Dan:Office	IT and communications equipment	43,566.60
Switzerland	Data Conversion Service SA	Management and admin services	773,564.59
Switzerland	DELOITTE SA	Engineering and research services	93,480.00
Switzerland Switzerland	DHL EXPRESS (SUISSE) SA	Transportation, storage, mail services	44,280.00
	Dimension Data SA	Engineering and research services	71,424.00
Switzerland	Dimension Data SA	IT and communications equipment	32,127.14
Switzerland Switzerland	DOCTEUR JACQUES GRAF	Management and admin services	35,424.00
	Dong ZHANG	Management and admin services	84,722.40
Switzerland Switzerland	E-SECURE SARL	Office equipment Furniture	44,645.10
Switzerland	Eden Springs (Switzerland) SA		49,200.00 910,258.06
Switzerland	Elca informatique SA ELDORA	Engineering and research services	157,440.00
Switzerland	ELDORA	Office equipment	
Switzerland	Entreprise Belloni SA	Travel, food and lodging	122,414.52 346,409.43
Switzerland	EPFL	Building and maintenance services	
Switzerland	Ernst & Young SA	Building and maintenance services	76,260.00 512,344.32
Switzerland	Fides Treasury Services AG	Management and admin services Management and admin services	44,280.00
Switzerland	FINCONS GROUP AG	Engineering and research services	1,055,680.46
Switzerland	FINCONS GROUP AG	Management and admin services	251,576.33
Switzerland	Fondation des Parkings	Building and maintenance services	497,825.28
Switzerland	Gartner Group Switzerland AG	Management and admin services	87,433.32
Switzerland	GENERIC INTERPRETATION	Editorial, design, graphic services	2,041,762.12
Switzerland	Geneva Office des Nations Unies	Healthcare services	82,678.04
Switzerland	Gerhard BÖHNER	Management and admin services	192,076.80
Switzerland	Gunalan Veloo Varatharajan	Management and admin services	35,424.00
Switzerland	Helvetia Assurances	Financial and insurance services	272,849.18
Switzerland	Hewlett Packard (Schweiz) Gmbh	Engineering and research services	141,510.23
Switzerland	Hotel Drake Longchamp	Travel, food and lodging	45,504.06
Switzerland	Hotel Intercontinental	Travel, food and lodging	59,335.20
Switzerland	INFORMATION ARCHITECTS GMBH	Engineering and research services	335,937.60
Switzerland	Jacques GRAF	Management and admin services	39,753.60
Switzerland	Lachenal SA	Building and maintenance services	83,615.40
Switzerland	Loredana GETTI	Management and admin services	213,341.04
Switzerland	LOUIS GENEVE	Building and maintenance services	35,424.00
Switzerland	MAB-Ingénierie SA	Building and maintenance services	80,235.36
Switzerland	Mahesh MALI	Management and admin services	118,080.00
Switzerland	MANPOWER	Management and admin services	1,085,631.46
Switzerland	Manuela ARAUJO	Management and admin services	38,966.40
Switzerland	Mark Fleming	Management and admin services	39,360.00
Switzerland	Martin ESAIASSON	Management and admin services	94,464.00
Switzerland	MBS CAPITAL ADVICE SA	Management and admin services	123,000.00
Switzerland	Michael GOTTHAINER	Editorial, design, graphic services	48,511.20
Switzerland	Michael GOTTHAINER	Management and admin services	48,511.20
Switzerland	MICHAEL PAGE INTERNATIONAL (SUISSE) SA	Management and admin services	1,216,398.17
Switzerland	MICROSOFT SCHWEIZ GMBH/Trendcommerce AG	Engineering and research services	30,487.96
		J J	20, .030



Location of supplier	Supplier name	Category description	PO value (USD)
WIPO continued	Mohammad ALHABBAL	Management and admin convices	44 620 22
Switzerland Switzerland	New Organisation Systeme S.A	Management and admin services Building and maintenance services	44,629.32 - 767.52
Switzerland	New Organisation Systeme S.A	Furniture	35,699.52
Switzerland	Norbert WÜHLER	Editorial, design, graphic services	33,456.00
Switzerland	Nouria El Mehdi	Management and admin services	70,356.00
Switzerland	NTT SECURITY (SWITZERLAND) AG	Engineering and research services	79,191.09
Switzerland	Open Systems AG	Management and admin services	57,800.16
Switzerland	ORACLE Software (Schweiz) GmbH	Engineering and research services	1,321,480.04
Switzerland	OTIS SA	Building and maintenance services	83,232.53
Switzerland	Peter FORD	Management and admin services	35,424.00
Switzerland	PIERRE DUBOUCHET SA	Building and maintenance services	79,308.92
Switzerland	PKE ELECTRONICS SA	Management and admin services	32,444.10
Switzerland	Poste CH SA	Transportation, storage, mail services	1,161,814.80
Switzerland	PROTECTAS SA	Management and admin services	189,912.00
Switzerland	PROTECTAS SA	Public order and security services	2,772,544.33
Switzerland	RG Riedweg & Gendre SA	Building and maintenance services	30,021.84
Switzerland	Richard BUTLER	Management and admin services	54,539.18
Switzerland	Robert Lynam	Management and admin services	133,086.00
Switzerland	Roberto RACCOSTA	Management and admin services	165,784.32
Switzerland	Romande Energie Commerce SA	Public sector related services	1,121,760.00
Switzerland	Rosset Immobilier	Building and maintenance services	158,292.14
Switzerland	SB TECHNIQUE SA	Building and maintenance services	263,220.00
Switzerland	Schneider Electric (Suisse) SA	Building and maintenance services	118,442.11
Switzerland	SCHWAB-SYSTEM JOHN SCHWAB S.A	Building and maintenance services	36,408.00
Switzerland	SCRT Information Security	Engineering and research services	58,744.73
Switzerland	SECUR ARCHIV	Management and admin services	765,320.71
Switzerland	SECURITON SA	Management and admin services	52,964.78
Switzerland	SERGE LOCATELLI SA	Building and maintenance services	133,438.27
Switzerland	Serrurerie de Versoix SA	Office equipment	44,680.78
Switzerland	Services Industriels de Genève	Building and maintenance services	196,800.00
Switzerland	Services Industriels de Genève	Public sector related services	787,200.00
Switzerland	Sharp Electronics (Schweiz) AG	IT and communications equipment	59,040.00
Switzerland	Siemens Suisse SA (Plan-Les-Ouates)	Public order and security services	267,985.81
Switzerland	Siemens Suisse SA (Renens)	Building and maintenance services	61,976.26
Switzerland	SMARTWAVE SA	Engineering and research services	518,035.82
Switzerland	Sottas SA	Building and maintenance services	88,560.00
Switzerland	SPIE ICS SA	Management and admin services	50,880.67
Switzerland	Steven SUCKOW	Management and admin services	83,689.20
Switzerland	SUNRISE COMMUNICATIONS AG	Engineering and research services	967.84
Switzerland	SUNRISE COMMUNICATIONS AG	IT and communications equipment	36,642.01
Switzerland	SYED Inayet	Management and admin services	44,161.92
Switzerland	TNT SWISS POST AG	Transportation, storage, mail services	36,703.20
Switzerland	TOPNET SA (GE)	Industrial cleaning services	1,382,444.45
Switzerland	Transvoirie SA	Building and maintenance services	59,040.00
Switzerland	UNIVERSAL SHIELD HOLDING SA	Building and maintenance services	106,016.16
Switzerland	Vipin SAROHA	Management and admin services	49,200.00
Switzerland	World Intellectual Property Organization	Management and admin services	608,112.00
Tunisia	Moez Charfeddine	Management and admin services	165,656.40
United Kingdom of Great Britain and Northern	IN ACUITY RISK MANAGEMENT LLP	Engineering and research services	42,375.96
United Kingdom of Great Britain and Northern		Management and admin services	49,200.00
United Kingdom of Great Britain and Northern	5 \	Engineering and research services	535,773.24
United Kingdom of Great Britain and Northern		Engineering and research services	138,557.43
United Kingdom of Great Britain and Northern	ı In Dhammika Siripala	Management and admin services	123,019.68
United Kingdom of Great Britain and Northern		Management and admin services	84,484.55
United Kingdom of Great Britain and Northern	In Fortune BARNARD	Management and admin services	299,136.00
United Kingdom of Great Britain and Northern		Engineering and research services	206,492.40
United Kingdom of Great Britain and Northern		Management and admin services	32,905.70
United Kingdom of Great Britain and Northern	•	Travel, food and lodging	31,686.14
United Kingdom of Great Britain and Northern		Management and admin services	56,501.28
United Kingdom of Great Britain and Northern		Management and admin services	47,232.00
United Kingdom of Great Britain and Northern		Management and admin services	81,180.00
United Kingdom of Great Britain and Northern		Management and admin services	59,040.00
United Kingdom of Great Britain and Northern		Engineering and research services	39,006.59
United Kingdom of Great Britain and Northern		Transportation, storage, mail services	31,488.00
United Kingdom of Great Britain and Northern	·	Editorial, design, graphic services	3,163,008.96
United Kingdom of Great Britain and Northern		Management and admin services	97,858.80
United Kingdom of Great Britain and Northern		Engineering and research services	48,344.59
United Kingdom of Great Britain and Northern		Management and admin services	172,196.43
United Kingdom of Great Britain and Northern		Editorial, design, graphic services	971,759.63
United States of America	BIO VENTURES FOR GLOBAL HEALTH	Politics and civic affairs services	43,652.70
United States of America	CORNELL UNIVERSITY	Politics and civic affairs services	98,400.00
United States of America	Freeman (Anaheim)	Travel, food and lodging	45,356.42
United States of America	HCL AMERICA, INC.	Engineering and research services	817,616.72
United States of America	HCL AMERICA, INC.	Management and admin services	- 99,378.14
United States of America	Itzhak Cohen	Management and admin services	48,708.79
United States of America	Kenneth L. KRAEMER	Management and admin services	31,488.00
United States of America	Morningside Translations, Inc.	Editorial, design, graphic services	1,425,176.20
United States of America	MULTILING CORPORATION	Editorial, design, graphic services	833,782.56
United States of America	Nicholas Jay HOEKSTRA	Management and admin services	82,656.00
United States of America	Okabe & Yampolsky Translations	Editorial, design, graphic services	2,198,664.36
United States of America	PHISHME INC.	Engineering and research services	47,364.16
United States of America	Richard T.MAHONEY	Management and admin services	63,806.50
United States of America	STEVEN BARCLAY AGENCY	Travel, food and lodging	34,887.72
United States of America	Trigyn Technologies Inc.	Engineering and research services	3,748,222.30



Windows United States of America	Location of supplier	Supplier name	Category description	PO value (USD)
United States of America United Nations - New York United States of America United Nations - New York Politics and ovid affairs services 38,115.06 United States of America United Nations - New York Politics and ovid affairs services 37,737.57 United States of America United Nations - New York Politics and ovid affairs services 237,537.57 United States of America United Nations - New York United States of America United Nations System Consortium Published products VENTURECOM Management and admin services 232,535.31 United States of America United Nations System Consortium Published Products VENTURECOM Management and admin services 232,535.31 United States of America United Nations System Consortium Published Products VENTURECOM Management and admin services 232,535.31 United States of America Venture of Products Venture of Products Venture of Products Venture of Products Venture of Products Venture of Products Venture of Products Venture of Products Venture of Products Venture of Products Venture of Products Venture of Products Venture of Products Venture of Products Venture of Products Venture of Products Venture of Products Venture of V				
United States of America United Nations - New York United States of America United Nations - New York United States of America United Nations - New York United States of America United Nations Development Corporation Building and maintenance services 231,553,57 United States of America United Nations System Consortium Published products 231,553,57 United States of America United Nations System Consortium Published products 231,553,57 United States of America United States of United States of United States of United States of United States o	United States of America	Trigyn Technologies Inc.	Management and admin services	362,641.71
United States of America United Nations - New-York United States of America United Nations Development Corporation Building and mainterance services 231,535.73 United States of America United Nations System Consortium Published products 707,245.35 Published 707,245 Published 707	United States of America	United Nations - New-York	Management and admin services	299,352.88
United States of America United Nations System Consortium Published products \$2,855.05	United States of America	United Nations - New-York	Politics and civic affairs services	38,115.04
United States of America United Nations System Consortium Africa University Africa University Travel, food and lodging 70,7438 Zimbabwe VENTURECOM Management and admin services 230,238,31 Window Variadious Technical Peril and communications equipment Afghanistian Ocnoelley Financial Solutions Belgium BVBA Editional, doesing, repative services 32,777 Afghanistian Ocnoelley Financial Solutions Belgium BVBA Editional, doesing, repative services 32,777 Belgium Ocnoelley Financial Solutions Belgium BVBA Editional, doesing, repative services 32,777 Belgium Ocnoelley Financial Solutions Belgium BVBA Editional, doesing, repative services 32,777 Belgium Ocnoelley Financial Solutions Belgium BVBA Editional, doesing, repative services 32,777 Belgium Ocnoelley Financial Solutions Belgium BVBA Editional, doesing, repative services 37,7884 Belgium Connection MCDEM Finance MCDEM Laboratory and testing equipment 106,6867 Finance SAGIM SA Laboratory and testing equipment 106,6867 Germany HT Hydrotechnik GmbH Laboratory and testing equipment 106,6867 Germany HT Hydrotechnik GmbH Laboratory and testing equipment 107,787 Germany HT Hydrotechnik GmbH Laboratory and testing equipment 108,787 Germany HT Hydrotechnik GmbH Laboratory and testing equipment 108,787 Germany HT Hydrotechnik GmbH Laboratory and testing equipment 108,787 Germany HT Hydrotechnik GmbH Laboratory and testing equipment 108,787 Germany HT Hydrotechnik GmbH Laboratory and testing equipment 108,787 Germany HT Hydrotechnik GmbH Laboratory and testing equipment 108,787 Germany HT Hydrotechnik GmbH Laboratory and testing equipment 108,787 Germany HT Hydrotechnik GmbH Laboratory and testing equipment 108,787 Germany HT Hydrotechnik GmbH Laboratory and testing equipment 108,787 Germany HT Hydrotechnik GmbH Laboratory and testing equipment 108,787 Germany HT Hydrotechnik GmbH Laboratory and testing equipment 108,787 Germany HT Hydrotechnik GmbH Laboratory and testing equipment 108,787 Germany HT Hydrotechnik GmbH Laboratory and testing equipment 108,787 Germany HT Hydrot	United States of America	United Nations - New-York	Public order and security services	37,379.70
Zimbabwe Micha University Travel, food and lodging 70,1438	United States of America	United Nations Development Corporation	Building and maintenance services	231,553.67
WIND WIND Warracious Technical If and communications equipment 430.451.451	United States of America	United Nations System Consortium	Published products	32,853.94
Alphanistan Veracious Technical IT and communications equipment 43,041.14 Belgium Donnelley Financial Solutions Belgium BVBA Editorial, design, graphic services 52,737.48 Belgium Donnelley Financial Solutions Belgium BVBA Editorial, design, graphic services 52,737.48 Belgium Donnelley Financial Solutions Belgium BVBA Editorial, design, graphic services 51,451.38 Bulgaria Qualisyst Ltd IT and communications equipment 34,902.70 Clanada Habitatiseven Inc Engineering and research services 77,1684.40 Finance MODEM Laboratory and testing equipment 106,656.75 Finance MODEM Laboratory and testing equipment 31,405.94 Germany HT Hydrotechnik GmbH Laboratory and testing equipment 33,910.00 Germany HT Hydrotechnik GmbH Laboratory and testing equipment 33,910.00 Germany HT Hydrotechnik GmbH Laboratory and testing equipment 437,777.84 de Cermany HT Hydrotechnik GmbH Laboratory and testing equipment 437,777.84 de Institute Modernay SEBA Hydrometria GmbH Laboratory and testing equipment 437,777.84 de Institute Modernay Albert Modernay (Albert Modernay 14,777.84 de Institute Modernay 14	Zimbabwe	Africa University	Travel, food and lodging	70,743.88
Alphanistan Veracious Technical Trans Communications equipment 430,441.14 Belgium Donnelley Financial Solutions Belgium BVBA Editorial, design, rightic services 52,737.48 Belgium Donnelley Financial Solutions Belgium BVBA Editorial, design, rightic services 51,451.39 Bulgaria Ountleys Ltd IT and communications equipment 34,902.75 Clanda Hobataseven Inc Engineering and research services 77,1084.40 Finance MODEM Laboratory and testing equipment 106,666.75 Finance MODEM Laboratory and testing equipment 106,666.75 Finance MODEM Laboratory and testing equipment 31,405.84 Cermany HT Hydrotechnik GmbH Laboratory and testing equipment 39,162.05 Germany HT Hydrotechnik GmbH Laboratory and testing equipment 39,162.05 Germany HT Hydrotechnik GmbH Transportation, storage, mail services 18,224.49 Germany SEBA Hydrometric GmbH Laboratory and testing equipment 43,624.04 Germany SEBA Hydrometric GmbH Laboratory and testing equipment 43,624.04 Germany Germany SEBA Hydrometric GmbH Laboratory and testing equipment 43,624.04 Germany	Zimbabwe	VENTURECOM		230,235.31
Belgium Donnelley Financial Solutions Belgium BVBA Entireiri, design, graphic services 52,737.48 Belgium Donnelley Financial Solutions Belgium BVBA Engineering and research services 51,545.38 Bulgaria Qualisyst Ltd IT and communications equipment 34,902.70 Canada HabitatSeven Inc. Engineering and research services 71,884.40 France MODEM Laboratory and testing equipment 106,665.72 France SAGIM SA. Laboratory and testing equipment 31,0656.72 France SAGIM SA. Laboratory and testing equipment 31,0656.72 Germany HT Hydrotechnik GmbH Laboratory and testing equipment 31,0656.72 Germany HT Hydrotechnik GmbH Transportation, storage, mail services 19,284.40 Germany SEBA Hydrometric OmbH Laboratory and testing equipment 437,777.42 Fraincing Microsoft Released Operations 19,384.40 Germany SEBA Hydrometric OmbH Laboratory and testing equipment 437,777.42 Fraincing Microsoft Released Operations 19,384.54 Germany	WMO			
Belgium	Afghanistan	Veracious Technical	IT and communications equipment	430,641.14
Bulgaria Qualisyst Ltd IT and communications equipment 34,902.70 Canada HabitatSeven Inc Engineering and research services 71,884 France MODEM Laboratory and testing equipment 106,656.72 France SAGIM S.A. Laboratory and testing equipment 31,056.56 Germany HT Hydrotechnik GmbH Laboratory and testing equipment 31,056.56 Germany HT Hydrotechnik GmbH Transportation, storage, mail services 18,284 Germany SEBA Hydrometric GmbH Transportation, storage, mail services 18,284 Germany SEBA Hydrometric GmbH Laboratory and testing equipment 437,787 42 Iteriand Microsoft Iteland Operations Limited IT and communications equipment 457,397 42 Itelay CAPGEMINI ITALIA SPA Engineering and research services 198,750.66 Italy CAPGEMINI ITALIA SPA Engineering and research services 198,750.66 Italy CAPGEMINI ITALIA SPA Transportations are sequipment 436,210.52 Netherlands WebEx Communications BV Engineering and research services 41,365.50 Peru ENVIRCEOUP S.A.C. Laboratory and testing equipment 314,000.46 Russian Federation RIHMHVOVE (Russian Research Institute for Hydromet. Infectional, design, graphic services 47,232.00 Slovakia BL Software Engineering s.r.o. IT and communications equipment 38,798.24 Spain EVERIS SPAIN SLU Engineering and research services 47,232.00 South Afficia Diel Met Systems (phy) Ltd Laboratory and testing equipment 38,798.24 Spain EVERIS SPAIN SLU Engineering and research services 33,396,84 Switzerland Apela & Communications Sarl Engineering and research services 33,396,84 Switzerland Apela & Communications Sarl Engineering and research services 33,272,75 Switzerland CANON (Suisse) SA Management and admin services 49,200.00 Switzerland Child Telecon AG Engineering and research services 49,200.00 Switzerland Child Telecon AG Engineering and research services 1,176,00 Switzerland Child Telecon AG Engineering and research s		Donnelley Financial Solutions Belgium BVBA		52,737.48
Bulgaria Qualisyst Ltd IT and communications equipment 34,902.70 Canada HabitatSeven Inc Engineering and research services 71,884 France MODEM Laboratory and testing equipment 106,656.72 France SAGIM S.A. Laboratory and testing equipment 31,056.56 Germany HT Hydrotechnik GmbH Laboratory and testing equipment 31,056.56 Germany HT Hydrotechnik GmbH Transportation, storage, mail services 18,284 Germany SEBA Hydrometric GmbH Transportation, storage, mail services 18,284 Germany SEBA Hydrometric GmbH Laboratory and testing equipment 437,787 42 Iteriand Microsoft Iteland Operations Limited IT and communications equipment 457,397 42 Itelay CAPGEMINI ITALIA SPA Engineering and research services 198,750.66 Italy CAPGEMINI ITALIA SPA Engineering and research services 198,750.66 Italy CAPGEMINI ITALIA SPA Transportations are sequipment 436,210.52 Netherlands WebEx Communications BV Engineering and research services 41,365.50 Peru ENVIRCEOUP S.A.C. Laboratory and testing equipment 314,000.46 Russian Federation RIHMHVOVE (Russian Research Institute for Hydromet. Infectional, design, graphic services 47,232.00 Slovakia BL Software Engineering s.r.o. IT and communications equipment 38,798.24 Spain EVERIS SPAIN SLU Engineering and research services 47,232.00 South Afficia Diel Met Systems (phy) Ltd Laboratory and testing equipment 38,798.24 Spain EVERIS SPAIN SLU Engineering and research services 33,396,84 Switzerland Apela & Communications Sarl Engineering and research services 33,396,84 Switzerland Apela & Communications Sarl Engineering and research services 33,272,75 Switzerland CANON (Suisse) SA Management and admin services 49,200.00 Switzerland Child Telecon AG Engineering and research services 49,200.00 Switzerland Child Telecon AG Engineering and research services 1,176,00 Switzerland Child Telecon AG Engineering and research s	Belgium	Donnelley Financial Solutions Belgium BVBA	Engineering and research services	51,451.39
Canada HabitatSeven Inc France MODEM Laboratory and testing equipment 108.656.75 France SAGIM S.A. Laboratory and testing equipment 131,405.94 Germany HT Hydrotechnik GmbH Laboratory and testing equipment 399,162.06 Germany HT Hydrotechnik GmbH Laboratory and testing equipment 399,162.06 Germany HT Hydrotechnik GmbH Tarasportation, storage, mail services 18,284.49 Germany SEBA Hydrometrie GmbH Laboratory and testing equipment 437,787.42 Ireland Microsoft Ireland Operations Limited Tarasportation, storage, mail services 18,284.49 CAPGEMINI TAILA SPA Engineering and research services 198,750.66 Italy CAPGEMINI TAILA SPA Tarasportation, storage, mail services 198,750.66 Italy CAPGEMINI TAILA SPA Tarasportation and communications equipment 435,749,84 Japan Ofentat Electronics, inc. Laboratory and testing equipment 435,749,84 Japan Ofentat Electronics, inc. Neberlands WebEx Communications Ev. Laboratory and testing equipment 438,210,25 Russian Federation RIHMI/WICe (Russian Research Institute for Hydromet. In Editorial, design, graphic services 47,732,00 Sizvalia Discounting Communications Ev. Laboratory and testing equipment 31,000,46 Russian Federation RIHMI/WICe (Russian Research Institute for Hydromet. In Editorial, design, graphic services 47,732,00 Sizvalia Discounting Communications Sul Laboratory and testing equipment 31,000,46 Russian Federation RIHMI/WICe (Russian Research Institute for Hydromet. In Editorial, design, graphic services 47,732,00 Sixilteration Riministic Research Institute for Hydromet. In Editorial, design, graphic services 47,732,00 Sixilteration Riministic Research Institute for Hydromet. In Editorial, design, graphic services 47,732,00 Sixilteration Riministic Research Institute for Hydromet. In Editorial, design, graphic services 47,732,00 Sixilteration Riministic Research Institute for Hydromet. In Editorial, design, graphic services 47,732,00 Sixilteration Riministic Research Institute for Hydromet. In Editorial, design, graphic services 49,200,00 Sixilteration Riministic Research Ins	-	Qualisyst Ltd		34,902.70
France SGM SA. Laboratory and testing equipment 31,405.29 France SGM SA. Laboratory and testing equipment 31,405.29 Germany HT Hydrotechnik CmbH Tansportation, storage, male svices 18,284.49 Germany SEBA Hydrotechnik CmbH Tansportation, storage, male svices 18,284.49 Germany SEBA Hydrotechnik CmbH Laboratory and testing equipment 437,787.42 Germany SEBA Hydrotechnik CmbH Laboratory and testing equipment 56,239.07 Italy CAPCEMINI ITALIA SPA Engineering and research services 198,750.66 Italy CAPCEMINI ITALIA SPA Engineering and research services 198,750.66 Italy CAPCEMINI ITALIA SPA Francisco Capcellini ITALIA SPA Francisco Capcelli	-	HabitatSeven Inc	Engineering and research services	71,684.40
France SAGIM S.A. Laboratory and testing equipment 939,1405 94 Germany HT Hydrotechnik CmbH Laboratory and testing equipment 939,1405 64 Germany HT Hydrotechnik CmbH Transportation, storage, mail services 18,284 49 (reland Microsofi Ireland Operations Limited Transportation, storage, mail services 19,875 66 (all y CAPCEMNI ITALIA SPA P. Enjanedring and research services 19,875 06 (tall y CAPCEMNI ITALIA SPA P. Enjanedring and research services 19,875 06 (tall y CAPCEMNI ITALIA SPA P. Enjanedring and research services 19,875 06 (tall y CAPCEMNI ITALIA SPA P. Enjanedring and research services 19,875 06 (tall y CAPCEMNI ITALIA SPA P. Till and communications equipment 315,749,44 Japan Oinstal Electronics, inc. Laboratory and testing equipment 436,2105 Netherlands WebEx Communications BV Enjanedring and research services 41,345,54 Netherlands Peru Environment Struktur		MODEM	<u> </u>	106,656.72
Germany HT Hydrotechnik GmbH Tansportation, storage, mail services 18,284-8 Germany SEBA Hydrotechnik GmbH Tansportation, storage, mail services 18,284-8 Germany SEBA Hydrotechnik GmbH Laboratory and testing equipment 437,787-8 (Italy More of the stand Operations Limited Tand communications equipment 56,233-07 (Italy CAPCEMINI ITALIA SPA Engineering and research services 198,750-66 (Italy ACAPCEMINI ITALIA SPA Tand communications equipment 315,746-18 (Italy ACAPCEMINI ITALIA SPA Tand communications equipment 315,746-18 (Italy ACAPCEMINI ITALIA SPA Tand communications equipment 315,746-18 (Italy ACAPCEMINI ITALIA SPA Tand communications equipment 345,216-52 (Italy ACAPCEMINI ITALIA SPA Tand communications equipment 345,216-52 (Italy ACAPCEMINI ITALIA SPA Tand communications equipment 345,216-52 (Italy ACAPCEMINI ITALIA SPA Tand communications equipment 345,216-52 (Italy ACAPCEMINI ITALIA SPA Tand communications equipment 345,216-52 (Italy ACAPCEMINI ITALIA SPA TAND ACAPCEMINI ITA	France	SAGIM S.A.		31.405.94
Germany SEBA Hydrometric RombH Laboratory and testing equipment 43,7787 42 feeland Microsoft Ireland Operations. Limited IT and communications equipment 58,239,07 for laby CAPGEMINI ITALIA SPA Engineering and research services 198,750,68 flaty CAPGEMINI ITALIA SPA Engineering and research services 198,750,68 flaty CAPGEMINI ITALIA SPA IT and communications equipment 315,749,44 flagan Oriental Electronics, Inc. Laboratory and testing equipment 43,210,52 Netherlands WebEx Communications BW Engineering and research services 41,345,55 Peru ENVIRCEGUIP S.A.C. Laboratory and testing equipment 31,400,46 Russian Federation Ril-Mi-WDC (Russian Research Institute for Hydromet. Int Editorial, design, graphic services 47,232,00 Stowakis IBL Schware Engineering a.f.o. IT and communications equipment 144,486.50 Stowakis IBL Schware Engineering a.f.o. IT and communications equipment 144,486.50 Stowakis IBL Schware Engineering a.f.o. IT and communications equipment 144,486.50 Switzerland Diel Met Systems (pty) Ltd Laboratory and testing equipment 38,789,21 Spain EVERIS SPAIN SLU Engineering and research services 142,000,00 Switzerland Apiq in Fee Romandie SA Building and maintenance services 42,000,00 Switzerland Apiq in Fee Romandie SA Building and maintenance services 50,328,86 Management and smite services 78,050,88 Switzerland CANON (Suisse) SA Management and smite services 78,050,88 Switzerland CANON (Suisse) SA Management and smite services 78,050,88 Switzerland Dell Computer SA IT and communications equipment 144,68,50 Switzerland Dell Computer SA IT and communications equipment 144,69,50 Switzerland Nitzerkand Nitzerkand Calondor Sa It and Communications equipment 144,69,50 Switzerland Nitzerkand Max C. Meister AG Laboratory and tesearch services 132,33,950,84 Switzerland Nitzerkand Max C. Meister AG Laboratory and tesearch services 151,143,76 Switzerland Note of the Sa August Sa August Sa August Sa August Sa August Sa August Sa August Sa August Sa August Sa August Sa August Sa August Sa August Sa August Sa August Sa A			, , ,	
Gemany SEBA Hydrometric GmbH Laboratory and testing equipment 52,233.07 Italy CAPGEMINI ITALIA SPA Engineering and research services 198,750,66 Italy CAPGEMINI ITALIA SPA Engineering and research services 198,750,66 Italy CAPGEMINI ITALIA SPA IT and communications equipment 35,749,44 Japan Oriental Electronics, Inc. Laboratory and testing equipment 48,210,52 Italy CAPGEMINI ITALIA SPA IT and communications equipment 48,210,52 Italy CAPGEMINI ITALIA SPA ITA and communications equipment 48,210,52 Italy CAPGEMINI ITALIA SPA ITA and communications equipment 31,400,46 Italy CAPGEMINI ITALIA SPA ITALIA S	•	•		
Ireland Microsoft Ireland Operations. Limited IT and communications equipment [56,283,07] CAPGEMINI ITALIA SPA Engineering and research services [19,875,06] Italy CAPGEMINI ITALIA SPA IT and communications equipment [315,784,48] Apan Oriental Electronics, Inc. Laboratory and tersearch services [41,365,58] Apan Oriental Electronics, Inc. Laboratory and research services [41,365,58] Apan Oriental Electronics, Inc. Laboratory and research services [41,365,58] AC Laboratory and tersearch services [41,365,58] AC Laboratory and tersing equipment [41,365,58] AC Laboratory and tersing equipment [41,365,58] AC Laboratory and tersing equipment [41,365,58] AC Laboratory and tersing equipment [41,365,58] AC Laboratory and ter	•			
Italy CAPGEMINI ITALIA SPA Engineering and research services 198,750.68 Italy CAPGEMINI ITALIA SPA IT and communications equipment 315,749.44 Japan Oriental Electronics, Inc. Laboratory and testing equipment 438,210.52 Netherlands WebEx Communications BV Engineering a research services 41,345.55 Paru ENVIROEQUIP S.A.C Laboratory and testing equipment 31,400.46 Russian Federation RIMIN-WDC (Russian Research Institute for Hydromet. Ital Editorial, design, graphic services 47,232.00 Stowaka BL Software Engineering s.r.o. IT and communications equipment 114,488.50 South Africa Diel Met Systems (pty) Ltd Laboratory and testing equipment 39,789.21 Systems (pty) Ltd Laboratory and testing equipment 39,	•	•		
telly CAPEEMINI TALIA SPA IT and communications equipment 435,210.52 Netherlands Oriental Electronics, Inc. Laboratory and steing equipment 436,210.52 Netherlands WebEx Communications BV Engineering and research services 41,345,54 Paru Environment Michael Services 41,345,345,345,345,345,345,345,345,345,345		·		
Japan Oriental Electronics, Inc. Laboratory and testing equipment 438,210.52 Netherlands WebEx Communications BV Engineering an esearch services 41,345.54 Peru EMVIROEQUIP S.A.C. Laboratory and testing equipment 314,00.46 Russian Federation RIHMH/MDC (Russian Research Institute for Hydromet. Int Editorial, design, graphic services 47,232.00 Slovakia IBL Software Engineering s.r.o. IT and communications equipment 134,098.50 South Africa Diel Met Systems (pty) Ltd Laboratory and testing equipment 35,799.21 Systems (pty) Ltd Laboratory and testing equipment 35,799.21 Systems (pty) Ltd Laboratory and testing equipment 35,799.21 Systems (pty) Ltd Laboratory and testing equipment 36,799.21 Systems (pty) Ltd Laboratory and testing equipment 36,799.21 Systems (pty) Ltd Laboratory and testing equipment 37,899.42 Systems (pty) Ltd Laboratory and testing equipment 37,899.42 Systems (pty) Ltd Laboratory and testing equipment 37,899.42 Systems (pty) Ltd Laboratory and testing equipment 37,899.42 Systems (pty) Ltd Laboratory and testing equipment 37,899.21 Systems (pty) Ltd Laboratory and testing equipment 37,899.21 Systems (pty) Ltd Laboratory and testing equipment 37,899.21 Systems (pty) Ltd Laboratory and testing equipment 37,899.21 Systems (pty) Ltd Laboratory and maintenance services 39,239.20 Systems (pty) Ltd Laboratory and maintenance services 31,499.62 Systems (pty) Ltd Laboratory and maintenance services 31,499.62 Systems (pty) Ltd Laboratory and maintenance services 31,499.61 Systems (pty) Ltd Laboratory and parts 48,199.22 Systems (pty) Ltd Laboratory and and parts 48,199.22 Systems (pty) Ltd Laboratory and an parts 48,199.22 Systems (pty) Ltd Laboratory and parts 48,199.22 Systems (pty) Ltd Laboratory and parts 48,199.21 Systems (pty) Ltd Laboratory and parts 49,199.21 Systems (pty) Ltd Laboratory and research services 31,199.91 Systems (pty) Ltd Laboratory and research services 31,199.91 Systems (pty) Ltd Laboratory and research services 31,199.91 Systems (pty) Ltd Laboratory and research services 31,199.91 Sys	*			
Netherlands WebEx Communications BV Engineering and research services 31,40,545 Peru ENVIROEGUIP S.A.C. Laboratory and testing equipment 31,400.4 Russian Federation RIHML-WDC (Russian Research Institute for Hydromet. Int Editorial, design, graphic services 47,232.00 South Africa Diel Met Systems (pty) Ltd Laboratory and testing equipment 11,448.50 South Africa Diel Met Systems (pty) Ltd Laboratory and testing equipment 33,799.21 Spain EVERIS SPAIN SLU Engineering and research services 49,200.00 Switzerland Aged Communications and Engineering and research services 49,200.00 Switzerland Aged Communication Sarl Engineering and research services 49,200.00 Switzerland Alpiq In Tec Romandie SA Building and maintenance services 300,289.61 Switzerland attelier d'architecture Brodbeck-Roulet sa Building and maintenance services 30,229.61 Switzerland COLT Telecom AG Building and maintenance services 78,000 Switzerland COLT Telecom AG Engineering and research services 78,000 Switzerland Deli Computer SA IT and communications equipment 346,139,22 Switzerland Deli Computer SA IT analystic, storage, mail services 147,600 Switzerland Deli Computer SA IT analystic, storage, mail services 147,600 Switzerland Heveltia Assurances Financial and insurance services 22,2359.20 Switzerland Heveltia Assurances Financial and insurance services 11,160,931.56 Switzerland Marc Centre Switzerland Marc Centre General Marc Centre Gene	•			
Peru ENVIROEQUIP S.A.C. Laboratory and testing equipment 31,400,46 Russian Federation RIHMI-WDC (Russian Research Institute for hydromet. Ini Editorial, design, graphic services 47,232,00 Slovakia IBL Software Engineering s.r.o. IT and communications equipment 114,498,50 South Africa Diel Met Systems (pty) Ltd Laboratory and testing equipment 33,789,21 Spain EVERIS SPAIN SLU Engineering and research services 133,896, 48 Switzerland Apig In Tec Romandie SA Building and research services 90,289,61 Switzerland Alpig In Tec Romandie SA Building and maintenance services 90,289,61 Switzerland CANON (Suisse) SA Building and maintenance services 35,227,20 Switzerland CANON (Suisse) SA II and communication sequipment 346,199,27 Switzerland CANON (Suisse) SA II and communications equipment 346,199,27 Switzerland COLT Telecom AG Engineering and research services 78,050,88 Switzerland Dell Computer SA II and communications equipment 346,199,22 Switzerland Dell Computer SA II and communications equipment 346,199,25 Switzerland Dell Computer SA II and communications equipment 346,199,25 Switzerland Helvetia Assurances Financial and insurance services 12,359,20 Switzerland Helvetia Assurances Financial and insurance services 223,359,20 Switzerland II a Poste Suisse Switzerland II a Poste Suisse Switzerland II a Poste Suisse Switzerland Merce (Switzerland) SA Management and admin services 51,43,79 Switzerland Merce (Switzerland) SA Management and admin services 51,43,79 Switzerland Merce (Switzerland) SA Management and admin services 51,43,79 Switzerland Merce (Switzerland) SA Management and admin services 51,43,79 Switzerland Merce (Switzerland) SA Management and admin services 51,43,79 Switzerland Protectas SA Public order and security services 172,859,28 Switzerland Protectas SA Public order and security services 172,859,28 Switzerland SHAPP ELECTRONICS (Suisse) SA Engineering and research services 13,600,000 Switzerland SHAPP ELECTRONICS (Suisse) SA Engineering and research services 13,600,000 Switzerland SHAPP ELECTRONICS		•		
Russian Federation RIHM-WDC (Russian Research Institute for Hydromet. Int Editorial, design, graphic services Blowakia BL Software Engineering s.r.o. Diel Met Systems (pty) Ltd Laboratory and testing equipment 134,788.20 South Africa Diel Met Systems (pty) Ltd Laboratory and testing equipment 33,788.21 Spain EVERIS SPAIN SLU Engineering and research services 133,896.34 Switzerland Ageda Communication Sarl Alpiq In Tec Romandie SA Building and maintenance services 190,2299.61 Switzerland Alpiq In Tec Romandie SA Building and maintenance services 190,2299.61 Switzerland CANDN (Suisse) SA Management and admin services 178,0508.80 Switzerland COLT Telecom AG Engineering and research services 178,0508.80 Switzerland Dell Computer SA If and communications equipment 198,042,78 Switzerland Dell Computer SA If and communications equipment 198,042,78 Switzerland Dell Computer SA If and communications equipment 198,042,78 Switzerland Dell Computer SA If and communications equipment 198,042,78 Switzerland Helvetia Assurances Financial and insurance services 198,050,040 Switzerland Helvetia Assurances Financial and insurance services 1160,931,56 Switzerland Helvetia Assurances Financial and insurance services 1160,931,56 Switzerland Mar C. Meister AG La Posle Suisse Transportation, storage, mail services 11,143,79 Switzerland Mar C. Meister AG Laboratory and research services 1160,931,56 Switzerland Oracle Software (Schweiz) GmbH Engineering and research services 102,566,25 Switzerland Protectas SA Public oracle services 103,776,20 Switzerland Protectas SA Public oracle services 107,698,28,26 Switzerland Protectas SA Public oracle services 107,698,28,26 Switzerland Protectas SA Public oracle and security services 138,610,28 Switzerland Protectas SA Public sector related services 176,698,28 Switzerland Protectas SA Public sector related services 176,698,28 Switzerland Protectas SA Public sector related services 176,698,28 Switzerland Protectas SA Public sector related services 177,690,28 Switzerland Protectas SA Public secto				
Slovakia IBL Software Engineering s.r.o. IT and communications equipment 33,789,21 Spain EVERIS SPAIN SLU Engineering and research services 133,896,84 Switzerland Ageda Communication Sarl Engineering and research services 49,200,00 Switzerland Alpic InTec Romandie SA Bullding and maintenance services 90,329,61 Switzerland at leiler d'architecture Brodbeck-Roulet sa Bullding and maintenance services 35,227,20 Switzerland CA/NON (Suisse) SA Management and admin services 149,642,78 Switzerland COLT Telecom AG Engineering and research services 78,050,88 Switzerland COLT Telecom AG Engineering and research services 78,050,88 Switzerland Dell Computer SA IT and communications equipment 344,139,22 Switzerland Dell Computer SA IT and communications equipment 344,139,22 Switzerland Dell Computer SA IT and communications equipment 344,139,22 Switzerland Bell Computer SA IT and communications equipment 344,139,22 Switzerland Helvetta Assurances Financial and insurance services 23,239,20 Switzerland Helvetta Assurances Financial and insurance services 23,239,20 Switzerland INTERNATIONAL COMPUTING CENTRE / ICC (ex-UNIC Engineering and research services 1,160,931,56 Switzerland La Poste Suisse Transportation, storage, mail services 1,160,931,56 Switzerland Mercer (switzerland) SA Management and admin services 51,143,79 Switzerland Mercer (switzerland) SA Management and admin services 1,160,931,56 Switzerland Mercer (switzerland) SA Management and admin services 1,160,931,56 Switzerland Mercer (switzerland) SA Management and admin services 1,160,931,56 Switzerland Protectas SA Public order and security services 1,176,00,931,56 Switzerland Protectas SA Public order and security services 1,176,00,931,56 Switzerland SHARP ELECTRONICS (Suisse) SA Management and admin services 112,255,25 Switzerland SHARP ELECTRONICS (Suisse) SA Management and admin services 1,176,00,931,933,776,00 Switzerland SHARP ELECTRONICS (Suisse) SA Editoria, design, graphic services 1,176,00,931,933,776,00 Switzerland SHARP ELECTRONICS (Suisse) SA Editoria			, , , ,	
South Affica Diel Met Systems (phy) Lid Laboratory and testing equipment 38,789.21 Spain EVERIS SPAIN SLU Engineering and research services 133,896.84 Switzerland Ageda Communication Sarl Engineering and research services 49,200.00 Switzerland Alpita In Tec Romandie SA Building and maintenance services 903,289.61 Switzerland at elien d'architecture Brodbeck-Roulet sa Building and maintenance services 903,289.61 Switzerland at elien d'architecture Brodbeck-Roulet sa Building and maintenance services 903,289.61 Switzerland COLT Telecom AG Engineering and research services 78,650.88 Switzerland COLT Telecom AG Engineering and research services 78,650.88 Switzerland Dell Computer SA IT and communications equipment 346,139.22 Switzerland Dell Computer SA IT and communications equipment 346,139.22 Switzerland Dell Computer SA IT and communications equipment 346,139.22 Switzerland GRIMME CENTRE Motor verbices and parts 65,640.60 Switzerland Helvetia Assurances Financial and insurance services 11,676.00 Switzerland Helvetia Assurances Financial and insurance services 11,69,391.56 Switzerland INTERNATIONAL COMPUTING CENTRE / ICC (ex-UNIC Engineering and research services 11,643.79 Switzerland Awa C. Meister AG Laboratory and testing equipment 44,649.90 Switzerland Mercer (Switzerland) SA Management and admin services 30,110.40 Switzerland Mercer (Switzerland) SA Management and admin services 31,143.79 Switzerland Oracle Software (Schweiz) GmbH Engineering and research services 162,565.25 Switzerland Protectas SA Public service related services 172,859.28 Switzerland Romande Energie Commerce SA Public service related services 31,377.60.00 Switzerland SPIAE ELECTRONICS (Suisse) SA Editorial, design, graphic services 318,610.45 Switzerland SPIE ICS AG Building and maintenance services 45,578.89 Switzerland SPIE ICS AG Building and maintenance services 539,939.37 Switzerland SPIE ICS AG Engineering and research services 539,939.37 Switzerland SPIE ICS AG Engineering and research services 539,939.37 Switzerland SPIE ICS AG E				
Spain EVERIS SPAIN SLU Engineering and research services 13,866,84 Switzerland Ageda Communication Sarl Engineering and research services 903,229,61 Switzerland Alpiq In Tee Romandie SA Building and maintenance services 903,229,61 Switzerland CANON (Suisse) SA Management and admin services 149,642,78 Switzerland COLT Telecom AG Engineering and research services 78,050,88 Switzerland Dell Computer SA IT and communications equipment 346,139,22 Switzerland Dell Computer SA Transportation, storage, mail services 1,476,00 Switzerland GRIMME CENTRE Motor vehicles and parts 56,540,60 Switzerland Helvetia Assurances Finacial and insurance services 1,146,00 Switzerland In TERNATIONAL COMPUTING CENTRE / ICC (ex-UNIC Engineering and research services 1,160,931,56 Switzerland Max C. Meister AG Laboratory and testing equipment 46,499,90 Switzerland Mercer (Switzerland) SA Management and admin services 30,110,40 Switzerland Miscer (Switzerland) SA Management and		Ţ Ţ		
Switzerland Ageda Communication Sarl Engineering and research services 93,220,200. Switzerland Alpiq In Tec Romandie SA Building and maintenance services 55,227.20 Switzerland atelier d'architecture Brodebck-Roulet sa Building and maintenance services 55,227.20 Switzerland CANON (Suisse) SA Management and admin services 14,642.78 Switzerland COLT Telecom AG Engineering and research services 78,050,088 Switzerland Dell Computer SA IT and communications equipment 346,139.22 Switzerland Dell Computer SA IT and communications equipment 346,139.22 Switzerland Dell Computer SA Transportation, storage, mail services 1,476,00 Switzerland GRIMME CENTRE Motor vehicles and parts 56,540.60 Switzerland Helvetia Assurances Financial and insurance services 222,399.20 Switzerland Helvetia Assurances Financial and insurance services 222,399.20 Switzerland INTERNATIONAL COMPUTING CENTRE / ICC (ex-UNIC Engineering and research services 11,60,931,56 Switzerland March Meister AG Laboratory and testing equipment 46,499.90 Switzerland Max C. Meister AG Laboratory and testing equipment 46,499.90 Switzerland March Gerick (Switzerland) SA Management and admin services 15,143,79 Switzerland Mercer (Switzerland) SA Management and admin services 16,565,25 Switzerland Mercer (Switzerland) SA Management and admin services 176,697.82 Switzerland Protectas SA Public order and security services 937,628.26 Switzerland Protectas SA Public order and security services 172,899.28 Switzerland SHAPP ELECTRONICS (Suisse) SA Editorial, design, graphic services 131,776.00 Switzerland SHAPP ELECTRONICS (Suisse) SA Editorial, design, graphic services 131,876.00 Switzerland SHAPP ELECTRONICS (Suisse) SA Editorial, design, graphic services 118,600.00 Switzerland SWiss Federal Audit Service Financial and admin services 33,903.76 Switzerland SWiss Federal Audit Service Financial and insurance services 118,600.00 Switzerland SWiss Federal Audit Service Financial and admin services 33,903.76 Switzerland Swiss Federal Audit Service Financial and admin services 19			, , ,	
Switzerland Alpiq InTec Romandie SA Bullding and maintenance services 35.227.20 Switzerland atelier d'architecture Brotheck-Roulet sa Bullding and maintenance services 35.227.20 Switzerland CANON (Suisse) SA Management and admin services 149,642.78 Switzerland COLT Telecom AG Engineering and research services 78,050.88 Switzerland Dell Computer SA IT and communications equipment 346,139.22 Switzerland Dell Computer SA Transportation, storage, mail services 1,476.00 Switzerland GRIMME CENTRE Motor vehicles and parts 56,540.60 Switzerland Helvetia Assurances IT instancial and insurance services 223,399.20 Switzerland Helvetia Assurances IT instancial and insurance services 223,399.20 Switzerland INTERNATIONAL COMPUTING CENTRE / ICC (ex-UNIC Engineering and research services 1,140,931.56 Switzerland La Poste Suisse Transportation, storage, mail services 1,140,931.56 Switzerland Max C. Meister AG Laboratory and testing equipment 46,499.90 Switzerland Mercer (Switzerland) SA Management and admin services 1,147,80 Switzerland Mercer (Switzerland) SA Management and admin services 1,147,80 Switzerland Oracle Software (Schweiz) GmbH Engineering and research services 1,164,97.82 Switzerland Oracle Software (Schweiz) GmbH Engineering and maintenance services 1,164,97.82 Switzerland Oracle Software (Schweiz) GmbH Engineering and maintenance services 1,164,97.82 Switzerland Protectas SA Public order and security services 937,628.26 Switzerland ShARP ELECTRONICS (Suisse) SA Editorial, design, graphic services 1,177,600 Switzerland SHARP ELECTRONICS (Suisse) SA Editorial, design, graphic services 31,3776.00 Switzerland SHARP ELECTRONICS (Suisse) SA Editorial, design, graphic services 31,3776.00 Switzerland SPIE ICS AG Bullding and maintenance services 1,3776.00 Switzerland SPIE ICS AG Engineering and research services 33,257.32 Switzerland SPIE ICS AG Engineering and research services 33,257.32 Switzerland SPIE ICS AG Engineering and research services 33,257.32 Switzerland Switzerland Switzerland Switzerland Switzerland Switz	·		<u> </u>	
Switzerland atelier d'architecture Brodbeck-Roulet sa Building and maintenance services 149,6227.20 Switzerland CANO (Suisse) SA A Management and admin services 78,050.88 Switzerland COLT Telecom AG Engineering and research services 78,050.88 Switzerland Dell Computer SA IT and communications equipment 346,139.22 Switzerland Dell Computer SA IT and communications equipment 346,139.22 Switzerland GRIMME CENTRE Motor vehicles and parts 56,540.60 Switzerland Helvetia Assurances Financial and insurance services 232,339.20 Switzerland Helvetia Assurances Financial and insurance services 232,339.20 Switzerland INTERNATIONAL COMPUTING CENTRE / ICC (ex-UNIC Engineering and research services 1,160,31.56 Switzerland INTERNATIONAL COMPUTING CENTRE / ICC (ex-UNIC Engineering and research services 1,160,31.56 Switzerland La Poste Suisse Transportation, storage, mail services 1,160,31.56 Switzerland Marcore (Switzerland) SA Management and admin services 30,110.40 Switzerland Mercore (Switzerland) SA Management and admin services 30,110.40 Switzerland Mercore (Switzerland) SA Management and admin services 162,565.25 Switzerland Oracle Software (Schweiz) GmbH Engineering and research services 162,565.25 Switzerland Oracle Software (Schweiz) GmbH Engineering and research services 176,497.82 Switzerland Protectas SA Public sector related services 172,892.82 Switzerland Romande Energie Commerce SA Public sector related services 172,892.85 Switzerland SHARP ELECTRONICS (Suisse) SA Editorial, design, graphic services 133,767.00 Switzerland SHARP ELECTRONICS (Suisse) SA Bilding and maintenance services 133,610.45 Switzerland SPIE ICS AG Building and maintenance services 133,610.45 Switzerland SPIE ICS AG Building and maintenance services 134,610.45 Switzerland SPIE ICS AG Building and maintenance services 138,610.45 Switzerland SPIE ICS AG Building and maintenance services 138,610.45 Switzerland SPIE ICS AG Building and maintenance services 138,610.45 Switzerland SPIE ICS AG Building and maintenance services 138,637.92 Switzerland S		· ·		,
Switzerland CANON (Suisse) SA Binjeering and research services 78,050.88 Switzerland Dell Computer SA IT and communications equipment 346,139.22 Switzerland Dell Computer SA Transportation, storage, mail services 1,476.00 Switzerland Dell Computer SA Transportation, storage, mail services 1,476.00 Switzerland GRIMME CENTRE Motor vehicles and parts 66,540.60 Switzerland Helvetia Assurances Financial and insurance services 232,359.20 Switzerland INTERNATIONAL COMPUTING CENTRE / ICC (ex-UNIC Engineering and research services 11,100.91.35 Switzerland INTERNATIONAL COMPUTING CENTRE / ICC (ex-UNIC Engineering and research services 51,143.79 Switzerland Bax C. Meister AG Laboratory and testing equipment 46,499.90 Switzerland Max C. Meister AG Laboratory and testing equipment 46,499.90 Switzerland Mercer (switzerland) SA Management and admin services 1162,565.25 Switzerland Oracle Software (Schweiz) GmbH Engineering and research services 162,565.25 Switzerland Oracle Software (Schweiz) GmbH Engineering and research services 162,565.25 Switzerland Oracle Software (Schweiz) GmbH Engineering and research services 162,565.25 Switzerland Protectas SA Public order and security services 937,628.26 Switzerland Romande Energie Commerce SA Public order and security services 937,628.26 Switzerland ShARP ELECTRONICS (Suisse) SA Editorial, design, graphic services 112,859.28 Switzerland SHARP ELECTRONICS (Suisse) SA Editorial, design, graphic services 133,676.00 Switzerland SHARP ELECTRONICS (Suisse) SA Editorial, design, graphic services 133,670.00 Switzerland ShARP ELECTRONICS (Suisse) SA Editorial, design, graphic services 133,670.00 Switzerland ShARP ELECTRONICS (Suisse) SA Editorial, design, graphic services 133,670.00 Switzerland ShARP ELECTRONICS (Suisse) SA Editorial, design, graphic services 133,670.00 Switzerland ShARP ELECTRONICS (Suisse) SA Editorial, design, graphic services 133,670.00 Switzerland ShARP ELECTRONICS (Suisse) SA Editorial, design, graphic services 133,670.00 Switzerland ShARP ELECTRONICS (Suisse) SA Edit				
Switzerland Dell Computer SA Ir and communications equipment 346,139,22 Switzerland Dell Computer SA Ir and communications equipment 346,139,22 Switzerland Dell Computer SA Ir and communications equipment 346,139,22 Switzerland Dell Computer SA Transportation, storage, mail services 1,476,00 Switzerland GRIMME CENTRE Motor vehicles and parts 65,540,60 Switzerland Helvetia Assurances Financial and insurance services 232,359,20 Switzerland International CoMPUTING CENTRE / ICC (ex-UNIC Engineering and research services 1,160,931,55 Switzerland La Poste Suisse Transportation, storage, mail services 51,143,79 Switzerland Marc C. Meister AG Laboratory and testing equipment 46,499,90 Switzerland Mercer (Switzerland) SA Management and admin services 30,110,40 Switzerland Oracle Software (Schweiz) GmbH Engineering and research services 162,565,25 Switzerland Oracle Software (Schweiz) GmbH Engineering and research services 162,565,25 Switzerland Oracle Software (Schweiz) GmbH Engineering and research services 162,565,26 Switzerland Oracle Software (Schweiz) GmbH Engineering and research services 162,565,26 Switzerland Protectas SA Public order and security services 176,497,82 Switzerland Protectas SA Public sector related services 177,895,28 Switzerland Romande Energie Commerce SA Public sector related services 177,859,28 Switzerland SHARP ELECTRONICS (Suisse) SA Management and admin services 178,689,28 Switzerland SHARP ELECTRONICS (Suisse) SA Management and admin services 318,610,45 Switzerland SPIE ICS AG Building and maintenance services 318,610,45 Switzerland SPIE ICS AG Engineering and research services 318,610,45 Switzerland SPIE ICS AG Engineering and research services 183,99,93,78 Switzerland SPIE ICS AG Engineering and research services 183,99,93,78 Switzerland Switzerland Switzerland Switzerland Spie IcS AG Engineering and research services 183,257,92 Switzerland Switzerland Northern Ir Earthprint Ltd Intel Kingdom of Great Britain and Northern Ir Earthprint Ltd Intel Kingdom of Great Britain and Northern Ir F			<u> </u>	
Switzerland Dell Computer SA IT and communications equipment 346,139.22 Switzerland Dell Computer SA Transportation, storage, mail services 1,476.00 Switzerland GRIMME CENTRE Motor vehicles and parts 56,540.60 Switzerland Helvetia Assurances Financial and insurance services 222,359.20 Switzerland International Communication of Central Problems of Central P		, ,		
Switzerland GRIMME CENTRE Motor vehicles and parts 56,540.60 Switzerland GRIMME CENTRE Motor vehicles and parts 56,540.60 Switzerland Helvetia Assurances Financial and insurance services 232,359,20 Switzerland international international and insurance services 1,160,931,56 Switzerland INTERNATIONAL COMPUTING CENTRE / ICC (ex-UNIC Engineering and research services 1,160,931,56 Switzerland La Poste Suisse Transportation, storage, mail services 1,140,931,56 Switzerland Max C. Meister AG Laboratory and testing equipment 46,499,90 Switzerland Mercer (Switzerland) SA Management and admin services 30,1110,40 Switzerland Oracle Software (Schweiz) GmbH Engineering and research services 162,565,25 Switzerland Otis Software (Schweiz) GmbH Engineering and research services 176,497,82 Switzerland Protectas SA Public services 937,628,26 Switzerland Protectas SA Public services 172,859,28 Switzerland Romande Energie Commerce SA Public services 172,859,28 Switzerland SHARP ELECTRONICS (Suisse) SA Editorial, design, graphic services 172,859,28 Switzerland SHARP ELECTRONICS (Suisse) SA Management and admin services 138,610,45 Switzerland SPIE ICS AG Building and maintenance services 318,610,45 Switzerland SPIE ICS AG Building and maintenance services 138,610,45 Switzerland SPIE ICS AG Engineering and research services 138,610,45 Switzerland SPIE ICS AG Engineering and research services 138,800,00 Switzerland Swiss Federal Audit Service Financial and insurance services 139,983,78 Switzerland Swisser Federal Audit Service Financial and insurance services 39,983,78 Switzerland Swisser Federal Audit Service Financial and insurance services 39,983,78 Switzerland Swisser Federal Audit Service Financial and insurance services 39,983,78 Switzerland Swisser Federal Audit Service Financial and insurance services 39,983,78 Switzerland Swisser Federal Financial Audit Service Financial and insurance services 39,983,78 Switzerland Swisser Federal Audit Service Financial and insurance services 39,983,78 Switzerland Swisser Federal Financial Se				
Switzerland GRIMME CENTRE Motor vehicles and parts 56,540,60 Switzerland Helvetta Assurances Financial and insurance services 223,359,20 Switzerland INTERNATIONAL COMPUTING CENTRE / ICC (ex-UNIC Engineering and research services 1,160,931,56 Switzerland La Poste Suisse Transportation, storage, mail services 51,143,79 Switzerland Max C. Meister AG Laboratory and testing equipment 46,489.90 Switzerland Mercer (Switzerland) SA Management and admin services 30,110,40 Switzerland Mercer (Switzerland) SA Management and admin services 162,562,52 Switzerland Oracle Software (Schweiz) GmbH Engineering and research services 176,497,62 Switzerland Oracle Software (Schweiz) GmbH Engineering and research services 176,497,62 Switzerland Oracle Software (Schweiz) GmbH Engineering and research services 176,497,62 Switzerland Protectas SA Public order and security services 393,7628,26 Switzerland Romande Energie Commerce SA Public order and security services 172,859,28 Switzerland Romande Energie Commerce SA Public sector related services 172,859,28 Switzerland SHARP ELECTRONICS (Suisse) SA Editorial, design, graphic services 13,776,00 Switzerland SHARP ELECTRONICS (Suisse) SA Management and admin services 318,610,45 Switzerland SIG - Services Industriels de Geneve Public sector related services 318,610,45 Switzerland SPIE ICS AG Building and maintenance services 318,610,45 Switzerland SPIE ICS AG Engineering and research services 359,983,78 Switzerland SPIE ICS AG Engineering and research services 359,983,78 Switzerland Swiss Federal Audit Service Financial and insurance services 39,9408,00 Turkey ELITE Energi Laboratory and testing equipment 715,525,54 United Kingdom of Great Britain and Northern In Earthprint Ltd Transportation, storage, mail services 36,265,37 United Kingdom of Great Britain and Northern In Earthprint Ltd Transportation, storage, mail services 36,457,19 United Kingdom of Great Britain and Northern In Fairmount Weather Systems Ltd Laboratory and testing equipment 32,103,60 United Kingdom of Great Britain and		•		
Switzerland Helvetia Assurances Financial and insurance services 323,359.20 Switzerland INTERNATIONAL COMPUTING CENTRE / ICC (ex-UNIC Engineering and research services 51,160,931.56 Switzerland La Poste Suisse Tansportation, storage, mail services 51,143.79 Switzerland Max C. Meister AG Laboratory and testing equipment 46,499.90 Switzerland Mercer (Switzerland) SA Management and admin services 30,110.40 Switzerland Oracle Software (Schweiz) GmbH Engineering and research services 162,565.25 Switzerland Otis Building and maintenance services 176,497.82 Switzerland Protectas SA Public order and security services 937,628.26 Switzerland Protectas SA Public order and security services 937,628.26 Switzerland Romande Energie Commerce SA Public sector related services 172,859.28 Switzerland SHARP ELECTRONICS (Suisse) SA Editorial, design, graphic services 173,760.00 Switzerland SHARP ELECTRONICS (Suisse) SA Editorial, design, graphic services 175,689.28 Switzerland SHARP ELECTRONICS (Suisse) SA Management and admin services 75,689.28 Switzerland SHE CS AG Building and maintenance services 318,610.45 Switzerland SPIE ICS AG Building and maintenance services 345,578.88 Switzerland SPIE ICS AG Building and maintenance services 539,983.78 Switzerland SPIE ICS AG Building and maintenance services 1539,983.78 Switzerland SPIE ICS AG Engineering and research services 1539,983.78 Switzerland SPIE ICS AG Engineering and research services 38,257.92 Switzerland Swisscom (Suisse) SA Engineering and research services 39,408.00 Switzerland Swisscom (Suisse) SA Engineering and research services 39,408.00 Switzerland Swisscom (Suisse) SA Engineering and research services 39,408.00 Switzerland Swisscom (Suisse) SA Engineering and research services 39,408.00 Switzerland Swisscom (Suisse) SA Engineering and research services 39,408.00 Switzerland Switzerland Switzerland Switzerland Switzerland Switzerland Switzerland Switzerland Switzerland Switzerland Switzerland Switzerland Switzerland Switzerland Switzerland Switzerland Switzerland Swi				
Switzerland INTERNATIONAL COMPUTING CENTRE / ICC (ex-UNIC Engineering and research services 1,160,931.56 Switzerland La Poste Suisse 51,143.79 Switzerland Max C. Meister AG Laboratory and testing equipment 46,499.90 Switzerland Mercer (Switzerland) SA Management and admin services 30,110.40 Switzerland Oracle Software (Schweiz) GmbH Engineering and research services 162,565.25 Switzerland Oracle Software (Schweiz) GmbH Engineering and research services 176,497.82 Switzerland Oris Building and maintenance services 176,497.82 Switzerland Protectas SA Public order and security services 937,628.26 Switzerland Romande Energie Commerce SA Public order and security services 937,628.26 Switzerland Romande Energie Commerce SA Public sector related services 172,859.28 Switzerland SHARP ELECTRONICS (Suisse) SA Editiorial, design, graphic services 175,689.28 Switzerland SHARP ELECTRONICS (Suisse) SA Management and admin services 75,689.28 Switzerland SHARP ELECTRONICS (Suisse) SA Management and admin services 318,610.45 Switzerland SIG - Services Industriels de Geneve Public sector related services 318,610.45 Switzerland SPIE ICS AG Building and maintenance services 318,610.45 Switzerland SPIE ICS AG Engineering and research services 539,983.78 Switzerland Swisse Federal Audit Service Financial and insurance services 118,080.00 Switzerland Swisseom (Suisse) SA Engineering and research services 39,408.02 Turkey ELITE Enerji Laboratory and testing equipment 715,525.54 United Kingdom of Great Britain and Northern In Earthprint Ltd Transportation, storage, mail services 162,265.41 United Kingdom of Great Britain and Northern In Fairmount Weather Systems Ltd Laboratory and testing equipment 32,103.60 United Kingdom of Great Britain and Northern In Fairmount Weather Systems Ltd Laboratory and testing equipment 32,103.60 United Kingdom of Great Britain and Northern In Fairmount Weather Systems Ltd Laboratory and testing equipment 32,303.64 United Kingdom of Great Britain and Northern In Fairmount Weather Systems Ltd Laboratory an			·	
Switzerland La Poste Suisse Transportation, storage, mail services 51,143.79 Switzerland Max C. Meister AG Laboratory and testing equipment 46,499.90 Switzerland Mercer (Switzerland) SA Management and admin services 30,110.40 Switzerland Oracle Software (Schweiz) GmbH Engineering and research services 162,565.25 Switzerland Otis Building and maintenance services 176,497.82 Switzerland Protectas SA Public order and security services 937,628.26 Switzerland Romande Energie Commerce SA Public sector related services 172,859.28 Switzerland Romande Energie Commerce SA Public sector related services 172,859.28 Switzerland SHARP ELECTRONICS (Suisse) SA Editorial, design, graphic services 13,776.00 Switzerland SHARP ELECTRONICS (Suisse) SA Editorial, design, graphic services 13,776.00 Switzerland SHARP ELECTRONICS (Suisse) SA Management and admin services 75,689.28 Switzerland SPIE ICS AG Building and maintenance services 318,610.45 Switzerland SPIE ICS AG Building and maintenance services 318,610.45 Switzerland SPIE ICS AG Engineering and research services 539,983.78 Switzerland Swiss Federal Audit Service Financial and insurance services 118,800.00 Switzerland Swiss Federal Audit Service Financial and insurance services 39,408.02 Switzerland Swisscom (Suisse) SA Engineering and research services 39,408.02 Switzerland Swisscom (Suisse) SA Engineering and research services 39,408.02 Turkey Line Energii Laboratory and testing equipment 715,525.54 United Kingdom of Great Britain and Northern In Earthprint Ltd Transportation, storage, mail services 162,265.41 United Kingdom of Great Britain and Northern In Farmont Weather Systems Ltd Laboratory and testing equipment 32,103.60 United Kingdom of Great Britain and Northern In Farmont Weather Systems Ltd Laboratory and testing equipment 32,103.60 United Kingdom of Great Britain and Northern In Farmont Weather Systems Ltd Laboratory and testing equipment 33,307.45 United States of America Enterprise Electronics Corporation Engineering and research services 368,457.19 United Sta				
Switzerland Max C. Meister AG Laboratory and testing equipment 46,499.90 Switzerland Mercer (Switzerland) SA Management and admin services 30,110.40 Switzerland Oracle Software (Schweiz) GmbH Engineering and research services 162,555.25 Switzerland Otts Building and maintenance services 176,497.82 Switzerland Protectas SA Public order and security services 937,628.26 Switzerland Romande Energie Commerce SA Public sector related services 172,859.28 Switzerland Romande Energie Commerce SA Public sector related services 172,859.28 Switzerland SHARP ELECTRONICS (Suisse) SA Editorial, design, graphic services 13,776.00 Switzerland SHARP ELECTRONICS (Suisse) SA Editorial, design, graphic services 13,776.00 Switzerland SHARP ELECTRONICS (Suisse) SA Management and admin services 75,689.28 Switzerland SIG - Services Industriels de Geneve Public sector related services 318,610.45 Switzerland SPIE ICS AG Building and maintenance services 318,610.45 Switzerland SPIE ICS AG Engineering and research services 539,983.78 Switzerland Spie ICS AG Engineering and research services 539,983.78 Switzerland Swisscom (Suisse) SA Engineering and research services 118,080.00 Switzerland Swisscom (Suisse) SA Engineering and research services 38,257.92 Switzerland Swisscom (Suisse) SA Engineering and research services 39,408.00 Switzerland United Nations Office at Geneva Management and admin services 39,408.00 Switzerland United Nations Office at Geneva Management and admin services 162,265.41 United Kingdom of Great Britain and Northern Irr Earthprint Ltd Transportation, storage, mail services 162,265.41 United Kingdom of Great Britain and Northern Irr Fairmount Weather Systems Ltd Laboratory and testing equipment 30,307.45 United Kingdom of Great Britain and Northern Irr Fairmount Weather Systems Ltd Laboratory and testing equipment 30,307.45 United Kingdom of Great Britain and Northern Irr Fairmount Weather Systems Ltd Laboratory and testing equipment 30,307.45 United Kingdom of Great Britain and Northern Irr Fairmount Weather Systems		,		
Switzerland Mercer (Switzerland) SA Management and admin services 30,110.40 Switzerland Oracle Software (Schweiz) GmbH Engineering and research services 162,565.25 Switzerland Otis Building and maintenance services 176.497.82 Switzerland Protectas SA Public order and security services 937,628.26 Switzerland Romande Energie Commerce SA Public sector related services 172,859.28 Switzerland SHARP ELECTRONICS (Suisse) SA Editorial, design, graphic services 137,760.00 Switzerland SHARP ELECTRONICS (Suisse) SA Editorial, design, graphic services 75,689.28 Switzerland SHARP ELECTRONICS (Suisse) SA Management and admin services 75,689.28 Switzerland SIG - Services Industriels de Geneve Public sector related services 318,610.45 Switzerland SIG - Services Industriels de Geneve Public sector related services 318,610.45 Switzerland SPIE ICS AG Building and maintenance services 45,578.88 Switzerland SPIE ICS AG Building and maintenance services 539,983.78 Switzerland SPIE ICS AG Engineering and research services 539,983.78 Switzerland Swiss Federal Audit Service Financial and insurance services 118,080.00 Switzerland Swissom (Suisse) SA Engineering and research services 38,257.92 Switzerland United Nations Office at Geneva Management and admin services 38,257.92 Switzerland United Nations Office at Geneva Management and admin services 145,255.54 United Kingdom of Great Britain and Northern In Earthprint Ltd Transportation, storage, mail services 162,265.41 United Kingdom of Great Britain and Northern In Farmount Weather Systems Ltd Laboratory and testing equipment 32,103.60 United Kingdom of Great Britain and Northern In Farmount Weather Systems Ltd Laboratory and testing equipment 32,103.60 United Kingdom of Great Britain and Northern In Farmount Weather Systems Ltd Laboratory and testing equipment 32,103.60 United Kingdom of Great Britain and Northern In Farmount Weather Systems Ltd Laboratory and testing equipment 32,103.60 United Kingdom of Great Britain and Northern In Farmount Weather Systems Ltd Laboratory and testin			•	
Switzerland Oracle Software (Schweiz) GmbH Engineering and research services 162,565.25 Switzerland Otis Building and maintenance services 176,497.82 Switzerland Protectas SA Public order and security services 937,628.26 Switzerland Romande Energie Commerce SA Public sector related services 172,859.28 Switzerland SHARP ELECTRONICS (Suisse) SA Editorial, design, graphic services 13,776.00 Switzerland SHARP ELECTRONICS (Suisse) SA Editorial, design, graphic services 13,776.00 Switzerland SHARP ELECTRONICS (Suisse) SA Management and admin services 75,689.28 Switzerland SIG - Services Industriels de Geneve Public sector related services 318,610.45 Switzerland SPIE ICS AG Building and maintenance services 318,610.45 Switzerland SPIE ICS AG Building and maintenance services 539,983.78 Switzerland SPIE ICS AG Engineering and research services 539,983.78 Switzerland Swiss Federal Audit Service Financial and insurance services 118,080.00 Swiss Federal Audit Service Financial and insurance services 38,257.92 Switzerland United Nations Office at Geneva Management and admin services 39,408.02 Turkey ELITE Enerji Laboratory and testing equipment 715,525.54 United Kingdom of Great Britain and Northern In Earthprint Ltd Transportation, storage, mail services 162,265.41 United Kingdom of Great Britain and Northern In Farimount Weather Systems Ltd Laboratory and testing equipment 32,103.60 United Kingdom of Great Britain and Northern In Farimount Weather Systems Ltd Laboratory and testing equipment 32,103.60 United Kingdom of Great Britain and Northern In Special Contingency Risk Limited (Willis) Financial and insurance services 68,457.19 United States of America Enterprise Electronics Corporation Engineering and research services 360,824.74 United States of America Enterprise Electronics Corporation Engineering and research services 45,139.03				
Switzerland Otis Building and maintenance services 176,497.82 Switzerland Protectas SA Public order and security services 937,628.26 Switzerland Romande Energie Commerce SA Public order and security services 172,859.28 Switzerland SHARP ELECTRONICS (Suisse) SA Editorial, design, graphic services 13,776.00 Switzerland SHARP ELECTRONICS (Suisse) SA Management and admin services 75,689.28 Switzerland SIG - Services Industriels de Geneve Public sector related services 318,610.45 Switzerland SIG - Services Industriels de Geneve Public sector related services 318,610.45 Switzerland SPIE ICS AG Building and maintenance services 45,578.88 Switzerland SPIE ICS AG Engineering and research services 539,983.78 Switzerland Swiss Federal Audit Service Financial and insurance services 118,080.00 Switzerland Swisseom (Suisse) SA Engineering and research services 38,257.92 Switzerland United Nations Office at Geneva Management and admin services 39,408.02 Turkey ElITE Enerji Laboratory and testing equipment 715,525.54 United Kingdom of Great Britain and Northern In Earthprint Ltd Transportation, storage, mail services 162,265.41 United Kingdom of Great Britain and Northern In Fairmount Weather Systems Ltd Laboratory and testing equipment 90,109.62 United Kingdom of Great Britain and Northern In Fairmount Weather Systems Ltd Laboratory and testing equipment 30,307.45 United Kingdom of Great Britain and Northern In MET OFFICE Printing, photo and AV equipment 30,307.45 United Kingdom of Great Britain and Northern In Special Contingency Risk Limited (Willis) Financial and insurance services 36,457.19 United States of America Enterprise Electronics Corporation Engineering and research services 360,824.74 United States of America Enterprise Electronics Corporation Engineering and research services 360,824.74 United States of America Enterprise Electronics Corporation Engineering and research services 360,824.74			-	
Switzerland Protectas SA Public order and security services 937,628.26 Switzerland Romande Energie Commerce SA Public sector related services 172,859.28 Switzerland SHARP ELECTRONICS (Suisse) SA Editorial, design, graphic services 13,776.00 Switzerland SHARP ELECTRONICS (Suisse) SA Management and admin services 75,689.28 Switzerland SIG - Services Industriels de Geneve Public sector related services 318,610.45 Switzerland SPIE ICS AG Building and maintenance services 318,610.45 Switzerland SPIE ICS AG Building and maintenance services 539,983.78 Switzerland SPIE ICS AG Engineering and research services 118,080.00 Switzerland Swisser Gedral Audit Service Financial and insurance services 118,080.00 Switzerland Swisser Guisse) SA Engineering and research services 38,257.92 Switzerland United Nations Office at Geneva Management and admin services 39,408.02 Turkey Ell'TE Enerji Laboratory and testing equipment 715,525.54 United Kingdom of Great Britain and Northern In Earthprint Ltd Transportation, storage, mail services 162,265.41 United Kingdom of Great Britain and Northern In ECMWF, European Centre for Medium-range Weather Fo IT and communications equipment 32,103.60 United Kingdom of Great Britain and Northern In Special Contingency Risk Limited (Willis) Financial and insurance services 86,457.19 United States of America Enterprise Electronics Corporation Engineering and research services 360,824.74 United States of America Enterprise Electronics Corporation Engineering and research services 360,824.74 United States of America Enterprise Electronics Corporation Engineering and research services 360,824.74			<u> </u>	
Switzerland Romande Energie Commerce SA Public sector related services 172,859.28 Switzerland SHARP ELECTRONICS (Suisse) SA Editorial, design, graphic services 13,776.00 Switzerland SHARP ELECTRONICS (Suisse) SA Management and admin services 75,689.28 Switzerland SIG - Services Industriels de Geneve Public sector related services 318,610.45 Switzerland SPIE ICS AG Building and maintenance services 45,578.88 Switzerland SPIE ICS AG Engineering and research services 539,983.78 Switzerland Swiss Federal Audit Service Financial and insurance services 118,080.00 Switzerland Swiss Federal Audit Service Financial and insurance services 38,257.92 Switzerland Swisscom (Suisse) SA Engineering and research services 38,257.92 Switzerland Swisscom (Suisse) SA Engineering and research services 39,408.02 Turkey United Nations Office at Geneva Management and admin services 39,408.02 Turkey ELITE Enerji Laboratory and testing equipment 715,255.54 United Kingdom of Great Britain and Northern In Earthprint Ltd Transportation, storage, mail services 162,265.41 United Kingdom of Great Britain and Northern In Fairmount Weather Systems Ltd Laboratory and testing equipment 90,109.62 United Kingdom of Great Britain and Northern In Fairmount Weather Systems Ltd Laboratory and testing equipment 32,103.60 United Kingdom of Great Britain and Northern In Fairmount Weather Systems Ltd Laboratory and testing equipment 30,307.45 United Kingdom of Great Britain and Northern In Special Contingency Risk Limited (Willis) Financial and insurance services 86,457.19 United States of America Enterprise Electronics Corporation Engineering and research services 360,824.74 United States of America Enterprise Electronics Corporation Engineering and research services 45,139.03			<u> </u>	
Switzerland SHARP ELECTRONICS (Suisse) SA Editorial, design, graphic services 13,776.00 Switzerland SHARP ELECTRONICS (Suisse) SA Management and admin services 75,689.28 Switzerland SIG - Services Industriels de Geneve Public sector related services 318,610.45 Switzerland SPIE ICS AG Building and maintenance services 45,578.88 Switzerland SPIE ICS AG Building and research services 539,983.78 Switzerland SPIE ICS AG Engineering and research services 118,080.00 Switzerland Swiss Federal Audit Service Financial and insurance services 118,080.00 Switzerland Swisscom (Suisse) SA Engineering and research services 38,257.92 Switzerland United Nations Office at Geneva Management and admin services 39,408.02 Turkey Laboratory and testing equipment 715,525.54 United Kingdom of Great Britain and Northern In Earthprint Ltd Transportation, storage, mail services 162,265.41 United Kingdom of Great Britain and Northern In ECMWF, European Centre for Medium-range Weather Fo IT and communications equipment 90,109.62 United Kingdom of Great Britain and Northern In Fairmount Weather Systems Ltd Laboratory and testing equipment 32,103.60 United Kingdom of Great Britain and Northern In REIT Fairmount Weather Systems Ltd Laboratory and testing equipment 32,103.60 United Kingdom of Great Britain and Northern In REIT Corporation Financial and insurance services 86,457.19 United States of America CTI IT and communications equipment 37,356.73 United States of America Enterprise Electronics Corporation Engineering and research services 360,824.74 United States of America Enterprise Electronics Corporation Engineering and research services 45,139.03			•	
Switzerland SHARP ELECTRONICS (Suisse) SA Management and admin services 75,689.28 Switzerland SIG - Services Industriels de Geneve Public sector related services 318,610.45 Switzerland SPIE ICS AG Building and maintenance services 45,578.88 Switzerland SPIE ICS AG Engineering and research services 539,983.78 Switzerland Swiss Federal Audit Service Financial and insurance services 118,080.00 Swiss Federal Audit Service Financial and insurance services 38,257.92 Switzerland Swisscom (Suisse) SA Engineering and research services 38,257.92 Switzerland United Nations Office at Geneva Management and admin services 39,408.02 Turkey ELITE Enerji Laboratory and testing equipment 715,525.54 United Kingdom of Great Britain and Northern In Earthprint Ltd Transportation, storage, mail services 162,265.41 United Kingdom of Great Britain and Northern In ECMWF, European Centre for Medium-range Weather Fo IT and communications equipment 90,109.62 United Kingdom of Great Britain and Northern In Fairmount Weather Systems Ltd Laboratory and testing equipment 32,103.60 United Kingdom of Great Britain and Northern In MET OFFICE Printing, photo and AV equipment 30,307.45 United Kingdom of Great Britain and Northern In Special Contingency Risk Limited (Willis) Financial and insurance services 86,457.19 United States of America Enterprise Electronics Corporation Engineering and research services 360,824.74 United States of America Enterprise Electronics Corporation Engineering and research services 45,139.03		•		
Switzerland SIG - Services Industriels de Geneve Public sector related services 318,610.45 Switzerland SPIE ICS AG Building and maintenance services 45,578.88 Switzerland SPIE ICS AG Engineering and research services 539,983.78 Switzerland Swiss Federal Audit Service Financial and insurance services 118,080.00 Swiss Federal Audit Service Financial and insurance services 38,257.92 Switzerland Swissom (Suisse) SA Engineering and research services 38,257.92 Switzerland United Nations Office at Geneva Management and admin services 39,408.02 Turkey ELITE Enerji Laboratory and testing equipment 715,525.54 United Kingdom of Great Britain and Northern In Earthprint Ltd Transportation, storage, mail services 162,265.41 United Kingdom of Great Britain and Northern In ECMWF, European Centre for Medium-range Weather Fo IT and communications equipment 90,109.62 United Kingdom of Great Britain and Northern In Reirmount Weather Systems Ltd Laboratory and testing equipment 32,103.60 United Kingdom of Great Britain and Northern In RETOFFICE Printing, photo and AV equipment 30,307.45 United Kingdom of Great Britain and Northern In Special Contingency Risk Limited (Willis) Financial and insurance services 86,457.19 United States of America Enterprise Electronics Corporation Engineering and research services 360,824.74 United States of America Enterprise Electronics Corporation Engineering and research services 45,139.03		` ,		
Switzerland SPIE ICS AG Building and maintenance services 45,578.88 Switzerland SPIE ICS AG Engineering and research services 539,983.78 Switzerland Swiss Federal Audit Service Financial and insurance services 118,080.00 Switzerland Swisscom (Suisse) SA Engineering and research services 38,257.92 Switzerland United Nations Office at Geneva Management and admin services 39,408.02 Turkey ELITE Enerji Laboratory and testing equipment 715,525.54 United Kingdom of Great Britain and Northern In Earthprint Ltd Transportation, storage, mail services 162,265.41 United Kingdom of Great Britain and Northern In Fairmount Weather Systems Ltd Laboratory and testing equipment 90,109.62 United Kingdom of Great Britain and Northern In Fairmount Weather Systems Ltd Laboratory and testing equipment 32,103.60 United Kingdom of Great Britain and Northern In Fairmount Weather Systems Ltd Laboratory and testing equipment 32,103.60 United Kingdom of Great Britain and Northern In Special Contingency Risk Limited (Willis) Financial and insurance services 86,457.19 United States of America CTI IT and communications equipment 37,356.73 United States of America Enterprise Electronics Corporation Engineering and research services 45,139.03		, ,	ŭ	
Switzerland SPIE ICS AG Engineering and research services 539,983.78 Switzerland Swiss Federal Audit Service Financial and insurance services 118,080.00 Switzerland Swisscom (Suisse) SA Engineering and research services 38,257.92 Switzerland United Nations Office at Geneva Management and admin services 39,408.02 Turkey ELITE Energi Laboratory and testing equipment 715,525.54 United Kingdom of Great Britain and Northern In ECMWF, European Centre for Medium-range Weather Fo IT and communications equipment 90,109.62 United Kingdom of Great Britain and Northern In Fairmount Weather Systems Ltd Laboratory and testing equipment 90,109.62 United Kingdom of Great Britain and Northern In Fairmount Weather Systems Ltd Laboratory and testing equipment 32,103.60 United Kingdom of Great Britain and Northern In RET OFFICE Printing, photo and AV equipment 30,307.45 United Kingdom of Great Britain and Northern In Special Contingency Risk Limited (Willis) Financial and insurance services 86,457.19 United States of America Enterprise Electronics Corporation Engineering and research services 360,824.74 United States of America Enterprise Electronics Corporation Engineering and research services 45,139.03				
Switzerland Swiss Federal Audit Service Financial and insurance services 118,080.00 Switzerland Swisscom (Suisse) SA Engineering and research services 38,257.92 Switzerland United Nations Office at Geneva Management and admin services 39,408.02 United Kingdom of Great Britain and Northern In Earthprint Ltd Transportation, storage, mail services 162,265.41 United Kingdom of Great Britain and Northern In ECMWF, European Centre for Medium-range Weather Fo IT and communications equipment 90,109.62 United Kingdom of Great Britain and Northern In Fairmount Weather Systems Ltd Laboratory and testing equipment 32,103.60 United Kingdom of Great Britain and Northern In Fairmount Weather Systems Ltd Laboratory and testing equipment 32,103.60 United Kingdom of Great Britain and Northern In RET OFFICE Printing, photo and AV equipment 30,307.45 United Kingdom of Great Britain and Northern In Special Contingency Risk Limited (Willis) Financial and insurance services 86,457.19 United States of America Enterprise Electronics Corporation Engineering and research services 360,824.74 United States of America Karagozian & Case Management and admin services 45,139.03			<u> </u>	
Switzerland Swisscom (Suisse) SA Engineering and research services 38,257.92 Switzerland United Nations Office at Geneva Management and admin services 39,408.02 Turkey ELITE Enerji Laboratory and testing equipment 715,525.54 United Kingdom of Great Britain and Northern In Earthprint Ltd Transportation, storage, mail services 162,265.41 United Kingdom of Great Britain and Northern In ECMWF, European Centre for Medium-range Weather Fo IT and communications equipment 90,109.62 United Kingdom of Great Britain and Northern In ECMWF, European Centre for Medium-range Weather Fo IT and communications equipment 32,103.60 United Kingdom of Great Britain and Northern In MET OFFICE Printing, photo and AV equipment 30,307.45 United Kingdom of Great Britain and Northern In Special Contingency Risk Limited (Willis) Financial and insurance services 86,457.19 United States of America CTI IT and communications equipment 37,356.73 United States of America Enterprise Electronics Corporation Engineering and research services 360,824.74 United States of America Karagozian & Case Management and admin services 45,139.03			5 5	
Switzerland United Nations Office at Geneva Management and admin services 39,408.02 Turkey ELITE Enerji Laboratory and testing equipment 715,525.54 United Kingdom of Great Britain and Northern In Earthprint Ltd Transportation, storage, mail services 162,265.41 United Kingdom of Great Britain and Northern In ECMWF, European Centre for Medium-range Weather Fo IT and communications equipment 90,109.62 United Kingdom of Great Britain and Northern In Fairmount Weather Systems Ltd Laboratory and testing equipment 32,103.60 United Kingdom of Great Britain and Northern In MET OFFICE Printing, photo and AV equipment 30,307.45 United Kingdom of Great Britain and Northern In Special Contingency Risk Limited (Willis) Financial and insurance services 86,457.19 United States of America CTI IT and communications equipment 37,356.73 United States of America Enterprise Electronics Corporation Engineering and research services 360,824.74 United States of America Karagozian & Case Management and admin services 45,139.03				
Turkey ELITE Enerji Laboratory and testing equipment 715,525.54 United Kingdom of Great Britain and Northern In Earthprint Ltd Transportation, storage, mail services 162,265.41 United Kingdom of Great Britain and Northern In ECMWF, European Centre for Medium-range Weather Fo IT and communications equipment 90,109.62 United Kingdom of Great Britain and Northern In Fairmount Weather Systems Ltd Laboratory and testing equipment 32,103.60 United Kingdom of Great Britain and Northern In MET OFFICE Printing, photo and AV equipment 30,307.45 United Kingdom of Great Britain and Northern In Special Contingency Risk Limited (Willis) Financial and insurance services 86,457.19 United States of America CTI IT and communications equipment 37,356.73 United States of America Enterprise Electronics Corporation Engineering and research services 360,824.74 United States of America Karagozian & Case Management and admin services 45,139.03		, ,		
United Kingdom of Great Britain and Northern In Earthprint Ltd Transportation, storage, mail services 162,265.41 United Kingdom of Great Britain and Northern In ECMWF, European Centre for Medium-range Weather Fo IT and communications equipment 90,109.62 United Kingdom of Great Britain and Northern In Fairmount Weather Systems Ltd Laboratory and testing equipment 32,103.60 United Kingdom of Great Britain and Northern In MET OFFICE Printing, photo and AV equipment 30,307.45 United Kingdom of Great Britain and Northern In Special Contingency Risk Limited (Willis) Financial and insurance services 86,457.19 United States of America CTI IT and communications equipment 37,356.73 United States of America Enterprise Electronics Corporation Engineering and research services 360,824.74 United States of America Karagozian & Case Management and admin services 45,139.03			•	
United Kingdom of Great Britain and Northern In ECMWF, European Centre for Medium-range Weather Fo IT and communications equipment United Kingdom of Great Britain and Northern In Fairmount Weather Systems Ltd Laboratory and testing equipment 32,103.60 United Kingdom of Great Britain and Northern In MET OFFICE Printing, photo and AV equipment 30,307.45 United Kingdom of Great Britain and Northern In Special Contingency Risk Limited (Willis) Financial and insurance services 86,457.19 United States of America CTI Trand communications equipment 37,356.73 United States of America Enterprise Electronics Corporation Engineering and research services 360,824.74 United States of America Karagozian & Case Management and admin services 45,139.03		•		
United Kingdom of Great Britain and Northern In Fairmount Weather Systems Ltd United Kingdom of Great Britain and Northern In MET OFFICE United Kingdom of Great Britain and Northern In MET OFFICE United Kingdom of Great Britain and Northern In Special Contingency Risk Limited (Willis) United States of America Enterprise Electronics Corporation Engineering and research services Management and admin services 32,103.60 Printing, photo and AV equipment 30,307.45 Financial and insurance services 17 and communications equipment 37,356.73 United States of America Enterprise Electronics Corporation Engineering and research services 360,824.74 United States of America Management and admin services	•	·		162,265.41
United Kingdom of Great Britain and Northern In MET OFFICE United Kingdom of Great Britain and Northern In Special Contingency Risk Limited (Willis) United States of America Enterprise Electronics Corporation Englineering and research services Management and admin services 30,307.45 Financial and insurance services 86,457.19 IT and communications equipment 37,356.73 United States of America Enterprise Electronics Corporation Engineering and research services 360,824.74 United States of America Karagozian & Case Management and admin services	-			90,109.62
United Kingdom of Great Britain and Northern In Special Contingency Risk Limited (Willis) United States of America CTI United States of America Enterprise Electronics Corporation Engineering and research services Management and admin services 45,139.03	•	•	, , ,	32,103.60
United States of AmericaCTIIT and communications equipment37,356.73United States of AmericaEnterprise Electronics CorporationEngineering and research services360,824.74United States of AmericaKaragozian & CaseManagement and admin services45,139.03			Printing, photo and AV equipment	30,307.45
United States of AmericaEnterprise Electronics CorporationEngineering and research services360,824.74United States of AmericaKaragozian & CaseManagement and admin services45,139.03	United Kingdom of Great Britain and North	ern In Special Contingency Risk Limited (Willis)	Financial and insurance services	86,457.19
United States of America Karagozian & Case Management and admin services 45,139.03	United States of America	CTI	IT and communications equipment	37,356.73
·	United States of America	Enterprise Electronics Corporation	Engineering and research services	360,824.74
United States of America United Nations New York Public order and security services 35,549.77	United States of America	Karagozian & Case	Management and admin services	45,139.03
	United States of America	United Nations New York	Public order and security services	35,549.77





ANNEX I - ABBREVIATIONS

DESA The United Nations Department of Economic and Social Affairs

ECLAC (CEPAL) Economic Commission for Latin America & the Caribbean

ESCAP Economic Commission for Asia and the Pacific

ESCWA Economic & Social Commission for Western Asia

FAO Food and Agricultural Organization of the United Nations

IAEA International Atomic Energy Agency

ICAO International Civil Aviation Organization

IFAD International Fund for Agricultural Development

ILO International Labour Organization

IMO International Maritime Organization

IOM International Organisation for Migration

ITC International Trade Center

ITU International Telecommunication Union

OPCW Organisation for the Prohibition of Chemical Weapons

PAHO Pan American Health Organization

SP Sustainable Procurement

UN United Nations

UNAIDS The Joint United Nations Programme on HIV/AIDS

UNAKRT United Nations Assistance to the Khmer Rouge Trials

UNDP United Nations Development Programme

UNECA United Nations Economic Commission for Africa

UNESCO United Nations Educational, Scientific and Cultural Organization

UNFCCC United Nations Framework Convention on Climate Change

726 ANNEXES



UNFPA United Nations Population Fund

UNHCR United Nations High Commissioner for Refugees

UNICEF United Nations Children's Fund

UN-ICTY MICT United Nations International Criminal Tribunal for the former

Yugoslavia, Mechanism for International Criminal Tribunals

UNIDO United Nations Industrial Development Organization

UNODC United Nations Office of Drugs and Crime

UNOG United Nations Office at Geneva

UNON United Nations Office in Nairobi

UNOPS United Nations Office for Project Services

UNOV United Nations Office in Vienna

UN/PD United Nations Procurement Division

UNRWA United Nations Relief and Works Agency

UNSPSC United Nations Standard Products and Services Code

UNU United Nations University

UNV United Nations Volunteers

UN WOMEN United Nations Entity for Gender Equality and the Empowerment of Women

UNWTO United Nations World Tourism Organization

UPU Universal Postal Union

WFP World Food Programme

WHO World Health Organization

WIPO World Intellectual Property Organization

WMO World Meteorological Organization






ANNEX II - DISTRIBUTION OF COUNTRIES AND TERRITORIES

The country, regional and/or territorial distributions presented are for statistical convenience only and follow those used by the Statistics Division, Department of Economic and Social Affairs (DESA) of the United Nations. They are grouped by economic criteria or membership of trade agreements for the purposes of statistical analysis and research.

There is no established convention for the designation of "developed" and "developing" countries or areas in the United Nations system. In common practice, Israel and Japan in Asia, Bermuda, Canada, Greenland, Saint Pierre et Miquelon, and the United States in northern America, Australia and New Zealand in Oceania, and Europe are considered "developed" regions or areas. This report includes all UN member states divided into four major categories: developing countries, transition economies, least developed countries and developed countries.

The designations employed do not imply the expression of any opinion whatsoever on the part of the United Nations concerning the legal status of any country, territory, city or area, or of its authorities, or concerning the delimitation of its frontiers or boundaries. They are intended for statistical convenience and do not necessarily express a judgement about the stage reached by a particular country or area in the development process.

Source: United Nations Conference on Trade and Development (UNCTAD).





ANNEX II - DEVELOPING COUNTRIES AND TERRITORIES

1. Algeria	22. Colombia
2. American Samoa	23. Congo
3. Anguilla	24. Cook Islands
4. Antigua and Barbuda	25. Costa Rica
5. Argentina	26. Côte d'Ivoire
6. Aruba	27. Cuba
7. Bahamas	28. Curaçao
8. Bahrain	29. Democratic People's Republic of Korea
9. Barbados	30. Dominica
10. Belize	31. Dominican Republic
11. Bermuda	32. Ecuador
12. Bolivia (Plurinational State of)	33. Egypt
13. Bonaire, Sint Eustatius and Saba	34. El Salvador
14. Botswana	35. Falkland Islands (Malvinas)
15. Brazil	36. Fiji
16. British Virgin Islands	37. French Guiana
17. Brunei Darussalam	38. French Polynesia
18. Cabo Verde	39. Gabon
19. Cameroon	40. Ghana
20. Chile	41. Greenland
21. China	42. Grenada





43. Guadeloupe **67.** Montserrat **44.** Guam **68.** Morocco 45. Guatemala **69.** Namibia **70.** Nauru **46.** Guyana 47. Honduras **71.** New Caledonia **48.** India **72.** Nicaragua **49.** Indonesia **73.** Nigeria **50.** Iran (Islamic Republic of) **74.** Niue **75.** Northern Mariana Islands **51.** Iraq **76.** Oman 52. Jamaica **53.** Jordan **77.** Pakistan **54.** Kenya **78**. Palau **55.** Kuwait **79.** Panama **56.** Lebanon 80. Papua New Guinea **57.** Libya **81.** Paraguay **82.** Peru **58.** Malaysia **59.** Maldives 83. Philippines 60. Marshall Islands **84.** Pitcairn **61.** Martinique **85.** Puerto Rico **62.** Mauritius **86.** Qatar **63.** Mayotte 87. Republic of Korea 64. Mexico 88. Réunion 65. Micronesia (Federated States of) 89. Saint Barthélemy

90. Saint Helena



66. Mongolia

91. Saint Kitts and Nevis **92.** Saint Lucia **93.** Saint Martin (French part) **94.** Saint Pierre and Miquelon **95.** Saint Vincent and the Grenadines **96.** Saint-Martin (French part) **97.** Samoa 98. Saudi Arabia **99.** Seychelles 100. Singapore **101.** Sint Maarten (Dutch part) **102.** South Africa **103.** Sri Lanka **104.** State of Palestine **105.** Suriname **106.** Swaziland **107.** Syrian Arab Republic 108. Thailand **109**. Tokelau **110.** Tonga **111.** Trinidad and Tobago

112. Tunisia **113.** Turkey 114. Turks and Caicos Islands **115.** United Arab Emirates **116.** United States Virgin Islands **117.** Uruguay **118.** Venezuela (Bolivarian Republic of) **119.** Viet Nam **120.** Wallis and Futuna Islands 121. Western Sahara **122.** Zimbabwe 123. Caribbean not elsewhere specified **124.** Asia not elsewhere specified **125.** Oceania not elsewhere specified **126.** Europe not elsewhere specified **127.** Africa not elsewhere specified



2016 Annual Statistical Report on United Nations Procurement



ANNEX II - LEAST DEVELOPED COUNTRIES

1. Afghanistan	25. Madagascar
2. Angola	26. Malawi
3. Bangladesh	27. Mali
4. Benin	28. Mauritania
5. Bhutan	29. Mozambique
6. Burkina Faso	30. Myanmar
7. Burundi	31. Nepal
8. Cambodia	32. Niger
9. Central African Republic	33. Rwanda
10. Chad	34. Sao Tome and Principe
11. Comoros	35. Senegal
12. Democratic Republic of the Congo	36. Sierra Leone
13. Djibouti	37. Solomon Islands
14. Equatorial Guinea	38. Somalia
15. Eritrea	39. South Sudan
16. Ethiopia	40. Sudan
17. Gambia	41. Timor-Leste
18. Guinea	42. Togo
19. Guinea Bissau	43. Tuvalu
20. Haiti	44. Uganda
21. Kiribati	45. United Republic of Tanzania
22. Lao People's Democratic Republic	46. Vanuatu
23. Lesotho	47. Yemen
24. Liberia	48. Zambia





ANNEX II - COUNTRIES WITH ECONOMIES IN TRANSITION

1. Albania
2. Armenia
3. Azerbaijan
4. Belarus
5. Bosnia and Herzegovina
6. Georgia
7. Kazakhstan
8. Kyrgyzstan
9. Montenegro
10. Republic of Moldova
11. Russian Federation
12. Serbia
13. Tajikistan
14. The Former Yugoslav Republic of
Macedonia
15. Turkmenistan
16. Ukraine
17. Uzbekistan





ANNEX II - DEVELOPED COUNTRIES AND TERRITORIES

1	ΙÅ	land	llc	lan	ds

2. Andorra

3. Australia

4. Austria

5. Belgium

6. Bulgaria

7. Canada

8. Channel Islands

9. Croatia

10. Cyprus

11. Czechia

12. Denmark

13. Estonia

14. Faeroe Islands

15. Finland

16. France

17. Germany

18. Gibraltar

19. Greece

20. Guernsey

21. Holy See

22. Hungary

23. Iceland

24. Ireland

25. Isle of Man

26. Israel

27. Italy

28. Japan

29. Jersey

30. Latvia

31. Liechtenstein

32. Lithuania

33. Luxembourg

34. Malta

35. Monaco

36. Netherlands

37. New Zealand

38. Norfolk Island

39. Norway

40. Poland

41. Portugal

42. Romania

43. San Marino

44. Sark

45. Slovakia

46. Slovenia

47. Spain

48. Svalbard and Jan Mayen Islands

49. Sweden

50. Switzerland

51. United Kingdom of Great Britain and

2016 Annual Statistical Report on United Nations Procurement

Northern Ireland

52. United States of America





ANNEX III - CATEGORY NAMES UNSPSC SEGMENTS

Category name displayed in the ASR	UNSPSC segment code
Goods	
Apparel, luggage and personal care	53000000
Building and construction Machinery	22000000
Chemicals	12000000
Cleaning Equipment	47000000
Distribution Equipment	40000000
Domestic Appliances and Electronics	52000000
Electrical Systems Components	39000000
Electronic components	32000000
Farming, Fishing Equipment	21000000
Financial Instruments Products	64000000
Food and Beverage Products	50000000
Fuels and Lubricants etc.	15000000
Furniture	56000000
Industrial manufacturing Machinery	23000000
IT and Communications Equipment	43000000
Laboratory and Testing Equipment	41000000
Live plant and animal material	10000000
Manufacturing components	31000000
Material handling machinery	24000000
Medical equipment	42000000
Mineral and textile materials	11000000
Mining and well drilling equipment	20000000
Motor vehicles and their Accessories and Components	25000000
Musical instruments and Toys	60000000
Office Equipment	44000000
Paper materials and products	14000000
Pharmaceuticals incl. Contraceptives and Vaccines	51000000

735 ANNEXES

2016 Annual Statistical Report on United Nations Procurement



Generation machinery	26000000
Printing, Photo and AV Equipment	45000000
Published products	55000000
Resin, rubber, elastomeric material	13000000
Security and Safety Equipment	46000000
Services Industry Equipment	48000000
Sports and Recreational Equipment incl. Shelter Equipment	49000000
Structures, construction components	30000000
Timepieces, Jewelry and gemstones	54000000
Tools and general machinery	27000000

Services

Building and Maintenance Services	72000000
Editorial, Design, Graphic Services	82000000
Education and Training Services	86000000
Engineering and Research Services	81000000
Environmental Services	77000000
Farming, Fishing, Forestry Services	70000000
Financial and Insurance Services	84000000
Healthcare Services	85000000
Industrial cleaning Services	76000000
Industrial manufacturing Services	73000000
Land, building and structures	95000000
Management and Admin Services	80000000
Mining, Oil and Gas Services	71000000
Organizations and clubs	94000000
Personal and Domestic Services	91000000
Politics and Civic Affairs Services	93000000
Public Order and Security and Safety Services	92000000
Public Sector related Services	83000000
Transportation and Storage Services	78000000
Travel, food and lodging	90000000

736 ANNEXES



ANNEX IV- NATIONAL IMPLEMENTATION MODALITY (NIM) – UNITED NATIONS DEVELOPMENT PROGRAMME

The NIM (National Implementation Modality) engagements is a separate and distinct activity at the heart of the operations of UNDP's projects. In line with its fiduciary duties to donors and its overall commitment to transparency in international aid, UNDP reports all programme expenditures through its transparency portal (open.undp.org). Consequently, UNDP procurement volume includes total values for NIM, where UNDP is directly or indirectly involved in projects with implementing partner. The Office of Sourcing and Operations provides comprehensive figures of the volume⁷⁵. The figure below shows the NIM values from 2013-2016.

Table 1.Total UNDP NIM engagements, 2013-2016 (in millions of US dollars)

NIM Values	2013	2014	2015	2016
Goods	\$284,704,130.00	\$96,478,890.20	\$295,812,320.00	\$222,412,370.00
Services	\$1,136,689,890.00	\$958,511,352.95	\$984,699,580.00	\$836,831,800.00
Total	\$1,421,394,020.00	\$1,054,990,243.16	\$1,280,511,900.00	\$1,059,244,170.00

Alignment – the use of local systems – is one of the five fundamental principles of the Paris Declaration for Aid Effectiveness (2005). UNDP promotes inclusive partnerships, ownership, capacity development and delivering results through National Implementation (NIM), a modality that provides a legal and accountability framework, as well as appropriate provisions and tools, in the context of country-level programming. NIM is a complex and critical part of what UNDP does.

When governments want to use their own procedures, UNDP assessments provide a way for country offices to determine their adequacy, identify potential gaps, and select specific procurement, human resources or financial modalities that will ensure transparency and strengthen capacities. Procurement arrangements assign roles and responsibilities to governments and UNDP country offices under full national implementation, with a deeper level of operational involvement where UNDP is the responsible party and provides procurement support. Under the NIM modality, the organization undertakes responsibilities in multiple ways throughout the procurement cycle: manage payments to suppliers through its ERP system; support governments in developing specifications and sourcing strategies; and, upon request, substantial operational involvement from UNDP. NIM projects result in the procurement of millions of dollars and the organization recruits experts, based in project teams or ministries, to ensure delivery targets are met.

737 ANNEXES

2016 Annual Statistical Report on United Nations Procurement



 $^{75\} http://www.undp.org/content/undp/en/home/operations/procurement/overview.html$

Published in June 2016 by



This document is available online at www.ungm.org and www.unops.org. It has been published in electronic format to limit the use of paper, ink, and transport emissions to further support UNOPS leadership role in advancing sustainable practices.